

2011-12 Men's Basketball Record Book

2011-12 Miami Men's Basketball

DATE	OPPONENT	TV TIM	E/SCO		
11/03	Florida Southern (e	xhibition)	7 p.ı		
11/11	Tennessee Tech		7 p.r		
11/15	Rutgers	ESPN3	7 p.r		
11/19	North Florida		7 p.r		
11/22	Florida Gulf Coast	RSN	7 p.r		
11/25	at Ole Miss	FSN	4 p.ı		
11/29	at Purdue!	ESPN2	9 p.i		
12/03	Massachusetts	ESPNU	1 p.r		
12/06	Memphis	ESPN2	9 p.r		
12/10	at West Virginia	ESPN2	7 p.i		
Orange	Bowl Classic				
12/17	vs. Florida Atlantic +	FSN	12 p.		
12/22	at Charlotte		7:30 p.ı		
12/30	Appalachian State		7 p.r		
01/02	UNC Greensboro	RSN	9 p.ı		
01/07	at Virginia *	ESPNU	6 p.		
01/10	at North Carolina *	Raycom/ESPN3	9 p.		
01/18	Clemson *	RSN/ESPN3	7 p.ı		
01/22	NC State *	ACCN/ESPN3	12 p.ı		
01/24	at Georgia Tech *	ESPNU	9 p.ı		
01/29	at Boston College *	Raycom/ESPN3	1 p.:		
02/01	Maryland *	Raycom/ESPN3	8 p.ı		
02/05	at Duke *	ESPNU	3 p.		
02/09	Virginia Tech	TBA/ESPN3	9 p.ı		
02/11	at Florida State *	Raycom/ESPN3	1 p.		
02/15	North Carolina	TBA/ESPN3	7 p.r		
02/18	Wake Forest *	RSN	1 p.ı		
02/21	at Maryland *	Raycom/ESPN3	8 p.i		
02/26	Florida State *	ESPNU	6 p.r		
02/29	at NC State *	RSN/ESPN3	9 p.		
03/03	Boston College	Raycom/ESPN3	2:30 p.ı		
	ACC Conference Tourna	ment			
All home games are played at the BankUnited Center Game times are subject to change * ACC game +MetroPCS Orange Bowl Basketball Classic, Sunrise, Fla. ! Big Ten/ACC Challenge All games can be heard on WQAM 560 and Canes All-Access on HurricaneSports.com					

2011-12 ROSTER

Name	Yr.	Pos.	Ht.	Wt.
Shane Larkin	Fr.	G	5-11	160
Cincinnati, Ohio Dr. Phi	llips (Fla	.)		
Durand Scott	Jr.	G	6-5	202
New York, N.Y. Rice				
Bishop Daniels	Fr.	G	6-3	175
Raleigh, N.C. Word of G	od Chris	tian Acad	demy	
Malcolm Grant	Sr.	G	6-1	188
Brooklyn, N.Y. Winchen	don Aca	demy (N	lass.) Vil	lanova
Trey McKinney Jones	R-Jr.	G	6-5	216
		kee UM	KC	
DeQuan Jones	Sr.	G/F	6-8	221
Stone Mountain, Ga. W	heeler			
Raphael Akpejiori	So.	F	6-10	230
Lagos, Nigeria Sunrise	Christian	Academ	ıy (Kan.)	
Ryan Quigtar	Sr.	G	5-11	180
Skyway, Wash. Renton				
Justin Heller	So.	G	6-2	185
Boca Raton, Fla. West B	Boca Rate	on Comm	nunity	
Rion Brown	So.	G	6-6	194
Hinesville, Ga. Liberty (County			
Erik Swoope	So.	F	6-6	230
Lake Elsinore, Calif. Ha	rvard-W	estlake		
Garrius Adams	Jr.	G	6-6	200
Apex, N.C. Middle Creel	k			
	R-So.	F/C	6-11	251
	dleton	IMG Acad	demy Flo	orida
	Jr.	C	6-10	284
		Salem Pro	ер	
	Sr.	F/C	6-10	265
Julian Gamble	or.	r/C	0-10	200
	Shane Larkin Cincinnati, Ohio Dr. Phi Durand Scott New York, N.Y. Rice Bishop Daniels Raleigh, N.C. Word of G Malcolm Grant Brooklyn, N.Y. Winchen Trey McKinney Jones Milwaukee, Wis. South DeQuan Jones Stone Mountain, Ga. W Raphael Akpejiori Lagos, Nigeria Sunrise Ryan Quigtar Skyway, Wash. Renton Justin Heller Boca Raton, Fla. West E Rion Brown Hinesville, Ga. Liberty G Erik Swoope Lake Elsinore, Calif. Ha Garrius Adams Apex, N.C. Middle Cree Kenny Kadji Douala, Cameroon Pen Reggie Johnson	Shane Larkin Cincinnati, Ohio Dr. Phillips (Fla Durand Scott New York, N.Y. Rice Bishop Daniels Raleigh, N.C. Word of God Chris Malcolm Grant Sr. Brooklyn, N.Y. Winchendon Aca Trey McKinney Jones R-Jr. Milwaukee, Wis. South Milwaul DeQuan Jones Sr. Stone Mountain, Ga. Wheeler Raphael Akpejiori Lagos, Nigeria Sunrise Christian Ryan Quigtar Sr. Skyway, Wash. Renton Justin Heller So. Boca Raton, Fla. West Boca Rator Rion Brown So. Hinesville, Ga. Liberty County Erik Swoope So. Lake Elsinore, Calif. Harvard-W Garrius Adams Apex, N.C. Middle Creek Kenny Kadji R-So. Douala, Cameroon Pendleton Reggie Johnson	Shane Larkin Fr. G Cincinnati, Ohio Dr. Phillips (Fla.) Durand Scott Jr. G New York, N.Y. Rice Bishop Daniels Fr. G Raleigh, N.C. Word of God Christian Academy (Malcolm Grant Sr. G Brooklyn, N.Y. Winchendon Academy (Malcolm Grant Sr. G Brooklyn, N.Y. Winchendon Academy (Malcolm Grant Sr. G Milwaukee, Wis. South Milwaukee UM DeQuan Jones Sr. G/F Stone Mountain, Ga. Wheeler Raphael Akpejiori So. F Lagos, Nigeria Sunrise Christian Academ Ryan Quigtar Sr. G Skyway, Wash. Renton Justin Heller So. G Boca Raton, Fla. West Boca Raton Comm Rion Brown So. G Hinesville, Ga. Liberty County Erik Swoope So. F Lake Elsinore, Calif. Harvard-Westlake Garrius Adams Jr. G Apex, N.C. Middle Creek Kenny Kadji R-So. F/C Douala, Cameroon Pendleton IMG Acade Reggie Johnson Jr. C	Shane Larkin Fr. G 5-11 Cincinnati, Ohio Dr. Phillips (Fla.) Durand Scott Jr. G 6-5 New York, N.Y. Rice Bishop Daniels Fr. G 6-3 Raleigh, N.C. Word of God Christian Academy Malcolm Grant Sr. G 6-1 Brooklyn, N.Y. Winchender Academy (Mass.) Vil Trey McKinney Jones R-Jr. G 6-5 Milwaukee, Wis. South Milwaukee UMKC DeQuan Jones Sr. G/F 6-8 Stone Mountain, Ga. Wheeler Raphael Akpejiori So. F 6-10 Lagos, Nigeria Sunrise Christian Academy (Kan.) Ryan Quigtar Sr. G 5-11 Skyway, Wash. Renton Justin Heller So. G 6-2 Boca Raton, Fla. West Boca Raton Community Rion Brown So. G 6-6 Hinesville, Ga. Liberty County Erik Swoope So. F 6-6 Lake Elsinore, Calif. Harvard-Westlake Garrius Adams Jr. G 6-6 Apex, N.C. Middle Creek Kenny Kadji R-So. F/C 6-11 Douala, Cameroon Pendleton IMG Academy Florence Academy Florenc

Miami is not printing media guides this season.

Instead, find the online version at the link below:

http://mbbquide.theusports.com/mbbquide/pc/

2010-11 RESULTS

DATE OPPOMENT W/I SCORE

DATE	OPPOMEMT	W/L	SCORE
11/12	Jacksonville	W	89-77
11/15	at Memphis	L	68-72
11/19	N.C. Central	W	88-65
11/21	at Rutgers	L	45-61
11/24	McNeese State	W	79-59
11/27	at Florida Gulf Co	ast W	87-75
11/30	Ole Miss	W	86-73
12/04	West Virginia	W	79-76
12/12	Stetson!	W	68-54
12/18	vs. UCF^	L	78-84
12/21	vs. Oral Roberts!	W	69-56
12/22	vs. Rice!	W	73-67
12/23	vs. Akron!	W	69-61
12/30	Pepperdine	W	94-59
01/02	at Duke*	L	63-74
01/08	at Clemson*	L	72-79
01/15	Boston College*	W	72-71
01/19	Florida State*	L	53-55
01/23	at NC State*	L	70-72
01/26	North Carolina*	L	71-74
01/30	at Virginia Tech*	L	68-72
02/03	Georgia Tech*	W	59-57
02/05	Virginia*	WOT	70-68
02/09	at Wake Forest*	W	74-73
02/13	Duke*	L	71-81
02/15	at UNC Greensbor	o W	78-58
02/20	Clemson*	L	59-63
02/23	at Boston College	* W	73-64
02/26	at Florida State*	L	59-65
03/02	Maryland*	W	80-66
03/06	at Georgia Tech*	L	57-66
03/10	vs. Virginia%	WOT	69-62
03/11	vs. North Carolina	1% L	59-61
03/16	Florida Atlantic#	W	85-62
03/21	Missouri State#	W	81-72
03/23	at Alabama#	L	64-79
* ACC G			
	gas Holiday Hoops (Classic	
(Las \	/egas, Nev.)		

^ Orange Bowl Classic (Sunrise, Fla.)

% ACC Tournament (Greensboro, N.C.)

National Invitation Tournament

MIAMI DIGITAL GUIDE

Quick Facts

Nickname Hurricanes Mascot Sebastian the Ibis Conference Atlantic Coast President Dr. Donna E. Shalala Director of Athletics Shawn Eichorst Address 5821 San Amaro Driv Coral Gables, Fla. 33* Head Coach Jim Larranaga		Coral Gables, Fla.	Location
Capacity 7,200 Enrollment 14,078 Founded 1925 Colors Orange, Green, White Nickname Hurricanes Mascot Sebastian the Ibis Conference Atlantic Coast President Dr. Donna E. Shalala Director of Athletics Shawn Eichorst Address 5821 San Amaro Drin Coral Gables, Fla. 33		BankUnited Center	Stadium
Enrollment 14,078 Founded 1925 Colors Orange, Green, White Nickname Hurricanes Mascot Sebastian the Ibis Conference Atlantic Coast President Dr. Donna E. Shalala Director of Athletics Shawn Eichorst Address 5821 San Amaro Dring Coral Gables, Fla. 33		305-284-2111	Press Row
Founded 1925 Colors Orange, Green, White Nickname Hurricanes Mascot Sebastian the Ibis Conference Atlantic Coast President Dr. Donna E. Shalala Director of Athletics Shawn Eichorst Address 5821 San Amaro Dring Coral Gables, Fla. 3333 Head Coach Jim Larranaga			Capacity
Colors Orange, Green, White Nickname Hurricanes Sebastian the Ibis Conference Atlantic Coast President Dr. Donna E. Shalala Director of Athletics Shawn Eichorst Address 5821 San Amaro Dring Coral Gables, Fla. 33. Head Coach Jim Larranaga		14,078	Enrollment
Nickname Hurricanes Mascot Sebastian the Ibis Conference Atlantic Coast President Dr. Donna E. Shalala Director of Athletics Shawn Eichorst Address 5821 San Amaro Driv Coral Gables, Fla. 33* Head Coach Jim Larranaga		1925	Founded
MascotSebastian the IbisConferenceAtlantic CoastPresidentDr. Donna E. ShalalaDirector of AthleticsShawn EichorstAddress5821 San Amaro Driv Coral Gables, Fla. 33Head CoachJim Larranaga	5	Orange, Green, White	Colors
ConferenceAtlantic CoastPresidentDr. Donna E. ShalalaDirector of AthleticsShawn EichorstAddress5821 San Amaro Driv Coral Gables, Fla. 33Head CoachJim Larranaga		Hurricanes	Nickname
President Dr. Donna E. Shalala Director of Athletics Shawn Eichorst Address 5821 San Amaro Driv Coral Gables, Fla. 33* Head Coach Jim Larranaga		Sebastian the Ibis	Mascot
Director of Athletics Shawn Eichorst Address 5821 San Amaro Driv Coral Gables, Fla. 33* Head Coach Jim Larranaga		Atlantic Coast	Conference
Address 5821 San Amaro Driv Coral Gables, Fla. 33* Head Coach Jim Larranaga		Dr. Donna E. Shalala	President
Coral Gables, Fla. 33° Head Coach Jim Larranaga		Shawn Eichorst	Director of Athletics
Head Coach Jim Larranaga	e	5821 San Amaro Drive	Address
	46	Coral Gables, Fla. 3314	
		Jim Larranaga	Head Coach
Alma Mater Providence, 19/1		Providence, 1971	Alma Mater
Record at UM 0-0 / First season			Record at UM
Overall Record 470-334 / 28th season	n	470-334 / 28th season	Overall Record
2010-11 Overall Record 21-15		rd21-15	2010-11 Overall Reco
2010-11 ACC Record 6-10		6-10	2010-11 ACC Record
		9th	2010-11 ACC Finish

Coral Cables Ela

STAFF

Eric Konkol (Wisconsin-Eau Claire, '00)
Michael Huger (Bowling Green, '94)
Chris Caputo (Westfield (Mass.) State, '02)
Director of Operations: Mike Summey
Assoc. Director of Operations: Jamie Vathielil
Athletic Trainer: Wes Brown
Strength and Conditioning Coach: Jim Krumpos

HISTORY

First Season of Basketbal	l 1926
Overall All-Time Record	872-670
Year UM Joined ACC	2004-05
NCAA Appearances	Six
1960, 1998, 1999, 2000), 2002, 2008
Last NCAA Appearance	L, 75-72
Second Round vs. Texas	, 2008
NIT Appearances	10
1961, 1963, 1964, 1995	5, 1997,
2001, 2005, 2006, 2009	9, 2011
Last NIT Appearance	L, 79-64
Quarterfinals vs. Alahai	ma 2011

KEY RETURNERS

<u>Name</u>	Pts./Reb.	GP/S	Pos.	<u>Yr.</u>
Scott	13.6/4.2	36/35	G	Jr.
Grant	14.8/3.2 apg	36/36	G	Sr.
Johnson*	11.9/9.6	36/34	C	Jr.

^{*}Due to injury Johnson will not play until January

WHAT THEY ARE SAYING ABOUT LARRANAGA

Miami hit a grand slam in getting Jim Larranaga from George Mason. He is a fierce competitor and has loads of contacts. Great hire!

Jim is going to bring a certain spark. He's got a personality. You'll see them playing exciting basketball and, more importantly, with Jim, they'll play winning basketball. You have to get people excited about basketball and, in Miami, they have not been excited about college basketball.

- Dick Vitale

Coach Larranaga is the real deal. He's a winner, an inspirational leader, and he cares deeply about his players and staff. We're delighted to welcome him and his wife as the newest members of the Miami Hurricane family.

-University of Miami President Donna E. Shalala

Jim is a man of great character who will be a firstclass ambassador for the University of Miami, for this athletics department and our basketball program. His players will follow his philosophy and play fundamentally sound basketball.

- University of Miami Director of Athletics Shawn Eichorst

LARRANAGA BY THE NUMBERS

4 In 2006, Larranaga became the first coach at a mid-major school to take his team to the NCAA Final Four in 27 years.

5 Larranaga is no stranger to the ACC. In his seven seasons as an assistant coach at Virginia, the Cavaliers participated in the NCAA Final Four in 1981 and 1984, won three ACC Championships and finished in the top 5 of the AP rankings.

12 Larranaga has made 12 postseason appearances in the past 22 years, including five NCAA Tournaments.

17 With 443 Division I victories, Larranaga ranks No. 17 on the list of winningest active Division I head coaches.

27 Larranaga has 27 years of head coaching experience and has successfully transitioned two institutions into successful programs: Bowling Green and George Mason.

470 Larranaga's overall record is 470-344 in 28 years of being a head coach.

10 THINGS TO KNOW ABOUT CANES HOOPS

3 The Hurricanes have made a three-point basket in 311-straight games and have made at least one trey in 768 of 771 games since the NCAA adopted the three-point shot in 1986.

4 A Hurricane has led the ACC in three-point field goal percentage in four of the last five seasons — Malcolm Grant in 2011 (.428), Adrian Thomas in 2010 (.421) and Jack McClinton in 2009 (.453, with an ACC-high 3.2 threes per game) and 2007 (.440, with an ACC-high 2.9 threes per game).

5 The Hurricanes have advanced to the postseason five times in seven seasons, with four NIT appearances and one NCAA appearance.

8 Miami is entering its eighth season in the ACC. **10** Miami trails only Duke with 10 All-ACC Academic Men's Basketball Team selections over the last six years.

11 The Hurricanes return 11 players from its 12-man roster that went 21-15 last season.

12 UM has played in the postseason 12 of the past 17 years, five of which were in the NCAA Tournament.

14 In 14 years at Mason, Larranaga led the Patriots to five NCAA Tournament appearances (2011, 2008, 2006, 2001, 1999) - including the 2006 Final Four.

22 The Hurricanes have won 22 consecutive non-conference games at the BankUnited Center and have defeated 37 of its last 40 non-conference opponents at home.

80 The Hurricanes return 80 percent of their scoring, including 67 percent of their three-pointers.

2010-11 ACC FINAL STANDINGS

NOI III Calvilla	14-7	Z7-0	
Duke	13-3	32-5	
Florida State	11-5	23-11	
Clemson	9-7	22-12	
Boston College	9-7	21-13	
Virginia Tech	9-7	22-12	
Maryland	7-9	19-14	
Virginia	7-9	16-15	
Miami	6-10	21-15	
NC State	5-11	15-16	
Georgia Tech	5-11	13-18	
Wake Forest	1-15	8-24	
	כו־ו	0-ZT	

SOCIAL MEDIA

Joe Zagacki, play-by-play

Website: HurricaneSports.com

Twitter: @CanesHoops | @CanesCoachL

Josh Darrow, analyst

Facebook: /MiamiHurricanes | /MiamiBasketball

Numerical and Alphabetical Rosters

NUMERICAL ROSTER

No.	Name	Pos	Ht	Wt	Cl	Hometown (High School/Last School)
0	Shane Larkin	G	5-11	160	Fr.	Cincinnati, Ohio (Dr. Phillips (Fla.))
1	Durand Scott	G	6-5	202	Jr.	New York, N.Y. (Rice)
2	Bishop Daniels	G	6-3	175	Fr.	Raleigh, N.C. (Word of God Christian Academy)
3	Malcolm Grant	G	6-1	188	Sr.	Brooklyn, N.Y. (Winchendon Academy [Mass.]/Villanova)
4	Trey McKinney Jones	G	6-5	216	R-Jr.	Milwaukee, Wis. (South Milwaukee/UMKC)
5	DeQuan Jones	G/F	6-8	221	Sr.	Stone Mountain, Ga. (Wheeler)
10	Raphael Akpejiori	F	6-10	230	So.	Lagos, Nigeria (Sunrise Christian Academy [Kan.])
<u>11</u>	Ryan Quigtar	G	5-11	180	Sr.	Skyway, Wash. (Renton)
12	Justin Heller	G	6-2	185	So.	Boca Raton, Fla. (West Boca Raton Community)
<u>15</u>	Rion Brown	G	6-6	194	So.	Hinesville, Ga. (Liberty County)
21	Erik Swoope	F	6-6	230	So.	Lake Elsinore, Calif. (Harvard-Westlake)
25	Garrius Adams	G	6-6	200	Jr.	Apex, N.C. (Middle Creek)
35	Kenny Kadji	F/C	6-11	251	R-So.	Douala, Cameroon (Pendleton/IMG Academy/Florida)
42	Reggie Johnson	C	6-10	284	Jr.	Winston-Salem, N.C. (Winston-Salem Prep)
45	Julian Gamble	F/C	6-10	265	Sr.	Durham, N.C. (Southern Durham)

ALPHABETICAL ROSTER


No.	Name	Pos	Ht	Wt	Cl	Hometown (High School/Last School)
25	Garrius Adams	G	6-6	200	Jr.	Apex, N.C. (Middle Creek)
10	Raphael Akpejiori	F	6-10	230	So.	Lagos, Nigeria (Sunrise Christian Academy [Kan.])
15	Rion Brown	G	6-6	194	So.	Hinesville, Ga. (Liberty County)
2	Bishop Daniels	G	6-3	175	Fr.	Raleigh, N.C. (Word of God Christian Academy)
45	Julian Gamble	F/C	6-10	265	Sr.	Durham, N.C. (Southern Durham)
3	Malcolm Grant	G	6-1	188	Sr.	Brooklyn, N.Y. (Winchendon Academy [Mass.]/Villanova)
12	Justin Heller	G	6-2	185	So.	Boca Raton, Fla. (West Boca Raton Community)
42	Reggie Johnson	C	6-10	284	Jr.	Winston-Salem, N.C. (Winston-Salem Prep)
5	DeQuan Jones	G/F	6-8	221	Sr.	Stone Mountain, Ga. (Wheeler)
35	Kenny Kadji	F/C	6-11	251	R-So.	Douala, Cameroon (Pendleton/IMG Academy/Florida)
0	Shane Larkin	G	5-11	160	Fr.	Cincinnati, Ohio (Dr. Phillips (Fla.))
4	Trey McKinney Jones	G	6-5	216	R-Jr.	Milwaukee, Wis. (South Milwaukee/UMKC)
<u>11</u>	Ryan Quigtar	G	5-11	180	Sr.	Skyway, Wash. (Renton)
1	Durand Scott	G	6-5	202	Jr.	New York, N.Y. (Rice)
21	Erik Swoope	F	6-6	230	So.	Lake Elsinore, Calif. (Harvard-Westlake)

Head Coach: Jim Larranaga (Providence '71, 1st season) Assistant Coach: Eric Konkol (Wisconsin-Eau Claire '00) Assistant Coach: Michael Huger (Bowling Green '94) Assistant Coach: Chris Caputo (Westfield State '02)

PRO	NUNCIATIO	NS
1	Durand	dur-RAND
10	Ethasor	A-tha-saur
	Akpejiori	AHK-peh-jour-ee
11	Quigtar	KWIG-tar´
15	Rion	Ryan
25	Garrius	GÁRY-us
31	DeQuan	duh-KWAN
32	Swoope	Swope
35	Kadji [']	KAD-gee
Larr Hug	anaga er	LARE-uh-NAY-guh HUE-gur

Class Breakdowns

25	RNERS Garrius Adams	G	6-6	200	Jr.	Apex, N.C. (Middle Creek)
10	Raphael Akpejiori	F	6-10	230	So.	Lagos, Nigeria (Sunrise Christian Academy [Kan.])
5	Rion Brown	G	6-6	194	So.	Hinesville, Ga. (Liberty County)
5	Julian Gamble	F/C	6-10	265	Sr.	Durham, N.C. (Southern Durham)
J	Malcolm Grant	G	6-10	188	Sr.	Brooklyn, N.Y. (Winchendon Academy [Mass.]/Villanova)
2	Justin Heller	G	6-2	185	So.	Boca Raton, Fla. (West Boca Raton Community)
2	Reggie Johnson	C	6-10	284	Jr.	Winston-Salem, N.C. (Winston-Salem Prep)
_	DeQuan Jones	G/F	6-8	221	Sr.	Stone Mountain, Ga. (Wheeler)
1	Ryan Quigtar	G	5-11	180	Sr.	Skyway, Wash. (Renton)
•	Durand Scott	G	6-5	202	Jr.	New York, N.Y. (Rice)
21	Erik Swoope	F	6-6	230	So.	Lake Elsinore, Calif. (Harvard-Westlake)
NEW!	COMERS					
<u>NEW(</u>	Bishop Daniels	G	6-3	175	Fr.	Raleigh, N.C. (Word of God Christian Academy)
35	Kenny Kadji	F/C	6-11	251	R-So.	Douala, Cameroon (Pendleton/IMG Academy/Florida)
)	Shane Larkin	G	5-11	160	Fr.	Cincinnati, Ohio (Dr. Phillips (Fla.))
, -	Trey McKinney Jones	G	6-5	216	R-Jr.	Milwaukee, Wis. (South Milwaukee/UMKC)
	ncy McMinicy Jones	ď	0 3	210	II JI.	milwaukee, wis. (South milwaukee, omite)
BY CL						
15	Julian Gamble	F/C	6-10	265	Sr.	Durham, N.C. (Southern Durham)
	Malcolm Grant	G	6-1	188	Sr.	Brooklyn, N.Y. (Winchendon Academy [Mass.]/Villanova)
;	DeQuan Jones	G/F	6-8	221	Sr.	Stone Mountain, Ga. (Wheeler)
1	Ryan Quigtar	G	5-11	180	Sr.	Skyway, Wash. (Renton)
.5	Garrius Adams	G	6-6	200	Jr.	Apex, N.C. (Middle Creek)
2	Reggie Johnson	(6-10	284	Jr.	Winston-Salem, N.C. (Winston-Salem Prep)
	Trey McKinney Jones	G	6-5	216	R-Jr.	Milwaukee, Wis. (South Milwaukee/UMKC)
^	Durand Scott	G	6-5	202	Jr.	New York, N.Y. (Rice)
0	Raphael Akpejiori	F	6-10	230	So.	Lagos, Nigeria (Sunrise Christian Academy [Kan.])
5	Rion Brown	G	6-6	194	So.	Hinesville, Ga. (Liberty County)
2	Justin Heller	G E/C	6-2	185	So.	Boca Raton, Fla. (West Boca Raton Community)
35	Kenny Kadji	F/C	6-11	251	R-So.	Douala, Cameroon (Pendleton/IMG Academy/Florida)
<u>!1 </u>	Erik Swoope	F	6-6	230	So.	Lake Elsinore, Calif. (Harvard-Westlake)
	Bishop Daniels	G	6-3	175	Fr.	Raleigh, N.C. (Word of God Christian Academy)
)	Shane Larkin	G	5-11	160	Fr.	Cincinnati, Ohio (Dr. Phillips (Fla.))
BY ST	TATE / COUNTRY					
35	Kenny Kadji	F/C	6-11	251	R-So.	Douala, Cameroon (Pendleton/IMG Academy/Florida)
10	Raphael Akpejiori	F	6-10	230	So.	Lagos, Nigeria (Sunrise Christian Academy [Kan.])
21	Erik Swoope	F	6-6	230	So.	Lake Elsinore, Calif. (Harvard-Westlake)
12	Justin Heller	G	6-2	185	So.	Boca Raton, Fla. (West Boca Raton Community)
5	Rion Brown	G	6-6	194	So.	Hinesville, Ga. (Liberty County)
	DeQuan Jones	G/F	6-8	221	Sr.	Stone Mountain, Ga. (Wheeler)
<u>5 </u>	Malcolm Grant	G	6-1	188	Sr.	Brooklyn, N.Y. (Winchendon Academy [Mass.]/Villanova)
	Durand Scott	G	6-5	202	Jr.	New York, N.Y. (Rice)
25	Garrius Adams	G	6-6	200	Jr.	Apex, N.C. (Middle Creek)
15	Julian Gamble	F/C	6-10	265	Sr.	Durham, N.C. (Southern Durham)
<u>)</u>	Bishop Daniels	G	6-3	175	Fr.	Raleigh, N.C. (Word of God Christian Academy)
12	Reggie Johnson	C	6-10	284	Jr.	Winston-Salem, N.C. (Winston-Salem Prep)
)	Shane Larkin	G	5-11	160	Fr.	Cincinnati, Ohio (Dr. Phillips (Fla.))
11	Ryan Quigtar	G	5-11	180	Sr.	Skyway, Wash. (Renton) Milwaukee, Wis. (South Milwaukee/UMKC)
1	Trey McKinney Jones	G	6-5	216	R-Jr.	







HEAD COACH JIM LARRANAGA

First Season | Providence, 197

Hometown: Bronx, N.Y. | Head Coach: American International, 1977-79 | Bowling Green, 1986-97 | George Mason, 1997-2011 | Miami, 2011-present

LARRANAGA'S CAREER

Head Coach

2011-pres. University of Miami 1997-2011 George Mason University

1986-97 Bowling Green State University

1977-79 American International College

Assistant

1979-86 University of Virginia1971-76 Davidson College

Player / Coach

1977 Geronemo Basketball Club (Belgium)

EDUCATION

Providence College, 1971 B.A. Economics

Archbishop Malloy High School, 1967

NCAA APPEARANCES

2011 - George Mason 2008 - George Mason

2006 - George Mason (Final Four)

2000 - George Mason (Final Four,

1999 - George Mason

NIT APPEARANCES

2009 - George Mason

2004 - George Mason 2002 - George Mason

1997 - Bowling Green

1997 - Downing Green

1991 - Bowling Green

1990 - Bowling Green

PLAYING CAREER

Geronemo Basketball Club (Belgium) 1976-77 Providence College, 1967-71 Archbishop Molloy, 1963-67

MISCELLANEOUS

Clair Bee Coach of the Year, 2006 CAA Coach of the Year, 2011 CAA Coach of the Year, 1999

PERSONAL

Hometown: Bronx, N.Y. Born: Oct. 2, 1949 Wife: Liz

Sons: Jay and Jon

Follow Coach Larranaga @CanesCoachL on Twitter as he provides news from inside the program walls, insights on his life away from the court and regular updates about his appearances at camps with Dwyane Wade, Erik Spoelstra and many others.

COACH LARRANAGA ON TWITTER

Jim Larranaga was named the 12th head coach of the University of Miami men's basketball program on April 22, 2011.

Larranaga comes to Miami after serving as the head coach at George Mason for 14 seasons. He guided the program to five NCAA Tournament appearances (2011, 2008, 2006, 2001, 1999) — including an unprecedented run to the 2006 Final Four that captured

the nation's attention, defeating Michigan State, North Carolina, Wichita State and Connecticut along the way. Following that run, he was selected the 2006 Clair Bee Coach of the Year.

Larranaga built the Patriots' program into a perennial contender in the highly-regarded Colonial Athletic Association, winning more games than any other coach in program and conference history (273) en route to three conference titles (2008, 2001, 1999).

A two-time CAA Coach of the Year honoree, Larranaga earned the accolade in 2011, leading the Patriots to a 27-7 overall record and 16-2 conference mark en route to the CAA regular-season title and their fifth NCAA Tournament appearance under his leadership. Seeded a program-best eighth in the NCAA Tournament, George Mason rallied from a double-digit deficit to defeat ninth-seeded Villanova, 61-57, before falling to overall No. 1 seed Ohio State in the third round.

Larranaga's teams are known for their offensive efficiency and a frenetic defense dubbed the "Scramble." Last season, his Patriots — who were ranked 24th in the final RPI — finished the season 11th in the nation in three-point field goal percentage (39.5), 18th in scoring margin (10.3), 22nd in turnovers (11.1), 26th in assist-to-turnover ratio (1.28) and 37th in scoring defense (62.5). During its 16-game win streak — which catapulted Mason to No. 25 in the ESPN/USA Today Coaches Poll on Feb. 28 — all but four victories came by a double-digit margin. That streak included the 71-51 win at VCU on Feb. 15, with Mason holding the Rams to a season-low offensive output.

He became Mason's all-time leader in men's basketball victories with his 131st win on January 22, 2005, with a 77-58 decision at James Madison. He became the CAA's all-time leader in wins on February 4, 2006, when the Patriots defeated UNC Wilmington. His Mason teams went 182-89 in CAA play.

In 2006, Larranaga became the first coach at a mid-major

school to take his team to the Final Four in 27 years and earned an at-large berth for a CAA team for the first time in 20 years. Along the way, he led Mason to a school record in wins, the school's first-ever national ranking, George Mason's first-ever appearance in the Top 10 and the school's first wins over Top 10 teams.

The Patriots finished the year with a 27-8 record and a No. 8 ranking in the final USA Today/ ESPN Coaches Poll. Earlier that season, Mason cracked the polls at No. 25, but NCAA tournament wins over Michigan State, No. 10 North Carolina, Wichita State and No. 2 Connecticut vaulted Mason up the poll, into the national conscience and made Larranaga a household

The remarkable run at George Mason began just two years into Larranaga's tenure. After going 9-18 in his first year with the Patriots in 1997-98, Larranaga guided the 1999 Patriots'

WINNINGEST ACTIVE DIVISION I HEAD COACHES

	name	WILLS
1.	Mike Krzyzewski	900-284
2.	Jim Boeheim	856-301
3.	Jim Calhoun	855-367
4.	Roy Williams	643-163
5.	Bob Huggins	620-227
6.	Cliff Ellis	614-384
7.	Mike Montgomery	611-281
8.	Rick Pitino	597-220
9.	Bobby Cremins	567-367
10.	Stew Morrill	542-241
11.	Rick Barnes	524-257
12.	Rick Majerus	491-208
13.	Lon Kruger	479-304
14.	John Calipari	467-150
15.	Tubby Smith	467-198
16.	Bill Self	444-151
17.	Jim Larranaga	443-308

LARRANAGA'S CAREER RECORDS

2CU001	rears	overali	Conterence
American Internation	onal 1977-1979	27-26	none
Bowling Green	1986-1997	170-144	101-85
George Mason	1997-2011	273-164	165-79
Miami	2011-pres.		
Overall		470-334	266-164

COACH JIM LARRANAGA AT A GLANCE

2006 Clair Bee Coach of the Year 2001 CAA Coach of the Year 1999 CAA Coach of the Year 1997 MAC Coach of the Year Six 20-win seasons

Five NCAA Tournament appearances 2011, 2008, 2006, 2001, 1999 Six postseason NIT appearances 2009, 2004, 2002, 1997, 1991, 1990

28 All-Colonial Athletic Conference selections

Coached George Evans, who was a three-time CAA Player of the Year, the CAA Rookie of the Year, a three-time CAA Defensive Player of the Year and on the CAA All-Defensive Team three times.

Two AP All-America (honorable mention) players

Nine CAA All-Defensive Team selections
Fight CAA All-Rookie Team selections

Three Dean Ehlers Award winners - given to the CAA player who best meets the criteria of academic achievement, leadership and community service.

12 All-MAC Conference selections

Coached Antonio Daniels - MAC Player of the Year and MAC Freshman of the Year

Two MAC Freshman of the Year selections
Four MAC All-Freshman Team selections

COACH LARRANAGA'S MILESTONE VICTORIES

victory	vate	Upponent	Score	2CU00I
50	02/10/88	Miami (Ohio)	65-59	Bowling Green
100	02/23/91	Kent State	84-57	Bowling Green
150	12/22/94	at Ohio State	59-50	Bowling Green
200	12/27/97	Northeastern	66-60	George Mason
250	12/20/00	Coastal Carolina	81-65	George Mason
300	12/02/03	East Carolina	76-65	George Mason
350	01/26/06	William & Mary	81-58	George Mason
400	02/27/08	William & Mary	68-59	George Mason
450	12/08/10	Loyola (Md.)	66-52	George Mason

squad to a 19-11 overall record and a 13-3 CAA mark. That season, he earned his first Coach of the Year accolades in the CAA and NABC District 4 after making a 10-game improvement and leading the program to its first-ever conference regular season championship, its second CAA Tournament title and first NCAA Tournament appearance since 1989.

The Patriots followed that with another 19-11 overall mark in 1999-2000, tying for first place in the CAA at 12-4 and earning the top seed in the conference tournament. In 2000-01, the Patriots finished 18-12 overall and 11-5 in the CAA, good for a tie for second place, and they won the CAA Tournament title and advanced to the NCAA Tournament for the second time in three years. The Patriots produced another solid campaign with a 19-10 overall record (13-5 in the CAA) and a NIT berth in 2001-02. Mason's 2002-03 roster was hampered by injuries, but managed to pull together a 16-12 record (11-7 in the CAA), and a fourth-place CAA finish.

In 2003-04, Larranaga led the Patriots to a 7-2 non-conference record and to a school-record 23-win season, as Mason finished 23-10 on the year, its first 20-or-more win campaign in 14 years. Gaining an NIT berth (the Patriots fourth postseason appearance in six years), Larranaga led Mason to two consecutive postseason

victories for the first time in school history, and in the process, earned his first postseason.

Under Larranaga, the Patriots won three CAA titles, including the 2008 championship when Mason went 23-11. The Patriots have appeared in the postseason each of the past four seasons for the first time in Mason history, advancing to the NCAA Tournament in 2008, the NIT in 2009, the CollegeInsider.com Postseason Tournament in 2010 and back to the NCAA Tournament in 2011.

With 28 years of head coaching experience, the native of Bronx, N.Y., previously served as the head coach at Bowling Green for 11 seasons (1986-1997) and at Division II American International for two seasons (1977-79).

At Bowling Green, he made an immediate impact in his first season. In 1986-87, the Falcons were the nation's most improved team under a first-year head coach that took over a program with a losing record, posting a 15-14 record for an eight-game improvement over the previous season. Larranaga went on to record a 170-144 mark in 11 years at Bowling Green, earning the 1997 Mid-American Conference Coach of the Year honors after leading Bowling Green to a 22-10 record, a conference regular season co-championship and a berth in the National Invitation Tournament. The 22 victories were the most by a Bowling Green team in 47 years and the 13 conference wins were the second-highest total in Falcon history.

Larranaga's 170 victories at Bowling Green ranked second all-time on the Falcons' coaching list and he was only the second coach to record consecutive postseason appearances. Larranaga led his squad to NIT berths in 1990 (18-11) and again in 1991 (17-13), the first time the Falcons enjoyed back-to-back postseason appearances since the early '60s. Bowling Green won better than 61 percent of its games in Larranaga's last four years, recording a 70-44 mark during that stretch. The Falcons finished fourth or better in the MAC in five of Larranaga's 11 seasons and he is among the winningest coaches in MAC history.

Larranaga received his first head coaching position in 1977 when he was named to the post at American International, a Division II program in Springfield, Mass. Taking over a team that had suffered through five consecutive losing seasons prior to his arrival, Larranaga turned AIC into a winning program in his first year and compiled a 28-25 mark in two seasons.

A 1971 graduate of Providence College with a degree in economics, Larranaga was a four-year letterman for the Friars. As the team captain in his senior season, he led Providence to a 20-8 record and an NIT appearance. He graduated as the school's fifth all-time leading scorer with 1,258 points and was selected in the sixth round of the draft by the Detroit Pistons of the National Basketball Association. He was the team's top scorer as a sophomore and junior and was named New England's Division I Sophomore of the Year in 1969. He was inducted into the Providence College Hall of Fame in 1991.

His first coaching opportunity came at Davidson College, where he served as an assistant coach to Terry Holland. Davidson captured three Southern Conference regular-season championships and an NIT berth in his five years there, and he compiled a 47-12 record doubling as the freshman team coach. In 1976, he left Davidson and spent one season as player-coach for the Geronemo Basketball Club in Belgium.

After his two-year stint at American International, Larranaga was reunited with Holland at the University of Virginia in April 1979. An assistant coach under Holland for seven seasons from 1979-86, he helped the Cavaliers reach the NCAA Final Four on two occasions (1981, 1984), finish in the top five of the AP and UPI polls and average more than 24 victories per season. The Cavaliers were 169-62, won three regular-season Atlantic Coast Conference championships and made four NCAA Tournament appearances. Virginia also made a pair of NIT appearances, winning the NIT Championship in 1980. Larranaga was on the staff during the careers of three-time National Player of the Year Ralph Sampson and NBA first-round draft choice Olden Polynice.

Larranaga, 62, and his wife, Liz, have two sons — Jay, who played for his father at Bowling Green and is the head coach of the NBDL's Erie Bayhawks, and Jon, who was a member of his father's George Mason teams from 1999-2003 — and four grandchildren.

LARRAN	AGA YEAR-BY-YEAR	}			
		Overall	Confe	rence	Post-
Year	School	W-L	W-L	Finish	Season
1977-78	American International	14-13			
1978-79	American International	13-13			
1986-87	Bowling Green	15-14	10-6	3	
1987-88	Bowling Green	12-16	7-9	t-5	
1988-89	Bowling Green	13-15	6-10	t-6	
1989-90	Bowling Green	18-11	9-7	t-3	NIT 0-1
1990-91	Bowling Green	17-13	9-7	t-4	NIT 0-1
1991-92	Bowling Green	14-15	8-8	5	
1992-93	Bowling Green	11-16	8-10	t-6	
1993-94	Bowling Green	18-10	12-6	t-2	
1994-95	Bowling Green	16-11	10-8	t-5	
1995-96	Bowling Green	14-13	9-9	t-6	
1996-97	Bowling Green	22-10	13-5	t-1	NIT 0-1
1997-98	George Mason	9-18	6-10	6	
1998-99	George Mason	19-11	13-3	1	NCAA 0-1
1999-00	George Mason	19-11	12-4	t-1	
2000-01	George Mason	18-12	11-5	3	NCAA 0-1
2001-02	George Mason	19-10	13-5	2	NIT 0-1
2002-03	George Mason	16-12	11-7	4	
2003-04	George Mason	23-10	12-6	3	NIT 2-1
2004-05	George Mason	16-13	10-8	6	
2005-06	George Mason	27-8	15-3	t-1	NCAA 4-1
2006-07	George Mason	18-15	9-9	5	
2007-08	George Mason	23-11	12-6	2	NCAA 0-1
2008-09	George Mason	22-11	13-5	2	NIT 0-1
2009-10	George Mason	17-15	12-6	4	CIT 0-1
2010-11	George Mason	27-7	16-2	1	NCAA 1-1
2011-12	Miami				
	Overall	470-334	266-1	64	



ASSISTANT CHRIS CAPUTO

First Season | Westfield (Mass.) State College, 2002

Chris Caputo enters his first season with the Hurricanes and his 10th season on head coach Jim Larranaga's staff. Entering his seventh season as an assistant coach, his primary responsibilities include recruiting and scouting the opposition.

Caputo played a major role in George Mason's run to the Final Four in 2006, putting together scouting reports to prepare the Patriots as they played nationally-ranked teams and future NBA players in nearly every round.

He has also helped lead the Patriots to the postseason for a Mason-record four-straight seasons -including NCAA berths in 2008 and 2011. In 2011, the team defeated Villanova to advance to the third round of the NCAA Tournament, earned a regular-season CAA title and posted a school-record tying 27 wins. In 2009, he helped Mason to an NIT bid and its second-straight 20-win season, and in 2008, Caputo helped the Patriots to their second-highest win total in school history as they beat nationally-ranked Kansas State and won the CAA title for the first time since 2001.

As an assistant at Mason, Hoopscoop.com named him one of the Top 25 non-BCS assistant coaches in the nation. In 2010, Caputo attended the Villa 7 Consortium, an educational symposium and networking opportunity for some of the nation's top assistants. In 2011 alone, 19 alum of Villa 7 have been hired as head coaches.

Prior to becoming an assistant coach, Caputo worked on Larranaga's staff as the video coordinator, coordinated the staff recruiting database and mailing system, as well as serving in other administrative capacities.

A native of Elmhurst, N.Y., Caputo is a 2002 graduate of Westfield (Mass.) State College with a degree in finance and economics. He was a four-year letterwinner as a point guard for the Division III Owls, and served as captain and earned the team's Outstanding Contributor Award as a senior. A 1998 graduate of Archbishop Molloy High School - Larranaga's alma mater, he too played for legendary head coach Jack Curran.

Caputo and his wife Julie married in May.



ASSISTANT MICHAEL HUGER

First Season | Bowling Green State University, 1994

Michael Huger enters his first season at the University of Miami and his fifth season as an assistant coach for head coach Jim Larranaga assisting in all aspects of the program. He brings six seasons of collegiate coaching experience and nearly a dozen years of professional basketball experience to Coral Gables.

In four seasons at George Mason, Huger helped lead the Patriots to the postseason every year -including NCAA berths in 2008 and 2011. In 2011, the team defeated Villanova to advance to the third round of the NCAA Tournament, earned a regular-season CAA title and posted a school-record tying 27 wins. In 2009, he helped Mason to an NIT bid and its second-straight 20-win season, and in 2008, Huger helped the Patriots to their second-highest win total in school history as they beat nationally-ranked Kansas State and won the CAA title for the first time since 2001.

Huger began his coaching career at Longwood University (Va.) under Mike Gillian, a former Mason assistant coach under Larranaga, where he spent two seasons.

Before joining the coaching ranks, Huger played professional basketball in Europe, spending two years in Holland (1994-96) and nine in Belgium (1996-2005). He was selected Dutch League MVP in 1996 after averaging 25.3 points and 5.8 assists, and went on to earn First Team All-Belgium honors in 2000 and 2004 after leading his clubs to Belgium Cup championships in both seasons.

A native of New York City, Huger is a 1994 graduate of Bowling Green State University with a bachelor's degree in education. There he played for Larranaga from 1989-93, helping the Falcons to a pair of NIT appearances. He earned Mid-American Conference honors in his final two seasons, and was a Naismith Award nominee and the runner-up for conference player of the year as a senior. As a prep player, he helped lead Stevenson High School (Bronx) to back-to-back PSAL City Championships in 1988 and 1989.

Huger and his wife, Tonya, are expecting a child in the fall.



ASSISTANT ERIC KONKOL

First Season | Wisconsin - Eau Claire, 2000

Eric Konkol enters his first season at the University of Miami and eighth as a member of head coach Jim Larranaga's staff. He assists in all aspects of the program including recruiting, practices, individual player workouts and game preparation.

Konkol previously worked with Larranaga at George Mason from 2002-03 through 2004-05 and 2007-08 through last season, helping to develop 12 All-ACC selections, five CAA All-Rookie honorees and 16 professional players. In the interim, he spent two years coaching at national power Hopkins High School in Minnesota under Ken Novak, Jr. who was named 2011 ESPN RISE National Boy's Basketball Coach of the Year - and had a short stint on the coaching staff at North Dakota State.

Since rejoining Larranaga's staff, he helped guide the Patriots to four-straight postseason appearances for the first time in Mason history - including NCAA berths in 2008 and 2011. In 2011, the team defeated Villanova to advance to the third round of the NCAA Tournament, earned a regular-season CAA title and posted a school-record tying 27 wins. In 2009, he helped Mason to an NIT bid and its second-straight 20-win season, and in 2008, Konkol helped the Patriots to their second-highest win total in school history as they beat nationally-ranked Kansas State and won the CAA title for the first time since 2001. The Patriots also advanced to the NIT in 2004.

Designated as the team's "offensive coordinator" at Mason, Konkol oversaw the 2011 offense that ranked 27th nationally in efficiency (kenpom.com) and ranked among the NCAA's leaders in three-point field goal percentage (11th, 39.5 percent), field goal percentage (26th, 47.1 percent) and assist to turnover ratio (26th, 1.28).

In addition, Konkol was responsible for coordinating Mason's schedule, which was pivotal to the Patriots earning just their second at-large bid to the NCAA Tournament in 2011 - and just the fifth at-large invitation for a CAA squad.

He served as Mason's scouting director from 2002-05 and helped recruit the top non-BCS recruiting class in 2009 according to ESPN.com. Additionally, he monitored the academic progress of the men's basketball student-athletes, graduating 20 of 22 student-athletes who completed their eligibility - with two more students set to graduate in May 2011. In both 2009 and 2010, the program was recognized by the NCAA with an Academic Progress Rate in the nation's top 10 percent.

Konkol previously worked on Buzz Peterson's staff as a student assistant for NIT champion Tulsa in 2000-01 and as a graduate administrative assistant at Tennessee in 2001-02, earning a master's degree in sport management. For the Vols, he assisted in film breakdown and statistical analysis of games, practices and individual workouts, co-directed Tennessee's summer basketball camps and coaches' clinics, organized the recruiting database and mailing system, and put together for the official basketball newsletter.

A native of Amherst, Wis., Konkol is a 2000 graduate of the University of Wisconsin at Eau Claire with a bachelor's degree in kinesiology, with an emphasis in exercise management. He played three seasons of basketball for the Division III program - advancing to the national championship game in 2000. He received the team's Inspiration Award after his junior and senior seasons with the Blugolds, and was an honorary captain as a senior. Konkol shot 40.8 percent from the field, including 40.6 percent from three-point range, and hit 89.7 percent from the line for his career.

He spent his first two years, including one redshirt season, at the University of Wisconsin at Platteville playing for current Wisconsin head coach Bo Ryan. A 1995 graduate of Amherst High School, he was a three-sport athlete (basketball, baseball and cross country) and closed his prep career at the school's all-time leading scorer with 1,871 points.

Konkol and his wife Meagan, have two sons, Ethan and Ryan.



DIR. OF OPERATIONS MIKE SUMMEY

Mike Summey enters his third season as Director of Basketball Operations for the Hurricanes.

In this capacity, Summey oversees the day-to-day administrative operations of the basketball program.

A 1997 graduate of NC State, Summey has an extensive coaching background, including serving as the head coach at Bethany College (W. Va.) during the 2008-09 season and two years as the assistant head coach at North Florida from 2006-

08, aiding in the Ospreys' transition to NCAA Division I.

As the head coach for Division III Bethany in 2008-09, the Bison went 17-12 and finished second in the Presidents Athletic Conference with a 9-3 mark en route to a PAC championship game berth and an ECAC South Region Tournament invitation. Despite losing four starters, Summey posted the best record in Bethany history for a first-year head coach.

At UNF, he coordinated the recruiting efforts, compiled scouting reports on the opponents and

served as the camp director for the UNF team and individual camps

Summey also served for two years as an assistant coach at The Citadel. In his first season, he worked with perimeter players and helped Matt Davis lead the Southern Conference in three-point percentage (.471), while his work with the post players the next season was pivotal in J'mel Everhart becoming just the second Bulldog to earn Southern Conference All-Tournament Team honors.

Summey's career has also included stops at Queens (N.C.) University in Charlotte as the top assistant in 2003-04 and four seasons as an assistant at Saint Francis (Pa.) University. At St. Francis, his work with the perimeter players was highlighted with three players leading the Northeast Conference i three-point percentage from 2000-03.

A native of Hickory, N.C., Summey earned a degree in political science from NC State in 1997. As a student, he served as the head manager as a senior and then as graduate manager for two years, assisting with then-head coach Herb Sendek's transition to the Wolfpack.



ASSOC. DIR. OF OPS JAIME VATHIELIL

Jaime Vathielil enters his first season with the Hurricanes as the Associate Director of Basketball Operations. His primary responsibilities include coordinating video operations, opponent scouting, and assisting with the overall operations of the team.

Last season, Vathielil worked for the Miami Heat as a seasonal video intern. He was responsible for breaking down opponent game video, scouting personnel tendencies, and completing video projects for the coaching and front office

completing video projects for the coaching and front office staff. The team won 58 games, finishing the regular season second in the Eastern Conference. The year culminated in the 2011 NBA Finals.

Vathielil worked the summer of 2010 as a player development assistant at ATTACK Athletics in Chicago, where he assisted Tim Grover, Michael Jordan's longtime personal trainer, and Mike Procopio, among the top player development coaches in the country and strategic game management coach for Kobe Bryant, to train NBA, college, high school, and international basketball players. He also created video edits for clients of the individual skills and team concepts taught in workouts to help improve their game.

Prior to joining ATTACK Athletics, Vathielil worked the 2009-2010 season on Austin Ainge's staff as a basketball operations intern with the Maine Red Claws of the NBA Development League. Vathielil assisted with scouting opponent game video, team practice, player development, and preparation for the NBA Development League Draft. The teams 27 victories tied an NBA D-League record for wins by an expansion team.

Vathielil earned his Master of Science in Sport Administration from the University of Miami in 2009. While working toward his degree, he was a graduate manager for the Hurricanes basketball team from 2007-2009, assisting with video scouting, team practice, individual player development, statistical analysis, and film exchange. In 2007-2008, the program had one of its most successful seasons. The team posted 23 wins (second most in school history), finished a program-best fifth in the ACC, and produced Miami's first First Team All-ACC selection in Jack McClinton. The Canes returned to the national rankings and advanced to the second round of the NCAA tournament.

A native of Parkland, Fla., Vathielil is a graduate of the University of Florida, earning his Bachelor of Science in Business Administration in 2007.



STRENGTH COACH JIM KRUMPOS

Jim Krumpos enters his first season at the University of Miami as the strength and conditioning coach for the Hurricanes' men's basketball and women's soccer programs.

Krumpos previously served as the associate director of performance enhancement for the University of Arizona since February of 2008. He was the head strength and conditioning coach for the men's basketball, baseball, men's and women's golf, women's volleyball and women's soccer teams, designing and implementing year-round workouts, focusing on strength, speed, agility,

explosiveness, balance and conditioning. He produced sport-specific programs that included technique instruction, testing and evaluating, in addition to reconditioning injured student-athletes in conjunction with the sports medicine staff.

Krumpos initially worked with the Wildcats as an intern and assistant strength coach from 2000-03. He was responsible for the nationally-ranked baseball program, as well as the cross country teams. Additionally, he assisted with the strength and conditioning efforts with Arizona's football, women's basketball, women's soccer and swimming and diving programs. Prior to returning to Arizona, Krumpos was the director of the strength and conditioning program at Cal State Fullerton in 2007-08 where he designed and implemented the year-round strength and conditioning programs for all 13 intercollegiate sports.

Krumpos also spent four years as an assistant strength and conditioning coach at UNC Charlotte from 2003-07, working with the women's basketball, baseball, men's and women's soccer, volleyball and men's and women's tennis teams.

Over his career, he has also worked with athletes in all levels of professional sports - including the NBA. NFL. MLB, arena football and minor league baseball, in addition to Olympic medalists.

A 2003 graduate of Arizona, Krumpos has a bachelor's degree in interdisciplinary studies with an emphasis in physiology, physical education and psychology. He added a master's degree in liberal studies from Charlotte in 2006. His current certifications include: P.I.C.P. strength and conditioning specialist level two, certified strength and conditioning specialist, USAW club coach, N.A.S.M performance enhancement specialist, N.A.S.M corrective exercise specialist and N.A.S.E specialist in speed and explosion.

Krumpos and his wife, Kristin, have a two-year old son, Carson, and a newborn daughter, Abigail.



ATHLETIC TRAINER WES BROWN

Wes Brown is in his fifth year at the University of Miami as an Assistant Athletic Trainer, providing the daily medical care for both the men's basketball and women's rowing teams.

Prior to his arrival at UM, Brown spent five years at UNC Wilmington where he served as the Director of Sports Medicine for three years. While at UNCW, he served as the athletic trainer for the men's basketball program, as well as the Seahawk

men's track & field team

Brown is a certified Performance Enhancement Specialist and a Corrective Exercise Specialist, certifications held by approximately 93% of the athletic trainers in the NBA due to the effectiveness of these programs in preventing and treating athlete injuries.

A native of Jacksonville, N.C., Brown earned a bachelor's degree in athletic training from UNCW in 2000, before earning his master's in athletic training from Old Dominion University in 2002.



Team photo ID Back row (left to right): Rion Brown, DeQuan Jones, Ethasor Raphael Akpejiori, Kenny Kadji, Reggie Johnson, Julian Gamble, Garrius Adams, Erik Swoope, Justin Heller.

Front row (left to right): Bishop Daniels, Trey McKinney Jones, Durand Scott, Assistant Chris Caputo, Assistant Eric Konkol, Head Coach Jim Larranaga, Assistant Michael Huger, Director of Operations Mike Summey, Malcolm Grant, Ryan Quigtar, Shane Larkin.



Andrea Mortley Administrative Support



Alecia Pynn Administrative Support



Kourosh Agahdel GA



Chris Alvarez GA



Ben Reid GA



Amy Woodruff
Communications




Joe Zagacki Radio Play-by-Play



Josh Darrow Radio Analyst


2011-12 Photo Roster



25 Garrius Adams Jr. | G | 6-6 | 193 Apex, N.C. Middle Creek



10 Raphael Akpejiori So. | F | 6-10 | 230 Lagos, Nigeria Sunrise Christian Academy (Kan.)




15 Rion Brown So. | G | 6-6 | 194 Hinesville, Ga. Liberty County



Bishop Daniels
Fr. | G | 6-3 | 175
Raleigh, N.C.
Word of God Christian Academy



45 Julian Gamble Sr. | F/C | 6-10 | 265 Durham, N.C. Southern Durham




3
Malcolm Grant
Sr. | G | 6-1 | 188
Brooklyn, N.Y.
Winchendon Acad./Villanova



12 Justin Heller So. | G | 6-2 | 185 Boca Raton, Fla. West Boca Raton Community



42 Reggie Johnson Jr. | C | 6-10 | 284 Winston-Salem, N.C. Winston-Salem Prep



5 DeQuan Jones Sr. | G/F | 6-8 | 221 Stone Mountain, Ga. Wheeler




35 Kenny Kadji R-So. | F/C | 6-11 | 251 Douala, Cameroon Pendleton/IMG/Florida




O Shane Larkin Fr. | G | 5-11 | 160 Cincinnati, Ohio Dr. Phillips (Fla.)



4
Trey McKinney Jones
R-Jr. | G | 6-5 | 216
Milwaukee, Wis.
South Milwaukee/UMKC



11 Ryan Quigtar Sr. | G | 5-11 | 180 Skyway, Wash. Renton



1 Durand Scott Jr. | G | 6-5 | 202 New York, N.Y. Rice High



21 Erik Swoope So. | F | 6-6 | 230 Lake Elsinore, Calif. Harvard-Westlake



Jim Larranaga



Eric Konkol



Michael Huger



Chris Caputo



Mike Summey



GARRIUS ADAMS Junior | Guard | 6-6 | 193

5 10 0

10

11

16

0 4 ō

2

2 8 2

6 4

2010-11 Opposition P Jacksonville 3

at Memphis N.C. Central

at Rutgers McNeese St.

at FGCU Ole Miss West Virginia

Oral Roberts

Pepperdine at Duke

at Clemson

BC Florida St.

at NC State UNC

at Virginia Tech

Georgia Tech Virginia at Wake Forest

Duke

at UNCG

Clemson

Stetson

Rice

1

Ö

Akron

Adams Season / Career Highs **Points**

Career: 16, at UNGC 02/15/11

Rebounds Season:

Career: 9, vs. Virginia 2/5/11

Assists Season:

Career: 6, vs. McNeese State 11/24/10

Steals Season:

Career: 3, (3x) last at UNCG 2/15/11

Blocked Shots

Career: 2, (2x) last vs. Boston College 1/19/10

Field Goals

Season:

Career: 6, at UNCG 2/15/11 **Field Goal Attempts**

Season:

Career: 11, at UNCG 2/15/11

Free Throws

Season: Career: 7, vs. UCF 12/18/10

Free Throw Attempts

Career: 12, vs. UCF 12/18/10 3-Point Field Goals

Season: Career: 4 at Clemson 1/8/11

3-Point Field Goal Attempts

87	r			ч
8	Б	4	6	,
	K	E	S	я
	- 1	N.	7/	48
	-			M
	-		1	

CAREER STATISTICS

GS 540

31

1014

1554

Season

2009-10

TOTAL

A. C. L. (2010 11) Di . L. (120		
As a Sophomore (2010-11): Played in all 36 games, with 24 starts - in-	2009-10	
cluding a stretch of 15 straight during ACC play (1/15-3/6) Averaged 7.3		<u>R</u>
points, 3.7 rebounds, 1.8 assists and 1.0 steal in 28.2 minutes per game	ite central	4
		2
Played at least 20 minutes in 33-of-36 games this season, with his 1,014	UNC Wilmington 0	0
minutes on the hardwood ranking 17th in program history Scored in	South Carolina 3 2	2
double-figures 12 times, including seven times versus ACC opponents		3
	Minnesota 2 1	1
Grabbed five-plus boards 11 times this season, including a season-high	at Boston College 4 1	1
nine in the overtime win over Virginia (2/5).		4
•		5
		8
As a Freshman (2009-10): Averaged 3.8 points and 2.1 rebounds per	Bethune-Cookman 6	2
game, playing in 32 games as a true freshman tying Reggie Johnson	at Pepperdine 5 1	1
, , , ,	Wake Forest 0 1	1
for the second-most appearances among UM freshmen in 2009-10		2
Started seven-straight games in ACC play also second most among UM		2
freshmen, posting 3.9 points and 1.7 boards per outing versus confer-	Boston College 2 2 at Maryland 4 1	1
	Virginia Tech 3 1	1
ence opponents Knocked down a three-pointer in seven of his last 12		3
games Scored in double figures twice, including season- and game-high		3
	Georgia Tech 6 3 at Clemson 5 0	3 0
13 points at Wake Forest (2/2) on a season-best 4-of-8 shooting from the		2
field including a season-best 3-for-5 from beyond the arc with three		3
,	NC State 9 1	1
rebounds and a steal.	at North Carolina 0 1	1
	Florida St 0 3)

Total

Pct.

.322

388

.365

FGA

227

345

FG

38

88

126

16.9

28.2

22.9

3-Point

FGA

89

203

FG

26 35

Apex, N.C. | Middle Creek

	at North Carolina Florida St. Wake Forest Duke		0 0 0	1 2 0	0 0 0 0 0	at BC at Florida St. Maryland at Georgia Te Virginia UNC FAU Missouri St. at Alabama		7 4 7 10 0 4 8 4	6 8 4 1 5 3 2 3 4	4 3 1 2 1 1 1		Foul Dis Season: Career: Minute Season:	qualifi - s	, (3x) last at Virginia Tech 1/30 ualifications 0, vs. Virginia 2/5/11					
t.	Free Throv FT FTA		ws Pct.	Off.		Rebo Def.	unds Tot.	Avg.	PF		F0	Ast.	TO	Blk	Stl		ing Avg.		
92	19	29	.655	1	9	47	66	2.1	20	(0	19	25	6	23	121	3.8		
)7	51	75	.680	3	7	95	132	3.7	68	(0	66	60	6	37	262	7.3		
00	70	104	.673	5	6	142	198	2.9	88	(0	85	85	12	60	383	5.6		

High School: Ranked among the top 20 shooting guards by ESPN and among top 30 by Scout... Averaged 21.8 points per game as a senior en route to setting a new Middle Creek High School scoring record in career points... In 2009, named to N.C. Basketball Coaches Association District 5 All-District First Team and NCPreps.com All-State Boys Basketball Team... Competed in the North Carolina/South Carolina All-Star Classic... As a junior, averaged 18.2 points and 7.8 rebounds per game en route to NCHSAA 4-A All-State honors... Coached by David Kushner... Averaged 20.1 points per game with his AAU team -- Garner Road, and was named to the all-tournament team at the Bob Gibbons Tournament of Champions in May 2008... Also recruited by Wake Forest, NC State, Virginia Tech and South Carolina.

Personal: First name is pronounced GARY-us ... Born Nov. 15, 1990 ... Son of Valerie and Gary Adams ... Brother to Devon, Ashley and Destiny ... A sports administration major with aspirations of becoming the general manager of an NBA team... Off the court, enjoys music.

Fast Breaks: Garrius Adams

They are stories of perseverance. Stories about growing up, becoming men and being a part of a family. One-by-one, we hear from them. These are the Miami Hurricanes...

I was raised in Raleigh, NC. I was born and raised there. I was the only child and I had a lot of family to support me. When I was growing up I played basketball and soccer. Soccer was actually my first love. I played soccer until I was 13 or 14. It got way too hot in North Carolina, it's like a dry heat, so I just stuck with an indoor sport.

I started playing basketball when I was five or six. Probably because that's when those Fisher Price goals started coming out and I was dunking and all of your friends were talking about how high you could dunk on your Fisher Price goal.

I secretly wish I was five inches taller. I wish I was 7 feet. I feel like everything in basketball would be so much better if I was 7 feet.

I'm a Miami Hurricane because of my teammates, because of how they treated me so well on my visit. Also because I have a grandmother here and she always wanted me to visit more and it was awkward because I did not know I would be going here. Since I was an only child and really close to my family I thought I would stay in the state of North Carolina. But after taking a visit, I met my grandmother and just seeing her again here, I knew I would have another time here outside of school. She comes to games and tries to be the loudest one in the stands.

When I played basketball as a kid, I pretended to be Kobe Bryant, that was my favorite player. He still is, hands down. There was nobody else I imitated. I always watched Michael Jordan but Kobe was more of my time and he was doing all of the dunks and he was athletic and I stuck with him.

Playing basketball has given me something to do to keep me occupied and it is what I've been doing since I was a little kid. It's one of the best things I know how to do. It's kept me out of a lot of trouble.

My family is mostly from the East Coast. I probably have a family member in every state on the East Coast which is good because I always have support. My family is really strong and really close so my family is really big to me.

Competition is hard work and fun. Being born and raised in North Carolina, the ACC is everything. Competition is the most fun I've had, just being in this conference every night in and out.

The U is very family orientated and a really nice community. It's pretty much a small community and city and I really like it. I've been here for three years now. I haven't had any problems.

When I was introduced to Coach L I was very nervous and excited. I was excited to see what he had to say. When we first met him it was right when he had his conference and his excitement to me was just incredible. It was something you just had to be there to see it and you could tell he took his job very seriously from the first day. Ever since then we've had a good time.

The hardest part about being away from home probably family, especially when I have five little nephews and to not see them grow up

and they're growing up with all women. I don't really like that too much. I always wanted to be that male figure since I never had one. I had my father but I never had a brother. You miss a lot of events and stuff like that.

One thing everybody should know about Miami Basketball is it's a different team this year. Coach L is really doing a good job of setting down a great foundation of fundamentals. He's doing a really great job of just building character around the whole program and I think by the end of this year you'll definitely see the change and when you watch us play it's a big change.

I'm closest on the team with Durand and Reggie. Durand and I are in the same year. We're the only two left of our class. Because we're in the same year we're usually in the same housing. For example last year Durand and I were neighbors and we were the only two who were always together and had a lot of time together. Reggie and I are both from North Carolina. I knew him before I came here so we go home, we plan trips together to go home. I go stay with him and he stays with me so we're always together.

I'll never forget my visit to the University of Miami when I was in high school. I took a lot of visits before I committed here. The thing I won't forget is the family atmosphere. I felt coming down here, especially with my team, is kind of like I just fit in which is exactly what I was looking for. In basketball you're always getting better but sometimes with people it doesn't always work or it's just different from you. With this group here, we all fit together and I just felt at home.



RAPHAEL AKPEJIORI

Sophomore | Forward | 6-10 | 230

Lagos, Nigeria | Sunrise Christian Academy (Kan.)

As a Freshman (2010-11): Saw action in 20 games as a true freshman, averaging 1.6 points and 1.6 rebounds in 4.9 minutes per game ... Productive during his time on the hardwood, with his 12 blocks tying for third most on the squad... UM's second most active player on the glass, pulling down 18.5 percent of the rebounds when he's in the game - including 20.8 percent of the defensive boards... Hit both free throws at UNC Greensboro (2/15), converting five of his last six attempts from the charity stripe during the season... Registered at least one block in four-straight games - including a career-high four blocks in the win over McNeese State (11/24), for the second-most blocks in a game by a Cane in 2011.

Opposition P R A Jacksonville 0 1 C at Memphis 2 1 C N.C. Central 8 5 C at Rutoers 4 2 C
at Memphis 2 1 C N.C. Central 8 5 C
at Memphis 2 1 C N.C. Central 8 5 C
at Rutgers 4 2 C McNeese St. 2 4 C
McNeese St. 2 4 C
West Virginia 0 0 0
Stetson 2 0 0
UCF 1 1 0
Oral Roberts 2 4 C
Rice 0 2 0
Pepperdine 3 2 C at Duke 1 3 C
at Duke 1 3 C at Clemson 0 0 C
Florida St. 2 0 C
UNC 1 1 0
at Virginia Tech 0 0 C at UNCG 2 2 C
Maryland 0 0 0 0 at Alabama 0 1 0
at Alabama 0 1 C

Akpejiori Season / Career Highs

Points Season:

Career: 8, vs. NC Central 11/19/10

Rebounds Season:

5, vs. NC Central 11/19/10 Career:

Assists

Season: Career:

Steals Season

Career: 1, 2x, last vs. UNC 01/26/11

Blocked Shots

Career: 4, vs. McNeese State 11/24/10

Field Goals Season:

Career: 3, vs. NC Central 11/19/10

Field Goal Attempts

Career: 3, vs. NC Central 11/19/10

Free Throws

Season:

Career: 4, at Rutgers 11/21/10

Free Throw Attempts

Career: 4, 3x, last vs. Pepperdine 12/30/10

3-Point Field Goals Season:

Career:

3-Point Field Goal Attempts

Season: Career:

Foul Disqualifications

Season: Career: Minutes

Career: 12, vs. Oral Roberts 12/21/10

CAREER	R STA	ATIST	TICS			Total			3-Point		F	ree Thr	ows		Reb	ounds								Sco	ring
Season	GP	GS	Min.	Avg.	FG	FGA	Pct.	FG	FGA	Pct.	FT	FTA	Pct.	Off.	Def.	Tot.	Avg.	PF	F0	Ast.	T0	Blk	Stl	Pts.	Avg.
2010-11	20	0	98	4.9	5	10	.500	0	0	.000	21	32	.656	13	18	31	1.6	16	0	0	5	12	2	31	1.6

High School: Kansas All-State Class 1-A Honorable Mention selection... Rated as the No. 64 power forward by ESPN... Helped his team finish with just two losses in 2009-10, with one of those to nationally-ranked power Providence School (Fla.) who won the 2-A FHSAA state title... Poured in a game-high 23 points (including three dunks) and 12 rebounds in a win over Liberal... Added another double-double with 14 points and 10 rebounds against Dodge City... Named to the Fantasy of Lights All-Tournament Team after helping his team to a championship game win over Mansfield Timberview... Sat out the 2008-09 season with an injury... Named to the Hawk Challenge All-Tournament Team following back-to-back double-digit scoring performances in the state of Florida... Played AAU basketball for Baltimore Elite... Played in the international game during the 2008 Jordan Brand Basketball Classic in New York City... Coached by Kyle Lindsted at Sunrise Christian.

Personal: Full name is Ethasor Raphael Akpejiori ... Goes by Raphael ... First name is pronounced A-tha-saur ... Last name is pronounced AHK-peh-jour-ee ... Born Oct. 10, 1990 ... A standout in the classroom as well as on the court, majoring in mechanical engineering... Also recruited by Texas A&M, Colorado, USF and UCF.

Fast Breaks: Raphael Akpejiori

They are stories of perseverance. Stories about growing up, becoming men and being a part of a family. One-by-one, we hear from them. These are the Miami Hurricanes...

Playing basketball has given me the chance to travel to a lot of countries and meet a lot of people. Just have fun in general and get an education. Be in Miami, make a lot of friends.

I was recruited when I was in high school in Kansas by a bunch of different schools. Miami was a good place, I liked the coaches and the school. I liked that it was a small school. It's generally a nice place and they play in the ACC so that's really what drew me closer. I get to play against a pro every night and a good team or a good Hall of Fame coach or Hall of Fame coach in the making.

When I was introduced to Coach L he was a different breed I would say. He's just like my dad, a very straightforward person, a guy who looks you in the eye and tells you how it is. He's not going to be rude to you, but he's going to tell you. He is more fun than his age tells. He's 61 and he sounds like he's really old but he's like a 30 year old.

When I played basketball as a kid I pretended to be Shaq because I was the biggest person on the court and at that time and Shaq was winning all the rings with the Lakers. So I pretended to be Shaq for a while, then I pretended to be Tim Duncan. After that, I pretended to be LeBron James.

Lagos is full of too many people and traffic. That's the first thing that comes to my mind. You wake up in the morning and say you want to go from here to a distance of like South Beach, it would take you like two hours to get there because of the traffic. First thing that comes to mind is the traffic and the second thing is there are a lot of crazy people out there and a lot of fun people. I was back for a while to visit before I came back here for high school. My family still lives in Nigeria, all of them.

I just wanted something new. I had a scholarship to go to high school and I was good at basketball so I figured I would go [to the United States] and experience another world. It wasn't really tough, it was more fun and more of an adventure until I dislocated my ankle. That was really tough. That was in 2008 when I first got here. I couldn't play basketball for a whole year. I was basically useless to a lot of people, but some people were still kind to me until I got back to playing.

I'll never forget what my father told me when I was going to school in Nigeria and he was dropping me off. He told me "never cheat anyone and never allow myself to be cheated by anyone," so that's something I will never forget.

I secretly wish I played football. I see Calvin Johnson and Jimmy Graham and sometimes I think I could do that. On Sundays, everyone is wearing your jersey and you see old people going crazy. I think I can put on a tight end's jersey or a wide receiver's jersey.

My personal goals are to graduate with a mechanical engineering degree, to play in the NBA for a long time, to raise a family, and maybe be a lawyer some day.

When I was growing up I had a lot of fun with my sister. She was like my first best friend. We were together for a long time. Now she's grown and she's about to get married and it's just weird.

In mechanical engineering you just think about everything that works. Every single thing from the design of your spoons that you eat with, your house, your cars, your bridges and everything. Just anything that works. There's a process that makes it work. There's someone who designs it. There's a calculation.


To be an engineer you have to be perfect. Every little thing is in detail. The end of the bottle cap of a bottle is in detail. So in basketball, every little screen set, every angle of the screen, every turn, the way you stand to get a rebound, everything is in detail. There's a place you have to be for that to work. The spin behind the ball, the arc, when you shoot the ball, the form. So that's how mechanical engineering transitions to the court on every play. Everything is in detail.

My dad got married twice. We have six kids in my family and growing up was very fun because there was never a dull moment and there was always something going on. There's always a fight, and after a fight there's always laughter so it was fun. We went to church like three times a day so we grew up being Christians and tried to live life the best way we could and be nice to other people, hoping that people would be nice to us

At the U I've learned so much from my professors, especially Dr. Rahm. He's a pain in the rear but he's a good guy. He really knows what he's saying. He's someone who is really good at what he does. I also learned a lot from Coach Haith when he was here. He was a nice person and he always took interest in what you did, how your life was. Also from Coach Larranaga. He has a winner's mentality. He knows how to do things the right way from the smallest things to the hardest things. He tells you to try to have class and attitude and be a good person overall.

My favorite thing about being a part of the U family is that everyone knows everyone. I know all the football players, they all know who we are. I know all the swimmers, names and last names. All the rowers, all the athletes. It's like a little family. The U is like a little cult where you go outside and you represent and someone throws the U up and you go hyper.

I am a competitive person. I hate losing. I learned to suck it up when you lose. Sometimes you play really well and you still lose, but being a competitive person gives you an edge to keep going and you know that you can win more than you lose. Everything I do, I do it hard and I try to do it well to the best of my abilities. Competition at the U is good. We have teammates who don't like to lose either so it makes it more fierce while you're competing against each other.



minutes.

RION BROWN Sophomore | Guard | 6-6 | 194

As a Freshman (2010-11): Played in all 36 games, starting all five contests in the postseason - two in

ACC Tournament play and three in the NIT... Averaged 4.4 points and 2.0 rebounds in 16.9 minutes per

game... Saw 15-plus minutes on the hardwood in each of the final 18 games, including a personal ACC-

high 30 minutes in a breakout game versus Maryland (3/2)... Versus the Terps, registered career highs

in points (19), field goals made (6), three-pointers made (6) and assists (3)... Finished 6-of-7 from

long range, becoming the third Cane to convert six threes in a single game this season (Adrian Thomas

and Malcolm Grant each did it twice)... His six three-pointers are the most by a Miami freshman in a

decade -- since Darius Rice went 7-for-15 from downtown versus Virginia Tech on Jan. 10, 2001... Also

had a big game versus Virginia (2/5) - with the Canes trailing five points with 30 seconds remaining in

regulation, sank a deep three-pointer from the U logo, and then with Miami down by three, converted

all three free throws with just 13 seconds on the clock to send the game into overtime... Finished with

eight points -- with those five in the final 30 seconds of regulation, three rebounds and a block in 24

Hinesville, Ga. | Liberty County

2010-11 Opposition P Jacksonville 3

at Memphis N.C. Central

at Rutgers McNeese St.

at FGCU Ole Miss West Virginia

Oral Roberts

Pepperdine at Duke

at Clemson

BC Florida St.

at NC State UNC at Virginia Tech

Georgia Tech Virginia at Wake Forest

Duke at UNCG

Clemson

Virginia UNC

at Florida St. Maryland

at Géorgia Tech

Stetson

UCF

Rice

Akron

Brown Season / Career Highs Points Season:

Career: 19 vs. Maryland 3/2/11

Rebounds Season:

Career: vs. Georgia Tech 2/3/11

Assists Season:

> (2x) last at Georgia Tech 3/6/11 Career: 3

Steals

Career: 3 vs. NC Central 11/19/10

Season:

Blocked Shots

(3x) last vs. Maryland 3/2/11 Career: 1

Field Goals

Season: vs. Maryland 3/2/11

Career: 6 Field Goal Attempts

Season:

0

0

2

0 3

Career: 10 at Florida State 2/26/11 Free Throws

Season:

vs. NC Central 11/19/10 Career: 5 Free Throw Attempts

vs. NC Central 11/19/10 Career: 6

3-Point Field Goals

Season:

Career: 6 vs. Maryland 3/2/11 3-Point Field Goal Attempts

Season:

Career: 7 vs. Maryland 3/2/11

Foul Disqualifications

Season: Career:

Minutes

															at Alab	ama	2	5 1		Career:	31 v	rs. NC Ce	ntral 1	1/19/10)
CARE	R ST	ATIS	TICS			Total			3-Point		F	ree Thr	ows		Rebo	ounds								Scor	ring
Season	GP	GS	Min.	Avg.	FG	FGA	Pct.	FG	FGA	Pct.	FT	FTA	Pct.	Off.	Def.	Tot.	Avg.	PF	F0	Ast.	TO	Blk	Stl	Pts.	Avg.
2010-11	36	5	607	16.9	51	141	.362	32	90	.356	23	33	.697	13	59	72	2.0	54	0	22	33	3	10	157	4.4

High School: Selected the Class 3-A South Player of the Year by the Georgia Athletic Coaches Association... Listed as a four-star recruit by Rivals and Scout.com... Rated as the No. 15 shooting guard by Scout, No. 47 shooting guard by ESPN and No. 61 nationally by Rivals... Selected as a GHSA State Senior All-Star... As a senior, averaged 22.8 points per game, while shooting 55 percent from the field and 38 percent from beyond the arc... Set school records with a single-game high of 42 points and the singleseason record of 660 points... Selected as the WTOC-TV Player of the Week (1/11/10) after that career-high 42-point performance in a win over Burke County... Helped lead his team to the second round of the Georgia 3-A High School State Playoffs... Scored a game-high 28 points (including 10 in the fourth quarter) in a win over West Laurens... Dropped in 28 points for Liberty County in a win over Metter and added 26 points against Bradwell as part of the Gentlemen's Classic Tournament in Statesboro, Ga... Finished with 25 points in Liberty County's win over Thomson... Teammate of Tennessee signee Jordan McRae... Coached by Willie Graham... Played AAU basketball for the Worldwide Renegades.

Personal: First name is pronounced Ryan ... Born Sept. 3, 1991 ... Son of Lisa Brown and Tico Brown ... Brother to Tico Brown II ... Majoring in sports administration... Also recruited by Georgia, Alabama and Virginia.

Fast Breaks: Rion Brown

They are stories of perseverance. Stories about growing up, becoming men and being a part of a family. One-by-one, we hear from them. These are the Miami Hurricanes...

The U means great tradition and pride, lots of pride.

My family means the world to me. Everything I do is for them.

Playing basketball has given me great opportunities and a chance to see places I never thought I'd ever see like Arkansas and Vegas, I had never been to Vegas. I went my senior year in high school to an AE tournament. So just basketball has allowed me to see amazing places that I never thought I would ever see in my life. It also allowed me to come to college to get a free education, travel the world. It's just a great experience.

I like to swim. That's the first thing that came to my head. My dad taught me how to swim when I was two years old. So I have always loved water. I love going to the pool and swimming, diving, actually, if I wasn't playing basketball that's probably what I'd be doing. I didn't swim in high school, we didn't have a team in high school, but In middle school I did. My best race was just a regular freestyle.

When I was introduced to Coach L we all met him in the conference room. He came in with a big smile, shook everybody's hand. The look in his eyes was just funny, I could just tell that he was like, 'Okay, this is going to be good'.

I started playing basketball when I was in sixth grade, it was rec basketball, my first time playing organized basketball. The most I remember was, I actually shot one in the wrong goal my very first game. I'll never forget that.

The hardest part of being away from home is not being able to see my son. I have a four-month-old son. So that's probably the hardest part about not being home. I'm always thinking about what he's doing, he might be doing something new today. So that's probably the hardest part.

I've learned from Coach L, that patience is a virtue on the court. Slowing everything down, that's the best thing that I've learned. I was always in a hurry, everything I did. Basically, if I have the ball in a pass or a shot situation, I see it, I look at everybody around me and think 'Okay, is this the right thing to do right now', instead of just rushing into it. It's like "is this the best shot or is this the best pass, is there somebody else open?" So just slowing everything down in my head and just knowing that I don't have to do everything right away. I can take my time and make the right play.

I was raised in Savannah, Ga., for about four or five years then I moved to Hinesville, Ga., and played high school basketball there, and then here at Miami. We had the southern hospitality down there so everything was real respectful with 'Yes ma'am, No ma'am'. You never talked back. Everything that they said that's what happened.

When I was growing up I would actually say that I had a great childhood. My parents were always there. I was their only child, and my parents were always there. My dad was basically like a brother to me, also. We did everything together; football, basketball, everything. We had a real great family and they were always there for me. They did everything for me. They are still there, every step of the way.

When I played basketball as a kid, I pretended to be Tracy McGrady. That was always my favorite player. I just liked his style, just everything about him. He always looked so sleepy, like he wasn't going to do anything and then he has the ball and he's going at you, so it kind of throws you off. And a lot of people say I played like him when I was younger because my face never changed. I had no emotion, so that's probably who I looked up to the most.

I'll never forget when I got chased by a dog and I had to jump on top of a car and my knee went through the windshield. My whole body ended up in-

side the car. My knee just broke and shattered the windshield. I had to get nine staples in my right knee. That's probably why the reason I have tendinitis in both my knees too. I'm sure that didn't help.

I am a Hurricane because I wanted to play in the ACC. I grew up watching my dad play at Georgia Tech and all the ACC teams. I just felt like this would be a great place to live. They had a great coaching staff before and they have a great coaching staff now, so it felt like this is where I belong.

Some of my personal goals include just being successful in life whether that be playing basketball or doing other things. I want to own my own restaurant, so just doing that and just being successful and able to take care of my family. I want to have an Italian restaurant. I just always had it in my mind because the way my name is spelled everybody would call me 'Rion' (Ree-on). And I just thought it sounded Italian. So I could have a restaurant called Rion. I just always had that in my head. But it might not work out like that. My favorite Italian meal is just regular pasta. I like chicken Alfredo and pasta with the meat marinara sauce, basically spaghetti. Those are my two favorites.

At the U, I've learned so much from Reggie Johnson. He was one of those people that when I first got here he was always in my head. I got tired of him, he got on my nerves, but when I really think about it, he was always trying to help me and guide me through the little things. Even off the court stuff that I was going through, like problems with school or personal stuff from home I was letting get to me. He would always talk to me, and tell me 'Hey, you've got to leave that outside for right now, you've got other work to do. If you do this, everything else will take care of itself." I learned a lot from him.

My favorite thing about the U family is that we are very close knit. We do everything together. We go out to eat, everybody goes. We go hang out and play video games, everybody is there. It is just a great family atmosphere. Everyone is laughing and joking, I love these dudes, it's just funny.

In high school I tried to score 40 on this one kid I didn't like. He was just one of those kids that ever since we were little, playing rec ball together, we just always grew up going at each other. So in high school we met one time, and I really wanted to score 40 on him, and I actually scored 42, it was my career high in high school.

I didn't think I would be playing college basketball at around ninth or 10th grade. It got a little frustrating for me. Things weren't working out. In my mind I wasn't the player that I needed to be to get to college. But, of course my dad stayed on me, we worked hard, I worked hard from the 10th to 11th grade - it basically felt like I was in college already. Waking up at six in the morning, I woke up shooting in the gym at the YMCA before I would even go to school, and after school I had to meet my dad over there. He stayed on me, so that's what I have to say about that.

We have great competition in the ACC. The games we play every day. Everything is in the margin of two to three points, so the plays you make at the end determine whether you lose by two or three or win by two or three. And with Pitt and Syracuse coming into it, it's about to be even better.

I secretly wish that I was about 7'2". I just always had it in my head that I was going to be seven feet tall since I was little. My dad is 6'6 and I'm 6'6, too, so it's just my imagination, but I thought was going to be seven feet.

Georgia is home. That's where my family is. That's my love. That's what I do it for, Georgia.



BISHOP DANIELS Freshman | Guard | 6-3 | 175



Raleigh, N.C. | Word of God Christian Academy

High School: A speedy combo guard, known for his high-flying dunks... Has shown improved range after working on his three-point shot... Rated the No. 4 dunker in the 2011 class by Rivals... Also ranked among the nation's top shooting guards - at No. 29 by Scout and No. 46 by ESPN... As a senior, averaged 18 points, 5 rebounds and 4 assists per game en route to a state semifinals appearance and a 23-3 record... Averaged 13 points, 5 assists and 4 rebounds per game as a junior... Played for the same high school as John Wall, the No. 1 draft pick in 2010 by the Washington Wizards.... Played AAU ball for the CP3 All-Stars... Reconfirmed his commitment to the University of Miami after meeting with Coaches Larranaga and Huger.... Also recruited by Purdue, Tennessee, NC State, Rutgers, Colorado, DePaul and Charlotte.

Personal: Born Nov. 2, 19992 ... Given name is DeLante Bishop Daniels... Son of Bonnie and Eugene Daniels ... The fourth North Carolina native on the roster, joining Reggie Johnson, Garrius Adams and Julian Gamble.

Fast Breaks: Bishop Daniels

They are stories of perseverance. Stories about growing up, becoming men and being a part of a family. One-by-one, we hear from them. These are the Miami Hurricanes...

Playing basketball has given me the opportunity to do many things that my family has never done before. I'm the first in my family to actually go to college and do something better with my life, rather than being on the streets or something like that.

When I was introduced to Coach L, I was at my house. I didn't know too much about him. He came down to try and convince me to stay with my commitment to Miami. I didn't know too much about his background, but he explained a lot, about what he's been through, who he knows, all of that. It made me realize that he's a good man all-around and coaching-wise.

When I played basketball as a kid, I never really pretended to be anybody else. As I was growing up, mostly I was into Michael Jordan. Everybody will say he's the best, if you watched his games and saw what he was doing, so I tried to be like him but I want to be one of the greatest.

The hardest part of being away from home is the food. Being so far away, the food is just not the same down here. I'm not used to eating fast food or any of that. I'm used to home-cooked meals, which I don't have here.

The U is about legacy. The swagger about it, the toughness, the simple fact that it intimidates people when they step on the field or the court, that's what the U is about.

At the U, I've learned so much from everybody. I've learned the same amount from every individual I've encountered. I don't think I've been here long enough to say one person more than another.

Some of my personal goals are to graduate from college and make it past just college basketball. Maybe become a professional, either overseas or in the NBA.

Dunking is in my genes. When he was younger, my dad could do basically the same things I can do and probably even more. Athleticism is in my genes. The reason why it stands out is because it's entertainment. More people like to see a dunk than a jump-shot or lay-up. The more you dunk, the more entertaining it is, and that's just how the hype comes.

I don't think people realize how fast I am until they actually see me on the court or see me play themselves. When Coach L came to me he told me he was looking for a running team, and that's the type of system he liked. To get as many basket attempts as possible, I think it should help a lot, getting up and down the floor as fast as we can.

My pull-up jumper and decision-making are two of the stronger assets of my game. If you've never seen me play and only seen highlights, you wouldn't know that.

Everybody on the team is equally close. We all hang out, go out together, whether it's to the movies or going out to eat, we're all equal. There are no cliques or anything, we're just one big group.

Word of God was a great experience. I was there for three years, and was there for John Wall's senior year. It was me and Dez Wells (Xavier) carrying on the legacy. There were ups and downs. We were tired from traveling and all that, but at the same time, we got to experience a lot of things kids don't experience. The things we got to do, and the people we played with, are remarkable. There's nothing better than to do something at your best, and that's what we did.

We went hard every day at Word of God, even with each other, just fouling hard and playing physical. We did whatever it took for us to get better. Going out there and doing it on the court, it was a great experience for all of us.

I have everything I want. I'm satisfied with what God gave me. He gave me what He gave me for a reason, so I can't say I wish I had something else. If anything, I wish that, even though I work hard, that I work even harder. There are no physical attributes I wish I could have or anything like that, it happened for a reason.

Family is first. Whatever I do, I always have in my mind that I'm doing it for my family. I haven't always had the best of anything, so I do it for my family back home, my friends, my circle. I don't have a big circle, but I do it for them. I'm just trying to make it like everyone else.

I was raised to never quit. That's one thing my mom and dad instilled in me growing up. Through tough times, when certain situations didn't go my way, they told me to never quit. No matter what it was either. It could be to the point where I'm in the worst situation possible, but they never wanted me to quit. I always take situations like that, put the blame on myself, and see what I can do to make it better.



As a Senior (2011-12): Will sit out this year

As a Junior (2010-11): Played in all 36

games this season, with 13 starts - includ-

ing six in ACC play... Averaged 4.0 points, 3.4

rebounds and 0.8 blocks per game, convert-

ing 59.8 percent of his field goals... Scored in

33-of-36 games, averaging 7.0 points and 4.8

rebounds over the last six outings, converting

73.9 percent of his field goals... In three NIT

games, averaged 7.3 points and 5.7 rebounds

while shooting 88.9 percent from the field

(8-9).

TOTAL

24 1165 12.5

126 242

after injuring his left ACL in the summer.

JULIAN GAMBLE

Senior | Forward/Center | 6-10 | 265

Opposition

Connecticut

San Diego

at Kentucky

Clemson

at St. John's UNF

NC Central

Maryland

at NC State

at Virginia

Virginia Tech

Providence

NC State

at Florida

.521

at Maryland North Carolina

at Florida State

at North Carolina

FAU

Robert Morris

Southern Miss

2008-09

0 0 0

3 13

0

0 5 2

0

.200

62

0

2

10 13

Durham, N.C. | Southern Durham

Ó

0 0

0

0

174

5 11

7462561

0

2010-11 Opposition P

Jacksonville

at Memphis N.C. Central

at Rutgers

at FGCU

Ole Miss

Stetson

Rice

Akron

at Duke

McNeese St.

West Virginia

Oral Roberts

Pepperdine

at Clemson

Florida St.

at NC State

at Virginia Tech

Georgia Tech

Virginia at Wake Forest

Duke

at UNCG

Clemson

at Florida St. Maryland

at Géorgia Tech

0

0

Ŏ

0

4

2

0

1 0

12

5

8 13

.554

0

102 179 281 3.0

0

0

Gamble Season / Career Highs **Points**

Career: 13, (2x) last vs. Virginia 2/23/10

Rebounds Season:

Career: 13, (2x) vs. Wake Forest 3/11/10

Assists Season:

Career: 4, vs. USC Upstate 11/28/09

Steals Season:

Career: 2 (7x), last at Clemson 1/8/11

Blocked Shots

Career: 4, at North Carolina 3/2/10

Field Goals

Season: Career: 6, vs. Virginia 2/23/10

Field Goal Attempts

Season:

Career: 10, at North Carolina 3/2/10

Free Throws

Season: Career: 7, vs. UNF 12/31/08

Free Throw Attempts

Career: 10, vs. UNF 12/31/08

3-Point Field Goals

Season:

Career: 1, at North Carolina 3/2/10 3-Point Field Goal Attempts

Season:

Career: 2, at North Carolina 3/2/10

Foul Disqualifications Season:

Career: 5x, last at Wake Forest 2/9/11

Minutes

50

74 69 34 315

															Missou at Alab		7 7	3 0 6 0		Career:	28 vs. \	Vake Fo	rest 3/	11/10	
CAREER	R STA	TIST	ΓICS			Total			3-Point		F	ree Thr	ows		Rebo	ounds								Sco	ring
Season	GP	GS	Min.	Avg.	FG	FGA	Pct.	FG	FGA	Pct.	FT	FTA	Pct.	Off.	Def.	Tot.	Avg.	PF	F0	Ast.	TO	Blk	Stl	Pts.	Avg.
2008-09	24	0	179	7.5	20	46	.435	0	0	.000	17	29	.586	22	39	61	2.5	23	0	8	4	14	3	57	2.4
2009-10	33	11	440	13.3	45	94	.479	1	4	.250	24	34	.706	39	57	96	2.9	59	2	24	37	25	17	115	3.5
2010-11	36	13	546	15.2	61	102	.598	0	1	.000	21	49	.429	41	83	124	3.4	92	3	18	33	30	14	143	4.0

112

2009-10 Opposition P

Nova Southeastern 5

UNC Wilmington

at Boston College SC State at Stetson

Bethune-Cookman 0

at Pepperdine Wake Forest

at Virginia Tech

at Virginia Boston College

at Maryland

at Florida St. Georgia Tech

at Clemson

Duke

Virginia NC State

Florida St. Wake Forest

Virginia Tech Duke

at North Carolina

Virginia Tech at Wake Forest

South Carolina FGCU

USC Upstate

Minnesota

FAU

NC A&T

Tulane

As a Sophomore (2009-10): Among five Hurricanes to play in all 33 games, including 11-straight starts to close the season... Averaged 6.6 points on 52.6 percent shooting from the field and 6.3 rebounds over his last seven starts... For the season, posted 3.5 points, 2.9 rebounds and 0.8 blocks per game, while converting 70.6 percent from the line... Posted multiple blocks in four games, including a career-high four at North Carolina (3/2)... Versus the Tar Heels, added eight points -- including his first career three-pointer to beat the halftime buzzer, seven boards, a career-high tying two steals and two assists in 26 minutes... Grabbed double-figure rebounds twice and five-plus boards seven times, including six times versus conference opponents... Honored with team's "Outstanding Student-Athlete Award" at the 2010 postseason banquet for his efforts on the court and in the classroom.

As a Redshirt Freshman (2008-09): Saw action in 24 games in his first campaign as a Hurricane, including 10 games versus ACC opponents... Among just six ACC freshmen to record a double-double during the season, posting a career-high 13 points and a career-high 13 rebounds in the win over North Florida (12/31), converting 3-of-5 field goals and a season-high 7-of-10 free throws... Also scored in double figures in the win at St. John's (12/27), finishing with 10 points on perfect 4-of-4 shooting from the field and 2-of-2 shooting from the line in 12 minutes... Grabbed five-or-more rebounds five times, including a four-point, five-board effort in 15 minutes versus then- No. 3/3 North Carolina (2/15).

High School: Three-year letterwinner at Southern Durham High School, the same high school as former UM teammate Anthony King... Averaged 18 points, 10 rebounds and five blocks per game as a senior... A two-time all-conference selection... Rated the No. 27 center in the class of 2007 by Scout.com and the No. 4 overall player in the state of North Carolina by Rivals.com... Coached by David Pyper.

Personal: Born Sept. 15, 1989 ... Son of Sarah Gamble ... Brother to Talonny, Javon, William and Raquel ... A sports administration major with a minor in business administration... Off the court, enjoys playing video games... Traveled to Africa during the summer of 2008 with Athletes in Action, getting the opportunity to play basketball with other collegians from across the country, as well as hold basketball clinics for local children... Big body... Great inside game-- team's best post passer... Strong basketball IQ and good skill level... Has shown tremendous growth through his redshirt season in 2007-08 up until the present... Nicknames include "Jules" and "JG".

Fast Breaks: Julian Gamble

They are stories of perseverance. Stories about growing up, becoming men and being a part of a family. One-by-one, we hear from them. These are the Miami Hurricanes...

I was raised in many different places. I moved around a lot as a child and met a lot of different people so that makes me very social, very easy to get along with and very outgoing. It helps me very easily adapt to different situations.

I started playing basketball when I was young. I grew up in North Carolina. It's a basketball state. I grew up around the ACC. I grew up watching North Carolina play. The Tar Heels were my favorite team, obviously not anymore since we play them, but where I grew up definitely influenced me to play basketball. I started young, probably around five.

My favorite holiday is Christmas, not necessarily because of getting gifts and giving gifts but because of the theme of the holiday and being with family and being able to give people gifts. Not necessarily things they can see, like material things, but things they'll remember for a long time and things that will change people's lives.

Nobody knows that I can cook. I've never even cooked for anybody but I can cook for myself. I have to eat, I eat a lot. I learned how to cook at a young age because my mom would travel a lot. I'm really good at making French toast. I lived one week straight off of just French toast.

To be a Miami Hurricane means a lot. I take a lot of pride in it. When I go home that's how people identify me as I'm the guy who went to Miami. Especially where I'm from, not a lot of people made it out. It's definitely a pride thing and I represent it everywhere I go with that in the back of my mind I know that I have to carry myself in the correct manner at all times.

Right now I'm listening to J. Cole. He's from North Carolina so it's like a sense of pride thing and when I listen to music I like lyricists and people who talk about different things in a song. Not something you can just listen to once and get it or just a catchy beat. I like a lot of music with content in it so it's definitely on repeat right now.

If I wasn't playing basketball I would be coaching somewhere or broadcasting or doing something with video. I'm very articulate and it's easy for me to talk to people. I don't get nervous in front of large crowds. I like teaching and I love basketball so all of that helps me to do some stuff now, especially since I started doing it at such a young age.

When I was younger I wanted to be a professional basketball player. I never thought I would make it to this level or have the opportunity to be able to play pro after college. Just to be here is a dream come true but I know I still have a long way to go.

My family is probably the most important thing in my life. My family is my motivation. I do everything for my family. I talk to my mom all the time. I have my mother, my sister and my grandmother's names all tattooed on my arm, I see it every day. Family is definitely a very important part of my life.

Legacy it is what you make it. I think some people put more of a premium on it than others, but I really feel like when it comes to legacy,

most of your legacy is made off the court than on the court within your career here. Of course you can make great moments on the court and people will remember that, but I think people remember more so who you were than how you played.

My favorite UM athlete is Jacory just because of the type of person he is. I know him and he's very humble, he's very intelligent and with the type of scrutiny he's under every game, one mistake people turn on him and he's still the same person, he doesn't change. I definitely look up to him in a sense of adversity and I hope our team can do the same.

The U is a special place. I committed to come here before I even saw the campus. I just had a good feeling about the coaching staff and the people here. Once I met the team, it's a real family atmosphere and everyone is so close-knit you can walk around and all of the athletes know each other and speak to each other when we see each other and it's just a very unique place. It's definitely one of a kind.

At The U, I've learned so much from Adrian Thomas. He just left and it's crazy because I'm in a similar situation. He was here for six years because he had two season-ending injuries and now that I have a season-ending injury. I kind of get to go down that same path and I just hope I can be half the person he was because he definitely dealt with adversity and still kept his head high and came out on top.

Before every game I try not to think about the game as much as I try to stay focused on the team and my teammates and go out and do anything possible to help them win. Not go out and score 20 points but if I need to get a block to win the game or a couple rebounds, I'm fine scoring no points and getting two rebounds and a block to win the game. I don't really care about stats.

My favorite movie is I'd have to say Friday After Next. I watch so many movies I don't have one favorite but that's just the one I'm watching the most on Netflix all the time.



MALCOLM GRANT

2010-11

Senior | Guard | 6-1 | 188

Brooklyn, N.Y. | Winchendon Academy (Mass.) | Villanova

Grant Season / Career Highs

Points Season:

Career: 26, vs. West Virginia 12/4/10

Rebounds Season:

Career: 7, at Memphis 11/15/10

Assists Season

Career: 9, vs. McNeese State 11/24/10

Steals

Season

Career: 4, vs. North Carolina 3/11/11

Blocked Shots

Career: 1 (3x), last at Memphis 11/15/10

Field Goals

Season:

Career: 9, at NC State 1/23/11

Field Goal Attempts

Career: 16 (2x), last vs. Virginia 3/10/11

Free Throws

Season: Career: 13, vs. West Virginia 12/4/10

Free Throw Attempts

Career: 14, vs. West Virginia 12/4/10

3-Point Field Goals

Season:

Career: 6 (2x), last vs. Rice 12/22/10 3-Point Field Goal Attempts

Career: 11 (2x), last vs. Virginia 3/10/11

Foul Disqualifications

Season: Career: Minutes

Career: 40, vs. Virginia 3/10/11

All-ACC Third Team
As a Junior (2010-11): Only Hurricane to start all 36 games, setting a UM record, while his 1,165 minutes on the hardwood are third most by a Miami player in a single season Averaged a team-high 14.8 points, team-high 3.2 assists and 1.8 rebounds per game, converting 41.8 percent from the field, 42.3 percent from long range - ninth-best in UM history and 85.3 percent from the line Named to the All-ACC Third Team One of just two players to lead the ACC in as many as three different statistical categories, closing 2011 as the ACC's leader in three-point field goal percentage (19th in the nation), free throw percentage (12th in program history, 51st in the nation) and three-point field goals per game (49th in the nation), while ranking ninth in both scoring and minutes The third Hurricane to lead the ACC in three-point field goal percentage in the last four seasons Has hit 41.9 percent from long range over his career to rank third-best in program history, while his 81.9 percent career free throw percentage is ninth best Tallied 100 assists for the second-straight season alongside Durand Scott, becoming the first teammates to notch consecutive 100-assists seasons since Thomas Hocker and Kevin Presto achieved the feat in both 1987-88 and 1988-89 His 232 career assists rank 14th in program history Earned his first ACC Player of the Week honors (12/27/10) and named Las Vegas Holiday Hoops Classic MVP after averaging 19.0 points and 2.3 assists per game in leading UM to a 3-0 mark, while shooting 52 percent from the field (13-25), 50 percent from beyond the arc (6-12) and 92.6 percent from the field (13-25), 50 percent from beyond the arc (6-12) and 92.6 percent from the season in the NIT-opening win over FAU (3/16), knocking down 7-of-12 shots from the field and 8-of-11 from the line en route to 23 points — his highest scoring performance of the season when hitting just one three, with three assists Hit a three in 33 of 36 games this season — taking an ACC-long 23-game three-point streak int
>

ı	2007	ıv			2010	,-		
	Opposition	P	R	Α	Opposition	P	R	ŀ
	NC Central	6	4	A 3	Jacksonville	23	0	
	Nova Southeaster	n17	1	4	at Memphis	18	7	1
	Tulane	10	2	4	N.C. Central	8	4	2
	UNC Wilmington	18	1	2	at Rutgers	3	1	1
	South Carolina	7	1	3	McNeese St.	10	2	9
	FGCU	14	5	4	at FGCU	20	1	L
	USC Upstate	6	1	2 3 4 5 2 4	Ole Miss	5	3 3 0	
	Minnesota	16	2	2	West Virginia	26	3	3
	at Boston College	18	0		Stetson	11	0	2
	SC State	6	1	6	UCF	19	3	4
	at Stetson	9	2	4	Oral Roberts	15	0	1
	FAU	7	2	2 5	Rice	25	0	3
	NC A&T	14	4	5	Akron	17	5	3
	Bethune-Cookman		1	0	Pepperdine	22	1	8
	at Pepperdine	3	1	4	at Duke	11	1	
	Wake Forest	14	3	6	at Clemson	15	0	2
	at Virginia Tech	9	0	4	BC	7	1	8
	at Virginia	7	3	5 5	Florida St.	20	1	3
	Boston College	11	1	5	at NC State	23	2	3
	at Maryland	6	1	1	UNC	17		L
	Virginia Tech	13	2	1	at Virginia Tech	14	1	3
	at Wake Forest	0	1	2 1 5	Georgia Tech	15	1	
	at Florida St.	9	4	1	Virginia	11	1	1
	Georgia Tech	11	3	5	at Wake Forest	10	1 2 3	
	at Clemson	13	0	4	Duke	16	3	(
	Duke	0	1	2	at UNCG	16	0	1
	Virginia	8	3 2 5	4	Clemson	7	2	5
	NC State	5	2	4	at BC	15	2	1
	at North Carolina	12	5	8	at Florida St.	19	0 2 2 2 4	
	Florida St.	6	1	0	Maryland _	16	4	1
	Wake Forest	9	0	5	at Georgia Tech	7	1	1
	Virginia Tech	9	2	4	Virginia	16	4	7
	Duke	17	2	4	UNČ	16	2	
Į					FAU	23	0	3
					Missouri St.	10	3	1
					at Alabama	6	1	1

2009-10

CAREER	R STA	TIST	rics			Total			3-Point		Fi	ree Thr	ows		Rebo	ounds								Sco	ring
Season	GP	GS	Min.	Avg.	FG	FGA	Pct.	FG	FGA	Pct.	FT	FTA	Pct.	Off.	Def.	Tot.	Avg.	PF	F0	Ast.	TO	Blk	Stl	Pts.	Avg.
2009-10	33	8	813	24.6	99	252	.393	61	148	.412	59	78	.756	5	57	62	1.9	43	0	117	66	2	20	318	9.6
2010-11	36	36	1165	32.4	158	378	.418	94	222	.423	122	143	.853	12	53	65	1.8	49	0	115	92	1	31	532	14.8
TOTAL	69	44	1978	28.7	257	630	.408	155	370	.419	181	221	.819	17	110	127	1.8	92	0	232	158	3	51	850	12.3
TOTAL	0,	• • •	1770	20.7	231	030	. 100	155	370	.112	101	221	.017	''	110	127	1.0	72	٠	LJL	150	,	٥,	050	12

As a Redshirt Sophomore (2009-10): Among five Hurricanes to play in all 33 games, making eight starts... Led the team in assists with 3.5 per game and was fourth in scoring with 9.6 points an outing... Converted 40.0 percent of his three-pointers against ACC opponents... Hit a three-pointer in the first 14 games this season -- tying for the 10th longest streak in UM history -- and in 28-of-33 games as a Hurricane... His 61 three-pointers ranked second-most on the team, as he hit multiple treys in 21 games -- including eight outings with three-or-more from long range... 21 games with four-plus assists... Sixth in the ACC in assist-to-turnover ratio (1.77:1)... Versus ACC opponents, ranked fourth in the league in assist-to-turnover ratio (1.97:1), tied for seventh in three-pointers made per game (1.8) and 10th in assists per game (3.6)... Over the ACC Tournament, registered a 2.6-to-1 assist-to-turnover ratio and shot 45.5 percent from beyond the arc... Dished out four-plus assists in eight of the last 10 games... Second most efficient free throw shooter on the squad, converting 75.6 percent for the season and 87.5 percent (21-24) over the last seven games, including making his last 13-straight free throws for the season... Scored in double figures 14 times -- second most among returning players in 2010.

At Villanova (2007-08): Played in 29 games, including four starts in BIG EAST play, as a freshman with Villanova... Averaged 5.6 points and 1.4 assists in 12.7 minutes per game... Converted a team-best 46.6 percent from three-point range (37-44), 84.1 percent from the line (37-44) and 39.0 percent from the field (46-118)... Posted seven double-figure scoring efforts, including a season-high 23 points (6-7 3FG) versus Rutgers (1/23) and a 22-point performance in an upset win over then-No. 13 Pittsburgh (1/6)... Also pivotal in Villanova's 21-point comeback win over LSU (12/6), scoring all 18 of his points in the final seven minutes -- including 14 points in the last 2:55... Including his season-high six three-pointers versus Rutgers, hit three-or-more treys six times... Converted 4-of-5 treys in his collegiate debut versus Stony Brook (11/9) and hit a perfect 3-of-3 against George Mason (11/23)... Made every shot in the win over the Patriots, converting all three field goals -- all three-pointers -- and all four free throws in 13 minutes for 13 points... Sank a season-high 9-of-10 free throws in victory over LSU (12/6) and hit 6-of-7 from the line versus Pitt (1/6).

High School: Prepped for one season at Winchendon Academy in Massachusetts... Graduated from Paul Robeson High School in his native Brooklyn in 2006... At Robeson, selected PSAL Player of the Year and named to the all-city second team... As a senior in 2005-06, averaged 23.0 points, 2.6 rebounds and 2.0 assists per game... Scored more than 1,500 career points... Coached by Todd Myles at Robeson and Michael Byrnes at Winchendon.

Personal: Born June 21, 1988 ... Son of William Duncan and Mary Grant ... Brother to Unique, Sayeed, LeVar ... Sports administration major with a minor in English literature... Nicknames include MG and Malky... Off the court, enjoys playing video games and singing... Has three brothers.



Fast Breaks: Malcolm Grant

They are stories of perseverance. Stories about growing up, becoming men and being a part of a family. One-by-one, we hear from them. These are the Miami Hurricanes...

I started playing basketball at the age of four. When I was young and my parents wanted me to stop crying they would put on Michael Jordan "Come Fly with Me" and I would sit on the end of the couch and watch the whole tape.

My family is my whole life. I love them. They've been with me through thick and thin and I don't know where I would be without them.

The U is a family-oriented place. I'm so glad I came here and I'm always going to be a part of the U.

Playing basketball has given me so many experiences. It has shown me that I have truly been blessed and I'm just thankful every day that I'm able to play the game. I've been able to travel around the world. I've been to France because of basketball. I've played in the world's most famous arena in Madison Square Garden, so the game means everything to me. Basketball has given me so much joy. When I'm having problems off the court, those problems go away when I step on the court because it's something I love doing. It's my life. Hopefully, one day when I have kids, I can pass it on to them.

I like to play video games, watch movies, and sing in the house, stuff like that. I play NBA2k the latest one, Uncharted, things like that. When I get my vocals warmed up, I think I can compete at a high level.

When I was introduced to Coach L I started smiling. I was happy to see him. I remember playing against him when I was at Villanova. So I wanted to see if he would remember me and surely he did. He said "I hope you're going to hit as many threes for us as you did against us."

The hardest part of being away from home is missing my family every day, especially my niece and my nephews. I love them so much and I don't get a chance to see them a lot, so when I go home I try to make sure I'm around them and show them how much I miss them.

I can't lie I'm addicted to my phone. Everybody always gets on me. I'm always texting. Always on the phone. I'm just talking to family members and friends or sometimes I'm just on Google looking up stuff. My best Google search is looking at Beyonce's photos.

I've learned how to be a respectful young man, how to carry myself with class and treat others with respect. My family, my mother and my father taught me those things.

I was raised in Brooklyn, N.Y. I love Brooklyn. It's everything that I am because I was born there. It's just fun to be there and I miss all my friends and just the environment.

In my house growing up on Saturdays, early in the morning, like eight o'clock I was bouncing the ball, throwing the ball on the walls. My brothers and my mother would be yelling saying "Sit down, stop dribbling!" But my father would be like "Hey, this is your dream, keep doing it." So that was my house every day, especially on the weekends.

When I was growing up I thought I was a Power Ranger, especially the green one, Tommy. When the show came on and Tommy wasn't on there I was mad because that's who I wanted to see. I used to mimic him in class and at home sometimes.

When I played basketball as a kid, I pretended to be Michael Jordan. I was at the house with my Fisher Price rim dunking with my tongue out, trying all kinds to dunks, breaking plants in the house. I was doing all types of stuff. Then I also thought I was Kenny Anderson. I thought I was my brother Lavar Grant. Every other day I was somebody different. I had everything that Mike had, including the shoes.

I'll never forget the first time I met Michael Jordan. It was after his game, we all took a picture and I was just staring at him because I couldn't believe the man I looked up to for so long was right in front of me. I took a picture with him then I spoke with him and asked him how he used to make those unbelievable shots. He told me he used to practice them all the time, and that's one thing I remembered.

I'm a Hurricane because I wouldn't have it any other way in the world. I bleed the green, the white and the orange so that's where I want to be for life. Some of my personal goals especially this year, I want to be Player of the Year, I want to be first team All-ACC. Hopefully, God-willing, I'll be able to make it to the NBA and take care of my family and my neighborhood. I want to be able to come back and give tournaments and show my face and show that just because I made it, I haven't changed. I'm still the same person everyone knew when I was growing up and I appreciate what they all have done for me. The whole neighborhood knew me because they knew my father. Everyone knew my father. Every time I walk around they said "that's pops", they called my father pops. Just growing up, whatever park I went to, everyone knew me and made sure I stayed in line and didn't get in trouble. If I make it, I'll let those people know I remember that.

At the U I've learned so much from my teammates and my peers. Just interacting with them and they're always with me when I'm going through things. Lance Hurdle really took me under his wing. He's a former player on the basketball team. That's my brother and my right hand man. When I got here he definitely took me under his wing and to this day we're still close.

My favorite thing about the U family is how loving it is. When we're playing, you see other sports in the arena cheering us on and vice versa. When those guys are playing football or women's basketball, we're in the stands cheering for them. So I like that and appreciate that.

One thing people need to know about UM hoops is that we're going to be really good this year and we're going to get to the tournament. From this year on, we're going to be an elite basketball team.

I didn't think I would make it this far in basketball. You know I was just playing the game and you never know what happens in life. It just shows that if you work hard and believe in God and just let him take care of it, then anything is possible.

Competition is everything to me. If you ask Durand or Reggie, when I'm in the room playing a game and I'm losing, I've broken plenty of things, punch walls. I can't lose. I can't control it so sometimes I get beside myself and I have to control myself a little bit.

I like to compete against North Carolina and Duke. Everybody looks at them as the standard of success and they're the best team. So anytime I get a chance to compete against them I always want to come out on top.

I'm looking forward to playing against every player. Whoever steps in front of me, I want to make sure they remember that name.

I secretly wish I could fly. I don't know why but sometimes I find myself in the room and I just wish I could get up and fly to this place or that place. I guess it's because I watched Superman when I was younger.

New York is a place where dreams come true. (big smile) The Big Apple. If you can make it there, you can make it anywhere.



JUSTIN HELLER Sophomore | Guard | 6-2 | 185



Boca Raton, Fla. | West Boca Raton Community

As a Freshman (2010-11): Walked onto the team... Practiced, but did not see any game time.

High School: After transferring to West Boca, played one year of varsity basketball for the Bulls... Among top 30 three-point scorers in Palm Beach County in 2009-10... The Bulls were the only team to beat powerhouse Dwyer, the top-ranked high school in the county, with an 82-73 victory.

Personal: Born on Dec. 26, 1991 ... Son of Neal Heller and Liz Heller ... Brother to Anthony Anderson ... Majoring in business, with aspirations of becoming a CEO... Recruited by American and North Florida ... Nickname is J-Hell.

Fast Breaks: Justin Heller

They are stories of perseverance. Stories about growing up, becoming men and being a part of a family. One-by-one, we hear from them. These are the Miami Hurricanes...

I was raised in Boca Raton by my mom and dad. I was always brought up to set goals that I wanted to achieve and to try my hardest in everything I do.

Oldest nickname I've ever had is J. Bird from Taurean Green, who was someone I looked up to as a kid and he went on to win two championships at the University of Florida.

Right now I'm listening to J. Cole's first album The Sideline Story because in his music he talks a lot about overcoming obstacles and things that I can relate to.

After college I want to get a law degree to use in the business world. **One thing everyone should know about Miami Basketball is** that inside the locker room there are some of the craziest guys you've ever met but outside you wouldn't know it.

At The U, I've learned so much from Malcolm who, as a junior last year when I was a freshman, really taught me a lot about life and always made sure I was okay.

Before every game I'm usually with Durand and we go to the mall or something.

Coach Larranaga is a really old school guy. He knows a lot about basketball and his main thing is he likes to do things the right way and he's a great guy for the program.



Reggie Johnson

Junior | Center | 6-10 | 284 Winston-Salem, N.C. | Winston-Salem Prep

2011 All-ACC Honorable Mention | 2010 ACC All-Tournament Second Team

As a Sophomore (2010-11): Earned All-ACC honorable mention accolades... Appeared in all 36 games, making 34 starts - tying for the third most in program history... Averaged nearly a double-double with 11.9 points, a team-high 9.6 rebounds and a team-best 1.3 blocks per game, while shooting 59.1 percent from the field - the third-highest percentage in a season in UM history (minimum 200 field goal attempts)... His 347 season boards are the most for a Cane since Rick Barry notched a school-record 475 in 1964-65 and rank sixth in UM history... Grabbed a team-high 21.7 percent of the available rebounds while on the court -- 26.8 percent of the defensive boards (12th in the nation) and 16.3 percent of the offensive boards (7th in the nation)... Among the ACC's leaders in several categories, ranking fourth in rebounding (28th in the nation), second in offensive rebounds (3.5 pg), fourth in defensive rebounds (6.1 pg) and 20th in scoring... Among the ACC's most improved players in both scoring and rebounding, with his scoring average increasing 5.5 points per game and his rebounding jumping 5.0 boards an outing... Averaged 12.3 points and 12.0 rebounds, shooting 70.6 percent from the field (17-24) and 100 percent from the line (3-3) over three NIT games... Scored in double figures in 23 games, with four 20-point outings - including a career-high 25 points in the road win at his hometown Wake Forest (2/9)... Pulled down double-figure rebounds 16 times, with 15-plus boards three times - including a career-high 20 in the NIT opening-round win over FAU (3/16)... Those 20 boards are the most for an ACC player this season and most for a Cane since the return of Miami basketball in 1985-86... Added 14 points versus the Owls to register his 13th double -double of the season - the fourth-most in the ACC and tied with All-American Tim James for third-most by a Hurricane in a single season (since the return of the program in 1985-86).

2009-	10		
Opposition	Ρ̈́	R	I
NC Central	4	0	1
Nova Southeasteri	n 2	2	(
UNC Wilmington	3	ī	
South Carolina	7	7	1
FGCU	5	2	1
USC Upstate	13	6	(
Minnesota	2	1	1
at Boston College	7	3	(
SC State	11	6	1
at Stetson	0	0	1
FAU	8	10	1
NC A&T	5	8	1
Bethune-Cookmai		7	(
at Pepperdine	8	7	(
Wake Forest	0	3	(
at Virginia Tech	8	10	1
at Virginia	6	8	1
Boston College	15	9	(
at Maryland	0 7	4	1
Virginiá Tech at Wake Forest	8	6	1
at Florida St.	2	0	(
Georgia Tech	10	7	(
at Clemson	5	4	(
Duke	0	1	(
Virginia	Ö	ò	(
NC State	6	4	
at North Carolina	2	3	Ò
Florida St.	12	3	Ò
Wake Forest	22	4	1
Virginia Tech	5	12	1
Duke	14	8	(

2010-11 Opposition P Jacksonville at Memphis 12 12 12 12 11 17 14 12 10 14 9 10 10 7 6 12 N.C. Central at Rutgers McNeese St. 0 at FGCU Ole Miss West Virginia Stetson 6 14 7 21 12 22 Oral Roberts Rice 6 12 1 0 0 Akron Pepperdine at Duke 15 9 8 at Clemson 0 Florida St. at NC State UNC 14 13 at Virginia Tech 10 10 Georgia Tech 16 at Wake Forest 25 16 Duke at UNCG 2 7 15 17 12 Clemson 6 12 16 12 at Florida St. Maryland Õ 3 0 at Géorgia Tech Virginia UNC 6 4 20 8 12 1 14 9 14 Missouri St. at Alabama

Johnson Season / Career Highs

Points Season:

Career: 25, at Wake Forest 2/9/11

Rebounds Season:

Career: 20, vs. FAU 3/16/11

Assists Season:

Career: 3 (3x), last vs. Missouri State 3/21/11

Steals

Career: 2 (4x), last vs. Georgia Tech 2/3/11

Season

Blocked Shots

Career: 5, at NC State 1/23/11

Field Goals

Season: Career: 9 (3x), last at NC State 1/23/11

Field Goal Attempts

Season: Career: 17, at NC State 1/23/11

Free Throws

Season:

Career: 9, at Wake Forest 2/9/11

Free Throw Attempts

Career: 12, at Wake Forest 2/9/11

3-Point Field Goals Season:

Career:

3-Point Field Goal Attempts

Season: Career:

Foul Disqualifications

Season:

Career: 5x, last at Florida State 2/26/11

Minutes

Career: 35, vs. Duke 2/13/11

CAREE	R STA	ITIS	TICS			Total			3-Point		F	ree Thr	ows		Rebo	ounds								Sco	ring
Season	GP	GS	Min.	Avg.	FG	FGA						FTA	Pct.	Off.	Def.	Tot.	Avg.	PF	F0	Ast.	T0	Blk	Stl	Pts.	Avg.
2009-10	32	6	434	13.6	60	115	.522	0	0	.000	84	107	.785	59	89	148	4.6	70	1	13	24	21	16	204	6.4
2010-11	36	34	935	26.0	165	279	.591	0	0	.000	100	150	.667	126	221	347	9.6	116	4	33	69	45	22	430	11.9
TOTAL	68	40	1369	20.1	225	394	.571	0	0	.000	184	257	.716	185	310	495	7.3	186	5	46	93	66	38	634	9.3

As a Redshirt Freshman (2009-10): Appeared in 32-of-33 games -- tying Garrius Adams for the second-most games played by a freshman in 2009-10... Averaged 6.4 points and 4.6 rebounds per game, while converting 52.2 percent from the field and a team-best 78.5 percent from the foul line... Among ACC freshmen, tied for third in rebounds and ninth in scoring... Hit 23 of his last 27 free throws and 66 of his last 80, shooting 82.4 percent from the line versus conference opponents -- best among the ACC's big men, to rank ninth in the league... Scored in double figures in seven games, including in three of the season's last four, and grabbed 10-plus boards three times... Came on strong at the end of the season, averaging 13.7 points on 66.7 percent shooting from the floor (12-18) -- including 85.0 percent from the charity stripe (17-20) -- 8.0 boards and 1.7 blocks per game over three outings in the ACC Tournament en route to ACC All-Tournament Second Team honors... Turned in a season-high 22 points (tying former Hurricane Guillermo Diaz for most points in an ACC Tournament game) on a perfect 8-of-8 effort from the field, while adding 6-of-6 shooting from the line, four boards, two assists and a blocked shot in the ACC Tournament opening-round win against Wake Forest (3/11)... This performance established a new ACCTournament freshman record, becoming the first rookie to finish 100 percent from the field in a tourney game (minimum seven field goals made), breaking the previous freshman high of 81.8 percent (9-11) set by Maryland's Ernest Graham in 1978... His 8-for-8 field goals against Wake Forest also tied a school-record for field goal percentage in a game, matching teammate Dwayne Collins' 8-of-8 effort against Tulane (11/19)... Selected "Most Improved Player" and recognized as the team's leading free throw shooter at UM's 2010 postseason banquet.

High School: Competed in basketball and track & field at Winston-Salem Prep... Helped guide the Phoenix to the North Carolina 1-A state championship in basketball, finishing with 25 points and a state championship record 23 rebounds en route to the title and MVP honors... Two-time All-Northwest selection, led the league with 24.1 points per game, 16.1 rebounds per game and 7.1 blocks per game as a senior in 2007-08... Other individual honors included NC Preps.com 1-A Player of the Year, NC Preps.com All-State Team, Triad Sports Weekly County Player of the Year and Triad Sports Weekly All-Forsyth County Basketball Team... Considered a four-star recruit by Scout.com, which ranked him 17th among centers... Coached by Andre Gould... Played AAU basketball for Boo Williams.

Personal: Born Dec. 16, 1989 ... Son of Erika Johnson ... Brother to Chrisalyn Boston ... A liberal arts major... Nickname is Biq Req... Also recruited by Wake Forest, Virginia Tech, Xavierand VCU... Off the court, enjoys playing video games... Played basketball in China during the summer of 2010 with Athletes in Action... Did not play in 2008-09, but worked hard in practice, on conditioning and in the weight room... Lost approximately 40 pounds since arriving on campus in the summer of 2008... Provides a big body inside with a 7-2 wingspan... Has great hands, as well as good agility and foot speed... Has a younger sister.



Fast Breaks: Reggie Johnson

They are stories of perseverance. Stories about growing up, becoming men and being a part of a family. One-by-one, we hear from them. These are the Miami Hurricanes...

I was raised in Winston-Salem, N.C.

I started playing basketball my sophomore year of high school.

My favorite holiday is Christmas because I think it's time to be with your family and give. I love giving.

Nobody knows that I can sing. Nobody besides my roommates. I sing in the shower.

To be a Miami Hurricane means is a great honor because of the legacy here so I am very proud to be a Hurricane.

The oddest nickname I've ever had is Big Johnson. That's what my teammates made up.

If I wasn't playing basketball I would be I would be in the Worldwide Federation of Wrestling. I would be wrestling right now. I'm like The Rock a little bit mixed with a little bit of Rock Legend.

When I was younger I wanted to be a firefighter. I had a thing for being a firefighter and saving lives.

My family is crazy! They're my biggest fans. They always support me no matter what. They're always going to help me out in my tough times, Winning a game is everything. That's why I play the game of basketball. It means a lot to me.

I secretly wish that Jay-Z didn't have Beyonce and I could marry her. Legacy something that is important to you as far as what do you want to be known as when you leave. When I leave Miami I want to be known as a guy who worked hard, played hard and brought excitement to the fans.

My favorite current UM athlete is Mike James on the football team. I love the way he plays. He plays with a passion. Mike James is a good dude overall so I'm pulling for him.

Blocking is what I do! I block shots. I swat them. When you go in that lane, expect to go into the stands because I'm blocking that shot!

Becoming a man is something I had to do coming to college. I could have gone to Wake Forest which is a closer school to where I'm from, but I felt like I needed to go away and veer off a little bit. In high school my mother still washed my clothes and cooked for me so I had to learn how to do things in school and now I feel like I'm more prepared for life.

The U is one of the best colleges in America, if not the best. There's a lot of history in the program and it's a well-known institution.

I'm afraid of two things: snakes and spiders. You can put snakes and spiders around me and I'll tell you any type of secret.

After college I want to play in the NBA. Career-wise, I want to do something with kids. I want a Big Brother type of program with kids and get them going in the right direction and get them on the right path to do good things in life.


One thing everybody should know about Miami Basketball is this year the team will be on the rise. Everyone is returning and I really can't wait to get out there and start competing. **At The U** I've learned so much from my former coach, Coach Haith, who obviously is not here now. He taught me a lot about on and off the court things. That's the guy I really learned a lot from coming down here and first being away from home.

The most influential person in my life is my mother and grand-mother. They're the two I always turn to when I need advice for most things. They always work hard for everything, they were never given anything. My mother supported me and my little sister by herself and sometimes she didn't eat and that right there showed me what type of hunger you need just to survive in life.

In March I want to be dancing. I want to be out of class, dancing. I want to be in the tournament, just making the Hurricane family see excitement for the basketball tournament in March.

I never thought that I could be gone from my mother this long. I've been gone for four years and I'm always calling every day, but I'm adjusting.

Before every game I pray, always to the man above. I go through the same ritual doing the same thing over and over. I get the team going. My favorite quote is "he who works the hardest reaps the greatest rewards." That's from my high school coach. He always used to say that.



DEQUAN JONES

Senior | Guard/Forward | 6-8 | 221

Stone Mountain, Ga. | Wheeler

As a Junior (2010-11): Played in 28 games with 10 starts, averaging 4.5 points and 2.5 rebounds per game, converting 41.9 percent from the field... Grabbed five-or-more boards five times, including in NIT quarterfinal effort at Alabama (3/23)... Versus the Crimson Tide, poured in a season-high 12 points on 4-of-8 shooting from the field - including a few highlight-reel dunks, with five rebounds and a career-high three steals in a season-high 30 minutes... Put up a season-high three blocks and grabbed a pair of steals in the NIT second-round win over Missouri State (3/21)... Returned to the hardwood on Feb. 13 versus No. 5/5 Duke after missing seven games after sustaining a broken right hand during the Jan. 15 win over Boston College... Back in the starting lineup at UNC Greensboro (2/15) for the first time since returning to the hardwood after the injury, posting four points, five rebounds and an assist in 18 minutes.

2008-	Λ0		
Opposition 2000-	P	R	A
Florida Southern	7		2
Southern Miss	0	1 2 1	1
Connecticut	4		0
San Diego	4	4	1
Stetson	2	2 1 2 3	0
OHIO STATE	4 2 3 0 2 4	1	0
at Kentucky	2	2	0
FIU	3	3	1
Robert Morris	0	Ö	0
Clemson	2	4	0
at St. John's UNF	4	4	0
NC Central	8 11	5	1 0 0 0 2 1 0 1
FAU	6	0	١
at Boston College	0	0	1
Maryland	2	1	Ó
at North Carolina	2	5	1
FLORIDA STATE	ŏ	ő	Ö
VIRGINIA TECH	3	ĭ	Õ
at NC State	0	Ó	1
at Maryland	7	1	0
WAKE FOREST	3	2 6	0
at Duke	0		0
North Carolina	0	1	0
at Florida State	0	1	0
BOSTON COLLEGE	0	0	0
at Virginia	0	1	1
at Georgia Tech	0	0	0
NC State	2	0	1
Virginia Tech	0 2 2 2 0	1	0
at Providence at Florida	2	1	0
at Fivriud	U	U	Z

	2009-1	Ņ	D	۸
	Opposition NC Central	<u>r</u>	<u>R</u> 1	<u>A</u>
				1
	Nova Southeastern Tulane	9	6	
	UNC Wilmington	4	2	0
	South Carolina	8	5	0 0 2 1
		o 16	5	1
	USC Upstate	4	1	3
	Minnesota	0	3	0
	at Boston College	8	4	1
	SC State	8	7	i
	at Stetson	9	2	0
	Bethune-Cookman		2 2 2	1
	at Pepperdine	7	1	1
	Wake Forest	ó	i	ί
	at Virginia Tech	8	3	Ó
	at Virginia	2	0	0
	Boston College	1	0	0
	at Maryland	6	2	0
	Virginia Tech	4	1	0
	at Wake Forest	2	2	0
	at Florida St.	0	Ó	0
	at Clemson	4	1	
	Duke	5	2	2
	Virginia	0	0	0
	Florida St.	6	1	0
		14	4	0
		14	4	1
	Duke	7	2	0
Į	DUKC	,	2	0

201	0-11	D	
Opposition Jacksonville at Memphis N.C. Central at Rutgers McNeese St. at FGCU Ole Miss	5 0 9 8 10 2	8 2 3 2 2 0 4	1 0 1 0 1 0 0
West Virginia Stetson UCF Oral Roberts Rice Akron Pepperdine at Duke at Clemson BC	6 2 8 9 8 5 4 3 4 2 4 2	1 6 2 3 2 1 1 3 0 3 1	0 2 1 0 1 0 0 1 0
Duke at UNCG Clemson at BC at Florida St. at Georgia Tech Virginia UNC FAU Missouri St. at Alabama	2 4 2 8 0 2 2 0 2 4 12	1 5 0 3 0 3 6 1 0 3 5	1 0 2 0 1 0 0 0 0

Jones Season / Career Highs

Points Season:

Career: 16, vs. FGCU 11/25/09

Rebounds Season:

Career: 8, vs. Jacksonville 11/12/10

Assists Season:

Career: 3, vs. USC Upstate 11/28/09

Steals

Season: Career: 3, at Alabama 3/23/11

Blocked Shots

Career: 4, vs. FIU 12/12/08

Field Goals

Season: Career: 6 (2x), last vs. Virginia Tech 3/12/10

Field Goal Attempts

Career: 11, vs. Virginia Tech 3/12/10 Free Throws

Season:

Career: 4 (2x), last at Alabama 3/23/11

Free Throw Attempts

Career: 6 (2x), last at Alabama 3/23/11

3-Point Field Goals

Career: 2, vs. Wake Forest 3/11/10 3-Point Field Goal Attempts

Career: 3 (2x), last vs. Wake Forest 3/11/10

Foul Disqualifications

Season: Career: Minutes

Career: 32, vs. Virginia Tech 3/12/10

CAREE	R STA	ITIS'	TICS			Total			3-Point		F	ree Thr	ows		Reb	ounds								Sco	ring
Season	GP	GS	Min.	Avg.	FG	FGA	Pct.	FG	FGA	Pct.	FT	FTA	Pct.	Off.	Def.	Tot.	Avg.	PF	F0	Ast.	TO	Blk	Stl	Pts.	Avg.
2008-09	32	3	353	11.0	33	98	.337	1	13	.077	19	30	.633	20	35	55	1.7	33	0	15	30	12	10	86	2.7
2009-10	28	20	466	16.6	65	122	.533	6	26	.231	24	36	.667	16	44	60	2.1	31	0	15	40	16	15	160	5.7
2010-11	28	10	389	13.9	52	124	.419	1	12	.083	22	36	.611	28	42	70	2.5	32	0	14	32	12	14	127	4.5
TOTAL	88	33	1208	13.7	150	344	.436	8	51	.157	65	102	.637	64	121	185	2.1	96	0	44	102	40	39	373	4.2

As a Sophomore (2009-10): Played in 28 games, starting 20, as a sophomore... Came on strong during the ACC Tournament, averaging 11.7 points -- on 48.1 percent shooting from the field and a team-high 50.0 percent from beyond the arc, with 3.3 boards and 1.0 block through Miami's three-game run... Registered his fourth consecutive start in the ACC semifinal against Duke (3/13), finishing with seven points, two rebounds and a blocked shot... Posted his second-straight 14-point scoring effort on a career-high tying 6-for-11 shooting from the field with four rebounds and a block versus Virginia Tech (3/12) in the ACC Tournament quarterfinal... It marked the first back-to-back double-digit scoring performances of his career... Finished with 14 points, connecting on 5-of-7 field goals - including a career-high two three-pointers, with four rebounds, a block and a steal in the ACC Tournament win over Wake Forest (3/11)... Scored 12 first-half points -- including both three-pointers -- to set a career high for points in a half... For the season, averaged 5.7 points and 2.1 rebounds per game, while shooting 53.3 percent from the field.

As a Freshman (2008-09): Played in all 32 games, making three starts as a true freshman -- including back-to-back ACC contests at then- No. 5/6 North Carolina (1/17) and versus Florida State (1/21)... Had an electrifying reverse dunk in the first half at then-No. 5/6 North Carolina (1/17) that landed at No. 1 on ESPN's Top 10 Plays of the day... Finished with eight points, a then-season-high tying five rebounds, a blocked shot and an assist versus the Tar Heels in a career-high 27 minutes... Posted four-ormore rebounds seven times... Grabbed a season-high six boards, a blocked shot and a steal in 11 minutes at then-No. 3/4 Duke (2/7)... Converted his first three-pointer as a Hurricane versus Virginia Tech (1/25).

High School: Averaged 15.2 points, 6.7 rebounds and 4.0 blocks per game as a senior en route to Class 5-A Player of the Year honors by the Atlanta Journal-Constitution and Northwest Player of the Year accolades... Also named to EA Sports' All-America Second Team and to the Parade All-America Fourth Team... Ranked as the nation's fifthbest small forward and 28th-best overall player by ESPN.com... Considered a five-star recruit by both Scout.com and Rivals.com... Ranked fourth among small forwards by Rivals.com... Helped Wildcats finish 30-3 with a No. 18 national ranking by USA Today... Team advanced to the state title game, where the Wildcats lost by just three points... Scored 17 points in the semifinal win over Hiram to help Wheeler advance to the finals... Region 6A champions in 2008... Participated in the iS8/Nike Spring High School Classic, earning second team honors... Played three years of varsity basketball... Competed in first two seasons of prep basketball at Stone Mountain... Coached at Wheeler by Doug Lipscomb... Played AAU basketball for the Worldwide Renegades.

Personal: Born June 20, 1990 ... Son of Irene Bell and Clady Jones ... Brother to Camron ... Majoring in liberal arts ... Nickname is "DJ"... The most explosive athlete on the squad with dynamic hops... Good mid-range game... Has all the physical tools to succeed.... Also recruited by schools including Oregon, Memphis, Florida and Georgia.



Fast Breaks: DeQuan Jones

They are stories of perseverance. Stories about growing up, becoming men and being a part of a family. One-by-one, we hear from them. These are the Miami Hurricanes...

I was raised on the east side of Atlanta, Stone Mountain to be particular. I grew up very involved in sports.

I started playing basketball when I was a kid, like six or seven years old. I always liked the sport but I didn't get serious about basketball until I was 15.

My favorite holiday is Halloween, because you get free candy.

Nobody knows that I can cook. I'm very skilled in the culinary arts. I can make a number of things, like baked chicken, spaghetti, just the usual. Then I can go into steak, depending on how you want it cooked. I just recently learned how to sauté and marinate steak. For Memorial Day, I marinated steak for like three days and baked it, then put it on the grill to give it that smokey taste.

To be a Miami Hurricane means it's always you against the world. **The oddest nickname I've ever had** is G-Money. My uncle gave me that nickname.

Right now I'm listening to old Southern blues. I'm a big fan of Sam Cook, Otis Redding, Johnny Taylor. Old school stuff.

If I wasn't playing basketball I would be an entrepreneur. I would be in the beginning stages of starting my own business.

When I was younger I wanted to be either a Power Ranger or an NBA player, so it was pretty cut and dry for me.

My favorite UM athlete is Sean Spence. The kid is phenomenal. He's a beast.

The U is very family-oriented. It's a close-knit community. Everyone is in-tune and close with each other.

I'm afraid of the little lizards you see running around when you're walking to class.

After college I want to start my own business. I'm not really sure in what field or what my expertise would be, but I want to start my own business.

One thing everyone should know about Miami basketball is we work extremely hard and we're extremely dedicated to bringing positive results to the school.

In March I want to still be playing.

I never thought college would be this hard. When I was a kid, I always watched A Different World. I always thought college would be like two or three hours of class and the rest was casual or leisure time.

My favorite quote is "the harder you work during peace, the less you bleed during war." My high school coach used to always tell us that, but he was known for always taking other people's words, so I don't really know where it originated from.

Before every game I like to relax and unwind. Usually I'll go to a movie or do something relaxing to get my mind and my focus off of the game.

My favorite midnight snack is eating cereal. I feel like cereal is the perfect balance of food and hydration (laughs).

Coach Larranaga is probably one of the most upbeat and energetic coaches I've ever played for. He knows exactly how to get the best out of all of his players.

My favorite movie is Antwone Fisher, because it moves you on so many different levels. It really taught me how that you never really know what type of person you are dealing with or other people's experiences until you know what type of obstacles they've overcame to get to where they are now.

The actor I would want to play me in a movie is Soulja Boy (laughs). Just kidding. I would say Denzel Washington probably because he's the greatest actor of my lifetime.



KENNY KADJI R-Sophomore | Forward/Center | 6-11 | 251



Douala, Cameroon | Pendleton | IMG Academy | Florida

As a Redshirt (2010-11): After transferring to Miami from Florida, the big man sat out the 2010-11 season... Expected to provide front-court depth with his size and shot-blocking ability... After a promising freshman campaign at UF, played in just eight games as a sophomore before having surgery on his back on Feb. 10... Was granted a medical hardship for the 2009-10 season and has three years of eligibility for the Hurricanes.

As a Sophomore at Florida (2009-10): Played in 42 games with Florida over two seasons, before his 2009-10 season was cut short ... As a sophomore in 2009-10, scored a season-high five points and grabbed a season-best three rebounds in 10 minutes of action versus Florida A&M.

As a Freshman at Florida (2008-09): Averaged 4.4 points, 2.7 rebounds and 0.7 blocks in 12.5 minutes per game over 34 appearances... Scored in double figures four times, including a season-high 15 points on 6-of-10 shooting from the field and 3-of-3 shooting from the line, with seven boards versus UCF, and a season-high four blocked shots versus Vanderbilt... Hit 2-of-4 from the field to contribute four points versus UMKC (and future teammate Trey McKinney Jones) in Orlando... Made his first career start and grabbed a then-career-high six rebounds vs. Florida Gulf Coast... Was a perfect 3-for-3 from the field and finished with seven points and seven rebounds in the win over Georgia Southern... Scored 14 points on a career-high 7-of-10 shooting in 19 minutes vs. Longwood... Crashed the boards for a career-high eight rebounds in the win over Auburn, also dishing out a season-high tying two assists and two blocked shots, while contributing 11 points... Played a career-high 23 minutes versus Arkansas, scoring 10 points and collecting four rebounds... Scored four points and tallied five rebounds against Arkansas in the first round of the SEC Tournament... Posted four points in seven minutes of action versus Miami in the second round of the NIT.

High School: The fifth-ranked center in the class of 2008 by both Rivals.com and Scout.com and was rated in the top half of the ESPNU 100... Averaged 28.0 points, 12.0 rebounds and 4.0 blocks per game at Pendleton/IMG Academy, playing for coach Mike Moreau... Participated in the 2008 adidas All-America All-Star game and in the 2008 adidas Kentucky Derby Festival basketball classic... Played AAU basketball with the Florida Rams.

Personal: Last name is pronounced Kaad-jee ... Born May 19, 1988 ... Majoring in sociology with a minor in business administration... Has three brothers... Trained with current NBA player Jared Jeffries during the summer of 2009 at IMG Academy... Played the piano for five years.

STA	ATIST	'ICS	AT F	LORIC)A		Total			3-Point		F	ree Thr	ows	Reb	ounds							Sco	ring
Sea	son	GP	GS	Min.	Avg.	FG	FGA	Pct.	FG	FGA	Pct.	FT	FTA	Pct.	Tota	Avg.	PF	F0	Ast	. TO	Blk	Stl	Pts.	Avg.
200	8-09	34	1	426	12.5	62	128	.484	0	1	.000	24	47	.511	93	2.7	48	0	4	28	24	6	148	4.4
200	9-10	8	0	45	5.6	3	8	.375	0	0	.000	2	4	.500	6	0.7	8	0	0	5	3	1	8	1.0
TOTA	AL	42	1	471	11.2	65	136	.445	0	1	.000	26	51	.509	99	2.3	56	0	4	33	27	7	156	3.7

Fast Breaks: Kenny Kadji They are stories of perseverance. Stories about growing up, becoming men and being a part of a family. One-by-one, we hear from them.

These are the Miami Hurricanes...

My family is my number one fan. They always come to the games. They always talk to me when I'm down or if I need advice or something like that. So yeah, number one fans. They live pretty much everywhere: Cameroon, France, Tampa and now West Palm Beach. My mom is here staying in West Palm, and my dad comes back and forth.

Playing basketball has given me an opportunity to travel everywhere. I've been to France, Russia, L.A, and all over America. I feel like I've been on vacation my whole life just traveling everywhere.

I came to the United States from Cameroon after stopping in France first. We came here for a vacation and we actually met Alonzo Mourning on the street in Coconut Grove. I was about 13 years old when I met Alonzo. I was so scared. He was so tall and big. It was funny. He was like "This kid has got to play basketball". So my parents started thinking about it and when we went back home, they put me in a camp in France and I guess the coach liked me. So they were like "All right you have to stay". I went to school there for a year. I went to Russia for a tournament and I did pretty good. There were high school and college scouts and they said I should come to America and play.

The U is a family too. A family away from home. The students, everyone. Everywhere you go you hear about the U. Everybody wants to be a part of this and I'm happy that I am.

I like to play video games and people don't know but I like to read books. I like science fiction, action, Sherlock Holmes books. Intriguing stuff. I like NBA2K12 right now. Still trying to figure it out.

When I was introduced to Coach L I was surprised. He has a lot of energy. I didn't know what to expect when he came here. The guy knows what he is talking about, and he really wants everyone to get better every single day.

The hardest part of being away from home is home food. Especially coming from overseas, the culture is different. I miss my mom's food even though I get it once a week. It's just different. We eat like frog legs. They don't have it here, or I haven't found it yet. I like pasta, chicken carbonara, stuff like that.

I was raised in Africa for half my life, France for another half, and then here. I was raised to be the best kid, the most polite. I have three brothers, all here in Miami. One goes to school here. My littlest brother is going to school in Broward, playing basketball. He's pretty good too.

When I played basketball growing up I pretended to be Magic Johnson. Even though I'm pretty tall, I always liked to handle the ball and give nice passes. I like Magic.

I'll never forget the first time I met Alonzo Mourning. That's really what pushed me to play basketball. He came to me, shook my hand, and said "This kid has to play basketball. He's going to be pretty good". After that, I never stopped watching him. He's just a great player. I'll never forget that. What did he see in me? I think it was my hands. I had the big-

gest hands for a 13-year-old. So it was like "he has to play basketball. He's going to be tall." And he was right. I don't even know if he remembers it. We were just walking around. It was here at the Grove. I got a picture and an autograph. I still have those in a little book in West Palm.

As soon as I came to Florida, I knew I was coming to Miami. Just knowing that the Heat were here, a city with basketball players. I knew I was coming here.

I'm a Hurricane because the family, the atmosphere, just the city of Miami. The students here take a lot of pride in the school and the basketball team. Even though sometimes we have bad seasons and good seasons, they're always here. So that's something I like about the students, they really take pride in the U.

Some of my personal goals are to play professional and just help this team and play well this year for the team.

At the University I've learned so much from Coach L. Everything from being a basketball player to taking care of business off the court and how to approach stuff. Just growing up as a man.

Once thing everyone should know about UM hoops is we are going to be tough minded. We're going to play hard. It's going to be different on defense. We're going to run, it's going to be fun for people. They're going to see a lot of running, layups, dunks, it's going to be fun.

I never thought I would be here. Like I said, basketball took me a lot of places and I would have never thought I would be here

Competition is great. I love it. You have to be competitive in life. From video games to who finishes a meal first, I love competition with anvbody.

If I could play against any team, it would be Kentucky because they have a great team and great hype. You always want to play the best. I would have said North Carolina but we're playing them.

I secretly wish that I could dance. I can't. I tried to many times. I got the video and I think I can dance, but I can't. Sometimes, I try to have Malcolm help me, but he moves too fast for me. I tried to Dougie, I tried moonwalking, it's too hard. I'm good with the two steps, but after that I don't really do anything.

Cameroon is a great country. It's my home country, I love it. When I was there, there were really no worries. You know everybody because the country and city is so small. I just love it. The whole city knew me. I was one of the tallest kids. We were always outside with our friends, too, so everyone knew. My parents are from Cameroon. My mom grew up in France. My dad was born in France but raised in Cameroon. I was born in France too, but we're all Cameroonian.



SHANE LARKIN Freshman | Guard | 5-11 | 160



Cincinnati, Ohio | Dr. Phillips (Fla.)

High School: Averaged 18.8 points, 6.4 rebounds, 6.3 assists and 3.5 steals per game as a senior at Dr. Phillips High in Orlando, Fla. ... Ended high school career with a school record 320 steals and was second in career scoring behind 2010-11 All-SEC selection Chris Warren (Ole Miss) ... Two-time all-state player ... Twice was 6A Player of the Year runner up ... Ranked among the Top 20 point guards in the country by Scout.com ... The No. 72 overall player in the nation, according to Scout.com ... Led his team to a 27-6 record his senior season, advancing to the state championship game for the second consecutive year ... Three-time district champions ... Regional champion.

Personal: Born DeShane Larkin on Oct. 2, 1992, but goes by Shane ... Son of Lisa and Barry Larkin, the former Cincinnati Reds 12-time All-Star shortstop ... Brother to Cymber and Brielle ... Enjoys listening to music and playing video games ... Comes from a long lineage of athletes, including his father as well as his uncles Byron Larkin (Xavier basketball), Mike Larkin (Notre Dame football) and Steve Larkin (Texas baseball) ... Larkin originally committed to DePaul in 2010, but was granted a release from the school in August 2011 ... He was also recruited by Boston College, George Mason, Colorado and Florida State.

Fast Breaks: Shane Larkin

They are stories of perseverance. Stories about growing up, becoming men and being a part of a family. One-by-one, we hear from them. These are the Miami Hurricanes...

My family is supportive. They've always been behind me with everything that I have done. Even though my dad wasn't always there due to baseball, my mom was always there for me, taking me to all of my games. My dad would talk to me after every game to see how I did and provide information on how I can improve. I have two sisters. My little sister is a young diva. She likes to sing and she's trying to do well in that so I support her with everything she does. My older sister played lacrosse in high school. Now she's at a cosmetology school doing make-up. I have a little brother. He's not my blood brother but he lives with us because he wasn't in such a good situation at home. We became friends my junior year of high school and he just moved in, his senior year and my freshman year of college. We just became best friends. We talk about everything, he's just like my little brother.

I like to joke around and have fun. I like playing video games and listening to music. I like having fun, playing around and having fun with everyone. My favorite videogame is 2k12. Everyone on the team is playing it but I would say I'm the best. I haven't played anybody but they're scared to play me.

I was raised to be humble. My dad played Major League Baseball and always told me people were going to criticize me because of who he was and say "you're spoiled, you're a rich kid" and he told me not to listen to it. I was really good at playing football and one time I scored a touchdown and there was no one within 20 yards of me so I started show-boating and doing my best Deion Sanders impersonation. After the game he pulled me to the side and I thought he was going to be excited but he just yelled at me. He said "don't ever do that again. Be humble. Don't show-boat. Do your best and let that do the talking." In basketball, you'll see me get hyped with the team for a little bit but if I hit a three, you won't see me running down the court with my hand up. I try to stay humble. You can enjoy what you're doing without doing it in a boasting way.

I started playing basketball at five years old. I got a Fisher Price hoop as a kid and I was pretty athletic so I would dunk on it. I started playing basketball at the YMCA. I've never really been a big scorer, always a passer. I was a rebounder and passer, really athletic just like Shawn Marion.

The hardest part about being away from home is being away from my mom simply because my dad wasn't there because he was playing baseball. My mom was there for me. She's been down here to see me a couple of times. We're really close so it's a good thing I'm close to home.

I can't lie I watch Jersey Shore and X-Factor. Those are my two favorite shows. The girl from down here, Melanie Amoro, she can sing. On Jersey Shore, I could see myself hanging out with Pauly D and Vinny because they're crazy.

I've learned how to be more responsible and how to assess a situation before I need to jump into something. I'm living on my own, in my own apartment right now so I can't wake up and ask my mom to wash something for me before school. It's not like when I was at home and can ask her to do something for me. I'm down here on my own, living on my own so there are a lot of responsibilities on me. I have to go to practice, keep my house clean, get groceries when I need them, and not to mention school work.

When I was younger I pretended to be Allen Iverson as best as I could. He was my favorite player, number 3 all the way. I just tried to be A.I. with all of the tricks. I had everything A.I. I had the wrist bands, the headbands, even with the curly hair I tried to braid my hair.

I'll never forget at the Championship game in Lakeland we were down two with 6.7 seconds left and they had the ball. We called a timeout and the coach was looking around trying to figure out who he was going to put in the game. I was already in the game and he said "Shane you need to get a steal". I was young so there was a lot of pressure on me already being in a national champi-

onship game so I was nervous and said I would try. The team tried to throw it over the top and I caught it at half court. Coach calls timeout and we went back to the huddle. I'm not a shooter at all, I'm just a driver who gets to the basket and he says "Shane we need you shoot this three". Coach stressed it was win or go home right now. There were four seconds left, I did my little A.I. move, took a step back and shot a three from three steps behind the line. I hit it and the fans went crazy. My Uncle Joe ran on the court and picked me up. My mom and cousins came out too.

I'm a Miami Hurricane because I love the city of Miami and I think this team can do something special. Coach L is a great coach with a lot of experience but coming from a mid-major school he hasn't had a lot of talent like he can get at this level. I think with him coming here and with his coaching abilities, we'll do great things.

Playing basketball has made me take advantage of plenty of opportunities that have been presented to me. I've been able to travel to different states. It's made me into the person I am. Everyone wanted me to play baseball because of my dad but I never really found baseball exciting. The reason why basketball has been my sport is because it motivates me to succeed in this sport. My dad played baseball and made it in baseball so they say I should have done the same. With me playing basketball I have to work for everything I get and I'm not going to be given anything, so it is my motivation to do better as an athlete.

I've visited about 30 of the 50 states and Hawaii was my favorite. We went to a holiday tournament in Hawaii my senior year of high school. We lost to Oak Hill in the semi-finals but it was a great experience.

The U is very family oriented. All of the athletes know each other. No matter where you are on campus, everyone knows who you are. Everyone is very supportive of the teams and it's just a great environment and in the city of Miami so you can't go wrong.

When I was first introduced to Coach Larranaga this was while he was at George Mason and he told me he really liked my game. He had a lot of energy and passion for the game of basketball. He's very experienced and you could tell he knows his stuff. It's been great playing for him, because I've always wanted to. With the situation going on with my family, he was very supportive. He's been with the same staff for a while now so they're like a family so he told me if I came to Miami it would have been the same for me and they would welcome me and treat me like their son. It's been everything he has said it would be so far.

At The U I've learned so much from Coach L and the rest of the coaching staff. They all have kids and they're always there for me and I love being able to grow up around them. When I first got here I was very structured but once I got comfortable I showed my true colors. They showed me it's time to grow up and this is more than just a game. In practice the other day I got a steal up front and I thought the play was over, so I took the ball to the other end and tossed up a silly shot. Coach got on me about never stopping the play and finishing the shot. I've learned a lot.

One thing everyone should know about UM hoops is we're really athletic and we're going to be a very good defensive team this year. Everyone who plays us should know we're going to be high in defensive stats and we'll make you earn every bucket.

I secretly wish I could sing better. I sing in the car and around my teammates. I'm always dancing but Malcolm, Durand, Bishop, and Julian are the biggest dancers on the team.



Trey McKinney Jones #4 R-Junior | Guard | 6-5 | 216



Milwaukee, Wis. | South Milwaukee | UMKC

2010-11: After transferring to Miami from UMKC, the combo guard sat out the 2010-11 season.

At UMKC (2008-10): Played basketball for two seasons at Missouri-Kansas City, appearing in 30 games and starting 25 as a sophomore in 2009-10 ... Averaged 10.9 points and 3.8 rebounds in 28.5 minutes per game, shooting a team-best 47.6 percent (110-231) from the field to rank eighth in the Summit League ... Dished out 60 assists -- second most on squad ... First half dunk was the "No. 1 Top Play of the Day" on ESPN SportCenter's Top-10 plays on Feb. 25 ... Named to the Summit League Winter/Spring Academic All-League Team.

High School: First Team All-Southeast Conference and high honorable mention all-suburban team honoree... Averaged 15.0 points, 6.0 assists and 5.7 rebounds per game as a senior... Helped Rockets to first North Division Championship in 22 years... Highest scoring point quard in the league, converting 49 percent from the field... Four games with more than 20 points, five rebounds and five assists... Two-year starter at point quard... Scored 545 points and shot 84.8 percent from the line over prep career... 2007 adidas Double Pump Camp All-Star... Played for Southeast Wisconsin All-Stars... Wendy's High School Heisman Trophy winner for Wisconsin... Won back-to-back Wisconsin state triple jump titles in 2007 and `08... State runner-up in the long jump in 2008, after finishing sixth at state meet as a junior... Offered track scholarships by Marquette and Minnesota... Achieved high honors in the classroom for having better than a 3.5 grade point average... Named to honor roll from his sophomore through senior years.

Personal: Born August 27, 1990 ... Son of Dwight Jones, and Luann McKinney & Ed Schmitt ... Brother to Laine, Mariel and Dwight ... An economics major with a minor in marketing... From an athletic family - his uncle, Mark Jones, played in the NBA for the Orlando Magic and professionally overseas and his aunt, Esther Jones, was a national champion in track and field at LSU in 1990 in the 100- and 200-meters and an Olympic gold medalist in 1992 as a member of the 4x100-meter relay.

STATIS	TICS	AT U	МКС			Total			3-Point		Fi	ree Thr	ows		Rebo	ounds								Scor	ring
Season	GP	GS	Min.	Avg.	FG	FGA	Pct.	FG	FGA	Pct.	FT	FTA	Pct.	Off.	Def.	Tot.	Avg.	PF	F0	Ast.	TO	Blk	Stl	Pts.	Avg.
2008-09	31	13	581	18.7	40	98	.408	7	33	.212	24	42	.571	15	79	94	3.0	69	2	39	26	1	14	111	3.6
2009-10	30	25	855	28.5	110	231	.476	18	52	.346	89	120	.742	22	92	114	3.8	94	3	60	69	3	19	327	10.9
TOTAL	61	38	1436	23.5	150	329	.456	25	85	.294	113	162	.698	37	171	208	3.4	163	5	99	95	4	33	438	7.2

Fast Breaks: Trey McKinney Jones They are stories of perseverance. Stories about growing up, becoming men and being a part of a family. One-by-one, we hear from them.

These are the Miami Hurricanes...

I was raised in Milwaukee, Wis.

I started playing basketball in the third grade.

My favorite holiday is Christmas because I get to see my family, all of my family.

Nobody knows that I can cut hair. I cut or line up a few guys on the team when they need it. I cut my own hair.

To be a Miami Hurricane means that you need to put it all on the table for The U.

Oddest nickname I've ever had is Virge, because of what my name was when I was born.

Right now I'm listening to the J. Cole album.

If I wasn't playing basketball I would be I would be playing football somewhere.

When I was younger I wanted to be a professional basketball player, just like my uncle.

I secretly wish I didn't have to take classes and could just be an athlete.

Legacy is the road to the top or the climax of your career.

My favorite current UM athlete is Julian Gamble because I'm probably the closest with him. He's my roommate and after my visit he was the main one who texted me and called me to make sure everything was

Becoming a man is necessary in order to become a college basketball player.

The U is different than any other school.

I'm afraid of sharks. My family came to visit this summer and we rented a boat and we're out in the middle of the ocean and I jumped in. That was probably the scariest thing I've ever done.

After college I want to play professional basketball.

One thing everyone should know about Miami Basketball is that we're all brothers and we like to have fun.

At The U, I've learned so much from my teammates as a whole. I couldn't pick just one person because you learn different things from ev-

In March I want to still be playing basketball in the tournament.

I never thought I would actually be going here. Growing up I always liked Miami because of the jerseys, I'm not going to lie, but I never thought I would actually be here right now when I was really young.

Before every game I need to pray.


My favorite song lyric is . . . I honestly have a problem remembering song lyrics so I can't come up with one on the top of my head. I get that from my mom. She's the same way (laughs.)

My favorite midnight snack is Cheez-Itz

Coach Larranaga is a great coach who I believe is going to take us to that next level.

My favorite movie is The Dark Knight.

The actor I would want to play me in a movie is someone who semi-looks like me to play me. I would have to pick someone who's lightskinned so either Terrence Howard or Will Smith. Maybe Terrence Howard since he has light eyes.



Southeastern (11/16).

No. 6/7 Wake Forest (2/4).

RYAN QUIGTAR Senior | Guard | 5-11 | 180

Quigtar Season / Career Highs **Points** Season:

Career: 3 (2x), last vs. Pepperdine 12/30/10

Season:

Career: 2, vs. South Carolina St. 12/12/09

Assists Season:

Career: 2, vs. South Carolina St. 12/12/09

Steals

Career: 1, vs. South Carolina St. 12/12/09

Blocked Shots

Career: **Field Goals**

Season:

Career: 1 (2x), last vs. Pepperdine 12/30/10

Field Goal Attempts

Season:

Career: 3, vs. Nova Southeastern 11/16/09

Free Throws

Season:

Career: 1, vs. South Carolina St. 12/12/09

Free Throw Attempts

Career: 2, vs. South Carolina St. 12/12/09

3-Point Field Goals

Season:

Career: 1, vs. Pepperdine 12/30/10

3-Point Field Goal Attempts

Career: 1 (2x), last vs. Pepperdine 12/30/10

Foul Disqualifications

Season: Career:

Minutes

Career: 3 (3x), last vs. Pepperdine 12/30/10

Skyway, Wash. | Renton

averaged 10.5 points, 4.1 rebounds, 4.0 assists and 2.1 steals per game.

As a Junior (2010-11): Saw limited action in five games, knocking down his first career three-pointer in the final minutes versus Pepperdine (12/30).

As a Sophomore (2009-10): Came off the

2008- Opposition	.09 P	R	Α
Florida Southern	0	0	0
UNF	0	0	0
WAKE FOREST	0	0	0
	Ĭ	Ŭ	Ĭ

bench for his first action in an ACC Tournament game versus Wake Forest (3/11)... Hit his first field goal as a Hurricane versus Nova

As a Freshman (2008-09): Saw time on the court in three games for the Hurricanes... Got his first ACC action in the win over then-

High School: Three-time basketball letterwinner at Renton... Earned First Team All-Seamount League and Team MVP honors, as

the point guard helped all five starters to double-figure scoring averages... Three-time Seamount League champions... As a senior,

	2009-1 Opposition	Ö	R	
П	NC Central	<u>r</u>	<u>n</u>	<u>A</u>
П		U n	0	•
П	Nova Southeastern	2	0	0
П	SC State	3	2	0
	at Pepperdine Wake Forest	U	Ü	2
	Wake Forest	0	0	0

	2010-11												
Opposition	P	R	Α										
N.C. Central	0	0	1										
McNeese St.	0	0	0										
Stetson	0	0	0										
Pepperdine Maryland	3	0	1										
Maryland	0	0	0										
, , , ,													

Personal: Last name is pronounced KWIG-tar ... Born on Dec. 22, 1989 ... Son of Raymond and Christina Quigtar ... A business management major with a minor in sports administration... Has one younger brother, Jordan ... Off the court, interests include God, family, video games, bowling and shoes.

CAREER STATISTICS							Total		3-Point			Free Throws			Rebounds									Scoring		
	Season	GP	GS	Min.	Avg.	FG	FGA	Pct.	FG	FGA	Pct.	FT	FTA	Pct.	Off.	Def.	Tot.	Avg.	PF	F0	Ast.	TO	Blk	Stl	Pts.	Avg.
1	2008-09	3	0	3	1.0	0	1	.000	0	0	.000	0	0	.000	0	0	0	0.0	1	0	0	0	0	0	0	0.0
	2009-10	5	0	9	1.8	2	5	.400	0	1	.000	1	2	.500	2	0	2	0.4	3	0	2	1	0	1	5	1.0
	2010-11	5	0	8	1.6	1	1	1.000	1	1	1.000	0	0	.000	0	0	0	0.0	0	0	2	1	0	0	3	0.6
	TOTAL	13	0	20	1.5	3	7	.429	1	2	.500	1	2	.500	2	0	2	0.2	4	0	4	2	0	1	8	0.6

Fast Breaks: Ryan Quigtar They are stories of perseverance. Stories about growing up, becoming men and being a part of a family. One-by-one, we hear from them.

These are the Miami Hurricanes...

I was raised in Seattle, Wash., particularly in Skyway, Wash. It's a smaller city right outside of the city.

I started playing basketball when I was five years old. I started out rec league and just playing in the backyard with my cousin Josh. We would always watch Michael Jordan in the playoffs and go right outside and try to imitate what he did in the games.

My favorite holiday is Christmas. It's right after my birthday and I just like the feeling of everybody giving presents and getting presents. It's good to see everyone smiling.

Nobody knows that I can barbeque. It's something that I've been working on. I'm learning from my dad, he's a great cook and I just love barbeque, too.

To be a Miami Hurricane means to walk around with pride knowing that The U has so much tradition; so many great players have come through this university, not only players but individuals in society as well.

The oddest nickname I've ever had is Ry Guy 3000. It was made up in seventh grade. I don't remember how it came to be but it stuck for the rest of the school year.

Right now I'm listening to Kendrick Lamar. He's a new up-andcoming artist out of LA and he's trying to bring West Coast music back and I'm from the West Coast so I'm excited about that.

If I wasn't playing basketball I would be still at the University of Miami. I was a walk-on but I would be trying to do more as far as with my degree since I had more time on my hands. Probably different internships.

When I was younger I wanted to be a congressman. My grandpa always used to ask me that and I always gave him the same answer. Now I'm nowhere near interested in being one.

My family is really close, from immediate family even to extended family my aunts and uncles on both sides have big families. I always talk to my aunts and uncles all the time and they really support me with everything I do.

My favorite current UM athlete is Jacory Harris because he's been under a lot of scrutiny but he still does what he's supposed to do on and off the field. He's very resilient and carries himself like a young man.


After college I want to hopefully get a good paying job but ultimately I want to open up a youth community center back home and help out all of the youth.

One thing everyone should know about Miami basketball is that we're here to stay. Coach L has created a strong foundation so far and I believe that it will carry on into the future and we'll be a great basketball program as well.

My favorite midnight snack is peanut butter and jelly, strawberry jelly to be exact. I don't just make a regular sandwich, I have to make it double decker because I always end up making two sandwiches in one at the same.

My favorite movie is Apocolyto. It's a great movie its about the Mayans back before pre-Columbus. It's just really captivating to me.

The actor I would want to play me in a movie is Al Pacino. I've grown to like Al Pacino and I've been watching a lot of his movies and I think he's one of the greatest actors ever so I think that would be great.



DURAND SCOTT

#1

Junior | Guard | 6-5 | 202

New York, N.Y. | Rice

2010 ACC All-Rookie Team | 2010 ACC All-Tournament First Team 2010 Four-time ACC Rookie of the Week

As A Sophomore (2010-11): Played in all 36 games, with 35 starts - the second most in program history, averaging 13.6 points -- second-best on the squad, 4.2 rebounds, 3.1 assists and a team-high 1.2 steals in a team-high 32.8 minutes per game, while shooting 44.5 percent from the field, 83.7 percent from the line and 39.1 percent from long range... Ranked among the ACC's leaders in scoring (12th), free throw percentage (3rd, 76th in the nation) and minutes played (6th)... His 1,182 minutes on the hardwood rank second-most in program history - just 14 minutes shy of the school record... Averaged a team-high 19.3 points, 3.3 assists and 3.3 rebounds over three NIT games, converting 50 percent from the field and 89 percent from the line... Registered 100 assists for the second-straight season, becoming the first Cane to do so since John Salmons in 2001-02... Malcolm Grant went on to dish out 100 assists as well, with the duo becoming the first teammates to notch consecutive 100-assists seasons since Thomas Hocker and Kevin Presto achieved the feat in both 1987-88 and 1988-89... His 225 career assists rank 15th in program history... Major improvement in his shooting percentage from the charity stripe (.670 to .837) and from beyond the arc (.276 to .391) between his first two seasons... Scored 10-plus points 29 times as a sophomore, with six performances of at least 20 points -- including back-to-back 20-point games to open his second campaign as a Cane and a season-high 27 points in the win over Ole Miss (11/30)... Played at least 30 minutes in 29 games, including 20 straight (11/27-2/13)... Carries a seven-game double-figure scoring streak into next season... Pulled down five-or-more rebounds 14 times, including a career-high 12 boards at UNC Greensboro (2/15) to go with 12 points and a season-high tying three steals to notch his first career double-double.

2009-	10 P	R	A		2010-	11 P
Opposition NC Central	<u>r</u>	<u>n</u> 4	10	Ш	Opposition Jacksonville	<u>r</u> 20
Nova Southeasterr		5		Ш	at Memphis	20
Tulane	10	5	8 5 2 3 4	Ш	N.C. Central	3
UNC Wilmington	2	3	5	Ш	at Rutgers	5
South Carolina	8	10	3	Ш	McNeese St.	12
FGCU	8	4	4	Ш	at FGCU	15
USC Upstate	3	6		Ш	Ole Miss	27
Minnesota	20	5	1 3 2 6	Ш	West Virginia	11
at Boston College	4	4	2	Ш	Stetson	9
SC State	5	1		Ш	UCF	16
at Stetson	4	4	4	Ш	Oral Roberts	14
FAU	13	1	4	Ш	Rice	10
NC A&T	13	5 2	4	Ш	Akron	12
Bethune-Cookmar		2	8	Ш	Pepperdine	15
at Pepperdine	4	4	4	Ш	at Duke	10
Wake Forest	10	2	3	Ш	at Clemson	24
at Virginia Tech	8	3	2 0 3 2 4 2 2 2 3	Ш	BC	19
at Virginia	7	1	0	Ш	Florida St.	8
Boston College	9	6	3	Ш	at NC State	10
at Maryland	13		2	Ш	UNC	18
Virginia Tech	12	4	4	Ш	at Virginia Tech	21
at Wake Forest	9	6	2	Ш	Georgia Tech	5
at Florida St.	9	0	2	Ш	Virginia	7
Georgia Tech	2	3	2	Ш	at Wake Forest	17
at Clemson	10 19	3 4	3 4	Ш	Duke	10
Duke Vincinia	11		4	Ш	at UNCG	12
Virginia	13	4	2 5 1	Ш	Clemson	16
NC State at North Carolina	29	3 5) 1	Ш	at BC	10 6
Florida St.	14		i	Ш	at Florida St.	15
Wake Forest	6	5	4	Ш	Maryland	13
Virginia Tech	17			Ш	at Georgia Tech Virginia	10
Duke	21	4	2	Ш	UNC	12
Juke	۷1	7	,		FAU	19
				J	Missouri St.	20
					at Alabama	19
					at / llubulllu	1)

				Career: 12, at UNCG 2/15/11
				Assists
				Season:
2010				Career: 10, at NC Central 11/14/09
2010 Opposition)-11 P	R		Steals
Jacksonville	20	<u>n</u>	<u>A</u> 6	Season:
at Memphis	20	4	1	Career: 4, vs. Minnesota 12/02/09
N.C. Central	3	3	4	Blocked Shots
at Rutgers	5	5	2 5	Season:
McNeese St.	12		5	1
at FGCU	15	6	8	Career: 2, at Pepperdine 1/3/10
Ole Miss	27 11	6 4	6	Field Goals
West Virginia Stetson	9	4	2	Season:
UCF	16	4	5	Career: 11, at North Carolina 3/2/10
Oral Roberts	14	3	2 2 5 3 2 3 2 0	Field Goal Attempts
Rice	10	1	2	Season:
Akron	12	9	3	Career: 17, vs. Minnesota 12/2/09
Pepperdine	15	5	2	Free Throws
at Duke at Clemson	10 24	5	2	Season:
BC	19	7	2	1
Florida St.	8	5	3	Career: 12 (2x), last at Clemson 1/8/11
at NC State	10	5 3	ż	Free Throw Attempts
UNC	18	3	4	Season:
at Virginia Tech	21	4	5	Career: 13 (2x), last at Clemson 1/8/11
Georgia Tech	5	5 6	4	3-Point Field Goals
Virginia	7	6	1	Season:
at Wake Forest Duke	17 10	3	2	Career: 4, vs. North Carolina 1/26/11
at UNCG	12	12	8 2 2	3-Point Field Goal Attempts
Clemson	16	3	5	Season:
at BC	10	4	4	Career: 5 (3x), last vs. North Carolina, 1/26/1
at Florida St.	6	3	2	
Maryland _	15		6	Foul Disqualifications
at Georgia Tech	13		1	Season:
Virginia	10	6	1	Career: 7x, last at Florida State 2/26/11

Minutes

Career: 38 (3x), last vs. Virginia 3/10/11

Points

Rebounds Season:

Scott Season / Career Highs

Career: 29, at North Carolina 3/2/10

CAREER	R STA	TIST	ΓICS			Total			3-Point		Fi	ree Thr	ows		Rebo	ounds								Scor	ring
Season	GP	GS	Min.	Avg.	FG	FGA	Pct.	FG	FGA	Pct.	FT	FTA	Pct.	Off.	Def.	Tot.	Avg.	PF	F0	Ast.	TO	Blk	Stl	Pts.	Avg.
2009-10	33	28	917	27.8	126	277	.455	16	58	.276	71	106	.670	29	102	131	4.0	69	2	113	73	6	41	339	10.3
2010-11	36	35	1182	32.8	162	364	.445	27	69	.391	139	166	.837	42	110	152	4.2	93	4	112	100	4	43	490	13.6
TOTAL	69	63	2099	30.4	288	641	.449	43	127	.339	210	272	.772	71	212	283	4.1	162	6	225	173	10	84	829	12.0

As A Freshman (2009-10): Played in all 33 games with 28 starts, averaging 10.3 points, 4.0 rebounds, 3.4 assists and a team-high 1.2 steals per game... Earned ACC All-Rookie Team, ACC All-Tournament First Team and Sporting News ACC All-Rookie Team honors... Four-time ACC Rookie of the Week -- the first Hurricane to earn the honor more than once... Became the first Miami rookie since Guillermo Diaz (2003-04) to score 20 points in multiple games as a freshman... His season-high 29 points at North Carolina marked the most points by a Miami freshman in over nine years... Tied an ACC freshman record with 10 assists and zero turnovers in his UM debut... Named "Outstanding Defender" at team's 2010 postseason banquet... Scored in double figures 16 times -- including in eight of the last nine games, tying for second most on the squad in 2010... Just the second freshman and fifth player in UM history to amass 100 points, 100 boards and 100 assists in a single season... With 113 assists, became first UM rookie in 15 years -- since Kevin Norris posted 102 assists (1994-95) -- and the fifth UM rookie to top the century mark in assists... First Hurricane of any class to achieve this since Anthony Harris registered 133 assists as a sophomore (2004-05)... Led all freshmen and ranked 10th in the ACC in assist-to-turnover ratio (1.55:1)... Among the ACC's freshmen leaders in almost every statistical category -- turning in the league's top-three assists performances by a rookie in 2009-10... ACC freshmen leader in assists per game (3.4), and among the top six in scoring (10.3 ppg) and rebounding (4.0 rpg)... 14 games with four-plus assists... Averaged 14.7 points on 48.6 percent shooting from the field, with 5.0 boards and 3.0 assists over three games in the ACC Tournament... The only ACC freshman with two games of 10 points, five rebounds and five assists -- eighth best among all ACC players... Season- and game-high 29 points, shooting a season-high 11-of-15 from the field, a season-high 3-of-5 from long range and 4-of 4 from the line, with five rebounds and two steals at North Carolina (3/2)... The 29 points were the second-highest point production by an ACC rookie this season, the most points by a Hurricane since Jack McClinton's 35 versus North Carolina (2/15/09) and the most points by a Miami freshman in over nine years (since Darius Rice scored 31 versus Virginia Tech on 1/10/01)... Team-high 21 points (10-15 FGs) -- his third 20-plus point game of the year -- with four boards, three assists and two steals in the ACC semifinal versus Duke (3/13)... Team-high 17 points on 50 percent shooting from the field (6-12) and a perfect performance from the charity stripe (5-5), with six boards, two assists and one steal in the ACC Tourney win over Virginia Tech (3/12)... Scored nine points in the final 2:42 -- including hitting all four free throw attempts during that span -- to help secure the win.

High School: Ranked fifth in the nation among shooting guards by Scout, eighth by Rivals and 11th by ESPN... A five-star recruit, also ranked among the top 25 overall players by Scout... Selected to play in the 2009 Jordan Brand Classic... As a senior, led Rice High School to the State Federation Class 2-A championship, earning tournament MVP honors after scoring 23 points in the title game -- including a three-pointer with 14.5 seconds left in regulation to send the game into overtime... As a junior, averaged 12.7 points, 5.4 rebounds, 2.9 assists and 1.6 steals per game en route to a 19-5 record and playoff run... Shot 89.7 percent from long range (26-29), 63.6 from the field and 75.6 from the charity stripe... Over his high school career, won two state championships and four city championships... Coached by Maurice Hicks... Played AAU basketball for the New York Gauchos who finished the 2008 season as the No. 1 ranked AAU program in the New York metropolitan area... Recruited by many of the nation's top basketball programs, including UConn, Pittsburgh, St. John's, Memphis, UCLA, Tennessee and West Virginia.

Personal: Born Feb. 22, 1990 ... Brother to Alve, Rushell, Shemet and Lacey ... Majoring in business management ... Off the court, enjoys playing video games... Has two older brothers and two older sisters... Nickname is "Durand Durand".



Fast Breaks: Durand Scott

They are stories of perseverance. Stories about growing up, becoming men and being a part of a family. One-by-one, we hear from them. These are the Miami Hurricanes...

I was raised in the borough of the Bronx with my mother and father and two brothers and two sisters until they got older and left me alone to be the baby.

I started playing basketball when I was nine years old. I was the worst basketball player ever and the only reason I got picked to be on the team was because I was pretty tall.

To be a Miami Hurricane means a lot because it stands for family unity and all of the right things that I've been preached since I was growing up so it was a perfect fit for me.

Nobody knows that I can dance. I dance a lot, all the time.

If I wasn't playing basketball I would be playing football because that was my first sport but then I hurt somebody so my mom believed the same thing could happen to me so I had to pick a new sport.

My favorite holiday is Christmas because you get presents from everybody other than family, family friends, whoever.

Right now I'm listening to a lot of Meek Mills

When I was younger I wanted to be like my father. He meant a lot to me and he paved the road for the man I am today.

My family is the most important thing to me in the world because they're always there for me and supporting me.

Winning a game is very important because I hate to lose. Even though I may not show it as much, I'm a great competitor and I've never lost a lot throughout my life.

My favorite current UM athlete is Sean Spence on the football team because he's always hyped on the football field and I know him personally.

Becoming a man was an easy step for me because of the help I got from my father.

The U is a great school which I don't regret attending and I enjoy my

stay here. I believe it was a perfect fit for me.

After college I want to finish my education and hopefully continue my basketball. Hopefully the NBA, if not, wherever it takes me.

One thing everybody should know about Miami Basketball is we're a great group of guys to be around and we try our hardest every day to do what we have to do.

At The U, I've learned so much from my old coach, Coach Fernandez. He took me under his wing and he's the one who recruited me. He showed me a lot and taught me the focus I need to have during the game, practice and off the court.

In March I want to be playing, which I know I will be playing because I'm going to make sure we'll still be playing.

I never thought I would have a new coach but it's a great experience but he's a great guy and a great coach. I think he's going to do great things for us this year.


Before every game I listen to music and go shoot and buy a new pair of sneakers.

My favorite movie is 'Crybaby' with Johnny Depp, which is a musical, and 'Friday After Next' starring Ice Cube.

My favorite quote is it's not my favorite, but one that just popped into my mind is 'Go Hard or Go Home' because once I step on the court I know I have to leave everything on the court because if not, I'll be disappointed.

My favorite midnight snack is cereal, Cinnamon Toast Crunch and Crunch Berries.

My teammate that would win Dancing With the Stars is me (laughs). I danced when I was younger and still do now to the hip stuff that these little kids call the Dougie and stuff like that. I'm pretty good at that.



ERIK SWOOPE Sophomore | Forward | 6-6 | 230

#21

Lake Elsinore, Calif. | Harvard-Westlake

As a Freshman (2010-11): Played in 29 games, making nine starts as a true freshman... Named to the 2011 ACC All-Academic Basketball Team... Averaged 1.4 points and 1.0 rebound in 6.5 minutes per game... After averaging just 3.8 minutes per game over the first 11 games this season, started eight-straight outings (12/22-1/23) – including five ACC games – for the Hurricanes with 14.6 minutes per game over that span, including a season-high 23 minutes versus Pepperdine (12/30.

2009	-10		
Opposition	P	R	<u>A</u>
Jacksonville	0	0	0
at Memphis	1	0	0
N.C. Central	4	6	1
at Rutgers	0	0	0
McNeese St.	0	0	0
at FGCU	0	1	0
UCF	0	0	0
Oral Roberts	0	0	0
Rice	4	1	1
Akron	3	3	0
Pepperdine	13	4	1
at Duke	6	2	0
at Clemson	0		1
BC	4	1	0
Florida St.	5	2	1
at NC State	0	0	0
UNC	0	0	0
at Virginia Tech	0	0	0
Georgia Tech	0	1	0
Virginia	0	1	0
at Wake Forest	0	1	0
Duke at UNCG	0	0	0
at UNCG at Florida St.	0	1	0
	0	2	0
at Georgia Tech	0	0	0
Virginia FAU	0	0	0
Missouri St.	0	0	0
at Alabama	0	0	0
at Alavallia	U	U	U

Swoope Season / Career Highs

Points Season:

Career: 13, vs. Pepperdine 12/30/10

Rebounds Season:

Career: 6, vs. NC Central 11/19/10

Assists

Career: 1, (5x), last vs. Florida State 1/19/11

Season:

Season:

Steals

Career: 3, vs. Florida State 1/19/11

Blocked Shots Season:

Career: 1 (2x), last at UNCG 2/15/11

Field Goals

Season: Career: 4, vs. Pepperdine 12/30/10

Field Goal Attempts

Season:

Career: 8, at Duke 1/2/11

Free Throws

Season:

Career: 5, vs. Pepperdine 12/30/10

Free Throw Attempts

Season:

Career: 7, vs. Pepperdine 12/30/10

3-Point Field Goals Season:

Career: 0

3-Point Field Goal Attempts

Season: Career: 0

Foul Disqualifications
Season: -

Career: 1 - 2010-11 **Minutes**

Career: 23, vs. Pepperdine 12/30/10

CAREER	R STA	ITIS 1	TICS			Total			3-Point		F	ree Thr	ows		Reb	ounds								Sco	ring
Season	GP	GS	Min.	Avg.	FG	FGA	Pct.	FG	FGA	Pct.	FT	FTA	Pct.	Off.	Def.	Tot.	Avg.	PF	F0	Ast.	TO	Blk	Stl	Pts.	Avg.
2010-11	29	9	189	6.5	11	25	.440	0	0	.000	18	30	.600	12	17	29	1.0	26	1	5	7	2	13	40	1.4

High School: Named Mission League Most Valuable Player... The L.A. Daily News referred to him as the "most dominant boys' basketball player" in the San Fernando Valley... Rated as the No. 41 power forward by ESPN... As a senior, averaged 21.8 points, 8.9 rebounds, 1.6 assists and 1.5 blocks per game, converting 74 percent from the field and 71 percent from the foul line... Registered 16 games of 20-or-more points, including eight games with 30-plus points... Scored in double-figures in all but two games as a senior... Averaged 26.2 points per outing over his last six games... Picked up 12 double-doubles as a senior, including a 30-point, 21-rebound effort against South Hills... Turned in a season-best 40 points on 14-of-17 shooting from the field - adding a 12-of-13 touch at the charity stripe - in a win over Notre Dame Prep... Collected three-straight games of 30 points against Palos Verdes, South Hills and Calabasas... Picked up 2.8 steals per game... As a sophomore, helped his team to the runner-up title of the Mission League... Selected as an ESPN Rise California State Stat Star of the Week (Feb. 11, 2010)... Coached by Greg Hilliard... Played AAU basketball for Pump N' Run Elite... Attended the same high school that produced NBA players Jason Collins (Atlanta Hawks) and Jarron Collins (Phoenix Suns).

Personal: Last name is pronounced Swope ... Born May 8, 1992 ... Son of Denise and Gerald Swoope ... Brother to Devin Swoope ... Majoring in business marketing ... Attacks the basket with reckless abandon, and has the ability to finish plays in traffic ... Actor Ashton Kutcher was his freshman football coach at Harvard-Westlake ... Has been practicing yoga for three years.

Fast Breaks: Erik Swoope

They are stories of perseverance. Stories about growing up, becoming men and being a part of a family. One-by-one, we hear from them. These are the Miami Hurricanes...

I started playing basketball when I was about two years old. I first started playing soccer and kind of mixed the two, but I found my love in about middle school.

My favorite holiday is Christmas, especially because nowadays I don't get to see my family a lot. It's nice because I know everyone that's when everyone takes vacation.

Nobody knows that I can play the guitar. I just started about two months ago, so that's my new hidden talent.

When I was younger I wanted to be a professor. I also wanted to play professional soccer.

I secretly wish I could have a school year abroad.

Legacy represents your family name. I've always had that philosophy, which I think is old school. Everywhere you go you're representing you're family, which is why hopefully this year we have our names on the back of our jerseys.

The U is internationally known. It's something that, no matter where you are, people will respect you or ask about you or how you're affiliated. Either they have an interest, have heard of us or want to be a part of The U.

I'm afraid of spiders (laughs).

After college I want to play professionally. My two other dreams would be to do marketing for Nike or be a doctor.

My favorite quote is from my favorite movie Idlewild, "God don't make no mistakes." I know it's a double negative, but I still like it.

My favorite midnight snack is probably oatmeal raisin cookies.

Coach Larranaga is really influential in my life so far. His new philosophy towards how to approach the game in general is just a new twist compared to last year. His whole general outlook and philosophy that the whole coaching staff follows, I'm buying into it faster and just can't wait for the season to start.

The actor I would want to play me in a movie is Dave Chappelle. Since he just recently got buff I think he could do it (laughs).



2010-11 Results

	OVERALL	HOME	AWAY	NEUTRAL
ALL GAMES	21-15	13-4	4-9	4-2
CONFERENCE	6-10	4-4	2-6	0-0
NON-CONFERENCE	15-5	9-0	2-3	4-2

DATE	OPPONENT	RESULTS	RECORD	HIGH POINTS	HIGH REBOUNDS	ATTEND
11/12/10	JACKSONVILLE	W, 89-77	1-0	(23) Grant	(8) Jones, Johnson	3,949
11/15/10	at No. 19/19 Memphis	L, 68-72	1-1	(20) Scott	(12) Johnson	17,873
11/19/10	NORTH CAROLINA CENTRAL	W, 88-65	2-1	(17) Brown	(10) Johnson	4,173
11/21/10	at Rutgers	L, 45-61	2-2	(12) Johnson	(14) Johnson	4,753
11/24/10	McNEESE STATE	W, 79-59	3-2	(16) Brown	(9) Johnson	4.337
11/27/10	at Florida Gulf Coast	W, 87-75	4-2	(20) Grant	(10) Johnson	2,862
11/30/10	OLE MISS	W, 86-73	5-2	(27) Scott	(10) Johnson	4,432
12/4/10	WEST VIRGINIA	W, 79-76	6-2	(26) Grant	(7) Johnson	6,548
12/12/10	STETSON!	W, 68-54	7-2	(13) Thomas	(7) Gamble, Johnson	4,551
12/18/10	vs. UCF #	L, 78-84	7-3	(19 Grant	(6) Johnson	13,489
12/21/10	vs. Oral Roberts!	W, 69-56	8-3	(15) Grant	(12) Johnson	1,202
12/22/10	vs. Rice!	W, 73-67	9-3	(25) Grant	(6) Johnson	1,095
12/23/10	vs. Akron!	W, 69-61	10-3	(21) Johnson	(12) Johnson	974
12/30/10	PEPPERDINE	W, 94-59	11-3	(22) Grant	(15) Johnson	2,793
1/2/11	at No. 1/1 Duke *	L, 63-74	11-4, 0-1	(22) Johnson	(9) Johnson	9,314
1/8/11	at Clemson *	L, 72-79	11-5, 0-2	(24) Scott	(8) Johnson	8,592
1/15/11	BOSTON COLLEGE *	W, 72-71	12-5, 1-2	(19) Scott	(9) Johnson	6,107
1/19/11	FLORIDA STATE *	L, 53-55	12-6, 1-3	(20) Grant	(9) Johnson	6,600
1/23/11	at NC State *	L, 70-72	12-7, 1-4	(23) Grant	(14) Johnson	15,222
1/26/11	NORTH CAROLINA *	L, 71-74	12-8, 1-5	(18) Scott	(13) Johnson	6,026
1/30/11	at Virginia Tech *	L, 68-72	12-9, 1-6	(21) Scott	(10) Johnson	9,847
2/3/11	GEORGIA TECH *	W 59-57	13-9, 2-6	(15) Grant	(10) Johnson	4,865
2/5/11	VIRGINIA *	W, 70-68 (OT)	14-9, 3-6	(20) Thomas	(10) Thomas	4,766
2/9/11	at Wake Forest *	W, 74-73	15-9, 4-6	(25) Johnson	(7) Gamble, Johnson	9,249
2/13/11	No. 5/5 DUKE *	L, 71-81	15-10, 4-7	(16) Grant, Johnson	(7) Johnson	7,972
2/15/11	at UNC Greensboro	W, 78-58	16-10	(18) Thomas	(12) Scott	3,102
2/20/11	CLEMSON *	L, 59-63	16-11, 4-8	(16) Scott	(9) Johnson	5,846
2/23/11	at Boston College *	W, 73-64	17-11, 5-8	(15) Johnson, Grant	(6) Adams, Thomas	6,138
2/26/11	at Florida State *	L, 59-65	17-12, 5-9	(19) Grant	(12) Johnson	11,531
3/2/11	MARYLAND *	W, 80-66	18-12, 6-9	(19) Brown	(16) Johnson	4,866
3/6/11	at Georgia Tech *	L, 57-66	18-13, 6-10	(14) Thomas	(12) Johnson	8,025
3/10/11	vs. Virginia %	W, 69-62	19-13	(16) Grant	(6) Johnson, Jones, Scott	23,381
3/11/11	vs. No. 6/7 North Carolina %	L, 59-61	19-14	(16) Grant	(5) Scott	23,381
3/16/11	FLORIDA ATLANTIC ^	W, 85-62	20-14	(23) Grant	(20) Johnson	1,509
3/21/11	MISSOURI STATE ^	W, 81-72	21-14	(20) Scott	(9) Johnson	1,623
		•	21-15	(19) Scott	(7) Johnson	8,612

[!] Las Vegas Holiday Hoops Classic (Las Vegas, Nev.)

2010-11 Stats

(
ALL GAMES (21	-		TOTAL	_	3-PTS	_		_	REBOUN			_				
## Player		Min-Avg	FG-FGA	Pct	3FG-FGA		FT-FTA	Pct		Tot-Avg	PF-FO		TO			Pts-Avg
03 Malcolm Grant	36-36	1165-32.4	158-378 162-364	.418	94-222	.423	122-143	.853	12-53	65-1.8	49-0	115	92	1	31	532-14.8
01 Durand Scott 42 Reggie Johnson	36-35 36-34	1182-32.8 935-26.0	165-279	.445 .591	27-69 0-0	.391	139-166 100-150	.837 .667	42-110	152-4.2 347-9.6	93-4 116-4	112 33	100 69	4 45	43 22	490-13.6 430-11.9
30 Adrian Thomas	36-11	993-27.6	105-279	.386	93-239	.389	26-37	.703	35-99	134-3.7	86-5	29	40	5	15	329-9.1
25 Garrius Adams	36-24	1014-28.2		.388	35-239	.307	51-75	.680	37-95	132-3.7	68-0	66	60	6	37	262-7.3
31 DeQuan Jones	28-10	389-13.9	52-124	.419	1-12	.083	22-36	.611	28-42	70-2.5	32-0	14	32	12	14	127-4.5
15 Rion Brown	36-5	607-16.9	51-141	.362	32-90	.356	23-33	.697	13-59	72-2.0	54-0	22	33	3	10	157-4.4
45 Julian Gamble	36-13	546-15.2	61-102	.598	0-1	.000	21-49	.429	41-83	124-3.4	92-3	18	33	30	14	143-4.0
22 Donnavan Kirk	13-3	124-9.5	13-32	.406	0-2	.000	9-10	.900	7-14	21-1.6	18-0	0	14	4	2	35-2.7
10 Raphael Akpejiori	20-0	98-4.9	5-10	.500	0-0	.000	21-32	.656	13-18	31-1.6	16-0	0	5	12	2	31-1.6
32 Erik Swoope	29-9	189-6.5	11-25	.440	0-0	.000	18-30	.600	12-17	29-1.0	26-1	5	7	2	13	40-1.4
25 Ryan Quigtar	5-0	8-1.6	1-1	1.000	1-1	1.000	0-0	.000	0-0	0-0.0	0-0	2	1	0	0	3-0.6
TM TEAM									63-68	131-3.6			12			
Total	36	7250	872-1955		283-750	.377	552-761	.725		1308-36.3			498	124		2579-71.6
Opponents	36	7250	833-1999	.41/	245-693	.354	522-756	.690	400-7/1	1171-32.5	6/4-14	44/	430	120	255	2433-67.6
SCORE BY PERIODS:	1.+	2nd	OT	Total	ı											
Miami	1232	1317	30	2579	<u>!</u>											
Opponents	1108	1304	21	2433												
	1100	1501		2 133												
ACC GAMES (6-1	(0)		TOTAL		3-PTS				REBOUN	NDS						
## Player		Min-Avg	FG-FGA	Pct	3FG-FGA		FT-FTA	Pct		Tot-Avg	PF-FO		TO	Blk		Pts-Avg
03 Malcolm Grant		533-33.3	73-177	.412	43-103	.417	34-42	.810	3-22	25-1.6	25-0	41	40	0	12	223-13.9
01 Durand Scott		562-35.1	72-172	.419	11-31	.355	54-64	.844	18-42	60-3.8	49-3	47	50	2	22	209-13.1
42 Reggie Johnson		464-29.0	78-132	.591	0-0	.000	46-72	.639	57-102	159-9.9	49-1	20	37	22	9	202-12.6
30 Adrian Thomas	16-4	457-28.6	49-121	.405	41-108	.380	13-17	.765	14-53	67-4.2	38-2	11	16	3	8	152-9.5
25 Garrius Adams	16-14	478-29.9	44-104	.423	18-52	.346	17-25	.680	21-50	71-4.4	40-0	31	33	1	13	123-7.7
15 Rion Brown	16-0	274-17.1	22-65	.338	14-43	.326	8-11	.727	5-32	37-2.3	28-0	12	17	2	1	66-4.1
45 Julian Gamble 31 DeQuan Jones	16-7 8-3	247-15.4 92-11.5	23-44 12-32	.523 .375	0-0 0-2	.000	7-18 0-1	.389	22-33 6-7	55-3.4 13-1.6	36-1 4-0	9	14 7	15 1	3	53-3.3 24-3.0
32 Erik Swoope	13-6	98-7.5	3-15	.200	0-2	.000	9-13	.692	7-6	13-1.0	13-1	2	5	0	6	15-1.2
10 Raphael Akpejiori		19-3.2	0-0	.000	0-0	.000	4-7	.571	1-3	4-0.7	3-0	0	0	3	1	4-0.7
11 Ryan Quigtar	1-0	1-1.0	0-0	.000	0-0	.000	0-0	.000	0-0	0-0.0	0-0	0	0	0	0	0-0.0
TM TEAM									25-26	51-3.2			5			
Total	16	3225	376-862	.436	127-339	.375	192-270	.711		555-34.7	285-8	179	224	49	80	1071-66.9
Opponents	16	3225	369-854	.432	116-301	.385	246-346	.711	157-344	501-31.3	262-4	218	178	64	123	1100-68.8
SCORE BY PERIODS:	1st	2nd	<u> </u>	Total	_											
Miami	503	554	14	1071												
Opponents	504	584	12	1100												
NIT GAMES (2-1)		TOTAL		3-PTS				REBOUN	NDS						
## Player		Min-Avg	FG-FGA	Pct	3FG-FGA	Pct	FT-FTA	Pct		Tot-Avg	PF-F0	Α	TO	Blk	Stl	Pts-Avg
01 Durand Scott	3-2	90-30.0	17-34	.500	1-3	.333	23-26	.885	4-6	10-3.3	9-0	10	7	0	1	58-19.3
03 Malcolm Grant	3-3	89-29.7	12-27		5-16	.313	10-13	.769	1-3	4-1.3	5-0	6	9	0	1	39-13.0
42 Reggie Johnson	3-3	80-26.7	17-24	.708	0-0	.000	3-3	1.000	11-25	36-12.0	8-0	4	7	2	0	37-12.3
30 Adrian Thomas	3-3	91-30.3	8-22	.364	7-20	.350	2-2	1.000	1-5	6-2.0	7-0	2	2	0	0	25-8.3
45 Julian Gamble	3-0	47-15.7	8-9	.889	0-0	.000	6-11	.545	6-11	17-5.7	7-0	2	3	2	1	22-7.3
31 DeQuan Jones	3-0	55-18.3	6-12	.500	0-1	.000	6-8	.750	4-4	8-2.7	5-0	0	1	4	5	18-6.0
25 Garrius Adams	3-1	68-22.7	5-17	.294	1-8	.125	5-5	1.000	2-7	9-3.0	6-0	3	3	1	2	16-5.3
15 Rion Brown	3-3	76-25.3	6-14	.429	1-6	.167	2-3	.667	2-7	9-3.0	7-0	3	1	0	0	15-5.0
32 Erik Swoope	3-0	2-0.7	0-0	.000	0-0	.000	0-2	.000	0-0	0-0.0	1-0	0	0	0	0	0-0.0
10 Raphael Akpejiori	1-0	2-2.0	0-0	.000	0-0	.000	0-0	.000	0-1 4-3	1-1.0	0-0	0	<u>0</u> 1	0	0	0-0.0
TM TEAM Total	3	600	79-159	.497	15-54	.278	57-73	.781	4-3 35-72	7-2.3 107-35.7	55-0	30	<u>1</u> 34	9	10	230-76.7
Opponents	3	600	79-139 77-178	.497	21-60	.350	37-73 38-61	.623	33-72 41-55	96-32.0	55-0 60-1	30 30	34 30	9 10	20	230-76.7
ομμοτικιια	,	000	11-110	.−	∠ 1 ⁻ UU	טככ.	JU-01	.023	T1-77	JU JZ.U	UU- I	50	50	10	20	∠1J-/1.U
SCORE BY PERIODS:	1st	2nd	Total													
Miami	91	139	230													
Opponents	96	117	213													

[#] MetroPCS Orange Bowl Classic (Sunrise, Fla.) | * ACC game

[%] ACC Tournament (Greensboro, N.C.) | ^ National Invitation Tournament

Game-by-Game Comparison

At MAMM 11/17/10 45-61 1 4-48 292 5-23 2-17 12-0 600 15-21 36-43.0 11 5 17 4 7 4 7 57-25 14 14 14 15 15-21 14 15 67-13 14 14 15 15-21 14 15 67-13 14 14 15 15-21 14 15 67-13 14 15 15 17 4 7 5 67-25 14 14 14 15 15 17 4 7 5 67-25 14 14 14 15 15 17 4 7 1 15 67-13 14 14 15 15 17 1 1 1 1 1 1 1 1 1 1 1 1 1 1 1	Opponent	Date	Score	W/L	FG-FGA		3FG-FGA		FT-FTA	Pct	Off-Def	REB-Avg	PF	Α	TO	Blk	Stl	Pts-Avg
MIAMM 11/19/10 86-52 L 20-61 328 3-19 138 25-36 694 22-28 51-43.5 29 5 18 5 5 68-78-25 18 17 19 19 19 19 19 19 19 19 19 19 19 19 19		11/12/10	89-77	W												3		
THEN 1979 Memphis: 119		11/15/10	68-72	1														
Nerth Cardinia Central 1/12/1/10 45-61 1 - 144 1 11 15-713 MIAMM MIAMM 1/12/1/10 45-61 1 - 144 1 11 15-713 MIAMM 1/12/1/10 79-59 W 25-56 161022 1	at No. 19/19 Memphis		00 / 2	-														
MAMM 11/21/10 45-61	at MIAMI	11/19/10	88-65	W												6	_	
st Bludgers ### AIRMAM ### 11/24/10 79-59 ### 25-65 181 10-22 A55 ### AIRMAM ### 11/24/10 79-59 ### 25-65 181 10-22 A55 ### AIRMAM ### 11/24/10 79-59 ### 25-65 181 10-22 A55 ### AIRMAM ### 11/24/10 79-76 ### 25-64 A55 ### 11/24/10 79-76 ### 25-65 A73 ### AIRMAM ### 12/47/10 68-54 ### 25-65 A73 ### AIRMAM ### 12/47/10 68-54 ### 25-65 A73 ### AIRMAM ### 12/47/10 68-54 ### 12		11/21/10	AF 61													1		
at MIAMM 11/24/10 79-59 W 29-56 5.18 10-22 A55 11-12 .917 8-32 40-42.4 11 22 13 9 7 79-73.8 Wideline State 11/27/10 87-75 W 25-55 A55 13-33 .949 24-27 .889 15-27 36-413. 24 16 15 5 5 .76-60 R1 11/27/10 87-75 W 25-55 A55 13-33 .949 24-27 .889 15-27 36-413. 24 16 15 5 5 .76-60 R1 AMM 11/30/10 86-73 W 36-66 .509 8-34 .427 18-97 18-16 16-16 .23-617 .20 15 14 6 .75 5 .75-60 R1 AMM 11/30/10 86-73 W 36-66 .509 8-34 .427 18-97 .60 11-20 .31-31.2 20 15 14 0 .75 5 .75-60 R1 AMM 11/30/10 86-73 W 36-66 .509 8-34 .427 18-97 .60 11-20 .31-31.2 21 11 12 13 1 0 .99 79-77.6 R1 MIAMM 12/17/10 68-76 W 26-55 .436 .72-2 318 12 .32-1 .87-60 19-12 .76-60 .81-60 .20 10 11 1 0 .99 79-77.6 Ret Winnin 27/27/10 69-56 W 22-45 .243 8-27 .381 16-27 .76-1 .76 .77-60 .20 10 11 1 8 1 10 .99 79-77.6 Ret Winnin 27/27/10 69-56 W 22-42 .38-27 .38-31 .60 .99-25 .76-60 .82 14 .25-57 .439 -713 .58 .21-2 .20 .82 14 .22 .36 .62 .83 .21-30 .70 .82 .22 .32 .22 .20 11 11 .81 1 10 .54-68.0 MIAMM 12/17/69-56 W 22-42 .524 .39-71 .38 .21-30 .70 .82 .22 .32 .22 .20 .10 11 .81 1 10 .54-68.0 MIAMM 12/21/10 69-56 W 22-42 .524 .39-71 .33 .22 .22 .78 15 .23 .22 .22 .20 .10 11 .81 1 10 .54-68.0 MIAMM 12/21/10 69-56 W 22-42 .524 .39-71 .33 .22 .22 .78 15 .23 .23 .22 .22 .20 .10 11 .81 1 10 .54-68.0 MIAMM 12/21/10 69-56 W 22-42 .524 .39-71 .33 .22 .22 .20 .20 .20 .20 .20 .10 11 .81 1 .00 .54-68.0 MIAMM 12/21/10 69-56 W 22-42 .524 .39-71 .32 .20 .20 .20 .20 .20 .20 .20 .20 .20 .2		1 1/2 1/ 10	43-01	L										-		•	_	
Wichees State	at MIAMI	11/24/10	79-59	W														
at Florida Gulf Casst At MIAMI 11/30/10 86-73 W 30-60 500 81-9 421 832-76 667 14-27 41-13. 12 17 13 1 6 86-77 86-82 At MIAMI 12/41/0 79-76 W 26-55 A73 8-16 500 19-25 760 15-16 31-14. 72 12 12 13 6 8-76-82 8-8 8-8 8-8 8-8 8-8 8-8 8-8 8-8 8-8	McNeese State																	
at MIAMM 11/20/10 86-73 W 30-60 500 8-19 A21 18-27 667 14-27 41-41,3 12 17 13 1 6 86-77.4 19-10	MIAMI	11/27/10	87-75	W												-		
Dekins 17-68 17-		11/30/10	86-73	w														
at MIAMIM 12/47/0 79-76 W 26-55 473 8-16 500 19-25 760 15-16 31-40,0 20 10 11 0 9 79-77-68 14 MiAMIM 12/12/10 68-54 W 22-52 423 8-21 381 16-21 762 11-26 37-39,7 14 15 18 3 6 76-76-88 14 MiAMIM 12/18/10 78-84 L 25-57 439 7-13 5.38 21-13 391 6-21 31-15 9 11 18 1 10 5-68-76-68 12-25 423 423 428 12-25 423 428	Ole Miss	11/30/10	00 73	**												-	-	
at MIAMI 12/12/10 68-54 W 12-52 A23 8-21 38 1 6-21 762 11-26 37-39.7 14 15 18 3 5 68-76.6 telestom 12-18/10 78-84 L 12-557 A39 7-13 538 21-30 700 8-27 35-39.2 29 10 11 4 5 78-76.7 18-8 18 1 10 54-68.0 telestom 12/10 69-56 W 12-42 524 3-9 333 22-27 815 9-25 34-38.7 16 4 16 3 9 69-76.0 telestom 12/10 69-56 W 12-42 524 5-89 3-33 22-27 815 9-25 34-38.7 16 4 16 3 9 69-76.0 telestom 12/10 69-56 W 12-42 524 5-89 3-33 22-27 815 9-25 34-38.7 16 4 16 1 1 2 5 6-68.4 telestom 12/10 69-56 W 12-42 524 5-89 3-33 32-22 7 815 9-25 34-38.7 16 4 16 1 1 2 5 6-68.4 telestom 13/10 72-21 73-67 W 12-45 A89 31-32 5-65 16-22 727 5-20 25-37.6 19 14 11 2 5 6-68.4 telestom 14/10 72-21 73-67 W 12-45 A89 31-32 5-65 16-22 727 5-20 25-37.6 19 14 11 2 5 6-68.4 telestom 12/210 69-61 W 12-50 A20 1-11 0.91 26-36 7.72 11 12-23 2-23 16 19 15 10 1 6 6-76.8 telestom 12/23/10 69-61 W 12-50 A20 1-11 0.91 26-36 7.72 11 12-3 3-33 3-19 15 4 5 6-97.5 telestom 14/10 72-19 W 12-55 A39 5-17 A39 5-	at MIAMI	12/4/10	79-76	W	26-55	.473			19-25				20	10		-		79-77.6
Sietson 21-51 Ail 5-18 278 7-12 588 6-24 30-319 19 11 18 1 10 54-680 18 18 19 18 1 10 54-680 18 18 19 18 1 10 54-680 18 18 19 18 1 10 54-680 18 18 18 19 18 1 10 54-680 18 18 18 19 18 1 10 54-680 18 18 18 19 18 1 10 54-680 18 18 18 19 18 1 10 54-680 18 18 18 19 18 1 10 54-680 18 18 18 18 19 18 1 10 54-680 18 18 18 18 18 18 18	West Virginia	12/12/10	60.54	w														
MIAMM 12/18/10 78-84 L 25-57 Aigh 7-13 S.18 21-30 7-00 8-27 35-39-2 29 10 11 4 5 78-767		12/12/10	68-54	W												-		
S. LUCF	MIAMI	12/18/10	78-84	L														
18.50 18.50 18.50 18.51 3.53 3.15 2.00 17.23 7.39 14.16 303.24 19 7 11 2 5 5 56.684	vs. UCF							.357	21-43						11			
MIAMM 12/20/10/3-67 W 22-45 .489 13-23 .565 16-22 .727 5-20 25-37.6 19 14 11 2 4 7-375.8		12/21/10	69-56	W										_				
s. Rice	VS. Urai Koberts	12/22/10	73-67	w											11			
MIAMI 12/23/10 69-61 W 21-50 , 42/0 1-11 , 0991 26-36 , 72/2 15-25 , 4097.8 18 9 15 4 5 69-75/2 is. Alkon 12/30/10 94-59 W 28-52 , 538 12-25 , 4690 26-35 , 743 7-30 37-37, 7 22 16 8 3 5 94-76.6 Peoperdime 17-55 309 5-17 , 294 20-77 , 741 12-70 32-32, 9 25 8 13 2 3 59-67.6 MAM 12/211 63-74 L 24-65 369 3-17 , 17-6 12-20 , 600 18-23 41-37, 9 16 8 12 4 7 63-75.7 4 100 110 like* 26-60 433 8-22 364 14-15 933 1-12-8 39-33.7 9 16 8 12 4 7 63-75.7 4 10 10 like* 26-50 433 8-22 364 14-15 933 1-12-8 39-33.7 9 16 8 12 4 7 63-75.7 4 10 10 like* 26-51 500 8-27 341 19-23 864 11-16 27-37.2 18 9 8 0 7 72-75.4 4 10 8-21 381 14-15 933 16-21 37-37.2 18 9 18 6 7 9-85.8 4 14 14 14 14 14 14 14 14 14 14 14 14 1	vs. Rice	12/22/10	75 07	**												1	-	
at MIAMM 12/30/10 94-59 W 28-52 538 12-25 480 26-35 743 7-30 37-37,7 22 16 8 3 5 94-76.6	MIAMI	12/23/10	69-61	W		.420	1-11	.091	26-36			40-37.8		-	15	-	-	
Pepperdine	vs. Akron	12/20/10	04.50	147														
MIAMI 1/2/11 63-74 2.465 369 3-17 1.76 12-20 600 18-23 13-37.9 16 8 12 4 7 63-75.7 1/4 1/5 1/5 1/5 1/5 1/5 1/5 1/5 1/5 1/5 1/5 1/5 1/4 1/5 1/5 1/5 1/5 1/5 1/5 1/5 1/5 1/5 1/5 1/5 1/5 1/5 1/5 1/5 1/5 1/5 1/5 1/5 1/5 1/5 1/5 1/5 1/5 1/5 1/5 1/5 1/5 1/5 1/5 1/5 1/5 1/5 1/5 1/5 1/5 1/5 1/5 1/5 1/5 1/5 1/5 1/5 1/5 1/5 1/5 1/5 1/5 1/5 1/5 1/5 1/5 1/5 1/5 1/5 1/5 1/5 1/5 1/5 1/5 1/5 1/5 1/5 1/5 1/5 1/5 1/5 1/5 1/5 1/5 1/5 1/5 1/5 1/5 1/5 1/5 1/5 1/5 1/5 1/5 1/5 1/5 1/5 1/5 1/5 1/5 1/5 1/5 1/5 1/5 1/5 1/5		12/30/10	94-59	W												-	-	
MAMI 18/11 72-79 L 22-53 415 9-22 391 19-22 864 11-16 27-37.2 18 9 8 0 7 72-75.4	MIAMI	1/2/11	63-74	L														
at MAMN	at No. 1/1 Duke*																	
at MIAMI 1/15/11 72-71 W 25-61 .410 8-21 .381 14-15 .933 16-21 37-37.2 14 13 8 4 10 72-75.2 28 28 28 28 28 28 29 29 29 29 29 29 29 29 29 29 29 29 29	MIAMI	1/8/11	72-79	L										-	-	•		
Boston College" 27-88		1/15/11	72-71	W														
at MIAMI 1/19/11 53-55 L 17-50 340 5-22 327 14-20 700 10-29 39-37.3 23 7 11 6 5 5 53-74.0 [India State* 18-56 321 3-17 176 16-30 -533 17-37 12 5 5-67.7 [India State* 18-56 321 3-17 176 16-30 -533 17-37 12 5 5-67.7 [India State* 17-50 14-55 18-16 3-53 18-16 3-53 18-16 3-53 18-16 3-53 18-16 3-53 18-16 3-53 18-16 3-53 18-16 3-53 18-16 3-53 18-16 3-53 18-16 3-53 18-16 3-54 18-16 3-55 18	Boston College*	1, 13, 11	, , , ,	**												•		
MIAMI 1/23/11 70-72 L 29-61 A75 8-14 5.78 0 10-25 53-72. 14 11 11 6 5 77-3.8 at MIC State* 27-60 A50 5-11 A55 13-16 .813 9-22 31-33.7 9 19 8 4 7 72-67).8 at MIAMI 1/26/11 71-74 L 26-57 .456 13-28 .464 6-10 .600 13-17 30-36.8 15 13 12 3 5 71-73.7 North Carolina* 28-58 .483 6-16 .375 12-14 .857 14-20 34-33.8 14 15 11 6 4 74-68.2 MIAMI 1/30/11 68-72 L 24-52 .462 8-27 .296 12-19 .632 10-20 30-36.5 23 12 10 3 2 6-873.4 at Virginia Iech* 23-45 .511 8-17 .471 18-29 .621 6-19 25-33.3 17 13 8 3 2 72-68.4 at MIAMI 2/3/11 59-57 W 21-40 .525 7-16 .438 10-19 .526 7-32 39-36.6 18 9 28 2 5 59-72.7 Georgia Iech* 27-71 70-68 (0T) W 22-56 .393 9-23 .391 17-22 .773 9-32 41-36.8 17 8 13 4 2 70-72.6 WIAMI 2/5/11 70-68 (0T) W 22-56 .393 9-23 .391 17-22 .773 9-32 41-36.8 17 8 13 4 2 70-72.6 WIAMI 2/9/11 74-73 W 23-49 .409 7-20 .350 21-27 .778 13-16 .29-36.5 22 8 14 1 4 .4 74-72.7 at Wake Forest* 21-39 .538 5-12 .417 22-33 .788 4-13 .29-33.0 18 17 16 8 .86-6.9 WIAMI 2/13/11 71-81 L 29-64 .453 8-22 .364 5-6 .833 13-19 .32-36.3 18 16 13 3 .2 71-72.6 WIAMI 2/13/11 78-18 L 29-64 .453 8-22 .364 5-6 .833 13-19 .32-36.3 18 16 13 3 .2 71-72.6 WIAMI 2/15/11 78-58 W 25-57 .499 12-45 .500 16-19 .72-2 .72-2 .42-26 .12-19 .39 .42-19 .42-19 .42-20 .12-	at MIAMI	1/19/11	53-55	L			5-22						23		11			
at MCState* 27-60		1/22/11	70.72															
at MIAMI 1/26/11 71-74 L 26-57 456 13-28 464 6-10 600 13-17 30-36.8 15 13 12 3 5 71-73.7 vlorth Carolina** 28-58 483 6-16 3/55 12-14 857 14-20 34-33.8 14 15 11 6 4 74-68.2 MIAMI 1/30/11 68-72 L 24-52 462 8-27 2.96 12-19 6.32 10-20 30-36.5 23 12 10 3 2 68-73.4 at Virginia Tech* 23-45 5.511 8-17 4/71 18-29 6.01 12-19 6.32 10-20 30-36.5 23 12 10 3 2 68-73.4 at MIAMI 2/3/11 59-57 W 21-40 525 7-16 438 10-19 5.56 7-32 39-36.6 18 9 28 2 5 59-72.7 seorgia Tech* 77-62 274 4-28 1.43 19-24 79.2 16-15 31-33.2 19 6 11 2 17 57-67.9 at MIAMI 2/5/11 70-68 (OT) W 22-56 3.93 9-23 391 17-22 77.73 9-32 41-36.8 17 8 13 4 2 77-67.9 mIAMI 2/5/11 70-68 (OT) W 24-51 4/1 11-19 5/9 9-22 4.09 1-28 29-33.0 18 17 11 6 8 86-67.9 MIAMI 2/9/11 74-73 W 23-49 469 7-20 350 21-27 7.78 13-16 29-36.5 22 8 14 1 4 74-72.7 st Wake Forest* 21-39 5/38 5-12 4/17 26-33 7.88 4-17 21-32.5 20 14 13 6 5 73-68.1 at MIAMI 2/13/11 71-81 L 29-64 4.53 8-22 364 5-6 833 13-19 32-36.3 18 16 13 3 2 71-72.6 to 5/5 Duke* 22-64 344 3-20 150 16-21 7.62 17-25 42-36.5 12 11 14 7 9 8-78-72.3 st MIAMI 2/20/11 59-63 L 19-39 487 6-16 375 18-23 652 5-23 28-36.2 18 12 17 9 2 8 81-68.6 MIAMI 2/20/11 59-63 L 19-39 487 6-16 375 18-23 652 5-23 28-36.2 18 12 17 9 2 8 81-68.6 MIAMI 2/20/11 59-65 L 20-63 317 8-32 348 18-24 750 9-19 8-32.1 17 15 14 7 9 78-72.3 st MIAMI 2/20/11 59-65 L 20-63 317 8-32 32.5 12 17 12 10 3 7 63-68.0 MIAMI 3/211 80-66 W 28-51 5.99 12-3 348 18-24 750 9-19 8-32.1 19 13 11 1 8 6-66.7 MIAMI 3/10/11 59-65 L 20-63 317 8-32 250 11-33 38-32 250 11-33 38-32.2 19 16 11 1 8 6-66.7 MIAMI 3/10/11 59-65 L 20-63 317 8-32 250 11-33 38-32 250 11-33 38-32.2 19 10 11 1 8 6-66.7 MIAMI 3/10/11 59-65 L 20-63 317 8-32 250 11-33 38-32 250 11-33 38-32.2 19 10 11 1 8 6-66.7 MIAMI 3/10/11 59-65 L 20-63 379 8-18 30 18-20 650 8-32 38-32.0 19 10 11 1 8 6-66.7 MIAMI 3/10/11 59-65 L 20-63 317 8-32 350 12-17 70.0 70.0 11-28 39-32.0 19 10 11 1 8 6-66.7 MIAMI 3/10/11 59-65 L 20-63 379 18-22 36-30 8-22 36-30 18 10 10 11 1 7 4 1 10 5-77.7 3.0 11 10 10 10 10 10 10 10 10 10 10 10 10		1/23/11	/0-/2	L												-		
MIAMI 1/30/11 68-72 L 24-52 .462 8-27 .296 12-19 .632 10-20 30-36.5 23 12 10 3 3 2 68-73.4 at Virginia Tech* 23-45 .511 8-17 .471 18-29 .621 6-19 .25-33.3 17 13 8 3 2 72-68.4 at MIAMI 2/3/11 59-57 W 21-40 .525 7-16 .438 10-19 .526 7-32 39-36.6 18 9 28 2 5 59-72.7 deorgia Tech* 17-62 .274 4-28 .143 19-24 .792 16-15 31-33.2 19 6 11 2 17 57-61.9 at MIAMI 2/5/11 70-68 (0T) W 22-56 .393 9-23 .391 17-22 .773 9-32 41-36.8 17 8 13 4 2 70-72.6 MIAMI 2/9/11 74-73 W 23-49 .469 7-20 .350 21-27 .778 13-16 29-36.5 22 8 14 1 4 74-72.7 at Wake Forest* 21-39 .538 5-12 .417 26-33 .788 4-17 21-32.5 20 14 13 6 5 73-68.1 at MIAMI 2/13/11 71-81 L 29-64 .453 8-22 .364 5-6 .833 13-19 32-36.3 18 16 13 3 2 71-72.6 MIAMI 2/13/11 78-58 W 25-57 .439 12-24 .500 16-21 .762 17-25 42-36.5 12 11 14 7 9 .78-68.1 at MIAMI 2/20/11 59-63 L 19-39 .487 6-16 .375 15-23 .655 -23 28-36.2 18 16 13 3 2 71-72.8 at MIAMI 2/20/11 59-63 L 19-39 .487 6-16 .375 15-23 .655 -23 28-36.2 18 10 5 5 59-72.3 at MIAMI 2/20/11 59-65 L 20-63 .317 8-32 .250 11-13 .846 19-21 40-36.3 18 10 13 3 2 71-72.6 at MIAMI 2/23/11 73-64 W 26-51 .510 .715 .467 14-22 .635 .78-68.1 24-32.3 17 12 10 3 7 63-68.0 at MIAMI 2/26/11 59-65 L 20-63 .317 8-32 .250 11-13 .846 19-21 40-36.3 18 10 3 4 59-71.9 at MIAMI 2/26/11 59-65 L 20-63 .317 8-32 .250 11-13 .846 19-21 40-36.3 18 10 3 4 59-71.9 at MIAMI 3/2/11 80-66 W 28-51 .510 .715 .467 14-22 .635 .849 .23 .348 18-24 .750 9-19 .28-32.1 19 13 11 1 8 64-67.9 at MIAMI 3/6/11 57-66 L 21-50 .420 9-20 .450 6-15 .500 8-22 .849 11-23 .340 6-10 .600 7-30 .37-36.3 16 10 .21 1 7 57-71.6 at MIAMI 3/0/11 69-62 (0T) W 25-64 .391 10-29 .345 9-20 .450 6-10 .600 7-30 .37-36.3 16 10 .21 1 7 57-71.6 at MIAMI 3/10/11 85-62 W 30-50 .600 5-71 .294 .20-6 .400 8-15 .400 8-12 .400 8-12 .300 8-32 .40-32.4 19 11 13 6 4 69-71.6 at MIAMI 3/10/11 85-62 W 30-50 .600 5-71 .294 .20-6 .400 8-12 .400 8-12 .400 8-12 .300 8-32 .40-32.4 19 11 13 6 4 69-71.6 at MIAMI 3/10/11 85-62 W 30-50 .600 5-71 .294 .20-6 .400 8-12 .400 8-12 .400 8-12 .400 8-12 .400 8-12 .400 8-12 .400 8-12 .400	at MIAMI	1/26/11	71-74	L														
at MIAMI 2/3/11 59-57 W 21-40 .525 7-16 .438 10-19 .526 7-32 39-36.6 18 9 28 2 5 59-72.7 feorgia lech*	North Carolina*																	
at MIAMI 2/3/11 59-57 W 21-40 5255 7-16		1/30/11	68-72	L														
Seorgia Tech*		2/3/11	59-57	w														
Virginia*	Georgia Tech*	_, _,			17-62	.274	4-28		19-24	.792			19		11			
MIÁMI 2/9/11 74-73 W 23-49 .469 7-20 .350 21-27 .778 13-16 29-36.5 22 8 14 1 4 74-72.7 at MIAMI 2/13/11 71-81 L 29-64 .453 8-22 .364 5-66 .833 13-19 32-36.3 18 16 13 3 2 71-72.6 No. 5/5 Duke* 28-56 .500 8-19 .421 17-21 .810 11-22 33-32.6 12 17 9 2 8 81-68.6 MIAMI 2/15/11 78-58 W 25-57 .439 12-24 .500 16-21 .762 17-25 42-36.5 12 11 14 7 9 9 78-72.8 at UNG Greensboro 22-64 .344 3-20 .150 11-11 1.000 15-19 34-32.6 17 6 11 4 7 58-68.2 at UNG Greensboro 22-64 .344 3-20 .150 11-11 1.000 15-19 34-32.6 17 6 11 4 7 58-68.2 at MIAMI 2/20/11 59-63 L 19-39 .487 6-16 .375 15-23 .652 5-23 28-36.2 18 12 16 5 5 59-72.3 at Boston College* MIAMI 2/23/11 73-64 W 26-51 .510 7-15 .467 14-22 .850 18-24 .750 9-19 28-32.1 19 13 11 1 8 64-67.9 at MIAMI 2/26/11 59-65 L 20-63 .317 8-32 .250 11-13 .846 19-21 40-36.3 18 8 16 3 4 59-71.9 at MIAMI 3/2/11 80-66 W 28-51 .549 12-23 .522 12-17 .706 7-29 36-36.3 18 20 17 3 5 80-72.1 MIAMI 3/2/11 80-66 W 28-51 .549 12-23 .522 12-17 .706 7-29 36-36.3 18 20 17 3 5 80-72.1 MIAMI 3/11/1 59-61 L 22-60 .367 9-26 .349 10-29 .345 9-20 .450 6-10 .600 7-30 37-36.3 16 10 21 1 7 57-71.6 at Georgia Tech* MIAMI 3/10/11 69-62 (OT) W 25-64 .391 10-29 .345 9-20 .450 6-10 .600 7-30 37-36.3 16 10 21 1 7 57-71.6 46 09-71.2 460 .400 6-15 .400 8-16 .500 8-32 40-32.4 21 9 12 4 8 62-67.5 MIAMI 3/10/11 59-61 L 22-60 .367 9-26 .346 6-9 .667 13-8 31-36.4 14 9 13 1 12 59-71.2 45 MIAMI 3/10/11 59-61 L 22-60 .367 9-26 .346 6-9 .667 13-8 31-36.4 14 9 13 1 12 59-71.2 45 MIAMI 3/10/11 59-61 L 22-60 .367 9-26 .346 6-9 .667 13-18 31-36.4 14 9 13 1 12 59-71.2 45 MIAMI 3/10/11 59-61 L 22-60 .367 9-26 .346 6-9 .667 13-18 31-36.4 14 9 13 1 12 59-71.2 45 MIAMI 3/10/11 85-62 W 30-50 .600 5-17 .294 20-26 .769 11-25 .36-36.3 14 14 8 5 4 81-71.9 MIAMI 3/21/11 81-72 W 26-52 .500 .8-22 .364 21-24 .875 .8-27 .35-36.3 14 14 8 5 4 81-71.9 MIAMI 3/23/11 64-79 L 23-57 .404 2-15 .133 16-23 .696 16-20 .36-36.3 20 5 19 0 5 64-71.0 MIAMI	at MIAMI	2/5/11	70-68 (OT) W														
at Wake Forest*		2/0/11	74 72	W														68-67.9
at MIAMI	at Wake Forest*	2/9/11	/4-/3	VV												-		
MIAMI	at MIAMI	2/13/11	71-81	L								32-36.3			13			71-72.6
22-64 344 3-20 1.50 11-11 1.000 15-19 34-32.6 17 6 11 4 7 58-68.2 348 348 6-16 3.75 15-23 6.52 5-23 28-36.2 18 12 16 5 5 59-72.3 348 348 3-20 1.455 18-21 8.57 6-18 24-32.3 17 12 10 3 7 63-68.0 348 3-20 1.455 18-21 8.57 6-18 24-32.3 17 12 10 3 7 63-68.0 349 348 8-23 348 18-24 .750 9-19 28-32.1 19 13 11 1 8 64-67.9 341 341 341 341 341 342 .571 3-20 .650 8-23 31-32.1 19 13 11 1 8 64-67.9 342 343 343 344 3-20 .750 3-19 34-32.6 17 15 14 1 5 73-72.3 343 344 3-20 .467 3-19 34-32.6 3-19 34-32.6 3-19 3-19 34-32.6 3-19 3-19 34-32.6 344 3-20 .467 3-19 34-32.6 3-19 34-32.6 3-19 34-32.6 3-19 3-19 34-32.6 345 345 34-32.1 3-19 34-32.6 3-19 34-32.6 3-19 3-19 34-32.6 346 347 34-32.1 3-19 34-32.6 3-19 3-19 34-32.6 347 34 34-32.1 3-19 34-32.6 3-19 3-19 34-32.6 348 348 34-32 3-19 3-19 34-32.6 3-19 3-19 3-19 3-19 3-19 348 34 3-20 .450 3-19	No. 5/5 Duke*	- 14 - 14 4																
at MIAMI		2/15/11	78-58	W														
Clemson* 20-47 .426 5-11 .455 18-21 .857 6-18 24-32.3 17 12 10 3 7 63-68.0 MIAMI 2/23/11 73-64 W 26-51 .510 7-15 .467 14-22 .636 11-23 34-36.1 17 15 14 1 5 73-72.3 at Boston College* 19-49 .388 8-23 .348 18-24 .750 9-19 .28-32.1 19 13 11 1 8 64-67.9 MIAMI 2/26/11 59-65 L 20-63 .317 8-32 .250 11-13 .846 19-21 .40-36.3 18 8 16 3 4 59-71.9 at Florida State* 22-49 .449 8-14 .571 13-20 .650 8-23 31-32.1 13 14 17 3 11 65-67.9 Maryland* 21-62 .339 9-18 .500 15-22 .682 17-20 .37-32.3 19 16 11 1 8 66-67.7 MIAMI 3/6/11 57-66 L 21-50 .420 9-20 .450 6-10 .600 7-30 37-36.3 16 10 21 1 7 57-71.6 at Georgia Tech* 22-50 .440 12-28 .429 10-20 .500 4-24 .28-32.1 13 18 14 5 15 66-67.6 MIAMI 3/10/11 69-62 (OT) W 25-64 .391 10-29 .345 9-20 .450 .500 8-32 .40-32.4 21 9 12 4 8 62-67.6 MIAMI 3/11/11 59-61 L 22-60 .367 9-26 .346 6-9 .667 13-18 31-36.4 14 9 13 1 12 59-71.2 MIAMI 3/16/11 85-62 W 30-50 .600 5-17 .294 20-26 .769 11-25 36-36.4 21 11 7 4 1 85-71.6 Horida State* MIAMI 3/16/11 85-62 W 30-50 .600 5-17 .294 20-26 .769 11-25 36-36.4 21 11 7 4 1 85-71.6 Horida State* MIAMI 3/16/11 85-62 W 30-50 .600 5-17 .294 20-26 .769 11-25 36-36.4 21 11 7 4 1 85-71.6 Horida State* MIAMI 3/16/11 81-72 W 26-52 .500 8-22 .364 21-24 .875 8-27 35-36.3 14 4 8 5 4 81-71.9 MIAMI 3/23/11 64-79 L 23-57 .404 2-15 .133 16-23 .696 16-20 36-36.3 20 5 19 0 5 64-71.6 MIAMI 3/23/11 64-79 L 23-57 .404 2-15 .133 16-23 .696 16-20 36-36.3 20 5 19 0 5 64-71.6 MIAMI 3/23/11 64-79 L 23-57 .404 2-15 .133		2/20/11	59-63	L			6-16							12				59-72.3
19-49 388 8-23 348 18-24 7.50 9-19 28-32.1 19 13 11 1 8 64-67.9	Clemson*																	63-68.0
MIAMI 2/26/11 59-65 L 20-63 .317 8-32 .250 11-13 .846 19-21 40-36.3 18 8 16 3 4 59-71.9 at Florida State*	MIAMI	2/23/11	73-64	W														
22-49 .449 8-14 .571 13-20 .650 8-23 31-32.1 13 14 17 3 11 65-67.8		2/26/11	F0 6F	_	19-49											_		
at MIAMI 3/2/11 80-66 W 28-51 .549 12-23 .522 12-17 .706 7-29 36-36.3 18 20 17 3 5 80-72.1 Maryland* 21-62 .339 9-18 .500 15-22 .682 17-20 37-32.3 19 16 11 1 8 66-67.7 MIAMI 3/6/11 57-66 L 21-50 .420 9-20 .450 6-10 .600 7-30 37-36.3 16 10 21 1 7 57-71.6 at Georgia Tech* 22-50 .440 12-28 .429 10-20 .500 4-24 28-32.1 13 18 14 5 15 66-67.6 66-67.6 MIAMI 3/10/11 69-62 (0T) W 25-64 .391 10-29 .345 9-20 .450 12-33 45-36.6 19 11 13 6 4 69-71.6 vs. Virginia (ACC) 22-60		2/20/11	33-03	-														
MIÁMI 3/6/11 57-66 L 21-50 .420 9-20 .450 6-10 .600 7-30 37-36.3 16 10 21 1 7 57-71.6 et Georgia Tech* 22-50 .440 12-28 .429 10-20 .500 4-24 28-32.1 13 18 14 5 15 66-67.6 MIAMI 3/10/11 69-62 (OT) W 25-64 .391 10-29 .345 9-20 .450 12-33 45-36.6 19 11 13 6 4 69-71.6 exs. Virginia (ACC) 24-60 .400 6-15 .400 8-16 .500 8-32 40-32.4 21 9 12 4 8 62-67.5 MIAMI 3/11/11 59-61 L 22-60 .367 9-26 .346 6-9 .667 13-18 31-36.4 14 9 13 1 12 59-71.2 exs. No. 6/7 North Carolina (ACC) 22-50 .440 10-21 .476 7-10 .700 11-28 39-32.6 13 17 20 5 1 61-67.3 et MIAMI 3/16/11 85-62 W 30-50 .600 5-17 .294 20-26 .769 11-25 36-36.4 21 11 7 4 1 85-71.6 et Glorida Atlantic (NIT) 22-57 .386 4-16 .250 14-22 .636 15-13 28-32.4 21 6 8 2 4 62-67.1 at MIAMI 3/21/11 81-72 W 26-52 .500 8-22 .364 21-24 .875 8-27 35-36.3 14 14 8 5 4 81-71.9 Missouri State (NIT) 25-66 .379 13-29 .448 9-15 .600 16-18 34-32.5 17 14 7 1 3 72-67.3 MIAMI 3/23/11 64-79 L 23-57 .404 2-15 .133 16-23 .696 16-20 36-36.3 20 5 19 0 5 64-71.6	at MIAMI	3/2/11	80-66	W														
## Georgia Tech* 12-50	Maryland*													16		1		
MIAMI 3/10/11 69-62 (OT) W 25-64 .391 10-29 .345 9-20 .450 12-33 45-36.6 19 11 13 6 4 69-71.6 es. Virginia (ACC) 24-60 .400 6-15 .400 8-16 .500 8-32 40-32.4 21 9 12 4 8 62-67.5 es. No. 6/7 North Carolina (ACC) 22-50 .440 10-21 .476 7-10 .700 11-28 39-32.6 13 17 20 5 1 61-67.3 est MIAMI 3/16/11 85-62 W 30-50 .600 5-17 .294 20-26 .769 11-25 36-36.4 21 11 7 4 1 85-71.6 est MIAMI 3/21/11 81-72 W 26-52 .500 8-22 .364 21-24 .875 8-27 35-36.3 14 14 8 5 4 81-71.9 est MIAMI 3/23/11 64-79 L 23-57 .404 2-15 .133 16-23 .696 16-20 36-36.3 20 5 19 0 5 64-71.6		3/6/11	57-66	L														
vs. Virginia (ACC) 24-60 .400 6-15 .400 8-16 .500 8-32 40-32.4 21 9 12 4 8 62-67.5 MIAMI 3/11/11 59-61 L 22-60 .367 9-26 .346 6-9 .667 13-18 31-36.4 14 9 13 1 12 59-71.2 vs. No. 6/7 North Carolina (ACC) 22-50 .440 10-21 .476 7-10 .700 11-28 39-32.6 13 17 20 5 1 61-67.3 at MIAMI 3/16/11 85-62 W 30-50 .600 5-17 .294 20-26 .769 11-25 36-36.4 21 11 7 4 1 85-71.6 Florida Atlantic (NIT) 22-57 .386 4-16 .250 14-22 .636 15-13 28-32.4 21 6 8 2 4 62-67.1 at MIAMI 3/21/11 81-72 W 26-52 .500 8-22 .364 21-24 .875 8-27 35-36.3 14 <td>At Georgia Tech?</td> <td>3/10/11</td> <td>69-62 (NT</td> <td>) W</td> <td>22-50 25-64</td> <td></td> <td></td> <td></td> <td></td> <td></td> <td></td> <td></td> <td></td> <td>18 11</td> <td>13</td> <td></td> <td></td> <td></td>	At Georgia Tech?	3/10/11	69-62 (NT) W	22-50 25-64									18 11	13			
MIAMI 3/11/11 59-61 L 22-60 .367 9-26 .346 6-9 .667 13-18 31-36.4 14 9 13 1 12 59-71.2 vs. No. 6/7 North Carolina (ACC) 22-50 .440 10-21 .476 7-10 .700 11-28 39-32.6 13 17 20 5 1 61-67.3 at MIAMI 3/16/11 85-62 W 30-50 .600 5-17 .294 20-26 .769 11-25 36-36.4 21 11 7 4 1 85-71.6 Florida Atlantic (NIT) 22-57 .386 4-16 .250 14-22 .636 15-13 28-32.4 21 6 8 2 4 62-67.1 at MIAMI 3/21/11 81-72 W 26-52 .500 8-22 .364 21-24 .875 8-27 35-36.3 14 14 8 5 4 81-71.9 Missouri State (NIT) 25-66 .379 13-29 .448 9-15 .600 16-20 36-36.3 20	vs. Virginia (ACC)			,	24-60							40-32.4						62-67.5
at MIAMI 3/16/11 85-62 W 30-50 .600 5-17 .294 20-26 .769 11-25 36-36.4 21 11 7 4 1 85-71.6 Florida Atlantic (NIT) 22-57 .386 4-16 .250 14-22 .636 15-13 28-32.4 21 6 8 2 4 62-67.1 at MIAMI 3/21/11 81-72 W 26-52 .500 8-22 .364 21-24 .875 8-27 35-36.3 14 14 8 5 4 81-71.9 MISSOURI State (NIT) 25-66 .379 13-29 .448 9-15 .600 16-18 34-32.5 17 14 7 1 3 72-67.3 MIAMI 3/23/11 64-79 L 23-57 .404 2-15 .133 16-23 .696 16-20 36-36.3 20 5 19 0 5 64-71.6	MIAMI		59-61	L	22-60	.367	9-26	.346	6-9	.667	13-18	31-36.4	14	9	13	1	12	59-71.2
Florida Atlantic (NIT)			05 (3	147														
at MIAMI 3/21/11 81-72 W 26-52 .500 8-22 .364 21-24 .875 8-27 35-36.3 14 14 8 5 4 81-71.9 Missouri State (NIT) 25-66 .379 13-29 .448 9-15 .600 16-18 34-32.5 17 14 7 1 3 72-67.3 MIAMI 3/23/11 64-79 L 23-57 .404 2-15 .133 16-23 .696 16-20 36-36.3 20 5 19 0 5 64-71.6		3/16/11	85-62	W											-	4 2		
Missouri State (NIT) 25-66 .379 13-29 .448 9-15 .600 16-18 34-32.5 17 14 7 1 3 72-67.3 MIAMI 3/23/11 64-79 L 23-57 .404 2-15 .133 16-23 .696 16-20 36-36.3 20 5 19 0 5 64-71.6	at MIAMI	3/21/11	81-72	W												5		
	Missouri State (NIT)				25-66	.379	13-29	.448	9-15	.600	16-18	34-32.5	17	14	7	1	3	72-67.3
at Alabama (NII) 50-55 .545 4-15 .267 15-24 .625 10-24 34-32.5 22 10 15 / 13 79-67.6	MIAMI	3/23/11	64-79	L														
	at Alabama (NII)				30-55	.545	4-15	.26/	15-24	.625	10-24	34-32.5	22	10	15	1	13	/9-6/.6

Individual Points - Rebounds - Assists

Opponent	Date	Score	W/L	25 Adams	10 Akpejiori	15 Brown	45 GAMBLE	3 Grant	42 Johnson
JACKSONVILLE	11/12/10	89-77	W	3-1-3	0-1-0	3-2-1	10-5-0	23-0-4	13-8-0
at No. 19/19 Memphis	11/15/10	68-72	Ĺ	5-7-0	2-1-0	0-2-0	4-3-0	18-7-3	12-12-0
NORTH CAROLINA CENTRAL	11/19/10	88-65	W	10-3-2	8-5-0	17-2-2	2-4-1	8-4-2	12-10-1
at Rutgers	11/21/10	45-61	L	0-0-0	4-2-0	5-2-0	0-1-0	3-3-1	12-14-0
McNEESE STATE	11/24/10	79-59	W	11-4-6	2-4-0	16-4-0	2-5-0	10-2-9	12-9-0
at Florida Gulf Coast	11/27/10	87-75	W	13-5-1	1-2-0	5-0-1	2-0-0	20-1-5	11-10-1
OLE MISS	11/30/10	86-73	W	6-3-2	DNP	3-2-1	4-4-1	5-3-5	17-10-1
WEST VIRGINIA	12/4/10	79-76	W	9-3-2	0-0-0	0-1-0	2-3-0	26-3-3	14-7-0
STETSON	12/12/10	68-54	W	4-2-5	2-0-0	3-0-1	6-7-1	11-0-2	6-7-2
vs. UCF	12/18/10	78-84	L	7-5-0	1-1-0	0-0-0	4-1-0	19-3-4	6-6-0
vs. Oral Roberts	12/21/10	69-56	W	10-2-0	2-4-0	1-1-0	2-0-0	15-0-1	14-12-0
vs. Rice	12/22/10	73-67	W	9-4-3	0-2-0	0-1-0	4-3-1	25-0-3	7-6-2
vs. Akron	12/23/10	69-61	W	4-1-1	DNP	0-1-0	3-3-0	17-5-3	21-12-1
PEPPERDINE	12/30/10	94-59	W	6-0-2	3-2-0	9-1-0	2-0-0	22-1-8	12-15-0
at No. 1/1 Duke*	1/2/11	63-74	L	0-3-0	1-3-0	0-0-0	7-3-0	11-1-5	22-9-0
at Clemson*	1/8/11	72-79	L	14-5-3	0-0-0	1-0-0	2-0-1	15-0-2	6-8-1
BOSTON COLLEGE*	1/15/11	72-71	W	12-2-2	DNP	0-0-1	4-7-0	7-1-5	9-9-0
FLORIDA STATE*	1/19/11	53-55	L	2-8-2	2-0-0	0-1-0	2-4-0	20-1-3	7-9-0
at NC State*	1/23/11	70-72	L	2-2-2	DNP	3-0-1	4-6-2	23-2-3	20-14-1
NORTH CAROLINA*	1/26/11	71-74	L	12-3-1	1-1-0	0-1-0	0-2-0	17-1-5	11-13-2
at Virginia Tech*	1/30/11	68-72	L	11-2-1	0-0-0	7-3-0	4-5-0	14-1-3	6-10-2
GEORĞIA TECH*	2/3/11	59-57	W	11-3-1	DNP	5-8-1	5-6-0	15-1-1	9-10-2
VIRGINIA*	2/5/11	70-68	W	8-9-2	DNP	8-3-0	0-1-0	11-1-3	16-8-1
at Wake Forest*	2/9/11	74-73	W	8-4-1	DNP	0-2-2	4-7-1	10-2-1	25-7-1
No. 5/5 DUKE*	2/13/11	71-81	L	9-6-2	DNP	8-3-0	4-2-2	16-3-0	16-7-3
at UNC Greensboro	2/15/11	78-58	W	16-4-2	2-2-0	0-1-0	8-5-2	16-0-3	2-4-0
CLEMSON*	2/20/11	59-63	L	4-5-3	DNP	5-2-0	5-4-0	7-2-5	7-9-2
at Boston College*	2/23/11	73-64	W	12-6-4	DNP	4-1-0	2-3-0	15-2-1	15-6-2
at Florida State*	2/26/11	59-65	L	7-8-3	DNP	3-7-1	1-0-0	19-2-1	17-12-0
MARYLAND*	3/2/11	80-66	W	4-4-3	0-0-0	19-3-3	2-1-1	16-4-2	12-16-3
at Georgia Tech*	3/6/11	57-66	L	7-1-1	DNP	3-3-3	7-4-2	7-1-1	4-12-0
vs. Virginia (ACC)	3/10/11	69-62	W	10-5-2	DNP	9-3-0	11-5-0	16-4-7	8-6-1
vs. No. 6/7 North Carolina (AC		59-61	L	0-3-1	DNP	5-3-1	2-3-1	16-2-5	12-4-0
FLORIDA ATLANTIC (NIT)	3/16/11	85-62	W	4-2-1	DNP	6-1-0	8-8-2	23-0-3	14-20-1
MISSOURI STATE (NÎT)	3/21/11	81-72	W	8-3-1	DNP	7-3-2	7-3-0	10-3-2	9-9-3
at Alabama (NIT)	3/23/11	64-79	L	4-4-1	0-1-0	2-5-1	7-6-0	6-1-1	14-7-0

,									
				31	22	11	1	32	30
Opponent	Date	Score	W/L	JONES	KIRK	QUIGTAR	SCOTT	SWOOPE	THOMAS
JÁČKSONVILLE	11/12/10	89-77	W	5-8-1	0-0-0	DNP	20-4-6	0-0-0	12-4-1
at No. 19/19 Memphis	11/15/10	68-72	L	0-2-0	6-4-0	DNP	20-4-1	1-0-0	0-4-1
NORTH CAROLINA CENTRAL	11/19/10	88-65	W	9-3-1	6-4-0	0-0-1	3-3-4	4-6-1	9-3-2
at Rutgers	11/21/10	45-61	L	8-2-0	0-0-0	DNP	5-5-2	0-0-0	8-7-2
McNEÉSE STATE	11/24/10	79-59	W	10-2-1	4-3-0	0-0-0	12-1-5	0-0-0	0-2-1
at Florida Gulf Coast	11/27/10	87-75	W	2-0-0	6-6-0	DNP	15-6-8	0-1-0	12-1-0
OLE MISS	11/30/10	86-73	W	6-4-0	1-1-0	DNP	27-6-6	DNP	17-5-1
WEST VIRGINIA	12/4/10	79-76	W	2-1-0	2-1-0	DNP	11-4-2	DNP	13-2-3
STETSON	12/12/10	68-54	W	8-6-2	6-0-0	0-0-0	9-4-2	DNP	13-4-0
vs. UCF	12/18/10	78-84	L	9-2-1	4-1-0	DNP	16-4-5	0-0-0	12-5-0
vs. Oral Roberts	12/21/10	69-56	W	8-3-0	0-0-0	DNP	14-3-3	0-0-0	3-6-0
vs. Rice	12/22/10	73-67	W	5-2-1	0-0-0	DNP	10-1-2	4-1-1	9-3-1
vs. Akron	12/23/10	69-61	W	4-1-0	0-1-0	DNP	12-9-3	3-3-0	5-1-1
PEPPERDINE	12/30/10	94-59	W	3-1-0	DNP	3-0-1	15-5-2	13-4-1	6-4-2
at No. 1/1 Duke*	1/2/11	63-74	L	4-3-1	DNP	DNP	10-5-2	6-2-0	2-3-0
at Clemson*	1/8/11	72-79	L	2-0-0	DNP	DNP	24-3-0	0-2-1	8-3-1
BOSTON COLLEGE*	1/15/11	72-71	W	4-3-1	DNP	DNP	19-7-3	4-1-0	13-4-1
FLORIDA STATE*	1/19/11	53-55	L	DNP	DNP	DNP	8-5-1	5-2-1	7-6-0
at NC State*	1/23/11	70-72	L	DNP	DNP	DNP	10-3-2	0-0-0	8-4-0
NORTH CAROLINA*	1/26/11	71-74	L	DNP	DNP	DNP	18-3-4	0-0-0	12-5-1
at Virginia Tech*	1/30/11	68-72	L	DNP	DNP	DNP	21-4-5	0-0-0	5-3-1
GEORGIA TECH*	2/3/11	59-57	W	DNP	DNP	DNP	5-5-4	0-1-0	9-2-0
VIRGINIA*	2/5/11	70-68	W	DNP	DNP	DNP	7-6-1	0-1-0	20-10-1
at Wake Forest*	2/9/11	74-73	W	DNP	DNP	DNP	17-3-2	0-1-0	10-3-0
No. 5/5 DUKE*	2/13/11	71-81	L	2-1-1	DNP	DNP	10-3-8	0-0-0	6-4-0
at UNC Greensboro	2/15/11	78-58	W	4-5-1	DNP	DNP	12-12-2	0-1-0	18-2-1
CLEMSON*	2/20/11	59-63	L	2-0-0	DNP	DNP	16-3-2	DNP	13-2-0
at Boston College*	2/23/11	73-64	W	8-3-2	DNP	DNP	10-4-4	DNP	7-6-2
at Florida State*	2/26/11	59-65	L	0-0-0	DNP	DNP	6-3-2	0-1-0	6-5-1
MARYLAND*	3/2/11	80-66	W	DNP	DNP	0-0-0	15-1-6	DNP	12-4-2
at Georgia Tech*	3/6/11	57-66	L	2-3-1	DNP	DNP	13-2-1	0-2-0	14-3-1
vs. Virginia (ACC)	3/10/11	69-62	W	2-6-0	DNP	DNP	10-6-1	0-0-0	3-4-0
vs. No. 6/7 North Carolina (AC		59-61	L	0-1-0	DNP	DNP	12-5-1	DNP	12-4-0
FLORIDA ATLANTIC (NIT)	3/16/11	85-62	W	2-0-0	DNP	DNP	19-2-4	0-0-0	9-2-0
MISSOURI STATE (NIT)	3/21/11	81-72	W	4-3-0	DNP	DNP	20-5-4	0-0-0	16-3-2
at Alabama (NIT)	3/23/11	64-79	L	12-5-0	DNP	DNP	19-3-2	0-0-0	0-1-0

Game Individual Leaders

<u>Opponent</u>	Date	Score	W/L	POINTS	REBOUNDS	ASSISTS	STEALS	BLOCKED SHOTS
JACKSONVILLE	11/12/10	89-77	W	(23) Grant	(8) Johnson, Jones	(6) Scott	(3) Adams, Grant	(2) Johnson
at No. 19/19 Memphis	11/15/10	68-72	L	(20) Scott	(12) Johnson	(3) Grant	(2) Scott, Grant	(3) Johnson
N.C. CENTRAL	11/19/10	88-65	W	(17) Brown	(10) Johnson	(4) Scott	(3) Brown	(3) Johnson
at Rutgers	11/21/10	45-61	L	(12) Johnson	(14) Johnson	(2) Thomas, Scott	(1) Seven Players	(2) Akpejiori
McNEESE STATE	11/24/10	79-59	W	(16) Brown	(9) Johnson	(9) Grant	(2) Brown, Scott	(4) Akpejiori
at Florida Gulf Coast	11/27/10	87-75	W	(26) Grant	(7) Johnson	(3) Grant, Thomas	(2) Adams, Scott, (Grant —
OLE MISS	11/30/10	86-73	W	(27) Scott	(10) Johnson	(6) Scott	(2) Gamble	(1) Johnson
WEST VIRGINIA	12/4/10	79-76	W	(20) Scott	(11) Collins	(3) Scott	(4) Scott	(1) Three players
STETSON	12/12/10	68-54	W	(13) Thomas	(7) Johnson, Gamble	(5) Adams	(1) Five Players	(1) Three players
vs. UCF	12/18/10	78-84	L	(19) Grant	(6) Johnson	(5) Scott	(2) Adams	(2) Gamble
vs. Oral Roberts	12/21/10	69-56	W	(15) Grant	(12) Johnson	(3) Scott	(2) Adams, Johnso	on (2) Jones
vs. Rice	12/22/10	73-67	W	(25) Grant	(6) Johnson	(3) Grant, Adams	(2) Swoope	(1) Gamble, Scott
vs. Akron	12/23/10	69-61	W	(21) Johnson	(12) Johnson	(3) Grant, Scott	(2) Johnson	(1) Four Players
PEPPERDINE	12/30/10	94-59	W	(22) Grant	(15) Johnson	(8) Grant	(2) Swoope	(1) Three players
at No. 1/1 Duke*	1/2/11	63-74	L	(22) Johnson	(9) Johnson	(5) Grant	(2) Thomas	(2) Johnson
at Clemson*	1/8/11	72-79	L	(24) Scott	(8) Johnson	(3) Adams	(2) Grant, Gamble	
BOSTON COLLEGE*	1/15/11	72-71	W	(19) Scott	(9) Johnson	(5) Grant	(3) Adams, Grant	(3) Gamble
FLORIDA STATE*	1/19/11	53-55	L	(20) Grant	(9) Johnson	(3) Grant	(3) Swoope	(2) Three players
at NC State*	1/23/11	70-72	L	(23) Grant	(14) Johnson	(3) Grant	(2) Scott, Adams	(5) Johnson
NORTH CAROLINA*	1/26/11	71-74	L	(18) Scott	(13) Johnson	(5) Grant	(3) Scott	(2) Gamble
at Virginia Tech*	1/30/11	68-72	L	(21) Scott	(10) Johnson	(5) Scott	(1) Adams, Scott	(2) Johnson
GEORGIA TECH*	2/3/11	59-57	W	(15) Grant	(10) Johnson	(4) Scott	(2) Johnson	(1) Gamble, Scott
VIRGINIA*	2/5/11	70-68	WOT	(20) Thomas	(10) Thomas	(3) Grant	(1) Adams, Johnso	on (2) Johnson
at Wake Forest*	2/9/11	74-73	W	(25) Johnson	(7) Johnson, Gamble	(2) Scott, Brown	(2) Adams	(1) Gamble
No. 5/5 DUKE *	2/13/11	71-81	L	(16) Grant, Johnson	(7) Johnson	(8) Scott	(1) Jones, Adams	(1) Three players
at UNC Greensboro	2/15/11	78-58	W	(18) Thomas	(12) Scott	(3) Grant	(3) Grant, Scott, A	dams (2) Gamble
CLEMSON*	2/20/11	59-63	L	(16) Scott	(9) Johnson	(5) Grant	(3) Scott	(3) Johnson
at Boston College*	2/23/10	73-64	W	(15) Grant, Johnson	(6) Thomas, Adams, Johnson	(4) Adams, Scott	(3) Scott	(1) Johnson
at Florida State*	2/26/11	59-65	L	(19) Grant	(12) Johnson	(3) Adams	(2) Scott	(2) Johnson
MARYLAND*	3/2/11	80-66	W	(19) Brown	(16) Johnson	(6) Scott	(2) Grant	(1) Three players
at Georgia Tech*	3/6/11	57-66	L	(14) Thomas	(12) Johnson	(3) Brown	(2) Adams	(1) Johnson
vs. Virginia (ACC)	3/10/11	69-62	WOT	(16) Grant	(6) Scott, Johnson, Jones	(7) Grant	(1) Four Players	(3) Johnson
vs. No. 6/7 N. Carolina (ACC)	3/11/11	59-61	L	(16) Grant	(5) Scott	(5) Grant	(4) Grant	(1) Gamble
Florida Atlantic (NIT)	3/16/11	85-62	W	(23) Grant	(20) Johnson	(4) Scott	(1) Gamble	(2) Gamble
Missouri state (nit)	3/21/11	81-72	W	(20) Scott	(9) Johnson	(4) Scott	(2) Jones	(3) Jones
at Alabama (NIT)	3/23/11	64-79	L	(19) Scott	(7) Johnson	(2) Scott	(3) Jones	_

Game Highs and Game Lows

Game Highs and Game Lov	NS
Miami — INDIVIDUAL GAME HIGHS	Opponent — INDIVIDUAL GAME HIGHS
POINTS 27 Durand Scott vs. Ole Miss (11/30/10)	POINTS 28 Glen Rice, Georgia Tech (2/3/11)
FIELD GOALS MADE 9 Reggie Johnson at NC State (1/23/11)	Nolan Smith, Duke (1/2/11)
Malcolm Grant at NC State (1/23/11)	FIELD GOALS MADE 10 C.J. Wilkerson, N.C. Central (11/19/10)
Reggie Johnson at Duke (1/2/11)	FIELD GOAL ATTEMPTS 22 Glen Rice, Georgia Tech (2/3/11)
Reggie Johnson vs. Akron (12/23/10)	FG PCT (min 5 made) .857 (6-7) Dexter Strickland, North Carolina (1/26/11)
FIELD GOAL ATTEMPTS 17 Reggie Johnson at NC State (1/23/11)	3 PT FG MADE 7 Adam Leonard, Missouri State (3/21/11)
FG PCT (min 5 made) 1.000 (5-5) R. Johnson vs. McNeese St. (11/24/10)	3 PT FG ATTEMPTS 12 Chris Warren, Ole Miss (11/30/10)
3 PT FG MADE 6 Adrian Thomas at UNC Greensboro (2/15/11)	Landon Clement, N.C. Central (11/19/10)
Adrian Thomas vs. Virginia (2/5/11)	3-PT FG PCT 1.000 (2-2) Tyrone Garland, Virginia Tech (1/30/11)
Malcolm Grant vs. Rice (12/22/10)	Dane Suttle, Jr., Pepperdine (12/30/10)
Malcolm Grant at Florida Gulf Coast (11/27/10)	FREE THROWS MADE 17 C.J. Harris, Wake Forest (2/9/11)
3 PT FG ATTEMPTS 12 Adrian Thomas vs. Virginia (2/5/11)	FREE THROW ATTEMPTS 18 C.J. Harris, Wake Forest (2/9/11)
3-PT FG PCT (min 2 made) 1.000 (5-5) Malcolm Grant at NC State (1/23/11)	FT PCT (min 3 made) 1.000 (8-8) Darryl Bryant, West Virginia (12/4/10)
FREE THROWS MADE 13 Malcolm Grant vs. West Virginia (12/4/10)	REBOUNDS 14 Arsalan Kazemi, Rice (12/22/10)
FREE THROW ATTEMPTS 14 Malcolm Grant vs. West Virginia (12/4/10)	ASSISTS 10 Kendall Marshall, North Carolina (3/11/11)
FT PCT (min 3 made) 1.000 (10-10) Durand Scott vs. FAU (3/16/11)	STEALS 5 Iman Shumpert, Georgia Tech (3/6/11)
REBOUNDS 20 Reggie Johnson vs. Florida Atlantic (3/16/11)	Seth Curry, Duke (2/13/11)
ASSISTS 9 Malcolm Grant vs. McNeese State (11/24/10)	Iman Shumpert, Georgia Tech (2/3/11)
STEALS 4 Malcolm Grant vs. North Carolina (3/11/11)	Charles Carmouche, Memphis (11/15/10)
BLOCKED SHOTS 5 Reggie Johnson at NC State (1/23/11)	BLOCKED SHOTS 5 John Henson, North Carolina (3/11/11)
TURNOVERS 10 Durand Scott vs. Georgia Tech (2/3/11)	TURNOVERS 7 Ridge Graham, Stetson (12/12/10)
Miami — TEAM GAME HIGHS	Opponent — TEAM GAME HIGHS
POINTS 94 vs. Pepperdine (12/30/10)	PÖİNTS 84 vs. UCF (12/18/10)
FIELD GOALS MADE 32 vs. Jacksonville (11/12/10)	FIELD GOALS MADE 30 at Alabama (3/23/11)
FIELD GOAL ATTEMPTS 65 at Duke (1/2/11)	FIELD GOAL ATTEMPTS 66 Missouri State (3/21/11)
FIELD GOAL PCT .600 (30-50) vs. Florida Atlantic (3/16/11)	FIELD GOAL PCT .545 (30-55) at Alabama (3/23/11)
3 PT FIELD GOALS MADE 13 vs. North Carolina (1/26/11), vs. Rice (12/22/10)	3 PT FIELD GOALS MADE 13 Missouri State (3/21/11)
at Florida Gulf Coast (11/27/10)	3 PT FG ATTEMPTS 29 Missouri State (3/21/11)
3 PT FG ATTEMPTS 33 at Florida Gulf Coast (11/27/10)	3 PT FG PERCENTAGE .579 (11-19) Virginia (2/5/11)
3 PT FG PERCENTAGE .571 (8-14) at NC State (1/23/11)	FREE THROWS MADE 30 at Memphis (11/15/10)
FREE THROWS MADE 26 vs. Pepperdine (12/30/10), vs. Akron (12/23/10)	FREE THROW ATTEMPTS 43 vs. UCF (12/18/10)
FREE THROW ATTEMPTS 36 vs. Akron (12/23/10), at Memphis (11/15/10)	FREE THROW PCT 1.000 (11-11) at UNC Greensboro (2/15/11)
FREE THROW PCT .933 (14-15) vs. Boston College (1/15/11)	REBOUNDS 44 Florida State (1/19/11)
REBOUNDS 51 at Memphis (11/15/10)	ASSISTS 19 at NC State (1/23/11)
ASSISTS 22 vs. McNeese State (11/24/10)	STEALS 17 Georgia Tech (2/3/11)
STEALS 12 vs. North Carolina (3/11/11)	BLOCKED SHOTS 8 at Clemson (1/8/11), at Duke (1/2/11)
BLOCKED SHOTS 9 vs. McNeese State (11/24/10)	TURNOVERS 20 vs. North Carolina (3/11/11)
TURNOVERS 28 vs. Georgia Tech (2/3/11)	FOULS 29 at Memphis (11/15/10)
FOULS 29 vs. UCF (12/18/10), at Memphis (11/15/10)	

Miami — TEAM GA	ME	LOWS
POINTS	45	at Rutgers (11/21/10)
FIELD GOALS MADE	14	at Rutgers (11/21/10)
FIELD GOAL ATTEMPTS		
FIELD GOAL PCT	.292	(14-48) at Rutgers (11/21/10)
3 PT FIELD GOALS MADE	1	vs. Akron (12/23/10)
3 PT FG ATTEMPTS	9	vs. Oral Roberts (12/21/10)
3 PT FG PERCENTAGE	.091	(1-11) vs. Akron (12/23/10)
FREE THROWS MADE	4	at NC State (1/23/11)
FREE THROW ATTEMPTS	5	at NC State (1/23/11)
FREE THROW PCT	.450	(9-20) vs. Virginia (3/10/11)
REBOUNDS	25	vs. Rice (12/22/10)
ASSISTS	4	vs. Oral Roberts (12/21/10)
STEALS	1	vs. Florida Atlantic (3/16/11)
BLOCKED SHOTS	0	vs. West Virginia (12/4/10)
		at Clemson (1/8/11), at Alabama (3/23/11)
TURNOVERS	7	vs. Florida Atlantic (3/16/11)
FOULS	11	at Rutgers (11/21/10)
		vs. McNeese State (11/24/10)

Opponent — TEAM	M GA	ME HIGHS
PŌINTS	84	vs. UCF (12/18/10)
FIELD GOALS MADE	30	at Alabama (3/23/11)
FIELD GOAL ATTEMPTS	66	Missouri State (3/21/11)
FIELD GOAL PCT		(30-55) at Alabama (3/23/11)
3 PT FIELD GOALS MADE	13	Missouri State (3/21/11)
3 PT FG ATTEMPTS	29	Missouri State (3/21/11)
3 PT FG PERCENTAGE	.579	(11-19) Virginia (2/5/11)
FREE THROWS MADE	30	at Memphis (11/15/10)
FREE THROW ATTEMPTS	43	vs. UCF (12/18/10)
FREE THROW PCT	1.00	0 (11-11) at UNC Greensboro (2/15/11)
REBOUNDS	44	Florida State (1/19/11)
ASSISTS	19	at NC State (1/23/11)
STEALS	17	Georgia Tech (2/3/11)
BLOCKED SHOTS	8	at Clemson (1/8/11), at Duke (1/2/11)
TURNOVERS	20	vs. North Carolina (3/11/11)
FOULS	29	at Memphis (11/15/10)

Opponent — TEAM	A GA	ME LOWS
POINTS	54	Stetson (12/12/10)
FIELD GOALS MADE	17	Pepperdine (12/30/10), Georgia Tech (2/3/11)
FIELD GOAL ATTEMPTS	39	at Wake Forest (2/9/11)
FIELD GOAL PCT	.274	(17-62) Georgia Tech (2/3/11)
3 PT FIELD GOALS MADE	3	vs. Oral Roberts (12/21/10), Florida State (1/19/11)
		at UNC Greensboro (2/15/11)
3 PT FG ATTEMPTS	11	at NC State (1/23/11), Clemson (2/20/11)
3 PT FG PERCENTAGE	.143	(4-28) Georgia Tech (2/3/11)
FREE THROWS MADE	4	McNeese State (11/24/10)
FREE THROW ATTEMPTS		McNeese State (11/24/10)
FREE THROW PCT	.409	(9-22) vs. Virginia (2/5/11)
REBOUNDS	21	at Wake Forest (2/9/11)
ASSISTS	6	Georgia Tech (2/3/11), at UNCG (2/15/11),
		Florida Atlantic (3/16/11)
STEALS	1	vs. North Carolina (3/11/11)
BLOCKED SHOTS	0	at FGCU(11/27/10); vs. Akron (12/23/10)
TURNOVERS	7	Ole Miss (11/30/10), Missouri State (3/21/11)
FOULS	9	at NC State (1/23/11)

Top Individual Performances / Trends

SCORING

- 27 Durand Scott vs. Ole Miss, 11/30/10
- Malcolm Grant vs. West Virginia, 12/4/10
- Reggie Johnson at Wake Forest, 2/9/11
- Malcolm Grant vs. Rice, 12/22/10
- Durand Scott at Clemson, 1/8/11

REBOUNDS

- Reggie Johnson vs. Florida Atlantic, 3/16/11
- Reggie Johnson vs. Maryland, 3/2/11
- Reggie Johnson vs. Pepperdine, 12/30/10
- Reggie Johnson at NC State, 1/23/11
- 14 Reggie Johnson at Rutgers, 11/21/10

ASSISTS

- Malcolm Grant vs. McNeese State, 11/24/10
- Durand Scott vs. Duke, 2/13/11
- Malcolm Grant vs. Pepperdine, 12/30/10
- Durand Scott at Florida Gulf Coast, 11/27/10

BLOCKS

- Reggie Johnson at NC State, 1/23/11
- Raphael Akpejiori vs. McNeese State, 11/24/10

STEALS

- Malcolm Grant vs. North Carolina, 3/11/11
- 15 occasions

DOUBLE-FIGURE SCORING GAMES

- 29 Malcolm Grant, Durand Scott
- Reggie Johnson
- Adrian Thomas
- 12 Garrius Adams

20-POINT GAMES

- Malcolm Grant
- **Durand Scott**
- Reggie Johnson
- **Adrian Thomas**

DOUBLE-FIGURE REBOUNDING GAMES

- 16 Reggie Johnson
- **Durand Scott, Adrian Thomas**

DOUBLE-DOUBLES

- 13 Reggie Johnson
- Adrian Thomas, Durand Scott

GAMES LEADING MIAMI IN SCORING

- 16 Malcolm Grant
- **Durand Scott**
- Reggie Johnson
- **Adrian Thomas**
- Rion Brown

GAMES LEADING MIAMI IN REBOUNDING

- 33 Reggie Johnson
- **Durand Scott**
- Julian Gamble, DeOuan Jones, Adrian Thomas
- **Garrius Adams**

GAMES LEADING MIAMI IN ASSISTS

- 17 Durand Scott
- 16 Malcolm Grant
- Garrius Adams
- Adrian Thomas, Rion Brown

MIAMI'S LARGEST...

Lead	40 vs. Pepperdine, 12/30/10
Deficit	22 at Florida State, 2/26/11
Halftime Lead	30 vs. Ole Miss, 11/30/10
Halftime Deficit	-20 at Florida State, 2/26/11
Margin of Victory	35 vs. Pepperdine, 12/30/10
Margin of Defeat	16 at Rutgers, 11/21/10
Deficit Overcome	for a Win
	12

Second Half Deficit Overcome for a Win

Road Crowd **Neutral Crowd**

last vs. North Carolina at ACC Tournament, 3/11/11

Trailing at the half Tied at the half Scoring 90 or more points Scoring 80-89 points Scoring 70-79 points Scoring 60-69 points

15-3

5-10

1-1

1-0

7-0

8-5

4-4

1-5

0-1

0-2

7-7

8-5

1-7

4-3

5-2

6-1

1-6

5-3

4-3

18-4

3-11

18-2

2-12

1-1

0-2

13-5

7-8

10-15

0-4

2-0

5-7

THE HURRICANES WHEN...

Leading at the half

Scoring 50-59 points Scoring under 50 points Allowing 80-89 points Allowing 70-79 points Allowing 60-69 points

Allowing 50-59 points 6-1 Shooting 50% or better from field 11-0 Shooting 40-49% from the field 8-9

Shooting 30-39% from the field 2-5 Shooting under 30% from the field 0-1

Allowing 50% or better from the field 1-5 Allowing 40-49% from the field 10-8 Allowing 30-39% from the field 9-2

Allowing under 30% from the field 1-0 16-8

Outrebounding opponents Outrebounded by opponent 4-7 Same number of rebs as opponent 1-0

More turnovers than opponent 14-9 Fewer turnovers than opponent 6-4 1-2

Same number of TOs as opponent Sunday Monday

1-1 3-0 Tuesday 6-3 Wednesday 4-0 Thursday 2-1 Friday

Saturday In November In December

In January

In February

Leading with 4:00 left

Trailing with 4:00 left

Leading with 2:00 left

Trailing with 2:00 left

Late games (9 p.m. or later)

Against ranked opponents

Evening games (6 p.m. or later)

Afternoon games (before 6 p.m.)

Tied with 2:00 left

In March

TV games

13 vs. Jacksonville, 11/12/10

-13 vs. West Virginia, 12/4/10

Home Crowd 7,972 vs. Duke, 2/13/11 17,873 at Memphis, 11/15/10 23,381 vs. two opponents;

> Overtime games Games decided by five points or less

Games decided by six to nine points 5-4 Games decided by 10 or more points 11-4 In white uniforms 15-6 In black uniforms 6-8

In green uniforms When power goes out during game

0-1 When game delayed after a Johnson dunk makes the shot clock go out

0-1 1-0

ACC Standings / ACC Tournament / ACC Awards

	ACC	Gan	nes			Overall
<u>Team</u>	W	L	Pct.	Hm	Rd	W L Pct. Hm Rd Nu Last 10
North Carolina (7/7) \$^	14	2	.875	8-0	6-2	<u>29 8 .784 15-0 7-3 7-5 8-2</u>
Duke (3/5) *^	13	3	.813	8-0	5-3	32 5 .865 17-0 6-4 9-1 8-2
Florida State (—/RV) ^	_11_	5	.688	7-1	4-4	22 10 .688 12-3 8-5 3-3 6-4
Clemson (RV/—) ^	9	7	.563	7-1	2-6	22 12 .647 15-2 3-7 4-3 5-5
Boston College (—/RV)+	9	7	.563	6-2	3-5	21 13 .618 12-5 5-6 4-2 6-4
Virginia Tech +	9	7	.563	6-2	3-5	22 12 .647 13-4 3-6 6-2 5-5
Maryland	_7	9	.438	4-4	3-5	<u> 19 14 .576 14-4 4-6 1-4 4-6</u>
Virginia	_7	9	.438	4-4	3-5	16 15 .516 11-6 4-6 1-3 5-5
Miami +	6	10	.375	4-4	2-6	<u>21 15 .583 13-4 4-9 4-2 5-5</u>
NC State	5	11	.313	4-4	1-7	<u> 15 16 .484 11-5 2-9 2-2 3-7</u>
Georgia Tech	5	11	.313	4-4	1-7	<u> 13 18 .419 10-6 1-10 2-2 3-7</u>
Wake Forest	1	15	.063	1-7	8-0	8 24 .250 7-13 0-9 1-2 0-10

AP Ranking followed by ESPN/USA Today Ranking | * ACC Tournament Champion | \$ Regular Season Champion ^ NCAA Tournament participant | + NIT participant

2011 ACC Basketball Tournament

Greensboro, N.C. — Greensboro Coliseum

First Round, March 10 #9 Miami d. #8 Virginia, 69-62 (OT)

#5 Boston College d. #12 Wake Forest, 81-67 #7 Maryland d. #10 NC State, 75-67 #6 Virginia Tech d. #11 Georgia Tech, 59-43

Quarterfinals, March 11 #1 North Carolina d. #9 Miami, 61-59

#4 Clemson d. #5 Boston College, 70-47 #2 Duke d. #7 Maryland, 87-71 #6 Virginia Tech d. #3 Florida State, 52-51

Semifinals, March 12

#1 North Carolina d. #4 Clemson, 92-87 (OT) #2 Duke d. #6 Virginia Tech, 77-63

Finals, March 13

#2 Duke d. #1 North Carolina, 75-58

2011 ACC All-Tournament Teams First Team

Nolan Smith, Duke; Harrison Barnes, North Carolina; Kyle Singler, Duke; Demontez Stitt, Clemson; Tyler Zeller, North Carolina.

Second Team

John Henson, North Carolina; Seth Curry, Duke; Malcolm Delaney, Virginia Tech; Miles Plumlee, Duke: Kendall Marshall, North Carolina.

Tournament MVP

Nolan Smith, Duke

2011 ACC Honors Player of the Year Nolan Smith, Duke

Rookie of the vear

Harrison Barnes, North Carolina

Defensive Player of the Year John Henson, North Carolina

Coach of the Year

Roy Williams, North Carolina

First-Team All-ACC Nolan Smith, SR, DU

225 Jordan Williams, SO, MD 210 Malcolm Delaney, SR, VT 202 Kyle Singler, SR, DU 199 Reggie Jackson, JR, BC 190

Second-Team All-ACC

Tvler Zeller, JR, UNC 161 John Henson, SO, UNC 148 145 Harrison Barnes, FR, UNC 132 Iman Shumpert, JR, GT Jeff Allen, SR, VT 131

Third-Team All-ACC

Chris Singleton, JR, FSU 126 Demontez Stitt, SR, CU 81 Joe Trapani, SR, BC 63 Malcolm Grant, JR, UM 62 Kendall Marshall, FR, UNC 45

Honorable Mention:

Reggie Johnson, SO, UM (33); Tracy Smith, SR, ST (28); Jerai Grant, SR, CU (24); Mason Plumlee, SO, DU (10): Mustapha Farrakhan, SR, VA (10)

All-Freshman Team

Harrison Barnes, UNC 75 74 Travis McKie, WF 71 Kendall Marshall, UNC Terrell Stoalin, MD 62 C.J. Leslie, ST

All-Defensive Team

75 John Henson, SO, UNC Chris Singleton, JR, FSU 64 60 Iman Shumpert, JR, GT Nolan Smith, SR, DU 26 Jerai Grant, SR, CU 20

All-ACC Academic Team

John Cahill, SR, BC Luke Loucks, JR, FSU Rvan Kellv, SO, DU Mason Plumlee, SO, DU Tyrone Garland, FR, VT Will Regan, FR, VA Will Sherrill, SR, VA Kyle Singler, SR, DU Tanner Smith, JR, CU Erik Swoope, FR, UM Adrian Thomas, GR, UM

Tyler Zeller, JR, UNC

Mfon Udofia, SO, GT

53

Conference Individual Leaders

ALL GAMES		ACC GAMES ONLY	1
SCORING	BLOCKED SHOTS	SCORING	BLOCKED SHOTS
## Player GP Pts Avg/G 1. Nolan Smith-DU 37 764 20.6 2. Malcolm Delaney-VT 34 637 18.7 3. Reggie Jackson-BC 34 618 18.2 4. Iman Shumpert-GT 31 537 17.3 5. Kyle Singler-DU 37 625 16.9 6. Jordan Williams-MD 33 557 16.9 7. Tyler Zeller-NC 37 581 15.7 8. Harrison Barnes-NC 37 580 15.7 9. Malcolm Grant-UM 36 532 14.8 10. Joe Trapani-BC 34 502 14.8	## Player G Blks Avg 1. John Henson, So., NC 37 118 3.2 2. Ty Walker, Jr., WF 32 79 2.5 3. Bernard James, Jr., FS 34 82 2.4 4. Jerai Grant, Sr., CU 34 78 2.3 5. Daniel Miller, Fr., GT 31 67 2.2 6. Carson Desrosiers, Fr., WF 31 52 1.7 7. Mason Plumlee, So., DU 37 62 1.7 8. Chris Singleton, JR., FS 28 41 1.5 9. Ryan Kelly, So., DU 37 51 1.4 10. Jordan Williams, So., MD 33 45 1.4	## Player G Pts Avg 1. Nolan Smith-DU 16 375 23.4 2. Iman Shumpert-GT 16 301 18.8 3. Malcolm Delaney-VT 16 299 18.7 4. Reggie Jackson-BC 16 289 18.1 5. Jordan Williams-MD 16 271 16.9 6. Harrison Barnes-NC 16 255 15.9 7. Kyle Singler-DU 16 253 15.8 8. Demontez Stitt-CU 16 244 15.3 9. Jeff Allen-VT 16 243 15.2 10. Tracy Smith-ST 16 236 14.8	## Player G Blks 1. John Henson-NC 16 54 2. Daniel Miller-GT 16 38 3. Bernard James-FS 16 37 4. Jerai Grant-CU 16 35 5. Carson Desrosiers-WF 16 32 6. Mason Plumlee-DU 16 31 7. Assane Sene-VA 16 27 8. Ryan Kelly-DU 16 26 9. Ty Walker-WF 16 25 10. Reggie Johnson-UM 16 22
10. Joe Trapani-BC 34 502 14.8 11. Demontez Stitt-CU 32 463 14.5 12. Durand Scott-UM 36 490 13.6 13. Mustapha Farrakhan-VA 31 418 13.5 14. Jeff Allen-VT 34 454 13.4 15. Chris Singleton-FS 28 367 13.1 16. Travis McKie-WF 32 417 13.0 17. Glen Rice-GT 31 397 12.8 18. Jerai Grant-CU 34 422 12.4 19. Corey Raji-BC 32 387 12.1 20. Reggie Johnson-UM 36 430 11.9	10. Jordan Williams, So., MD 33 45 1.4 ASSISTS ## Player G Ast Avg 1. Kendall Marshall, Fr., NC 37 230 6.2 2. Nolan Smith, Sr., DU 37 189 5.1 3. Reggie Jackson, Jr., BC 34 152 4.5 4. Malcolm Delaney, Sr., VT 34 137 4.0 5. Lorenzo Brown, Fr., ST 31 116 3.7 6. Derwin Kitchen, Sr., FS 34 121 3.6 7. Biko Paris, Sr., BC 33 117 3.5 Adrian Bowie, Sr., MD 33 117 3.5 9. Jontel Evans, So., VA 31 109 3.5	11. Tyler Zeller-NC	## Player G Ast 1. Kendall Marshall-NC 16 108 2. Nolan Smith-DU 16 79 3. Reggie Jackson-BC 16 69 4. Lorenzo Brown-ST 16 65 5. Malcolm Delaney-VT 16 63 6. Demontez Stitt-CU 16 61 7. Terrell Stoglin-MD 16 60 8. Derwin Kitchen-FS 16 59 9. Biko Paris-BC 15 55 10. Iman Shumpert-GT 16 58
## Player G Reb Avg 1. Jordan Williams, So., MD 33 388 11.8 2. John Henson, So., NC 37 374 10.1 3. Jeff Allen, Sr., VT 34 330 9.7 4. Reggie Johnson, So., UM 36 347 9.6 5. Mason Plumlee, So., DU 37 309 8.4 6. Travis McKie, Fr., WF 32 247 7.7 7. Tyler Zeller, Jr., NC 37 268 7.2 8. CJ Leslie, Fr., ST 30 216 7.2 9. Joe Trapani, Sr., BC 34 237 7.0 10. Kyle Singler, Sr., DU 37 253 6.8 FIELD GOAL PCT	10. Iman Shumpert, Jr., GT 31 108 3.5 ASSIST/TURNOVER RATIO (Min. 3.0 assists/game) ## Player Ast TO Ratio 1. Andre Young, Jr., CU 102 40 2.6 2. Kendall Marshall, Fr., NC 230 92 2.5 3. Erick Green, So., VT 86 38 2.3 4. Seth Curry, So., DU 74 35 2.1 5. Adrian Bowie, Sr., MD 117 59 2.0 6. Pe'Shon Howard, Fr., MD 106 56 1.9 7. Ryan Harrow, Fr., ST 96 51 1.9 8. Jontel Evans, So., VA 109 58 1.9	## Player G Reb Avg 1. Jordan Williams-MD 16 182 11.4 2. John Henson-NC 16 169 10.6 3. Jeff Allen-VT 16 164 10.3 4. Reggie Johnson-UM 16 159 9.9 5. Mason Plumlee-DU 16 155 9.7 6. Joe Trapani-BC 16 132 8.3 7. Kyle Singler-DU 16 124 7.8 8. Travis McKie-WF 16 117 7.3 9. Assane Sene-VA 16 109 6.8 10. Jerai Grant-CU 16 108 6.8 Corey Raji-BC 16 108 6.8	ASSIST/TURNOVER RATIO (Min. 3.0 assists/game) ## Player 1. Adrian Bowie-MD 2. Kendall Marshall-NC 3. Andre Young-CU 4. Pe'Shon Howard-MD 5. Sammy Zeglinski-VA 6. Biko Paris-BC 7. Erick Green-VT 8. Jontel Evans-VA 9. Dexter Strickland-NC Javier Gonzalez-ST 16 38-19 Javier Gonzalez-ST 16 38-8
## Player G FG-FGA Pct 1. Tyler Zeller, Jr., NC 37 210-384 .547 2. Jordan Williams, So., MD 33 213-396 .538 3. Reggie Jackson, Jr., BC 34 219-435 .503 4. Jeff Allen, Sr., VT 34 178-355 .501 5. Nolan Smith, Sr., DU 37 260-568 .458 6. Kyle Singler, Sr., DU 37 219-509 .430 7. Joe Trapani, Sr., BC 34 173-407 .425 8. Harrison Barnes, Fr., NC 37 210-497 .423 9. Malcolm Delaney, Sr., VT 31 177-436 .406 FREE THROW PCT	9. Reggie Jackson, Jr., BC 152 81 1.9 10. Sammy Zeglinski, Jr., VA 54 29 1.9 STEALS ## Player G Stl Avg 1. Iman Shumpert, Jr., GT 31 85 2.7 2. Chris Singleton, Jr., FS 28 55 2.0 3. Erick Green, So., VT 32 56 1.8 4. Derwin Kitchen, Sr., FS 34 56 1.6 Malcolm Delaney, Sr., VT 34 56 1.6 Gen Rice, So., GT 31 45 1.5 7. Seth Curry, So., DU 37 52 1.4 8. Maurice Miller, Sr., GT 31 43 1.4	Held Grant Held Grant Held Grant	STEALS ## Player G Stl
Min. 2.5 made per game ## Player G FT-FTA Pct	9. Andre Young, Jr., CU 34 47 1.4 10. Demontez Stitt, Sr., CU 32 44 1.4 OFFENSIVE REBOUNDS ## Player G Reb Avg 1. Jordan Williams-MD 33 121 3.7 2. Reggie Johnson-UM 36 126 3.5 3. John Henson-NC 37 120 3.2 4. Tyler Zeller-NC 37 107 2.9 5. Richard Howell-ST 30 84 2.8 6. CJ Leslie-ST 30 83 2.8 7. Jeff Allen-VT 34 92 2.7 8. Jerai Grant-CU 34 89 2.6 9. Corey Raji-BC 32 83 2.6	## Player G FTM-FTA Pct	## Player G No. 1. Reggie Johnson-UM 16 57 2. Jordan Williams-MD 16 54 3. CJ Leslie-ST 15 46 4. Tyler Zeller-NC 16 49 5. John Henson-NC 16 48 Jeff Allen-VT 16 48 7. Mason Plumlee-DU 16 46 8. Kyle Singler-DU 16 44 9. Travis McKie-WF 16 43 Joe Trapani-BC 16 43
## Player Malcolm Grant, Jr., UM 36 94-222 423	10. Travis McKie-WF 32 80 2.5 DEFENSIVE REBOUNDS ## Player	Min. 2.5 made per game ## Player G 3FG-FGA Pct	## Player G No. 1. Jordan Williams-MD 16 128 2. John Henson-NC 16 121 3. Jeff Allen-VT 16 116 4. Mason Plumlee-DU 16 109 5. Reggie Johnson-UM 16 102 6. Joe Trapani-BC 16 89 7. Kyle Singler-DU 16 80 8. Travis McKie-WF 16 74 9. Corey Raji-BC 16 73 10. Assane Sene-VA 16 71
## Player 1. Malcolm Grant, Jr., UM 36 94 2.6 2. Adrian Thomas, Gr., UM 36 93 2.6 3. Malcolm Delaney, Sr., VT 34 84 2.5 4. Andre Young, Jr., CU 34 80 2.4 5. Scott Wood, So., ST 31 72 2.3 6. Biko Paris, Sr., BC 33 76 2.3 7. Joe Harris, Fr., VA 31 65 2.1 8. Reggie Jackson, Jr., BC 34 71 2.1 9. Sammy Zeglinski, Jr., VA 24 46 1.9 10. Harrison Barnes, Fr., NC 37 67 1.8	9. Mike Scott, Jr., UVA 28 137 4.9 10. Dwayne Collins, Sr., 29 140 4.8 MINUTES PLAYED ## Player G Min Avg 1. Ishmael Smith, Sr., WF 31 1140 36.8 2. Jon Scheyer, Sr., DU 40 1470 36.8 3. Kyle Singler, Jr., DU 40 1436 35.9 4. Malcolm Delaney, Jr., VT 33 1183 35.8 5. Nolan Smith, Jr., DU 38 1349 35.5	## Player G 3FG Avg 1. Malcolm Grant-UM 16 43 2.7 2. Malcolm Delaney-VT 16 41 2.6 Adrian Thomas-UM 16 41 2.6 4. Joe Harris-VA 16 39 2.4 5. Andre Young-CU 16 37 2.3 6. Biko Paris-BC 15 32 2.1 7. Sammy Zeglinski-VA 16 34 2.1 Scott Wood-ST 16 34 2.1 9. Reggie Jackson-BC 16 33 2.1 10. Seth Curry-DU 16 31 1.9	## Player G Min 1. Malcolm Delaney-VT 16 620 2. Nolan Smith-DU 16 584 3. Kyle Singler-DU 16 581 4. Demontez Stitt-CU 16 575 5. Durand Scott-UM 16 562 6. Jeff Allen-VT 16 557 7. Jordan Williams-MD 16 544 8. Malcolm Grant-UM 16 533 Reggie Jackson-BC 16 533 10. Erick Green-VT 16 532

ACC Conference Team Leaders

sco	RING OFFENSE					FRF	E THROW PERCENTAG	ES				l Biu	CKED SHOTS			
##	Team	G	W-L	Pts	Avg	##	Team		Ft-FtA	Pct.		##	Team	G	Blk	Avg
1.	Duke	37	32-5	2993	80.9	1.	Duke	37	622	826	.753	1.	Florida State	34	203	6.0
2.	North Carolina	37	29-8	2868	77.5	2.	Wake Forest	32	497	666	.746	2.	North Carolina	37	204	5.5
3.	Maryland	33	19-14	2536	76.8	<u>3.</u>	Miami	36	552	761	.725	3.	Wake Forest	32	175	5.5
4.	Boston College	34	21-13	2440	71.8	4.	Boston College	34	422	583	.724	4.	Clemson	34	161	4.7
<u>5.</u>	Miami	36	21-15	2579	71.6	5.	Virginia Tech	34	533	751	.710	5.	Maryland	33	150	4.5
6.	NC State	31	15-16	2191	70.7	6.	Clemson	34	493	703	.701	6.	NC State	31	138	4.5
7.	Virginia Tech	34	22-12	2390	70.3	7.	NC State	31	454	654	.694 .690	7.	Duke Coorgin Toch	37	162	4.4
8. 9.	Florida State Clemson	34 34	23-11 22-12	2348 2330	69.1 68.5	8. 9.	Virginia Georgia Tech	31 31	356 406	516 589	.689	8. 9.	Georgia Tech Virginia Tech	31 34	126 125	4.1 3.7
9. 10.	Georgia Tech	31	13-18	2102	67.8	10.	Maryland	33	521	770	.677	10.	Miami	3 4	123 124	3.7 3.4
11.	Wake Forest	32	8-24	2151	67.2		North Carolina	33 37	590	878	.672	11.	Virginia	31	92	3.0
	Virginia	31	16-15	1918	61.9		Florida State	34	482	725	.665	12.	•	34	86	2.5
	RING DEFENSE	_					OINT FIELD GOAL PCT	_	256 2564				ISTS	_		
##_	Team	<u>G</u>	Pts 2006	Avg		##_	Team Vincinia	<u>G</u>	3FG-3FGA	Pct.	200	##_	Team Manufacid	<u>G</u>	Ast	Avg
1.	Clemson Florida State	34	2086	61.4		1.	Virginia	31	226 306	583 802	.388	1.	Maryland	33	557 573	16.9 15.5
2. 3.		34 31	2109 1935	62.0 62.4		2. 3.	Boston College Miami	34 36	283	750	.382 .377	2. 3.	North Carolina	37 34	517	15.2
	Virginia Virginia Toch	31 34	2133				Duke	30	2 03 291		.374		Boston College Duke	3 4 37	529	14.3
4. 5.	Virginia Tech Duke	34 37	2133	62.7 64.7		4. 5.	Wake Forest	32	184	778 513	.359	4. 5.	NC State	37 31	529 442	14.3
5. 6.	Georgia Tech	37 31	2079	67.1		6.	Maryland	33	151	434	.348	6.	Georgia Tech	31	442	13.2
7.	Miami	36	2079 2433	67.1		7.	Clemson	33 34	217	630	.344	7.	Clemson	34	445	13.1
8.	Maryland	33	2231	67.6	-	8.	Florida State	34	217	634	.334	8.	Virginia Tech	34	425	12.5
9.	North Carolina	37	2545	68.8		9.	Virginia Tech	34	189	572	.330	9.	Florida State	34	423	12.3
10.	Boston College	34	2356	69.3		10.	NC State	31	139	423	.329	10.		36	416	11.6
11.		31	2184	70.5		11.	North Carolina	37	190	580	.328	11.	Virginia	31	354	11.4
12.		32	2469	77.2			Georgia Tech	31	192	643	.299	12.	•	32	362	11.3
												_				
	RING MARGIN	_	64				OINT FIELD GOALS MA		2554				IST/TURNOVER RATIO		Δ. Δ	ъ
##_	Team		Off.	Def.	Marg.	##_	Team	<u> </u>	3FGA	Avg		##_	Player	<u> </u>	Own-Opp	Ratio
1.	Duke	37	80.9	64.7	+16.2	1.	Boston College	34	306	9.0		1.	Boston College	34	517-376	1.4
2.	Maryland	33	76.8	67.6	+9.2	2.	Duke	37	291	7.9		2.	Maryland	33	557-450	1.2
3. 1	North Carolina	37 24	77.5 70.2	68.8	+8.7	3 <u>.</u>	Miami Virginia	36 21	283	7.9		3.	Duke NC State	37	529-447	1.2
4. 5	Virginia Tech	34 34	70.3 68.5	62.7 61.4	+7.6 +7.2	4.	Virginia Clemson	31 34	226 217	7.3 6.4		4. 5.	NC State North Carolina	31 37	442-376 573-493	1.2 1.2
5. 6.	Clemson Florida State	34 34	68.5 69.1	61.4 62.0	+7.2 +7.0	5. 6.	Clemson Florida State	34 34	217	6.4		5. 6.	Virginia	3/ 31	373-493 354-339	1.2
o. 7.	Miami	34 36	71.6	62.0 67.6	+7.0 + 4.1	7.	Georgia Tech	34 31	192	6.2		7.	Virginia Virginia Tech	31 34	354-339 425-419	1.0
1. 8.	Boston College	34	71.8	69.3	+4.1 +2.5	7. 8.	Wake Forest	32	192	5.8		7. 8.	virginia iech Clemson	34 34	425-419 445-449	1.0
o. 9.	Georgia Tech	3 4 31	67.8	67.1	+2.5 +0.7	9.	Virginia Tech	34	189	5.6		9.	Georgia Tech	3 4 31	408-424	1.0
9. 10.	NC State	31	70.7	70.5	+0.7	9. 10.	•	3 4 37	190	5.0 5.1		10.	Miami	36	406-424 416-498	0.8
11.	Virginia	31	61.9	62.4	-0.5		Maryland	33	151	4.6		11.	Florida State	34	423-541	0.8
	Wake Forest	32	67.2	77.2	-9.9		NC State	31	139	4.5		12.	Wake Forest	32	362-494	0.7
	LD GOAL PERCENTAGES	_					OINT FIELD GOAL PCT					STE		_		_
##_	Team		FG-FGA	Pct.	471	##_	Team	<u>G</u>	3FG-3FGA	Pct.	206	##_	Team Committee	<u>G</u>	Stl 207	Avg
1.	Duke	37	1040	2206		1.	Florida State	34	233	761	.306	1.	Georgia Tech	31	297	9.6
2.	Maryland Boston College	33 34	932 856	1980		2. 3.	NC State	31 34	163 211	509 656	.320	2. 3.	Florida State Clemson	34 34	288 272	8.5 8.0
3. 4.	Virginia Tech	34 34	856 834	1852 1845		3. 4.	Virginia Tech Maryland	33	211	649	.322 .324	3. 4.	Duke	34 37	272	7.3
4. 5.	North Carolina	34 37	834 1044	2318		5.	Maryiand Duke	33 37	210 176	543	.324	4. 5.	Maryland	37	209	7.3 6.7
5. 6.	Miami	36	872	195		6.	Clemson	37 34	193	583	.331	6.	Virginia Tech	33	224	6.6
7.	Clemson	34	810	1827		7.	North Carolina	37	267	806	.331	7.	North Carolina	37	232	6.3
8.	NC State	31	799	1818		8.	Boston College	34	244	691	.353	8.	NC State	31	191	6.2
9.	Florida State	34	827	1903		9.	Miami	36	245	693	.354	9.	Virginia	31	179	5.8
10.	Wake Forest	32	735	1736			Virginia	31	208	573	.363	10.	•	36	203	5.6
	Virginia	31	668	1611			Wake Forest	32	223	602	.370	11.		32	170	5.3
12.	Georgia Tech	31	752	1855	.405	12.	Georgia Tech	31	196	517	.379	12.	Boston College	34	167	4.9
	D COM DCT						AUDING ***					<u>-</u>				
	LD GOAL PCT DEFENSE	c	FG-FGA	Dat			OUNDING MARGIN	c	Own One	Mara	in		RNOVER MARGIN	,	Our One	Datio
	Team	<u>G</u>		Pct.	262		Player	<u>G</u>	0wn-0pp	Marg		##_	Player Coorgin Toch	<u>G</u>	0wn-0pp	Ratio
1.	Florida State Clemson	34 34	696 724	1918		1.	North Carolina Florida State	37 34	1578-1343 1332-1167	+6.4 +4.0		1.	Georgia Tech Duke	31 37	424-514 447-546	+2.90 +2.68
2. 3.	Maryland	34 33	724 805	1801 1994		2. 3.	Maryland	34 33	1332-1167 1287-1161	+4.9 +3.8		2. 3.	Virginia Tech	37 34	447-546 419-490	+2.68 +2.09
3. 4.	Duke	35 37	896	2212		3. 4.	Miami	36	1308-1171	+3.8		3. 4.	Clemson	3 4 34	419-490	+2.09
4. 5.	North Carolina	37 37	948	2339		5.	Duke	37	1399-1299	+2.7		5.	Maryland	33	450-495	+1.36
5. 6.	Virginia Tech	34	771	1851		6.	Virginia Tech	34	1168-1112	+1.6		6.	Virginia	31	339-379	+1.29
7.	Miami	36	833	199		7.	Clemson	34	1177-1122	+1.6		7.	North Carolina	37	493-528	+0.95
8.	NC State	31	789	1862		8.	Georgia Tech	31	1102-1071	+1.0		8.	NC State	31	376-360	-0.52
9.	Virginia	31	705	1612		9.	NC State	31	1152-1135	+0.5		9.	Boston College	34	376-354	-0.65
10.	Georgia Tech	31	701	1592		10.	Boston College	34	1091-1116	-0.7		10.	Florida State	34	541-517	-0.71
11.	- · · · · ·	34	876	1965			Virginia	31	974-1045	-2.3		11.		36	498-430	-1.89
	Wake Forest	32	902	1978			Wake Forest	32	1042-1210	-5.2		12.		32	494-394	-3.12

 G
 Ast-TO Ratio

 16
 56-22
 2.5

 16
 108-43
 2.5

 16
 50-20
 2.5

 16
 55-23
 2.4

 16
 42-18
 2.3

 15
 55-24
 2.3

 16
 46-21
 2.2

 16
 52-25
 2.1

 16
 38-19
 2.0

 16
 38-19
 2.0

Conference Team Leaders - ACC Games Only

щп	RING OFFENSE	,	141 1	D4-	A		E THROW PERCENTAGE		FT14	ETA	D4		CKED SHOTS	_	DII.	A	
##_ 1.	Team North Carolina	G 16	W-L 14-2	Pts 1190	Avg 74.4	##_ 1.	Team Clemson	G 16	FTM 215	FTA 288	<u>Pct</u> .747	##_ 1.	Team North Carolina	G 16	Blk 83	Avg 5.2	
ı. 2.	Duke	16	13-3	1189	74.4 74.3	2.	Duke	16	213	322	.747	2.	Wake Forest	16	80	5.0	
3.	Maryland	16	7-9	1164	72.8	3.	Virginia Tech	16	244	332	.735	3.	Clemson	16	78	4.9	
,. 1.	Virginia Tech	16	9-7	1124	70.2	4.	Wake Forest	16	216	296	.730	4.	Florida State	16	75 75	4.7	
5.	Boston College	16	9-7	1110	69.4	5.	Boston College	16	193	270	.715	5.	Duke	16	74	4.6	
ó.	NC State	16	5-11	1103	68.9	6.	Miami	16	192	270	.711	6.	NC State	16	63	3.9	
7.	Florida State	16	11-5	1092	68.2	7.	Maryland	16	252	356	.708	7.	Georgia Tech	16	59	3.7	
8.	Georgia Tech	16	5-11	1074	67.1	8.	NC State	16	212	305	.695	8.	Maryland	16	57	3.6	
9.	Miami	16	6-10	1071	66.9	9.	North Carolina	16	239	349	.685	9.	Virginia Tech	16	52	3.3	
10.	Clemson	16	9-7	1065	66.6	10.	Florida State	16	222	329	.675	10.	Virginia	16	50	3.1	
11.	Wake Forest	16	1-15	985	61.6	11.	Virginia	16	163	245	.665	11.	Miami	16	49	3.1	
12.	Virginia	16	7-9	949	59.3	12.	Georgia Tech	16	182	276	.659	12.	Boston College	16	43	2.7	
sco	RING DEFENSE					3-P	OINT FIELD GOAL PCT					ASS	ISTS				
##	Team	G	Pts	Avg		##	Team	G	3FGM	3FGA	Pct	##	Team	G	Ast	Avg	
1.	Virginia	16	995	62.2		1.	Virginia	16	120	303	.396	1.	Maryland	16	256	16.0	
2.	Clemson	16	1002	62.6		2.	Boston College	16	145	386	.376	2.	North Carolina	16	239	14.9	
3.	Duke	16	1018	63.6		3.	Miami	16	127	339	.375	3.	Boston College	16	228	14.3	
4.	Florida State	16	1044	65.2		4.	Virginia Tech	16	94	263	.357	4.	NC State	16	226	14.1	
5.	Virginia Tech	16	1057	66.1		5.	Clemson	16	108	314	.344	5.	Clemson	16	204	12.8	
5 .	North Carolina	16	1065	66.6		6.	NC State	16	73	214	.341	6.	Georgia Tech	16	200	12.5	
7.	Miami	16	1100	68.8		7.	Florida State	16	92	272	.338	7.	Duke	16	195	12.2	
3.	Georgia Tech	16	1102	68.9		8.	Duke	16	117	347	.337	8.	Virginia	16	185	11.6	
9.	Boston College	16	1111	69.4		9.	Maryland	16	72	215	.335	9.	Florida State	16	184	11.5	
10.	Maryland	16	1161	72.6		10.	Wake Forest	16	81	254	.319	10.	Virginia Tech	16	183	11.4	
	NC State	16	1180	73.8		11.	Georgia Tech	16	106	334	.317	11.		16	179	11.2	
2.	Wake Forest	16	1281	80.1		12.	North Carolina	16	75	257	.292	12.	Wake Forest	16	171	10.7	
	RING MARGIN						OINT FIELD GOALS MAD						IST/TURNOVER RATIO				
##	Team	G	Off.	Def.	M	##	Team	G	3FG	Avg		##_	Team	G	Own-Op	<u> </u>	Ratio
1.	Duke	16	74.3	63.6	+10.7	1.	Boston College	16	145	9.1		1.	Maryland	16	256-198		1.3
2.	North Carolina	16	74.4	66.6	+7.8	2.	Miami	16	127	7.9		2.	Boston College	16	228-177		1.3
3.	Virginia Tech	16	70.2	66.1	+4.2	3.	Virginia	16	120	7.5		3.	NC State	16	226-183		1.2
1.	Clemson	16	66.6	62.6	+3.9	4.	Duke	16	117	7.3		4.	North Carolina	16	239-194		1.2
5.	Florida State	16	68.2	65.2	+3.0	5.	Clemson	16	108	6.8		5.	Virginia	16	185-168		1.1
6.	Maryland	16	72.8	72.6	+0.2	6.	Georgia Tech	16	106	6.6		6.	Duke	16	195-187		1.0
7.	Boston College	16	69.4	69.4	-0.1	7.	Virginia Tech	16	94	5.9		7.	Virginia Tech	16	183-188		1.0
8.	Georgia Tech	16	67.1	68.9	-1.8	8.	Florida State	16	92	5.8		8.	Clemson	16	204-216		0.9
9.	Miami	16	66.9	68.8	-1.8	9.	Wake Forest	16	81	5.1		9.	Georgia Tech	16	200-224		0.9
10.	Virginia	16	59.3	62.2	-2.9	10.	North Carolina	16	75	4.7		<u>10.</u>		16	179-224		0.8
11.		16	68.9	73.8	-4.8	11.	NC State	16	73	4.6		11.	Florida State	16	184-236		0.8
12.	Wake Forest	16	61.6	80.1	-18.5	12.	Maryland	16	72	4.5		12.	Wake Forest	16	171-246		0.7
	LD GOAL PERCENTAGES	_					OINT FIELD GOAL PCT D					STE		_	4.1	_	
##_	Team	<u>G</u>	FGM	FGA	Pct 445	##_	Team	<u>G</u>	3FGM	3FGA	<u>Pct</u>	##_	Team Committee to the		Stl	Avg	
1.	Maryland	16	420	943	.445	1.	Duke	16	70	236	.297	1.	Georgia Tech	16	153	9.6	
	Virginia Tech	16	393	886	.444	2.	Clemson	16	89	277	.321	2.	Florida State	16	144	9.0	
3.	Florida State	16	389	888	.438	3.	Florida State	16	111	344	.323	3.	Clemson	16	120	7.5	
4.	Duke	16	417	952	.438	4.	Virginia Tech	16	106	326	.325	4.	Virginia Tech	16	103	6.4	
5.	Boston College	16	386	882	.438	5.	NC State	16	82	251	.327	١,	Duke	16	103	6.4	
			438	1003	.437	6.	North Carolina	16	115	351	.328	6.	Maryland	16	98	6.1	
	North Carolina	16			.436	7.	Boston College	16	95	283	.336	7.	North Carolina	16	93	5.8	
7.	Miami	16	376	862			\/:::-	10	0.5			١.		10			
7. 8.	Miami NC State	16	409	949	.431	8.	Virginia	16	95	281	.338	8.	Virginia	16	90	5.6	
7. 8. 9.	Miami NC State Clemson	16 16 16	409 371	949 870	.431 .426	9.	Maryland	16	120	316	.338 .380	9.	NC State	16	85	5.3	
6. 7. 8. 9. 10.	Miami NC State Clemson Georgia Tech	16 16 16 16	409 371 393	949 870 960	.431 .426 .409	9. 10.	Maryland Miami	16 16	120 116	316 301	.338 .380 .385	9. 10.	NC State Miami	16 16	85 80	5.3 5.0	
7. 8. 9. 10. 11.	Miami NC State Clemson Georgia Tech Virginia	16 16 16 16 16	409 371 393 333	949 870 960 825	.431 .426 .409 .404	9. 10. 11.	Maryland Miami Wake Forest	16 16 16	120 116 115	316 301 297	.338 .380 .385 .387	9. 10. 11.	NC State Miami Wake Forest	16 16 16	85 80 79	5.3 5.0 4.9	
7. 8. 9.	Miami NC State Clemson Georgia Tech Virginia	16 16 16 16	409 371 393	949 870 960	.431 .426 .409	9. 10. 11. 12.	Maryland Miami Wake Forest Georgia Tech	16 16	120 116	316 301	.338 .380 .385	9. 10. 11. 12.	NC State Miami Wake Forest Boston College	16 16	85 80	5.3 5.0	
7. 8. 9. 10. 11. 12.	Miami NC State Clemson Georgia Tech Virginia Wake Forest LD GOAL PCT DEFENSE	16 16 16 16 16 16	409 371 393 333 344	949 870 960 825 869	.431 .426 .409 .404 .396	9. 10. 11. 12. REB	Maryland Miami Wake Forest Georgia Tech	16 16 16 16	120 116 115 96	316 301 297 235	.338 .380 .385 .387	9. 10. 11. 12. TUF	NC State Miami Wake Forest Boston College	16 16 16 16	85 80 79 78	5.3 5.0 4.9 4.9	м
7. 3. 9. 10. 11. 12.	Miami NC State Clemson Georgia Tech Virginia Wake Forest LD GOAL PCT DEFENSE Team	16 16 16 16 16 16	409 371 393 333 344 FGM	949 870 960 825 869	.431 .426 .409 .404 .396	9. 10. 11. 12. REB ##	Maryland Miami Wake Forest Georgia Tech OUNDING MARGIN Team	16 16 16 16	120 116 115 96 Own-Op	316 301 297 235 op M	.338 .380 .385 .387 .409	9. 10. 11. 12. TUF ##	NC State Miami Wake Forest Boston College RNOVER MARGIN Team	16 16 16 16	85 80 79 78 Own-Op	5.3 5.0 4.9 4.9	<u>M</u> +2 24
7. 3. 10. 11. 12. FIEL 1.	Miami NC State Clemson Georgia Tech Virginia Wake Forest LD GOAL PCT DEFENSE Team Florida State	16 16 16 16 16 16 16	409 371 393 333 344 FGM 345	949 870 960 825 869 FGA	.431 .426 .409 .404 .396	9. 10. 11. 12. REB ## 1.	Maryland Miami Wake Forest Georgia Tech OUNDING MARGIN Team North Carolina	16 16 16 16 16	120 116 115 96 Own-0 ¢ 686-578	316 301 297 235 op M +6.	.338 .380 .385 .387 .409	9. 10. 11. 12. TUF ## 1.	NC State Miami Wake Forest Boston College RNOVER MARGIN Team Georgia Tech	16 16 16 16 6	85 80 79 78 Own-Op 224-260	5.3 5.0 4.9 4.9	+2.2
7. 3. 9. 10. 11. 12. FIEL ##	Miami NC State Clemson Georgia Tech Virginia Wake Forest LD GOAL PCT DEFENSE Team Florida State Duke	16 16 16 16 16 16 16	409 371 393 333 344 FGM 345 381	949 870 960 825 869 FGA 897 971	.431 .426 .409 .404 .396 Pct .385 .392	9. 10. 11. 12. REB ## 1. 2.	Maryland Miami Wake Forest Georgia Tech OUNDING MARGIN Team North Carolina Miami	16 16 16 16 16 16	120 116 115 96 Own-0g 686-578 555-50 1	316 301 297 235 op M +6. 1 +3.	.338 .380 .385 .387 .409	9. 10. 11. 12. TUF ## 1. 2.	NC State Miami Wake Forest Boston College RNOVER MARGIN Team Georgia Tech Maryland	16 16 16 16 16 16	85 80 79 78 Own-Op 224-260 198-221	5.3 5.0 4.9 4.9	+2.2
7. 3. 9. 10. 11. 12. FIEL ## 1.	Miami NC State Clemson Georgia Tech Virginia Wake Forest LD GOAL PCT DEFENSE Team Florida State Duke North Carolina	16 16 16 16 16 16 16 16 16 16	409 371 393 333 344 FGM 345 381 396	949 870 960 825 869 FGA 897 971 993	.431 .426 .409 .404 .396 Pct .385 .392 .399	9. 10. 11. 12. REB ## 1. 2. 3.	Maryland Miami Wake Forest Georgia Tech OUNDING MARGIN Team North Carolina Miami Duke	16 16 16 16 6 16 16	120 116 115 96 Own-0g 686-578 555-50 1 629-588	316 301 297 235 op M +6. 1 +3. +2.	.338 .380 .385 .387 .409	9. 10. 11. 12. TUF ## 1. 2. 3.	NC State Miami Wake Forest Boston College RNOVER MARGIN Team Georgia Tech Maryland Virginia	16 16 16 16 6 16 16 16	85 80 79 78 Own-Op 224-260 198-221 168-189	5.3 5.0 4.9 4.9	+2.25 +1.44 +1.3
7. 33. 10. 11. 12. FIEL 1. 2.	Miami NC State Clemson Georgia Tech Virginia Wake Forest LD GOAL PCT DEFENSE Team Florida State Duke North Carolina Clemson	16 16 16 16 16 16 16 16 16 16 16	409 371 393 333 344 FGM 345 381 396 343	949 870 960 825 869 FGA 897 971 993 855	.431 .426 .409 .404 .396 Pct .385 .392 .399 .401	9. 10. 11. 12. REB ## 1. 2. 3. 4.	Maryland Miami Wake Forest Georgia Tech OUNDING MARGIN Team North Carolina Miami Duke Virginia Tech	16 16 16 16 16 16 16 16 16	120 116 115 96 0wn-0g 686-578 555-501 629-588 549-519	316 301 297 235 299 4 +6. 1 +3. 4 +2. +1.	.338 .380 .385 .387 .409	9. 10. 11. 12. TUF ## 1. 2. 3. 4.	NC State Miami Wake Forest Boston College RNOVER MARGIN Team Georgia Tech Maryland Virginia Duke	16 16 16 16 16 16 16 16 16	85 80 79 78 Own-Op 224-260 198-221 168-189 187-206	5.3 5.0 4.9 4.9	+2.25 +1.44 +1.35 +1.19
7. 33. 10. 11. 12. 5. 1. 5.	Miami NC State Clemson Georgia Tech Virginia Wake Forest LD GOAL PCT DEFENSE Team Florida State Duke North Carolina Clemson Virginia Tech	16 16 16 16 16 16 16 16 16 16 16 16 16 1	409 371 393 333 344 FGM 345 381 396 343 378	949 870 960 825 869 FGA 897 971 993 855 883	.431 .426 .409 .404 .396 Pct .385 .392 .399 .401 .428	9. 10. 11. 12. REB ## 1. 2. 3. 4. 5.	Maryland Miami Wake Forest Georgia Tech OUNDING MARGIN Team North Carolina Miami Duke Virginia Tech Clemson	16 16 16 16 16 16 16 16 16	120 116 115 96 0wn-0g 686-578 555-501 629-588 549-519 559-544	316 301 297 235 298 4 +6. 1 +3. 4 +2. +1. +0.	.338 .380 .385 .387 .409	9. 10. 11. 12. TUF ## 1. 2. 3. 4. 5.	NC State Miami Wake Forest Boston College NOVER MARGIN Team Georgia Tech Maryland Virginia Duke North Carolina	16 16 16 16 16 16 16 16 16 16	85 80 79 78 Own-Op 224-260 198-221 168-189 187-206 194-207	5.3 5.0 4.9 4.9	+2.25 +1.44 +1.35 +1.15 +0.85
7. 3. 3. 10. 11. 12. FIEL ## 1. 2. 3. 4.	Miami NC State Clemson Georgia Tech Virginia Wake Forest LD GOAL PCT DEFENSE Team Florida State Duke North Carolina Clemson Virginia Tech Miami	16 16 16 16 16 16 16 16 16 16 16 16 16 1	409 371 393 333 344 FGM 345 381 396 343 378 369	949 870 960 825 869 FGA 897 971 993 855 883 854	.431 .426 .409 .404 .396 	9. 10. 11. 12. REB ## 1. 2. 3. 4. 5. 6.	Maryland Miami Wake Forest Georgia Tech OUNDING MARGIN Team North Carolina Miami Duke Virginia Tech Clemson Florida State	16 16 16 16 16 16 16 16 16 16	120 116 115 96 0wn-0g 686-578 555-501 629-588 549-519 559-544 573-559	316 301 297 235 297 235 297 40. 40. 41. 42. 43. 44. 44. 44. 44. 44. 44. 44	.338 .380 .385 .387 .409	9. 10. 11. 12. TUF ## 1. 2. 3. 4.	NC State Miami Wake Forest Boston College NOVER MARGIN Team Georgia Tech Maryland Virginia Duke North Carolina Clemson	16 16 16 16 16 16 16 16 16 16 16	85 80 79 78 Own-Op 224-260 198-221 168-189 187-206 194-207 216-228	5.3 5.0 4.9 4.9	+2.2 +1.4 +1.3 +1.1 +0.8 +0.7
7. 3. 9. 10. 11. 12. 5. 1. 1.	Miami NC State Clemson Georgia Tech Virginia Wake Forest LD GOAL PCT DEFENSE Team Florida State Duke North Carolina Clemson Virginia Tech Miami Virginia	16 16 16 16 16 16 16 16 16 16 16 16 16 1	409 371 393 333 344 FGM 345 381 396 343 378 369 359	949 870 960 825 869 FGA 897 971 993 855 883 854	.431 .426 .409 .404 .396 	9. 10. 11. 12. REB ## 1. 2. 3. 4. 5. 6. 7.	Maryland Miami Wake Forest Georgia Tech COUNDING MARGIN Team North Carolina Miami Duke Virginia Tech Clemson Florida State Maryland	16 16 16 16 16 16 16 16 16 16 16 16	120 116 115 96 0wn-0g 686-578 555-50* 629-588 549-519 559-544 573-559 569-564	316 301 297 235 297 235 46. 1 +3. 4 +2. 4 +0. 4 +0. 4 +0. 4 +0.	.338 .380 .385 .387 .409	9. 10. 11. 12. TUF ## 1. 2. 3. 4. 5. 6.	NC State Miami Wake Forest Boston College NOVER MARGIN Team Georgia Tech Maryland Virginia Duke North Carolina Clemson Virginia Tech	16 16 16 16 16 16 16 16 16 16 16	85 80 79 78 Own-Op 224-260 198-221 168-189 187-206 194-207 216-228 188-200	5.3 5.0 4.9 4.9	+2.25 +1.46 +1.37 +1.15 +0.87 +0.75
7. 3. 9. 10. 11. 12. 1. 2. 3. 4. 5.	Miami NC State Clemson Georgia Tech Virginia Wake Forest LD GOAL PCT DEFENSE Team Florida State Duke North Carolina Clemson Virginia Tech Miami Virginia Maryland	16 16 16 16 16 16 16 16 16 16 16 16 16 1	409 371 393 333 344 FGM 345 381 396 343 378 369 359 424	949 870 960 825 869 FGA 897 971 993 855 883 854 826 950	.431 .426 .409 .404 .396 	9. 10. 11. 12. REB ## 1. 2. 3. 4. 5. 6. 7. 8.	Maryland Miami Wake Forest Georgia Tech OUNDING MARGIN Team North Carolina Miami Duke Virginia Tech Clemson Florida State Maryland Georgia Tech	16 16 16 16 16 16 16 16 16 16 16 16 16	120 116 115 96 0wn-0g 686-578 555-50* 629-588 549-519 559-544 573-559 569-564 552-549	316 301 297 235 297 235 46. 1 +3. 4 +0. 4	.338 .380 .385 .387 .409	9. 10. 11. 12. TUF ## 1. 2. 3. 4. 5. 6.	NC State Miami Wake Forest Boston College NOVER MARGIN Team Georgia Tech Maryland Virginia Duke North Carolina Clemson Virginia Tech Florida State	16 16 16 16 16 16 16 16 16 16 16 16	85 80 79 78 Own-Op 224-260 198-221 168-189 187-206 194-207 216-228 188-200 236-234	5.3 5.0 4.9 4.9	+2.25 +1.44 +1.37 +1.19 +0.87 +0.75 +0.75 -0.12
7. 3. 9. 10. 11. 12. 5. 5. 7. 3.	Miami NC State Clemson Georgia Tech Virginia Wake Forest LD GOAL PCT DEFENSE Team Florida State Duke North Carolina Clemson Virginia Tech Miami Virginia Maryland Georgia Tech	16 16 16 16 16 16 16 16 16 16 16 16 16 1	409 371 393 333 344 FGM 345 381 396 343 378 369 359 424 359	949 870 960 825 869 FGA 897 971 993 855 883 854 826 950 796	.431 .426 .409 .404 .396 .385 .392 .399 .401 .428 .432 .435 .446 .451	9. 10. 11. 12. REB ## 1. 2. 3. 4. 5. 6. 7. 8. 9.	Maryland Miami Wake Forest Georgia Tech OUNDING MARGIN Team North Carolina Miami Duke Virginia Tech Clemson Florida State Maryland Georgia Tech Boston College	16 16 16 16 16 16 16 16 16 16 16 16 16	120 116 115 96 0wn-0p 686-578 555-50* 629-588 549-519 559-544 573-559 569-564 552-549 527-545	316 301 297 235 297 235 M +6. 1 +3. +2. +1. +0. +0. +0. +0. +0. +0. +0. +0	.338 .380 .385 .387 .409	9. 10. 11. 12. TUF ## 1. 2. 3. 4. 5. 6. 8. 9.	NC State Miami Wake Forest Boston College RNOVER MARGIN Team Georgia Tech Maryland Virginia Duke North Carolina Clemson Virginia Tech Florida State NC State	16 16 16 16 16 16 16 16 16 16 16 16 16	85 80 79 78 Own-Op 224-260 198-221 168-189 187-206 194-207 216-228 188-200 236-234 183-168	5.3 5.0 4.9 4.9	+2.25 +1.46 +1.35 +1.15 +0.86 +0.75 +0.75 -0.12 -0.94
7. 33. 10. 11. 12. 12. 13. 14. 53. 10.	Miami NC State Clemson Georgia Tech Virginia Wake Forest LD GOAL PCT DEFENSE Team Florida State Duke North Carolina Clemson Virginia Tech Miami Virginia Maryland Georgia Tech NC State	16 16 16 16 16 16 16 16 16 16 16 16 16 1	409 371 393 333 344 FGM 345 381 396 343 378 369 359 424 359 435	949 870 960 825 869 FGA 897 971 993 855 883 854 826 950 796 963	.431 .426 .409 .404 .396 .385 .392 .399 .401 .428 .432 .435 .446 .451	9. 10. 11. 12. REB ## 1. 2. 3. 4. 5. 6. 7. 8. 9. 10.	Maryland Miami Wake Forest Georgia Tech OUNDING MARGIN Team North Carolina Miami Duke Virginia Tech Clemson Florida State Maryland Georgia Tech Boston College NC State	16 16 16 16 16 16 16 16 16 16 16 16 16 1	120 116 115 96 0wn-0p 686-578 555-50 629-588 549-519 559-544 573-559 569-564 552-549 527-545 561-592	316 301 297 235 297 235 4 +6. 1 +3. 4 +2. 4 +1. 4 +0. 4 +0. 4 +0. 4 -6. 4 -1.1 1 -1.9	.338 .380 .385 .387 .409	9. 10. 11. 12. TUF ## 1. 2. 3. 4. 5. 6. 8. 9. 10.	NC State Miami Wake Forest Boston College RNOVER MARGIN Team Georgia Tech Maryland Virginia Duke North Carolina Clemson Virginia Tech Florida State NC State Boston College	16 16 16 16 16 16 16 16 16 16 16 16 16 1	85 80 79 78 Own-Op 224-260 198-221 168-189 187-206 194-207 216-228 188-200 236-234 183-168 177-158	5.3 5.0 4.9 4.9	+2.25 +1.44 +1.35 +1.15 +0.85 +0.75 +0.75 -0.12 -0.94 -1.19
7. 8. 9. 11. 12. FIEL ## 1. 2. 3. 4. 5. 6. 10. 11.	Miami NC State Clemson Georgia Tech Virginia Wake Forest LD GOAL PCT DEFENSE Team Florida State Duke North Carolina Clemson Virginia Tech Miami Virginia Maryland Georgia Tech	16 16 16 16 16 16 16 16 16 16 16 16 16 1	409 371 393 333 344 FGM 345 381 396 343 378 369 359 424 359	949 870 960 825 869 FGA 897 971 993 855 883 854 826 950 796	.431 .426 .409 .404 .396 .385 .392 .399 .401 .428 .432 .435 .446 .451	9. 10. 11. 12. REB ## 1. 2. 3. 4. 5. 6. 7. 8. 9. 10. 11.	Maryland Miami Wake Forest Georgia Tech OUNDING MARGIN Team North Carolina Miami Duke Virginia Tech Clemson Florida State Maryland Georgia Tech Boston College	16 16 16 16 16 16 16 16 16 16 16 16 16	120 116 115 96 0wn-0p 686-578 555-50* 629-588 549-519 559-544 573-559 569-564 552-549 527-545	316 301 297 235 297 235 4 +6. 1 +3. 4 +2. 4 +1. 4 +0. 4 +0. 4 +0. 4 -1.1 4 -1. 4 -1.	.338 .380 .385 .387 .409	9. 10. 11. 12. TUF ## 1. 2. 3. 4. 5. 6. 8. 9. 10. 11.	NC State Miami Wake Forest Boston College RNOVER MARGIN Team Georgia Tech Maryland Virginia Duke North Carolina Clemson Virginia Tech Florida State NC State	16 16 16 16 16 16 16 16 16 16 16 16 16	85 80 79 78 Own-Op 224-260 198-221 168-189 187-206 194-207 216-228 188-200 236-234 183-168	5.3 5.0 4.9 4.9	+2.25 +1.46 +1.35 +1.15 +0.86 +0.75 +0.75 -0.12 -0.94

Miami in the ACC - Single-Season Leaders (ACC only)

						Jg. G. G. G.					4415 (7144		
SCOI	RING				I FRE	E THROW PCT (Min. 40 attem	ots)			I 3-P1	FIELD GOALS ATTEMPTED		
##	Player (Season)	G	Pts	Avg	##	Player (Season)	G	FTM-FT	Pct	##	Player (Season)	3FGA	
1.	Jack McClinton (2008-09)	16	348	21.8	1.	Jack McClinton (2007-08)	16	57-62	.919	1.	Jack McClinton (2007-08)	125	
1. 2.	Guillermo Diaz (2004-05)	16	340 331	20.7	2.	Jack McClinton (2006-07)	16	44-49	.898	2.	Jack McClinton (2008-09)	117	
					3.	Jack McClinton (2008-09)	16	69-77	.896	1			
3.	Jack McClinton (2007-08)	16	300	18.8		, ,				3.	Jack McClinton (2006-07)	115	
4.	Guillermo Diaz (2005-06)	16	298	18.6	4.	Brian Asbury (2006-07)	16	39-45	.867	4.	Robert Hite (2005-06)	111	
5.	Robert Hite (2005-06)	16	279	17.4	5.	Robert Hite (2004-05)	16	43-50	.860	5.	Guillermo Diaz (2005-06)	109	
6.	Jack McClinton (2006-07)	16	250	15.6	6.	Lance Hurdle (2007-08)	16	54-63	.857	6.	Adrian Thomas (2010-11)	108	
7.	Robert Hite (2004-05)	16	245	15.3		William Frisby (2004-05)	16	36-42	.857	7.	Malcolm Grant (2010-11)	103	
8.	Malcolm Grant (2010-11)	16	223	13.9	<u>8.</u>	Durand Scott (2010-11)	16	54-64	<u>.844</u>	8.	Guillermo Diaz (2004-05)	100	
9.	Durand Scott (2010-11)	16	209	13.1	9.	Brian Asbury (2007-08)	16	37-45	.822	9.	Robert Hite (2004-05)	87	
10.	Reggie Johnson (2010-11)	16	202	12.6	<u>10.</u>	Reggie Johnson (2009-10)	16	44-54	.815	10.	Anthony Harris (2004-05)	80	
10.	neggie Joillison (2010-11)	10	202	12.0						10.	Anthony nams (2004-03)	00	
REB	OUNDING					E THROWS MADE				ASS	ISTS		
##	Player (Season)	G	Reb	Avg	##_	Player (Season)	FTM			##	Player (season)	Ast	Αv
1.	Reggie Johnson (2010-11)	16	159	9.9	1.	Jack McClinton (2008-09)	69			1.	Anthony Harris (2004-05)	74	4.6
2.	Dwayne Collins (2006-07)	16	117	7.3	2.	Guillermo Diaz (2004-05)	66			2.	Anthony Harris (2005-06)	59	3.7
z. 3.	William Frisby (2004-05)	16	110	6.9	3.	Guillermo Diaz (2005-06)	60			3.	Malcolm Grant (2009-10)	56	3.
).	•				4.	Jack McClinton (2007-08)	57			. —			
	Anthony King (2004-05)	16	110	6.9	<u>5.</u>	Durand Scott (2010-11)	<u>54</u>			4.	Anthony Harris (2006-07)	54	3.4
	Dwayne Collins (2007-08)	16	110	6.9	1	Lance Hurdle (2007-08)	54			<u>5.</u>	Durand Scott (2010-11)	47	2.
	Anthony King (2007-08)	16	110	6.9	<u>7.</u>	Reggie Johnson (2010-11)	46			6.	Jack McClinton (2008-09)	45	2.8
7.	Dwayne Collins (2009-10)	15	100	6.7		Dwayne Collins (2009-10)	46			7.	Guillermo Diaz (2005-06)	44	2.8
	Dwayne Collins (2008-09)	15	100	6.7	9.	Durand Scott (2009-10)	45			8.	Lance Hurdle (2008-09)	43	2.7
9.	Jimmy Graham (2008-09)	16	102	6.4	10.		44			9.	Malcolm Grant (2010-11)	41	2.
10.	Brian Asbury (2006-07)	16	100	6.3	'0.	Reggie Johnson (2009-10)	44			10.	Denis Clemente (2006-07)	37	2.6
٠.	bliali risbally (2000 07)	10	100	0.5		neggie Johnson (2007 10)				'*	Demis ciemente (2000 07)	3,	
FIEL	D GOAL PCT (Min. 100 attemp	ots)			FRE	E THROWS ATTEMPTED				BLO	CKED SHOTS		
##	Player (Season)	G	FGM-FG	A Pct	##	Player (Season)	FTA			##	Player (season)	Blk	Αv
۱.	Dwayne Collins (2009-10)	15	61-103	.592	1.	Guillermo Diaz (2004-05)	95			1.	Anthony King (2004-05)	46	2.9
2.	Reggie Johnson (2010-11)	16	78-132	.591	2.	Jack McClinton (2008-09)	77			2.	Reggie Johnson (2010-11)	22	1.4
3.	Dwayne Colins (2007-08)	16	65-114	.570		Dwayne Collins (2008-09)	77				Anthony King (2005-06)	22	1.4
,. Į.	Dwayne Collins (2006-07)	16	58-113	.513	4.	Guillermo Diaz (2005-06)	76			4.	Anthony King (2007-08)	21	1.3
					"	Dwayne Collins (2009-10)	76			4.			
5.	Brian Asbury (2008-09)	16	57-118	.483	6.	Reggie Johnson (2010-11)	72			_	Jimmy Graham (2008-09)	21	1.3
ó.	Durand Scott (2009-10)	16	64-136	.471		Durand Scott (2009-10)	68			6.	Dwayne Collins (2009-10)	20	1.3
7 .	Guillermo Diaz (2004-05)	16	113-248	.456	7.					7.	Dwayne Collins (2007-08)	16	1.0
3.	Jack McClinton (2008-09)	16	113-254	.445	8.	Dwayne Collins (2006-07)	65			8.	Julian Gamble (2010-11)	15	0.9
9.	Brian Asbury (2006-07)	16	68-154	.442	9.	Durand Scott (2010-11)	64				Gary Hamilton (2005-06)	15	0.9
0.	Robert Hite (2005-06)	16	97-220	.441	10.	Lance Hurdle (2007-08)	63				Jimmy Graham (2007-08)	15	0.9
					3-P	OINT FG PCT (Min. 30 attempt	·s)						
	D GOALS MADE				##	Player (Season)	G	3FGM-A	Pct	STE			_
#	Player (Season)	FGM			1.	Jack McClinton (2008-09)	16	53-117	.445	##_	Player (season)	Stl	Αv
١.	Jack McClinton (2008-09)	113			2.	Robert Hite (2005-06)	16	47-111	.423	1.	Guillermo Diaz (2004-05)	34	2.1
	Guillermo Diaz (2004-05)	113			1	Malcolm Grant (2010-11)	16	43-103	.417	2.	Robert Hite (2004-05)	25	1.6
3.	Guillermo Diaz (2005-06)	100			4.	Lance Hurdle (2007-08)	16	16-39	.410	3.	Brian Asbury (2006-07)	24	1.5
4.	Robert Hite (2005-06)	97				Jack McClinton (2007-08)				4.	Gary Hamilton (2005-06)	23	1.4
	Jack McClinton (2007-08)	96			5.		16	51-125	.408	1	Guillermo Diaz (2005-06)	23	1.4
	Robert Hite (2004-05)	88			6.	Jack McClinton (2006-07)	16	46-115	.400	۱,	Reggie Johnson (2010-11)	23 22	1.
ó.					7.	Adrian Thomas (2008-09)	16	29-73	.397	6.			
7.	Jack McClinton (2006-07)	80			8.	Malcolm Grant (2009-10)	16	29-74	.392	7.	Robert Hite (2005-06)	21	1.3
3	Reggie Johnson (2010-11)	<u>78</u>			9.	Guillermo Diaz (2004-05)	16	39-100	.390	8.	Durand Scott (2009-10)	20	1.3
9.	Anthony Harris (2004-05)	74			1	Lance Hurdle (2008-09)	16	16-41	.390	9.	Keaton Copeland (2006-07)	19	1.3
0.	Malcolm Grant (2010-11)	<u>73</u>								10.	Brian Asbury (2008-09)	16	1.0
						OINT FIELD GOALS MADE					HTTC DI AVED		
					##_	Player (Season)	3FGM				UTES PLAYED Player (season)	min	
					1.	Jack McClinton (2008-09)	53 51			1. ##_	Guillermo Diaz (2005-06)	584	
					2.	Jack McClinton (2007-08)	51			2.	Robert Hite (2005-06)	564	
					3.	Robert Hite (2005-06)	47						
					4.	Jack McClinton (2006-07)	46			3.	Durand Scott (2010-11)	562	
					<u>5.</u>	Malcolm Grant (2010-11)	43			١,	Guillermo Diaz (2004-05)	562	
					6.	Adrian Thomas (2010-11)	41			5.	Jack McClinton (2008-09)	560	
					7.	Guillermo Diaz (2004-05)	39			6.	Jack McClinton (2007-08)	552	
					8.	Guillermo Diaz (2005-06)	38			7.	Robert Hite (2004-05)	540	
					9.	Adrian Thomas (2008-09)	29			8.	Malcolm Grant (2010-11)	533	
					1	Adrian Thomas (2009-10)	29			9.	Jack McClinton (2006-07)	512	
					1	Malcalm Crant (2000-10)	20			10.	Brian Asbury (2006-07)	511	

Malcolm Grant (2009-10)

Miami in the ACC - Career Leaders

ayer (Seasons) illermo Diaz (2004-06) ik McClinton (2006-09) bert Hite (2004-06) thony Harris (2004-07) vayne Collins (2006-10) nce Hurdle (2007-09) mes Dews (2006-10) an Asbury (2005-09) nis Clemente (2005-07) thony King (2004-08) NDING ayer (Seasons) vayne Collins (2006-10) thony King (2004-08) bert Hite (2004-06) ry Hamilton (2004-06) ry Hamilton (2004-06) ry Hamilton (2006-09) an Asbury (2005-09) allermo Diaz (2004-07) idoAL PCT (Min. 1.5 fgm/sayer (Seasons) vayne Collins (2006-10) thony King (2004-08) symond Hicks (2004-08) rymond Hicks (2004-08) rymond Hicks (2004-08) rymy Graham (2005-09) illermo Diaz (2004-08) rymy Graham (2005-09) illermo Diaz (2004-08) rymy Graham (2005-09) illermo Diaz (2004-06) an Asbury (2005-09)	Pts 629 888 524 560 613 259 495 481 231 337 Reb 427 319 165 165 253 259 114 128 163 124 Jame) FGM-FGA 236-429 131-255 90-190 84-178 213-491 168-395	Avg 19.7 18.7 16.4 11.7 9.9 8.1 7.9 7.5 7.2 6.9 Avg 6.9 6.5 5.2 4.5 4.0 3.6 2.3 2.6 2.6 Pct .550 .514 .474 .472 .434	## 1. 2. 3. 4. 5. 6. 7. 8. 10. 3-P ## 1. 2. 2. 4.	Malcolm Grant (200) EE THROWS ATTEMPTE Player (Season) Dwayne Collins (2006- Jack McClinton (2006- Guillermo Diaz (2004-0 Brian Asbury (2005-09 Durand Scott (2009- Anthony Harris (2004-0 Robert Hite (2004-06) Lance Hurdle (2007-09 James Dews (2006-10) OINT FG PCT (Min. 70 Player (Seasons) Jack McClinton (2006- Malcolm Grant (2006-06) Adrian Thomas (2005-07)
ck McClinton (2006-09) bert Hite (2004-06) thony Harris (2004-07) vayne Collins (2006-10) nce Hurdle (2007-09) mes Dews (2006-10) an Asbury (2005-09) nis Clemente (2005-07) thony King (2004-08) NDING ayer (Seasons) vayne Collins (2006-10) thony King (2004-08) bert Hite (2004-06) ry Hamilton (2004-06) ry Hamilton (2004-06) in Asbury (2005-09) an Asbury (2005-09) illermo Diaz (2004-06) thony Harris (2004-07) iOAL PCT (Min. 1.5 fgm/sayer (Seasons) vayne Collins (2006-10) thony King (2004-08) bymond Hicks (2004-08) tymond Hicks (2004-08) tymond Hicks (2004-06)	888 524 560 613 259 495 481 231 337 Reb 427 319 165 165 253 259 114 128 163 124 pame) FGM-FGA 236-429 131-255 90-190 84-178 213-491	18.7 16.4 11.7 9.9 8.1 7.9 7.5 7.2 6.9 6.5 5.2 4.5 4.0 3.6 2.3 2.6 2.6 2.6 2.5 2.6 2.6	2. 3. 4. 5. 6. 7. 8. 9. 10. 11. 2. 3. 4. 5. 6. 7. 8. 10. 3-P ## 1. 2. 4.	Dwayne Collins (2006-Guillermo Diaz (2004-Guillermo Diaz (2006-Guillermo Diaz (2006-Guillermo Diaz (2006-Guillermo Diaz (2004-Guillermo Diaz (2006-Guillermo Diaz (2006-Guillermo Guillermo Diaz (2006-Guillermo Diaz
bert Hite (2004-06) thony Harris (2004-07) vayne Collins (2006-10) nce Hurdle (2007-09) mes Dews (2006-10) an Asbury (2005-09) nis Clemente (2005-07) thony King (2004-08) NDING ayer (Seasons) vayne Collins (2006-10) thony King (2004-08) bert Hite (2004-06) my Graham (2005-09) an Asbury (2005-09) an Asbury (2005-09) illermo Diaz (2004-06) thony Harris (2004-07) thony Harris (2004-07) thony Harris (2004-07) thony King (2004-08) thony Gessons) vayne Collins (2006-10) thony King (2004-08) thony King (2004-08) thony King (2004-08) thony Graham (2005-09) illermo Diaz (2004-06)	524 560 613 259 495 481 231 337 Reb 427 319 165 165 253 259 114 128 163 124 yame) FGM-FGA 236-429 131-255 90-190 84-178 213-491	16.4 11.7 9.9 8.1 7.9 7.5 7.2 6.9 6.5 5.2 4.5 4.0 3.6 2.3 2.6 2.6 Pct .550 .514 .474 .472	3. 4. 5. 6. 7. 8. 9. 10. 11. FRIE ## 1. 2. 3. 4. 5. 6. 7. 8. 10. 3-P ## 1. 2. 4.	Guillermo Diaz (2004-08 Prian Asbury (2005-09 Durand Scott (2009-08 Anthony Harris (2004-06) Lance Hurdle (2007-05 Anthony King (2004-06) James Dews (2006-10) Malcolm Grant (2006-16 Guillermo Diaz (2004-08 Hacolm Grant (2009-08 Anthony Harris (2004-08 Anthony Hing (2004-08 Cultural Scott (2009-08 Cultural Scott (2009-08 Cultural Scott (2009-08 Cultural Scott (2009-09 James Dews (2006-10) Jack McClinton (2006-10) Jack McClinton (2006-10) Lance Hurdle (2007-09 Adrian Thomas (2005-09 Adrian Thomas (2005-09 Anthony Horas (2005-09 Adrian Thomas (2005-09 Anthonas (2005-09
bert Hite (2004-06) thony Harris (2004-07) vayne Collins (2006-10) nce Hurdle (2007-09) mes Dews (2006-10) an Asbury (2005-09) nis Clemente (2005-07) thony King (2004-08) NDING ayer (Seasons) vayne Collins (2006-10) thony King (2004-08) bert Hite (2004-06) my Graham (2005-09) an Asbury (2005-09) an Asbury (2005-09) illermo Diaz (2004-06) thony Harris (2004-07) thony Harris (2004-07) thony Harris (2004-07) thony King (2004-08) thony Gessons) vayne Collins (2006-10) thony King (2004-08) thony King (2004-08) thony King (2004-08) thony Graham (2005-09) illermo Diaz (2004-06)	560 613 259 495 481 231 337 Reb 427 319 165 165 253 259 114 128 163 124 game) FGM-FGA 236-429 131-255 90-190 84-178 213-491	11.7 9.9 8.1 7.9 7.5 7.2 6.9 6.9 6.5 5.2 4.5 4.0 3.6 2.3 2.6 2.6 2.6 Pct .550 .514 .474 .472 .434	4. 5. 6. 7. 8. 9. 10. 11. 2. 3. 4. 5. 6. 7. 8. 10. 3-P ## 1. 2. 4.	Guillermo Diaz (2004-08 Prian Asbury (2005-09 Durand Scott (2009-08 Anthony Harris (2004-06) Lance Hurdle (2007-05 Anthony King (2004-06) James Dews (2006-10) Malcolm Grant (2006-16 Guillermo Diaz (2004-08 Hacolm Grant (2009-08 Anthony Harris (2004-08 Anthony Hing (2004-08 Cultural Scott (2009-08 Cultural Scott (2009-08 Cultural Scott (2009-08 Cultural Scott (2009-09 James Dews (2006-10) Jack McClinton (2006-10) Jack McClinton (2006-10) Lance Hurdle (2007-09 Adrian Thomas (2005-09 Adrian Thomas (2005-09 Anthony Horas (2005-09 Adrian Thomas (2005-09 Anthonas (2005-09
thony Harris (2004-07) vayne Collins (2006-10) nce Hurdle (2007-09) mes Dews (2006-10) an Asbury (2005-09) nis Clemente (2005-07) thony King (2004-08) NDING ayer (Seasons) vayne Collins (2006-10) thony King (2004-06) thry Hamilton (2004-06) my Graham (2005-09) an Asbury (2005-09) an Asbury (2006-09) mes Dews (2006-10) thony Harris (2004-07) idea (2004-07) idea (2004-07) idea (2004-08) idea (2004-06)	560 613 259 495 481 231 337 Reb 427 319 165 165 253 259 114 128 163 124 game) FGM-FGA 236-429 131-255 90-190 84-178 213-491	11.7 9.9 8.1 7.9 7.5 7.2 6.9 6.9 6.5 5.2 4.5 4.0 3.6 2.3 2.6 2.6 2.6 Pct .550 .514 .474 .472 .434	4. 5. 6. 7. 8. 9. 10. 11. 2. 3. 4. 5. 6. 7. 8. 10. 3-P ## 1. 2. 4.	Brian Asbury (2005-09 Durand Scott (2009- Anthony Harris (2004- Robert Hite (2004-06) Lance Hurdle (2007-05 Anthony King (2004-0 James Dews (2006-10) Malcolm Grant (2006-10) EE THROWS ATTEMPTE Player (Season) Dwayne Collins (2006-10) Jack McClinton (2006-10) Guillermo Diaz (2004-10) Brian Asbury (2005-09) Durand Scott (2009-10) Anthony Harris (2004-06) Lance Hurdle (2007-05) James Dews (2006-10) POINT FG PCT (Min. 70 Player (Seasons) Jack McClinton (2006-10) Lance Hurdle (2007-05 Adrian Thomas (2005-05 Adrian Thomas (2005-06)
rayne Collins (2006-10) nce Hurdle (2007-09) mes Dews (2006-10) an Asbury (2005-09) nis Clemente (2005-07) thony King (2004-08) NDING ayer (Seasons) rayne Collins (2006-10) thony King (2004-08) bert Hite (2004-06) rry Hamilton (2004-06) rry Hamilton (2005-09) an Asbury (2005-09) illermo Diaz (2004-06) thony Harris (2004-07) thony Harris (2004-07) thony Harris (2004-07) thony King (2004-08) thony Graham (2005-09) illermo Diaz (2004-06)	613 259 495 481 231 337 Reb 427 319 165 165 253 259 114 128 163 124 Jame) FGM-FGA 236-429 131-255 90-190 84-178 213-491	9.9 8.1 7.9 7.5 7.2 6.9 6.9 6.5 5.2 4.5 4.0 3.6 2.3 2.6 2.6 Pct .550 .514 .474	5. 6. 7. 8. 9. 10. 11. FRE ## 1. 2. 3. 4. 5. 6. 7. 8. 10. 3-P ## 1. 2. 4.	Anthony Harris (2004- Robert Hite (2004-06) Lance Hurdle (2007-05) Anthony King (2004-0 James Dews (2006-10) Malcolm Grant (200 EE THROWS ATTEMPTE Player (Season) Dwayne Collins (2006- Guillermo Diaz (2004-0 Brian Asbury (2005-05) Durand Scott (2009-05) Anthony Harris (2004-0 Anthony King (2004-0 Anthony King (2004-0 Lance Hurdle (2007-05) James Dews (2006-10) FOINT FG PCT (Min. 70 Player (Seasons) Jack McClinton (2006- Malcolm Grant (2006-04) Lance Hurdle (2007-05) Adrian Thomas (2005-05)
nce Hurdle (2007-09) mes Dews (2006-10) an Asbury (2005-09) nis Clemente (2005-07) thony King (2004-08) NDING ayer (Seasons) vayne Collins (2006-10) thony King (2004-08) bert Hite (2004-06) my Graham (2005-09) an Asbury (2005-09) illermo Diaz (2004-06) thony Harris (2004-07) thony Harris (2004-07) thony Harris (2004-07) thony King (2004-08) yayne Collins (2006-10) thony King (2004-08) yayne Collins (2004-08) ymond Hicks (2004-08) my Graham (2005-09) illermo Diaz (2004-06)	259 495 481 231 337 Reb 427 319 165 165 253 259 114 128 163 124 Jame) FGM-FGA 236-429 131-255 90-190 84-178 213-491	8.1 7.9 7.5 7.2 6.9 6.9 6.5 5.2 4.5 4.0 3.6 2.3 2.6 2.6 Pct .550 .514 .474	6. 7. 8. 9. 10. 11. 11. 2. 3. 4. 5. 6. 7. 8. 10. 3-P ## 1. 2. 2. 4.	Anthony Harris (2004–Robert Hite (2004–06) Lance Hurdle (2007–05) Anthony King (2004–0 James Dews (2006–10) Malcolm Grant (2006–10) EE THROWS ATTEMPTE Player (Season) Dwayne Collins (2006–10) Jack McClinton (2006–10) Guillermo Diaz (2004–10) Brian Asbury (2005–09) Durand Scott (2009–10) Anthony Harris (2004–0) Lance Hurdle (2007–05) James Dews (2006–10) POINT FG PCT (Min. 70 Player (Seasons) Jack McClinton (2006–10) Lance Hurdle (2007–05) Adrian Thomas (2005–06) Adrian Thomas (2005–07)
mes Dews (2006-10) an Asbury (2005-09) nis Clemente (2005-07) thony King (2004-08) NDING ayer (Seasons) rayne Collins (2006-10) thony King (2004-08) bert Hite (2004-06) rry Hamilton (2005-09) an Asbury (2005-09) an Asbury (2005-09) illermo Diaz (2004-06) thony Harris (2004-07) iOAL PCT (Min. 1.5 fgm/sayer (Seasons) rayne Collins (2006-10) thony King (2004-08) thony King (2004-08) thony Graham (2005-09) illermo Diaz (2004-08) thony Graham (2005-09) illermo Diaz (2004-08) thony Graham (2005-09) illermo Diaz (2004-06)	495 481 231 337 Reb 427 319 165 165 253 259 114 128 163 124 Jame) FGM-FGA 236-429 131-255 90-190 84-178 213-491	7.9 7.5 7.2 6.9 6.9 6.5 5.2 4.5 4.0 3.6 2.3 2.6 2.6 Pct .550 .514 .474 .472 .434	7. 8. 9. 10. 11. FRE ## 1. 2. 3. 4. 5. 6. 7. 8. 10. 3-P ## 1. 2. 4.	Robert Hite (2004-06) Lance Hurdle (2007-05) Anthony King (2004-06) James Dews (2006-10) Malcolm Grant (2006-10) Malcolm Grant (2006-10) Dwayne Collins (2006-10) Jack McClinton (2006-10) Guillermo Diaz (2004-10) Brian Asbury (2005-09) Durand Scott (2009-10) Anthony Harris (2004-06) Lance Hurdle (2007-05) James Dews (2006-10) POINT FG PCT (Min. 70 Player (Seasons) Jack McClinton (2006-10) Lance Hurdle (2007-05) Adrian Thomas (2005-06) Adrian Thomas (2005-07) Anthony Grant (2006-10) Lance Hurdle (2007-05) Adrian Thomas (2005-07)
an Asbury (2005-09) nis Clemente (2005-07) thony King (2004-08) NDING Exper (Seasons) Vayne Collins (2006-10) thony King (2004-08) bert Hite (2004-06) rry Hamilton (2005-09) an Asbury (2005-09) aillermo Diaz (2004-06) the McClinton (2006-09) thony Harris (2004-07) iOAL PCT (Min. 1.5 fgm/sayer (Seasons) Vayne Collins (2006-10) thony King (2004-08) tymond Hicks (2004-08) tymond Hicks (2004-08) tymond Hicks (2004-06)	481 231 337 Reb 427 319 165 165 253 259 114 128 163 124 Jame) FGM-FGA 236-429 131-255 90-190 84-178 213-491	7.5 7.2 6.9 Avg 6.9 6.5 5.2 4.5 4.0 3.6 2.3 2.6 2.6 Pct .550 .514 .474 .472 .434	8. 9. 10. 11. FRE ## 1. 2. 3. 4. 5. 6. 7. 8. 10. 3-P ## 1. 2. 4.	Lance Hurdle (2007-05 Anthony King (2004-0) James Dews (2006-10) Malcolm Grant (2009-10) Malcolm Grant (2009-10) EE THROWS ATTEMPTE Player (Season) Dwayne Collins (2006-10) Jack McClinton (2006-10) Guillermo Diaz (2004-0) Brian Asbury (2005-09) Durand Scott (2009-10) Anthony Harris (2004-0) Anthony King (2004-0) Lance Hurdle (2007-05) James Dews (2006-10) OINT FG PCT (Min. 70 Player (Seasons) Jack McClinton (2006-10) Lance Hurdle (2007-05) Adrian Thomas (2005-10)
nis Clemente (2005-07) thony King (2004-08) NDING Exper (Seasons) Vayne Collins (2006-10) thony King (2004-08) bert Hite (2004-06) rry Hamilton (2005-09) an Asbury (2005-09) aillermo Diaz (2004-06) the McClinton (2006-09) mes Dews (2006-10) thony Harris (2004-07) (2004-08) (2004-08) (2004-08) (2004-08) (2004-08) (2004-06) (2004-06) (2004-06) (2004-06)	231 337 Reb 427 319 165 165 253 259 114 128 163 124 Jame) FGM-FGA 236-429 131-255 90-190 84-178 213-491	7.2 6.9 6.9 6.5 5.2 4.5 4.0 3.6 2.3 2.6 2.6 2.5 5.1 4.0 3.6 2.3 2.6 2.6	9. 10. 11. FRE ## 1. 2. 3. 4. 5. 6. 7. 8. 10. 3-P ## 1. 2. 4.	Anthony King (2004–0) James Dews (2006–10) Malcolm Grant (2009) EE THROWS ATTEMPTE Player (Season) Dwayne Collins (2006–10) Jack McClinton (2006–10) Brian Asbury (2005–09) Durand Scott (2009–10) Anthony Harris (2004–10) Anthony King (2004–10) Lance Hurdle (2007–09) James Dews (2006–10) OINT FG PCT (Min. 70 Player (Seasons) Jack McClinton (2006–10) Lance Hurdle (2007–09) Adrian Thomas (2005–10) Adrian Thomas (2005–10)
hthony King (2004-08) NDING Ayer (Seasons) Vayne Collins (2006-10) thony King (2004-08) bert Hite (2004-06) rry Hamilton (2005-09) an Asbury (2005-09) illermo Diaz (2004-06) the McClinton (2006-09) thony Harris (2004-07) iOAL PCT (Min. 1.5 fgm/sayer (Seasons) vayne Collins (2006-10) thony King (2004-08) tymond Hicks (2004-08) tymond Hicks (2004-08) tymy Graham (2005-09) illermo Diaz (2004-06)	Reb 427 319 165 165 253 259 114 128 163 124 Jame) FGM-FGA 236-429 131-255 90-190 84-178 213-491	6.9 6.9 6.5 5.2 5.2 4.5 4.0 3.6 2.3 2.6 2.6 Pct .550 .514 .474 .472 .434	10. 11. FRI ## 1. 2. 3. 4. 5. 6. 7. 8. 10. 3-P ## 1. 2. 2. 4.	James Dews (2006-10) Malcolm Grant (200) EE THROWS ATTEMPTE Player (Season) Dwayne Collins (2006-10) Jack McClinton (2006-10) Brian Asbury (2005-09) Durand Scott (2009-10) Anthony Harris (2004-10) Anthony King (2004-0) Lance Hurdle (2007-05) James Dews (2006-10) OINT FG PCT (Min. 70 Player (Seasons) Jack McClinton (2006-10) Lance Hurdle (2007-05) Adrian Thomas (2005-10)
NDING Ayer (Seasons) Ivayne Collins (2006-10) Ithony King (2004-08) Ibert Hite (2004-06) Inny Graham (2005-09) Inny Graham (2005-09) Illermo Diaz (2004-06) Ithony Harris (2004-07) Ithony Harris (2004-07) Ithony King (2004-08) Ithony Graham (2005-09) Ithony King (2004-08) Ithony Graham (2005-09) Ithony Graham (2005-09) Ithony Graham (2005-09) Illermo Diaz (2004-06)	Reb 427 319 165 165 253 259 114 128 163 124 game) FGM-FGA 236-429 131-255 90-190 84-178 213-491	Avg 6.9 6.5 5.2 5.2 4.5 4.0 3.6 2.3 2.6 2.6 Pct .550 .514 .474 .472 .434	## 1. 2. 3. 4. 5. 6. 7. 8. 10. 3-P ## 1. 2. 2. 4.	ETHROWS ATTEMPTE Player (Season) Dwayne Collins (2006- Jack McClinton (2006- Guillermo Diaz (2004-0 Brian Asbury (2005-09 Durand Scott (2009- Anthony Harris (2004-0 Robert Hite (2004-06) Lance Hurdle (2007-09 James Dews (2006-10) OINT FG PCT (Min. 70 Player (Seasons) Jack McClinton (2006- Malcolm Grant (2006-06) Lance Hurdle (2007-09 Adrian Thomas (2005-09)
ayer (Seasons) vayne Collins (2006-10) thony King (2004-08) bert Hite (2004-06) ry Hamilton (2005-09) an Asbury (2005-09) illermo Diaz (2004-06) the McClinton (2006-09) the Dews (2006-10) thony Harris (2004-07) iOAL PCT (Min. 1.5 fgm/sayer (Seasons) vayne Collins (2006-10) thony King (2004-08) tymond Hicks (2004-08) tymond Hicks (2004-08) tymy Graham (2005-09) illermo Diaz (2004-06)	427 319 165 165 253 259 114 128 163 124 game) FGM-FGA 236-429 131-255 90-190 84-178 213-491	6.9 6.5 5.2 5.2 4.5 4.0 3.6 2.3 2.6 2.6 2.6 .550 .514 .474 .472	FRI ## 1. 2. 3. 4. 5. 6. 7. 8. 10. 3-P ## 1. 2. 2. 4.	ETHROWS ATTEMPTE Player (Season) Dwayne Collins (2006- Jack McClinton (2006- Guillermo Diaz (2004- Brian Asbury (2005-09 Durand Scott (2009- Anthony Harris (2004- Anthony King (2004-0 Robert Hite (2004-06) Lance Hurdle (2007-09 James Dews (2006-10) OINT FG PCT (Min. 70 Player (Seasons) Jack McClinton (2006- Malcolm Grant (200 Adrian Thomas (2005-
ayer (Seasons) vayne Collins (2006-10) thony King (2004-08) bert Hite (2004-06) ry Hamilton (2005-09) an Asbury (2005-09) illermo Diaz (2004-06) the McClinton (2006-09) the Dews (2006-10) thony Harris (2004-07) iOAL PCT (Min. 1.5 fgm/sayer (Seasons) vayne Collins (2006-10) thony King (2004-08) tymond Hicks (2004-08) tymond Hicks (2004-08) tymy Graham (2005-09) illermo Diaz (2004-06)	427 319 165 165 253 259 114 128 163 124 game) FGM-FGA 236-429 131-255 90-190 84-178 213-491	6.9 6.5 5.2 5.2 4.5 4.0 3.6 2.3 2.6 2.6 2.6 .550 .514 .474 .472	## 1. 2. 3. 4. 5. 6. 7. 8. 10. 3-P ## 1. 2. 2. 4.	Player (Season) Dwayne Collins (2006- Jack McClinton (2006- Guillermo Diaz (2004- Brian Asbury (2005-09 Durand Scott (2009- Anthony Harris (2004- Anthony King (2004-0 Robert Hite (2004-06) Lance Hurdle (2007-09 James Dews (2006-10) OINT FG PCT (Min. 70 Player (Seasons) Jack McClinton (2006- Malcolm Grant (2006- Adrian Thomas (2005-
thony King (2004-08) bert Hite (2004-06) rry Hamilton (2004-06) rny Graham (2005-09) an Asbury (2005-09) illermo Diaz (2004-06) ck McClinton (2006-09) thony Harris (2004-07) iOAL PCT (Min. 1.5 fgm/gayer (Seasons) vayne Collins (2006-10) thony King (2004-08) tymond Hicks (2004-08) tymy Graham (2005-09) illermo Diaz (2004-06)	319 165 165 253 259 114 128 163 124 game) FGM-FGA 236-429 131-255 90-190 84-178 213-491	6.5 5.2 5.2 4.5 4.0 3.6 2.3 2.6 2.6 2.6 .550 .514 .474 .472	1. 2. 3. 4. 5. 6. 7. 8. 10. 3-P ## 1. 2. 4.	Dwayne Collins (2006- Jack McClinton (2006- Guillermo Diaz (2004- Brian Asbury (2005-09- Durand Scott (2009- Anthony Harris (2004- Anthony King (2004-08- Robert Hite (2004-06)- Lance Hurdle (2007-09- James Dews (2006-10)- OINT FG PCT (Min. 70- Player (Seasons)- Jack McClinton (2006- Malcolm Grant (2006- Adrian Thomas (2005-
thony King (2004-08) bert Hite (2004-06) rry Hamilton (2004-06) rny Graham (2005-09) an Asbury (2005-09) illermo Diaz (2004-06) ck McClinton (2006-09) thony Harris (2004-07) iOAL PCT (Min. 1.5 fgm/gayer (Seasons) vayne Collins (2006-10) thony King (2004-08) tymond Hicks (2004-08) tymy Graham (2005-09) illermo Diaz (2004-06)	165 165 253 259 114 128 163 124 game) FGM-FGA 236-429 131-255 90-190 84-178 213-491	5.2 5.2 4.5 4.0 3.6 2.3 2.6 2.6 2.6 .550 .514 .474 .472	2. 3. 4. 5. 6. 7. 8. 10. 3-P ## 1. 2. 4.	Dwayne Collins (2006- Jack McClinton (2006- Guillermo Diaz (2004- Brian Asbury (2005-09- Durand Scott (2009- Anthony Harris (2004- Anthony King (2004-08- Robert Hite (2004-06)- Lance Hurdle (2007-09- James Dews (2006-10)- OINT FG PCT (Min. 70- Player (Seasons)- Jack McClinton (2006- Malcolm Grant (2006- Adrian Thomas (2005-
bert Hite (2004-06) rry Hamilton (2004-06) rry Hamilton (2005-09) an Asbury (2005-09) illermo Diaz (2004-06) ck McClinton (2006-09) mes Dews (2006-10) thony Harris (2004-07) iOAL PCT (Min. 1.5 fgm/gayer (Seasons) vayne Collins (2006-10) thony King (2004-08) tymond Hicks (2004-08) my Graham (2005-09) illermo Diaz (2004-06)	165 165 253 259 114 128 163 124 game) FGM-FGA 236-429 131-255 90-190 84-178 213-491	5.2 5.2 4.5 4.0 3.6 2.3 2.6 2.6 2.6 .550 .514 .474 .472	2. 3. 4. 5. 6. 7. 8. 10. 3-P ## 1. 2. 4.	Jack McClinton (2006-Guillermo Diaz (2004-Brian Asbury (2005-09-Durand Scott (2009-Anthony Harris (2004-Anthony King (2004-08-Obert Hite (2004-06) Lance Hurdle (2006-10) James Dews (2006-10) Jack McClinton (2006-Malcolm Grant (2006-Malcolm Grant (2005-04-06) Adrian Thomas (2005-09-09-06)
ry Hamilton (2004-06) nmy Graham (2005-09) an Asbury (2005-09) illermo Diaz (2004-06) ck McClinton (2006-09) mes Dews (2006-10) thony Harris (2004-07) iOAL PCT (Min. 1.5 fgm/gayer (Seasons) vayne Collins (2006-10) thony King (2004-08) tymond Hicks (2004-08) my Graham (2005-09) illermo Diaz (2004-06)	165 253 259 114 128 163 124 game) FGM-FGA 236-429 131-255 90-190 84-178 213-491	5.2 4.5 4.0 3.6 2.3 2.6 2.6 2.6 .550 .514 .474 .472	3. 4. 5. 6. 7. 8. 10. 3-P ## 1. 2. 2. 4.	Guillermo Diaz (2004- Brian Asbury (2005-09) Durand Scott (2009- Anthony Harris (2004- Anthony King (2004-06) Lance Hurdle (2007-09) James Dews (2006-10) OINT FG PCT (Min. 70 Player (Seasons) Jack McClinton (2006- Malcolm Grant (200 Adrian Thomas (2005-09)
nmy Graham (2005-09) an Asbury (2005-09) illermo Diaz (2004-06) ck McClinton (2006-09) mes Dews (2006-10) thony Harris (2004-07) iOAL PCT (Min. 1.5 fgm/gayer (Seasons) vayne Collins (2006-10) thony King (2004-08) tymond Hicks (2004-08) my Graham (2005-09) illermo Diaz (2004-06)	253 259 114 128 163 124 game) FGM-FGA 236-429 131-255 90-190 84-178 213-491	4.5 4.0 3.6 2.3 2.6 2.6 2.6 Pct .550 .514 .474 .472 .434	4. 5. 6. 7. 8. 10. 3-P ## 1. 2. 2. 4.	Brian Asbury (2005-09 Durand Scott (2009- Anthony Harris (2004- Anthony King (2004-0 Robert Hite (2004-06) Lance Hurdle (2006-10) James Dews (2006-10) OINT FG PCT (Min. 70 Player (Seasons) Jack McClinton (2006- Malcolm Grant (200 Lance Hurdle (2007-09 Adrian Thomas (2005-
an Asbury (2005-09) illermo Diaz (2004-06) ik McClinton (2006-09) mes Dews (2006-10) thony Harris (2004-07) iOAL PCT (Min. 1.5 fgm/gayer (Seasons) vayne Collins (2006-10) thony King (2004-08) tymond Hicks (2004-08) my Graham (2005-09) illermo Diaz (2004-06)	259 114 128 163 124 game) FGM-FGA 236-429 131-255 90-190 84-178 213-491	4.0 3.6 2.3 2.6 2.6 2.6 .550 .514 .474 .472	5. 6. 7. 8. 10. 3-P ## 1. 2. 4.	Durand Scott (2009- Anthony Harris (2004- Anthony King (2004-0- Robert Hite (2004-06) Lance Hurdle (2007-09- James Dews (2006-10) OINT FG PCT (Min. 70- Player (Seasons) Jack McClinton (2006-10) Lance Hurdle (2007-09-09-09-09-09-09-09-09-09-09-09-09-09-
illermo Diaz (2004-06) ck McClinton (2006-09) mes Dews (2006-10) thony Harris (2004-07) iOAL PCT (Min. 1.5 fgm/gayer (Seasons) vayne Collins (2006-10) thony King (2004-08) tymond Hicks (2004-08) my Graham (2005-09) illermo Diaz (2004-06)	114 128 163 124 game) FGM-FGA 236-429 131-255 90-190 84-178 213-491	3.6 2.3 2.6 2.6 2.5 550 .514 .474 .472 .434	6. 7. 8. 10. 3-P ## 1. 2. 2. 4.	Anthony Harris (2004– Anthony King (2004–0 Robert Hite (2004–06) Lance Hurdle (2007–09 James Dews (2006–10) OINT FG PCT (Min. 70 Player (Seasons) Jack McClinton (2006– Malcolm Grant (200 Lance Hurdle (2007–09 Adrian Thomas (2005–
k McClinton (2006-09) mes Dews (2006-10) thony Harris (2004-07) iOAL PCT (Min. 1.5 fgm/sayer (Seasons) vayne Collins (2006-10) thony King (2004-08) tymond Hicks (2004-08) my Graham (2005-09) illermo Diaz (2004-06)	128 163 124 game) FGM-FGA 236-429 131-255 90-190 84-178 213-491	2.3 2.6 2.6 Pct .550 .514 .474 .472 .434	7. 8. 10. 3-P ## 1. 2. 2. 4.	Anthony King (2004-0 Robert Hite (2004-06) Lance Hurdle (2006-10) James Dews (2006-10) OINT FG PCT (Min. 70 Player (Seasons) Jack McClinton (2006- Malcolm Grant (200 Lance Hurdle (2007-09 Adrian Thomas (2005-
mes Dews (2006-10) thony Harris (2004-07) iOAL PCT (Min. 1.5 fgm/gayer (Seasons) vayne Collins (2006-10) thony King (2004-08) ymond Hicks (2004-08) my Graham (2005-09) illermo Diaz (2004-06)	163 124 game) FGM-FGA 236-429 131-255 90-190 84-178 213-491	2.6 2.6 Pct .550 .514 .474 .472 .434	8. 10. 3-P ## 1. 2. 4.	Robert Hite (2004-06) Lance Hurdle (2007-09) James Dews (2006-10) OINT FG PCT (Min. 70 Player (Seasons) Jack McClinton (2006- Malcolm Grant (200 Lance Hurdle (2007-09) Adrian Thomas (2005-
thony Harris (2004-07) iOAL PCT (Min. 1.5 fgm/sayer (Seasons) vayne Collins (2006-10) thony King (2004-08) symond Hicks (2004-08) nmy Graham (2005-09) illermo Diaz (2004-06)	124 game) FGM-FGA 236-429 131-255 90-190 84-178 213-491	2.6 Pct .550 .514 .474 .472 .434	10. 3-P ## 1. 2. 4.	Lance Hurdle (2007-09 James Dews (2006-10) OINT FG PCT (Min. 70 Player (Seasons) Jack McClinton (2006-10) Malcolm Grant (2006-10) Lance Hurdle (2007-09) Adrian Thomas (2005-10)
GOAL PCT (Min. 1.5 fgm/gayer (Seasons) vayne Collins (2006-10) thony King (2004-08) ymond Hicks (2004-08) nmy Graham (2005-09) illermo Diaz (2004-06)	FGM-FGA 236-429 131-255 90-190 84-178 213-491	Pct .550 .514 .474 .472 .434	3-P ## 1. 2. 2.	James Dews (2006-10) OINT FG PCT (Min. 70 Player (Seasons) Jack McClinton (2006- Malcolm Grant (200 Lance Hurdle (2007-09 Adrian Thomas (2005-
GOAL PCT (Min. 1.5 fgm/gayer (Seasons) vayne Collins (2006-10) thony King (2004-08) ymond Hicks (2004-08) nmy Graham (2005-09) illermo Diaz (2004-06)	FGM-FGA 236-429 131-255 90-190 84-178 213-491	Pct .550 .514 .474 .472 .434	3-P ## 1. 2. 2.	James Dews (2006-10) OINT FG PCT (Min. 70 Player (Seasons) Jack McClinton (2006- Malcolm Grant (200 Lance Hurdle (2007-09 Adrian Thomas (2005-
yayer (Seasons) vayne Collins (2006-10) thony King (2004-08) ymond Hicks (2004-08) nmy Graham (2005-09) illermo Diaz (2004-06)	236-429 131-255 90-190 84-178 213-491	.550 .514 .474 .472 .434	## 1. 2. 2. 4.	Player (Seasons) Jack McClinton (2006-1) Malcolm Grant (2000-1) Lance Hurdle (2007-0) Adrian Thomas (2005-1)
vayne Collins (2006-10) thony King (2004-08) ymond Hicks (2004-08) nmy Graham (2005-09) illermo Diaz (2004-06)	236-429 131-255 90-190 84-178 213-491	.550 .514 .474 .472 .434	## 1. 2. 2. 4.	Player (Seasons) Jack McClinton (2006- Malcolm Grant (200 Lance Hurdle (2007-09 Adrian Thomas (2005-
thony King (2004-08) ymond Hicks (2004-08) nmy Graham (2005-09) illermo Diaz (2004-06)	131-255 90-190 84-178 213-491	.514 .474 .472 .434	1. 2. 2. 4.	Jack McClinton (2006- Malcolm Grant (200 Lance Hurdle (2007-09 Adrian Thomas (2005-
ymond Hicks (2004-08) nmy Graham (2005-09) illermo Diaz (2004-06)	90-190 84-178 213-491	.474 .472 .434	2. 2. 4.	Malcolm Grant (200 Lance Hurdle (2007-09 Adrian Thomas (2005-
nmy Graham (2005-09) illermo Diaz (2004-06)	84-178 213-491	.472 .434	2. 4.	Lance Hurdle (2007-09 Adrian Thomas (2005-
illermo Diaz (2004-06)	213-491	.434	4.	Adrian Thomas (2005-
an Asbury (2005-09)	168-395	425		D I (111) (2004 06)
		.425	5.	Robert Hite (2004-06)
bert Hite (2004-06)	185-444	.417	6.	Guillermo Diaz (2004-0
rian Thomas (2005-11)	77-185	.412	7.	Anthony Harris (2004-
:k McClinton (2006-09)	289-712	.406	8.	Denis Clemente (2005-
nes Dews (2006-10)	181-455	.398	9.	James Dews (2006-10)
iles Dews (2000-10)	101-433	.390	10.	, ,
OALS MADE			'*	Diamy (2005 0)
ayer (Seasons)	FGM		_ 3-P	OINT FIELD GOALS MA
k McClinton (2006-09)	289		##	Player (Seasons)
ayne Collins (2006-10)	236		1.	Jack McClinton (2006-
illermo Diaz (2004-06)	213		2.	Adrian Thomas (2005-
thony Harris (2004-07)	207		3.	Guillermo Diaz (2004-
bert Hite (2004-06)	185		4.	Robert Hite (2004-06)
nes Dews (2006-10)				
	181		<u>5.</u>	Malcolm Grant (200
an Asbury (2005-09)	168		6.	James Dews (2006-10)
rand Scott (2009-p)	<u> 136</u>			Anthony Harris (2004-
thony King (2004-08)	131		8.	Brian Asbury (2005-09
rian Thomas (2005-11)	126		9.	Lance Hurdle (2007-09
alcolm Grant (2009-p)	<u>118</u>		10.	Malcolm Grant (2009-)
HROW PCT (Min. 1 ftm/g	ama)		, ,	T FIELD GOALS ATTEM
	-	Pct	3-P	Player (Seasons)
k McClinton (2006-09)	170-188		1.	Jack McClinton (2006-
				Adrian Thomas (2005-
				James Dews (2006-10)
				Guillermo Diaz (2004-06)
bert Hite (2004-06)				Robert Hite (2004-06)
bert Hite (2004-06) ggie Johnson (2009-)	112-139	.806	6.	Anthony Harris (2004-
bert Hite (2004-06) ggie Johnson (2009-) an Asbury (2005-09)	77-98	.786	<u>7.</u>	Malcolm Grant (200
bert Hite (2004-06) ggie Johnson (2009-)	126 171		8.	Brian Asbury (2005-09
bert Hite (2004-06) ggie Johnson (2009-) an Asbury (2005-09) nce Hurdle (2007-09)	120-171			Denis Clemente (2005
bert Hite (2004-06) ggie Johnson (2009-) an Asbury (2005-09) nce Hurdle (2007-09) illermo Diaz (2004-06)				
bert Hite (2004-06) ggie Johnson (2009-) an Asbury (2005-09) nce Hurdle (2007-09)	39-54 84-119	.706	10	
	yer (Seasons) k McClinton (2006-09) liam Frisby (2004-05) nes Dews (2006-10) pert Hite (2004-06) ggie Johnson (2009-) an Asbury (2005-09) nce Hurdle (2007-09)	yer (Seasons) FtM-FtA k McClinton (2006-09) 170-188 liam Frisby (2004-05) 36-42 nes Dews (2006-10) 71-84 pert Hite (2004-06) 81-98 ggie Johnson (2009-) 44-54 an Asbury (2005-09) 112-139 nec Hurdle (2007-09) 77-98 illermo Diaz (2004-06) 126-171	Ayer (Seasons) FtM-FtA Pct k McClinton (2006-09) 170-188 .904 liam Frisby (2004-05) 36-42 .857 nes Dews (2006-10) 71-84 .845 pert Hite (2004-06) 81-98 .827 agie Johnson (2009-) 44-54 .815 an Asbury (2005-09) 112-139 .806 ace Hurdle (2007-09) 77-98 .786 illermo Diaz (2004-06) 126-171 .737 ground Hicks (2004-08) 39-54 .722	Ayer (Seasons) FtM-FtA Pct ## k McClinton (2006-09) 170-188 .904 1. liam Frisby (2004-05) 36-42 .857 2. nes Dews (2006-10) 71-84 .845 3. pert Hite (2004-06) 81-98 .827 4. aggie Johnson (2009-) 44-54 .815 5. an Asbury (2005-09) 112-139 .806 6. ace Hurdle (2007-09) 77-98 .786 7. illermo Diaz (2004-06) 126-171 .737 8. ymond Hicks (2004-08) 39-54 .722 9.

58_

	E THROWS MADE		
##_	Player (Seasons)	FTM 170	
l. 2.	Jack McClinton (2006-09) Dwayne Collins (2006-10)	170	
<u>′</u> . 3.	Guillermo Diaz (2004-06)	141 126	
). .	Brian Asbury (2005-09)	112	
r. 5.		99	
j.	Anthony Harris (2004-07)	84	
7.	Robert Hite (2004-06)	81	
3.	Lance Hurdle (2007-09)	77	
).	Anthony King (2004-08)	75	
0.	James Dews (2006-10)	71	
11.	Malcolm Grant (2009-p)	<u>57</u>	
RE	E THROWS ATTEMPTED		
#	Player (Season)	FTA	
	Dwayne Collins (2006-10)	249	
2.	Jack McClinton (2006-09)	188	
١.	Guillermo Diaz (2004-06)	171	
ļ. •	Brian Asbury (2005-09)	139	
<u>. </u>	Durand Scott (2009-p)	<u>132</u>	
). '	Anthony Harris (2004-07)	119	
'. 3.	Anthony King (2004-08) Robert Hite (2004-06)	115 98	
٠.	Lance Hurdle (2007-09)	98 98	
0.	James Dews (2006-10)	84	
	, ,		
	OINT FG PCT (Min. 70 attem		
!#_	Player (Seasons) Jack McClinton (2006-09)	3FGM-A 150-357	<u>Pct</u> .420
!•	Malcolm Grant (2009-p)	72-177	.420 .407
<u> </u>	Lance Hurdle (2007-09)	32-80	.400
ļ.	Adrian Thomas (2005-11)	99-258	.384
·.	Robert Hite (2004-06)	73-198	.369
·).	Guillermo Diaz (2004-06)	77-209	.368
' .	Anthony Harris (2004-07)	62-187	.332
3.	Denis Clemente (2005-07)	27-86	.314
).	James Dews (2006-10)	62-218	.284
0.	Brian Asbury (2005-09)	33-123	.268
-P	OINT FIELD GOALS MADE		
#	Player (Seasons)	3FGM	
	Jack McClinton (2006-09)	150	
	Adrian Thomas (2005-11)	99	
	Cuillarma Dia- (2004 06)	77	
	Guillermo Diaz (2004-06)	77 72	
	Robert Hite (2004-06)	73	
	Robert Hite (2004-06) Malcolm Grant (2009-p)	73 72	
i. i.	Robert Hite (2004-06) Malcolm Grant (2009-p) James Dews (2006-10)	73 72 62	
i. i. i.	Robert Hite (2004-06) Malcolm Grant (2009-p) James Dews (2006-10) Anthony Harris (2004-07)	73 72 62 62	
i. i. i.	Robert Hite (2004-06) Malcolm Grant (2009-p) James Dews (2006-10)	73 72 62	
3. 1. 5. 5. 3.	Robert Hite (2004-06) Malcolm Grant (2009-p) James Dews (2006-10) Anthony Harris (2004-07) Brian Asbury (2005-09)	73 72 62 62 62 33	
i. i. i. i. i. i.	Robert Hite (2004-06) Malcolm Grant (2009-p) James Dews (2006-10) Anthony Harris (2004-07) Brian Asbury (2005-09) Lance Hurdle (2007-09) Malcolm Grant (2009-)	73 72 62 62 62 33 32	
i. i. i. i. i. i. i. i.	Robert Hite (2004-06) Malcolm Grant (2009-p) James Dews (2006-10) Anthony Harris (2004-07) Brian Asbury (2005-09) Lance Hurdle (2007-09)	73 72 62 62 62 33 32	
3. 4. 5. 5. 5. 9. 10.	Robert Hite (2004-06) Malcolm Grant (2009-p) James Dews (2006-10) Anthony Harris (2004-07) Brian Asbury (2005-09) Lance Hurdle (2007-09) Malcolm Grant (2009-) T FIELD GOALS ATTEMPTED	73 72 62 62 62 33 32 29	
3. 4. 5. 5. 3. 9. 10.	Robert Hite (2004-06) Malcolm Grant (2009-p) James Dews (2006-10) Anthony Harris (2004-07) Brian Asbury (2005-09) Lance Hurdle (2007-09) Malcolm Grant (2009-) T FIELD GOALS ATTEMPTED Player (Seasons)	73 72 62 62 62 33 32 29	
5. 5. 6. 7. 8. 9. 9. 9. 9. 9.	Robert Hite (2004-06) Malcolm Grant (2009-p) James Dews (2006-10) Anthony Harris (2004-07) Brian Asbury (2005-09) Lance Hurdle (2007-09) Malcolm Grant (2009-) T FIELD GOALS ATTEMPTED Player (Seasons) Jack McClinton (2006-09) Adrian Thomas (2005-11) James Dews (2006-10)	73 72 62 62 62 33 32 29 3FGA	
3. 3. 3. 3. 4. 3. 4. 4. 4. 4. 4. 4. 4. 4. 4. 4. 4. 4. 4.	Robert Hite (2004-06) Malcolm Grant (2009-p) James Dews (2006-10) Anthony Harris (2004-07) Brian Asbury (2005-09) Lance Hurdle (2007-09) Malcolm Grant (2009-) T FIELD GOALS ATTEMPTED Player (Seasons) Jack McClinton (2006-09) Adrian Thomas (2005-11) James Dews (2006-10) Guillermo Diaz (2004-06)	73 72 62 62 62 33 32 29 3FGA 357 258 218 209	
5. 6. 6. 6. 6. 6. 6. 6. 6. 6. 6. 6. 6. 6.	Robert Hite (2004-06) Malcolm Grant (2009-p) James Dews (2006-10) Anthony Harris (2004-07) Brian Asbury (2005-09) Lance Hurdle (2007-09) Malcolm Grant (2009-) T FIELD GOALS ATTEMPTED Player (Seasons) Jack McClinton (2006-09) Adrian Thomas (2005-11) James Dews (2006-10) Guillermo Diaz (2004-06) Robert Hite (2004-06)	73 72 62 62 62 33 32 29 3FGA 357 258 218 209 198	
5. 5. 6. 6. 6. 6. 6. 6. 6. 6. 6. 6. 6. 6. 6.	Robert Hite (2004-06) Malcolm Grant (2009-p) James Dews (2006-10) Anthony Harris (2004-07) Brian Asbury (2005-09) Lance Hurdle (2007-09) Malcolm Grant (2009-) T FIELD GOALS ATTEMPTED Player (Seasons) Jack McClinton (2006-09) Adrian Thomas (2005-11) James Dews (2006-10) Guillermo Diaz (2004-06) Robert Hite (2004-06) Anthony Harris (2004-07)	73 72 62 62 62 33 32 29 3FGA 357 258 218 209 198 187	
3. 4. 5. 5. 3. 9. 10. 3. 9. 9. 9. 9. 9. 9. 9. 9. 9. 9. 9. 9. 9.	Robert Hite (2004-06) Malcolm Grant (2009-p) James Dews (2006-10) Anthony Harris (2004-07) Brian Asbury (2005-09) Lance Hurdle (2007-09) Malcolm Grant (2009-) T FIELD GOALS ATTEMPTED Player (Seasons) Jack McClinton (2006-09) Adrian Thomas (2005-11) James Dews (2006-10) Guillermo Diaz (2004-06) Robert Hite (2004-06) Anthony Harris (2004-07) Malcolm Grant (2009-p)	73 72 62 62 62 33 32 29 3FGA 357 258 218 209 198 187 177	
3. 4. 5. 5. 9. 10. 8. 9. 1. 1. 1. 1. 1. 1. 1. 1. 1. 1. 1. 1. 1.	Robert Hite (2004-06) Malcolm Grant (2009-p) James Dews (2006-10) Anthony Harris (2004-07) Brian Asbury (2005-09) Lance Hurdle (2007-09) Malcolm Grant (2009-) T FIELD GOALS ATTEMPTED Player (Seasons) Jack McClinton (2006-09) Adrian Thomas (2005-11) James Dews (2006-10) Guillermo Diaz (2004-06) Robert Hite (2004-06) Anthony Harris (2004-07) Malcolm Grant (2009-p) Brian Asbury (2005-09)	73 72 62 62 62 33 32 29 3FGA 357 258 218 209 198 187 177 123	
	Robert Hite (2004-06) Malcolm Grant (2009-p) James Dews (2006-10) Anthony Harris (2004-07) Brian Asbury (2005-09) Lance Hurdle (2007-09) Malcolm Grant (2009-) T FIELD GOALS ATTEMPTED Player (Seasons) Jack McClinton (2006-09) Adrian Thomas (2005-11) James Dews (2006-10) Guillermo Diaz (2004-06) Robert Hite (2004-06) Anthony Harris (2004-07) Malcolm Grant (2009-p)	73 72 62 62 62 33 32 29 3FGA 357 258 218 209 198 187 177	


BLO	Player (seasons) Anthony Harris (2004-07) Malcolm Grant (2009-p) Durand Scott (2009-p) Lance Hurdle (2007-09) Guillermo Diaz (2004-06) Jack McClinton (2006-09) Denis Clemente (2005-07) James Dews (2006-10) Robert Hite (2004-06) Brian Asbury (2005-09)	85 82 75 111	3.9 3.0 2.7 2.6
2. 3. 1. 5. 7. 8. 9.	Malcolm Grant (2009-p) Durand Scott (2009-p) Lance Hurdle (2007-09) Guillermo Diaz (2004-06) Jack McClinton (2006-09) Denis Clemente (2005-07) James Dews (2006-10) Robert Hite (2004-06)	97 85 82 75 111	3.0 2.7
	Durand Scott (2009-p) Lance Hurdle (2007-09) Guillermo Diaz (2004-06) Jack McClinton (2006-09) Denis Clemente (2005-07) James Dews (2006-10) Robert Hite (2004-06)	85 82 75 111	2.7
	Lance Hurdle (2007-09) Guillermo Diaz (2004-06) Jack McClinton (2006-09) Denis Clemente (2005-07) James Dews (2006-10) Robert Hite (2004-06)	82 75 111	
0.	Guillermo Diaz (2004-06) Jack McClinton (2006-09) Denis Clemente (2005-07) James Dews (2006-10) Robert Hite (2004-06)	75 111	2.6
0.	Jack McClinton (2006-09) Denis Clemente (2005-07) James Dews (2006-10) Robert Hite (2004-06)	111	
0. BLO	Denis Clemente (2005-07) James Dews (2006-10) Robert Hite (2004-06)		2.3
0. BLO	James Dews (2006-10) Robert Hite (2004-06)		2.3
0. BLO	Robert Hite (2004-06)	57	1.9
0. LO		86	1.4
LO	Brian Ashury (2005-09)	38	1.2
	2 (2005 07)	58	0.9
	CKED SHOTS		
	Player (seasons)	blk	Avg
	Anthony King (2004-08)	90	1.8
	Reggie Johnson (2009-p)	30	0.9
	Gary Hamilton (2004-06)	26	0.8
	Jimmy Graham (2005-09)	45	0.8
	Dwayne Collins (2006-10)	43	0.7 0.5
	Cyrus McGowan (2008-10) Julian Gamble (2008-p)	17 13	0.5 0.5
TE			
	ALS Player (seasons)	STL	Avg
	Guillermo Diaz (2004-06)	57	1.8
	Robert Hite (2004-06)	46	1.4
	Durand Scott (2009-p)	42	1.3
	Gary Hamilton (2004-06)	37	1.2
	Brian Asbury (2005-09)	53	0.8
	Jack McClinton (2006-09)	36	0.8
	James Dews (2006-10)	48	0.8
<u>. </u>	Malcolm Grant (2009-p)	21	0.7
).	Anthony King (2004-08)	30	0.6
	Dwayne Collins (2006-10)	39	0.6
	Adrian Thomas (2005-11)	34	0.6
	Anthony Harris (2004-07)	28	0.6
	UTES PLAYED		
	Player (seasons)	min	Avg
	Guillermo Diaz (2004-06)	1,146	35.8
<u>.</u> .	Robert Hite (2004-06)	1,104	34.5
3.	Jack McClinton (2006-09)	1,624	33.8
١ <u>. </u>	Durand Scott (2009-p)	1,026	32.1
	Malcolm Grant (2009-p)	945 1.402	29.5
	Anthony Harris (2004-07)	1,403 1,318	29.2
'. 3.	Anthony King (2004-08)		26.9
•	James Dews (2006-10) Dwayne Collins (2006-10)	1,579 1,571	25.1 25.1
Λ		793	
0.	Lance Hurdle (2007-09)	793	25.1

	EXHIBITION	Nov. 3, 2010
	MIAMI	102
_Avg	BARRY	33
3.9	BankUnited Center-Coral Ga	bles, Fla.
3.0		
2.7 2.6		a combined for 32 points, near
2.3		nsity of Miami's 102-33 blowou
2.3	exhibition win over the Buccar	mers.
1.9	Minest boroned to a south 20	O hand might minutes but the
1.4		I-S lead eight minutes into the y. Ten different Canes scored by
1.2		the break, and continued stron
0.9		's lead expanding to as much a
0.5	70 late in the game.	a read expending to as moon a
	TO see at the gette.	
Avg	In his first dame as a 'Cane II	Provin scored 16-including 11
1.8	[1.17] [1.17] [1.17] [1.17] [1.17] [1.17] [1.17] [1.17] [1.17] [1.17] [1.17] [1.17] [1.17] [1.17] [1.17] [1.17]	d in 16, with seven rebounds t
0.9		van Kirk added a double-doubl
0.8		1-2 FT) and 10 rebounds, while
0.8		rebounds) and Malcelm Gran
0.7	(15 points, 3 assists) also rea	
0.5	. 10 8 (6 2) 20 1 3 1 2 2 2 3 3 3 3 3 3 3 3 3 3 3 3 3 3	
0.5	As a tram, Miami shot 55.4 t	percent from the field, includin
		sehind the line. The Hurricane
		including a strong showing o
Avg		24 second-chance points. Tru
1.8	freshmen Raphael Akpejiori	(6 points, 5 rebounds) and Eri
1.4	Sweeps (6 points, 4 rebound	e) joined Brown with impressiy
1.3	collegiate debuts on the court	
1.2		
0.8	BARRY PE 3FE FT	REE F TP & TO E 5 MM
0.8	24 Earthir F 12 3-0 0	0 1 1 2 1 2 0 0 1
0.8	\$2 Vinitale c 88 53 5 G2 Famonii g 60 54 5	2 8 4 6 3 6 2 127
<u>0.7</u>	G2 Faymoni g G2 3-1 5- G2 Vinte g 3-10 3-6 5-	
0.6	21 Trapp g 18 18 2	2 8 8 8 9 2 0 129
0.6	04 Dans 24 34 54 10 Bishes 04 32 8	9 8 8 6 1 1 6 5 22
0.6	11 Bennet 02 3-1 0	
0.6	14 Van Cott 1-4 1-8 3- 21 Universit 01 3-1 3-	
	22 Vintams 08 91 9	4 0 0 3 1 0 1 12
Avg	Totals 10-47 324 10-0	7 30 37 33 3 31 2 7 200
35.8	graf 1950 the - 1950 1950 the	The state of the s
34.5	Fest Half 254	59Gs F7s 167 867
33.8	Second Helt 154 GAME 218	125 345 125 346
32.1		
29.5	MIAMI /4 3/4 //	REE / TF 6.70 8 S SMR
29.2	20 Themas	
26.9	31 Jones F 6-10 8-4 5-	1 7 0 16 3 0 1 0 19
25.1	45 Gamble : 02 50 5 01 Stott g 57 54 5	
25.1	GE Genera g 54 5-7 o	0 1 2 15 1 1 0 2 20
25.1	10 Abputer 11 30 4 11 Qugar 10 31 5	
	15 Boar 57 46 3	2 1 2 16 1 1 0 1 21
	22 Kin 44 14 3 25 Admin 25 25 3	
	22 Sweeps 14 3-0 4	6 4 0 6 1 2 0 1 17
	42 Jamess 55 3-0 3- 16AV	8 6 2 12 1 1 0 0 17
		2 62 54 502 15 54 2 7 200
	FGe	SKs Fb

IMAIN	102
BARRY	33
lankUnited Center-Coral Gabi	les, Fla.
eQuan Jones and Rion Brown	combined for 32 points, near-
	sity of Miami's 102-33 blowout
shibition win over the Buccane	
	8 lead eight minutes into the
	Ten different Canes scored by
	e break, and continued strong lead expanding to as much as
O late in the game.	read experients to as moon as
	own scored 16-including 11 in
	fin 16, with seven rebounds to
	m Kirk added a double-double
	2 FT) and 10 rebounds, while rebounds) and Malcelm Grant
leggre Johnson (13 points, 6 i 15 points, 3 assists) also react	
	The state of the s
a a team, Miami shot 55.4 pe	ercent from the field, including
	shind the line. The Hurricanes
	ncluding a strong showing on
	24 second-chance points. True
	i points, 5 rebounds) and Erik joined Brown with impressive
ollegiate debuts on the court.	points broom as an empressive
ARRY IN 35% IT	REE F TP A TO E SAME
Eender f 12 30 00	11212001
Vinifeld (84 58 58 50 50 50 50 50 50 50 50 50 50 50 50 50	0 2 0 3 0 0 0 1 18
Vinte g 340 34 92 Trapo g 14 14 32	1 2 4 0 2 0 0 18
1 Davis 24 34 10	11 1 1 1 1 1 1 1 1 1 1
0 Braner 04 32 89 1 Benner 02 34 00	3 3 3 3 3 3 3 1 4
t Van Cot 54 18 30 1 Universi 01 31 30	2 4 8 3 2 0 1 18
2 Villiams 02 31 30	1 0 0 3 1 0 1 12
Totals 10-47 3-24 10-07	20 27 33 3 21 2 7 200
FGs	380s Fb
rot Half 294 econd Half 354	167 867 A11 545
WE 2:1	225 586
ALAMI 14 215 IT	
Thomas / 02 3-2 32	2 3 2 1 1 0 1 17
1 Jones # #400 84 04	7 0 16 3 0 1 0 19
Samely : 02 30 02 1 Scott g 57 34 19 2 Grant g 54 57 00	7 0 9 5 2 0 0 21
	5 2 6 2 2 0 2 14
1 Qugar 12 31 30	11220016
Boan 57 46 22 1 N/A 44 14 32	10 1 11 9 1 2 0 24
Adam's 28 28 50	2 1 4 3 2 0 1 15
Second 14 30 46 Lithrech 55 30 32	4 0 6 1 7 0 1 17 6 2 18 1 1 0 1 17
Total: 11 64 15-39 25-32	52 SH 302 SH 31 7 700
FG:	86: Fh
nitiwe 809	.511 300
ocord Hall 515 and 354	.467 892 .550 .75b
	124 Biss.
Moare Deagre Gladder, Sison Dacod; schrool fous: Barryflore: Milam-Regg tendance: 4,423	
	2nd Total
core by Periods Set	11 21
core by Porticals Sat 1877 15 Sam: 52	11 22 51 153

MIAMI 90 FLORIDA SOUTHERN 65 Baskiterised Certeer-Coral Gables, Fla. The Huntones got a combined 27 points from their starting backcourt of Derend Scott and Malcoles Grant, and another 14 points from forward Adrises Theses and went on to defeat visiting Florida Southern in exhibition play on Monday evening. Miami out-shot Florida Southern – ranked No. 6 in Division II, 47.8-to-39, 7 percent on the right. The Moos had a 17-13 lead nine minutes into the game, but the "Canee quickly asserted their dominance, going on a 32-to-17 run the rest of the half to gain a 45-31 lead at the break. Miami continued to build its lead in the second half, leading by as many as 27 points late in the context. Inseke Hunticanes played in the game, including 10 that played at least 14 minutes. Scott led UM with 14 points, five assists and four steak, hitting on 6-of-10 from the finist, Grant added 13 points and knocked down three three-pointers, while Thomas connected on four attempts from long range. FLA. SOUTHERN is are in itself in the same connected on four attempts from long range. FLA. SOUTHERN is are in itself in the same connected on four attempts from long range. FLA. SOUTHERN is are in itself in the same connected on four attempts from long range. FLA. SOUTHERN is are in itself in the same connected on four attempts from long range. FLA. SOUTHERN is are in itself in the same connected on four attempts from long range. FLA. SOUTHERN is are in itself in the same connected on four attempts from long range. FLA. SOUTHERN is are in itself in the same connected on four attempts from long range. FLA. SOUTHERN is are in itself in the same connected on four attempts from long range. FLA. SOUTHERN is are in itself in the same connected on four attempts from long range. FLA. SOUTHERN is are in itself in the same connected on four attempts from long range. FLA. SOUTHERN is are in itself in the same connected on four attempts from long range. FLA. SOUTHERN is are in itself in the same connected on four attempts from long r	EXHIBITION	4	No	. 8, 2010
FLORIDA SOUTHERN 65 Rank/binted Center-Coral Gables. Fla. The Hurricones got a combined 27 points from their starting backcount of Demand Scott and Malcolas Grant, and another 14 points from forward Adrisas Themas and went on to defeat visiting Florida Southern in exhibition play on Monday evening. Milami out-shot Florida Southern – ranked No. 6 in Division II, 47.8-to-39, 7 percent on the right. The Moos had a 17-13 lead nine minutes into the game, but the 'Canes quickly asserted their dominance, going on a 32-to-17 run the rest of the half to gain a 45-31 keal at the break. Milami continued to build its lead in the second half, leading by as many as 27 points late in the contest. The late 14 minutes. Scott led UM with 14 points, five assists and four steals, hitting on 6-of-10 from the field. Grant added 13 points and knocked down three three-pointers, while Thomas connected on four attempts from long range. FLA. SOUTHERN IS 190 IN INSTITUTE TO 12 to 12 to 12 to 12 to 13 to	MIAMI			90
The Hurricanes got a combined 27 points from their starting backcourt of Durand Scott and Malcolin Grant, and another 14 points from forward Adrian Theeses and went on to defeat visiting Florida Southern in exhibition play on Monday evening. Miami out-shot Florida Southern — ranked No. 6 in Division II, 47.8-to-39.7 percent on the right. The Moce had a 17-13 lead nine minutes into the game, but the 'Canes quickly asserted their dominance, going on a 32-to-17 run the rest of the half to gain a 45-31 lead at the break. Miami continued to build its lead in the second half, leading by as many as 27 points late in the contest. Thee he Hurricanes played in the game, including 10 that played at least 14 minutes. Scott led UM with 14 points, five assists and four sheak, hitting on 6-of-10 from the field. Grant added 13 points and knocked down three three-pointers, while Thomas connected on four attempts from long range. FLA. SOUTHERN is: In less if the A to 8 s Mis 15 feetber / 34 00 00 3 3 2 0 4 1 0 22 2 2 2 2 2 2 2 2 2 2 2 2 2 2 2 2		OUTHERN		
backcourt of Darwind Scott and Malcolin Grant, and another 14 points from forward Adrian Theeses and went on to defeat visiting Florida Southern in exhibition play on Monday evening. Milami out-shot Florida Southern — ranked No. 6 in Division II, 47.8-to-39.7 percent on the riight. The Moce had a 17-13 lead mine minutes into the game, but the 'Canee quickly assented their dominance, going on a 32-to-17 run the rest of the half to gain a 45-31 lead at the break. Milami continued to build its lead in the second half, leading by as many as 27 points late in the contest. Inselve Humcanes played in the game, including 10 that played at least 14 minutes. Scott led UM with 14 points, five assists and four steak, hitting on 6-of-10 from the field. Grant added 13 points and knocked down three three-pointness, while Thomas connected on four attempts from long range. FLA. SOUTHERN 96 396 If 198 is 19			e, Fla.	
backcourt of Darwind Scott and Malcolin Grant, and another 14 points from forward Adrian Theeses and went on to defeat visiting Florida Southern in exhibition play on Monday evening. Milami out-shot Florida Southern — ranked No. 6 in Division II, 47.8-to-39.7 percent on the riight. The Moce had a 17-13 lead mine minutes into the game, but the 'Canee quickly assented their dominance, going on a 32-to-17 run the rest of the half to gain a 45-31 lead at the break. Milami continued to build its lead in the second half, leading by as many as 27 points late in the contest. Inselve Humcanes played in the game, including 10 that played at least 14 minutes. Scott led UM with 14 points, five assists and four steak, hitting on 6-of-10 from the field. Grant added 13 points and knocked down three three-pointness, while Thomas connected on four attempts from long range. FLA. SOUTHERN 96 396 If 198 is 19	The Huntopnes of	ot a combined :	27 points fro	m their starting
Mismi out-shot Floride Southern – ranked No. 6 in Division II, 47.8-to-39.7 percent on the right. The Moos had a 17-13 lead nine minutes into the game, but the 'Canee quickly asserted their dominance, going on a 32-to-17 run the rest of the half to gain a 45-31 lead at the break. Mismi continued to build its lead in the second half, leading by as many as 27 points late in the contest. Rivelve Humcanes played in the game, including 10 that played at least 14 minutes. Scott led UM with 14 points, five assists and four sheak, hitting on 6-of-10 from the field. Grant added 13 points and knocked down three three-pointers, while Thomas connected on four attempts from long range. FLA. SOUTHERN RIVER OF RIVER FOR A 18 B 5 MS 21 Fedrior 19-4 00 00 0 0 0 0 0 0 0 0 0 0 0 0 0 0 0 0				
Milami out-shot Florida Southern — ranked No. 6 in Division II, 47.8-to-39.7 percent on the right. The Moos had a 17-13 lead nine minutes into the game, but the 'Canee quickly asserted their dominance, going on a 32-to-17 run the rest of the half to gain a 45-31 lead at the break. Milami continued to build its lead in the second half, leading by as many as 27 points late in the contest. Inselve Hurricanes played in the game, including 10 that played at least 14 minutes. Scott led UM with 14 points, five assists and four steak, hitting on 6-of-10 from the field. Grant added 13 points and knocked down three three-pointers, while Thomas connected on four attempts from long range. FEA. SOUTHERN at less in less if the A to it is seen in the field. Grant added 13 points and knocked down three three-pointers, while Thomas connected on four attempts from long range. FEA. SOUTHERN at less in less if the A to it is seen in the field. Grant added 13 points and knocked down three three-pointers, while Thomas connected on four attempts from long range. FEA. SOUTHERN at less in less if the A to it is seen in the field. Grant added 13 points and knocked down three three-pointers, while Thomas connected on four attempts from long range. FEA. SOUTHERN at less in less if the A to it is seen in less in the seen in the field in the seen in the seen in the field in the seen in the field in the seen in the seen in the field in the seen				
47.8-to-39,7 percent on the right. The Mocs had a 17-13 lead nine minutes into the game, but the 'Canes quickly asserted their dominance, going on a 32-to-17 run the rest of the half to gain a 45-31 lead at the break. Miams continued to build its lead in the second half, leading by as many as 27 points late in the contest. Theelie Humcanes played in the game, including 10 that played at least 14 minutes. Scott led UM with 14 points, five assists and four steak, hitting on 6-of-10 from the field. Grant added 13 points and knocked down three three-pointers, while Thomas connected on four attempts from long range. FLA. SOUTHERN as ass in less if the A to it is seen at 1-fields in 1-4 00 00 0 0 0 0 0 0 0 0 0 0 0 0 0 0 0 0	visiting Florida So	outhern in exhibi	tion play on N	fonday evening.
47.8-to-39,7 percent on the right. The Mocs had a 17-13 lead nine minutes into the game, but the 'Canes quickly asserted their dominance, going on a 32-to-17 run the rest of the half to gain a 45-31 lead at the break. Miams continued to build its lead in the second half, leading by as many as 27 points late in the contest. Theelie Humcanes played in the game, including 10 that played at least 14 minutes. Scott led UM with 14 points, five assists and four steak, hitting on 6-of-10 from the field. Grant added 13 points and knocked down three three-pointers, while Thomas connected on four attempts from long range. FLA. SOUTHERN as ass in less if the A to it is seen at 1-fields if 1-4 00 00 0 0 0 0 0 0 0 0 0 0 0 0 0 0 0 0	Mineri nutation F	Indida Southern	- ranked No.	Kin Division II.
nine minutes into the game, but the 'Canec quickly asserted their dominance, going on a 32-to-17 run the rest of the half to gain a 45-31 lead at the break. Miami continued to build its lead in the second half, leading by as many as 27 points late in the context. Theelve Hurricanes played in the game, including 10 that played at leant 14 minutes. Scott led UM with 14 points, five assists and four steak, hitting on 6-of-10 from the field. Grant added 13 points and knocked down three three-pointers, while Thomas connected on four attempts from long range. FLA. SOUTHERN sc. src. mixes in the points, five assists and four steak, hitting on 6-of-10 from the field. Grant added 13 points and knocked down three three-pointers, while Thomas connected on four attempts from long range. FLA. SOUTHERN sc. src. mixes in the points, five assists and four steak, hitting on 6-of-10 from the field. Grant added 13 points and knocked down three three-pointers, while Thomas connected on four attempts from long range. FLA. SOUTHERN sc. src. mixes in the points of the st.				
gain a 45-31 kead at the break. Mismi continued to build its lead in the second half, leading by as many as 27 points late in the contest. Inselve Humicanes played in the game, including 10 that played at least 14 minutes. Scott led UM with 14 points, five assists and four steak, hitting on 6-of-10 from the field. Grant added 13 points and knocked down three three-pointers, while Thomas connected on four attempts from long range. FLA. SOUTHERN is: set in less if 19 A to it is set in less in les in less in less in less in less in les in less in less in less in less in les in less in les in less in les in les in l				
Feed in the second half, leading by as many as 27 points late in the contest.	their dominance,	going on a 32-to	-17 run the n	est of the half to
The North Humbar Payed in the game, including 10 that played at least 14 minutes. Scott led UM with 14 points, five assists and four steak, hitting on 6-of-10 from the field. Grant added 13 points and knocked down three three-pointers, while Thomas connected on four attempts from long range. FLA. SOUTHERN RE				
The Process of Section The Section The Process of Section The Se		d half, leading by	y as many as:	27 points late in
### least 14 minutes. Scott led UM with 14 points, five assists and four steak, hitting on 6-of-10 from the field. Grant added 13 points and knocked down three three-pointers, while Thomas connected on four attempts from long range. #### PLA. SOUTHERN is: DIC IT INST IT IT A TO IS SMS #### PLA SOUTHERN is: DIC IT INST IT IT A TO IS SMS ###### PLA SOUTHERN is: DIC IT INST IT IT A TO IS SMS #################################	the contest.			
### least 14 minutes. Scott led UM with 14 points, five assists and four steak, hitting on 6-of-10 from the field. Grant added 13 points and knocked down three three-pointers, while Thomas connected on four attempts from long range. #### PLA. SOUTHERN is: DIC IT INST IT IT A TO IS SMS #### PLA SOUTHERN is: DIC IT INST IT IT A TO IS SMS ###### PLA SOUTHERN is: DIC IT INST IT IT A TO IS SMS #################################	Twelve Hurricanes	s played in the gr	me, includin	g 10 that played
### PLA. SOUTHERN ## 280 ## WEE # ** ## A ** 8 ** MA* 21 Finding	at least 14 minut	tes. Scott led UI	M with 14 poi	nts, five assists
FLA. SOUTHERN RE DRE IT MAD F TP A TO 8 SMS 21 Finding / 14 00 00 3 3 2 0 4 1 0 22 22 Hendrin / 14 00 00 3 3 2 0 4 1 0 22 23 Hendrin / 14 00 00 3 3 2 0 4 1 0 22 23 Hendrin / 14 00 00 3 3 2 0 4 1 0 22 24 Hendrin / 14 00 00 1 2 2 2 1 4 3 0 20 25 Lint / 14 10 2 3 4 5 4 0 0 22 25 Lint / 15 10 1 2 4 2 2 5 1 0 0 1 2 26 Lint / 15 10 1 2 4 2 2 5 1 0 0 1 2 27 Hendrin / 15 10 1 2 4 2 2 5 1 0 0 0 1 28 Hendrin / 15 10 1 2 4 2 2 5 1 0 0 0 1 29 Hendrin / 15 10 1 2 4 2 2 5 1 0 0 0 1 20 Hendrin / 15 10 1 2 4 2 2 5 1 0 0 0 1 21 Hendrin / 15 10 1 2 4 2 2 5 1 0 0 0 1 22 Hendrin / 15 10 1 2 4 2 2 5 1 0 0 0 1 23 Hendrin / 15 10 1 2 4 2 2 5 1 0 0 0 1 24 Hendrin / 15 10 1 2 4 2 2 5 1 0 0 0 1 25 Hendrin / 15 10 1 2 4 2 2 5 1 0 0 0 1 25 Hendrin / 15 10 1 2 4 2 2 5 1 0 0 0 1 25 Hendrin / 15 10 1 2 4 2 2 5 1 0 0 0 1 25 Hendrin / 15 10 1 2 4 2 2 5 1 0 0 0 1 25 Hendrin / 15 10 1 2 4 2 2 5 1 0 0 0 1 26 Hendrin / 15 10 1 2 4 2 2 5 1 0 0 0 1 27 Hendrin / 15 10 1 1 2 4 2 2 5 1 0 0 0 1 28 Hendrin / 15 10 1 1 1 1 1 1 1 1 1 1 1 1 1 1 1 1 1				
FLA. SOUTHERN RE DRE RE RE F TP A TO B S MAN 21 Findrick				ACCOUNT OF THE PARTY OF THE PAR
The Original Process	Indinas connects	NO DISTORY MILESTE	pos mom song	range.
The Original Color The Ori				
Technology 14	FLA. SOUTHER	N и вк и и	8 F 19 A	10 E S MS
	21 Feedido F		entrancia de la compania del la compania de la compania de la compania de la compania de la compania de la compania de la co	4 1 0 22
	Communication of the last of t	36 14 10	2 2 2 1	
10 10 10 10 10 10 10 10	32 Resons, 1. g			1 0 1 23
Test Hart	25 Law		2 5 1	0 0 0 19
Test Hart	12 XXXXXX	94 94 90	2 2 2 0	1001
Second Nat	25 Entery 23 Rayfeld		2 2 2 4	
14 Series	3 700	00 00 00	0 0 0 0	
Section	14 Butin	52 01 60	1 2 0	0 0 0 1
TOUR		24 00 00		1 0 0 10
Pick Half	TOW			
MIAMI	totas	261 131 611 1		
MIAMI	Frest Half	#0≥ 436	SFOR SSS	700 000
MIAMI	Scoot hat	15	444	242
10 Thomas	200	- 42	ALC:	.15
State	MIAMI	N 36 0 M	8 F TP A	10 8 S.MA
#2 letner	Section 1997	541 440 60		2 1 2 22
31 Somm			1 1 0	
10 Abpelon	31 300	802 00 00		0 1 2 22
13 Green 26 144 10 2 1 8 1 2 0 1 17 12 Nov 25 00 22 3 1 8 0 1 3 0 19 12 Nov 25 00 22 3 1 8 0 1 3 0 19 12 Nov 25 00 22 3 1 8 0 1 3 0 19 12 Nov 25 00 25 2 3 1 8 0 1 3 0 19 12 Nov 25 00 25 2 3 1 8 0 1 3 0 19 12 Nov 25 00 25 2 3 1 8 2 0 0 1 15 12 Nov 25 00 25 2 3 1 8 2 0 0 1 15 12 Nov 25 00 25 2 3 1 8 2 0 0 1 15 12 Nov 25 00 25 2 3 1 8 2 0 0 1 15 12 Nov 25 00 25 2 3 1 8 2 0 0 1 15 13 Nov 25 00 25 2 3 1 8 2 0 0 1 15 14 Nov 25 00 25 2 3 1 8 2 0 1 1 1 1 1 1 1 1 1 1 1 1 1 1 1 1 1 1	50 Alipajon	05 00 00		2101
22 Actions				
#2 Santage 24 0-0 0-8 1 0 6 2 0 0 1 15 #3 Santage 24 0-0 10 1 2 3 4 0 1 0 15 #3 Santage 24 0-0 10 1 2 3 4 0 1 0 15 #3 Santage 24 0-0 10 1 1 2 3 4 0 1 0 15 #3 Santage 24 0-0 10 1 1 1 7 12 200 #3 PGs 2FGs Fits	22 (0)			
10-10 20-07 1-20 17-20 42 14 50 15 14 7 12 200 PGs 2FGs 2FGs Ffs	22 Satisfe	24 00 08	1 0 8 2	0 0 1 15
TGE STGE TTE	TON			
Fige 3FGs Fits	lotat	DE 121 11 20 4	2 14 90 15	1A 7 12 200
1991 Full 429 220 1 330		/Ge -/10	535	Fh:
Second Half 528 20% 7M6 Game 47% 521 850	Frot Half			

1	GAME 1			1	Nov. 1	2, 201	.0
ı	MIAMI					8	9
1	JACKSONVIL	LE				7	7
ı	BankUnited Center	-Coral C	lables.	Fla			
l	(AP) Starting guar	ris Mai	lenim i	Greent	and D	urand	Scot
	combined for 43						
	89-77, in the seas				1000		
	the BankUnited Co	inter.				0.000	70000
	Grantocored a care	eer-high	23 pc	into —	hetting	a career	r-high
	tying four three-po	inters -	and So	cott fin	ichedy	ith 20 a	as the
	Hurricanes shook	off a to	ugh fin	ot-half	challe	nge from	m the
	Dolphins, who adv	anced t	to the r	second	fround	of the	2010
	NIT.						
	Miami took the li		heer	w.160 c	120		
	through the secon						
	pointers during the						
	ing and gave the H	lunicane	e a 76	-64 le	ad.		
	*****					***	4000
	Grant converted 7-						
	point range. Scott Reggie Jehnson o						
	12. DeQuan Jones						
	besting his previou					0.50.50.50	
	Miami improved to			-			
	Haith with its south digits.	accer (pr	11 00:00	on-ep	animit w	an by o	ouoit
	-						
	HOMODIANTE						
		7 50	PT RES	1 1	_	B 51	
		17 64	12 4	7 1	1.1	0.2	25
	CO Front R # 1	1 50	94 8	1 1	0.1	0 8	22
	20 McCragatt g S	1 54	22 7	2.1	2.1	0.1	81
	12 Jaffers	6 00	36 6	1	0 1	0 1	17
	25 Cedell 2 21 Graham 3	4 00	99 1	2	0.1		16
	SS Fictor (2 30	30 0	0 4	0.1	0.0	10
	Tokin 25	88 8-18 1	924 3H	22 1	11.18	1 92	66
		128.7		3000			



(AF) Durand Scott, Malcolin Grant and Reggie Johnson combined for 50 of Mismi's 68 points, but it wasn't enough as Mismi felt to No. 10 Memphis, 72-68.

The Hardonnes (I-I) received their expected scening from quards Scott (20) - who posted his second-straight 20-point performance and fifth of his care of - and Grant (16). But they also upt stallar play from Johnson. who finished with his first career double-double of 12 points and a career-high tying 12 reboon to despits battling fool trouble all night.

Milemi shot only slightly better then Memphis (32 percent), but dom nated the boards. \$1.31. including 23 off the offensive slaps. That +20 rebounding margin is the largest for the Hamicanes since they led 55-31 on the glass in a win over Florids Atlantic on Dec. 19, 2009. Those 23 effensive boards are the most for UM since registering 24 in the game versus the Ovits.

Memphis had a 6-point load with 9:10 remaining, but Johnson spend stratelight points to tie it. The Horricanes took a 63-50 feed with 3:55 to play on a free throw and 3-pointer by Grant.

The teams were tied at 56 with a minute left. Will Column blacked Scott's layup attempt with just under a mineta left, a play that led to a final that seet Chris Correspoke to the line, where he hit both free throws to give Mamphis the lead for good. The Tigers hit 6 of 8 free throws in the final minute to hang on for the victory.

HAMI	re	351	fT	PER	-	9	A.B		5 100
t Thintie	1 05	04	-01	4	5	-6.	1 0	0	0.22
1000	1 02	- 00	30	100	2	- (9.3	- 0	9. 4
2 demand	1 97	90	54	12	A	12	0.1	· \$	0.25
1 South	5-11	- 54	941	-4	4	25	610.	0	2.33
t Grant	£ 5-16	- 24	51	. 7	1	28	1.3		2.35
Albeidt	1/2	90	- 90	- 1	0		9 0	- 0	9 4
Enen	0.5	- 94	- 90		I.	- 4	0.1	- 0	0 4
20100	9.7	91	30	- 4	1	- (0 0	.0	0.18
Ademy	27	- 94	1/2	200	4	3	9 3	-0	1.30
Servege	0.1	00	1/2	0	2	-1	9 0	-1	0 9
Samble	- 52	99	-24		3	- 4	3.3	ಿಕಿ	0.16
TEXM		-		. 5.			75000	70.5	
Tobits	2141	343	33	51	20	63	8 18		1 28

		FGs			aro.				Пs		
Rec But		191			25	5			111		ī
Second Hult	- 1	251			DR.			11	602		Ī
Game	-	223	=		15		=		634		
MEMPHIS	14	214	п	RES	,	9	A	10		5 100	
00 Coleman I f	14	33	142	- 7	2	. \$	2	-0	1	0.20	Ī
11 Witherspoons	14	0.21	141	150	-4	32	-1	13	1	2.34	Ī

			FG:		38 Co	2		ft.	
	Sabita	1544	4.22	30.28	31 29	72 1	0 13	4	10 200
	TEAR				4				
П	Garcia	- 05	3-6	-24	200		3 0	¢	0.35
¢	Stephane	1-1	00	30	0.1	- 50	3.0	0	0.4
1	Earton	61	34	33	0.000	40	0 0	0	0.2
¢	Eac	20	0-0	- 0-0	2.5	4	1 2	4	0.54
5	Easter, Vt.	0.3	04	142	2.1	1	9 2	0	0 11
4	Barton, A	149	- Oct	24	A 2	10	1 1	0	0.19
Æ	Camicde (- 58	-34	\$55	1000	12	1 1	Т	5 31
T	Crawford g	\$10	24	3-0	1 1		0.1	0	1.25
1	100 total	541	34	-14	60040	17		0	1.35
-	A STATE OF STREET			***					

Second Raft	297	200	75.5
CABIT	339	1302	.783
Officials Durante Gli	ston, Sean Carrie	. Alan Spainhour	E01

Atlendance 4,423			
Score by Periods	14	2nd	
Wani	57	- 11	

\$1. 19/19 Semprie

GAME	3	Nov.	19,	2010

MIAMI	88
NORTH CAROLINA CENTRAL	65

BankUnited Center-Coral Gables, Fla.

(AP) Freshman Rise Brown scored 17 points to load Mismi to the 88-85 victory over North Carolina Central. The Harricanes (2-1), who rebound ed from their first loss of the season at No. 19 Memphis on Monday, never brailed and brake the game open with 12 ananymened points early is the second half.

Brown, Garrier Adams and Adrian Thomas each hit 3-pointers during the run and Raphael Akpejieri's three-point play with 12:43 remaining capped the run for a 64-39 Minmi lead. Minmi shot 10 of 22 from 3-

Brewn picked up the scoring load for the Hunicanes' leading scorers, county Male sim Street and Durant Scott, who were averaging 20 points per game. Grant had eight points and Scott scened three, while playing intentionally limited minutes on friday after averaging more than 30 minutes apiece over the opening the games.

Reggle Johnson had his second-straight double-double of the week finishing with 12 points and 10 rebounds for the Herricases.

Brown occred the first seven points of a 10-2 run and helped Miss build a 23-14 lead with 12:34 left in the first half.

The Hurricenes took their first double-digit lead on Johnson's three point play with 4:49 left for a 35-23 adventage.

Atheush the Engles (1-2) stayed within range after Landon Clement' 3-pointer with 2:09 left out the Mismi lead to 35-31, the Hurricanes closed the first half with five ananguers dipoints. School or 's hook shot with 20 seconds left gave the Hurricanes a 43-31 halftime lead.

NC	CU		N	384	п (0	F	7		10		5	23
15	Chester	1	27	0-0	0.2	2	4	4	0	2	.0	1	20
42	Vern		24	- 64	6-5	1	. 5	- 6	Q	1	- 1	.0	10
55	Clement	1	4:54	242	9.1	4	. 0	10	- 1	Ô	0	2	88
15	Learner .	1	31	64	10	2	3	- 7	- 6	1	0	- 1	20
12	/Miterson	ī	10:15	34	44	2	3	27	¢	4	ð,	1	37
51	Steeker		51	- 0:1	6-0	. 0	t	0	- 1	1	5	0	14
10	SCRUPTI		94	- 64	10	9	0	- 4	I	\$	0	- 1	- 3
II.	Sett		3.5	6.6	62	T	. 5	- 6	- 1	2	2	0	21
14	1996		10	0-1	22	L	i.	4	g	9	Ŷ	9	3
30	Monly		94	0.0	0.0	4	2	0	-1	0	9	2	21
21	Teylor		0.0	- 6-6	6-5	ā	0	÷.	¢	0	0	ā	- 2
12	Sime		5.0	6-0	6-5	1	0	0	¢	ð	0	- 2	- 1
12	Chepman.		- 50	. 00	0-0	0	- 0	- 5		2	.5	. 0	4
	TEAM					3							_
	fotore		2448	521	148	29	24	65	34	14	1	11	200
				FQs			SFO				rh		
No.	Half			431			455				500		

MIAMI		76	316	п	u	*			70		SHE
2 701		21	0-0	30	4	3	6	¢	4	٥	0 20
2 Junes	1.1	34	10	347	1	2	9	1	2	0	0.37
2 Johnson		145	- 64	44	53	4	12	1	1	-3	1 13
15 South	- 1	0.9	6-1	H	1	1	2	4	1	0	0 17
2 Grant	- 1	34	5-5	6-5	4		- 5	- 2	-2	-5	1 1
D Alpejo	r	3-1	: 640	24	3	2	- 3	0	1	1	0 11
1. Quigtar		- 54	-64	6-5	2	0	0	T	4	0	0 :
5 Donn		54	36	5-6	2	1	LT	:	:	1	3.2
S. Acons		4.1	24	6-1	1	1	10	2	2	0	1.28
ii Thomas	1	31	2.5	6-0	3	+	- 1	4	1	\$	0.50
2 Switze		34	0-0	342	-6	1	4	1	1	٥	1.5
5 Samble		54	64	.0-0	4	-	-3	1	1	1	0.13
TENA					2	805					1990
Totals		2648	55.22	25.25	40	n	11	U	15		7 200

Totals	349223	40 H H	17 19 6 7 200
	FGs	SFOR	TI:
First Half	406	400	346
Second Half	813	371	.750
GAME	500	455	300

Officials Rev Notili Fart Vision Rill Coventury In Technical feutic NCOM/sine. Warm-filiane Attendance 4.172

Scare by Periods	1st	2nd	Total
Koth Carolina Central	31	34	65
Viges	43	45	34

GAME 4	Nov. 21, 2010

RUTGERS	61
MIAMI	45

Louis Brown Athletic Center-Piscotaway, N.J.

(AP) Reggie Johanna posted his third straight double-double and grabbed a career-high 14 rebounds, but Missel couldn't get past a spinited Rutgers squad and fell, 61-45.

Jonathan Mitchell scored 12 points and Dana Miller had all 11 of his points in the second half for Ratgers (2-1), who fellowed up its home win on Monday with another.

After a tight ternaround fellowing Miami's victory over North Carolina Central in Coral Gables less than 40 hours prior, UM (2-2) straggled to get its offense going and shot just 29.2 percent from the field, while turning the ball over 17 times.

The Horricanes, who were held to 36 points below their season prompts. got 12 points and 14 rebounds from Johnson. However, the backcourt due of Durand Scott and Malcolm Grant - who entered the game overaging a combined 30 points - were limited to eight points.

Putgers used a 14-5 min early in the second half to open a 40-29 advantage. Holding a 52-42 edge with 3:00 left, Retgers secred aine straight to open its largest lead at 61-43 with 1:00 remaining.

Seither from could take control in the first half, when the biguest mangin was feur points for both sides. There were seven lead changes and four ties in the half, with Ratgers using a S-0 sport at the end for 24-20. edge. The Scarlet Knights would not trail again.

After having a 22-game regular-season winning streak against asnoonforence opponents snapped by Memohis Monday, the Hunfcones have lost two of their last three to procenterence foes.

M	IAMI		74	31%	п	MES	1	17	4	70	1	5 188
22	Kirk .	- 1	00	0.6	66	4	1	0	4	-2	0	2 6
II.	2096	1	47	0.0	00	III S	1	-	4	1	1	1 20
42	Jones		4-50	9-0	44	14	1	12	10	2	¢	0 29
<u> </u>	Sorti	I	- 25	150	00			- 5-	2	- 1	0	1 31
弡	Gart	ī	14	14	00	- 1	Ŧ	-	1		Ŷ	1 22
匪	Alphies		- de	0.0	44	100-0	4	4	3	- 6	2	2016
11	QUILTRY		99	94	94	100	4	9:	1	1	9	1 2
垂	Brown		15	14	24	100	1	-1	3	-	0	1.21
誑	ASSTA		91	-94	-00	100	3	- 6	3	- L	9	1 11
胚	Pomas		29	2.0	24	1100	2	-	2	1	¢	1 32
12.	Tacope		- 00	0.0	00	BUILD !	6	0	3	0	Ģ	1 4
45	Canble		0.0	940	04	10.5	-1	9	- 5	1	A.	1 5
	TEAN			11/2			13	- 1			100	
	Totals		1648	540	12.0	9 8	11	41	- 5	17		7 200

	FCc.	SFCe	Fit	
Rest Half	271	.255	754	
Second Half	305	.000	561	
Come	292	217	800	

uniarus	- 75	218		162	(8)	0.95		380	ш	2 168
24 Etter 1	554	0-1	22	. 7	2	12		1	0	1 21
SS Braza	33	0.0	0-0	10.0	4	- 4			1	1 22
13 Bently 1	25	24	0.0	- 4		- 6		4	0	1 34
II liller 1	54	0.0	142	- 3	-1	11	7	1	2	2 22
St. Crown	34	24	0.0		4	٦,	-1	T	0	1 22
62 Camil	95	0-1	0.0	100	t	- 6		0	1.0	1 11
65 - Europens	14	340	20	7.0	1	- 8	-1	2	1	0 50
15 Respins	- 30	0.0	0.0	15.0	4	-0	-8	0	0	1.0+
21 January	48	04	142			- 0		T	1	1.17
22 Kuth	945	0-1	0.0	- 4	4	- 6	10	0	0	0.0+
25 Tacket	- 040	04	00	10.0	4	-0.	10	0	Q.	0.0+
22 Pools	26	0.0	2.2	- 4	3	- 6	4	0	1	5 20
12 Etchi	96	0-0	0.0		τ	-6		ō	ō.	2.0+
TEAR		11830	10,000				4.1			500
Totals	2486	516	8.20	27	26	-61	U	12	4	11 200
	10.00									- 10

Totals	2686 538	820 27	26 (1	17 17	4 11 200
	File	arce	Πı		
Rest Half	.260	.833	750		
Second Half	414	.266	-500	9	
CARE	A28	.511	300		
10000	7777		C 1400		

Officials Pay Discrett, Ins Limbras Wiles Faces Retricts four: Fulgerstions Mismittee

Score by Periods	18	and	Total
Dieni	20	25	45
Eurgen	24	- 37	- 61

GAME 5

MIAMI	79
McNEESE STATE	59

Nov. 24, 2010

BankUnited Center-Coral Gables, Fix.

(AP) Restleman Ries Brewn secred 55 points to lead a balanced attack in Warmi's 79-59 victory over McNiesse State. Brown, who shot 4 of 8 from 3-point range, was one of sixHundoan as to finish in double figures

Miami (2-2) extende da 12 point halftime lead to 54-32 en tre 3 point ers by Makedo Grant and one spiece from Duxand Scott and Garrie Adams during the first 3:14 of the second half. Donnaran Kirk's jumper with 7:34 left gave the Hurricanes their biggest lead, 71-44.

Scott and Regide Johanna scored 12 points each, while Adams added 11 and Belgnan Jones and Grant had 10 apiece. Grant also finished with nine assists and zero tempers.

Johnson grabbed nine rebeunds, just missing his fourth straight decble-double. Freshman Raphael Algefied put up a barn- sesson-high four blocks in 11 minutes.

Diego Kapelan led the Cowboys (2-3) with 24 points on 9-ef-55 sheeting, including 6 of 10 from behind the arc.

Miami never traffed after Scott's 3-point play for a 25-24 lead with 6:37 left in the first haif.

Brown's third 3-pointer of the first half increased the Horricanes' lead to 32-24 with 4:02 remaining Johnson secred two backets in an 8-0 sport, which gave Minni its biggest advantage of the first half, 40-27, en route to a 42-30 lead at the break.

The Countrys one off to a 7-0 lead in the first 2:40 helded Patrick Richard's two field goals and Kapelan's 3-painter. Richard and Rapelan score d 21 of the Cowboys* 30 first half points, but Richard was held scoreless in the second half and finished with 13 points.

McNEESE ST HE 396 FT REE F TP A TO B S MIN Extend P + 5/4 tol 5/5 E 5 /5 / 5 / 5 / 5 / 5

	Totals	22:44	11.34	4.6	2 1	59	25 24	- 1	1-200
\equiv	TEAM	-	-	. 101	4	-	- 1	_	
盔	Quen.	66	60	54	1 1	. 0	3 1	-6	1.1
狂	FO Sace	0.0	- 60	90	100	. 0	5 0	¢	0.14
25	Uartin:	57	14	00	0.1	- 5	1 1	.0	0.14
氮	Fields	- 66	- 60	94	0.1	- 0	3.0	¢	1.2
10	Fegs	- 65	00	0.0	200	. 0	3.0	1	1.3
益	Bitthel:	1.6	14.	90	2 0	- 3	3 1	0	1 16
a	College 1	24	24	90	200	- 6	3 1	0	1 32
90	Rapelan	946	640	0.0	8. 3	24	3.3	0	1 80
蘣	Dario C	14	66	90	9 0	- 2	3.2	- 5.	1.20
84	Richard D.	5.7	00	24	5.3	- 6	5.2	1	0.12
940	Programme Co.	375/4	100	100		3.4			41.00

Totals	22:44 11:34	44 2	12 50	16 14	1	1.700
	FGs	SFGs	Fli			
Pertine	.393	279	\$00			
Second Half	.304	416	990			
Game	344	415	900			

MIA	AMI		14	374	п	RCI	1	17		10		5 188
21 1	1761	1	46	66	22	- 2	ė	10	1	1	é	1 15
45 0	amble	1	140	00	0.0	- 5	- 2		3	1	0	2 56
42 1	pinnega.	+	. 55	0.0	2.2	- 9	0	12	. 1	4	1	1 19
01 3	DOE:		440	148	3-5	1	. 0	12	- 5	:	0	2 21
G8_ 0	icret	1	440	26	90	- 2	1	10	.)	¢	0	0.28
10 4	Notice:		0.5	00	22	4	-1	- 1	- 3	Ç	4	2 11
11 3	Jugar		.00	00	940	- 0	.0	. 0	7	0	0	2 1
15. 1	2040		57	46	2/2	- 4	. 5	16	.)	- 2	0	2 27
22 1	Refer .		26	90	0.0	- 5	-	- 4	- 3	- 2	2	0.56
25. 3	(dati)		+1	36	0.0	- 4	0	11	- 5	:	1	1.25
50.1	homas		0-5	0.2	90	- 2	-1	- 0	- 1	1	1	0.19
22 1	100004		0.0	0.0	0.0	- 0	1	0	. 2	-	0	1 4
	DAY.					- 4						
	otate		29-56	10.22	111-12	40	11	T'B	22	13		7.200

1840		4				
Totate	29-56 10-22	11-12 40	11 78	22 13	•	7.200
	PGo	SFGo	FI:			
FirstRuit	.556	500	1,000			
Sepand Hulff	.300	457	500			
CAME	.51%	455	.917			

Officials Lamie Luckle, Bernard Circon, Ray Perons. Terrivinal fouls: If theese State-Lone, Ulawidings.

Score by Periods	Set	Ind	Total
McKesso State	20	29	. 10
Man	42	17	71

GAME 6 Nov. 27, 2010

MIAMI FLORIDA GULF COAST	87
FLORIDA GULF COAST	75

Alico Arena-Fort Myers, Fla.

(AP) Malesim Grant posted his second 20-point performance of the season to lead Miami to an \$7-75 victory over Florida Gulf Coast.

Burand Scott added 15 points and a season-high eight assists, while Rarries Adams tied his care or high with 13 points for the 'Cares (4-2).

Reggle Johnson added his fourth double-double of the season with 11 peints, 10 releands and two blocks. Adrian Thomas had 12 points off the beach as five Harrisanes finished in double-figure sporting for the third time in six games this season.

Anthony Banks scored 21 points and Reed Baker 20 for Rerida Gulf

Mismi hit 10 of 20 3-peinters in the first half to take a 50-30 lead. Grant hit five treus in the first half and finished with a corner-high sh Nitting at least one 3-pointer in 13 straight games - the second-lengest active streak in the ACC, behind Flerida State's Deletidas Deletys, who has hit a 3-pointer in 14 straight sames.

The Hurricanes finished with 13 Js, just two sky of the school record.

Holding the Engles scoroless for a 4:40 stretch in the flest half, Warn went on a run of 11 engagivered points and led 28-17.

Mismi's biggest lend vias 17 in the second half. FDCU drew within seen

FE 3FE FT NEB F TP A TO B S MN 7 47 86 28 8 1 18 1 2 0 0 82

82	Justineon	4 24	1.99	144	23.00	11	1 2	2 0.71
35	\$00E	g 5-1	10	44	400	200	0.2	0 3 14
11	Scott	1 74	611	0.0	200	. 23	1.1	9 2 41
10	Aligedica	100	10	142	100	100	0.0	1 0 4
証	Brown	- 34	2025	330	9.13	300	1 1	0 0 11
22	100	36	120	44	- 60	2005 B	0.2	0 0 17
35	Enimas	- 19	1000	44	- 1	12	0 1	0 0 25
15	Torse	- 33	- 52	0.0	0 :	000 H	0.0	2 0 13
五	Sattle	- 8	- SO	9-9	100		0.0	9 0 0
_	120.00			_	-			

Notate 25-65 (3-62 26-27 36 26 87 16 15 5 5 200

	FDs	36Gc	FTs
First Half	18	500	.557
Second Half	349	233	562
(Control	400	307	10.5

1000	79.	216	100		3.60	14.	-6	18		2 1011
12 Snyder . 1	1 14	.00	0-0	0	4.	2	0	1	0	0.14
20 Figur 1	14	24	24	- 5.	4	11	1	4	0	0.21
12 Barks	9-14	000	5-00	-11	1	21	1	1	0	0.15
33 Biller (\$-15	28	250	- 1	1	20	1	0	0	2 29
21 Rivers 1	24	- 54	14	+	1	. Ş-	\$	2	0	2 05
34 Seafay	2-2	0.0	0.0	9.	1	. 0	¢	9	0	0.6+
25 Tandel	141)	27	160	-0	2	20	2	4	0	1.29
12 Miller	0.0	- 50	00.	- 0	- 3	. 3	¢	0	9	0 5
11 Lutterheus	2-9	9-9	0-0	- 2.	2.	. 0	0	0	0	0. 2
45 Segna	3-9	500	940	9.	4	0	0	0	9	0.00
22 Murray	1-0	3-0	0-3	0.	7	0	0	0	0	1 2
24 Lyte	5-3	0.0	0-3	- 1	3	0	12	1	0	0 2
25 Brain	3.0	141	142	- 0	Ŧ		0	1	0	1.15

TEAR		- +				
Totals	25-69 9-29	1425 22	29 75 19	14	1	7 200
	FDs	3FQ1	FTs			
First Half	452	356	.545			
Second Half	.429	364	571			
A.Luck	4.44	100	244		_	

Officials: Earnie Fresi, Franti Raposo, Alan Spaintous Technical fouls: FOCU-Vone, Milami-Vone Attendance 2 862

Score by Periods	1st	24	Total
Viani.	10	27	107
I mide Guif Coast	39	26	75

GAME 7

Nov. 30, 2010

MIAMI	86
OLE MISS	73

Banklinited Centes-Coral Gables, Fix.

The Hurricanes defeated visiting Ole Miss Tuesday right, converting 10 of their final 11 free throws to hold off a secondhalf rally for the 96-73 win at the BankUnited Center,

Miami (5-2) controlled the action from the start, jumping out to first half lead of 18-4 at the 13-minute mark and 42-17 at the four-minute mark before taking a 57-27 advantage into the half over Oie Miss (3-2).

However, the Rebels used a 29-8 run over 10 minutes in the second half to cut the Hurricanes' lead to nine points, trailing 79-70 with 4:12 remaining in the game. But strong Miami free throw shooting down the stretch segured the 17th. straight non-conference home win for the Hurricanes.

Durand Scott scored a season high 27 points to go along with six rebounds and six assists and Reggle Johnson turned In his fifth double-double in Miami's last eix games with 17 points and 10 rebounds to lead Miami to its first statement. win of the 2010-11 season. Scott finished the night 12-of-13 from the line, hitting some key shots down the stretch as Ole Miss made a late rally.

Adrian Thomas hit on 4-of-5 three-point attempts in the opening period, eventually cooring a career high 17 points to lead the Hurricanes' perimeter game.

The 'Cares shot 50 percent from the field, held a 21-to-4 edge in second chance opportunities and out-rebounded the Rebels, 41-to-30.

OLE MISS HE SHE IT HER I IP A TH B 5 MM

	Totals:	2740	9-24	1044	30	20	. 13	12	7	-	4 200
	*Enil				- 4				\equiv		
42	Ces	91	0.0	9-0	- 0	0	÷	- 0	¢	0	0 5
益	Graham	142	14	4-7	- 3	2	15	1	\$	1	1.8
匪	Shirt	14	04	0.0	- 8	2	- 2	Ď.	-6	¢	0. 14
<u>a</u>	Nelson.	04	.04	28	- 0	7	- 2	-1	1	.0	1.0
25	Gastian	1 47	-14	0.0	4	Σ		- 2	1	0	1.2
哥	Willett	1 24	- 24	66	-4	3.	- 6	9	4	Ŷ	1.3
12	Waren.	1 140	541	24	- 8	7	- 23	-)	T	1	0.34
60	Buttiner	1 24	04	90	4	4	. 4	- 1	7	1	0.24
93	HERRY	1 44	9.0	9-0	-5.	4	-	- 2	1	0	1.27

	FGs	SFDs	FTo	
First Half	333	192	625	
Second Half	-515	539	533	
Cane	426	. 575	714	

MIAMI	re	374	п	700	t	p	4	n		S MI
45 Camble	1 20	0.0	0-4	- 4	1	4	1	1	0	2.1
42 Jamesa	1 904	04	54	10	1	17	1	1	1	1.3
C1 Seet	4,701	. 14	124	11.6	.2	27	. 6	1	0	1.2
CG Start	1 24	- 64	542	- 1	1	-1	-1	4	0	0.3
25 Adams	1 10	142	24	_1	0	_ 6	1	2	0	1.2
15 Boan	- 14	54	040	-2	-2	- 2	- 1	4	0	0.1
22 Kits	0.0	0.1	-54	- 1	0	- 1	- 0	-1	. 0	0
26 Thomas	61	- 54	0-0	- 5	1	17	1	2	0	1.2
33 Johns	34	0.0	0-0	- 4	0	. 6	0	1	0	0.1
Tages				- 1						

Totals	3040 549	19-27 41	12 %	17, 13	1	0.200
	FGt	3/ Gt	Fits			
First Reft	.808	51%	500			
Second Huit	223	147	.727			
CAME	500	421	867			

Officials Pay Net II, William Humas, Tim Netter Technical four-Ole Westleadner Short, Marristone Attendance: 4,432

Score by Ferlock	14	Sed	Total
Die Mits	27	.45	73
Migni	57	29	85

IT'S ALL AROUT THE LI **U**Basketball GAME 8 Dec. 4, 2010

MIAMI 79 WEST VIRGINIA 76

BurkUnited Center-Coral Gables, Fla.

(AP) Malcolm Grant scored a career high 26 points to lead Miami back from a 13-point deficit with 12 minutes left to defeat West Virginia, 79-75.

The Humicanes (6-2) scored on 14 of 15 possessions down the stretch, sank eight of their last nine shots and made four straight free throws in the final nine seconds to seal the win.

West Virginia (5-2), playing for the first time this season on an opponent's court, was up 54-41 before Miami railled. Grant's three-point play out the deficit to one, and he then sank a 3-pointer that gave the Hurricanes their first lead of the second half, 66-64.

Reggle Johassen's layup put the Hurricanes ahead to stay, 68-68. Durand Scott's driving scoop with 28 seconds left made it 75-71. Grant went 13 for 14 at the line, including the game's final two points with 6.3 seconds left. Scott then intercepted a pass to clinch the win.

Johnson, who is averaging a double-double this season, was limited by foul trouble to 20 minutes but still managed 14 points and seven rebounds. Adrian Thomas added 13 points, including consecutive 3-pointers to trigger Miami's raily.

The Humicenes won their fourth game in a row and their eighteenth consecutive nonconference regular-season game at home. West Virginia, which lost only seven times last season and reached the Final Four, has been beaten brice in their past four games.

WEST VA	146	294	н	888	+	19	AN		5 888
OS James F	547	14	34	- 5	-	114	1.1	1	1 34
të kildi f	0.1	-00	56	- 1	1	- 6	1.5	Ĉ.	5 2
41 Flowers f	01.4-1	-00	38	- 5	4	13	1 2	4	2 24
CI - URPHI E	3-15	340	3.7	7.	1	18	2 1	¢	0.39
IN ROPE I	- 54	24	94	- 1	3.	20	3 0	Ç.	1 27
Thereughner	- 01	01	94	- 8	4	- 0	1 1	¢	0.15
Witte	- 50	60	96	- 0	Q.	0	0.0	0	0.0+
11 Wattier	24	-04	940	- 1	2	4	1.2	0	2 24
SO Jerrerge	2.2	00	0.0	- 6		4	3 1	1	0.16
22 Pepper	1/6	34	90	- 0	1	1	3.6	¢	R TEN
TEAM				- 6	=				
Todata	90.00	3.95	79.3	4 15	45	786	46.46	-6	3.900

Totals	24/65 7 22	2140 27	22 74	14 12	Σ	1200
	PGs	SFGs	Fli			
Pertmet	357	111	924			
Second Half	319	452	100			
Caina	252	110	676			

MIAMI	74	3/4	H	REE		77		31		5 168
45 Gamble	1 50	90	01	1	4	2	. 3	.0	0	1 19
40 Johnson	1 544	.00	47	-7	4	14	3	1	0	1 20
G1 Sort	\$ 540	1/2	0-0	- 4	1	11	2	15	0	2 30
00 Smrt.	1 14	14	13-1	1.2	4	26	1	2	0	2 22
25 Adams	g 440	O.F.	52	- 1	0	9	2	4	0	3 31
10 Akpelled	.00	0.0	0.0	-0	4	. 0	1	¢	0	0.14
IT Drawn	- 04	00	90	-1	. 0	- 2	- 3	0	0	
22 16/4	1.0	0.0	0.0	-1	1	. 2	1	¢	0	0.0
50 - Thumas	:440	47	55	-3	4	-13	- 3	4	0.	0 33
II light	196	00	0.0	- 1	0	- 2	3	1	0	1 11
Team	745	1000		- 6		500	Up.	11	100	
Totals	24-55	5-85	11-2	1	20	79	13	11		¥ 206

10001	45.00 5.00	BF 84 4		 •	***
	FGs	3fGs	fft		
First Ruit	.407	500	.727		
Second Half	556	500	.796		
CAME	471	200	790		

Officials: Hart Heas, Jeff Clark, John Caroli Technical fauls: Nilest Virginia-None, Milami None, Attanctures: 6,54%

Score by Periods	141	2nd	Total
nied iligino	35	45	76
Mark.	31	48	-79

GAME 9 Dec. 12, 2010

MIAMI	68
STETSON	54

Banktinited Ceriter-Coral Gables, Fla. | Las Vegas Holiday Hoops Classio

(AP) Adrian Themas scored 13 points and Malcelin Grant added 11 to lead a balanced attack for Milami in a 68-54 win over Stetson.

Durand Scott chipped in nine points for Miami (7-2), which has won five straight and improved to 6-0 at home this season.

Miami went on a 17-3 run in a seven-minute span in the first half to take a 25-14 lead and never looked back. During the pivotal run, Thomas scored eight points including a pair of treys.

Thomas finished with three threes to climb into UM's top 10 in career three-pointers, Iying Kevin Norris (1994-98) with 134. He needs just two to move into a tie for minth place with current assistant coach lake Monton (1968-93).

The Hurricanes took a 31-20 lead and opened the second half with a 22-5 run to take a commanding 53-25 advantage following a three-pointer by Rion Brown.

Milami shot 42.3 percent (22 of 52) from the floor compared to Stetson, which shot 41.2 percent (21 of 51).

Miami didn't score a fast-break point but it outscored Statson 19-6 on second-chance points. The Hurricanes have won eight straight in the series by an average of 21.3 points.

Stetson (3-5) was led by Ridge Graham, who scored a gamehigh 14 points and grabbed even rebounds.

STET	SON		n	316	п	m	r	TP	A	10		5	MS
35. Sep	dan, F.	*	6-12	14	14	7	2	14	1	7	0	1	11
15 lec	100	*	111	34	160	- 1	- 2	- 1	-0	3	0	- 1	-11
II Rs	direct.	4	50	5-0	0-0	0	3	0	0	0	0	. 0	14
12 ide	iden	ī	34	34	0-3	-	- 1	- 3	3	-	3	- 1	-38
30 Grs	nan, A.	î	194	34	0-0	- 1	+	- 4	0	2	0	-1	25
12 No.	1975		34	.52	0.0	- 4	2	2	2	- 5	0	:	13
21 Pa	1	_	132	.00	142	- 2	- 1	- 5	1	0	0	.0	11
22 PM	Simin.		2.5	942	44	- 2	3	- 1	1	2	0	0	35
24 MB	паттеу		- 54	90	64	-:	-1	0	.0	- 2	. 0	1	13
54 Fp	bee		: 24	5-0	0-3	- 4	1	4	1	0	-	0	- 25
15	N .					- 5							
lot	air :		22 61	518	7.52	20	18	54	11	18	1	1.0	200

	FDe	3FGs	File	
First Half	345	125	500	
Sociand Half	490	400	603	
Came	412	276	.162	

MIAMI		n	314	п	MB.	r	TP	A	79		5 168
5. Sentire	1	24	50	24	7	1	- 6	1	2	1	1 21
2 Johnson	1	24	50	0.0	7.	4	- 6	- 2	- 2	1	1 23
Scott	f	24	24	1-0	4	1	. 9	- 2	1	2	0.23
S Seet	1	24	28	5.5	- 0	1	11	-2	- 5	9	0 22
5 Adens	1	15	0.2	24	- 2	. 2	4	- 5	3	0	1.74
3 Alipejori		10	. 50	0.3	0	1	- 2	¢	0	9	0
1 DOM:		20	0-0	9.9	- 2	. 2	- 0	0	0	2	0 1
3 Brown		24	14	6.0	9	-1	3	1	- 1	9	0.13
2 100	- 3	22.	39	20	0	1	. 4	ç	i.	9	1.16
D France		4.7	34	24	- 4	1	13	¢	0	9	0.25
1 lores		24	59	2-9	- 6	1	- 5	- 2	-1	1	1.1
Team			2.1		- 7					47	
Totals	- 2	43	\$-21	14-21	2	14	40	15	18	3	\$ 200

2000	11/71 7/11	2742 18	4	24 25	_	T. 10%
22.0000	FOs	3FGs	FTs			
First Half	433	250	.902	11		
Record Haif	444	462	618			
SARE	423	351	76.2			

Officials Dwayne Stadden, I.E. Coldwell, Patholi Adams Technical fouls: Station-Bone, Milam Home Attendions; 4,551

Score by Periods	1:0	2rel	Total
Details	25	34	- 54
Vitami .	91	37	6%

IT'S ALL ABOUT THE LJ

GAME 10	Dec. 18, 2010

UCF	84
MIAMI	78

BankAttantic Center-Sunrise, Fla. | Orange Bowl Classic

(AP) Unbeaten UCF gave up 17 consciontive points in the first half before Kelth Clanton led a ratio that holped the Kaights beat Miami, 84-78, in the Grange Basel Sasketball Classic.

The Knights trailed 43-31 late in the first half, their largest deficit this season. Claston scored all but one of his 14 points after heiftline, and Marcus Jordan scored 23 before leaving the game due to injury with 64 seconds left.

The Reight (10-0), off to their hest start since 1979, are on the verge of cracking the Top 25 for the first time. The Hamicanes (7-3) had wen five games in a row, and they less to UCF for the first time in seven meetings.

UCF shot 15 for 20 (75 percent) in the second half.

Miami led 47-45 when the game was delayed for 25 minutes in the secend half because of a power estage in the area. The Keights were at their best after that, penetrating into the lane repeatedly done the stretch isalish Sylois bit a left book to give UCF its first lead of the half, 59-58, with eight minutes left. The booket came during a stretch when the Keights scored on eight of nine possessions, and they stayed alread the rest of the way.

The Harrisones get within three points when Maleolin Great was finded hilling a three-pointers. He converted the free three and Minni was down 75 75 with 38 seconds to go.

Nursing a three-point lead, UCF missed four consecutive free throws in the final 34 seconds. But Sykes made an interception before Mismi could attempt a tying shot, and Dave Diakite's two free throws sealed the vals.

UCF	16	354	п	10	-	19	A TE		5 100
of District 1	- 36	04	34	- 2	8		0.1	0	2 14
22 Clarcon f	-64	01	24	7.	3	14	1 1	4	1.3
10 Miconta 1	- 24	04	90	-4	T.	14	0.0	1	0.19
Cf. Rumpte 1	24	11	54	\neg	4	15	2 6	0	0.14
CS Jarden (345	21	14	-9	81	20	5 4	Ç.	0.3
11 Son	- 24	24	- 50	- \$	4	- (0.2	0	0.25
12 Young	01	01	96	-0	0	- 6	9.16	-0	1000
21 Sayner	14	0.0	00	4	2		9 6	0	0.55
22 Tolers	14	- 64	34	-2	4	1	9 1	0	2.26
41 Heads	+4	0.0	3-7	10	- 81	11	0 1		1.2
TEAM		100	1100	- 3		100	115.51	00	2236
Totals	2846	5-54	214	120	8	24	8 11	4	1 200

	FGs	9F0s	File	
First Balf	.345	111	967	
Second Half	.754	\$00	455	
Care	344	357	483	

BALABAL

miami	16	31.6		rea.	3.5	HP.	· A	ш	ш	3 100
45 Camble 1	22	0.0	0-2	- 1	1	4	0	1	2	0.25
42 Johnson :	21	- 04	20	- 6	1	- 6	- 0		1	1 10
01 South g	645	0.0	44	4	1	18	- 5	1	0	1.3%
CC Steric g	- 54	51	14	- 1	1	45	. 4		-0	0.36
25 Adams g	- 06	-01	742	- 5		7	0	-1	0	2 21
L Albeiot	- 00	0.0	342	-T	2	- 1	- 0	4	0	0.3
II Boan	04	0.1	0-0	-0	0.	.0	0	Ŧ	0	1 5
22 NW	24	0.0	00	-1	1	4	0	4	1	2 6
30 Thomas	40	41	0.0	- 5	1	12	- 0	.0	0	0.30
St. Jones	+4	0-1	54	- 2.	1	. 9	1	4	¢	0.15
22 Srivoope	.00	0.0	0.0	-0	0	- 6	0	-6	0	0.1
Team				-7						
Totals	HE	742	25.50	×	25	75	10	11	4	5 300
	FO		39	De		Fib				

Totals	2547 741	35-20 M	25 75	10 11	4	5 300
	FGs	SFCs	Fits			
First Half	487	554	.768			
Second Hutt	.407	500	.647			
CARRE	124	818.	500			

Officiale Paymord Styces, James Berker, Bill Calington, In. Technical fruit (CF-Some Mismelflore Abendonus 12 486

Score by Preliate	14	2nd	Total
CF.	- 55	- 55	54
(ien	41	25	71

GAME 11

MIAMI 79 ORAL ROBERTS 59

South Point Arena—Las Vegas, Nev. | Las Vegas Holiday Hoops Classic

(AP) Malcelin Grant scored 15 points to lead Miami to a 69-56 victory over Oral Roberts on Tuesday at the Las Vegas Holiday Hoops Classic.

The Humbanes (8-3), who won for the sixth time in seven outings, also had Reggle Johns on post his sixth double-double of the season with 14 points and a game-high 12 rebounds. Surrand Scott with 14 points and times assists and Garries Adams with 10 points.

Bequan Jones added eight points and two blocks for his third straight game with eight or-more points.

Miami started the second half with an 11-2 run that erased a 33-28 halftime deficit and provided a 39-35 lead with 15-44 left.

After two three throon by Grant — who finished a perfect 9-for-0 from the shortly stripe — gave Minni a 37-35 advantage, the Golden Eagles (4-7) never reclaimed the lead.

Commissione Morrison led the Golden Engles with 20 points, while Dames Bell-Holter had 16 points and aine rebounds.

Miami held a cheeting advantage of 52.4 percent (22 of 42) to Oral Reberts' 35.5 percent (18 of 61), while size converting 81.6 percent from the line (22-27). The Huminanes also out rebounded the Goldon Earlier 34-20.

MIAMI		14	24	п	100		17	4	10		5 188
Ct Sme	1	46	10	5-6	- 8	- 2	14	1	2	0	0.33
CE Grant	+	26	.04	94	- 9	- 9	15	- 2	-1	Ŷ.	1.14
22 Kirk	3.	0.0	0.0	90	0	_1	.0)	¢	0	1.4
25 Adams	. +	36	34.	31	- 2	4	10	. 2	-	¢	2 25
42 Jameson	9	1412	0.0	90	1.7		14	. 3	-2	_1	2 25
10 Albeion		01	00	24	- 4	-1	- 2	.2	¢	Q	1 12
16 Boat		.00	90	24	-1	. 0	-1)	-2	0	0 10
50 Trense		.14	1.5	0.0	_6	_1	_2	. 3	-1	0	1, 30
SI James		. 56	00	32	- \$	- 2		3	1	\$	1 18
22 Sweeps		96	00	0.0	- 0	1	. 0	,	¢	0	2.2
45 Gamble		100	00	90	-0	1	- 2	-2	ç	0	1.1
TENM					_8						
Totals		22 42	14	22-27	- 24	25	69	4	24	1	¥ 200

- IVANI	44.74 17	25.57 54	4 11	10.	7.400
	FGs	SEGN	FT:	1	
First Ruit	414	250	692		
Second Huff	.565	400	929		
GAME	324	111	\$15		

Officials Par Adams, Affect Emith, that Bland Technical folia: One Potentialisms, Villami-None Attendance, 1,232

Score by Portacls	Set	2nd	Total
Oral Roberts	31	23	56
Mart .	24	71	69

Dec. 21, 2010 | GAME 12

Dec. 22, 2010

MIAMI 73 RICE 67

South Point Arena-Las Vegas, Nev. | Las Vegas Hollday Hoops Classic

(AP) Malecha Great scored 25 points, highlighted by six 3-pointers, is lead Miami over Rice 73-67 on day two of the Las Vegas Holiday Hosps Clientic.

Grant, who missed just the shots from behind the arc, was 5 of 6 from the free throw line for the Herricanes (9-3). He also was one points by of a current high and snapped his streak of consecutive free threvs at 33 when he missed with 4.96 left in the game.

Aroston Kazemi led the Owls (6.5) with a career high 26 points, and added 14 rebounds for his servests double-double this season. Lacro Keipers added 12 points and Terrir Jackson 11.

Berand Scott acided 10 points for Minmi, who tied a season high with 12 3-pointers at a season-high 56.5 percent. The Marricanes finished 48.9 percent from the field and 72.7 percent from the line, as Reggle Jelenses added 5 of 5 sheeting from the shartly strop.

After Rose cut the Memicroses' lead to 43-41 with 13-45 left, Grant hit back to-back 3-pointers. Rise later out the lead to three points twice, the last at 53-50, but Mismi responded with eight straight points — including back-to-back Grant 3-pointers. Mismi hit 6-of-7 fees throws in the final 45 occurds to secure its second-straight win and its second in the last eight games.

MIAMI	п	316	FT.	HB	1	1P	A 70		5 MS
32 590000	1 32	040	0.0	1	1	4	1.0	0	2 14
42 Julyann	2 30	90	6.6	- 6	1	1.7	2 0	2	0 22
91 5oot	g 34	24	2.2	- 1	1	10	2 2	1	0 34
33 Scient	1 542	-14	14	9	4	13	3.2	9	0 17
25 Adams	4 14	28	192	- 4	12	. 2	2 1	0	0.33
23 Aligefort	5-9	- 50	0.0	- 5	3	. 5	0.2	0	0 5
III. Brown	34	54	64	-1	3	. 9	0:0	0	0 1
22 100	- 33	- 0.0	6.0	- 9	4	9	0.0	3	0
92 - Thimas	- 14	92	0.0	- 2			::	9	0.22
25 John	- 34	33	34	-2	3	- 3	1.1	9.	1 15
45 Santas	24	- 20	642	-2	1	4	1.1	1	1.11
TEM	1074	0310	USU	. 2			4.1333	000	1500
Totals:	22.45	13.2	342	2.3	13	73	14 11	- 2	4 200

	56.77 50.5	2746 52	20 18 5	1 36 A 7 KH
Taranta and American	FDs	3FGs	Fits	
First Half	45%	500	554	
Record Half	534	427	346	
Gami	419	365	727	

RI	CE	n	216	п	**	×	19		11	ĸ	5 303
24	Kephil	# T-81	0-0	156	4 24	2	29	1	:	9.	0.11
35	(Outpers	1 47	- 15	14	- 2	2	12	Č	Ŧ	0	1 3
52	Ligrarian	£ 50	100	6-3	-8	100	- 0	- 1	٥	4.	0:17
11	ladam	\$ 32	182	66	0.	т	11	- 6	Т	3	0.88
12	Pringer	1 35	200	64	-6		- 6		1	9	0.13
17	F2963731	95	- 55	160	- 2	ri.		- 1	4	9.	3 11
34	Frazele	94	59	0-3	9	7	- 0	-1	1	9	0 3
11.	Brainch	- 14	50	93	- 0	4	2	· Ç	3	9	
12	Beckly	53	50	6-5	- 5		୍ଦ	-	0	0	0 4
誑	Stamon	4-9	54	64	- 4	3	•	¢	9	4	1 27
64.	Remode	53	50	6-0	9	1	. 3	C	0	0	0.64
	TEAM				- 4						
	liotaix .	20.49	748	292	12	35	67	15	18	1	6 200

	FDs	3PGc	File	
First Half	417	500	562	
Second Half	433	250	799	
SAME	479	351	714	

Officials Art Seath, Ward Bland, Glann Furt. Technical fools: Flor-Hone, Warni-Hone Attendance, 1,365

Score to Periods	tot	2nd	Total
Viani	24	19	79
-Size	29	19	67

GAME 13

MIAMI	69
AKRON	61

Dec. 23, 2010

South Point Arena-Las Vegas, Nev. | Las Vegas Holiday Hoops Classic

(AP) Reggie Jehanne scored a season-high 21 points and pulled down 12 reboards to lead Miami post Akron 03-61 in the final round of the Les Veges Holiday Hoops Classic. The Horrisones (10-3) west 4-0 in the Glassic, including a 3-0 mark in Les Veges this week.

Malcote Great added 17 points for Mismi, highlighted by an 11-of-12 effort from the free throw line, while Dunned Scott added 12 points and a season-high size rebounds.

Brett McKnight led the Zigs (7-5) with 20 paints, as Alaca flaished 6 of 27 from 3-point range and 2-1 at the Classic.

Mismi, which was a serson-law 1 of 11 from 3-point range, extended its 38-22 halftime lead to 57-35 with 10 08 left on two Griet free threes.

Alicon respected with a $10-2\,\mathrm{ms}$. But the sport ended after Jehrson's clock with $4.51\,\mathrm{left}$ crossed the skock above the backet to short down. It seems was fixed.

Miami went 6 of 6 from the line in the final 1:26 to contail Akron's late rally, and effort a poor 3-point shooting eight by outscoring the Zipo 26-12 in the point.

AKRON	FC.	366	п	阳		19	A	m		5 ton
12 Detirois 1	25	-64	64	7	5	18	1	1	0	0.25
44 Marina I	34	9.0	0.0	- 6	1	- 1	9	-1	Ŷ.	0.3
C4 Mithiett g	26	24	24	¢	2	. 1	1	1	0	2.8
CS U.C. energing	- 37	14	44	4	3	-11	- Ģ	Á	ŷ	0.56
II Aires [0.0	-04	0.0	_:	2	. 0	4	1	0	2, 20
12 Roberts	1:10	0.7	96	- 2	2	- 2	1	-2	0	0.2
22 0 60	28	0.1	0-0	- 5	1	4	- 0	1	¢	0.75
22 0 9 7 7 7	142	34	14	-4	4	25	3	-2.	0	1.25
21 Egypt	94	2.0	94	- 0	1	- 9	9	- \$	0	2 4
54 Baros	0.1	0.0	0.0	- 8	1	. 0	9	- 6	0	0.22
TEXA				2			ш			2010
Tolkita	25.62	4.21	13.20		25	45	-	12		5 300

	FGs	SFDs	Flo	
Pleat Half	292	.000	.571	
Second Walf	36%	284	120	
Carte	329	222	550	

MIAMI	FE	164	п	88	1	19	A N		5 100
32 Stroops f	14	0.0	54	- 1	1	. 1	0.0	0	1 34
40 James T	914	04	5-6	12	4	73	1 4	1	2.2
61 Sont g	.54	0.0	67	- 1	-	11	1.5	1	0.35
CS STREET (34	64	13-9	2.4	0	17	1.1	. 0	0.35
M. Athens II	14	-0.0	-24	-1	- 5	4	1.2	-1	1.34
15 Brain	00	0.1	9-0	- 1	0	0	2 6	- 6	0.1
22 K/K	01	040	66	-1	1	¢	0.2	1	0.1
SE TROMBI	16	14	22	-1	Ŧ	7	1 1	Q	1 :
22 /2/69	24	0.0	90	- 1	- 2	- 4	9 1	. 0	0.1
45 Camble	- 12	0.0	54	- 2	Ŧ	τ	0.1	0	0.54
Team				- 8	-				
Tobale	21.66	1.01	24.3	40	18	48	9.15	4	5.306

Team		3 :			
Totals	2.46 141	2630 40 1	1 6	9.15	4 5 300
	FGs	SFDs	Ffs		
First Built	.400	143	\$15		
Second Raff	.460	000	650		
CAME	,426	594	755		

Officials Rick Crawford, Africa Smith, Pat Adams Technical fruis: Altronologie, Miland-Rote Attendance, 974

Score by Pweces	148	and	NOTAL.	
4,419/1	22	- 29	61	
0.95	3	31	- 0	

IT'S ALL ABOUT THE L

62

 GAME 14
 Dec. 30, 2010

 MIAMI
 94

 PEPPERDINE
 59

BankUnited Center-Coral Gables, Fla.

(AP) Malcolm Grant scored 22 points to lead Miami to a 94-59 victory over Pappardine on Thursday right.

Miami (11-3) never trailed as Grant hit three early 3-pointers to help the Humicanes build a 27-13 lead with 8-43 remaining in the first half.

The Waves (5-11) reduced the margin with a 10-2 run in the rext 4:05. Keion Bell's two free throws capped the spurt and out Miami's lead to 29-23 with 4:38 left.

Miami responded with 12 points behind 3-pointers from Durand Scott and Adrian Thomas. Thomas' 3-pointer with 49 seconds left in the half increased the Humicanes' lead to 43-23.

Grant was one of four Hurricanes who scored in double figures. Scott finished with 15 points and Reggle Johnson scored 12 points and grabbed a career-high 15 rebounds for his eighth double-double of the season and his third over the last four games. Erik Swoope scored 11 of his career-high 13 points in the second half.

Mychel Thompson led the Waves with 15 points.

PEPPERDINE	14	274	m	13	P	1 70	5 108

15 Transpar F	514	24	3.7	. 5	2	15	2	9	0	1.20
25 CMO F	- 94	9-2	22	15	- 2	-2	.0	4	9	0 19
41 Datty F	25	99	91	4	. 3	4	30	. 9	9	1 21
25 Bal g	512	9-3	6.7	4	-	12	1	-2	0	C 23
10 Leasily E	0.0	90	14	0	4	1	1	12.	0	1 10
OS Surrie	35	25	24	3	2	. 7	3	2	3	6:11
11 Branning	14	24	0.0	0	0	2	0	0	0	0 1
20 Indoor	-04	99	33	- 0	3	- 3	Ģ	3	9	6 19
21 Hartid	92	0.2	++	-1	0	4	1	0	1	G 8
22. Dupn	24	99	14	9	2	1.5	9	0	0	0 20
22 Yells	_24	94	22	2		- 2	2	-	2	0.11
44 Moore	0.0	90	0-0	1	1	- 9	<u>: 0</u>	9	0	0.7
50 Adm	20	00	20	1	3	9	0	9	0	0 5
55 Maehlen	-00	90	2-0	1	3	0	g.	0	9	0 7
TDM				0						
Totals	17-65	547	20-27	32	25	58	1	13	2	3 200

Totals	17-85 5-17	20-27 32 35	- 58	1 13	2	3 200
	FGo	3/Gz	Fla			
First Hult	259	142	714			
Second Huilt	345	.460	709			
Comm	339	284	.741			

MIAMI		74	271	IT	10		P		78		5 ms
25 30744	T.	1-3	94	10	- 1	2	3	9	2	0	0.14
32 Set 109	- 6	64	90	177	4	7	13	· B	- Q1	0	2 23
42 Johnson	- 6	27	00	6-5	- 25	4	12	୍ଦ	1	4	1 22
01 Sept	- 1	5-9	143	4:4	- 5	T.	15	- 2	•	0	1 55
00 Grant	- [6.53	4.5	- 84	- 1	1	12	3	100	9	0.19
10 Akbelleri	471	0.0	90	34	- 2	2	- 2	0	-0	0	0 1
II OVER		- 14	-24	99	- 9	9	-2	1	· 2	9	0 3
5 Brine		- 55	20	10	1	2	. 2	¢	9	0	0.23
25 Actions		22	- 22	99	. 0	2	- 6	-2	4	4	1.35
30 Thines		53	29	-33	4	4	- 5	-3	1	8	6 2
45 Gemble		- 24	99	99	9	2	- 2	¢	1	1	0 15
Team	_	-	-	-	4	-	-	0.0		-	* ***

Totals	24-12-25	38-55 37	22 94 18	1 2 5 201
	FCs	3FGt	Fits	
First Half	491	301	Ath	
Second Hist	500	400	709	
Game	334	45	743	
MONTH				

Officials John Saffrey Brian Doney, Seen Corbin Technical fouls: Papperdine-None, Vilano-None Adjendance: 2,783

care by Forests	1:1	24	1067
eccordine .	25	34	59
ani	43	- 55	- 94

GAME 15 Jan. 2, 2011

10. 1/1 DUKE	74
MAMI	63

Cameron Indoor Stadium-Durham, N.C.

(AP) Note: Smith scored a season-high 26 points to lead top-ranked Dukets the 74-63 win over Mismilin the league opener for both teams.

Anche Davikins added 56 points for the Bive Davits (13-0, 1-0), who have non 23 straight games dating to best pesson's run to the ACC and NCAA transament titles. Ayle Singler added 14 points on a night when the Bive Davits didn't sheet all that well but still maintained a lead for much of the stame.

Swith had a run of 13 straight points in the first half that gave Dake its decide-digit lead, and the Herricones (11-4, 0-1) played the reigning champions backsall even the sect of the vav.

The Blue Deals lied by 13 points at halftime and Miami twice gat as close as nine, the fast time at 56-47 on a layup by Demand Scott with about 6 1/2 minutes to play. But the Blue Deals assurance with a 7-0 can that made at 63-47 with 4-33 left.

Reggie Johnson tied his career high with 22 points for Mismi and added nine rebounds and a pair of blocks, despits battling foul treable much of the game and playing just five minutes in the first half after picking up two calck fields.

The Hamicanes missed 14 of 17 3-point attempts and shot 37 percent overall. That included plenty of shots in the paint, particularly while Johnson sat on the bench and Smith year on his run.

Duke has dominated the series overall, but the Hurrisones had played the Blue Devils well of late, edging Duke by one at home in 2008 and losing the acut three meetings by a combined 12 points.

This one fit right in for about 15 minutes, but that's when Smith got rolling. First came a shot in the lane, followed by a 3-pointer. Then another 3 Then another.

MIAM	1	16	216	п	103		TP		13		5 101
11		2-9	60	04	- 1	2	4	1	2	¢	1.20
\$2 Saco	1	- 5/8	. 94	44	- 2	- 2	. 6	. 7	1	0	1.17
42 1999	20 :	2-10	640	44	. 1	4	22	2	1	2	1 20
61 Boot	- 6	441	6.0	20	- 1	- 2	10	:		1	1 25
CE Creet	- 1	412	3.7	00	_1	_1	-11	3	-1	0	1.8
13 Appl	61	0-0	- 64	340	- 1	1	1	. 1	0	1	1 1
15 Brown	1	.61	6-1	00		-1	.0	. 1	.0	0	1 4
15 Adam	1	9-1	6-5	.00	_1	-2	9	-2	9	0	1.33
22 From	26	24	94	-00		-1	- 2	- 7	-1	.0	2 22
45 Gant	ie .	2-5	640	5/2	- 1	- 2	7	- 1	1	0	1 12
Team		400	0.00		. 1		frog				1235
Schola		24.65	3.17	12.2	6 49	111	60		12	-	7 200

Fance		_	_	_	\neg	_		_	_	_	_	_
Totals	- 13	24-05	147	12-2	0 42	11	0	1	12	4	7	200
		FO		21	On.		m					
First Half		257		- 4	00	- 7	500					
Second Hat!		.501	0	- 2	M		TOO:					
Cane		.349		- 1	76		900					
DUKE		86	314	п	10	•	TP	Á	n		5	MR
12 Singer	+	545	24	22		2	14	1	1	0	1	40

DONE		214		-			-			2 797
12 Singer	1.545	24	22	-	2	14	1	1	0	1.40
24 Hely	1 45	9-1	00	- 1	7	1	1	1	1	1.3
11 Funder	\$ 37	64	24	- 6	- 5	- 6	1	1	1	1.29
(2 Smith	1 9-15	4-7	44	- 5	- 2	-34	3	â	0	1 40
12 Curry	6 04	60	00		4	- 0	- 3	T	¢	2 19
(5: Pumber	1/5	66	00	10	-2	- 1	1	4	4	1.25
23 Davins FEAV	5-9	24	44		1	16	3	1	9	1.29
Totals	26.66	\$22	14.0	5 39	15	28	т	10	-	\$ 200

Totals	368 122	1445 39	15 24	1 11	8	1 200
37777-1-1	FQs	3FGs	Fits			
Rest Horr	452	857	900			
Second Half	414	275	1,000			
Care	.451	364	961			

Officials Hart Hess, Wike Eachs, EdiCorbett Technical fouls: Duke None, Mileni-None Abendance, 9,314

Score by Periods	1st	2nd	Total
(fign)	24	29	61
Duke	17	127	74

GAME 16	Jan. 8, 2011

CLEMSON	79
MIAMI	72

Littlejohn Collegum-Clemson, S.C.

(AP) Jerai Grant had 18 points and Demontez Stitl 17 as Clemeon eon its seventh straight game 79-72 over Miami.

Grant added 11 rebounds for his third double-double this season and Stitt had 11 of his points in the second half, including five in a 12-0 run to start the half for the Tigers (12-4, 1-1).

Miami (11-5, 0-2) got within 74-71 on Durand Scott's banker with 1:16 left, but Andre Young followed with a high, floating backet as the shot clock ran out to extend the Tigers' lead. Scott finished with a game-high 24 points for his assenth career 20-point scoring game and fourth of the sesson.

After leading by one at the half, the Tigers extended their lead to as many as 13 points in the second half before the Hurricanes tightened things up. Malcalm Grant's 3-pointer drew Milami to 57-55 with 8 minutes left before Stitt and Milton Jennings hit a pair of long-range shots to increase Clemeon's lead.

Scott powered the Humicanes' final charge with a running banker to bring his team within 3, but Miami could get no closer.

The Hurricanes closed the first half with a 10-2 run as their talented New York City backcourt took control. Malcolm Grant, of Brooklyn, hit two foul shots and a jumper, and Scott, also from the city, hit four free throws in the final 70 seconds to cut the lead to 34-33.

M	IAMI		FC.	372	Ħ	REE		10		10		Sian
81	Jores	100	141	00	30	0	0	2	·C	1	0	0 4
10	\$43004	1	14	0.0	94	- 2	- 5	9	4	2	9	0 1
42	Seffren	\$100	148	90	44	. 9	4	. 5	3	2	2	9.21
94	Social	1 6	42	92	124	1.2	1	26	0	2	0	1 24
00	Grant	£ 5	46	2-9	20	- 0	0	35	2	12	0	2 43
並	Alignieri	1/100	100	90	50	- 5	0	0	0	0	- 5	0 1
35	Brown		M	04	10	. 0	1	100	0	0	0	0 11
25.	Acams.		549	46	0.0	- 3	1	34	2	0	0	1.14
26.	Tremm		EI.	24	50	- 2	-1	- 1	3	9	2	1 21
45.	Gantte	- 2	141	0.0	99	. 0	11.	2	22	- Q	0	2 14
	Tran	_		1000		- 6	AV. I	100	11.5	100	000	
	Totals:	22	43	9-23	19-22	27	18	72	-	- 1		7 294

	FGt	3904	/ No	
First Half	400	444	300	
Second Huff	429	.057	A13	
Come	425	.291	A14	

CL	EMSO!	4	FC	374	IT.	HIB	1	19	J. 10	1	5 165
21	Socien	f	24	02	5-6	. 2	0	,	2 0	1	1 34
45.	Stort	1	6:11	0.0	54	11	1	:3	0 1	2	1 12
02	SHE:	£	611	E4T	44	- 2	1	42	1200	0	0.12
26	Limits.		24	10	10	- 6	4	- 6	5 1	1	1.27
11	THAT	1	44	34	20.		3	11	3 1	ā.	0.15
20	Andemin		34	. 00	30	- 1	1	4	2 0	2	1. 17
10	Sedu		0.0	0.0	90	1	0	0	0 0	0	0 2
77	Statton		94	94	0.0	0	2	0	0 0	- 2	1 11
21	Name		14	0-0	5-0	0	- 5	2	0 2	- 1	0 \$
24	Jennings		147	24	44	- 2	1	12	0.2	1	1.77
	15AB					1					
	Totals		2642	5-2.	15-7	34	13	73	14 10		6 200

	FGs	2701	Th	
First Half	432	214	A22	
Second Half	591	754	324	
Game	500	.751	\$26	

Officials Jamie Lucks, Reymond Stylins, Tim Kally Technical fouls Clambon Nors, Milanii-Yane Aztendanov 8,562

Score by Periods	tet	2nd	Total
Score by Periods Vism: Diamitin	12	29	72
Diemete -	34	45	100

GAME 17

BOSTON COLLEGE

BankUnited Center-Coral Gables, Fla.

College 72-71 on Saturday night.

owr Boston College (13-5, 3-1).

throws to make it 72.68.

buzzer to close the scoring.

O Empre

MIAMI

C Sweeps

Grant

Attandance: 6.107

Officials Bryan Fersey, Ray Natili, Tim Nesto Technical fouls BO-None, Mami-None

(AP) Durand Scott scored 19 points to lead Miami to its first

Attantic Coast Conference win of the season, beating Boston

Miami (12-5, 1-2) snapped a two-game skid after dropping

ACC road games at Duke and Clemeon, and improved to 8-0 at

home this season and 6-1 in ACC home openers with the win

Trailing 88-67 with 20.9 seconds left. Boston College had a

chance to take the lead. But Miami backup center Julian

Gamble blocked Reggle Jackson's drive. Miami's Garrius

To avoid a potential tying 3-pointer, Miami put Jackson on the

line with 4.1 seconds left. He made one of two, and Miami's

Reggie Johnson grabbed the rebound and made two free

Jackson made a largely inconsequential 3-pointer at the

Adrian Thomas had 13 points for Miami, and Adams added

For BC, Jackson led the way with 19, and Joe Trapani had 14,

2 Starrier | 54 60 34 V 4 13 3 5 1 1 30 0 Jackson | 756 57 57 1 7 22 4 7 1 1 32

76 376 FT REE F TP 4.76 E SAME

1 26 02 00 4 2 4 3 4 0 133

7個 8巻 9位 20 55 71 12 第 4 426

PE 20% FT REE F TP A TO 8 S MAN

Corey Raji and Josh Southern each added 13.

Adams then made two free throws for a 70-67 lead.

MIAMI

Jan. 15, 2011

72 FLORIDA STATE 71 MIAMI

GAME 18

Banklinited Center-Coral Gables, Fla

(AP) Flerida State missed its first 10 shots but railled from a 10-point second-half deficit, scening 11 consecutive points down the stretch to best Miami, 55-53.

Minmi (1.2-6, 1-3) shot 1 for 8 over the final 6 1/2 minutes and lost for the first time in nine home gamen this season. Malcolin Grant scored a game-high 29 points and was just one of two players on either team to finish in double figures.

Figures State, (14.6 overall, 4.1 ADC) off to its best start in the ADC since 1603, including a win over there is: 1 Dake. FSU's Temance Shannes had a beam high 10 points. The game was searly 10 minutes old before the Seminoles sank a backet, but then trailed only 11-7.

Deletius Dullys' four point play with 6:38 to go started the 11-0 run and out the margin to 48-47. Dervin Kitchen's chains layup gave the Seminoles their first lead, 49-48, and they led the rest of the russ.

Floride State missed its final five the throng over the last 1:53 but survived a frantic finish. Grant sank a 3-pointer to cut the lead to 55-52 with 43 seconds left, and when Chris Singleton missed the frant and of a one-and-one, the Humissons got the hall back.

Person South missed an eff-balance layup with 16 seconds left, but Bensord James missed has free threes for Florida State. South grabbed the rebosed and drave the length of the floor, then missed a reverse layup.

Mismi's fulfan Gamble grabbed the rebound and possed to Grant, be the bezzer seconded before he could begin be a that

Addian Thomas made a 3-pointer and two her through a consequitive possessions to give the Hurricanes their biggest lead, 24-12. But after they went up 34-24 early in the second half. Florida State slowly while field away at the lead. The Seminoles shot only 32 percent (15 ef 56), including 5 for 26 in the first half (19.2 percent), when they missed all eight 3-point tries. Singleton, who leads the team at 15.5 points per game, had only eight points and shot 2 for 13 from the field.

FS	iU		n	316	п	-	-	TP	A 18		5 MS
35	limas	*	- 44	0-0	64	3	2		0.2	2	0.24
35.	Shormen	7	- 14	00	44	- 2	1	55	1.1	0	0.18
15	Engeton	1	241	94	4-7	- 4	1	4	0 1	0	0 15
35	Enter	T	- 37	35	6-3	- 1	Т	70.0	1.3	. 0	6 21
12	Nazen	ī	- 14	-34	164	- 5	4	o.	4 1	0	2 11
34	Louisia		- 55	- 50	141	-:	- 1	- 1	1.1	0	1 11
14	Dukyr:		- 24	34	140	- 4	12	. 8	0.0	- 0	1 25
53	(CTE)		14	0.0	64	- 1	1	- 4	1.1	0	0 14
10	First.		32	-55	0.5	-5	7	- 2	11	9	0 1
3.1	Team		955 B		1033	. 5		10.00			2016
	Sotate		1844	347	363	6 44	13	- 55	9.11	7	\$ 260

	FDs	3FGt	Fits
First Half	192	000	
Second Half	433	300	.567
Game	124	176	513

- 44								
2.0	0.0	1-2	-:	1	- 5	1.1	0	\$ 17
H	50	1-1	- 9	4	- 1	0.3	1	0.04
5-12	34	237	-5	Т	4	1 4	0	1 26
6-13	+13	45	-	200	22	3 1	9	1 13
\$47	94	0-0	- 6	1	- 2	2 0	0	0.11
5-9	50	2.5	- 0	3	- 2	0.0	2	0 5
94	94	0-0	-:	1	9	0 0	0	0 6
14	34	44	- 6	4	0.0	0 0	0	0.21
14	50	64	-4	4	- 2	0.1	7	C 15
700	10.01	19.75	- 1			100		1000
2749	542	34-2	138	22	53	7:11	4	% 200
	240 640 640 640 640 640 640 640 640 640 6	511 H 642 442 12 14 13 15 14 14 14 14	80 H N 60 40 G 17 H 00 18 H 00	## ## ## ## ## ## ## ## ## ## ## ## ##	60 e0 e0 1 1 12 in e0 1 1 10 in e0 1 1 10 in e0 1 1 10 in e1 1	50 30 50 1 1 4 60 40 65 1 20 50 50 50 50 1 2 50 50 50 50 1 2 50 50 50 50 1 2 51 54 64 6 4 7 51 50 50 50 50 1 2	51 53 53 51 1 1 1 1 1 4 1 4 1 4 1 4 1 4 1 4 1 4	511 51 53 53 5 1 4 1 4 0 611 611 65 1 1 20 3 1 0 57 54 60 4 1 2 2 3 0 0 59 50 5 0 0 2 0 0 2 50 50 60 1 1 2 0 0 0 54 54 64 1 1 2 0 0 0 54 54 64 1 1 2 0 0 0 54 54 64 1 1 2 0 0 0

	FDs	3FGs	Fis	
First Half	392	250	.603	
Second Hart	273	200	360	
Gano	343	327	763	

Officials James Luckie, Wike Eader, Scannikuli Technical fook: PSS- hone, Silamintone

Score by Periods	101	24	Total
Linida Stata	24	21	55
(an)	71	22	94

IT'S ALL ABOUT THE L

Jan. 19, 2011 GAME 19

53

NC STATE 72 MIAMI 70

Jan. 23, 2011

RBC Center-Rafeigh, N.C.

(AP) Despite letting a huge lead get away, N.C. State snapped a three-game losing streak, defeating Miami 72-70.

Pichard Hervell scored a conser-high 17 points and Tracy Smith added 15 points, including a basket in the final minute that part N.C. State ahead to stay.

Scott Wood speed 11 points and hit three 7s. Ryan Harrow made a critical steel. C.J. Williams hit an important free throw, then beamed with Smith to make one final stop. They all helped the Wolfpeck (12-7, 2-3 ACC) regroup affer blowing a 17-point lead.

Maloeie Grantscored 27 points and hit all five of his 3-point attempts, and Reggle Jehason added 20 points and 14 rebounds for the Hamiltones (12-7, 1-4), where second-straight defeat wasn't decided and the final bases.

Miami had the ball down 71-70 in the desing seconds but Harrow state the ball from Durand Scott with 20 seconds left.

After Williams extended the lead to two with a free throw with 15.9 secends left, the Humicanes had one last chance. Great drave the left baseline and tried to feed the ball to Johason in the paint. Smith and Williams broke up the pass and the hom sounded with players for both teams diving on the loose ball.

The Humbanes get hot down the stretch, scoring on 12 straight trips as part of a benetic 32-14 raily that gave them their first lead since midway through the first half. Grant hit three 3s and scored 11 points during the ran that Scott — who finished with 10 points — capped with a layer with 1.04 left, getting Mamil up 70-69.

Smith followed with a pathack with 44 seconds to glay to give N.C. State the lead for good. Lorenzo Brown finished with 10 points and gave the Wildforck their largest lead when his three-point play with 12:73 left capped a 14-4 nm and made R 55-38.

M	IAMI		re	256	п	REE	1	19	A	n		5 1	ø
01	South	4	1-12	0.0	0.0	1	2	. 55	2	4	0	2.1	25
CQ.	Grant		P\$4	55	00	- 5	0	- 25	-1	7	0	0.	ī
25	Adams	. 9	14	0.1	0-0	- 3	- 3			1	0	1	3
盔	Swooge	-	- 61	0.0	0.0	- 0	0	- 0	- 5	7	0		3
40	Johnson		B-CT	00	240	:4	8	20	- 1	1	- 5	1	ĸ
18	最大は大		14	141	0.0	- 0	-1	-1	-1	1	0	0	G
50	Thomas		96	24	040	- 4	0	-	Q.	-1	0	0.1	3
45	Gamble		14	64	2-8	- 6	Т	4	- 1	T	- 1	0.1	П
	TEAM		1115	33.1		-	1.47			30		777	
\equiv	Tobile		2540	544	44	×	14	76	11	11	- 6	1.2	ü
	5.675		FG		21	Ca .	- 7	FTs					
Fine	t Walt		187	1	- 4	74		663					_

NC STATE	FG	166	п	80	1	130	A	Ħ		5 MB
Ci Niweli *	bitt	0-0	54	1	1	17	1	0	0	0.27
12 Harrow *	240	14	0-0	7	1	-	7	7	0	13
if mood *	34	2-1	20	-1	8	13	1	6	1	0.30
22 Williams 1	24	5.0	5-3	-1	0	- 6	Т	1	2	0.22
24 Smith 1 *	644	0.0	+6	-7	1	16	- 1	1	1	1.8
00 Parter	2.0	0.0	0.0	-1	1	4	0	4	0	1 10
CO Brown	54	04	44	- 6	1	10	4	1	0	1.2
Cf. Lesle	10	64	50	- 2	0	- 1	0	1	¢	5 54
ti Strant.	00	01	9-0	- 0	1	0	<u>.</u>	1	0	1 1
16/48/	-	-		÷	_	-	-	_	_	-
Tobits	27.40	541	134	1		12	19	1	4	7.300

FGs	2FQe	Ffs
471	429	1000
.438	500	784
.454	.406	\$2.5
	FGs ,471 ,421 ,450	FGs 2FGs 471 429 432 550 456 415

Officials Riger Ayers, John Cotill, Ted Visionine Technical four: NC State-Rone, Milani-Rone Attendance: 15 222

Spore by Periods	Ltt	and	Total	
U ani	26	40	72	
NC State	- 21	- 25	72	

65

IT'S ALL ABOUT THE L.J.



NORTH CAROLINA	74
MIAMI	71

BarricUnited Center-Coral Gables, Fla.

(AP) Hamison Barnes sank a 3-pointer with 6.6 seconds left, and Borth Carolina overcome as early 14-point deficit to best Miams, 74-71.

The Hurricanes have lost their past three games by a total of seven points. The latest defeat came despite the Hurricanes' scering 15 consecutive points in the first haif.

Marries suck a 15-feeter for the Tar Heels (14-5, 4-1 ACC) with 1.09 left to the score for the 11th time, at 71, and when the Hamistanes' Reggie Johnson microel on inside shot, the Tar Heels got the ball back.

Following a timeout, Barnet took a past from Kendall Marchall and colched a chot from the right side. Minmi's Malcolm Grant missed a 3point by with one second left that would have forced avertime.

Barnes was held scoreless for the first 18 minutes but finished with 13 points. Deater Strickland missed only one shot and scored 12 for UNC.

Durand Scott had 18 and Grant 17 for the Harrisones, who lost despit a season high tying 13 3-pointers.

The Tar Heelt started clavely, as if they were still ratified by a bosspy, clary discount when their plane landed Toesday night in a Milami Brunderstorm. The beam sendand a behaliset first half. The Canes cank four shots in a now — all 3-pointers — during a sport that put them so 18-4 after less than 7 misutes. Johnson capped the row with a dank — bit third basist. Milami hadday 3-pointers before them Carolina made one.

But the Tar Heels scored on 19 of 22 possessions to get back in the game. They made six shots in a row during a 13-2 run that cut Mami's lead to 31-29, and finally pulled even at 39 on Barnes' 3-pointer, a burger-beater to end the buil.

While the first half was a roller coaster, the second half was a sectary, with 13 lead changes. Soult sankboth ends of a one-and-one with bus misster remaining to make the score 69-all, and Grant's two five through pet Vissal ahead 71-69. But the Hamistones went without a booket over the final 4.14.

UNC	FE	394	H.	ME	Ŧ.	TP	4	10		5 348
St Penson	1 49	04	94	7	3		1	3	4	0.27
40 Earns	F 441	26	34	-1	10	13	- 3	13	0	2 24
44 Zeler	1.00	94	34	- 4	4	19	- 5	0	4	1.30
Ct Strokard	611 67	- 90	01	-4	4	12	- 4	12	¢	1 15
di Marshall	6 14	0.0	4-4	7	୍ଦ	- 6	7	7	0	0 22
C2 UdConed	34	24	90	- 5	3 1	10.6	1	1	¢	0.10
1 Dreat	- 54	00	5-0	- 2	35	- 4	- 1	्	0	00004
S Kres	- 54	00	34	-t	100	-	- 3	¢	1	\$ 54
SE Builds	34	- 58	94	- 8	0	-	- 1	-1	6	2 23
TRAM				-4						
Totals	28-59	636	124	34	38	74	35	11	•	4 298
	PO		36	Se		Fle				

Totals	2849 636	12-14 36	14 74 3	5 11	4 429
	PGs	SFGs	Flo		
kyt/ket	341	133	300		
iocand Half	370	400	.917		
ane .	-A)	275	MST		
MIAMI	96 996	er 100	. 11		

MIAMI		PE	294	H.	RH		15	A 30	3.0	P THE
40 Gamble	1	00	00	00	2	4	· ¢	3 1	2	0.54
42 /////	1	5-12	-00	14	13	3	11	2.0	1	1.35
CE Store	т	144	45	22	- 1	2	15	100	Ģ.	1 34
CS Shart	1	512	-34	22	- 1	1	17	3 5	0	1 34
25 Adena	Τ	115-7.0	34	0.1	- 9	3	12	1.2	0	1.33
10 Akpajist	100	0.0	00	347	- 1	10	- 1	3 0	0	1 5
18 Brian		- 64	92	94	- 1	0	୍ଦ	3.0	0	2.15
\$0 -Themas		440	49	90	- 9	-2	12		Ç.	0 20
22 Switter		04	-00	0.0	-0	0	.0	3.0	C	1 4
TEAM			10000		-1	11.	-	- 1	100	
and the same		-	-	-				-		
Totals		26.67	13.29	- 643	- 30	25	71	11 12	-31	5 200

Totals	26,0.38	645 30	3 71 11 13	1 1200
	FGs	SFGs	Fis	
First Half	539	615	333	
First Helf Second Half	379	1113	.754	
Game	456	254	650	

Officials Ray Hall Bran Doney, Tim Kelly Technical folia, UTC- None, Ulam-None Atlantance 6 005

Score by Periods	Set	2nd	Total
North Carolina	25	25	74
Wat	21	92	71

GAME 21	Jan. 30, 2011
---------	---------------

VIRGINIA TECH	72
MIAMI	68

Cassell Collseum-Blacksburg, Va.

(AP) Jeff Allen had 18 points and 11 rebounds, including three straight backets for Veginia Tech in the second half, and the Holdes heat VI ami 72-48.

Erick Green added 15 points and Malcolm Delaney had 14 for the Holder (14-6, 4-3 ACC), who had to held on at the finish to win for the 10th time in 12 games.

The Marricanes (12-9, 1-6) foot their footh is a new, but their combined margins of defeat in those games total only 11 points.

Durand Scott eccord 21 points and Makelin Grant 14 for Missi.

Garries Adams added 11 points for the Hurricanes, all in the second

The Hurtisnes closed to within a point with 2.54 left, setting off a wild flaish, but Green hit three key free throws in the last three minutes and the Molley hald on

Mismi is ed a 12-5 run to close a 57-68 deficit to 62-61 as Adians' secand consecutive 3-pointer with 2.54 to play, but Green scored inside and was framed. He made the the threw, setting up a wild family.

Scott draw and scored, and Oxianey account with a 3-pointer, his first points of the second half, to make it 68-63. Scott draw a foul at the other end and made both again, and then Green did the same for the Heides. Keeping them ahead by the both 1:37 remaining.

Adams' third 3-pointer 10 seconds later made 8 70-69, and after Delaney missed a 3-pointer for the Holdes, Mismi had two clean looks from behind the arc, and neither went down.

Delancy, the Hokies' best free throw shooter, was fooled with a chance to make it a two-possession game, but he missed the first and made the second, diving the Hokies a 71-65 lend.

When Minmi microd another three, Terrall Bell rebounded for the Hokies, converted the last thes throw and these over.

MIAMI	n	314	IT.	RE.	F	TP	A	10		S MX
45 Semble 1	- 34	0.0	0.0	- 5	- 6	4	0	2	5	0.19
a2 Johnson 6	- 34	5-3	24	30	T	- 6	- 2	1	1	0.29
\$5 Soot: g	7-31	- 52	7-4	4	Т	31	- 5	0	3	1 38
13 Sept. 8	6-5	H	24	_i	7	14	-3	-	9	0 15
25 Albama g	64	J-T	0-3	- 5	-	11	-1	- 2	0	1 79
23 Alignment Co	20	50	6-9	- 0	Ŧ	. 0	¢	0	0	0.1
3 Brown	- 167	35	6-0	- 7	-		¢	-	0	0.21
O Thine	24	117	0-0	- 3	1	- 5	1	7	0	0 29
1539 1539	29	29	6-3	9	1	3	¢	1	9	0 1
lotas	24-52	147	121	10	23	68	12	18	1	2 200
	FD		36	Ge .		File				

		Pipe		- 3P	96		FIE					
First Half		4.75		- 3	ō	-	600					
Second Haif		452		- 3	*		000	111				
Game	_	462		- 3	6		612	_	_	_	_	_
VT	re	3/1	n	RES	,	,		10		51	41	
22 Alten		7-52	34	44.	11	2	13	:	2	1	0	22
31 Bell		34	34	24	- 3	1	- 6	1	2	0	- 1	11
no Beren	$\overline{}$				$\overline{}$	_	_	_	_	_	_	

22.	Alten		7-12	34	44	11	2	13	1	2	1	0	22
12	Self		34	2-0	114	- 3	1	- 6	2	2	0	1	11
ž.	Devia		3-3	20	14	- 2	2	. 9	0	1	1	0	25
1	Seine	- 6	5-12	14	44	2		15	6	1	1	0	12
12	Delates	-	+13	27	24	- 1	2	14	4	1	0	4	45
12	Seriand		242	32	0-0	0	1	- 6	0	0	0	0	-
3	Atkins		10	.14	0.0	- 0	4	1	¢	0	0	0	7
11	Essie .		2-0	-50	140	- 1	1	- 1	0	1	2	0	- 5
	F 64.MI			-	1.5	- 2				117			

lotas	2145 B-L7	38 2	17 72	12	1	1	2 290
	FDs	3FGs	Fla				
First Half	592	600	750				
Scoand Half	429	256	571				
Gome	211	471	121				

Officials Bryan Harsey, Mike Eader, Sean Corbin. Technical fouls: VT- Sone, Villami-Hone Attendance: 8,847

Scoro by Pariads	1st	2red	Total	
V-ami	55	19	- 04	
Inginia Tech	43	20	72	

IT'S ALL ABOUT THE LJ

GAME 22	Feb. 3, 2011
MIAMI	59
GEORGIA TECH	57

BankUnited Center-Coral Gables, Fla.

(AP) Miami evercame a season-high 28 temevers and snapped a feargione lating streak by taking advectage of Georgia Tech's peer sheeting to vis 59-57. Miami built a 21-point lead with 13-1/2 minutes left, then held on despite making only two baskets the rest of the way.

Glan Rice 2: cored a cases high 28 points for the Yellew Jackets, who shot assessor-weest 27 percent. Villami felled GT's bid to fonce swertime when lines Shampert was called for charging with 9 seconds left.

The Harricenes (13-9, 2-6 ADQ) constend a trace fields of the lesing four consecutive games by a total of 11 points. The Yellow Jackets (35-11, 3-5) remained windows in seven road games this seasons.

Reggle Jehnson's dank with 12:37 left gave the Harricones their bigglet advantage, 45:37 flut Tech went to a tell-court press that comprended the Huntisches' bumower brutile, and they made only one bosket over the next 12 minutes.

Rise Brewn's breakaway dook after the Huntomes beat the press gut them up 58-51 with 1:33 left. They committed two tumovers and missed two shots and a five throw the rest of the way.

But Took shot the air buils in the trantic final seconds, and Miami held an ever after Minn Udofia scored to make it 50-57 with 20 seconds to go. White Rice shot 9 for 22, his beammakes went 8 for 40 – 20 percent.

Malcolm Grant led the Hurricanet with 15 points, and Garden Adams had 11, while Johnson grabbed 11 rebounds for his fourth-straight game with double-figure boards.

The Hurdomes sank a pair of 3-pointers during a 9-6 run that put them ahead 20-9. The Yelfox Jackels missed their first nine 3-point tries before Shumpertsankone to cut Miami's lead to 22-20.

From there, the Harricanes went on a 16-3 nm that opened halftime. They went the length of the court in the final 2.2 seconds of the first half for a bezzer heater by Acient, and Derand South sank his only broket 3.1/2 mounts into the second half for a 38-23 lead.

GT	14	370	ास	HER	ı	ĮP,	-A	10		\$ 100	
24 Holans	+	0.0	04	0-0	2	3	-6	0	4	0.0	q
Cf. Millet D	T	04	04	00	4	8	: 4:	: 0	Œ	1 2	8
61 Shumpen	-	545	24	54	-6	3	12	7	4	0.1	8
CI Wilet II.	-	- 04	01	.00	-0	0	- 6	- 2	1	0.3	B
41 Rice	-	922	2.7	9-10	3	3	3	4	1	0 2	Ë
CC Usrta		14	-04	44	4	13.	- 6	7	6	0 3	S
64 Foreman	-	-00	-66	-00	0	200	- 6	0	4	1000	3
18 Store		- 04	6.1	340	π	0	. 6	9	Œ	0 0	3
11 Diser		342	04	20	v	্ৰ	- 6	0.	1	0.2	E
14 Worts		0.5	61	0-0	0	0	- 6	0		0 2	ij,
15/18			10.00	2000	3.		7.7	-0	4	0.000	
Tokels		1742	448	1944	Ä	19	\$2	16	11	2 17 2	ú
		FQ		350			m				

	FGs	350s	FB	
Rest Balt	259	.075	756	
Second Hutt	286	214	401	
Cane	134	.143	790	_

MIAMI	233	. 16	314	п	Æ	1	19	A TH	п	5 MM
45 Samble	1	24	64	54	- 6	2	-5	0.0	1	5.20
42 Johnson	Ŧ	-41	- 64	300	- 10		- 1	2.14	Q.	2 29
Cq Seem	1	101	01	54	- 5	3		4 15	Т	1.36
CE Grant	т	- 44	्रा	34	T		15	1.1	0	0.35
25 Adams	T	-14	34	60	- 8	4	11	1.4	0	0.26
il Stat		-34	14	92		3	- 5	10.2	¢	0.22
SC. Thomas		- 94	24	9-0	- 2	1	Ŧ	0.2	9	1 27
SI Sweeps		00	0.0	9-0	- 1	Т	- 6	0 1	¢	1 0
TERM		(0.0)	7233		. 8	CI.		10000	100	distribution in the same of th
Totals		246	744	104	3 26	18	35	9 28	2	5 200
0.000		SALES IN	E1000	MARCH.	I COLOR			miles II	-	1000000

Totals	五46.746	1049 29	18 18	9 28 2 5 200
	FGs	SFOs	FB	The second second
First Half	11.574	500	133	
Second Half	474	.233	A45	
Care	33	414	326	

Officials Les Jones John Califf, Tony Greens Technical fouls GT-None, Mamiritans Attendance: 43,65

core by Preloca	14	2nd	Total	
eorgia lech	21	\$6	57	
and Colors	21	28	53	
7.0	2000	12312	117	

GAME 23 Feb. 5, 2011

MIAMI	70
VIRGINIA	68

BankUnited Center-Coral Gables, Fla. | OVERTIME

(AF) Rice Brown made three free throat to the the game with 13.7 secends left in regulation, Adrian Thomas finished with 20 points and 10 subcounts and Minmi best Wiginia 70-68 in overtime. Thomas made a career-best six 3-pointers for the Hurricanes (14-9, 3-6 ACC), Reggle Johnson scored 14 and Malcolm Grant added 11 for UM.

Mostapha Farraldan socred 20 for Virginia (12-11, 3-6), Joe Harris added 18, but missed too free throws with his beam down 68-65 with 5.5 seconds left.

The Corallers fouled Mismi on 3-point tries baloe in the final minute of regalation, proving costly. Weginia also was 9 of 22 from the line. Veginia's defense had bustrated Mismi for the first 39 minutes, in the last minute of regulation, the Corallers only frustrated themselves.

Leading by five with 38.9 seconds left. Virginia's unglaing began when Grant was feeled on a 3-point attempt by Famakhan. Grant made the last but of the entaing attempts, and the Hamisanes were within \$3-50.

After Familihan made bye free throws — no small feat for Virginia, considering it had been 3 of 11 at the line in the game is first 30 minutes - Green little deep 3 to get Villami within 55-53 with 29.7 occoods remaining. And with Miami down three, Zeglieski ran into Even as he tried a 3-pointer 15 seconds later. Green made the first two, after which Virginia cooch Teny Dennet called time out in an effort to the finishman. But Drew ratio d in the bind, and Miami get the step it needed to force eventime.

It was setting up as earther end of game hearthreaker for Miami, which lost four straight by a combined 11 points and each essentially decided in the final possession. This time, though, the Humicones serviced despite shooting 30 percent for the day and surviving a hand start.

Virginia's offense was again onemic in the first half, scoring only 23 goints — neo-theless, they book a three goint lead at the break. Mismi started 0 for if from long range and 1 for 14 from the fleer, trailing 10-2 after meanly 9 minutes. The Hierisanes slowly claved out of a nine goint defleit and guilted into a 20-20 for late in the period, before Jordel Exans heat the halftime begger with a 3-pointer for the Cars.

VIRGINIA		14	3/4	П	RCD	1	17	A 70		\$ 188
of Same	ŧ	18	6.0	0.0			- 6	3.2	2	0.28
01 Evens		37	545	3/2	- 5	T	2	5 1	0	2 31
02 Farraimen	I	141	24	49	- 2	4	20	1 4	0	1 10
C Fars		12.	46	24	- 5	0	:3	2.1	. 0	2 41
(2 Zeglesk)		48	24	0.0	- 5	.5.	11.	4.2	2	0.30
State		14	144	00	- 0	1	- 1	3 0	0	0.18
24 Harel		05	64	140	- 1	0	- 1	2.0	. 1	1 21
25 Dittell		0.0	00	0.0	- 0	3	0	3 0	0	1 15
TEAM				1997	- 4		9.55	- 1		1.00
Totals	\neg	441	11 29	3-22	26	23	43	17 11	4	1 225

	PGs	SFGe	Fit	
First Rull	321	854	400	
Sepand Half	.600	425	384	
Overtime	571	500	.500	
Game	471	579	409	

MIAMI	1	ą.	34	Ħ.	REE	Ŧ	17		н		\$1	41
22 Sweeps	1 0	4	00	0.0	- 1	0	.0	1	0	0	:	•
40 Johnson	: 54	1.	0.0	46	- 6	4	16	- 1	3	2	1	34
Ol Spot	1 38	1	0.2	5.2	-6	3		-1	- 1	0	T	15
CO Grant	E 5	4	24	3.5	-1		11	- 1	-	0	-	37
25 Adams	1 3	1	01	44	9	2	4	- 2	- 3	¢	-	40
15 Boars	2	4	5-0	3-8	- 8	8	4	3	C	1	-	24
30 Thomas	- 6-0	Ä	612	2.2	10	0	20	1	1	-	¢	14
45 Gamble	Ó	ē	60	90	- 1	- 1	0	- 2	¢	¢.		11
TEAV					- 2							
Totals	22.7	W	9-20	17-22	-	I.	70	- 1	13		- 27	25

	FGs	SFGs	Fla	
First Roll	.366	355	5,000	
Second little	.4%	545	727	
Overtime	.800	500	.77%	
Game	-392	251	772	

Officials Roger Ayers, Sean Hull, Serry Heater Technical fouls VA-Norse, Illiami-TEAN Attendance: 4,765

Score by Periods	Set	204	OF:	1
VPENE	23	- 13	12	- 5
Witte	20	18	14	7

GAME 24 Feb. 9, 2011

MIAMI	74
WAKE FOREST	73

Joel Collseum-Winston-Salem, N.C.

(AP) Reggle Johnson hit his fire thouse with 4 seconds left and Wilami survived a simmed-out 3-pointer at the bazzer to best Wake Forest, 74-73, to snap a 13-game AOC road losing streek. Playing in his hometown, Johnson scored a career high 25 points and grabbed seven rebounds, salinly sinking both four shorts for the 20th lead change of the night.

Wake Forest rest out of time outs, but quickly got the ball to JT. Terrell, whose deep 3-pointer did a 350-degree roll around the rim before falling out as the hore counted.

Durand Scott added 17 points before fruiling out for the Hurricanes (15-9, 4-0), who wen their third straight game. It was Miami 's first wie in six thirs of Joel Collecon. C.J. Hamb scoods it acress high 24 points, including two free throws with 11.2 seconds left to give Wake Forest (8-16, 1-8) fits last lead. Tarrell and Frank MoRie had 10 points agreed, while Addian Therms and Malestin Great secred 10 each for Miami, which helds 29-21 rebounding edge.

It marked the eighth straight tight game for the Humicanes, who are starting to find ways to win them as they by to move up the ACC ladder. Wilcoing on the road had been the most difficult handle.

Wake Forest shot 5-4 percent and get a big game from Hamis, who bit 1.7 of 1.6 then through herever his fact two resear't enough because Wake Forest had no ammer for Johnson Inside. Just like he did in the ACC Soursament last March — htting all eight shots in a Miami romp — the Berench Deacons struggled to contain him. Cerson Descenters and Ty Wake reach had those fourly by the 17:34 mark of the second half vibile guarding Johnson. Wake Forest started double-teaming him, but Jahoson was still managing to significance and soons in the port.

in a game that also included 14 ties, Miami weet wheed 56-51 on Carries Adams' bucket with 5:19 left as Herris set on the bench with four fouls. But the Demon Descons railled to the 8 at 70 on Tameli's straightaway 3-pointer with 2:22 left.

Terrell hit one free tisson with 1:12 left to put Wake Forest ahead before South's two free throws with 39 seconds left put Miumi on tag 72-71.

MIAMI		n	216	п	ш	r	TP	Á	70		5	MA
45 Combie	. 8	24	0.0	6-5	7	3	4	1	0	- 5	:	35
42 Johnson	¢	1-13	33	942	-7	A.	25	1	5	0	0	11
31 Scott	1	44	3-3	64	- 3	1	47	2	1	0	1	28
33 Grant	-	+43	124	142	- 2	. A.	50	-1	2	0	.0	24
25 Adams	1	0.9	14	24	- 4	1		1	2	0	8	27
15 Drown		- 548	100	.00	- 3	12	.0	-3	3	0.	-0	33
33 Thomas		14	27	24	- 5	-1	50	¢	0	0	0	29
32 Suptre		- 54	50	0-0	- \$	- 3	- 3	10	0	9	0	
16.9		79975	1000		- 0		00	P (L)	(3)	T	100	10/
Total	_	31.25	739	31.31	- 36	33	-	-	w	-	-	300

	FDs	3FGs	Th	
First Half	533	500	A55	
Scoont Hart	435	129	1000	
Game	469	.250	1779	

WF	FI.	31.6	П	I	T	TP	¥ 20		S MA
30 Misle #	+7	12	12	- 7	1	23	2.2	1	2 15
22 Dearson c	20	00	10	- 0	T	1.3	1.0	1	1 11
33 ferrel g	1-9	14	.04	- 3	2	30	4 3	0	1 45
32 CM E	- 14	34	142	0			0:1	0	1.33
11 Harris &	3-1	- 14	17:0	1 1	- 6	24	4.2	0	0.01
31 Chennaut	24	54	24	4	1	- 6	1 3	0	0 21
25 Meszberakor	2-3	0-0	6-3	0	3	- 3	0 0	9.	0 5
43 october	44	53	147	- 5	- 3	- 9	3.2	4	6 29
TEAM		1711	1111/5	- 3	310	0.00	345-1-11		
loter	21.35	\$12	36.00	21	25	-72	14 13	4	\$ 260

	FDe	3FGt	Fits	
First Half	533	375	467	
Second Half	559	500	237	
Come	535	427	785	

Officials famile Luckie. British Durang, Semant Director. Technical fluids Wiff Rome, Mismil-Rome. Attendence: 5,248

fami	00 BP	27	- 74
Value Format	- 17	- 34	7.7

GAME 25

No. 5/5 DUKE	8	1
MIAMI	7	1

Feb. 13, 2011

BankUnited Center-Coral Gables, Fia.

(AP) Notes Smith scored 16 of his 18 points in the second haif, Seth Carry added 16 and No. 5 Dake extended its ACC lead by holding off Miami 81-71. Kyle Singler second 14 and Meson Plumice 12 for the Blae Deals (23-2, 10-1), as Dake's record after 25 games matrices its best since the 2905-96 season.

Reggle Johnson scored 19 points on 7-ef-9 shooting for Miami (15-10, 4-7), which was bidding for its first four-game ACC winning streak since February 2008 — the last time the Humicanes defeated Dake.

The Dive Devils didn't left that happen again, building a double-digit lead mixtury through the second half and controlling the game from there. Miami get within six points twice in the final mixture, only to have Tyler Thombon hit two free throws on ensuing Duke possessions to keep the Hamistones out of exact.

Makelm Grant also somed 16 and Derand Seett added 10 points and a game-high eight assists for the Herricanes, who play four of their last six regular-season games on the road.

When Smith get rolling, everything started to click for Dake. He went to the bench with two fauls — and a bigger problem — with 13:00 left in the epening half. After fauling Johnson, Smith was inadverteetly poked in the eye, then was dealing with some vision and light censitivity issues on the Blue Daviks' bench, where he remained for nearly 6 minutes.

The Hurricanes were down 55-15 when Smith left the game, and the deficit was 31-27 when he returned, in part because Miami's best scorer was on the bench as well. Grant scored 12 points and hit three 3-pointers in the first 6-53 of the game, then set out the final 9:32 until halftime after getting his second foul.

Smith didn't make his first field goal until 15:15 remained in the game, a pall up in transition. Once he started, the scores came in bunches. He made three more shots in the next 3 minutes, capped by a driving layup to give Date what was then its biggest lead, 61-61 with 11:24 remaining.

DUKE	16	114	п	RI		b	A	я		S MIR
Of Purcles	1 1-7	-04	2.5	- 5	2	11	1	2	1	1.27
12 Singler	1 642	- 34	0.0	7	1	- 14	-1	-0	0	0.40
S4 Hely	1 46	040	542	- 3	¢	- 9	2	1	0	0.15
CO Smith	\$ 644	24	45	- 2		:1	7	- 2	0	1 29
36 Cury	\$ 540	- +7	24	- 4	0	16	1	1	0	5 39
cd Thoman	0.0	0.0	66	- 1			1	0	0	1 14
26 Daylins	- 04	- 60	66	-1	0	. 4	0	1	0	0 11
21 Funtee	. 24	0.0	24	- 5	. 1	. 6	- 1	1	-1	0.22
TEAN				- 5						
Totals	28.64	146	17.25	21	13	- 81	T1	-	2	5 300
	**	-	-			**				

Photo State	FGs	27 Da	FTs -
Second Rolf	300	800	546
Carte	300	421	400

m	IAMI		F6	396	п	44		15	. 4	н		SMB
45	Syntie	- 1	. 22	0.0	040	2	1	4	1	2	1	0.15
42	Johnson	- 1	7.9	.04	24	7	T	18	7	4	Т	0.25
61	Sorti	- 6	4-13	0.1	202	- 8	4	16	- 1	1	0	0.36
52	Gront .	- 1	6:15	34	54	- 2	-1	16	- 0	T	0	0.30
25	A Status	- 1	+45	- 50	.00	- 6	4	- 1	- 3	4	0	1 26
15	Sten		34	2.5	0-0				0	1	٥	0.16
20	Shomas		- 54	-24	040	-+	1	- 6	0	-6	Т	0.29
21	Jones		- 14	0.0	0.0	- 1	0	- 1	- 1	-1	0	1 12
22	Services		.00	0.0	0.0	-0	0	- 0	- 0	4	0	0 1
	TEXAS					- 8						
	Totals		2944	\$ 22	54	22	18	71	16	11	1	2.200
	3-90			327	-	-						24.40

Totals	29 44 1 22	54 22	19 73	16 17	1	2 200
	FGs	SFDs	M			
First Half	500	800	1,000			
Second Huit	.412	250	754			
Care	.453	364	955			

Officials Mike Nits, Sean Cortin, Tony Greens Technical four: Dute-None Mami None. Attendance 7,672

Score by Periods	ist	2nd	Total	
51 5/5 Dike	42	19	91	
U dec	27	34	71	

IT'S ALL ABOUT THE L

66

GAME 26 Feb. 15, 2011

Greensbord Collseum-Greensbord, N.C.

NC GREENSBORO

(AP) Adrian Thomas scored 18 points and matched a career high with six 3 pointers to help Missai rout North Carolina Greenshore 78-58. Malealis Grant and Garries Adams added 18 names aniets for the Harricanes (16-10) who have wen four of their last five games.

Miami finished with 12 3s - one sty of matching a season best - and shot searly 44 percent on 25-of-57 shorting, Kele Randall accord 13 points to lead USC Greensboro (5-20), however the Spartans finished 3 of 20 from 3-point range and have lost five of seven.

Durand Scott had his first career double-double with 12 points and a career-high 12 rebounds for the Hurricanes, who were looking to get construtable at the Greensboro Collegum - the site of next worth's ACC Tournament, Biefore a 10-point home loss to No. 5 Dake on Sunday eight, the Harricanes were bringled in eight consecutive games that each were decided by fear or ferver points - including a 74-73 win at Wake Forest on Feb. 9. This one clide 't wind up anywhere near that close. Not after the Hurricanes took both the lead and total control with impressive runs at the end of the first half and the start of the second.

Miami went up to stay while closing the first half with a 20-10 row that gave it a 25-26 lead at the break. Then, the Harricanes took their first double-figure lead during a 73-0 hurst shortly after holltime. Scott's steal and tayup made it 43-33 with 17 1/2 minutes left, and DeQuas leads capped the run with a donk that abetahed the lead to 58-39 with just under 10 minutes remaining. Thomas later put Miami up 20 with what else? - a 2 from the corner, making it 67-47 with 6 minutes left.

Perhaps more significantly, Mismi did it largely without Reggle Johnson a 6-foot-10, 303-pound native of nearby Witnstein-Salem who entered having scored in double figures in four straight games. Plagued by early foul broable and the clear force of LINC Greenshorn's defense. Johnson cide 1 score until he hit two free throws in the final minutes for his only points.

MIAMI		14	314	Ħ	REF	-	TP	AB		1	S ROR
11 /1/91	1	26	60	90	- 1	0	4	1	W		0.14
C Jumen	T	00	60	20	4	1	8	200		33	0.19
di Som	-	51	20	46	12	0	12		=	000	1.3
CS SWM		MA.	44	첉	- 0	9	16	180		9	
Admi	1	541	65	+5	_+	0	延	2 4	100	000	1.2
id Aleganor	2 0	25	95	22 50	_3.	-\$.	-3	3	=	-	1.5
	_	ट्य	61	90	_	3	- 6	3 (22	2.	5 14
St Things	_	111	610	99	-	4	1	-	=	-	0.24
22 Swoope 45 Samble	_	24	90	90	-	9	0	3 0			9
45 Gamble TEAM	-	20	99	24	-	4		-	_	-	9.49
Totals	-		2.34	44.5	1 42	45	74	40.0	-		3 304
104083	_	341.	2.64	103	42	32	18	11 2	-	_	5 200
		PCs		- 3	(Ga	-	Fls		_	_	
Fest Ruit	- 7.	-81			8-	113	58				
Second Hulf	_	_	_		-		111				
Same		.421		- 3	53		792				
100	_	-	_	-	977	_	200				
UNCG	1	PE	24	п	803	,	17	4.1			5 188
7.00		PE	-			1	_			-	
of Villiams	1	RE 002	00	00	3	2	0	A 10	ä	0	1-15
O Villams	+	PE	94	00 20 20 20		-	_		ä	-	1 15
C Villans	+	NE 000	00 01 01	00 20 20 20	3	2	124		ä	0	111
Villens I Fany I Fandel	_	N 00 00 00 00 00 00 00 00 00 00 00 00 00	80 35 37	94 34	3	2	0		ä	0	111
Villens I Fany I Fandel	+	N 00 10 10 10 10 10 10 10 10 10 10 10 10	8553335	STREETS STREET	3	2	12-12		ä	0	1 10
Fandel Fandel Fandel Fandel	-	N 00 00 00 00 00 00 00 00 00 00 00 00 00	8553335	STREETS STREET	3	2	012-12-0		ä	0	1 10
O Villams II Henry II Endert II Fandel II Fande II Fande II van Duese	-	N 00 10 10 10 10 10 10 10 10 10 10 10 10	8352355	SKITS IN	3	2	1200			0	110
C Villiams I Harry II Bradest I Fandel I Fanne I Harry I Sampeon I Harry I Harry I Harry I Harry I Harry I Harry	-	TELEGRAPHICS M	80023008	STORE TENDES	3	2	012-12-0			000000000000000000000000000000000000000	
Villiams I Ferry II France: I Ferry II France: I Ferry I Van Dance: I Van Dance: I Serry I Van Dance: I Ferry I Van Dance: I Van Danc	-	N CONTRACTOR	8352355	SKITS IN	3	2	012-12-0			000000000000000000000000000000000000000	
O VI lights I Heavy II Heavy II Heavy II Fander II Fander II Fander II War Daste II Heavy II	1	THE CONTRACTOR OF THE CONTRACT	8552355822	SECTION AND SECTION AND SECTION ASSESSMENT AND SECTION ASSESSMENT			OTTO PER OPER PROPERTY.	2000			
Villages Ferry Li Fandel Li Fandel Li Fandel Li Fande	1	TELEGRAPHICS M	8552355822	SECTION AND SECTION AND SECTION ASSESSMENT AND SECTION ASSESSMENT	3		OTTO PER OPER PROPERTY.	2000			
C Villiams J Henry H Bradest J Fandes J	1	THE CONTRACTOR OF THE CONTRACT	8552555522	SECURETRICAL E			ON THE PROPERTY IS NOT	2000			
O VIII Party II Party II Party II Fandel	1	H CONTRACTOR OF THE PARTY OF TH	85552355822	STATES OF STREET STREET, STREE	0 1 14		012 - 12 a O T a O T	2000			
Of Villiams II Henry III France III France III France III Var Duste III Var Duste III III Var Duste III Var	1	RE CONTRACTOR SERVICE	00 01 01 01 01 01 01 01 01 01 01 01 01 0	SCHOOL STREET,	oranio oranio managara		ON THE PROPERTY IS NOT	2000			

68

GAME 27	Feb. 20, 2011
CLEMSON	63
MIAMI	59

BankUnited Center-Coral Gables, Fla.

(AP) Andre Young scored 18 points, Demonter Stitl odded 17 and Clemon snapped a two-game slide by holding off Winmi 63-58.

Mismi had three defensive possessions where it forced Clemann into either a shot-clock welation or making a jumper just before the 35second dischwoold again in the first 9 minutes alone.

The Hurricanes managed only one field goal over a 4 1/2-minute stretch late in the half, and the Tigers opened a 28-21 lead with a 10-2 sport. Ries Brown ended the Wami drought with a 12-feeter from the right baseline, and the Harricanes wound up scoring the final six points before informitation with Clams on leading 28-27.

A pair of free throve by Reggle Johnson with 9:16 left put the Hunteanes up 44-39, their largest cushion to that point. It was gone in less than 90 seconds: Stiff made but fee througholfs 7:34 left for a 46-45 Tigers lead - the start of a back and forth all the way to the end.

Makelin Grant the Humbanes" lending scorer at 15.3 points per game coming into the Clampor game - had been proveless until bitting a 3peinter with 5:49 left to put Warmi up 50-48. And 59 seconds later, he showed a fluir for the dramatic-making a 3-pointer from the right corser while getting feeled by Stiff, added the free throw and the Huntcanes were up \$4-50.

Clemeon elected to foul Adviso Thomas with a three-point lead with 3.4 seconds left. Thomas made one. Stilt got the rebound and was fouled with 1.7 seconds remaining, bit two free throws and Clemon escaped.

Durand Scott scored 16 for Mami and Thomas added 13. If was Mismi's nigh ACC game to be decided in the final seconds - the Huntcanes drapped to 4-5 in these contacts.

1	EMSON	۱	, ft	314	fT	ш	ı	TP	A	79		5 16 8
5	Book er	*	47	0-0	0.0	3	1	. 1	0	:	3	1.14
5	Searc	t	(+)	5-3	6-9	- 3	- 3	12	1	2	1	0.33
Ε	Sim	-	- 14	-53	150	F 3.	-	-17	- 2	-2	Ŧ	2 87
٤	E-mitth	-	10	18	100	-2	T	4	4	0	Ŧ	2.14
1	THING	1	5-12	+7	44	- 5	7	13	1	- 1	0	0.82
ī	APRINGER.		- 50	50	6.0	- 0	-)	- 3	¢	- 0	0	0 2
Σ	Etanton		24	34	6-3	9	î	- 2	Ç	2	9	1 19
ī	SECTION		- 102	50	237	- 2	3	- 2	-0	0	0	1 12
-	TGUB	=	25	36	6-3		1	9	0	-	9	0 11
_	Sotals:		29-47	541	33.23	24	17	63	12	18	3	7 250

MIAMI		- 11	316	FT	168	Ŧ	TP	A	79		5 M8
ii lores	1	10	0-0	6-9	0	1	2	Ç	0	0	0.1
(2 listraor)		34	5-3	24	- 87	Т	7	2	1	т	0.83
15 Soom	-	10	54	44	- 2	2	26	2	-	. 0	2 17
12 Grant	-	-34	-35	140	÷	1	7	4	2	0	0.00
5 Agens	-	24	502	10	- 5	4	4	3	4	0	0.11
5 Brown		340	0.0	1-3	- 2	2	- 5	¢	0	0	1 16
10 Frames		44	44	1-0	- 2	3	13	0	2	0	1 31
5 Sample		24	50	14	- 4	1	- 5	¢	0	3	0.11

1.50.00							
Totals	19-29 6-16	25-23 28	11 59	12 16	5	\$ 200	
	PDs	SPGs	File				
First Half	533	429	871				
Second Haif	474	322	.644				
Game	457	375	452				

Officials: Tony Greene, Michael Stephans, Tim Negar Technical fouls: Clemage-Sione, Milami- None, Actiendance 5 \$46

Score by Periods	100	200	Total
Clamson	28	15	61
/ ani	27	- 22	53

GAME 28	Feb. 23, 2011
MIAMI	73
BOSTON COLLEGE	64

Corte Forum-Chestrut Hill, Mass.

(AP) Reggie Johnson scored 12 of his 15 points in the second half to belp Miane held off a Boston College charge in a 73-64 win, sweeping

The Husticanes (17-11, 5-8 ACC) led by as many as 22 peints in the first half. They were up by 18 before Reggie Jackson and Jne Trapani led a pair of Eagles comebacks to get within six points on three occasions, the lost time with 22.7 seconds left.

Johnson converted back-to-back flows-point plays when BC (16-11, 6-7), which get ac clock as five points, at 61-56 with 3:38 left, made its first run. He hit but more backets and two free throog later in the half. Malcelin Asset added 15 points for Mand, including a bomb with 3

For the Eagles, Trapani scored 13 of his 16 points in the second half, and Jackson had 13 of his 15 after the break. Trapert also had 11

The lost clears a surface blow to BC's chances for an NOAA Tournament bid. Considered to be firmly on the bubble coming in, the Engles took almost five minutes to bit their first field goal but trailed only 12-10 before Miami went on a 22-2 non to blow the game open.

BC chat 30 percent from the floor in the half, and were a weeful \$-fce-9 from 3-point range. The Eagles formed the ball over eight times and were autrahounded, 21-10.

The first time the beams played, a 72-71Miami win on Jan. 15, the Harricanes also subrebounded the Engles, but only by a 37-32 margin.

MIAMI	16	104	m.	RES	T	19	AB	10	5 168
30 Thumas	1 26	24	50	£	4	- 7	11	Ċ	0.29
45 Gamble	1 14	0.0	0.0	- 8	-0	- 5	0.4	· O	0.45
Ci Sort	1 48	04	58	-4	т	150	4	0	1 57
CI Grant	1 44	-34	46	- 2		15	F8	- 0	1 34
26 Adams	£ .46	34	258	- 6	- 8.	10	4.1	0.	0.34
if Boar	24	01	34	-1	1	. 4	9.1	0	0.15
22 (1996)	45	- 64	96	- 8	1	. 1		0	0 11
42 3879903	- 54	- 64	56	- 6	- 1	- 15	0.00		1 25
TEAM		V/	0.00	- 8		96	1000	0720	Name of
Totals	264	746	14-2	31	IJ	13	15 14	=1	5 200
	FO		25	Os.		m			

First Raif Second Raif		Ä		-1	(0 9	_	511 567				
BC		Sec.	304	п	nes.	88	536 TP	Á	n		5 168
12 Traperi	1	5-51	34	44	11	8	16	1	4	1	0.80

-	Totals	39.49	121	1824 2	19 64	12 11	T	1 200
H		01	61	3-0	1 6	0.4	0	0 13
蒾	Kewatkit	00	-04	66 (0 0 0	9.4	0	0.02
25	CANI	20	34	66 3	1 6	1.1	0	1 22
11	Raj	- C 2-1	34	14	100 - 200 - 1	1.1	Ç.	1 21
ह्य	Witte:	111	02	00	0.500	201	0	0.34
21	Russ.	I 04	01	00 1	1 0	0 1	¢	1 10
ल	Paris	1 25	5-4	44 1	102001	3.4	0	1.25
80	Jackson	£ 5-14	54	44 4	2 18	8 1	0	1 35
存	Southern	1 14	04	14 1	101100	2.4	0	0:19
12	Traces:	1 541	34	44 11	8 16	1 4	1	0 30

			The state of the s	
	FGs	SFDs	Fit	
First Balt	200	111	.647	
Second Raff	44%	500	774	
Cane	36	349	756	

Officials AirChess Las Jones, Emmard Circin. Technical fruit 80-None Warni-None

Score by Poriods	1:0	246	386
Miant Control	- 34	35	172
Etstin College	127	47	- 64

IT'S ALL ABOUT THE LJ

GAME 29	Feb. 26, 2011
FLORIDA STATE	65
MIAMI	59

Donald L. Tucker Center-Tallahassee, Fla.

siPs Diago White and Deletas Dulkes scored 17 points spiece and Florida State held off a furious Miami finish to escape with a 65-59 victory for its 20th win of the season.

White, a freshman starting in place of injured Chris Singleton, knocked down a 10-foot jumper with 31 seconds remaining that gave Florida State a 64-59 lead after Malcolm Grant's 3-point shot 25 seconds ear-Ber moved the Hurricanes to within 02-59.

White hit 6 of 11 shots and grabbed seven rebounds while Dullys connested of 4 of 8 attempts from 3 point range.

Grant led Miami with 19 points and Reggle Johnson added 17 points and 12 rebounds, Miami shot just 31.7 percent (20 of 67). The Hunicanes (17-12, 5-0 AOC) fought back from a 22-point, first-half deficit.

Florida State (20-8, 10-4) led by double figures through much of the contest, including 81-50 with 4:06 left. The Seminales immaed to a 55-2 lead on their way to a 36-16 holftime cushion. Dulles and Michael Seaer each noised a poir of 3 pointers that outspaired the Seminales into the \$4-point lead six minutes into the game.

Miami's 16 points at the break was the fewest Florida State has allowed in the first half this season, Grant, Miami's top-scorer this season, did a't get his first field goal until midway through the second haif before

Florida State was as het in the first haif as Milami was cold, shooting 59.3 percent to the "Cares High! 17.2 percent. Mismi made just 3 of its first 20 shots, falling behind by as many as 22 points in the opening half.

In its two lasses to Florida State this season, Mismi managed to shoot. only 32.7 percent against the range Seminole defense. Florida State suffied from a 10-point deficit to win 55-53 at Minmi best menth in a cold-sheating contest when the Seminoles shot 22.1 perpent and Miami 34 percent.

M	IAMI		PE	374	п	101	-	17	4	10	1	\$ 188
50	Thomas .	. f	34	24	00	:	0	. 6	1	¢.	0.	0.34
at	Canble	1	0.0	60	5-2	0.	-1	- 1	1	0	0	0.14
C1	Scott		- 24	0.2	2.2	- 5	- 5	- 6	-2	5	0	2.34
Ç\$	Grant	-	543	440	34	- 2	1	13	1	1	0	1 15
24	Azans	1	34	146	0.0	- 1	1	7.	3	1	1	0.28
18	Brown		540	:4	0.0	7	1	- 2	-	2	0	1 22
21.	Street		0.00	0.0	0.0	-0	1	0	3	1	0	0.5
22	Sweepe		- 65	- 640	00	-1	1	0	- 3	Ç.	0	1 11
40	Johnson -		7-51	64	3-1	10	- 1	17	1	3	2	0.20
	TEAM		150			- 2						
	Totals		26.41	9.32	11.13	40	28	56		54	1	4 210

	PGc	SFGo	FIL	
First Half	.372	122	900	
Second Half	441	153	\$75	
Came	317	250	346	

PG 20G FT REE F TP & TO 8 5 MAR

	Totals	_	22-48	844	13-20	2	53	45	14	\$T	1	11 :	'n
=	1044					- 0							Ξ
50	Print		- 65	60	5-2	-0	.0	-	- 1	-0	¢	0	-
20	Uller		24	14	90	- 5	-	- 4	3	4	Q	- 1	11
18	Shannon		64	66	44	-2	- 2	- 1	- 3	- 2	¢	- 1	ij,
CI.	Loudia		0.0	00	0-0	2	1	. 0	2	0	0	. 6	13
ĢI.	Gibbon		00	-01	0.0	- 2	0	. 0	- 3	1	0	-	IJ
00	Jurden.		.00	.00	0.0	0	0	. 0	3	4	0	. 0	
22	Kitchen.	1	44	60	34	- 2	T	- 9	. 4	¢	¢	- 1	21
21	\$=901	•	26	24	0.0	- 5	2	. 6	- 5	4	0		34
64	Dullys:		440	47	51	- 2	- 2	17	- 2	- 2	4		Σ
16	Victor.	Ť	4:11	175	44	_7	T	17	0	-2	0	1	ĸ
ÇB.	James	f	. 28	60	1-7	- 6	1		3	2	2	1	34

	PGs	SFGs	Flt
Pert Helt	.90	714	.750
Second Huttl	320	429	625
Came	.449	571	850

Officials Pay Not 8, Space Hull, 1497 Clark scholar four PSJ-None Viami TSAM Attenderee 11 521

FSU

Score by Pariotis	1st	2red	Total
Mari	16	43	39
Florida State	34	29	85

GAME 30 March 2, 2011

MIAMI	80
MARYLAND	66

HankSeited Center-Coral Gables, Fla.

(AP) Freshman Ries Brown spared 16 points to lead Miami to an 80-96 victory guer Marylan d.

Brown and Makesim Grant hit consecutive 3-pointers late in the second half as the Hurricanes regained a double-digit lead they enjoyed to most of the first half and the opening minutes of the second. Grown was 6 of 7 from 3-point range. Great, who finished with 16 points, made a 3-pointures put Minmi (19-12, 6-9 ACC) up 69-55 with 6:06 remaining.

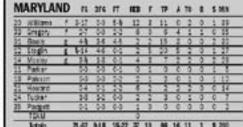
The Humicanus later scered six unanswered points during a 1:22 span to seal it. Durand Scott's backet gave Mami a 75-50 lead with 4:05to play. Scott scored 15 points and Reggle Johnson finished with 12 points and 15 retounds for Miami, Adrian Thomas, a slittle-year perior. scored 12 points in his final regular-season home game gluteg UM five double-figure scorers.

The Tempolis (18-12, 7-6) railled from a 47-36 dieficit early in the secand half-with a 15-3 sport. Addish Bewie and Terrell Staglin each hit 3s during the run. Steglin led Marsland with 20 points.

Maryland brought it within five, \$5-50, on Sovile's 3-pointer with 11.50 remaining. Break and Steplin each hit 3-pointers during the run.

Grant's six points and Brown's four-point play keyed the Hurricanes or a 12-0 nm midway through the first half. Grant capped the sport with three free throws after being fouled on an attempted 3-point by for a 23-12 Miami lead with 10:16 remaining.

Carries Adams' Jumper with 2:14 remaining gave the Hurricanes their biggest lead of the half 40-25.



	FDs	IFGs.	Flo	
inst Half	323	375	560	
Sociand Half	255	800	76.5	
Game	233	500	243	

MIAMI	- 5%	31.6	FT.	163	F	TP	A	79		S MN
30 Tromps #	14	1.7	24	+	2	12	2	0	1	0.17
42 Sohmen c	- 54	50	2-3	38	4	12	1	4	0	1 (44)
It South g	6-11	0.0	84		- 1	15	6	:	0	1 10
33 Gon g	\$41	34	0.0	- 4	4	38	4	4	0	2 31
25 Adams &	- 28	0.0	64	- 4	T	4	3	1	9.	0.08
53 Alipedon	- 22	50	6-3	- 5	3	- 3	0	0	0	0.3
11 Quger	- 53	50	6-3	-0.	3	. 0	¢	0	0	0 1
15 Bown	8-7	6.7	114	- 2	1	19	\$	1	4	0.00
43 Gembe	- 34	20	60	=£		- 2	Т	7	4	of all
TEVIT				-1		711				0.0
Totals	2941	1222	124	26	13	30	26	17	3	\$ 200

	FDs	3FGs	FTs.	
First Half	533	800	519	
Second Haif	377	336	565	
Game	549	322	704	

Technical fouls: MD-None, Wilson-TEAM

antiand	0.1555	19	- 61
ami	45	40	- 61

GAME 31

MIAME

GEORGIA TECH MIAMI

March 6, 2011

Alexander Memorial Coliseum-Atlanta, Ga.

(AP)) Iman Shumpert had 19 points, Lance Storm led Georgia Tech's 3-point assault and the Yellow Jackets beat Miami 66-57 on Sunday in the final game at Alexander Memorial Coliseum.

Store had five 3-pointers for 15 points and Shumpert and Jason Morris, who had \$1 points, each added three long-range shots as Georgia Tech overcame a 10-point deficit in the secand half. The Yellow Jackets had 12 3-painters, one shy of their season high.

Georgia Tech (13-17 overall, 5-11 ACC) put together its first two-game winning streak since January.

Adrian Thomas had 14 points and Durand Scott added 13 for Miami (18-13, 6-10 ACC), which was hurt by 21 turnovers.

MILE	MI	16	114	п	40	•	19	A	п		2 800
20 1	Trimat.	1 5-7	44	040	:	1	14	1	1	0	1 34
42	(2000)	T 24	04	0.2	-12	T	-4	0	.4	T	1.27
61 5	pert.	1 +44	24	3.5	- 5	-4	12	-1	*	0	1 22
60 0	irant.	1 35	-54	00	-1	2	7	1	4	0	1 29
25 /	Adams .	1 26	34	20	- 1	1	. 7	:	4	0	2 22
15 (1941	14	35	040	-1	-2	- 1	- 1	-	0	0.26
21.0	inter:	1.2	0.0	0.0	- 1	1	- 2	1	1	-0	1 20
22.3	перода	0-0	0.0	04	-:	0	. 6	0	4	0	0 2
45. 0	antie	.34	0.0	22	4		7	1	1	.0	0.16
	EAVI.				ŧ	7					
=	otals	21.60	9.26	640	77	34	£	10	21	1	7 200
		FO		20	Da		File				
First I	Wf.			- 54	3		567				
Secon	d Huit	321		- 23	2		571				

GA TECH	re	386	п	REE	-	19	A	N		SME
Cf. Uiller	: 34	0-0	0.8	6	2	-	1	1	\$	2 33
CI Shumpen :	7-26	\$4	24	7	- 2	. 19	4	7	-0	1.2
CI Willer	36	50	7-9	-1	1	14	- 5	1	0	1 25
10 Store	5-10	5-1	0-0	- 7.	3	15	:	1	-1	1 34
14 Bibris	+1	28	-00	_1	- 4	11	- 0	4	0	0.25
00 Udda	.01	0.1	14	- 1	0	- 1	1	0	0	1 :1
24 Halaty	- 01	- 040	040	-1	-	- 6	1	¢	0	0 6
41 Fice	- 06	04	0-0	- 1	0	- 0	-	1	1	1 10
42 Hillion	- 0-0	- 04	0.0	- 0	0	- 0	0	-6	0	0.3
TEAM	14.05	23.	1315	- 8					7.	
Totals	22 86	1258	11-2	28	13	66	18	14		15 300
3	ro		20	De	75	File				
Red Balf	417	1	- 20	12		200				
Second Ruit	.463		5.	18	_	600	_			

Officials Pager Avers, Bran Coree, Sept Cortin Technical four: GT-None, Memi-TEAN

Attendence: 6,015				
Score by Pediats	14	2nd	7064	
Million:	24.	29	57	
Gaprala ledy	27	. 29	86	

IT'S ALL ABOUT THE L

GAME 32 March 10, 2011

#9 MIAMI 69 #8 VIRGINIA 62

Greensbare Collegum—Greensbare, N.C. | CVERTIME ACC Tournament First Round

(AF) Male elim theset scored 19 points at Mismi railled from 10 denn in the final minute of regulation to force eventime and best Virginia 69-62 in Thorsday's first round of the ACC Tournament. Garden Adams added 30 points for the Hurricanes (19-13), who spent most of the second half struggling to make a shot before their function comeback forced the actualistic Occounts for the comment of the control of the

Mostapha Forsikhen had 14 points to lead the eighth-seeded Carelliers (16-15), whose 20-2 ren gree them a 50-36 lead with 2-12 left. But Mismistaged a rally as improbable as it was wild, particularly considering here poorly the Humisanes had short the ball through the second half.

Trailing 53-43 with 42.5 seconds left, Durand Scott bit a 3-pointer. Then Sammy Zeglinski missed a pair of the throws and Minmi came back with another 3, this time from Grant to cut the deficit to 53-40 with 23.1 seconds left.

The Countiers turned it over in the backcourt and fellan Queble (11 points) denixed home a basket so the inbound play to so it to 53-51. Then Scott stole Jostal Crees' inbound pers under the basket and scored on a layup while being feuled to the It with 13,0 seconds left. He missed the free three, but Zeglinski couldn't control it is record as it beanced off his fact and out of bounds with 11.0 seconds left. Grant loot the ball when it slipped out of his bands on a shot attempt, ghing it back be Virginia with 1.3 seconds left. But again, the Hamisenes stole the inbound when Camble jumped in fout of Will Shertill's pear near middoort before missing a despensie heave at the hors.

Once in the overtime, the Humbanes played confidently to sheaf a via that locked contain for the Covoliers just moments earlier. When missed 17 of its first 19 shets in the second half and had just 12 points though the first 19 misses before spening the first 10 points in regulation. The Humbanes than hit all five of their shats in the overtime.

MI	IAMI	74	314	п	MI	1	17	A 70		5 188
d£	Scott	E 441	14	5-0		1	10	1.1	0	1 10
ÇŞ.	694	£ 405	341	38	- 4	Т	78	7.2	Ç	0.40
18	Brown .	E 36	भ	040	-1	4	- 9	3.2	0	0.21
20	Thomas	1 17	16	90	- 4		- 2	3.5	0	0.34
415	Johnson	: 14	0.0	2.7	- 6	4	T.	1.1	Ŧ	1 19
3	Adams	450	24	00	- 5	Т	10	2 0	Ŧ	1 30
21	21761	146	0.0	0-8	- 6	2	- 2	3.0	0	0.12
22	Swoope	60	60	0.0	- 0	T	.0	3.0	¢.	0000
41	Gamble	54	94	24	- 5	2	41	3.2	3	1 19
	1840	0.001	10000	CO 15	- 6	Q/A	100	5101		3370
_	Totals:	2544	10.20	3.25	45	35	- 44	11 11	-	1 225

A Track	FOs	SFGs	FILE	
Fest Half	.400	429	1000	
Second Half	279	254	375	
Overtimo	1000	1,000	A55	
Game	201	245	430	

VIRGINIA	146	374	m:	REE	Ŧ.	17	A.3	e it	5 148
00 Fartsirion g	5-13	14	34	- 5	4	14	2 1	1	F 24
ce Simi c	11	0.0	14	- 5	4	0.8	3.1	0.14	0 26
2 Hara E	24	142	0.0	-7	8	- B	1	0	4.37
2 Zeglenii g	361	-34	0.0	= ;	4	15	3 4		1 33
2 Sherill E	140	124	90	-0	4	. 2	3	0	0.25
t Bons	-14	00	52	- \$	Т	- 9	100	- 0	0.25
4 Farel	44	- 00	21	- 1	1		50	46.5	1 21
S Mittel	- 94	-61	0-2	7	1	- 0	100	0	0.22
TEAU				- 5					
Totals	24-69	645	946	40	3	-61	8.2	-	1 226

NAME .	54-06 -0.59	1-65 40	8 N	F 12 - 4	140
20.00	PCe	SFGe	Fits		
First Holf	.407	.175	000		
Second Half	417	233	543		
Overtimo	211	500	200		
Gamo	.400	400	500		

Officials James Luckle, Wile Earne, Elemand Climon Technical fouls Virginia-Nore, Marti-Nore, Attendence, 2018;1

Score by Periods	1st	Swi	or	Tobs
#9 Warm	31	22	1.6	61
Avigos	- 15	29	97	- 67

GAME 33

March 11, 2011

#1	(No.	6/7)	NORTH	CAROLINA	61
#9	MIA	MI	West West Cu	0.0000000000000000000000000000000000000	59

Greensboro Collseum-Greensboro, N.C. | ACC Tournament. Quarterfinals

(AP) Kendali Marshall found Tyler Zeller for a bazzer-beating layer as No. 6 North Carolina railled from 19 down in the second half to beat Wiami 61-59 in the ACC Tournament.

Zeller finished with 12 points for the top seeded for Heels (25-6), who escaped the appet with a frantic comeback in the final 3 minetes. North Carolina struggled with humowers all day against Miami's zone defence and clidn't get much going inside. The team railled with a flurry of 3-point shots before Zeller gave UNC its only lead on the final play.

The ninth deeded Hunicipies (19-34) staged their own comebook to best. Virginia, but officials immediately ruled Zeiler's basket best the born, denying Miami another last second victory. It was North Carolina's biggest comebook in a game in five years, dating to when the Tar Heels relied from 20 down in the first half to beat Georgia Tech in 2006.

Hantson Sames had 18 points and let four of the Tar Heels* 10 3-pointers, swee coming in the second half. Lealie McDonald added 11 points and let three 3s as part of a smaller lineap that finally gat the Tar Heels gaing after a sluggish first 30 minutes. North Carolina shot 56 percent and had just five turnewers following the break after committing 15 in the first half. The Hericales capitalized on those miscose all day, but the Tan Heels finally built some momentum with a series of four 2s in a 2-minute again to out a 16-point deficit to 55-51 with 5-13 lett.

Zeller bed the game on a book shot in the lare with 45.3 seconds left, then Massi gave it back to the für Heels when Adrian Thomas couldn't had die a pass from Makestin Grant and furnished the built out of bounds with 18.6 seconds remaining. The Harrisones had committed just finer team facilit to that point, so they footed twice to take Berth Carolina out afritythm in the warring seconds. Finally, Marshall book an inbound pass with 5.6 seconds left and drove by Jellian Samble in the lare before sending a short pass over to Zeller on the other side of the block. Zeller quickly potit is, sending the home-state crowd filled with plenty of light blue into a land care of dislicts.

M	IMMI		11	316	п	ш	r	TP	A	70		\$	MI
35	Sees	-	6-12	50	0-0	- 5	3	12	1	3	0	:	-00
13	Great	t	+13	4.7	44	- 5	3	.59	- 5	1	0	- 4	11
:5	Brown	ī	- 33	-14	0-3	- 1	3	- 5	Т	0	0	-1	38
30	Tromas	-	+12	441	0-0	- 4	4	12	0	2	0	- 2	10
12	Johnson		- 54	0.0	24	-	-	12	Ç	1	0	1	27
35	Adams		- 34	- 54	.0-3	- 3	т	. 0	4	1	0		25
35	iores		0.8	0-0	6-3	- 1	- 2	0	0	0	0	-0	- 1
45	Sample		34	20	6-3	- 3	7	- 2	4	0	-	-0	71
	TELM					6.							
_	Totals .		22.40	924	6.6	2	14	\$5	- 6	13	т	12	200

	FDs	3FGs	File	
First Half	454	357	1000	
Second Half	323	333	571	
Game	387	346	667	

UNC		R	316	п	FER	F	TP	A	79		SMI
35 Streitland		100	54	6-0	4	2	- 3	- 2	4	0	0.25
35 Varital	Ŧ	39	-35	0-0	- 4	7	- 6	10	4	9	1 15
III Herson	7	14	53	44	-11	Т	53	¢	4	1	0.33
 Barres 	*	743	+43	44	- 5	1	19	2	1	9	0.34
ed Zeigt	1	14	50	\$4	9.	Ŧ	13	- 2	7	9	0.26
 Volvineia 		44	.14	0.0	- 2	7	11	1	2	0	0 11
12 Bolo:	_	53	50	6-3		9	0	0	0	9	0 1
13 Hermell		50	50	6-0	0.	1	9	0	9	0	0 1
25 Chipper		50	- 50	6-9	- 1	3	9	¢	1	0	0 1
24 700000		14	34	0.0	0	1	. 2	0	1	0	0 8
25 10701	_	- 94	- 59	69	- 0	2	- 3	ç	ă.	3	0.1
SO Drough		50	50	6-3	9.	2	- 3	¢	9	9	0 3
32 Introtor		- 54	-50	\$-3	- 0	3	. 0	6.	9	9	6 2
TEAM		401			- 1		1,5	1.5	0.		1000

Yetan	24-40 6-15	\$34 40	2 6	9 12 4 9 200
5 000 111	FDs	3FGs	Fite	
First Half	234	355	483	
Second Half	. 554	584	.500	
Armen	335	754	75.4	

Officials Roger Ayers, Ray Notif, Sean Carbin Sechnical Issue, 28 D Note, Villamin Note, Attendance, 23,281

310	200	Total	
31	28	5)	
22	29	81	
	21 22	31 24 22 27	111 24 1018 21 24 53 22 29 11

IT'S ALL ABOUT THE L

GAME 34 March 16, 2011

2 MIAMI	85
7 FLORIDA ATLANTIC	62

BankUnited Center-Coral Gables, Fla. | NIT First Round

FAU clid all it could be being arecond with Milami but in the end, the Hardicanes were just too much for the Ovits to bandle. The second-seeded "Canes (20-14) pulled away from seventh-seeded FAU (21-11) for a 85-62 win in the spening round of the 2011 RIT.

Outside a few quick sports by the Civis, Miami had complete control of this are throughout, thenks to accesses best shooting performance and a dominant performance in the point by center Reggie Johnson, who pulled down a career high 20 rebounds — the most for a 'Case since the return of Miami basis that in 1985-96.

The Cones connected on 60-percent of its shots, topping their previous best this season of 54.5-percent set against Maryland on March 2. All-ACC blind-beamer Makealan Geast led all scores with 23 points — his eight 20-point setting this season, while Johason recorded his 13th disable-deuble of the season with 14 points to go with his 20 beards. Demand Scott, who hit on 4-af-6 from the field and a perfect 10-af-10 from the line, finished with 10 points and four assists.

FAU opened things up by jumping out to a 6-2 lead bet Mismi responded with a 15-2 run to go up eight midway through the first half. FAU mode a few small runs the rest of the period but the "Canes were able to maintain their comfortable lead to take a 30-20 advantage into the half.

The Oxis out into Miami's lead in the second helf, pelling to within six. with 11:34 to play, but that would be as close as they would get. Feeling their lead starting to slip away, the "Canes rollled for a 15-1 run to go up 68-46 with 4:23 to play. From there, they never leoked back.

The 22-point win was Mismi's largest margin of victory since beating Pegperdine, 94-50, on Dec. 30, 2010, and its fifth 20-pius peint win of the season. Mismi sub-rebounded FAU, 35-to-28, and held a 42-to-28 edge in points in the point, thanks mostly to Johnson's big night inside.

The rintery secured Misser's third 20 min season in the last feur seasons under head opach Frank Haith.

FAU	FE	364	п	REE	t	19	A.	N		5 100
40 Emiller II	25	6-0	3-0	- 2	8	1	0	¢	2	0.36
SE Care 1	- 00	0.0	0-0	- 6	1	- 6	0	0	0	0:19
CC 10/15 I	444	24	00	- 2	4	10	2	2	0	2.30
10 Warten E	5-44	0.0	3-2	-4	3	1	*	1	¢	0.26
22 Gard E	7:15	-14	26	- 6	0	17	0	Ŧ	¢.	0.34
C1 Richardean	1.6	140	20	- 1	0	- 5	0	10	0	0.5
CE Sudver	24	0.0	24	0	Ŧ	- 6	3	4:	0	2 21
I Michy	- 14	0.0	04	-2	1	- 2	9	¢.	0	0.15
25 Bartona	0-0	0.0	9-0	-0	2		0	0	0	0 6
ST WITH I	.00	-04	94	\neg	2	-0	0	0	0	0 4
TEAM				- 1						
Totals	提配	435	144	2 28	a	-62	1	1	2	4 200
	40		-	-		-				

		2112	-	
	FGs	SFGe	File	
First Half	486	200	800	
Decord Hut	311	278	.847	
Came	342	250	838	

M	AMI		10	375	n	100		10	A	10		5 100
20.	Tremas	:4	34	54	0-0	2	8	-	0	0	0	0.25
43	J1/99809	-1	740	0.0	00	20.	4	14	1	Т	0	0.29
a.	Grant	- 1	742	14	5:11	· ¢	4	21	1	2	Ŷ.	2 37
13.	Box3	-1	35	0.1	9.0	- 1	4	- 6	- 0	4	· Ç	0.27
4	Adams	- 4	24	0.0	00	-2	0	- 4	1	. \$	1	0 14
10	\$10°C	914	44	34	16-3	2.2	4	15	-4	1	0	0.29
11.	20065		- 50	040	940	-0	1	- 2	- 0	3	1	0.10
12	Tienege	_	0.0	0.0	0-0	-0	0	- 6	- 0	5	0	0.0
12	Samble		- 21	94	24	_	1	-	- 2	4	2	1.20
_	TEAM		-	-	-	-		_				
_	Totals		24.66	847	29-25	36	a.	- 25	11	7	+	1,200
			44		188	200		23				

Totals	3646 547	2925 36	2 8	11	1	4	1,200
	FGs	SFDs	Fla				
First Half	358	355	752				
Second Raft	345	175	773				
Cartes	ACC	294	.766				

Officials Jerry Heaver, Frank Rapose, Forest Significations foul (Additions William) Rome. Attendance: 1,509

Score by Periods	tet	2nd	Total	
#7 Fignite Attentio	24	34	- 82	
#2 Stant	- 25	45	- 12	

- 2

GAME 35

March 21, 2011

#2 MIAMI 81 #3 MISSOURI STATE 72

BankUnited Center-Coral Gables, Fla. | NIT Second Round

In a game that could have potentially been his last on his home court, Adrian Thomas wasn't going down without a fight. Thomas hit four three-pointers and a long two in a span of less than four minutes early in the second half to help move the "Carres late the NIT's Final Eight with an 81-72 win over Missouri State.

Dean by six at the break, UM (21-14) opened the second half on a 23-9 nm and would never look book. The momentum — and lead — the 'Cones grabbed during the nun corried through until late in the game, when a somebook attempt by MSU (26-9) proved to be too liftle, too late.

The game had completely changed by the 15-minute mark of the secend half, much in part due to Thomas' shooting display, but also thanks to some big buckets inside by Reggie Johassan, who finished with nine points and nine rebounds.

Just when it leaked like the "Canes would be in for another battle to the end, the fast start to the half separated the two teams for goed. All 18 of Thomas' points on the night came on 5-of-11 shooting in the second half. Durand Scott, however, was Miami's leading scorer with 20 points to go along with fine rebounds and four assists.

For the second straight NIT game, Warni shot of least 50 percent from the field. The days after bitting 50 percent in its first round no ever FAU.

thought we
The Hurric
within 42-4
Alabama o
ing its large
2:09 to go.

To open the game, UM jumped out to an early 9-2 lead but the Bears (26-6) responded with a 30-17 run to dose the half. Mismi did not shoot any free threvis in the first half, but finished 21-of-24 in the second half, helping seal the program's 21st victory of the season in its school eccord 35th game of the year.

M	SU		RE	376	п	REE		17		16		1 188
65	Right	1	3-12	0.0	3-4	- 5	- 8	. 9	4	1	Ç	1.31
14	Learners	ī	9-55	14	14	- 6	T	35	1	т	Ŷ.	1.33
胨	Ualett.	ī	14	- 66	100		-	- 3	4	¢	¢	3 32
34	Visems	ī	60	411	24	- 5	4	:4	- 1	3	1	2 34
44	Creation con-	Ŧ	34	- 66	94	- 6	1	. 6	- 1	¢	¢	0.16
ĸ	Scheen		24	-34	0.0	- 1	- 5	- 6	. 2	0	0	0.54
22	Copyland		1/2	94	94	1	1	- 2	- 3	1	¢	0.10
50	Frame.		- 01	-00	2-2	-	- 2	7	3	¢	4	0.11
	1EAVI		150.00	000		- 7		33		_		10146
	Totalia		26.66	13.29	6.65	14	17	73	14	7	1	3 200

	PGs.	SFGs	Fle	
Pertinat	345	223	636	
Second Half	.405	171	500	
Game	379	443	800	

MIAMI	FE	394	Ħ.	REE		19	4	10		5 100
Ct Sport	F 7-12	64	64	- 5	t	20	- 6	2	0	0.36
CE Corr	1 37	24	2.2	- 1	0	10	-7	3	¢.	1.26
15 Brown	25	14	22	- 2	Ž.	- 1	-2	¢	ç	0.27
SC Thomas	f. 5-11	40	22	- 8	2	16	2	¢	0	0.34
42 Johnson	: 46	00	2:1	- 9.	1	. 9	-)	¢	7	1.25
25 ADMIN	24	14	34	- 3.	3	-	-1	1	¢.	1 21
St Johns	1/2	04	2.2	- 8	2	4	3	¢	1	2 15
22 Swoope	0.0	- 66	96	- 6	-1	- 0	3	ç	¢	0.04
45 Camble	24	0.0	34	-1	2	7)	2	0	0.14
1EAVI	1,115			- 2						10.00
Okale	24.62	\$ 22	21.2	4 36	14	81	14	1		4 206

100000	N-62 3-62	21-24 38	14 11 14	1 1 1/06	
	FGt	SFGs	Πt		
Prof. Hold	441	200	000		
ecord little	300	500	\$15		
ame	.500	354	575		
AMILIO .	.500	204	-9/2		

Officials Doug Shows, Itemes Barrier, James Cattle Technical fouls (ISS) - None, Miland-None, Attendance: 1,628

Score by Periods	2st	2ref	Total
#5 Marguri State	92	40	- 73
#2 Viami	24	55	- N

GAME 36

#2 MIAMI 64 #1 ALABAMA 79

March 24, 2011

Coleman Coliseum - Tuscaloosa, Ala. | NIT Third Round

Freshman guard Trevor Releford scored 22 points to lead Alabama to a 79-64 victory over Miami in the quarterfinals of the NIT on Wednesday night.

Senior Senario Hillman, playing in his last game in Coleman Coliseum where Alabama went a school-record 19-0 this season, scored 17 points and set a school record with 175 career steals. Tony Mitchell had 16 points and JaMychal Green added 14 for Alabama (24-11).

The Crimson Tide will play Colorado in the semifinals in Madison Square Garden on March 29. Green and Mitchell both had nine rebounds for Alabama.

Durand Scott had 19 points, Reggie Johnson had 14 points and seven rebounds and DeQuan Jones added 12 points for Miami (21-15).

Alabama led by as many as 14 points in the first half, then withstood a Miami rally early in the second half before pulling away to the victory.

The Crimson Tide took a 17-6 lead and extended it 24-10 on a layup by Hillman with 11:02 left in then first half. Miami went on a 12-6 run to make it 30-22 when Malcolm Grant made a 3-pointer with 4:23 left. The Crimson Tide responded by scoring six of the next 10 points to lead 36-26 at halftime.

'Our advantage was our speed and quickness and that turned out to be very effective," said Alabama coach Anthony Grant. "I thought we had success attacking them in transition."

The Hurricanes opened the second half with a 15-6 run to pull within 42-41 on a fastbreak layup by Jones with 14:15 to play. Alabama outscored Miami 33-16 to push the lead to 75-57, matching its largest of the game, when Releford made a free throw with 2:00 to go.

M	IAMI_		fg-fga	fg-fga	ft-fta	r	pf	tp	а	to	bl	ks	mir
30	Thomas	f	0-3	0-3	0-0	1	2	0	0	2	0	0	22
42	Johnson	С	6-8	0-0	2-2	7	3	14	0	4	0	0	26
01	Scott	g	6-16	0-1	7-8	3	4	19	2	4	0	1	26
03	Grant	g	2-8	2-7	0-0	1	1	6	1	4	0	0	26
15	Brown	g	1-4	0-2	0-1	5	1	2	1	0	0	0	22
10	Akpejiori		0-0	0-0	0-0	1	0	0	0	0	0	0	2
25	Adams		1-7	0-2	2-2	4	3	4	1	2	0	1	31
31	Jones		4-8	0-0	4-6	5	2	12	0	1	0	3	30
32	Swoope		0-0	0-0	0-2	0	0	0	0	0	0	0	2
45	Gamble		3-3	0-0	1-2	6	4	7	0	1	0	0	13
Tot	ale	23	-57	2-15	16-23	36	20	64	5	10	n	5	200

	FG	3PT	FT	
First Half	.417	.167	.556	
Second Half	.394	.111	.786	
Game	.404	.133	.696	

<u> AL</u>	<u>.ABAMA</u>	fg-fga	fg-fga	ft-fta	r	pf	tp	а	to	bll	ks	min
01	Green f	5-8	0-0	4-6	5	4	14	1	2	1	4	24
05	Mitchell f	6-11	2-5	2-2	9	4	16	2	2	2	0	33
44	Hines f	2-2	0-0	0-2	9	3	4	1	5	3	3	36
12	Releford g	8-12	1-1	5-6	1	3	22	1	1	0	3	26
24	Davis g	1-7	1-7	2-2	4	2	5	3	3	0	1	32
02	Hankerson	0-2	0-1	0-0	0	0	0	0	0	0	0	12
04	Engstrom	0-0	0-0	0-0	0	0	0	0	0	0	0	1
10	Eblen	0-0	0-0	1-3	1	1	1	1	1	0	1	14
21	Hillman	8-13	0-1	1-3	5	5	17	1	0	1	1	23
	Totals	30-55	4-15	15-24	34	22	79	10	15	7	13	200

	FG	3PT	FT	
First Half	.464	.364	.545	
Second Half	.630	.000	.692	
Game	.545	.267	.625	

Officials: Earl Walton, Wally Rutecki, Jeff Anderson Technical fouls: Miami-Julian Gamble. Alabama-None. Attendance: 8612

	1st	2nd	Total	
Miami	26	38	64	
Alabama	36	43	79	

IT'S ALL ABOUT THE L



Miami Men's Basketball History

It lay silent for 14 years. Collecting dust and going unnoticed, the Miami basketball program was the Rip van Winkle of college basketball from 1971 to 1985. But Hurricane Basketball returned, and in a big way.

Since 1985, the Miami program has undergone such dramatic and frequent changes, it seemed that the Hurricanes were continually entering "a new era." First came the "Era of Miami Basketball," itself.

Then came the "Bill Foster Era," followed by the "Tito Horford Era," "The Leonard Hamilton Era," "The BIG EAST Era," "The Frank Haith/ACC Era" and now "The Jim Larranaga Era."

With the entry into the Atlantic Coast Conference in 2004, the University of Miami entered the ranks of the most competitive and successful basketball conference in the nation.

The road to conference affiliation in the ACC was not an easy one for those who thirsted for basketball in this continually prospering part of the country. Moreover, the previous path traveled by Miami basketball players, coaches and fans was dotted by flashes of brilliance, color and sometimes disappointment.

Here is a capsule summary of the 83 years of Miami basketball that has played a part in the history of the athletic program at the University and its neighboring community.

The 1920s: Miami's First Time

- The Hurricanes fielded a freshman team in 1926-27, finishing 7-1 under Head Coach Art Webb.
- In 1927-28, the first official varsity basketball team at the University of Miami posted an 8-4 mark, knocking off Rollins, 51-15, in the opener.

The 1930s: A Missing Link

- Miami records list no official results from 1932 through 1938. During that period of time, representatives from the school played local AAU and church-sponsored teams under Coach Tom McCann.
- The Hurricanes returned to intercollegiate competition in the 1938-39 season, posting a 4-6 record under Head Coach Hart Morris.

The 1940s: World War II Stops Play

- Like many other institutions across the nation, Miami dropped intercollegiate basketball during the war years of 1942-1945.
- Morris returned as head coach along with the program in 1946 and was the UM mentor until 1952 when Dave Wike took over for a two-year stint as the UM coach.

The 1950s: UM's Glory Years

- In 1954, the University named Bruce Hale as its head basketball coach. The retired Air Force captain and former professional basketball star held the UM head coaching post for 13 seasons, leading the Hurricane program through its glory years of intercollegiate basketball. Before the end of Hale's tenure in 1967, the Hurricanes won 220 games and lost 112 for a .663 winning percentage. Hale's first Miami team turned in a 9-11 record, but there were no other losing campaigns in the next 12 years. The streak of non-losing seasons extended through the 1968-69 season marking 14 consecutive campaigns of .500 basketball or better for UM.
- Hale's 1959-60 club was the first UM men's basketball team to advance to the NCAA Tournament and finish the season ranked in the Associated Press Top 10. That

1959-60 edition ran its record to 23-3 before bowing to Western Kentucky, 107-84, in the first round of the tournament

 During that historic '59-60 NCAA Tournament year, junior guard Dick Hickox became the first UM basketball player to earn All-America recognition. Hickox averaged 22.1 points per game during that season en route to becoming a second-team AP and UPI All-American.

The 1960s: Rick Barry's All-American Years

- The Dick Hickox-led Hurricanes of 1960-61 returned to postseason play — falling in the first round of the NIT to St. Louis, 58-56. The 1960-61 squad compiled a 20-7 record.
- In 1962-63, Miami advanced to the second round of the NIT before falling to Providence, 106-96. An opening round NIT victory over St. Francis (N.Y.), 71-70, marked the first Miami victory in postseason play.
- From 1962 through 1965, Miami recorded three consecutive 20-win
- seasons, rolling up a composite record of 65-16. The star of these Hurricane glory teams was a brilliant scorer named Rick Barry.
- In 1964-65, Barry became the Hurricanes' only consensus All-America selection. The 6-7, 200-pound native of Roselle Park, New Jersey led the nation in scoring with a 37.4 average in his senior season. He went on to become the only player in basketball history to win single-season scoring titles in the NCAA, ABA and NBA. He was inducted into the Basketball Hall of Fame in Springfield, Mass., in 1986.
- The 1964-65 Miami squad, led by Barry's scoring brilliance, established a new NCAA scoring record by averaging 98.4 points per game. The 'Canes, however, were not allowed to participate in the NCAA Tournament that year — after posting a 22-4 record — because of recruiting violations.
- Bruce Hale resigned after 1966-67 and assistant Ron Godfrey assumed the head coaching responsibilities.

The 1970s: First Era Ends

- Don Curnutt closed out his Miami basketball career in 1970 as the Hurricanes' third player to receive All-America recognition.
- February 27, 1971 The last victory by a University of Miami men's basketball team for 14 years came in the second-to-last game of the season, a 100-94 triumph against Florida State at home in the Dinner Key Auditorium. The 'Canes shot a season-high 62.5 percent from the floor and all five Miami starters scored in double figures.
- March 1, 1971 After posting a four-year record of 47-56 at Miami, Ron Godfrey resigned his post as head basketball coach, effective following UM's final game of the season against nationally-ranked Jacksonville.
- March 2, 1971 The last game played by a University of Miami men's team until 1985 took place at the Dinner Key Auditorium where one of the largest UM home crowds in years turned out to see the Hurricanes host nationally-ranked Jacksonville. The Dolphins hand-

ed Miami a 94-75 loss that remained as UM's last contest

1983: UM Commits To Rebuild

for the next 14 years.

- July 15, 1983 Sam Jankovich was named athletic director at the University of Miami. Coming to UM after a successful stint as the athletic director at Washington State, Jankovich immediately announced that the resurrection of men's basketball at Miami would be his primary priority in the early months of his tenure, enabling UM to have "one of the nation's most complete and visible overall programs in the country."
- October 12, 1983 The Úniversity of Miami Board of Trustees unanimously voted to reinstate men's bas-

ketball at the University of Miami. The Board made the decision after reviewing a report submitted by newly hired Athletic Director Sam Jankovich, which stated that men's basketball can be a revenue-producing venture. Moreover, nearly \$500,000 had already been raised in support of bringing basketball back to the University. It was also announced that the Hurricanes would be ready to compete on the Division I level in the 1985-86 season, and the downtown James L. Knight Center was home for the reborn program.

"This is an exciting day for the University and for the athletic program," UM President Edward T. Foote II said. "And we are keeping in mind the priorities of academics first and athletics second ... we are pleased that the changes in the economics of intercollegiate basketball allow the University to resurrect one of the country's most popular sports. We look forward to welcoming these Hurricanes home again."

1984: Foster Hired As Coach

- March 21, 1984 Bill Foster, a 47-year-old native of Hemingway, S.C., was named the seventh men's basketball coach at the University of Miami. Foster came to Miami after 19 years as a head coach at Shorter College, Charlotte and Clemson. Foster also announced that Clint Bryant, a long-time assistant at Clemson, would also join the Miami staff.
- April 9, 1984 Foster announced the hiring of a second assistant coach, Seth Greenberg, who was serving as an assistant coach to Terry Holland at Virginia.
- April 16, 1984 Tim Harvey, a 6-10, 240-pound center, became the first basketball player to commit to the
 University of Miami in over 14 years. The Plainfield, N.J.,
 native announced that he would transfer to Miami after
 spending two seasons in the Georgia Tech program.
- July 1, 1984 A third assistant coach was hired to complete the basketball staff. Miami native Cesar Odio returned home after serving as an assistant coach at his alma mater. Florida Southern.
- October 11, 1984 Nearly one full year after the announcement that basketball would return to the University, Athletic Director Sam Jankovich announced that a million dollar-plus practice facility would be constructed on the Coral Gables campus. The new all-purpose structure located between the Hecht Athletic Center and the Greentree Track would be funded through a gift from the James L. Knight Charitable Trust.
- The first phase of the 1985-86 basketball schedule was also announced on this day, and the line-up included such perennial powers as North Carolina, Georgia, Notre Dame, Marquette and Dayton.
- October 15, 1984 The first men's basketball practice session in more than 12 years was held on the patio in the center of campus. More than 200 members of the student body participated.

1985: With Everything In Place, Miami Tips Off Again

- April 25, 1985 Foster announced that UM's 1985-86 basketball roster would include nine freshmen, one sophomore and one junior as the spring signing period ends for NCAA basketball.
- August 16, 1985 Athletic Director Sam Jankovich announced that the 1985-86 basketball schedule had been completed and that network television coverage of the Hurricane program would include two games on CBS (Arizona) and ESPN (Notre Dame).
- Jankovich also announced the completion of a local television schedule (on WBFS-Channel 33) that would bring all nine UM road games back to Miami by way of live local broadcasts. Channel 33 would also carry select home games in the Knight Center.
- WIOD Radio, the radio voice of UM football and baseball, would also carry all Hurricane basketball games

Miami Men's Basketball History

with veteran Hurricane announcer Sonny Hirsch at the microphone.

- October 15, 1985 Basketball practice officially begins at the University of Miami in the Knight Sports Complex.
- November 12, 1985 The Knight Sports Complex was dedicated at a gala banquet that was held on the basketball courts of the new structure. CBS basketball analyst Billy Packer served as the evening's guest speaker for an event which welcomed more than 500 guests to the on-campus home of Hurricane basketball. The facility served as the practice home to the men's and women's basketball programs, while also housing the men's basketball coaching staff offices. In addition, the Knight Sports Complex enabled the athletic program to more than double the size of the existing strength room, while also providing meeting rooms and lecture rooms for all of Miami's student-athletes.
- November 22, 1985 The brand new era of Hurricane basketball was ushered in by a young UM squad which defeated The Citadel, 85-77, in front of a sellout crowd of 4,984 at the Knight Center. Dennis Burns (24 points), Kevin Presto (22) and Eric Brown (21) combined to lead the Miami offense, while Bryan Hughes enjoyed the distinction of scoring Miami's first point in 14 years (a free throw with 18:34 remaining in the first half).
- November 30, 1985 Miami stuns 1985 NCAA Tourney participant Georgia with a thrilling 81-78 victory to capture the first AMI Classic Championship at the James L. Knight Center.

End of the 1980s: UM Moves Forward, Upsets Top 20 Teams

- March 5, 1986 An 84-62 loss to Marquette in Milwaukee closed the Hurricanes' first season since 1970-71.
 Miami finished the year with a 14-14 record, giving Bill Foster his 19th non-losing record in 20 years as a collegiate head coach.
- "America's Youngest Team," Miami compiled a 15-16 slate
 recording upset victories against Marquette, Stanford and Florida State, while losing by only four points to future BIG EAST foe Providence a team that advanced to the NCAA Final Four.
- The 1987-88 season Thrilling victories against Providence and Virginia Commonwealth propelled the 'Canes to continued improvement with a 17-14 record. Following the season, center Tito Horford announced his intention to enter the NBA Draft without completing his final two seasons of eligibility. Miami was left with anything but a depleted roster as 10 lettermen, including eight seniors, returned for UM's fourth season.
- April 12, 1988 Athletic Director Sam Jankovich announces plans to move Hurricane Basketball to the new \$56 million Miami Arena. Also home to the NBA's Miami Heat, the state-of-the-art basketball facility signified a new era in the rise of basketball in South Florida.
- December 10, 1988 A crowd of 6,654 watch the Hurricanes run neck-and-neck for 40 minutes with ACC powerhouse Duke. Blue Devil Danny Ferry needs a superhuman performance to stop the 'Canes as he connects on 23-of-26 shots en route to 58 points. Ferry later calls Miami "a definite Top 40 team."
- January 12, 1989 Joel Warren's free throw, his only point of the evening, with two seconds remaining clinches Miami's first victory over a Top 20 team as the 'Canes upset defending national champion and No. 16-ranked Kansas, 87-86, at the Miami Arena.
- March 6, 1989 The Hurricanes post an 89-82 win against FIU in the first annual Carnival Miami Cup. The win leaves Miami with a 19-12 slate, good enough for the best record in 24 years and 10 seasons at Miami. Eric Brown ends his brilliant Miami career with 2,270 career points, just 28 behind All-American Rick Barry's Hurri-

cane record of 2,298.

 December 6, 1989 — Miami hands an 87-82 loss to eventual NCAA tournament participant Dayton as a Hurricane squad that includes six freshmen and no seniors jumps out with three consecutive wins to start the season.

1990: Hamilton Hired, UM Joins The BIG EAST

- January 18, 1990 Nearly 5,000 fans turn out to watch one of the most exciting Hurricane games ever as Miami edges Florida State in double overtime, 101-97.
- February 19, 1990 Miami storms back to post a 62-59 victory against Florida, ending the Gators 11-game win streak against the 'Canes that began during the 1964-65 season.
- March 6, 1990 The Hurricanes send Head Coach Bill Foster out on a winning note as one of the most successful and respected collegiate coaches in the nation leaves Miami following an 83-55 win against FIU. Foster's six-year rebuilding record at Miami stands at 78-71 (.523), while his overall career mark stood at 431-247 (.636) in 24 seasons.
- April 2, 1990 UM Athletic Director Sam Jankovich ends a national search for a new coach that spanned an entire season with the hiring of Leonard Hamilton from Oklahoma State. "After meeting with Leonard Hamilton for just five minutes," said Jankovich, "with that smile and that enthusiasm, there was no question who I wanted as coach of the University of Miami."
- October 10, 1990 On the combined recommendation of President Edward T. Foote and Athletic Director Sam Jankovich, the University's Board of Trustees unanimously votes to accept an invitation to become the 10th member of the BIG EAST Conference. The Hurricane Basketball program will begin BIG EAST play in the 1991-92 season.
- December 28, 1990 The Hurricanes rebound from back-to-back double overtime defeats to upset No. 28 Mississippi State, 74-67, in the consolation contest of the Eastern Airlines Palm Beach Classic. Joe Wylie is voted to the all-tournament squad after breaking seven tourney records including total points with 60 in the two games.
- January 3, 1991 Joe Wylie becomes the 17th player in UM basketball history to score 1,000 career points.
 Wylie would later go on to finish his UM career ranked
 No. 8 for both scoring and rebounding in the UM record books.
- March 6, 1991 Leonard Hamilton's inaugural season ends with a 9-19 record. However, there were large doses of success throughout the year as the 'Canes were victorious in six of their final nine contests and finished ranked No. 128 in the USA Today computer rankings Miami's highest finish since the rebirth of the program (including 1988-89 when the 'Canes produced a 19-12 record).
- April 10, 1991 Leonard Hamilton's first recruiting class is completed with the signing of Ochiel Swaby of Miami, the nation's leading high school scorer with 47.1 points per game. Along with Hamilton's three signees in the Fall of 1990 Michael Gardner of Fredericksburg, Va., Pat Lawrence of St. Petersburg and 7'3" Constantin Popa of Bucharest, Romania the freshmen class for the 1991-92 season was ranked in the Top 25.
- January 2, 1992 Miami tips off in its inaugural BIG EAST contest at UConn's Gampel Pavilion. It is a baptism by fire for the young Hurricanes as the game at UConn is the first of four consecutive conference games in 10 days for Miami.
- January 14, 1992 In the first home conference game in UM history, the Hurricanes shock the nation with a stunning 45-42 upset of perennial BIG EAST power St. John's. The UM victory would ultimately cost the Redmen the outright conference championship as they completed the regular season in a tie with Georgetown and

Seton Hall.

- March 12, 1992 Miami turns the Big Apple upside down with a convincing 83-71 victory against Pittsburgh in the BIG EAST Tournament at Madison Square Garden. The Panthers had beaten Miami in the two regular-season contests by a total of 52 points, but Jerome Scott (30 points) and Trevor Burton (25 points) led a spirited Miami squad past Pitt and into the second round of the conference showcase. Earning the respect of the league and nation, Miami led Georgetown, 34-33, at the half of their quarterfinal contest before dropping a 77-64 decision to the Hoyas. The 1-1 performance in New York ended the Hurricanes' 1991-92 campaign at 8-24. For his individual performance, Jerome Scott is honored as a member of the BIG EAST All-Tournament Team.
- April 28, 1992 Head Coach Leonard Hamilton takes another giant step in the development of Miami basketball with the completion of his second recruiting class. Six prep standouts, including Steven Edwards of Miami Senior High School, make up the new Hurricane class which is ranked No. 4 in the nation.
- January 2, 1993 For the second consecutive season, Miami opens its home BIG EAST schedule with a victory as the Hurricanes upset No. 10 Georgetown, 80-69. The resounding victory marks the highest-ranked team the 'Canes have defeated since the rebirth of the program.
- March 6, 1993 Miami finishes the regular-season campaign with a thrilling 77-76 win over Villanova at Miami Arena. The victory gives Miami a 7-2 record in home BIG EAST games and an increase of six victories over the Hurricanes' first season in conference play (1-17 to 7-11) to mark the third-largest jump in the win column in BIG EAST history.

1995: UM Enjoys a Banner Year

- January 11, 1995 Once again, St. John's is the victim as the Hurricanes enjoy a BIG EAST first. Miami stuns the Red Storm, 82-79, in a nationally televised game on ESPN to record its first BIG EAST road victory. Freshman Kevin Norris led the way with a 21-point, eight-rebound performance which earned him BIG EAST Rookie of the Week honors.
- February 4, 1995 The Hurricanes prove they are one of the most improved teams in the nation with an impressive 67-61 win against 13th-ranked Georgetown in Miami Arena. The victory is Miami's first against a nationally-ranked opponent since an 82-77 win over 25th-ranked St. John's in February of 1993.
- February 11, 1995 Steven Édwards buries a three-point field goal, the 171st trey of his career, just 39 seconds into the second half against Providence to become UM's all-time leader in three-point field goals made. UM defeats the Friars, 69-63, to earn its first BIG EAST Conference regular-season series sweep and in the process present Coach Leonard Hamilton his 100th career victory.
 February 25, 1995 UM comes back from five points
- down in the final minute to force overtime before eventually defeating Boston College, 77-71, at Conte Forum. The victory is UM's first BIG EAST overtime win.
- February 28, 1995 For the second consecutive game, the Hurricanes overcome a five-point deficit in the final minute of regulation and record an overtime victory. The 76-68 win over Pittsburgh is the Hurricanes' ninth league victory of the season and assures them of their first .500 league season and puts UM over the .500 mark (9-8) for the first time in BIG EAST play. The win also assures Miami of at least a .500 overall season for the first time since the 1988-89 campaign.
- March 4, 1995 A record UM crowd of 11,263 pours into Miami Arena to watch the Hurricanes take on fourth-ranked Connecticut in the regular-season finale. In the contest, Steven Edwards becomes the 20th player in UM history to top the 1,000-point plateau. Miami, which lost 75

Miami Men's Basketball History

- a tough 75-67 decision, finished the season with a 9-9 record in BIG EAST play, establishing a new conference record for single-season improvement. Miami's nine-win conference increase tied Louisiana Tech for the best conference improvement in the nation. Miami made a habit out of winning close games in 1995. The Hurricanes went 9-1 in 1995 in BIG EAST games decided by six points or less or in overtime.
- March 6, 1995 UM President Edward T. Foote II and Ryder System, Inc. Chairman, President and Chief Executive Officer M. Anthony Burns announce that Ryder System, Inc. has committed approximately \$9 million to the development of The RYDER Center, an on-campus multipurpose facility which will serve as the future home of UM basketball.
- March 9, 1995 Head Coach Leonard Hamilton is named BIG EAST Conference Coach of the Year.
- March 15, 1995 UM makes its first postseason appearance in 31 years with a National Invitation Tournament contest at Penn State. The Nittany Lions need a big second half rally to record a 62-56 victory and eliminate the Hurricanes.
- March 21, 1995 Leonard Hamilton earns his second coach of the year honor as United Press International tabs Hamilton National Coach of the Year.
- March 27, 1995 Leonard Hamilton is rewarded for rebuilding the Hurricane program and is given a new four-year contract.
- June 28, 1995 Constantin Popa becomes the 12th

to be chosen in the NBA Draft as the Los Angeles Clippers select him in the second round with the 53rd overall pick.

The Mid 90s: UM Moves Forward

- January 3, 1996 The Hurricanes opened the New Year in style cruising to a 75-66 victory in Miami Arena against 11th-ranked Syracuse, the eventual NCAA Tournament runner-up. The 'Canes set a school BIG EAST record by connecting on 71.4 percent (20-28) of their field goal attempts in the second half. UM also set a school BIG EAST record for points in a half with 50 second-half points.
- January 8, 1996 The Hurricanes' game at Seton Hall was postponed due to the Blizzard of '96. The postponement was the first since the rebirth of the program in 1985. Four BIG EAST games were postponed due to the blizzard. Prior to those four contests only two games in the 17-year history of The BIG EAST had been postponed and all were due to inclement weather.
- February 10, 1996 Steven Edwards became The BIG EAST Conference all-time leader in three-point field goals made in league play (167) when he connected on a trey with 5:39 left in UM's 62-58 loss to 21st-ranked Boston College. Edwards finished his career with 178 three-point field goals in BIG EAST play.
- February 20, 1996 Steve Rich turned in one of the greatest individual performances in UM history, scoring a career-high 43 points and grabbing 13 rebounds as the 'Canes rallied from a 12-point second-half deficit to defeat St. John's, 96-91, in double overtime at the Miami Arena. Rich, who had 22 points in the second half, sent the game into overtime with a six-foot jumper with 3.6 seconds left in regulation. Rich also sent the game into double-overtime when he hit a free throw with 36 seconds remaining in the first extra session. He put UM ahead to stay with a pair of free throws with 3:52 remaining in the second overtime.
- March 4, 1996 Tim James became the second Hurricane in the past two years to earn a spot on The BIG EAST Conference All-Rookie team.
- March 7, 1996 UM finishes the 1995-96 campaign with a 15-13 record for the second straight season.
- January 11, 1997 Kevin Norris hits two free throws

with .8 seconds remaining to give Miami a 61-59 upset win against ninth-ranked Villanova. The win was the Hurricanes first road win against a ranked opponent.

1997-98: Miami Returns To NCAA Tournament

 November 21, 1997 — Miami defeats 17th-ranked Charlotte, 89-72 at Miami Arena, marking the highest ranked non-conference opponent the Hurricanes have defeated since 1989.

- December 22, 1997 UM improves to 9-0, tying the school record for consecutive victories to open a season, with a 65-57 win at Memphis.
- December 27, 1997 Kevin Norris recorded a teamhigh six assists against Georgia Tech to move into first-place on UM's career assist list. Norris passes Kevin Presto, who recorded 412 assists from 1985-89.
- January 6, 1998 Miami knocks off No. 8 Connecticut, marking the highest-ranked opponent UM has defeated in Miami Arena.
- February 4, 1998 Kevin Norris records one steal against Providence to move into first place on Miami's career steals list. Norris surpassed Jerome Scott, who recorded 187 steals from 1988-92.
- February 28, 1998 Miami ends the regular season 18-8 following a 70-66 win over 19th-ranked West Virginia at Miami Arena.
- March 3, 1998 Tim James is named to the All-BIG EAST First Team, becoming the first Hurricane to be named first-team all-conference.
- March 8, 1998 Miami receives its first NCAA Tournament bid since 1960. The Hurricanes, seeded 11th in the South Region, will face sixth-seeded UCLA at the Georgia Dome in Atlanta.
- March 13, 1998 No. 19 UCLA defeats Miami, 65-62, in the opening round of the NCAA Tournament. Miami sophomore Johnny Hemsley came off the bench to record a double-double of 13 points and 11 rebounds and was named Chevrolet Player of the Game. The game was aired nationally on CBS and was Miami's first national appearance on network television since 1988.

1998-99: Miami's Breakthrough Season

- December 27, 1998 Miami defeats Ohio State, 72-64, at the HIP Orange Bowl Basketball Classic. Ohio State goes on to reach 1999 NCAA Final Four.
- January 6, 1999 Miami defeats No. 10 St. John's, 84-79, at Miami Arena marking the fifth consecutive season the Hurricanes have defeated a ranked opponent at Miami Arena
- January 18, 1999 Miami debuts at No. 25 in the Associated Press Top 25 College Basketball poll. The ranking marks the first for Miami by the Associated Press since 1960.
- January 20, 1999 Miami plays No. 1 Connecticut in front of a school record crowd of 15,147 at Miami Arena. In one of the season's most dramatic games, John Salmons' three-point attempt rolled in-and-out at the buzzer as UConn held on for a 70-68 overtime win.
- February 3, 1999 Miami defeats No. 9 St. John's, 73-70, at Madison Square Garden.
- February 8, 1999 Miami knocks off No. 18 Syracuse, 76-63, marking the Hurricanes first win ever in the Carrier Dome.
- February 20, 1999 Miami defeats No. 2 Connecticut, 73-71, snapping the Huskies 16-game win streak at Gampel Pavilion. With the
- win, Miami becomes the first team in BIG EAST history to defeat Georgetown, St. John's, Syracuse and Connecticut on the road in the
- same season.
 February 23, 1999 Miami defeats Pittsburgh, 85-52, at Miami Arena, improving UM's record to 20-5 on the season. The 20-win season is the first for Miami since

1964-65

- March 1, 1999 Miami moves up to ninth in the AP poll, marking the Hurricanes' first top-10 ranking since March 1, 1960.
- March 1, 1999 Tim James and Johnny Hemsley are both named to the All-BIG EAST First Team.
- March 2, 1999 Tim James is named BIG EAST Co-Player of the Year with Connecticut's Richard Hamilton, Johnny Hemsley is named the BIG EAST Most Improved Player and Leonard Hamilton is named the BIG EAST Coach of the Year for the second time of his career.
- March 5, 1999 Vernon Jennings hands out eight assists against St. John's and passes Michael Gardner into first place on UM's single season assist list.
- March 7, 1999 Miami receives its second consecutive NCAA Tournament bid and is seeded No. 2 in the East Region the highest seed in school history.
- March 8, 1999 Tim James is named to the All-America Third Team by the Associated Press becoming the fourth Hurricane in school history and first player since the rebirth of the program to earn All-America honors
- March 12, 1999 Miami defeats Lafayette College, 75-54, in its opening round game at the FleetCenter in Boston, Mass. The win marks the first NCAA Tournament victory in school history and ties the school record for wins in a season (23). Junior forward Johnny Hemsley sets a school record and tied the East Regional record connecting on nine three-pointers.
- March 14, 1999 Miami's NCAA Tournament run ends with a 73-63 loss to Purdue.
- March 16, 1999 Tim James is named to the All-America Third Team by the National Association of Basketball Coaches.
- June 30, 1999 Tim James is selected by the Miami Heat with the 25th pick of the first round in the 1999 NBA Draft in Washington, DC. James is the first Hurricane to be drafted since 1995 and the first Hurricane to be selected in the first round since 1965.

1999-2000: Hurricanes Become Beast of the BIG EAST

- November 8, 1999 Hurricanes debut at No. 25 in the preseason Associated Press poll marking the first preseason AP ranking in UM history.
- November 30, 1999 Johnny Hemsley scores 19 points against Bethune-Cookman to become the 22nd player in UM history to record 1,000 career points.
- January 22, 2000 Mario Bland scores 24 points against Boston College to become the 23rd player in UM history to record 1,000-career points.
- February 19, 2000 UM defeats No. 18 Connecticut, 63-57, becoming the first school in BIG EAST history to win consecutive games at Gampel Pavilion in Storrs, Conn
- February 29, 2000 Vernon Jennings hands out 10 assists against Pittsburgh to break his own UM single-season assists record. Jennings would end the season with 218 assists.
- March 5, 2000 Miami defeats No. 18 St. John's, 74-70, in overtime to capture the BIG EAST regular-season championship. The win also marks UM's second-straight 20-win season.
- March 6, 2000 Miami returns to the Associated Press poll with a No. 23 national ranking.
- March 7, 2000 Johnny Hemsley is named to the All-BIG EAST Second Team while Mario Bland earns thirdteam honors.
- March 10, 2000 Vernon Jennings hands out eight assists against St. John's to move into first place on UM's career assists list. Jennings would end his career with 520 assists.
- March 12, 2000 UM receives its third consecutive NCAA Tournament bid and is the No. 6 seed in the South

Miami Men's Basketball History

Region

- March 13, 2000 UM returns to the USA Today/ESPN poll with a No. 25 ranking.
- March 19, 2000 Miami defeats No. 18 Ohio State, 75-62, in the second round of the NCAA Tournament to advance to the Sweet 16 for the first time in school history. The win is UM's 23rd of the season, tying the school record for wins in a season.
- March 24, 2000 Tulsa defeats Miami, 80-71, in the South Regional semifinal to end the Hurricanes' season. Miami finished with a 23-11 record.
- April 4, 2000 Miami ends the season ranked 23rd by the Associated Press and No. 20 in the USA Today/ ESPN poll.
- June 15, 2000 Leonard Hamilton steps down as head coach to accept the head coaching job with the NBA's Washington Wizards.
- July 6, 2000 After a nationwide search, Athletic Director Paul Dee names Perry Clark, formerly of Tulane, as the ninth head basketball coach at the University of Miami

The Perry Clark Era Begins

- November 18, 2000 UM defeats Florida Atlantic, 76-59, marking head coach Perry Clark's first win at Miami. Darius Rice scores 26 points, establishing a UM freshman record for most points scored in a season opener.
- December 9, 2000 Darius Rice scores a UM freshman record 35 points in the Hurricanes' 83-72 win over
- January 10, 2001 Darius Rice establishes a UM freshman record with seven three-point baskets in an 85-74 loss at Virginia Tech. Rice scores 31 points becoming the first freshman in UM history to record two 30-point games in a season.
- January 20, 2001 Miami defeats 15th-ranked Connecticut, 77-74, marking the seventh-straight season in which the Hurricanes have defeated a ranked opponent at Miami Arena.
- January 22, 2001 Freshman Marcus Barnes is named BIG EAST Rookie of the Week after averaging 22 points in UM wins over Providence and Connecticut. Barnes becomes the first Hurricane since Tim James in 1996 to earn Rookie of the Week honors.
- February 13, 2001 Miami defeats its third-straight ranked opponent with a 68-57 win versus No. 10 Syracuse at the Carrier Dome.
- February 19, 2001 Darius Rice earns BIG EAST Rookie of the Week honors after averaging 21 points per game in wins against Syracuse and Villanova.
- February 28, 2001 The Hurricanes defeat West Virginia, 73-66, at Miami Arena to clinch their seventh consecutive winning season. The win also marks head coach Perry Clark's 200th career victory.
- March 4, 2001 John Salmons is named the BIG EAST Player of the Week after averaging 26.5 points and 10.0 rebounds in UM wins against West Virginia and Villanova.
- March 6, 2001 John Salmons is named to the All-BIG EAST Third Team and Darius Rice is named to the BIG EAST All-Rookie Team by a vote of the league's coaches.
- March 11, 2001 Miami receives a bid to the National Invitation Tournament. The postseason berth is the fifth straight for Miami and sixth in the last seven seasons.
- March 14, 2001 The Hurricanes' season ends with a heartbreaking 60-58 loss at Auburn in the opening round of the NIT.

2001-02: Miami Enjoys Record Breaking Season

 November 20, 2001 — Miami defeats Clemson, 67-65, in the championship game of the Virgin Islands Paradise Jam. The tournament championship is the Hurricanes' first since the 1988 Eastern Airlines Palm Beach Classic. Senior John Salmons is named the tournament's MVP, while sophomore Darius Rice was named to the all-tournament team.

- December 3, 2001 Junior James Jones ties the UM single-game record with eight blocked shots in a 77-59 win over FIU.
- December 15, 2001 Miami defeats No. 21 Indiana, 58-53, in the Orange Bowl Basketball Classic. James Jones is named the game's MVP after recording 13 points, 13 rebounds and five blocks. Indiana would go on to reach the NCAA Tournament championship game.
- December 18, 2001 Miami improves to 10-0 on the season, setting a school-record for consecutive wins to open a season following a 90-62 win against Florida A&M.
- December 22, 2001 John Salmons scores 15 points in Miami's, 64-56, win over Charlotte to become the 24th player in UM history to surpass 1,000 career points.
- December 23, 2001 John Salmons is named BIG EAST co-Player of the Week with St. John's Marcus Hatten after averaging 10.5 points, 8.0 rebounds, 10.0 assists, 3.5 steals and 3.0 blocks in wins against Florida A&M and Charlotte.
- December 24, 2001 Miami debuts at No. 24 in the Associated Press poll and at No. 23 in the ESPN/USA Today Coaches poll.
- December 30, 2001 Miami defeats St. Francis (Pa.), 71-48, concluding its non-conference season 13-0. The perfect non-conference record is the first in schoolhistory.
- December 31, 2001 John Salmons is named BIG EAST Player of the Week for the second-straight week after averaging 20.0 points, 4.0 rebounds, 4.5 assists and 2.0 steals in wins versus LSU and St. Francis (Pa.). Salmons joins former UM great Tim James as the only Hurricanes to win the award in back-to-back weeks.
- January 2, 2002 Miami defeats No. 24 Georgetown, 79-71, tying the school-record for consecutive victories (14-0).
- January 19, 2002 The Hurricanes rally from a 13-point second-half deficit to defeat Providence, 102-96, in overtime. The 13-point second-half comeback tied the UM BIG EAST record.
- January 28, 2002 Darius Rice is named BIG EAST Player of the Week after recording 30 points and 10 rebounds in the Hurricanes win against Villanova.
- February 2, 2002 Miami defeats No. 17 Connecticut, 68-66, marking the eighth-straight season the Hurricanes have defeated a ranked team at home.
- February 4, 2002 The Hurricanes reach a seasonhigh national ranking of 12th by the Associated Press and 11th in the ESPN/USA Today poll.
- February 21, 2002 James Jones is named to the Verizon All-Academic District III Basketball team.
- February 26, 2002 Darius Rice scores 30 points to lead Miami to an 81-65 win at Providence. The win is the 22nd of the season marking the most regular-season wins for the Hurricanes since joining the BIG EAST in 1991.
- February 28, 2002 Darius Rice (first team) and John Salmons (second team) are National Association of Basketball Coaches All-District 6 selections.
- March 2, 2002 Miami defeats Virginia Tech, 83-77, on Senior Day at Miami Arena. The Hurricanes tie the school single-season record for victories with their 23rd
- March 4, 2002 John Salmons and Darius Rice are named to the All-BIG EAST Second Team while James Jones earns third team honors.
- March 5, 2002 John Salmons receives the first BIG EAST Sportsmanship Award.
- March 7, 2002 The Hurricanes establish a new school-record for wins in a season (24) with an 84-76

overtime win over Georgetown in the quarterfinals of the BIG EAST Tournament.

- March 9, 2002 Sophomore Marcus Barnes is named to the BIG EAST Championship All-Tournament Team after averaging 23.5 points in two tournament games.
- March 10, 2002 Miami receives a bid to the NCAA Tournament. Miami is seeded 5th and will face 12th-seeded Missouri in Albuquerque, N.M.
- March 14, 2002 Miami's season ends with a 93-80 loss to Missouri in the NCAA Tournament. The Hurricanes end the season with a 24-8 record marking the most wins in school history. The Hurricanes also set season records in three-point field goals (236), three-point field goal attempts (684) and blocked shots (190).

2002-03

- December 18, 2002 James Jones scores 26 points against Arkansas-Pine Bluff to become the 25th player in UM history to surpass 1,000 career points.
- December 21, 2002 Darius Rice scores 32 points against No. 13 Florida in the Wachovia Orange Bowl Basketball Classic to become the 26th player in UM history to surpass 1,000 career points.
- January 4, 2003 Miami christens the \$48 million Convocation Center with a thrilling, 64–61, overtime win against North Carolina.
- January 20, 2003 Darius Rice scores a career-high 43 points, including a steal and three-point basket as time expires to knock off 11th-ranked Connecticut, 77-76, at the Convocation Center. The win marks the ninth consecutive season in which the Hurricanes have defeated a ranked opponent. The 43 points scored by Rice ties him for third on the all-time BIG EAST single-game scoreing list.
- February 20, 2003 James Jones is named Verizon Academic All-District II for the second-straight season.
- February 28, 2003 Darius Rice is named to the All-District 6 First Team. Rice becomes the first Miami player since Tim James (1998, 1999) to earn first team all-district honors in consecutive seasons.
- March 6, 2003 James Jones is named to the Second Team Verizon Academic All-America.
- March 10, 2003 Darius Rice is named third-team All-BIG EAST by a vote of the league's coaches.
- June 26, 2003 James Jones is selected in the second round of the NBA Draft by the Indiana Pacers.

2003-04: The BIG EAST Era Ends, Miami Joins The ACC

- December 7, 2003 Guillermo Diaz is named BIG EAST Rookie of the Week after averaging 17.0 points, 1.5 rebounds and 3.5 steals per game in victories against Stetson and FIII
- December 29, 2003 Rob Hite is named BIG EAST Player of the Week after averaging 22.5 points, 6.0 rebounds and 2.0 steals per game in wins against North Carolina A&T and Florida Atlantic.
- January 17, 2004 Rob Hite ties a UM single-game record for three-point field goal percentage going 5-5 from behind the arc against Virginia Tech.
 February 4, 2004 Rob Hite ties a modern day Mi-
- ami single-game record for free throw percentage connecting on 10-10 free throw attempts against Rutgers.
 • February 7, 2004 — Darius Rice starts his 109th game
- as a Hurricáne, setting a new UM record. Rice would end his career with 113 career starts at Miami.

 February 11, 2004 Miami falls 74-72 in overtime to Boston College marking the fourth overtime loss of
- the season, setting a BIG EAST single-season record.

 February 19, 2004 Darius Rice is named First Team All-District 6 by the NABC for the third-straight season. Rice is the first Hurricane to be named First Team All-District three times.
- March 6, 2004 Darius Rice scored 16 points against 77

Miami Men's Basketball History

West Virginia in his final game as a Hurricane to finish with 1,865 points, fourth most in UM history. Miami ends the season with a 14-16 record.

- March 8, 2004 Darius Rice is named Second Team All-BIG EAST and Guillermo Diaz is named to the BIG EAST All-Rookie Team.
- March 26, 2004 Perry Clark is dismissed from his head coaching duties at the University of Miami.
- April 12, 2004 Frank Haith is named the University of Miami's 11th head men's basketball coach.
- July 1, 2004 The University of Miami officially becomes a member of the Atlantic Coast Conference.

2004-05: The ACC/Frank Haith Era Begins

- November 20, 2004 Miami defeats Wofford, 67-64, giving Frank Haith his first victory.
- November 29, 2004 Anthony King records the first triple-double in UM history with 11 points, 10 rebounds and an ACC-record 13 blocked shots against Florida Atlantic
- December 4, 2004 The Hurricanes knock off 19thranked Florida, 72-65, in Gainesville marking Miami's first win at Florida since January 10, 1963.
- December 13, 2004 Rob Hite is named ACC Player of the Week becoming the first Hurricane to win the award.
- January 6, 2005 Miami plays its first ACC game, falling 80-69 at Georgia Tech.
- January 9, 2005 Miami records its first ACC win defeating NC State, 67-66, in front of a sellout crowd at the Convocation Center.
- January 12, 2005 Guillermo Diaz is named ACC Player of the Week.
- January 12, 2005 The Hurricanes record their first ACC road win with a 91-80 victory at Virginia.
- February 2, 2005 Rob Hite scores 17 points against Virginia Tech to become the 27th player in UM history to record 1,000 career points.
- March 7, 2005 Guillermo Diaz is named Second Team All-ACC, Robert Hite is named Honorable Mention All-ACC and Anthony King is named to the ACC All-Defensive Team.
- March 10, 2005 Miami falls to Virginia, 66-65, in its first ACC Tournament game.
- March 13, 2005 The Hurricanes receive a bid to the National Invitation Tournament.
- March 14, 2005 Guillermo Diaz is named First Team NABC All-District 6 and Frank Haith is named NABC District 6 Coach of the Year. Haith is the first UM coach to earn District Coach of the Year honors.
- March 15, 2005 Miami's inaugural season in the ACC ends with a 69-67 loss at South Carolina in the opening round of the NIT. South Carolina goes on to win the NIT title. Anthony King records three blocked shots against the Gamecocks, setting a UM single-season record (86).

2005-0

- November 16, 2005 The University of Miami and BankUnited enter into a 10-year agreement which renames the Convocation Center the BankUnited Center.
- January 14, 2006 Miami knocks off No. 20 North Carolina, 81-70, in Chapel Hill marking the Hurricanes' first win at the Dean Smith Center.
- February 23, 2006 Guillermo Diaz and Rob Hite are both named First Team All-District 6 by the NABC marking the first time the Hurricanes have had two players on the first team in the same season.
- March 6, 2006 Guillermo Diaz is named Second Team All-ACC while Rob Hite earns third team honors by a vote of the league's coaches.
- March 7, 2006 Guillermo Diaz is named to the All-District IV First Team by the USBWA.

- March 9, 2006 The Hurricanes win their first ACC Tournament game, overcoming a 12-point defecit over the final 12 minutes to defeat Clemson, 66-63, in Greensborn N.C.
- March 15, 2006 Miami defeats Oklahoma State, 62-59, in the opening round of the NIT at the BankUnited Center. It marks the first postseason game hosted by the Hurricanes.
- March 20, 2006 UM records a 53-52 win at Creighton in the second round of the NIT marking Miami's first NIT road win.
- March 22, 2006 The Hurricanes' season ends with a 71-65 defeat at Michigan in the NIT quarterfinals.
- June 28, 2006 Guillermo Diaz is selected in the second round of the NBA Draft by the Los Angeles Clippers with the 52nd overall pick.

2006-07

- December 3, 2006 In the 2006-07 ACC opener, the Hurricanes knock off 21st-ranked Georgia Tech, 90-82, at the BankUnited Center.
- December 4, 2006 Sophomore Jack McClinton earns ACC Player of the Week honors, averaging 26.0 points, 2.0 assists and 1.5 rebounds in two games against Northwestern and Georgia Tech.
- January 10, 2007 Miami downs No. 25 Maryland, 63-58, in College Park in front of a crowd of 17,950 Terrapin fans to improve to 2-0 versus ranked teams.
- January 22, 2007 Freshman Dwayne Collins becomes the first UM player to earn ACC Rookie of the Week honors after averaging 18.0 points and 8.5 rebounds against Boston College and Florida State.
- March 5, 2007 Jack McClinton, who concluded the 2006-07 regular season ranked first in the ACC in three point percentage (.438), three-pointers made per game (2.93) and free throw percentage (.896), earns Third Team All-ACC honors.
- March 8, 2007 The Hurricanes upset fourth-seeded and 17th-ranked
- Maryland 67-62 in the first round of the 2007 ACC Tour-

2007-0

- November 18, 2007 Miami uses a 64-58 win over Providence to improve to 4-0 and claim the inaugural O'Reilly Auto Parts Puerto Rico Tip-Off Championship title. Junior Jack McClinton is named to the all-tournament team and ESPN's Andy Katz tabs Miami the "Team of the Week"
- December 13, 2007 UM improves to 9-0 as Jack McClinton scores 29 points, including five three-pointers, to defeat Mississippi State, 64-58, snapping MSU's 23-straight December home win streak. With the Hurricanes trailing 56-51, the Baltimore, Md., junior knocked down three three-pointers and converted a pair of free throws in the final 3:22 to lead Miami to the comeback victory. For the game, McClinton hit 11-of-22 from the floor, 5-of-10 from three-point range and 2-of-2 from the line.
- December 17, 2007 After nine-straight wins, including five away from the BankUnited Center, Miami jumps into the top 25 in a pair of national polls ranked No. 22 in both the USA Today/ESPN Top 25 Coaches Poll and in the AP Top 25. It is the program's first ranking since a No. 21 showing in both polls during the week of Mar. 10, 2002. UM also tops three RPI polls with the nation's 18th-toughest schedule to date. Also, Jack McClinton earns ACC Player of the Week honors after his game-winning performance at Mississippi State.
- December 23, 2007 Miami improves to 12-0 with a 95-64 win over North Carolina A&T. It marks the best start under fourth-year head coach Frank Haith and the program's second-best start ever.

- December 24, 2007 Miami reaches a season-high No. 19 ranking in both the AP Top 25 and the USA Today/ ESPN Top 25 Coaches Poll. It is the highest ranking since earning a No. 16 ranking by the ESPN/USA Today Poll on March 3, 2002, and No. 17 ranking by the Associated Press on Feb. 18, 2002, and is also the highest ranking for a Miami squad this early in the season.
- January 12, 2008 Miami improves to 4-0 in ACC home openers, knocking off Georgia Tech, 78-68, at the BankUnited Center.
- February 20, 2008 Sophomore Dwayne Collins scored a career-high 26 points (12-14 FGs, 2-3 FTs) to lead Miami to a 96-95 win over No. 4/5 Duke at the BankUnited Center UM's first win over the Blue Devils in 45
- years. The Hurricanes led by as many as 20 points in the second half and made six of eight free throws in the final 41 seconds to preserve the upset.
- February 25, 2008 Dwayne Collins is named National Player of the Week by ESPN.com and Rivals.com after averaging 19.0 points and 16.5 rebounds per game, while shooting 72 percent from the field in wins over Duke and Maryland.
- March 1, 2008 With a 95-93 win over Virginia, the Hurricanes earn their 20th win of the season for the 10th time in program history. Jack McClinton scored 34 points in the win, including a career-high seven three-pointers — tying the UM mark for the third-most three-pointers in a game.
- March 5, 2008 With a 74-61 win over Boston College, the Hurricanes snap a 13-game skid versus the Eagles and set a new BankUnited Center record for home wins at 14-2. It also marks a program-best eighth win in the ACC
- March 8, 2008 Jack McClinton scores 22 points at Florida State to become the 29th Hurricane to score 1,000 points and just the fourth to do it in his first two seasons.
- March 10, 2008 Jack McClinton, who finished the 2007-08 regular season ranked first in the ACC in three point percentage (.442), three-pointers per game (3.0) and free throw percentage (.900), becomes the first Hurricane named to the All-ACC First Team. He is also the only first-team pick to also earn All-ACC Academic Team honors
- March 16, 2008 Miami is seeded seventh in the NCAA Tournament and will face 10th-seeded St. Mary's in Little Rock. Ark.
- March 21, 2008 Jack McClinton scores a careerhigh 38 points, including 32 in the second half, to lead Miami past St. Mary's, 78-64, in NCAA first round play. Miami's 23rd win of the season ties for second-most wins in program history. McClinton's 38 points is the secondhighest scoring total in the 2008 tournament.
- March 13, 2008 Miami's season comes to a close with a 75-72 loss to second-seeded and seventh-ranked Texas in the NCAA's second round.

2008-09

- Preseason Miami opens the season ranked among the nation's top 25 in both preseason polls for just the second time in program history. The Hurricanes were No. 16 in the preseason USA Today/ESPN Top 25 Coaches' Poll — tying the highest preseason ranking in program history — and No. 17 in the preseason Associated Press Poll — marking the team's highest preseason ranking in the AP Poll. At the league's
- annual Operation Basketball, the Hurricanes were picked to finish fourth in the ACC and Jack McClinton was selected to the Preseason All-ACC Team. He was also named to the Preseason Wooden List and was a candidate for both the Lowe's Senior CLASS Award and the Bob Cousy Award.

Miami Men's Basketball History

- Dec. 6, 2008 Miami defeats Kentucky, 73-67, at Rupp Arena in front of 24,109 Wildcat faithful to mark the Hurricanes' first win at Rupp Arena. UM's 20-point halftime lead (46-26) is the largest by an opponent at Rupp since 1980. Miami added a 70-56 win over St. John's at Madison Square Garden on Dec. 27 to extend the list of notable venues in which Frank Haith's Hurricanes have won.
- Jan. 10, 2009 With their 77-71 win over No. 17/24 Boston College, the Hurricanes win their fourth straight off their home court and snap a 10-year drought in Chestnut Hill.
- Feb. 4, 2009 Miami wins its second game of the season over a ranked opponent, routing No. 6/7 Wake Forest, 79-52, for the program's largest margin of victory (27 points) over a ranked opponent and its largest margin of victory in ACC play. Jack McClinton scores 32 points including a season-high six three-pointers to move into UM's top 10 in career scoring.
- Feb. 9, 2009 Jack McClinton is named ACC Player of the Week after averaging 33.0 points, 3.0 rebounds and 1.5 steals in a pair of games versus top-10 opponents in Wake Forest and at Duke. He adds 35 points in UM's next game versus No. 3/3 North Carolina, becoming the first Hurricane to have three-straight 30-point games since Eric Brown 21 seasons ago. Just two weeks later he is named to the Naismith Mid-Season List.
- March 3, 2009 Jack McClinton earns National Association of Basketball Coaches (NABC) First Team All-District honors.
- March 9, 2009 For the second-straight season, Jack McClinton is named to the All-ACC First Team. In addition, he is the only All-ACC honoree on any team to also earn All-ACC Academic Men's Basketball Team recognition. The Baltimore-native closes his career as the ACC's all-time leader in three-point field goal percentage (.440) and ranks second in career free throw percentage (.900)
- March 18, 2009 Jack McClinton hit a career-high tying seven 3-pointers and scored 25 points to lead Miami to a 78-66 victory over Providence in the first round of the NIT, breaking his own school record for 3-pointers in a season. (He closed the season with 101 and his career with a UM-record 286 treys). With his fourth postseason win, Frank Haith has more postseason wins than any other coach in Miami men's basketball history.
- March 20, 2009 Miami closes its season with a 74-60 loss at Florida in the second round of the NIT.
- March 2009 The Hurricanes' new on-campus practice facility opens.
- April 2, 2009 Jack McClinton wins the men's threepoint championship at the 21st Annual College Slam Dunk and Three Point Championships in Detroit heading into the NCAA Final Four.
- June 24, 2009 UM's 2009 men's basketball signing class is nationally ranked No. 19 by Scout and No. 24 by ESPN, marking head coach Frank Haith's second Top 25 recruiting class in five years at the helm.
- June 26, 2009 Jack McClinton is selected by the San Antonio Spurs with the 51st pick in the second round of the 2009 NBA Draft.

2009-10

- Nov. 14, 2009 True freshman Durand Scott dishes out 10 assists with zero turnovers in his collegiate debut as Miami defeats visiting North Carolina Central, 83-53, en route to his first of a program-high four ACC Rookie of the Week honors. It is the most assists by a Hurricane in exactly three years and ties an ACC freshman record.
- Nov. 22, 2009 James Dews scored 22 points and tournament MVP Dwayne Collins added 17 points and 15 rebounds to lead Miami past South Carolina, 85-70, to win the championship game of the Charleston Classic.

Miami reached the championship game by beating Tulane, 74-54, in the opening round and UNC Wilmington, 67-60, in the second round.

- Dec. 2, 2009 Durand Scott scored a season-high 20 points, including consecutive breakaway baskets in the final minute, and Miami remained unbeaten by rallying past Minnesota, 63-58, in the Big Ten/ACC Challenge. It was the first 20-point performance by a Miami freshman since Dwayne Collins finished with 24 at Boston College on Jan. 16, 2007.
- Dec. 12, 2009 James Dews hit a career-high six 3-pointers as Miami tied a school record with 15 3-pointers in a 91-54 win over South Carolina State. The Hurricanes made nine 3-pointers in the first half, including four in the opening 6:36.
- Jan. 3, 2010 James Dews scored 21 points and sank five 3-pointers as Miami knocked off Pepperdine, 86-63, for its 21st straight non-conference regular-season victory. UM, who closed its non-conference slate with a perfect 14-0 record, made 13 3-pointers and shot 53 percent from the field.
- Jan. 11, 2010 After knocking off Wake Forest, 62-53, the 15-1 Hurricanes enter the Associated Press Top 25 Poll at No. 23.
- Feb. 10, 2010 James Dews made a 15-footer at the buzzer as Miami defeated No. 20 Georgia Tech, 64-62. Miami has defeated a ranked team in 14 of the last 15 seasons, including 14 wins over ranked opponents under Coach Haith.
- Feb. 17, 2010 During halftime of Miami's game versus Duke, three former Hurricane greats were paid tribute to with the institution of honored jerseys. Jack McClinton (2006-09), Don Curnutt (1967-70) and Dick Hickox (1958-61) had their jerseys raised to the rafters of the BankUnited Center, next to the retired jerseys of Rick Barry and Tim James.
- March 2, 2010 Durand Scott scored a season-high 29 points at North Carolina the second-highest point production by an ACC rookie this season and the most points by a UM freshman in over nine years. Became the first Miami rookie since Guillermo Diaz (2003-04) to score 20 points in multiple games as a freshman.
- March 8, 2010 Durand Scott became the first Hurricane named to the Atlantic Coast Conference All-Rookie Team. Miami has had an all-conference player in all six years under Coach Haith.
- March 11, 2010 Reggie Johnson scored a careerhigh 22 points against his hometown school and 12thseeded Miami routed fifth-seeded Wake Forest, 83-62, in the first round of the ACC Tournament. Johnson shot 8-for-8 from the field and 6-for-6 from the line to tie a UM record and set a new ACC Tournament freshman record as the first rookie to finish perfect from the field in a tourney game.
- March 12, 2010 Durand Scott scored 11 of his 17 points in the final six minutes and 12th-seeded Miami continued its run in the ACC Tournament with a 70-65 victory over Virginia Tech. It marked the first time in program history that the Hurricanes won a pair of games in a conference tournament and marked the first time UM has advanced to the semifinals of the ACC Tournament. Since 1994, of the 482 teams seeded 10th or below in conference men's basketball tournaments around the country, Miami is the 28th 10-seed or below to advance to a conference semifinal just the second 12-seed to do it in ACC history and the third ACC team seeded 10th or below.
- March 14, 2010 Durand Scott was named to the ACC All-Tournament First Team and Reggie Johnson earned Second Team honors. The freshmen tandem marks the first 'Canes to earn the accolades.
- May 6, 2010 Former Hurricane Will Allen was selected as one of the world's 100 most influential people by TIME Magazine for work with his non-profit group

Growing Power.

• June 25, 2010 — Dwayne Collins is selected by the Phoenix Suns with the 60th pick of the 2010 NBA Draft.

2010-2011

- Nov. 3, 2010- DeQuan Jones and Rion Brown combined for 32 points, nearly outscoring Barry University in the University of Miami's 102-33 blowout exhibition win over the Buccaneers to start the season.
- Nov. 12, 2010- Starting guard Malcolm Grant scored a then career-high 23 points — hitting a career-high typing four three-pointers — and Durand Scott finished with 20 as the Hurricanes shook off a tough first-half challenge from the Jacksonville Dolphins, who advanced to the second round of the 2010 NIT.
- Dec. 4, 2010- The Hurricanes won their fourth game in a row and their eighteenth consecutive nonconference regular-season game at home with a win over West Virginia, who reached the Final Four in 2010.
- Dec. 23, 2010- Reggie Johnson scored a season-high 21 points and pulled down 12 rebounds to lead Miami past Akron 69-61 in the final round of the Las Vegas Holiday Hoops Classic. The Hurricanes (10-3) went 4-0 in the Classic, including a 3-0 mark in Las Vegas this week.
- Jan. 15, 2011 Trailing 68-67, Boston College had a chance to take the lead, but Miami backup center Julian Gamble blocked Reggie Jackson's drive. Miami's Garrius Adams then made two free throws for a 70-67 lead. The Canes went on to win 72-71 for their first ACC win of the season and improved to 8-0 at home on the season.
- Feb. 3, 2011- Miami overcame a season-high 28 turnovers and snapped a four-game losing streak by taking advantage of Georgia Tech's poor shooting to win 59-57. Miami built a 21-point lead with 13 ½ minutes left, then held on despite making only two baskets the rest of the
- Feb. 5, 2011- After losing four straight by a combined 11 points, the Hurricanes beat Virginia in overtime to advance to 14-9 on the season and 3-6 in the ACC. Rion Brown made three free throws to tie the game with 13.7 seconds left in regulation, Adrian Thomas finished with 20 points and 10 rebounds and Miami beat Virginia 70-68 in overtime. Thomas made a career-best six 3-pointers for the Hurricanes. Reggie Johnson scored 16 and Malcolm Grant added 11 for UM.
- Feb. 9, 2011- Reggie Johnson hit two free throws with 4 seconds left and Miami survived a rimmed-out 3-pointer at the buzzer to beat Wake Forest, 74-73, to snap a 13-game ACC road losing streak. Playing in his hometown, Johnson scored a career-high 25 points and grabbed seven rebounds, calmly sinking both foul shots for the 20th lead change of the night.
- Feb. 23, 2011- Reggie Johnson scored 12 of his 15 points in the second half to help Miami hold off a Boston College charge in a 73-64 win, sweeping the season series.
- March 2, 2011- Adrian Thomas, a sixth-year senior, scored 12 points in his final regular-season game giving UM five double figure scorers in a 80-66 win over Maryland.
- March 10, 2011- Malcolm Grant scored 16 points as Miami rallied from 10 down in the final minute of regulation to force overtime and beat Virginia 69-62 in the first round of the ACC Tournament. Garrius Adams added 10 points for the Hurricanes (19-13), who spent most of the second half struggling to make a shot before their frantic comeback forced the extra period. Once there, Grant hit three free throws while Adams had a crucial 3-pointer and Reggie Johnson added a pair of baskets to put Miami in control.

NCAA and **NIT** History

NCAA Tournament R	Results (4	4-6)
-------------------	------------	------

ite/iit iouii	NCAA Tournament nesurts (4-0)					
1959-60 (N	Mideast Region)					
3/8/60	vs. Western Kentucky	L	107-84	Lexington, Ky.		
4007.00 (1)			,			
	<u>lo. 11 seed — South</u>					
3/13/98	vs. No. 6 UCLA	L	65-62	Atlanta, Ga.		
1998-99 (N	lo. 2 seed — East Re	gion)				
3/12/99	vs. No. 15 Lafayette	W	75-54	Boston, Mass.		
3/14/99	vs. No. 10 Purdue	L	73-63	Boston, Mass.		
1999-2000	(No. 6 seed — Sout	h Rogia	ın)			
3/17/00	vs. No. 11 Arkansas	W	75-71	Nashville, Tenn.		
3/19/00	vs. No. 3 Ohio State	W	75-62	Nashville, Tenn.		
3/24/00	vs. No. 7 Tulsa	Ĺ	80-71	Austin, Texas		
-	<u>o. 5 seed — West Re</u>	gion)				
3/14/02	vs. No. 12 Missouri	L	93-80	Albuquerque, N.M.		
2007-08 (N	o. 7 seed — South R	egion)				
3/21/08	vs. No. 10 St. Mary's	W	78-64	Little Rock, Ark.		
3/23/08	vs. No. 2 Texas	L	75-72	Little Rock, Ark.		
No seedings	in 1959-60					
NCAA Tourr	nament					
NCAA Appea	rances 6					
Overall Reco	rd 4-6					
Sweet 16 Ap	pearances 1					
1959-60	First Round					
1997-98	First Round					

NIT Results (6-10)

York, N.Y. York, N.Y. York, N.Y.
York, N.Y.
York, N.Y.
York, N.Y.
ersity Park, Pa
Arbor, Mich.
urn, Ala.
mbia, S.C.
l Gables, Fla.
ıha, Neb.
Arbor, Mich.
idence, R.I.
esville, Fla.
l Gables, Fla.
l Gables, Fla.
aloosa, Ala.

ACC Tournament History

ACC TOURNAMENT RECORD: 6-7

2004-05: MCI Center (Washington, D.C.)

First Round: No. 11 Virginia def. No. 6 Miami, 66-65

2005-06: Greensboro Coliseum (Greensboro, N.C.)

First Round: No. 8 Miami def. No. 9 Clemson, 66-63 Quarterfinals: No. 1 Duke def. No. 8 Miami, 80-76

2006-07: St. Pete Times Forum (Tampa, Fla.)

First Round: No. 12 Miami def. No. 5 Maryland, 67-62 Quarterfinals: No. 4 Boston College def. No. 12 Miami, 74-71 (OT)

2007-08: charlotte Bobcats Arena (Charlotte, N.C.)

First Round: No. 5 Miami def. No. 12 NC State, 63-50 Quarterfinals: No. 4 Virginia Tech def. No. 5 Miami, 63-49

2008-09: georgia dome (Atlanta, Ga.)

First Round: No. 8 Virginia Tech def. No. 9 Miami, 65-47

2009-10: GREENSBORO COLISEUM (Greensboro, N.C.)

First Round: No. 12 Miami def. No. 5 Wake Forest, 83-62 Quarterfinals: No. 12 Miami def. No. 4 Virginia Tech, 70-65 Semifinals: No. 1 Duke def. No. 12 Miami, 77-74

2010-11: GREENSBORO COLISEUM (Greensboro, N.C.)

First Round: No. 9 Miami def. No. 8 Virginia, 69-62 (OT) Quarterfinals: No. 1 North Carolina def. No. 9 Miami, 61-59

ACC Tournament Record by Opponent

W	ا
0	•
1	(
0	
1	(
0	
1	(
1	•
1	
1	(
	1 0 1

ACC Tournament Record by seed

Seed	W	Ĺ
No. 1	0	2
No. 4	1	0
No. 5	2	1
No. 6	0	1
No. 8	2	1
No. 9	0	1
No. 12	1	1

MIAMI ACC TOURNAMENT RECORDS

Anthony King vs. Virginia (3/10/05)

POINTS

Reggie Johnson vs. Wake Forest (3/11/10) 22 Guillermo Diaz vs. Clemson (3/9/06) 22 **REBOUNDS**

14

7

10

10

12

ASSISTS

Malcolm Grant vs. Virginia (3/10/11) Lance Hurdle vs. Virginia Tech (3/12/09)

BLOCKS

Jimmy Graham vs. Maryland (3/8/07)

STEALS

FIELD GOALS

Jack McClinton vs. NC State (3/13/08) 5

Durand Scott vs. Duke (3/13/10)

THREE-POINT FIELD GOALS

Malcolm Grant vs. North Carolina (3/11/11) Adrian Thomas vs. North Carolina (3/11/11) Jack McClinton vs. Boston College (3/9/07)

FREE THROWS MADE

Anthony King vs. Duke (3/10/06) Guillermo Diaz vs. Virginia (3/10/05)

FREE THROWS ATTEMPTED

Anthony King vs. Duke (3/10/06) Guillermo Diaz vs. Virginia (3/10/05)

FREE THROW PERCENTAGE

1.000 (8-8)
(6-6)
(6-6)
(5-5)

1998-99

2001-02 2007-08

1999-2000

Second Round

Second Round

Sweet 16 First Round

NCAA Tournament History

NCAA TOURNAMENT RECORD: 4-6

NCAA Tournament Record by Opponent

<u>Opponent</u>	W	L
Arkansas	1	(
UCLA	0	1
Lafayette	1	(
Missouri	0	1
Ohio State	1	(
Purdue	0	1
St. Mary's	1	(
Texas	0	1
<u>Tulsa</u>	0	1
Western Kentucky	0	1

NCAA Tournament Record by seed

<u> </u>	<u>w</u>	ᅶ
No. 2	1	_1
No. 5	0	_1
No. 6	2	1
No. 7	1	_1
No. 11	0	1

REBOUNDS ohnny Hemsley vs. UCLA (3/13/98) Mario Bland vs. Purdue (3/14/99) Mario Bland vs. Ohio State (3/19/00) ASSISTS //ernon Jennings vs. Lafayette (3/12/99)	11	
ohnny Hemsley vs. UCLA (3/13/98) Mario Bland vs. Purdue (3/14/99) Mario Bland vs. Ohio State (3/19/00)		
Mario Bland vs. Purdue (3/14/99) Mario Bland vs. Ohio State (3/19/00) ASSISTS		
Mario Bland vs. Ohio State (3/19/00) ASSISTS	0	
ASSISTS	0	
	0	
Jernon Jennings vs. Lafavette (3/12/99)	0	
remon Jennings vs. Lanayette (3/ 12/ 77)	8	
/ernon Jennings vs. Arkansas (3/17/00)		
BLOCKS		
ohn Salmons vs. Lafayette (3/12/99)	3	
immy Graham vs. Texas (3/23/08)		
STEALS		
Kevin Norris vs. UCLA (3/13/98)	4	
ohnny Hemsley vs. Lafayette (3/12/99)		
FIELD GOALS		
ack McClinton vs. St. Mary's (3/21/08)	12	
THREE-POINT FIELD GOALS		
ohnny Hemsley vs. Lafayette (3/12/99)	9	
REE THROWS		
ack McClinton vs. St. Mary's (3/21/08)	11	
REE THROW ATTEMPTS		
Darius Rice vs. Missouri (3/14/02)	11	
ack McClinton vs. St. Mary's (3/21/08)		
REE THROW PERCENTAGE		

^{*1960} NCAA Tournament stats unavailable

1.000 (11-11)

Jack McClinton vs. St. Mary's (3/21/08)

Postseason Teams

1959-60 NCAA TOURNAMENT SEASON RECORD: 23-4 BRUCE HALE, HEAD COACH

12/1	Rollins	W	110-86
12/3	Jacksonville	W	106-98
12/5	Tampa	W	98-65
12/9	at Houston	W	72-63
12/10	at Centenary	L	77-84
12/12	at Loyola (La.)	W	86-70
12/14	Murray State	W	92-80
12/19	Florida	W	79-77
12/21	at Miami (Ohio)	W	83-78
12/28	vs. Brigham Young *	W	110-93
12/29	vs. Xavier *	W	87-69
1/2	South Carolina (OT)	W	107-106
1/7	at Iona	W	69-67
1/13	at Jacksonville	W (0	T) 78-70
1/14	at Florida	W	70-65
1/16	at Florida State	W	93-91
1/23	Houston	L	79-88
1/29	Oklahoma City	W	97-84
2/2	at Rollins	W	90-79
2/3	at Tampa	W	74-73
2/4	at Stetson	W	94-86
2/6	at Florida Southern	W	88-71
2/11	Stetson	L	72-73
2/18	Florida Southern	W	121-85
2/22	Kentucky Wesleyan	W	104-95
2/27	Florida State	W	107-89
3/8	vs. Western Kentucky ^	L	84-107
Season	Totals	2	427-2192

^{*} Hurricane Classic | ^ NCAA Tournament

NO.	PLAYER	POS.	ΥI
<u>11</u>	Dave Landis	G	J
12	Ron Godfrey	F	J
13	Dick Hickox	G	J
14	Dod Hammond	F	S
15	Harry Manushaw	C	J
20	Bruce Applegate	F	J
22	Martin Snider	G	J
23	Ken Allen	G	S
24	Chris Stavreti	G	S
25	Julie Cohen	G	S
31	Jack Spisak	F	S
32	Bruce Shapiro	G	S

1960-61 NATIONAL INVITATION TOURNAMENT SEASON RECORD: 20-7 BRUCE HALE, HEAD COACH

12/1	at Rollins	W	80-6
12/3	Tampa	W	93-6
12/6	at Santa Clara	L	65-6
12/8	at San Francisco	W	68-5
12/10	at Brigham Young	L	80-11
12/15	Florida Southern	W	87-5
12/17	Florida	W	93-7
12/28	vs. Army *	W	82-7
12/29	vs. Holy Cross *	W	77-7
1/4	Miami (Ohio)	W (20T)	
1/7	at La Salle	L	74-8
1/11	at Florida	L	73-8
1/13	at Jacksonville	W (0T)	93-8
1/14	at Florida State	L	78-8
1/21	Houston	W	89-7
1/26	Centenary	W	86-7
1/30	Louisville	W	71-6
2/1	Rollins	W	103-7
2/3	at Stetson	W	91-8
2/4	at Florida Southern	W	92-8
2/11	Loyola (La.)	W	65-6
2/15	Stetson	W	91-8
2/18	at Tampa	W	108-9
2/20	Jacksonville	W	96-8
2/23	Morehead State	W	85-7
2/25	Florida State	W	75-7
3/16	vs. St. Louis ^	L	56-5
Season		223	0-203

^{*} Hurricane Classic | ^ National Invitation Tournament

<u>NO.</u>	PLAYER	POS.	YR.
<u>11</u>	Carl Stavreti	G	SO.
12	Ron Godfrey	F	SR
13	Dick Hickox	G	SR
<u>14</u>	Lee Woods	F	SO_
<u>15</u>	Harry Manushaw	C	SR
20	Bruce Applegate	F	SR
21	Bruce Shapiro	G	JR
23	Ken Allen	G	SO.
24	Chris Stavreti	G	JR
25	Julie Cohen	G	JR
31	Jack Spisak	F	JR
33	Lou Alix	F	SO.
45	Mike McCoy	C	SO

1962-63 NATIONAL INVITATION TOURNAMENT SEASON RECORD: 23-5 BRUCE HALE, HEAD COACH

11/30	Florida	W (OT	91-
12/4	at Boston College	W	72-
12/6	at Rhode Island	W	88-
12/8	at Providence	W	82-
12/13	Florida Southern	W	116-
12/21	Duke	W	71-
12/27	vs. Cornell *	W	94-
12/28	vs. Pittsburgh *	W	86-
1/3	at St. John's	W	67-
1/4	at La Salle	L	76-
1/9	at Jacksonville	W	103-
1/10	at Florida	W	86-
1/12	at Florida State	L (0T)	74-
1/19	St. Peter's	W	99-
1/24	Houston	W	71-
1/29	at Tampa	W	78-
1/30	at Rollins	W	120-
2/1	at Stetson	L	64-
2/2	at Florida Southern	W	99-
2/5	Jacksonville	W	112-1
2/9	Louisville	W	112-
2/12	Rollins	W	114-
2/16	Loyola (La.)	L	77-
2/18	Tampa	W	112-
2/23	Florida State	W	99-
2/26	Stetson	W	75-
3/16	vs. St. Francis (N.Y.) ^	W	71-
3/19	vs. Providence ^	L	96-1
Season	Totals:	25	05-22

^{*} Hurricane Classic | ^ National Invitation Tournament

NO.	PLAYER	POS.	Υ
<u>11</u>	Carl Stavreti	G	
12	Larry Kessler	G	
13	Bernie Butts	G	
14	Lee Woods	C	
15	Edward Fults	F	
20	Greg Meyer	C	
22	Charles Holiber	F	
23	Kenny Allen	G	
24	Rick Barry	F	
31	Jack Spisak	F	
32	Wayne Beckner	F	
45	Mike McCoy	C	

Postseason Teams

1963-64 NATIONAL INVITATION TOURNAMENT SEASON RECORD: 20-7 BRUCE HALE, HEAD COACH

12/3	Tampa	W	101-95
12/7	Florida	W	95-79
12/10	at Santa Clara	L	77-86
12/12	at St. Mary's (Calif.)	L	101-86
12/14	at Nevada	W (0	T) 81-78
12/17	San Francisco	W	95-83
12/19	Rollins	W	108-90
12/27	vs. Army!	W	79-71
12/28	vs. Syracuse!	L (OT	85-86
1/4	Rhode Island	W	105-88
1/8	Jacksonville	W	97-92
1/9	at Florida	L	91-114
1/11	at Florida State	L	78-80
1/18	Memphis State	W	78-69
1/23	La Salle	W	121-99
1/28	at Rollins	W	127-85
1/29	at Tampa	W	134-104
1/31	at Stetson	W	81-75
2/1	at Florida Southern	W	85-78
2/4	Jacksonville	W	117-92
2/10	Creighton	L	94-124
2/13	at Houston	L	83-93
2/15	at Loyola (La.)	W (0	T) 97-90
2/18	Florida Southern	W	120-79
2/22	Stetson	W	87-70
2/29	Florida State	W	82-80
3/12	vs. St. Joseph's (Pa.) ^	L	76-86

! Hurricane Classic | ^ National Invitation Tournament

2575-2352

Season Totals:

<u>NO.</u>	PLAYER	POS.	YR.
12	Larry Kessler	G	JR
13	Bernie Butts	G	SR
<u>15</u>	Charles Holiber	F	SR
20	Clark Connors	F	SO
22	John Bates	F	SO
24	Rick Barry	F	JR
25	Bob Green	G	SO
31	John Dampier	G	JR
32	Wayne Beckner	F	JR
33	Don Patrican	C	SO
34	Charles Grob	C	SO
45	Stewart Marcus	F	SO

1994-95 NATIONAL INVITATION TOURNAMENT SEASON RECORD: 15-13 (9-9 BIG EAST) LEONARD HAMILTON, HEAD COACH

11/25	Northeastern Illinois	W	66-48
11/28	Florida Atlantic	W	76-59
11/30	Robert Morris	W	66-51
12/6	Syracuse *	L	65-83
<u>12/10</u>	Florida A&M	W	67-53
12/20	at Clemson	L	55-75
12/28	UNLV @	L	55-56
12/30	Fordham	W	55-43
1/2	at Seton Hall *	L	54-72
1/7	at Georgetown *	L	64-71
1/11	at St. John's *	W	82-79
1/18	at Providence *	W	81-75
1/21	Boston College *	W	69-68
1/25	Villanova *	L	62-92
1/28	at Syracuse *	L	51-76
1/31	at Connecticut *	L	57-82
2/4	Georgetown *	W	67-61
2/7	at Villanova *	L	63-73
2/11	Providence *	W	69-63
2/13	St. John's *	W	71-69
2/18	at Pittsburgh *	L	61-67
2/22	Seton Hall *	W	61-57
2/25	at Boston College *	W (0T)	77-71
2/28	Pittsburgh *	W (0T)	76-68
3/2	at Florida Atlantic	W	80-70
3/4	Connecticut *	L	67-75
3/10	vs Georgetown #	L	58-69
3/15	at Penn State ^	L	56-62
Season		183	1-1888

@ Orange Bowl Basketball Classic | * BIG EAST Game # BIG EAST Tournament | ^ National Invitation Tournament

<u>NO.</u>	PLAYER	POS.	YR.
0	Steve Frazier	G	<u>SO</u>
3	Alex Fraser	F	<u>S0</u>
5	Steve Rich	F	JR
10	Anthony Rosa	G	<u>SO</u>
<u>11</u>	Torey McCormick	G	<u>S0</u>
12	Kevin Norris	G	FR
13	Chuck Barker	G	FR
20	Mitchell Dunn	G	JR
21	Steven Edwards	G	JR
22	Jaime Waggoner	G	FR
33	Constantin Popa	C	SR
50	Brad Timpf	F	<u>SO</u>
52	Lorenzo Pearson	F	JR
55	Will Davis	C	SO

1996-97 NATIONAL INVITATION TOURNAMENT SEAS ON RECORD: 16-13 (9-9 BIG EAST) LEONARD HAMILTON, HEAD COACH

11/22	Buffalo	W	78-61
11/24	Florida Atlantic	W	83-74
11/29	at UNLV	L	43-55
12/3	St. John's *	L	57-61
12/7	Syracuse *	W	67-63
12/13	Hartford	W	74-58
12/18	Jacksonville	W	74-57
12/22	at Tennessee	L	65-78
12/28	vs. DePaul @	W	61-45
12/30	Lehigh	W	32-68
1/2	at Boston College *	W	65-62
1/4	at Georgetown *	W	69-67
1/8	at Pittsburgh *	L	72-76
1/11	at Villanova *	W	61-59
1/15	Providence *	W	71-69
1/18	Georgetown *	W (0T)	68-65
1/22	Connecticut *	W	69-46
2/2	at Rutgers *	L	59-60
2/5	Pittsburgh *	W	78-63
2/8	Rutgers *	W	53-50
2/10	at Seton Hall *	W	61-51
2/15	at Connecticut *	L	52-72
2/19	Boston College *	L	57-59
2/22	at St. John's *	L	73-77
2/25	at Notre Dame *	L	60-69
3/1	West Virginia *	L	54-82
3/5	vs. St. John's #	W (0T)	76-68
3/6	vs. Georgetown #	L	59-63
3/13	vs. Michigan \$	L	63-76
Season	-	110	5-1126

@ Orange Bowl Classic | * BIG EAST Game # BIG EAST Tournament | \$ National Invitation Tournament

NO.	PLAYER	POS.	YR.
0	Steve Frazier	G	SR
3	Alex Fraser	F	SR
10	Anthony Rosa	G	SR
11	Torey McCormick	G	SR SR JR SO
12	Kevin Norris	G	JR
15	Nick Donovan	C	SO
20	Mike Curcio	G	S0
20 22 30 31 32 33 40	Jaime Waggoner	G	JR
30	Vernon Jennings	G/F	FR
31	Johnny Hemsley	G/F	FR
32	Lucas Barnes	G/F	FR
33	Clifton Clark	G/F	SR
40	Tim James	F	SO
51	Mario Bland	F	SR SO FR
55	Will Davis	C	SR

Postseason Teams

1997-98 NCAA TOURNAMENT SEASON RECORD: 18-10 (11-7 BIG EAST) LEONARD HAMILTON, HEAD COACH

11/14	at Southern Illinois	W	73-6
11/16	Florida Atlantic	W	69-4
11/21	Charlotte	W	89-7
11/24	Eastern Kentucky	W	86-6
11/29	at Jacksonville	W	74-7
12/2	Rutgers *	W	63-5
12/6	Georgetown *	W	66-5
12/12	Georgia State	W	80-6
12/22	at Memphis	W	65-5
12/27	vs. Georgia Tech @	L	61-6
12/31	at Seton Hall *	W	78-6
1/3	at Pittsburgh *	W	73-6
1/6	Connecticut *	W	76-6
1/10	at West Virginia *	L	84-9
1/13	at St. John's *	L	64-7
1/18	at Syracuse *	L	67-8
1/22	Villanova *	W	78-6
1/28	at Boston College *	W	67-5
1/31	at Villanova *	L	75-7
2/4	Providence *	W	64-5
2/10	Syracuse *	L	63-7
2/14	Notre Dame *	W	66-5
2/18	at Providence *	L	57-5
2/22	at Notre Dame *	W	65-5
2/24	Seton Hall *	L	71-7
2/28	West Virginia *	W	70-6
3/4	vs. Georgetown #	L	56-6
3/13	vs. UCLA \$	L	62-6
Season			1962-183

@ Orange Bowl Classic | * BIG EAST Game # BIG EAST Tournament | \$ NCAA Tournament

NO.	PLAYER	POS.	YR.
3	Mike Byars-Dawson	G	FR
10	Kevin Norris	G	SR
<u>11</u>	Jeremiah Schlie	F	FR
13	Steve Frazier	G	SR
14	Todd Manuel	G	FR
<u>15</u>	Nick Donovan	F	JR
20	Charles Wiseman	G	<u>S0</u>
21	Mike Curcio	G	JR
22	Jaime Waggoner	G	SR
30	Vernon Jennings	G/F	<u>S0</u>
31	Johnny Hemsley	G/F	<u>S0</u>
32	Lucas Barnes	G/F	<u>S0</u>
34	Dwayne Wimbley	F	FR
40	Tim James	F	JR
44	Elton Tyler	F	FR
51	Mario Bland	F	SO

1998-99 NCAA TOURNAMENT — SECOND ROUND SEASON RECORD: 23-7 (15-3 BIG EAST) LEONARD HAMILTON, HEAD COACH

11/13	at Florida Atlantic	W	97-73		
11/23	at Charlotte	L	59-66		
11/27	Northern Iowa	W	78-69		
12/5	at Kentucky	L	65-74		
12/8	Boston College *	W	77-64		
12/11	Central Florida	W	66-56		
12/18	at Georgia State	W	76-55		
12/22	Memphis	W	80-64		
12/27	vs. Ohio State @	W	72-64		
12/30	at Georgetown *	W	64-63		
1/6	St. John's *	W	84-79		
1/9	Notre Dame *	L	68-71		
1/13	at Rutgers *	W	74-62		
1/16	at West Virginia *	W	64-55		
1/20	Connecticut *	L	68-70		
1/24	at Boston College *	W	75-67		
1/27	Seton Hall *	W	77-71		
1/30	at Pittsburgh *	L	54-60		
2/3	at St. John's *	W	73-70		
2/6	Georgetown *	W	71-58		
2/8	at Syracuse *	W	76-63		
2/13	at Providence *	W	69-65		
2/16	Villanova *	W	103-82		
2/20	at Connecticut *	W	73-71		
2/23	Pittsburgh *	W	85-52		
2/27	Rutgers *	W	68-63		
3/4	vs. Georgetown #	W	65-54		
3/5	vs. St. John's #	L	59-62		
3/12	vs. Lafayette \$	W	75-54		
3/14	vs. Purdue \$	L	63-73		
	Season Totals:		178-1950		

@ Orange Bowl Classic | * BIG EAST Game

BIG EAST Tournament | \$ NCAA Tournament

<u>NO.</u>	PLAYER	POS.	YR.
_3	Mike Byars-Dawson	G	S0
4	Michael Simmons	G	FR
5	John Salmons	F	FR
<u>11</u>	Jeremiah Schlie	F	S0
<u>13</u>	João Paulo Coelho	G	FR
14	Todd Manuel	G	S0
<u>15</u>	Nick Donovan	F	SR
30	Vernon Jennings	G/F	JR
31	Johnny Hemsley	G/F	JR
34	Dwayne Wimbley	F	S0
40	Tim James	F	SR
42	Kevin Houston	G/F	JR
44	Elton Tyler	F	S0
51	Mario Bland	F	JR
1			

1999-2000 NCAA TOURNAMENT — SWEET 16 SEASON RECORD: 23-11 (13-3 BIG EAST) BIG EAST REGULAR SEASON CO-CHAMPIONS LEONARD HAMILTON, HEAD COACH

11/19	at Central Florida	W	81-5	
11/23	Monmouth	W 67		
11/30	Bethune-Cookman	W 102		
12/4	at Memphis	L 72		
12/7	Charlotte	L	65-7	
12/11	Hartford	W	97-6	
12/18	vs. North Carolina @	L	78-6	
12/20	vs. La. Lafayette ^	L	60-6	
12/21	vs. Detroit Mercy ^	W	68-6	
12/22	vs. Illinois State ^	L	78-8	
12/27	Florida Atlantic	W	89-5	
12/29	Quinnipiac	W	80-6	
1/5	West Virginia *	W	66-5	
1/8	Syracuse *	L	55-6	
1/11	at Seton Hall *	W	71-6	
1/15	at Georgetown *	L	61-6	
1/17	at Villanova *	W	67-6	
1/22	Boston College *	W	62-5	
1/25	at Notre Dame *	W	63-4	
1/29	Kentucky	L	57-6	
2/1	Pittsburgh *	W	64-6	
2/5	at Rutgers *	W	58-5	
2/7	Georgetown *	W	77-5	
2/16	Providence *	L	45-4	
2/19	at Connecticut *	W	63-5	
2/22	at West Virginia *	W	68-5	
2/26	Notre Dame *	W	55-5	
2/29	at Pittsburgh *	W	74-6	
3/5	St. John's *	W	74-7	
3/9	vs. Notre Dame #	W	61-5	
3/10	vs. St. John's #	L	57-5	
3/17	vs. Arkansas \$	W	75-7	
3/19	vs. Ohio State \$	W	75-6	
3/24	vs. Tulsa \$	L	71-8	
Season	Totals:	2	346-212	

@ Orange Bowl Classic | ^ San Juan Shootout * BIG EAST Game | # BIG EAST Tournament \$ NCAA Tournament

NO.	PLAYER	POS.	YR.
0	Leroy Hurd	G/F	FR
0 3 11	Michael Simmons	G	SO
11	Jerry Schlie	F	JR
13	João Paulo Coelho	G	SO
13 25 30	Elton Tyler	F	JR
30	Vernon Jennings	G/F	SR
31 33 34	Johnny Hemsley	G/F	SR
33	James Jones	F	FR
34	Dwayne Wimbley	F	JR
1 5	John Salmons	F	SO
51	Mario Bland	F	JR

Postseason Teams

2000-01 NATIONAL INVITATION TOURNAMENT SEASON RECORD: 16-13 (8-8 BIG EAST) PERRY CLARK, HEAD COACH

11/18	at Florida Atlantic W		76-59
11/21			65-41
11/25	Northeastern	W	92-86
11/28	at Charlotte	L	63-95
12/4	at North Carolina	L	45-67
12/9	Central Florida	W	83-72
12/16	vs. Nebraska @	L	64-72
12/18	Eastern Illinois	W	83-73
12/21	Memphis	W	66-57
12/27	Lehigh	W	71-52
12/29	Tennessee-Martin	W	70-54
1/3	at Pittsburgh *	L	51-62
1/7	Boston College *	L	72-73
1/10	at Virginia Tech *	L	74-85
1/13	at Boston College *	L	73-82
1/16	at Providence *	W	78-64
1/20	Connecticut *	W	77-74
1/22	at St. John's *	L (0T)	63-67
1/28	Providence *	L	70-80
2/1	Seton Hall *	W	72-66
2/6	Virginia Tech *	W	86-61
2/10	St. John's *	L (20T)	79-85
2/13	at Syracuse *	W	68-57
2/17	at Villanova *	W	80-62
2/24	at Connecticut *	L	53-60
2/28	West Virginia *	W	73-66
3/3	Villanova *	W	65-53
3/7	vs. Pittsburgh #	L	69-78
3/14	vs. Auburn \$	L	58-60

@ Orange Bowl Classic | * BIG EAST Game # BIG EAST Championship \$ National Invitation Tournament

Season Totals:

NO.	PLAYER	POS.	YR.
0	Leroy Hurd	G/F	<u>SO</u>
1	Michael Simmons	G	<u>SO</u>
3	Joe Gordon	G	JR
<u>4</u> 5	Marcus Barnes	G	FR
5	John Salmons	F	JR
10	Orlando Gonzalez	G	SR
<u>11</u>	Jerry Schlie	F	JR
12	Brandon Okpalobi	G	FR
14	Rodrigue Djahue	F	FR
20	Danny Marakovits	G	FR
21	Darius Rice	F	FR
32	Dwayne Wimbley	C	SR
33	James Jones	F	SO

2039-1963

2001-02 NCAA TOURNAMENT SEASON RECORD: 24-8 (10-6 BIG EAST) PERRY CLARK, HEAD COACH

11/18	vs. Eastern Michigan ^	W	93-56	
<u>11/19</u>	vs. UAB ^	W 81-7		
11/20	vs. Clemson ^	W	67-65	
11/24	Lafayette	W	79-69	
11/26	Florida Atlantic	W	74-48	
11/29	Howard	W	87-71	
12/3	Florida International	W	77-59	
12/8	at Texas A&M	W	64-55	
12/15	vs. Indiana @	W	58-53	
12/18	Florida A&M	W	90-62	
12/22	Charlotte	W	64-56	
12/27	at Louisiana State	W	68-61	
12/30	St. Francis (PA)	W	71-48	
1/2	at Georgetown *	W	79-71	
1/5	at Connecticut *	L	75-76	
1/8	at St. John's *	L	60-71	
1/12	at Virginia Tech *	W	77-68	
1/15	Pittsburgh *	W (20	OT) 76-69	
1/19	Providence *	W (0	Γ) 102-96	
1/24	Villanova *	W	76-58	
1/29	Boston College *	L	65-70	
2/2	Connecticut *	W	68-66	
2/5	at Villanova *	W	65-56	
2/10	at Boston College *	L	63-76	
2/13	St. John's *	W	79-56	
2/17	at Rutgers *	L	61-64	
2/23	Notre Dame *	L	77-90	
2/26	at Providence *	W	81-65	
3/2	Virginia Tech *	W	83-77	
3/7	vs. Georgetown #	W	84-76	
3/8	vs. Pittsburgh #	L	71-76	
3/14	vs. Missouri \$	L	80-93	
Season Totals:		2.	395-2156	

^ Virgin Islands Paradise Jam
@ Orange Bowl Classic | * BIG EAST Game
BIG EAST Championship | \$ NCAA Tournament

<u>NO.</u>	PLAYER	POS.	YR.
1	Michael Simmons	G	JR
2	Kahleaf Watson	G	FR
<u>4</u> 5	Marcus Barnes	G	<u>SO</u>
5	John Salmons	F	SR
10	Brandon Okpalobi	G	<u>SO</u>
<u>11</u>	Jerry Schlie	F	SR
12	Rafael Berumen	F/C	JR
13	Paulo Coelho	G	JR
14	Rodrigue Djahue	F	S0
20	Danny Marakovits	G	SO
21	Darius Rice	F	SO
25	Elton Tyler	F/C	SR
33	James Jones	F	JR
34	William Frisby	F	S0

2004-05 NATIONAL INVITATION TOURNAMENT SEASON RECORD: 16-13 (7-9 ACC) FRANK HAITH, HEAD COACH

11/20	Wofford	W	67-64		
11/23	South Carolina State L 50				
11/27	vs. Xavier @ L (OT)				
11/29	Florida Atlantic	W	84-68		
12/4	at Florida	W	72-65		
12/7	at Florida International	W	80-67		
12/12	Massachusetts	W	80-53		
12/18	Stetson	W	81-50		
12/23	Tennessee Tech	W	69-57		
12/30	Appalachian State	W	80-63		
1/2	Norfolk State	W	76-58		
1/6	at Georgia Tech *	L	69-80		
1/9	NC State *	W	67-66		
1/12	at Virginia *	W	91-80		
1/15	Florida State *	W	64-63		
1/19	Duke *	L	83-92		
1/22	at North Carolina *	L	67-87		
1/26	Clemson *	W	69-65		
1/29	at Wake Forest *	L	82-94		
2/2	Virginia Tech *	L	63-73		
2/5	Maryland *	W (0T)	75-73		
2/12	at Clemson *	W	83-77		
2/15	Wake Forest *	L	63-68		
2/19	at Virginia Tech *	L	58-71		
2/22	at Florida State *	W	65-49		
2/26	Georgia Tech *	L	72-76		
3/3	at Duke *	L	59-83		
3/10	vs. Virginia %	L	65-66		
3/15	at South Carolina ^	L 67-69			
Season Totals: 2071-20			1-2020		

@ Orange Bowl Classic | * ACC game % ACC Tournament ^ NIT First Round

NO.	PLAYER	POS.	YR.
2	Gary Hamilton	F/C	JR
3	Lee Butler	G	JR
4	Antoine Mayhand	G	FR
10	Brandon Okpalobi	G	SR
11	Eric Wilkins	G	JR
12	Anthony Harris	G	SO
13	Guillermo Diaz	G	SO
21	Jonathan Stratton	G	FR
22	Robert Hite	G	JR
34	William Frisby	F	SR
42	Raymond Hicks	F	FR
44	Keaton Copeland	F	JR
50	Anthony King	F/C	SO
50 55	Glenn Batemon	C	JR

Postseason Teams

2005-06 NATIONAL INVITATION TOURNAMENT — QUARTERFINALS SEASON RECORD: 18-16 (7-9 ACC) FRANK HAITH, HEAD COACH

11/13	vs. Texas-Arlington ^	W	76-65	
11/14	vs. Air Force ^	L 53-5		
11/15	vs. WiscGreen Bay ^	W	80-54	
11/19	Morgan State	W	83-51	
11/22	North Carolina A&T	W	87-62	
11/27	at Temple	L	56-73	
11/29	at Michigan	L	53-74	
12/03	Birmingham Southern	W	82-55	
12/10	Wofford	W	71-40	
12/18	at NC State *	L	69-81	
12/22	Florida	L	67-77	
12/27	Stetson	W	65-56	
12/31	vs. Louisville @	L	43-58	
1/2	Sacred Heart	W	63-57	
1/7	Maryland *	W	84-70	
1/14	at North Carolina *	W	81-70	
1/18	Clemson *	W	62-38	
1/21	Boston College *	L	61-65	
1/24	at Virginia *	L	51-71	
1/29	at Florida State *	W (0T)	84-78	
1/31	Wake Forest *	W	78-69	
2/4	at Georgia Tech *	W	70-53	
2/8	NC State *	L (20T)	77-86	
2/12	North Carolina *	L	70-80	
2/16	at Boston College *	L	54-65	
2/19	at Duke *	L	71-92	
2/22	Virginia Tech *	W	70-59	
3/1	at Maryland *	L	61-65	
3/5	Florida State *	L	64-67	
3/9	vs. Clemson #	W	66-63	
3/10	vs. Duke #	L	76-80	
3/15	Oklahoma State \$	W	62-59	
3/20	at Creighton \$	W	53-52	
3/22	at Michigan \$	L	65-71	
Season Totals: 2			8-2213	

^ BCA Classic | @ Orange Bowl Classic | * ACC Game # ACC Tournament | \$ National Invitational Tournament

NO.	PLAYER	POS.	YR
00	Jimmy Graham	F	FI
2	Gary Hamilton	F/C	SI
2 3 11	Lee Butler	G	SI SI
11	Eric Wilkins	G	
12	Anthony Harris	G	JI
13	Guillermo Diaz	G	JI FI
15	Denis Clemente	G	FI
21	Jonathan Stratton	G	S(
21 22 30	Robert Hite	G	SI
30	Adrian Thomas	F	FI
32	Brian Asbury	G	FI
42	Raymond Hicks	F	S(
44	Keaton Copeland	F	SI
50	Anthony King	F/C	JI

2007-08 NCAA TOURNAMENT — SECOND ROUND SEASON RECORD: 23-11 (8-8 ACC) FRANK HAITH, HEAD COACH

11/9	Florida Southern	W	104-6
11/15	vs. Marist ^	W	85-6
<u>11/16</u>	vs. VCU ^	W	69-6
11/18	vs. Providence ^	W	64-5
11/24	Morgan State	W	55-5
11/28	Alabama State	W	83-7
12/2	St. John's	W	66-4
12/8	at FIU	W	67-5
12/13	at Mississippi State	W	64-5
12/17	Stetson	W	89-5
12/20	North Florida	W	85-6
12/23	North Carolina A&T	W	95-6
12/29	vs. Winthrop @	L	70-7
1/2	Penn	W	88-6
1/12	Georgia Tech *	W	78-6
1/15	at Boston College *	L	66-7
1/19	at NC State *	L (OT)	77-7
1/23	North Carolina *	L	82-9
1/27	Clemson *	W	75-7
1/29	at Wake Forest *	L	68-7
2/2	at Duke *	L	73-8
2/6	Florida State *	L	55-6
2/8	at Virginia Tech *	W	74-7
2/17	at Georgia Tech *	W	64-6
2/20	Duke *	W	96-9
2/23	Maryland *	W	78-6
2/27	at Clemson *	L	69-7
3/1	Virginia *	W	95-9
3/5	Boston College *	W	74-6
3/8	at Florida State *	L (0T)	72-7
3/13	vs. NC State!	W	63-5
3/14	vs. Virginia Tech!	L	49-6
3/21	vs. St. Mary's \$	W	78-6
3/23	vs. Texas \$	L	72-7
Season		254	2-230

^ Puerto Rico Tip-Off | @ Orange Bowl Classic
* ACC Game | ! ACC Tournament | \$ NCAA Tournament

ı		
	NO.	PLAYER
₹.	00	Jimmy Graham
R	1	Lance Hurdle
R	1 5 10	Eddie Rios
R	10	Landon Glover
R	21	Dwayne Collins
IR	22	Fabio Nass
IR	23	James Dews
R	21 22 23 25 30 32 33 42	Jonathan Stratton
0	30	Adrian Thomas
R	32	Brian Asbury
R	33	Jack McClinton
	42	Raymond Hicks
0	50	Anthony King
R		, , , , , , , , , , , , , , , , , , ,
ID.		

2008-09 NATIONAL INVITATION TOURNAMENT — SECOND ROUND SEASON RECORD: 19-13 (7-9 ACC) FRANK HAITH, HEAD COACH

11/15	Florida Southern	W	96-6
11/21	vs. Southern Miss ^	W	70-6
11/23	vs. UConn ^	L	63-7
11/24	vs. San Diego ^	W	80-4
11/29	Stetson	W	79-6
12/2	Ohio State @	L	68-7
12/6	at Kentucky	W	73-6
12/12	FIU	W	76-5
12/14	Robert Morris	W	70-6
12/21	Clemson *	L	72-9
12/27	at St. John's	W	70-5
12/31	North Florida	W	94-4
1/3	North Carolina Central	W	76-4
1/5	Florida Atlantic	W	85-6
1/10	at Boston College *	W	77-7
1/14	Maryland *	W	62-6
1/17	at North Carolina *	L	65-8
1/21	Florida State *	W	75-6
1/25	Virginia Tech *	L (0T)	83-8
1/27	at NC State *	L (0T)	81-8
1/31	at Maryland *	L	68-7
2/4	Wake Forest *	W	79-5
2/7	at Duke *	L (0T)	75-7
2/15	North Carolina *	L	65-6
2/18	at Florida State *	L	67-8
2/21	Boston College *	W	69-5
2/26	at Virginia *	W	62-5
3/4	at Georgia Tech *	L	68-7
3/7	NC State *	W	72-6
3/12	vs. Virginia Tech!	L	47-6
3/18	at Providence \$	W	78-6
3/20	at Florida \$	L	60-7
Season	Totals:	232	5-212

^ Paradise Jam | @ ACC/Big Ten Challenge * ACC Game | ! ACC Tournament \$ National Invitation Tournament

JR FR SR

SO SR SO

SR SO-R JR JR SR SR-R

NO.	PLAYER	POS.	YR
00	Jimmy Graham	F	SI
1	Lance Hurdle	G	SI
5	Eddie Rios	G	S(
20	Cyrus McGowan	F	JI
21	Dwayne Collins	F	JI
23	James Dews	G	JI
25	Ryan Quigtar	G	FI
30	Adrian Thomas	F	JR-
31	DeQuan Jones	G/F	F
32	Brian Asbury	F	S
33	Jack McClinton	G	S
45	Julian Gamble	C	F

Postseason Teams

2010-11
NATIONAL INVITATION TOURNAMENT —
QUARTERFINALS
SEASON RECORD: 21-15 (6-10 ACC)
FRANK HAITH, HEAD COACH

<u>11/12</u>	Jacksonville	W	89-77
11/15	at Memphis	L	68-72
11/19	N.C. Central	W	88-65
11/21	at Rutgers	L	45-61
11/24	McNeese State	W	79-59
11/27	at Florida Gulf Coast	W	87-75
11/30	Ole Miss	W	86-73
12/4	West Virginia	W	79-76
12/12	Stetson!	W	68-54
12/18	vs. UCF^	L	78-84
12/21	vs. Oral Roberts!	W	69-56
12/22	vs. Rice!	W	73-67
12/23	vs. Akron!	W	69-61
12/30	Pepperdine	W	94-59
1/2	at Duke*	L	63-74
1/8	at Clemson*	L	72-79
1/15	Boston College*	W	72-71
1/19	Florida State*	L	53-55
1/23	at NC State*	L	70-72
1/26	North Carolina*	L	71-74
1/30	at Virginia Tech*	L	68-72
2/3	Georgia Tech*	W	59-57
2/5	Virginia*	WOT	70-68
2/9	at Wake Forest*	W	74-73
2/13	Duke*	L	71-81
2/15	at UNC Greensboro	W	78-58
2/20	Clemson*	L	59-63
2/23	at Boston College*	W	73-64
2/26	at Florida State*	L	59-65
3/2	Maryland*	W	80-66
3/6	at Georgia Tech*	L	57-66
3/10	vs. Virginia%	WOT	69-62
3/11	vs. North Carolina%	L	59-61
3/16	Florida Atlantic#	W	85-62
3/21	Missouri State#	W	81-72
3/23	at Alabama#	L	64-79
Season	Totals:	25	79-2433

! Las Vegas Holiday Hoops Classic (Las Vegas, Nev.)
^ Orange Bowl Classic (Sunrise, Fla.) | * ACC Game

[#] National Invitation Tournament

NO.	PLAYER	POS.	YR.
1	Durand Scott	G	SO
1 3 10	Malcolm Grant	G	JR
10	Raphael Akpejiori	F	FR
11	Ryan Quigtar	G	JR
12	Justin Heller	G	FR
15	Rion Brown	G	FR
25	Garrius Adams	G	SO
30	Adrian Thomas	F	GR
31 32	DeQuan Jones	G/F	JR
32	Erik Swoope	F	FR
42	Reggie Johnson	(S0
45	Julian Gamble	F/C	JR

Year-By-Year Coaching Records

Season	Coach	Overall		Pts UM	Scored Opp	Conf.	Conf Conf. W-L Finish	Conf. Tourney Record	Po Postseason	stseason Record
1926-27 * 1927-28	Art Webb Art Webb	7-1 8-4	.875 .667	348 406	170 310					
1927-28	Tom McCann	13-6	.684	670	419					
1929-30	IOIII MCCaiiii	No team		0/0	לוד					
1930-31	Art Webb	3-7	.300	252	331					
1931-32#	Tom McCann	<u> </u>	.944	816	456	YEAR	-BY-YEAR COACH,	SEASONS		
1932-38	Tom Mecanii	No team		0.10	150					
1938-39	Hart Morris	4-6	.400	372	422		Seasons	Years	Won Lost	Pct.
1939-40	Hart Morris	8-12	.400	716	824		bb, 3 seasons	1926-28, 1930-31	18 12	.600
1940-41	Hart Morris	10-6	.625	707	654	Tom Mo	cCann, 2 seasons	1928-29, 1931-32	30 7	.811
1941-42	Hart Morris	9-7	.563	628	570		orris, 10 seasons	1938-42, 1946-52	119 82	.592
1942-45		Results L	Jnavailable				eers, 1 season	1945-46	8 5	.615
1945-46	W.H. Steers	8-5	.615	560	568		like, 2 seasons	1952-54	14 22	.389
1946-47	Hart Morris	20-7	.769	1,400	1,192		lale, 13 seasons	1954-67	220 112	.663
1947-48	Hart Morris	11-7	.611	997	902		dfrey, 4 seasons	1967-71	47 57	.452
1948-49	Hart Morris	19-8	.704	1,633	1,515		ter, 5 seasons	1985-90	78 71	.523
1949-50	Hart Morris	14-9	.609	1,446	1,393		d Hamilton, 10 seasons	1990-00	144 147	.495
1950-51	Hart Morris	10-12	.455	1,487	1,520		lark, 4 seasons	2000-04	65 54	.546
1951-52	Hart Morris	14-8	.636	1,687	1,438		laith, 7 seasons	2004-10	128 101	.559
1952-53	Dave Wike	9-12	.429	1,503	1,502	Totals,	, 60 Seasons	1926-10	871 670	.565
1953-54	Dave Wike	5-10	.333	1,015	1,161					
1954-55	Bruce Hale	9-11	.450	1,555	1,544					
1955-56	Bruce Hale	14 -12	.539	2,170	2,115					
1956-57	Bruce Hale	13-13	.500	2,029	2,167					
1957-58	Bruce Hale	14-8	.636	1,741	1,641					
1958-59	Bruce Hale	18-7	.720	2,190	2,029					
1959-60	Bruce Hale	23-4	.852	2,427	2,192					
1960-61	Bruce Hale	20-7	.741	2,230	2,036				NIT	0-1
1961-62	Bruce Hale	14-12	.539	2,069	2,045					
1962-63	Bruce Hale	23-5	.821	2,509	2,201				NIT	1-1
1963-64	Bruce Hale	20-7	.741	2,575	2,352				NIT	0-1
1964-65	Bruce Hale	22-4	.846	2,558	2,190					
1965-66	Bruce Hale	15-11	.577	2,271	2,208					
1966-67	Bruce Hale	15-11	.577	2,126	2,091					
1967-68	Ron Godfrey	17-11	.607	2,368	2,419					
1968-69	Ron Godfrey	14-10	.583	1,985	2,048					
1969-70	Ron Godfrey	9-17	.346	2,293	2,521					
1970-71	Ron Godfrey	7-19	.269	2,143	2,373					
1971-85	DILLE :	No team		2.004	2 4 2 4					
1985-86	Bill Foster	14-14	.500	2,006	2,131					
1986-87	Bill Foster	15-16	.491	2,332	2,335					
1987-88	Bill Foster	17-14	.548	2,453	2,400					
1988-89 1989-90	Bill Foster	19-12	.613	2,809	2,778					
1989-90 1990-91	Bill Foster Leonard Hamilton	13-15 9-19	.464 .321	2,014	2,132					
1990-91	Leonard Hamilton	9-19 8-24	.250	2,027 1,941	2,078 2,160	BIG EAST	1-17	1-1		
1991-92	Leonard Hamilton	10-17	.370	1,941	2,100	BIG EAST	7-11	0-1		
1992-93	Leonard Hamilton	7-20	.259	1,690	1,909	BIG EAST	0-18	0-1 0-1		
1993-94	Leonard Hamilton	15-13	.536	1,831	1,888	BIG EAST	9-9	0-1	NIT	0-1
1994-93	Leonard Hamilton	15-13	.536	1,883	1,873	BIG EAST	8-10	1-1	IVII	0-1
1996-97	Leonard Hamilton	16-13	.552	1,887	1,821	BIG EAST	9-9	1-1	NIT	0-1
1997-98	Leonard Hamilton	18-10	.642	1,962	1,836	BIG EAST	11-7	0-1	NCAA	0-1
1998-99	Leonard Hamilton	23-7	.767	2,178	1,950	BIG EAST	15-3	1-1	NCAA	1-1
1999-00	Leonard Hamilton	23-11	.676	2,346	2,127	BIG EAST	13-3	1-1	NCAA	2-1
2000-01	Perry Clark	16-13	.552	2,039	1,963	BIG EAST	8-8	0-1	NIT	0-1
2001-02	Perry Clark	24-8	.750	2,395	2,156	BIG EAST	10-6	1-1	NCAA	0-1
2002-03	Perry Clark	11-17	.393	1,956	1,924	BIG EAST	4-12	0-1		
2003-04	Perry Clark	14-16	.467	2,148	2,067	BIG EAST	4-12	·		
2004-05	Frank Haith	16-13	.551	2,071	2,020	ACC	7-9	0-1	NIT	0-1
2005-06	Frank Haith	18-16	.529	2,308	2,213	ACC	7-9	1-1	NIT	2-1
2006-07	Frank Haith	12-20	.375	2,279	2,332	ACC	4-12	1-1		
2007-08	Frank Haith	23-11	.676	2,542	2,309	ACC	8-8	1-1	NCAA	1-1
2008-09	Frank Haith	19-13	.594	2,325	2,123	ACC	7-9	0-1	NIT	1-1
2009-10	Frank Haith	20-13	.606	2,390	2,136	ACC	4-12	2-1		
2010-11	Frank Haith	21-15	.583	2,579	2,433	ACC	6-10	1-1	NIT	2-1
Totals		872-670			106,617					

^{*} First year UM played all freshmen opponents | # Played no senior colleges

[%] ACC Tournament (Greensboro, N.C.)

1,000 Points Club

1. RIC	CK B <i>A</i>	ARRY (1	962-6	65)			2,298		8. DE	NNIS	BURNS	(198	35-89)			1,594	
Year	GP	FG-FGA	Pct	3FG-FG/	A Pct	FT-FTA	Pct	Pts-Avg	Year	GP	FG-FGA	-	3FG-FGA	Pct	FT-FTA	Pct	Pts-Avg
62-63	24	162-341	.475	_	_	131-158	.829	455-19.0	85-86	28	172-361	.476	_	_	35-60	.583	379-13.5
63-64	27	314-572	.549	_	_	242-287	.843	870-32.1	86-87	29	103-236	.436	1-10	.100	36-61	.590	243-8.4
64-65	26	340-651	.522	_	_	292-341	.859	973-37.4	87-88	31	203-400	.508	5-29	.172	67-106	.632	478-15.4
TOTAL	77	816-1564	.522	_	_	665-786	.846	2298-29.8	88-89	31	212-412	.515	3-5	.600	67-104	.644	494-15.9
									TOTAL	119	690-1409	.490	9-44	.205	205-331	.619	1594-13.4
		ROWN (1		-			2,270			DIC	.,	W /4	\FQ (4\			4 530	
Year	GP	FG-FGA	Pct	3FG-FG/	A Pct	FT-FTA	Pct	Pts-Avg	9.		K HICKO	-	-			1,529	
85-86	28	174-346	.503	_	_	112-156	.718	460-16.4	<u>Year</u>	GP	FG-FGA	Pct	3FG-FGA		FT-FTA	Pct	Pts-Avg
86-87	31	183-388	.472	14-38	.368	114-145	.786	494-15.9	58-59	25	161-378	.426	_	_	131-162	.809	453-18.1
87-88	30	193-333	.580	4-13	.308	161-229	.703	551-18.4	59-60	27	219-460	.476	_	_	158-198	.798	596-22.1
88-89 TOTAL	31	255-437	.584	9-32	.281	246-310	.794	765-24.7	60-61	27	180-437	.412			120-152	.788	480-17.8
TOTAL	120	805-1504	.535	27-83	.325	633-840	.754	2270-18.9	TOTAL	79	560-1275	.439	_	_	409-512	.799	1529-19.4
3. DO	N CU	RNUTT	(196	7-70)			2,006		10. J	NHC	IY HEMS	SLEY	(1996-0)0)		1,497	
Year	GP	FG-FGA	Pct	3FG-FG/	A Pct	FT-FTA	Pct	Pts-Avg	Year	GP	FG-FGA	Pct	3FG-FGA	Pct	FT-FTA	Pct	Pts-Avg
67-68	28	268-559	.480	_	_	99-120	.825	635-22.7	96-97	24	30-87	.345	4-16	.250	19-24	.792	83-3.5
68-69	24	262-613	.428	_		138-170	.812	662-27.6	97-98	24	123-300	.410	26-96	.271	66-84	.786	338-14.1
69-70	25	283-644	.439	_	_	143-166	.861	709-28.4	98-99	30	183-408	.449	70-175	.400	98-125	.784	534-17.8
TOTAL	77	813-1816	.448	_	_	380-456	.833	2006-26.1	99-00	30	194-488	.398	64-200	.320	90-106	.849	542-18.1
									TOTAL	108	530-1283	.413	164-487	.337	273-339	.805	1497-13.9
		RICE (2					1,865		11 6			187/	2002.0	~ \		1 477	
Year	GP	FG-FGA	Pct	3FG-FG/		FT-FTA	Pct	Pts-Avg			ERMO D	•		•		1,477	D. 1
00-01	29	140-352	.398	62-183	.339	67-93	.720	409-14.1	Year	GP			3FG-FGA		FT-FTA	Pct	Pts-Avg
01-02	32	155-405	.383	76-208	.365	92-115	.800	478-14.9	03-04	30	132-268	.493	35-76	.461	54-77 07 127	.701	353-11.8
02-03 03-04	27 28	170-399 166-408	.426 .407	67-184 55-180	.364 .306	99-129 85-106	.767 .802	506-18.7 472-16.9	04-05 05-06	29 34	190-417 194-467	.456 .415	61-168 78-214	.363 .364	97-137 120-152	.708 .789	538-18.6 586-17.2
TOTAL	116	631-1564		260-755		343-443	.774	1865-16.1	TOTAL	93	516-1152		174-458		271-366	.740	1477-15.9
IUIAL	110	051-1504	. .1 05	200-733	דדכ.	נדד-נדנ	.//4	1005-10.1	IOIAL	93	J10-11J2	.++0	174-430	.500	27 1-300	.740	14/7-13.9
5. Ro	bert	Hite (2	002-0	06)			1,717		12. S	TEVE	N EDWA	RDS	(1992-9	96)		1,393	
Year	GP	FG-FGA	Pct	3FG-FG/		FT-FTA	Pct	Pts-Avg	Year	GP	FG-FGA	Pct	3FG-FGA	Pct	FT-FTA	Pct	Pts-Avg
Year 02-03	GP 28	FG-FGA 74-187	Pct .396	3FG-FG/ 20-62	.323	35-41	Pct .854	203-7.3	Year 92-93	GP 27	FG-FGA 127-304	Pct .418	3FG-FGA 79-207	.382	97-140	Pct .693	430-15.9
Year 02-03 03-04	GP 28 30	FG-FGA 74-187 168-344	.396 .488	3FG-FG/ 20-62 51-135	.323 .378	35-41 68-79	.854 .861	203-7.3 455-15.2	Year 92-93 93-94	GP 27 27	FG-FGA 127-304 76-213	.418 .357	3FG-FGA 79-207 57-164	.382 .348	97-140 34-56	Pct .693 .607	430-15.9 243-9.0
Year 02-03 03-04 04-05	GP 28 30 29	FG-FGA 74-187 168-344 179-429	.396 .488 .417	3FG-FG/ 20-62 51-135 72-189	.323 .378 .381	35-41 68-79 71-82	.854 .861 .866	203-7.3 455-15.2 501-17.3	Year 92-93 93-94 94-95	GP 27 27 28	FG-FGA 127-304 76-213 102-285	.418 .357 .358	3FG-FGA 79-207 57-164 64-195	.382 .348 .328	97-140 34-56 91-118	.693 .607 .771	430-15.9 243-9.0 359-12.8
Year 02-03 03-04 04-05 05-06	GP 28 30 29 34	FG-FGA 74-187 168-344 179-429 201-446	.396 .488 .417 .451	3FG-FG/ 20-62 51-135 72-189 85-207	.323 .378 .381 .411	35-41 68-79 71-82 71-87	.854 .861 .866 .816	203-7.3 455-15.2 501-17.3 558-16.4	Year 92-93 93-94 94-95 95-96	GP 27 27 28 28	FG-FGA 127-304 76-213 102-285 114-295	.418 .357 .358 .386	3FG-FGA 79-207 57-164 64-195 65-200	.382 .348 .328 .325	97-140 34-56 91-118 68-101	.693 .607 .771 .673	430-15.9 243-9.0 359-12.8 361-12.9
Year 02-03 03-04 04-05	GP 28 30 29	FG-FGA 74-187 168-344 179-429	.396 .488 .417 .451	3FG-FG/ 20-62 51-135 72-189	.323 .378 .381 .411	35-41 68-79 71-82	.854 .861 .866	203-7.3 455-15.2 501-17.3	Year 92-93 93-94 94-95	GP 27 27 28	FG-FGA 127-304 76-213 102-285	.418 .357 .358 .386	3FG-FGA 79-207 57-164 64-195	.382 .348 .328 .325	97-140 34-56 91-118	.693 .607 .771	430-15.9 243-9.0 359-12.8
Year 02-03 03-04 04-05 05-06 TOTAL	28 30 29 34 121	FG-FGA 74-187 168-344 179-429 201-446 622-1406	.396 .488 .417 .451 5 .442	3FG-FG/ 20-62 51-135 72-189 85-207 228-593	.323 .378 .381 .411	35-41 68-79 71-82 71-87	.854 .861 .866 .816	203-7.3 455-15.2 501-17.3 558-16.4	Year 92-93 93-94 94-95 95-96 TOTAL	27 27 28 28 110	FG-FGA 127-304 76-213 102-285 114-295	.418 .357 .358 .386 .382	3FG-FGA 79-207 57-164 64-195 65-200 265-766	.382 .348 .328 .325	97-140 34-56 91-118 68-101	.693 .607 .771 .673	430-15.9 243-9.0 359-12.8 361-12.9
Year 02-03 03-04 04-05 05-06 TOTAL	28 30 29 34 121	FG-FGA 74-187 168-344 179-429 201-446	.396 .488 .417 .451 5 .442	3FG-FG/ 20-62 51-135 72-189 85-207 228-593	.323 .378 .381 .411 .384	35-41 68-79 71-82 71-87	Pct .854 .861 .866 .816 .848	203-7.3 455-15.2 501-17.3 558-16.4	Year 92-93 93-94 94-95 95-96 TOTAL	27 27 28 28 110	FG-FGA 127-304 76-213 102-285 114-295 419-1097	Pct .418 .357 .358 .386 .382	3FG-FGA 79-207 57-164 64-195 65-200 265-766	.382 .348 .328 .325 .346	97-140 34-56 91-118 68-101	Pct .693 .607 .771 .673	430-15.9 243-9.0 359-12.8 361-12.9
Year 02-03 03-04 04-05 05-06 TOTAL	28 30 29 34 121	FG-FGA 74-187 168-344 179-429 201-446 622-1406 MES (19	95-99	3FG-FG/ 20-62 51-135 72-189 85-207 228-593	.323 .378 .381 .411 .384	35-41 68-79 71-82 71-87 245-289	854 .861 .866 .816 .848	203-7.3 455-15.2 501-17.3 558-16.4 1717-14.2	Year 92-93 93-94 94-95 95-96 TOTAL	27 27 28 28 110 ON G	FG-FGA 127-304 76-213 102-285 114-295 419-1097 ODFREY FG-FGA	Pct .418 .357 .358 .386 .382	3FG-FGA 79-207 57-164 64-195 65-200 265-766	.382 .348 .328 .325 .346	97-140 34-56 91-118 68-101 290-415	Pct .693 .607 .771 .673 .699	430-15.9 243-9.0 359-12.8 361-12.9 1393-12.7
Year 02-03 03-04 04-05 05-06 TOTAL 6. TIN	GP 28 30 29 34 121 M JAN GP	FG-FGA 74-187 168-344 179-429 201-446 622-1406 MES (19 FG-FGA	Pct .396 .488 .417 .451 5 .442 95-99	3FG-FG/ 20-62 51-135 72-189 85-207 228-593 9) 3FG-FG/	.323 .378 .381 .411 .384	35-41 68-79 71-82 71-87 245-289	Pct .854 .861 .866 .816 .848 1,713 Pct	203-7.3 455-15.2 501-17.3 558-16.4 1717-14.2 Pts-Avg	Year 92-93 93-94 94-95 95-96 TOTAL 13. R Year	GP 27 27 28 28 110 ON G GP	FG-FGA 127-304 76-213 102-285 114-295 419-1097 ODFREY FG-FGA 149-329	Pct .418 .357 .358 .386 .382 / (195 Pct	3FG-FGA 79-207 57-164 64-195 65-200 265-766 58-61) 3FG-FGA	.382 .348 .328 .325 .346	97-140 34-56 91-118 68-101 290-415	Pct .693 .607 .771 .673 .699 1,384 Pct .741	430-15.9 243-9.0 359-12.8 361-12.9 1393-12.7 Pts-Avg
Year 02-03 03-04 04-05 05-06 TOTAL 6. TIN Year 95-96 96-97 97-98	GP 28 30 29 34 121 M JAN GP 28 29 28	FG-FGA 74-187 168-344 179-429 201-446 622-1406 MES (19 FG-FGA 117-221 165-380 184-379	95-99 .434 .442 .529 .434 .485	3FG-FG/ 20-62 51-135 72-189 85-207 228-593 9) 3FG-FG/ 2-6 2-8 4-17	.323 .378 .381 .411 .384 A Pct .333 .250 .235	35-41 68-79 71-82 71-87 245-289 FT-FTA 46-85 73-120 97-144	Pct .854 .861 .866 .816 .848 1,713 Pct .541 .608 .674	203-7.3 455-15.2 501-17.3 558-16.4 1717-14.2 Pts-Avg 282-10.1 405-14.0 469-16.8	92-93 93-94 94-95 95-96 TOTAL 13. R Year 58-59 59-60 60-61	27 27 28 28 110 ON G GP 25 27 27	FG-FGA 127-304 76-213 102-285 114-295 419-1097 ODFREY FG-FGA 149-329 176-389 193-401	Pct .418 .357 .358 .386 .382 / (195 Pct .453 .452 .481	3FG-FGA 79-207 57-164 64-195 65-200 265-766 58-61) 3FG-FGA	.382 .348 .328 .325 .346	97-140 34-56 91-118 68-101 290-415 FT-FTA 106-143 159-207 83-119	Pct .693 .607 .771 .673 .699 1,384 Pct .741 .768 .698	430-15.9 243-9.0 359-12.8 361-12.9 1393-12.7 Pts-Avg 404-16.2 511-18.9 469-17.4
Year 02-03 03-04 04-05 05-06 TOTAL 6. TIN Year 95-96 96-97 97-98 98-99	28 30 29 34 121 M JAN GP 28 29 28 30	FG-FGA 74-187 168-344 179-429 201-446 622-1406 MES (19 FG-FGA 117-221 165-380 184-379 215-451	95-99 9434 9434 95-99 9434 9434 9434 9434 9434	3FG-FG/ 20-62 51-135 72-189 85-207 228-593 9) 3FG-FG/ 2-6 2-8 4-17 12-41	.323 .378 .381 .411 .384 A Pct .333 .250 .235 .293	35-41 68-79 71-82 71-87 245-289 FT-FTA 46-85 73-120 97-144 115-165	Pct .854 .861 .866 .816 .848 1,713 Pct .541 .608 .674 .697	203-7.3 455-15.2 501-17.3 558-16.4 1717-14.2 Pts-Avg 282-10.1 405-14.0 469-16.8 557-18.6	92-93 93-94 94-95 95-96 TOTAL 13. R Year 58-59 59-60	GP 27 27 28 28 110 ON G GP 25 27	FG-FGA 127-304 76-213 102-285 114-295 419-1097 ODFREY FG-FGA 149-329 176-389	Pct .418 .357 .358 .386 .382 / (195 Pct .453 .452 .481	3FG-FGA 79-207 57-164 64-195 65-200 265-766 58-61) 3FG-FGA	.382 .348 .328 .325 .346	97-140 34-56 91-118 68-101 290-415 FT-FTA 106-143 159-207	Pct .693 .607 .771 .673 .699 1,384 Pct .741 .768	430-15.9 243-9.0 359-12.8 361-12.9 1393-12.7 Pts-Avg 404-16.2 511-18.9
Year 02-03 03-04 04-05 05-06 TOTAL 6. TIN Year 95-96 96-97 97-98	GP 28 30 29 34 121 M JAN GP 28 29 28	FG-FGA 74-187 168-344 179-429 201-446 622-1406 MES (19 FG-FGA 117-221 165-380 184-379	95-99 9434 9434 95-99 9434 9434 9434 9434 9434	3FG-FG/ 20-62 51-135 72-189 85-207 228-593 9) 3FG-FG/ 2-6 2-8 4-17	.323 .378 .381 .411 .384 A Pct .333 .250 .235	35-41 68-79 71-82 71-87 245-289 FT-FTA 46-85 73-120 97-144	Pct .854 .861 .866 .816 .848 1,713 Pct .541 .608 .674 .697	203-7.3 455-15.2 501-17.3 558-16.4 1717-14.2 Pts-Avg 282-10.1 405-14.0 469-16.8	92-93 93-94 94-95 95-96 TOTAL 13. R <u>Year</u> 58-59 59-60 60-61 TOTAL	27 27 28 28 110 ON G GP 25 27 27	FG-FGA 127-304 76-213 102-285 114-295 419-1097 ODFREY FG-FGA 149-329 176-389 193-401 518-1119	Pct .418 .357 .358 .386 .382 / (195 Pct .453 .452 .481 .463	3FG-FGA 79-207 57-164 64-195 65-200 265-766 58-61) 3FG-FGA —	.382 .348 .328 .325 .346	97-140 34-56 91-118 68-101 290-415 FT-FTA 106-143 159-207 83-119	Pct .693 .607 .771 .673 .699 1,384 Pct .741 .768 .698 .742	430-15.9 243-9.0 359-12.8 361-12.9 1393-12.7 Pts-Avg 404-16.2 511-18.9 469-17.4
Year 02-03 03-04 04-05 05-06 TOTAL 6. TIN Year 95-96 96-97 97-98 98-99 total	GP 28 30 29 34 121 M JAN GP 28 29 28 30 115	FG-FGA 74-187 168-344 179-429 201-446 622-1406 AES (19 FG-FGA 117-221 165-380 184-379 215-451 681-1431	Pct .396 .488 .417 .451 5 .442 Pct .529 .434 .485 .477 .476	3FG-FG/ 20-62 51-135 72-189 85-207 228-593 9) 3FG-FG/ 2-6 2-8 4-17 12-41 20-72	.323 .378 .381 .411 .384 A Pct .333 .250 .235 .293	35-41 68-79 71-82 71-87 245-289 FT-FTA 46-85 73-120 97-144 115-165	Pct .854 .861 .866 .816 .848 1,713 Pct .541 .608 .674 .697	203-7.3 455-15.2 501-17.3 558-16.4 1717-14.2 Pts-Avg 282-10.1 405-14.0 469-16.8 557-18.6	Year 92-93 93-94 94-95 95-96 TOTAL 13. R Year 58-59 59-60 60-61 TOTAL 14. Jul	GP 27 28 28 110 ON G GP 25 27 27 79	FG-FGA 127-304 76-213 102-285 114-295 419-1097 ODFREY FG-FGA 149-329 176-389 193-401 518-1119	Pct .418 .357 .358 .386 .382 / (195 Pct .453 .452 .481 .463 (199	3FG-FGA 79-207 57-164 64-195 65-200 265-766 58-61) 3FG-FGA — —	.382 .348 .328 .325 .346	97-140 34-56 91-118 68-101 290-415 FT-FTA 106-143 159-207 83-119 348-469	Pct .693 .607 .771 .673 .699 1,384 Pct .741 .768 .698 .742 1,356	430-15.9 243-9.0 359-12.8 361-12.9 1393-12.7 Pts-Avg 404-16.2 511-18.9 469-17.4 1384-17.5
Year 02-03 03-04 04-05 05-06 TOTAL 6. TIN Year 95-96 96-97 97-98 98-99 total 7. jac	GP 28 30 29 34 121 M JAN GP 28 29 28 30 115	FG-FGA 74-187 168-344 179-429 201-446 622-1406 MES (19' FG-FGA 117-221 165-380 184-379 215-451 681-1431	Pct .396 .488 .417 .451 .442 95-99 Pct .529 .434 .485 .477 .476	3FG-FG/ 20-62 51-135 72-189 85-207 228-593 9) 3FG-FG/ 2-6 2-8 4-17 12-41 20-72	.323 .378 .381 .411 .384 A Pct .333 .250 .235 .293 .278	35-41 68-79 71-82 71-87 245-289 FT-FTA 46-85 73-120 97-144 115-165 331-514	Pct .854 .861 .866 .816 .848 1,713 Pct .541 .608 .674 .697 .644 1,702	203-7.3 455-15.2 501-17.3 558-16.4 1717-14.2 Pts-Avg 282-10.1 405-14.0 469-16.8 557-18.6 1713-14.9	Year 92-93 93-94 94-95 95-96 TOTAL 13. R Year 58-59 59-60 60-61 TOTAL 14. JA Year	GP 27 28 28 110 ON G GP 25 27 27 79	FG-FGA 127-304 76-213 102-285 114-295 419-1097 ODFREY FG-FGA 149-329 176-389 193-401 518-1119 5 JONES FG-FGA	Pct .418 .357 .358 .386 .382 / (195 Pct .453 .452 .481 .463 (199 Pct	3FG-FGA 79-207 57-164 64-195 65-200 265-766 58-61) 3FG-FGA — — — 9-03) 3FG-FGA	.382 .348 .328 .325 .346	97-140 34-56 91-118 68-101 290-415 FT-FTA 106-143 159-207 83-119 348-469	Pct .693 .607 .771 .673 .699 1,384 Pct .741 .768 .698 .742 1,356 Pct	430-15.9 243-9.0 359-12.8 361-12.9 1393-12.7 Pts-Avg 404-16.2 511-18.9 469-17.4 1384-17.5
Year 02-03 03-04 04-05 05-06 TOTAL 6. TIN Year 95-96 96-97 97-98 98-99 total 7. jac Year	GP 28 30 29 34 121 M JAN GP 28 29 28 30 115 Ck mc GP	FG-FGA 74-187 168-344 179-429 201-446 622-1406 MES (19 FG-FGA 117-221 165-380 184-379 215-451 681-1431 cclinton FG-FGA	Pct .396 .488 .417 .451 5 .442 95-99 Pct .529 .434 .485 .477 .476	3FG-FG/ 20-62 51-135 72-189 85-207 228-593 9) 3FG-FG/ 2-6 2-8 4-17 12-41 20-72 96-09) 3FG-FG/	.323 .378 .381 .411 .384 A Pct .333 .250 .235 .293 .278	35-41 68-79 71-82 71-87 245-289 FT-FTA 46-85 73-120 97-144 115-165 331-514	Pct .854 .861 .866 .816 .848 1,713 Pct .541 .608 .674 .697 .644 1,702 Pct	203-7.3 455-15.2 501-17.3 558-16.4 1717-14.2 Pts-Avg 282-10.1 405-14.0 469-16.8 557-18.6 1713-14.9	Year 92-93 93-94 94-95 95-96 TOTAL 13. R Year 58-59 59-60 60-61 TOTAL 14. J Year 99-00	GP 27 28 28 110 ON G GP 25 27 27 79 AMES GP 33	FG-FGA 127-304 76-213 102-285 114-295 419-1097 ODFREY FG-FGA 149-329 176-389 193-401 518-1119 JONES FG-FGA 52-122	Pct .418 .357 .358 .386 .382 / (195 Pct .453 .452 .481 .463 (199) Pct .426	3FG-FGA 79-207 57-164 64-195 65-200 265-766 58-61) 3FG-FGA — — — 9-03) 3FG-FGA 10-32	.382 .348 .328 .325 .346 .346 	97-140 34-56 91-118 68-101 290-415 FT-FTA 106-143 159-207 83-119 348-469 FT-FTA 15-18	Pct .693 .607 .771 .673 .699 1,384 Pct .741 .768 .698 .742 1,356 Pct .833	430-15.9 243-9.0 359-12.8 361-12.9 1393-12.7 Pts-Avg 404-16.2 511-18.9 469-17.4 1384-17.5 Pts-Avg 129-3.9
Year 02-03 03-04 04-05 05-06 TOTAL 6. TIN Year 95-96 96-97 97-98 98-99 total 7. jac Year 06-07	GP 28 30 29 34 121 M JAN GP 28 29 28 30 115 ck mc GP 31	FG-FGA 74-187 168-344 179-429 201-446 622-1406 MES (19) FG-FGA 117-221 165-380 184-379 215-451 681-1431 cclinton FG-FGA 163-403	Pct .396 .488 .417 .451 5 .442 95-99 Pct .529 .434 .485 .477 .476 (200 Pct .404	3FG-FG/ 20-62 51-135 72-189 85-207 228-593 9) 3FG-FG/ 2-6 2-8 4-17 12-41 20-72 96-09) 3FG-FG/ 91-207	.323 .378 .381 .411 .384 A Pct .333 .250 .235 .293 .278 A Pct	35-41 68-79 71-82 71-87 245-289 FT-FTA 46-85 73-120 97-144 115-165 331-514 FT-FTA 102-114	Pct .854 .861 .866 .816 .848 1,713 Pct .541 .608 .674 .697 .644 1,702 Pct .895	203-7.3 455-15.2 501-17.3 558-16.4 1717-14.2 Pts-Avg 282-10.1 405-14.0 469-16.8 557-18.6 1713-14.9 Pts-Avg 519-16.7	92-93 93-94 94-95 95-96 TOTAL 13. R Year 58-59 59-60 60-61 TOTAL 14. J Year 99-00 00-01	27 27 28 28 110 ON G GP 25 27 27 79 AMES GP 33 29	FG-FGA 127-304 76-213 102-285 114-295 419-1097 ODFREY FG-FGA 149-329 176-389 193-401 518-1119 JONES FG-FGA 52-122 122-285	Pct .418 .357 .358 .386 .382 / (195 Pct .453 .452 .481 .463 (199) Pct .426 .428	3FG-FGA 79-207 57-164 64-195 65-200 265-766 58-61) 3FG-FGA — — — 9-03) 3FG-FGA 10-32 41-87	.382 .348 .328 .325 .346 .346 .4 Pct 	97-140 34-56 91-118 68-101 290-415 FT-FTA 106-143 159-207 83-119 348-469 FT-FTA 15-18 60-74	Pct .693 .607 .771 .673 .699 1,384 Pct .741 .768 .698 .742 1,356 Pct .833 .811	430-15.9 243-9.0 359-12.8 361-12.9 1393-12.7 Pts-Avg 404-16.2 511-18.9 469-17.4 1384-17.5 Pts-Avg 129-3.9 345-11.9
Year 02-03 03-04 04-05 05-06 TOTAL 6. TIN Year 95-96 96-97 97-98 98-99 total 7. jac Year 06-07 07-08	GP 28 30 29 34 121 M JAN GP 28 29 28 30 115 ck mc GP 31 32	FG-FGA 74-187 168-344 179-429 201-446 622-1406 MES (19 FG-FGA 117-221 165-380 184-379 215-451 681-1431 CClinton FG-FGA 163-403 179-418	Pct .396 .488 .417 .451 5 .442 95-99 .434 .485 .477 .476 (200 Pct .404 .428	3FG-FG/ 20-62 51-135 72-189 85-207 228-593 9) 3FG-FG/ 2-6 2-8 4-17 12-41 20-72 96-09) 3FG-FG/ 91-207 94-220	.323 .378 .381 .411 .384 A Pct .235 .293 .278 A Pct .440 .427	35-41 68-79 71-82 71-87 245-289 FT-FTA 46-85 73-120 97-144 115-165 331-514 FT-FTA 102-114 114-124	Pct .854 .861 .866 .816 .848 1,713 Pct .541 .608 .674 .697 .644 1,702 Pct .895 .919	203-7.3 455-15.2 501-17.3 558-16.4 1717-14.2 Pts-Avg 282-10.1 405-14.0 469-16.8 557-18.6 1713-14.9 Pts-Avg 519-16.7 566-17.7	92-93 93-94 94-95 95-96 TOTAL 13. R Year 58-59 59-60 60-61 TOTAL 14. J Year 99-00 00-01 01-02	27 27 28 28 110 ON G GP 25 27 27 79 AMES GP 33 29 32	FG-FGA 127-304 76-213 102-285 114-295 419-1097 ODFREY FG-FGA 149-329 176-389 193-401 518-1119 JONES FG-FGA 52-122 122-285 133-332	Pct .418 .357 .358 .386 .382 / (195 Pct .453 .452 .481 .463 (199 Pct .426 .428 .401	3FG-FGA 79-207 57-164 64-195 65-200 265-766 58-61) 3FG-FGA — — — 9-03) 3FG-FGA 10-32 41-87 33-105	.382 .348 .328 .325 .346 .346 	97-140 34-56 91-118 68-101 290-415 FT-FTA 106-143 159-207 83-119 348-469 FT-FTA 15-18 60-74 111-132	Pct .693 .607 .771 .673 .699 1,384 Pct .741 .768 .698 .742 1,356 Pct .833 .811 .841	430-15.9 243-9.0 359-12.8 361-12.9 1393-12.7 Pts-Avg 404-16.2 511-18.9 469-17.4 1384-17.5 Pts-Avg 129-3.9 345-11.9 410-16.9
Year 02-03 03-04 04-05 05-06 TOTAL 6. TIN Year 95-96 96-97 97-98 98-99 total 7. jac Year 06-07 07-08 08-09	GP 28 30 29 34 121 M JAN GP 28 29 28 30 115 ck mc GP 31 32 32	FG-FGA 74-187 168-344 179-429 201-446 622-1406 MES (19 FG-FGA 117-221 165-380 184-379 215-451 681-1431 cclinton FG-FGA 163-403 179-418 200-445	Pct .396 .488 .417 .451 5 .442 95-99 .434 .485 .477 .476 (200 Pct .404 .428 .449	3FG-FG/ 20-62 51-135 72-189 85-207 228-593 9) 3FG-FG/ 2-6 2-8 4-17 12-41 20-72 91-207 94-220 101-223	.323 .378 .381 .411 .384 A Pct .333 .250 .235 .293 .278 A Pct .440 .427 .453	35-41 68-79 71-82 71-87 245-289 FT-FTA 46-85 73-120 97-144 115-165 331-514 FT-FTA 102-114 114-124 116-131	Pct .854 .861 .866 .816 .848 1,713 Pct .541 .608 .674 .697 .644 1,702 Pct .895 .919 .885	203-7.3 455-15.2 501-17.3 558-16.4 1717-14.2 Pts-Avg 282-10.1 405-14.0 469-16.8 557-18.6 1713-14.9 Pts-Avg 519-16.7 566-17.7 617-19.3	92-93 93-94 94-95 95-96 TOTAL 13. R <u>Year</u> 58-59 59-60 60-61 TOTAL 14. J / <u>Year</u> 99-00 00-01 01-02 02-03	GP 27 28 28 110 ON G GP 25 27 27 79 AMES GP 33 29 32 28	FG-FGA 127-304 76-213 102-285 114-295 419-1097 ODFREY FG-FGA 149-329 176-389 193-401 518-1119 5 JONES FG-FGA 52-122 122-285 133-332 157-351	Pct .418 .357 .358 .386 .382 / (195 Pct .453 .452 .481 .463 (199 Pct .426 .428 .401 .447	3FG-FGA 79-207 57-164 64-195 65-200 265-766 58-61) 3FG-FGA — — — 9-03) 3FG-FGA 10-32 41-87 33-105 40-100	382 .348 .328 .325 .346 Pct — — — — — — — — — — .313 .471 .314 .400	97-140 34-56 91-118 68-101 290-415 FT-FTA 106-143 159-207 83-119 348-469 FT-FTA 15-18 60-74 111-132 118-142	Pct .693 .607 .771 .673 .699 1,384 Pct .741 .768 .698 .742 1,356 Pct .833 .811 .841 .831	430-15.9 243-9.0 359-12.8 361-12.9 1393-12.7 Pts-Avg 404-16.2 511-18.9 469-17.4 1384-17.5 Pts-Avg 129-3.9 345-11.9 410-16.9 472-16.9
Year 02-03 03-04 04-05 05-06 TOTAL 6. TIN Year 95-96 96-97 97-98 98-99 total 7. jac Year 06-07 07-08	GP 28 30 29 34 121 M JAN GP 28 29 28 30 115 ck mc GP 31 32	FG-FGA 74-187 168-344 179-429 201-446 622-1406 MES (19 FG-FGA 117-221 165-380 184-379 215-451 681-1431 CClinton FG-FGA 163-403 179-418	Pct .396 .488 .417 .451 5 .442 95-99 .434 .485 .477 .476 (200 Pct .404 .428 .449	3FG-FG/ 20-62 51-135 72-189 85-207 228-593 9) 3FG-FG/ 2-6 2-8 4-17 12-41 20-72 96-09) 3FG-FG/ 91-207 94-220	.323 .378 .381 .411 .384 A Pct .333 .250 .235 .293 .278 A Pct .440 .427 .453	35-41 68-79 71-82 71-87 245-289 FT-FTA 46-85 73-120 97-144 115-165 331-514 FT-FTA 102-114 114-124	Pct .854 .861 .866 .816 .848 1,713 Pct .541 .608 .674 .697 .644 1,702 Pct .895 .919 .885	203-7.3 455-15.2 501-17.3 558-16.4 1717-14.2 Pts-Avg 282-10.1 405-14.0 469-16.8 557-18.6 1713-14.9 Pts-Avg 519-16.7 566-17.7	92-93 93-94 94-95 95-96 TOTAL 13. R Year 58-59 59-60 60-61 TOTAL 14. J Year 99-00 00-01 01-02 02-03 TOTAL	GP 27 28 28 110 ON G GP 25 27 79 AMES GP 33 29 32 28 122	FG-FGA 127-304 76-213 102-285 114-295 419-1097 ODFREY FG-FGA 149-329 176-389 193-401 518-1119 5 JONES FG-FGA 52-122 122-285 133-332 157-351 464-1090	Pct .418 .357 .358 .386 .382 / (195 Pct .453 .452 .481 .463 (199 Pct .426 .428 .401 .447 .426	3FG-FGA 79-207 57-164 64-195 65-200 265-766 58-61) 3FG-FGA — — — 9-03) 3FG-FGA 10-32 41-87 33-105 40-100 124-324	382 .348 .328 .325 .346 Pct — — — — — — 4 Pct — — — — 4 194 .471 .314 .400 .383	97-140 34-56 91-118 68-101 290-415 FT-FTA 106-143 159-207 83-119 348-469 FT-FTA 15-18 60-74 111-132	Pct .693 .607 .771 .673 .699 1,384 Pct .741 .768 .698 .742 1,356 Pct .833 .811 .841 .831	430-15.9 243-9.0 359-12.8 361-12.9 1393-12.7 Pts-Avg 404-16.2 511-18.9 469-17.4 1384-17.5 Pts-Avg 129-3.9 345-11.9 410-16.9
Year 02-03 03-04 04-05 05-06 TOTAL 6. TIN Year 95-96 96-97 97-98 98-99 total 7. jac Year 06-07 07-08 08-09	GP 28 30 29 34 121 M JAN GP 28 29 28 30 115 ck mc GP 31 32 32	FG-FGA 74-187 168-344 179-429 201-446 622-1406 MES (19 FG-FGA 117-221 165-380 184-379 215-451 681-1431 cclinton FG-FGA 163-403 179-418 200-445	Pct .396 .488 .417 .451 5 .442 95-99 .434 .485 .477 .476 (200 Pct .404 .428 .449	3FG-FG/ 20-62 51-135 72-189 85-207 228-593 9) 3FG-FG/ 2-6 2-8 4-17 12-41 20-72 91-207 94-220 101-223	.323 .378 .381 .411 .384 A Pct .333 .250 .235 .293 .278 A Pct .440 .427 .453	35-41 68-79 71-82 71-87 245-289 FT-FTA 46-85 73-120 97-144 115-165 331-514 FT-FTA 102-114 114-124 116-131	Pct .854 .861 .866 .816 .848 1,713 Pct .541 .608 .674 .697 .644 1,702 Pct .895 .919 .885	203-7.3 455-15.2 501-17.3 558-16.4 1717-14.2 Pts-Avg 282-10.1 405-14.0 469-16.8 557-18.6 1713-14.9 Pts-Avg 519-16.7 566-17.7 617-19.3	Year 92-93 93-94 94-95 95-96 TOTAL 13. R Year 58-59 59-60 60-61 TOTAL 14. J Year 99-00 00-01 01-02 02-03 TOTAL 15. N	GP 27 28 28 110 ON G GP 25 27 79 AMES GP 33 29 32 28 122	FG-FGA 127-304 76-213 102-285 114-295 419-1097 ODFREY FG-FGA 149-329 176-389 193-401 518-1119 5 JONES FG-FGA 52-122 122-285 133-332 157-351 464-1090	Pct .418 .357 .358 .386 .382 / (195 Pct .453 .452 .481 .463 (199 Pct .426 .428 .401 .447 .426	3FG-FGA 79-207 57-164 64-195 65-200 265-766 58-61) 3FG-FGA — — — 9-03) 3FG-FGA 10-32 41-87 33-105 40-100 124-324	382 .348 .328 .325 .346 A Pct ————————————————————————————————————	97-140 34-56 91-118 68-101 290-415 FT-FTA 106-143 159-207 83-119 348-469 FT-FTA 15-18 60-74 111-132 118-142 304-366	Pct .693 .607 .771 .673 .699 1,384 Pct .741 .768 .698 .742 1,356 Pct .833 .811 .841 .831 .831	430-15.9 243-9.0 359-12.8 361-12.9 1393-12.7 Pts-Avg 404-16.2 511-18.9 469-17.4 1384-17.5 Pts-Avg 129-3.9 345-11.9 410-16.9 472-16.9 1356-11.1
Year 02-03 03-04 04-05 05-06 TOTAL 6. TIN Year 95-96 96-97 97-98 98-99 total 7. jac Year 06-07 07-08 08-09	GP 28 30 29 34 121 M JAN GP 28 29 28 30 115 ck mc GP 31 32 32	FG-FGA 74-187 168-344 179-429 201-446 622-1406 MES (19 FG-FGA 117-221 165-380 184-379 215-451 681-1431 cclinton FG-FGA 163-403 179-418 200-445	Pct .396 .488 .417 .451 5 .442 95-99 .434 .485 .477 .476 (200 Pct .404 .428 .449	3FG-FG/ 20-62 51-135 72-189 85-207 228-593 9) 3FG-FG/ 2-6 2-8 4-17 12-41 20-72 91-207 94-220 101-223	.323 .378 .381 .411 .384 A Pct .333 .250 .235 .293 .278 A Pct .440 .427 .453	35-41 68-79 71-82 71-87 245-289 FT-FTA 46-85 73-120 97-144 115-165 331-514 FT-FTA 102-114 114-124 116-131	Pct .854 .861 .866 .816 .848 1,713 Pct .541 .608 .674 .697 .644 1,702 Pct .895 .919 .885	203-7.3 455-15.2 501-17.3 558-16.4 1717-14.2 Pts-Avg 282-10.1 405-14.0 469-16.8 557-18.6 1713-14.9 Pts-Avg 519-16.7 566-17.7 617-19.3	Year 92-93 93-94 94-95 95-96 TOTAL 13. R Year 58-59 59-60 60-61 TOTAL 14. J Year 99-00 00-01 01-02 02-03 TOTAL 15. N Year	GP 27 28 28 110 ON GP 25 27 27 79 AMES GP 33 29 32 28 122 HIKE V	FG-FGA 127-304 76-213 102-285 114-295 419-1097 ODFREY FG-FGA 149-329 176-389 193-401 518-1119 5 JONES FG-FGA 52-122 122-285 133-332 157-351 464-1090 NITTMA FG-FGA	Pct .418 .357 .358 .386 .382 / (195 Pct .453 .452 .481 .463 (1996 Pct .426 .428 .401 .447 .426 IN (1996) Pct	3FG-FGA 79-207 57-164 64-195 65-200 265-766 58-61) 3FG-FGA ————————————————————————————————————	382 .348 .328 .325 .346 Pct	97-140 34-56 91-118 68-101 290-415 FT-FTA 106-143 159-207 83-119 348-469 FT-FTA 15-18 60-74 111-132 118-142 304-366 FT-FTA	Pct .693 .607 .771 .673 .699 1,384 Pct .741 .768 .698 .742 1,356 Pct .833 .811 .841 .831 .831 1,319 Pct	430-15.9 243-9.0 359-12.8 361-12.9 1393-12.7 Pts-Avg 404-16.2 511-18.9 469-17.4 1384-17.5 Pts-Avg 129-3.9 345-11.9 410-16.9 472-16.9 1356-11.1
Year 02-03 03-04 04-05 05-06 TOTAL 6. TIN Year 95-96 96-97 97-98 98-99 total 7. jac Year 06-07 07-08 08-09	GP 28 30 29 34 121 M JAN GP 28 29 28 30 115 ck mc GP 31 32 32	FG-FGA 74-187 168-344 179-429 201-446 622-1406 MES (19 FG-FGA 117-221 165-380 184-379 215-451 681-1431 cclinton FG-FGA 163-403 179-418 200-445	Pct .396 .488 .417 .451 5 .442 95-99 .434 .485 .477 .476 (200 Pct .404 .428 .449	3FG-FG/ 20-62 51-135 72-189 85-207 228-593 9) 3FG-FG/ 2-6 2-8 4-17 12-41 20-72 91-207 94-220 101-223	.323 .378 .381 .411 .384 A Pct .333 .250 .235 .293 .278 A Pct .440 .427 .453	35-41 68-79 71-82 71-87 245-289 FT-FTA 46-85 73-120 97-144 115-165 331-514 FT-FTA 102-114 114-124 116-131	Pct .854 .861 .866 .816 .848 1,713 Pct .541 .608 .674 .697 .644 1,702 Pct .895 .919 .885	203-7.3 455-15.2 501-17.3 558-16.4 1717-14.2 Pts-Avg 282-10.1 405-14.0 469-16.8 557-18.6 1713-14.9 Pts-Avg 519-16.7 566-17.7 617-19.3	92-93 93-94 94-95 95-96 TOTAL 13. R Year 58-59 59-60 60-61 TOTAL 14. J/ Year 99-00 00-01 01-02 02-03 TOTAL 15. N Year 64-65	27 27 28 28 110 ON G GP 25 27 79 AMES GP 33 29 32 28 122 IIKE V GP	FG-FGA 127-304 76-213 102-285 114-295 419-1097 ODFREY FG-FGA 149-329 176-389 193-401 518-1119 5JONES FG-FGA 52-122 122-285 133-332 157-351 464-1090 NITTMA FG-FGA 65-141	Pct .418 .357 .358 .386 .382 / (195 Pct .453 .452 .481 .463 (199 Pct .426 .428 .401 .447 .426 IN (19 Pct .461	3FG-FGA 79-207 57-164 64-195 65-200 265-766 58-61) 3FG-FGA ————————————————————————————————————		97-140 34-56 91-118 68-101 290-415 FT-FTA 106-143 159-207 83-119 348-469 FT-FTA 15-18 60-74 111-132 118-142 304-366 FT-FTA 37-61	Pct .693 .607 .771 .673 .699 1,384 Pct .741 .768 .698 .742 1,356 Pct .833 .811 .841 .831 .831 1,319 Pct .726	430-15.9 243-9.0 359-12.8 361-12.9 1393-12.7 Pts-Avg 404-16.2 511-18.9 469-17.4 1384-17.5 Pts-Avg 129-3.9 345-11.9 410-16.9 472-16.9 1356-11.1 Pts-Avg 167-7.0
Year 02-03 03-04 04-05 05-06 TOTAL 6. TIN Year 95-96 96-97 97-98 98-99 total 7. jac Year 06-07 07-08 08-09	GP 28 30 29 34 121 M JAN GP 28 29 28 30 115 ck mc GP 31 32 32	FG-FGA 74-187 168-344 179-429 201-446 622-1406 MES (19 FG-FGA 117-221 165-380 184-379 215-451 681-1431 cclinton FG-FGA 163-403 179-418 200-445	Pct .396 .488 .417 .451 5 .442 95-99 .434 .485 .477 .476 (200 Pct .404 .428 .449	3FG-FG/ 20-62 51-135 72-189 85-207 228-593 9) 3FG-FG/ 2-6 2-8 4-17 12-41 20-72 91-207 94-220 101-223	.323 .378 .381 .411 .384 A Pct .333 .250 .235 .293 .278 A Pct .440 .427 .453	35-41 68-79 71-82 71-87 245-289 FT-FTA 46-85 73-120 97-144 115-165 331-514 FT-FTA 102-114 114-124 116-131	Pct .854 .861 .866 .816 .848 1,713 Pct .541 .608 .674 .697 .644 1,702 Pct .895 .919 .885	203-7.3 455-15.2 501-17.3 558-16.4 1717-14.2 Pts-Avg 282-10.1 405-14.0 469-16.8 557-18.6 1713-14.9 Pts-Avg 519-16.7 566-17.7 617-19.3	92-93 93-94 94-95 95-96 TOTAL 13. R Year 58-59 59-60 60-61 TOTAL 14. Ji Year 99-00 00-01 01-02 02-03 TOTAL 15. N Year 64-65 65-66	GP 27 28 28 110 ON G GP 25 27 27 79 AMES GP 33 29 32 28 122 HKE \(\frac{GP}{GP} \)	FG-FGA 127-304 76-213 102-285 114-295 419-1097 ODFREY FG-FGA 149-329 176-389 193-401 518-1119 5JONES FG-FGA 52-122 122-285 133-332 157-351 464-1090 NITTMA FG-FGA 65-141 208-446	Pct .418 .357 .358 .386 .382 / (195 Pct .453 .452 .481 .463 (199 Pct .426 .428 .401 .447 .426 IN (15 Pct .461 .466	3FG-FGA 79-207 57-164 64-195 65-200 265-766 58-61) 3FG-FGA — — — 9-03) 3FG-FGA 10-32 41-87 33-105 40-100 124-324 964-67) 3FG-FGA	. Pct	97-140 34-56 91-118 68-101 290-415 FT-FTA 106-143 159-207 83-119 348-469 FT-FTA 15-18 60-74 111-132 118-142 304-366 FT-FTA 37-61 151-206	Pct .693 .607 .771 .673 .699 1,384 Pct .741 .768 .698 .742 1,356 Pct .833 .811 .841 .831 .831 1,319 Pct .726 .733	430-15.9 243-9.0 359-12.8 361-12.9 1393-12.7 Pts-Avg 404-16.2 511-18.9 469-17.4 1384-17.5 Pts-Avg 129-3.9 345-11.9 410-16.9 472-16.9 1356-11.1 Pts-Avg 167-7.0 567-21.8
Year 02-03 03-04 04-05 05-06 TOTAL 6. TIN Year 95-96 96-97 97-98 98-99 total 7. jac Year 06-07 07-08 08-09	GP 28 30 29 34 121 M JAN GP 28 29 28 30 115 ck mc GP 31 32 32	FG-FGA 74-187 168-344 179-429 201-446 622-1406 MES (19 FG-FGA 117-221 165-380 184-379 215-451 681-1431 cclinton FG-FGA 163-403 179-418 200-445	Pct .396 .488 .417 .451 5 .442 95-99 .434 .485 .477 .476 (200 Pct .404 .428 .449	3FG-FG/ 20-62 51-135 72-189 85-207 228-593 9) 3FG-FG/ 2-6 2-8 4-17 12-41 20-72 91-207 94-220 101-223	.323 .378 .381 .411 .384 A Pct .333 .250 .235 .293 .278 A Pct .440 .427 .453	35-41 68-79 71-82 71-87 245-289 FT-FTA 46-85 73-120 97-144 115-165 331-514 FT-FTA 102-114 114-124 116-131	Pct .854 .861 .866 .816 .848 1,713 Pct .541 .608 .674 .697 .644 1,702 Pct .895 .919 .885	203-7.3 455-15.2 501-17.3 558-16.4 1717-14.2 Pts-Avg 282-10.1 405-14.0 469-16.8 557-18.6 1713-14.9 Pts-Avg 519-16.7 566-17.7 617-19.3	92-93 93-94 94-95 95-96 TOTAL 13. R Year 58-59 59-60 60-61 TOTAL 14. J/ Year 99-00 00-01 01-02 02-03 TOTAL 15. N Year 64-65	27 27 28 28 110 ON G GP 25 27 79 AMES GP 33 29 32 28 122 IIKE V GP	FG-FGA 127-304 76-213 102-285 114-295 419-1097 ODFREY FG-FGA 149-329 176-389 193-401 518-1119 5JONES FG-FGA 52-122 122-285 133-332 157-351 464-1090 NITTMA FG-FGA 65-141 208-446	Pct .418 .357 .358 .386 .382 / (195 Pct .453 .452 .481 .463 (199 Pct .426 .428 .401 .447 .426 .41 .461 .466 .483	3FG-FGA 79-207 57-164 64-195 65-200 265-766 58-61) 3FG-FGA ————————————————————————————————————		97-140 34-56 91-118 68-101 290-415 FT-FTA 106-143 159-207 83-119 348-469 FT-FTA 15-18 60-74 111-132 118-142 304-366 FT-FTA 37-61	Pct .693 .607 .771 .673 .699 1,384 Pct .741 .768 .698 .742 1,356 Pct .833 .811 .841 .831 .831 1,319 Pct .726 .733 .799	430-15.9 243-9.0 359-12.8 361-12.9 1393-12.7 Pts-Avg 404-16.2 511-18.9 469-17.4 1384-17.5 Pts-Avg 129-3.9 345-11.9 410-16.9 472-16.9 1356-11.1 Pts-Avg 167-7.0

1,000 Points Club

16. J	OE W	YLIE (19	88-9	1)			1,297	,	24. K
Year	GP	FG-FGA	Pct	3FG-FG/		FT-FTA	Pct	Pts-Avg	Year
88-89	25	105-202	.520	3-6	.500	55-104	.529	268-10.7	85-86
89-90	28	210-430	.488	3-11	.273	91-153	.595	514-18.4	86-87
90-91	28	186-400	.465	0-4	.000	143-194	.737	515-18.4	87-88
TOTAL	81	501-1032	.485	6-21	.286	289-451	.641	1297-16.0	88-89
17. V	VII I II	E ALLEN	(196	8-71)			1,293		TOTAL
Year	GP	FG-FGA	-	3FG-FG/	A Pct	FT-FTA	Pct	Pts-Avg	25. C
68-69	24	134-300	.447	_	_	84-138	.609	352-14.7	Year
69-70	26	164-356	.461	_	_	116-188	.617	444-17.1	91-92
70-71	25	184-404		_	_	129-227		497-19.9	92-93
TOTAL	75	482-1060	.455	_	_	329-553	.595	1293-17.2	93-94
10 I	ALINI :	CALA40A	IC /1	000 20	02 \		1 207	,	94-95
		SALMON	-			ET ETA	1,287		TOTAL
Year	GP	FG-FGA	Pct	3FG-FG/		FT-FTA	Pct	Pts-Avg	26. J
98-99 99-00	29 34	61-127 109-240	.480 .454	10-41 29-85	.244 .341	29-40 73-92	.725 .793	161-5.6 320-9.4	Year
99-00 00-01	29	137-289	.454 .474	29-65 25-71	.352	73-92 88-111	.793 .793	387-13.3	06-07
01-01 01-02	32	137-269	.474	22-71	.310	123-146	.793 .842	307-13.3 419-13.1	07-08
TOTAL	124	444-953	.466	86-268	.321	313-389	.805	1287-10.4	08-09
IOIAE	121	111 755	.100	00 200	.521	313 307	.003	1207 10.1	09-10
19. D	WAY	NE COLL	INS (2006-1	0)		1,245		TOTAL
Year	GP	FG-FGA	Pct	3FG-FG/		FT-FTA	Pct	Pts-Avg	
06-07	32	106-197	.538	0-0	.000	62-107	.579	274-8.6	27. W
07-08	34	120-218	.550	0-0	.000	54-108	.500	294-8.6	Year
08-09	31	109-193	.565	0-0	.000	112-192	.583	330-10.6	46-50
09-10	29	128-212	.604	0-0	.000	91-160	.569	347-12.0	30 1
TOTAL	126	463-820	.565	0-0	.000	319-567	.563	1245-9.9	28. J
20 N	AIKE I	MCCOY (1960	1-63)			1,231		Year 59-60
20. IV Year	GP	FG-FGA	Pct	3FG-FG/	Δ Pct	FT-FTA	Pct	Pts-Avg	60-61
60-61	27	88-197	.446		_	33-61	.541	209-7.7	61-62
61-62	26	199-485	.410	_	_	70-122	.574	468-18.0	TOTAL
62-63	28	237-530	.447	_	_	80-132	.606	554-19.8	10.7.2
TOTAL	81	524-1212		_	_	183-315	.581	1231-15.2	28. D
			_		_				Year
) BLAND					1,199		52-56
Year	GP	FG-FGA	Pct	3FG-FG/		FT-FTA	Pct	Pts-Avg	30 11
96-97	29	48-100	.480	0-0	.000	22-37	.595	118-4.1	30. J
97-98	27	122-200	.610	0-2	.000	70-117	.598	314-11.6	Year
98-99 99-00	30 34	125-212 155-328	.590 .473	6-11 4-24	.545	81-124 116-159	.653 .730	337-11-2 430-12.6	88-89 89-90
TOTAL	120	450-840	.536	10-37	.167 .270	289-437	.661	1199-10.0	90-91
IOIAL	120	450-040	.550	10-57	.270	207-437	.001	1177-10.0	91-92
22. G	ENE S	STAGE (1	1955	-58)			1,192		TOTAL
Year	GP	FG-FGA	Pct	3FG-FG/	A Pct	FT-FTA	Pct	Pts-Avg	
55-56	26	155-353	.439	_	_	68-100	.680	378-14.5	31. R
56-57	26	158-375	.421	_	_	145-186	.779	461-17.7	Year
57-58	22	137-303	.452	_	_	79-103	.767	353-16.1	64-65
TOTAL	74	450-1031	.436	_	—	292-389	.751	1192-16.1	65-66
ח כר	IICT\	/ DADI/E	D /10	(F (0)			1 100		66-67
		/ PARKE	-	-		ET ETA	1,190		TOTAL
Year 65-66	GP 26	FG-FGA 140-254	Pct .551	3FG-FG/	4 PCT	FT-FTA	.650	Pts-Avg 343-13.2	
55-66 56-67	26 26	118-255	.463		_	63-97 53-75	.030 .726	289-12.6	
67-68	28		.527	_	_	130-162	.802	558-19.9	
TOTAL	80	472-915				246-334		1190-14 9	

		PREST(-	-	. D	FT FT4	1,156	D4 -
ar	GP	FG-FGA	Pct	3FG-FG/	\ Pct	FT-FTA	Pct	Pts-Avo
-86	28	117-253	.462	<u> </u>	406	57-70	.814	291-10.
87	31	96-239	.402	69-170	.406	70-78	.897	331-10.
88	31	81-200	.405	47-125	.376	56-60	.933	265-8.
89	31	82-219	.374	54-158	.342	51-61	.836	269-8.
AL	121	376-911	.413	170-453	.375	234-269	.870	1156-9.
		ANTIN		-	-		1,132	
ır	GP	FG-FGA	Pct	3FG-FG/		FT-FTA	Pct	Pts-Av
92	32	81-187	.433	0-1	.000	54-100	.540	216-6.
93	27	145-275	.527	0-0	.000	66-111	.595	356-13.
94	27	100-216	.463	0-0	.000	47-67	.701	247-9.
95	27	126-239	.527	0-0	.000	61-84	.726	313-11.
AL	113	452-917	.493	0-1	.000	228-362	.630	1132-10.
. J <i>l</i>	AMES	DEWS	(2006	5-10)			1,090	
ır	GP	FG-FGA	Pct	3FG-FG/	\ Pct	FT-FTA	Pct	Pts-Avg
-07	31	37-108	.343	16-58	.276	7-12	.583	97-3.
-08	34	121-283	.428	58-156	.372	49-54	.907	349-10.
09	32	94-239	.393	44-132	.333	31-41	.756	263-8.
10	33	147-328	.448	52-143	.364	35-47	.745	381-11.
AL	130	399-958	.417	170-489		122-154	.792	1090-8.
, W	/HITI	Y CAMI	PRFII	(1946	-50)		1,076	
• v Ir	GP	FG-FGA	Pct	3FG-FG/	•	FT-FTA	Pct	Pts-Av
50	ur	417	<u> </u>			134		107
J0		717				134		107
		COHEN	-	-			1,042	
ır_	GP	FG-FGA	Pct	3FG-FG/	\ Pct	FT-FTA	Pct	Pts-Avg
60	27	120-300	.400	_	_	99-152	.651	339-12.
		132-275	.480	_	_	62-95	.653	326-12.
61	27					105-143	.734	377-14.
61 62	26	136-329	.414					
61 62			.414	_	_	266-390	.682	1042-13.
61 <u>62</u> AL	26 80	136-329	.429	56)	_			1042-13.
61 62 AL 8. D	26 80	136-329 388-904	.429 1 952 -	-	— A Pct		.682	
61 62 AL B. D	26 80	136-329 388-904 MIANI (1	.429 1 952 -	-	— 1 Pct —	266-390	.682 1,042	1042-13.
61 62 AL B. D or 56	26 80 ICK N GP	136-329 388-904 AIANI (1 FG-FGA	.429 1952- Pct —	3FG-FG/	— 1 Pct —	266-390 FT-FTA	.682 1,042	1042-13.
61 62 AL 6. D 1r 56	26 80 ICK N GP	136-329 388-904 MIANI (1 FG-FGA 392	.429 1952- Pct —	3FG-FG/	_	266-390 FT-FTA	.682 1,042 Pct —	1042-13.
61 62 AL B. D or 56	26 80 ICK M GP —	136-329 388-904 MIANI (1 FG-FGA 392	.429 1 952 - Pct — T (19	3FG-FG/ — 88-92)	_	266-390 FT-FTA 258	.682 1,042 Pct — 1,038	1042-13. Pts-Avg 104
61 62 AL 8. D ar 56 . J	26 80 ICK M GP — ERON GP	136-329 388-904 MIANI (1 FG-FGA 392 ME SCOT FG-FGA	.429 1952- Pct T (19 Pct	3FG-FG/ — 88-92) 3FG-FG/	— \ Pct	266-390 FT-FTA 258 FT-FTA	.682 1,042 Pct 1,038 Pct	1042-13. Pts-Avg 104 Pts-Avg 55-3.
61 62 TAL TAL 56 56 1. JI ar 89 90	26 80 ICK N GP — ERON GP	136-329 388-904 MIANI (1 FG-FGA 392 ME SCOT FG-FGA 19-53	.429 1952- Pct T (19 Pct .358	3FG-FG/ 88-92) 3FG-FG/ 6-18		266-390 FT-FTA 258 FT-FTA 11-21	.682 1,042 Pct - 1,038 Pct .524	1042-13. Pts-Avg 104 Pts-Avg 55-3. 240-8.
61 62 AL B. D nr 56 . Ji nr 89 90	26 80 ICK N GP — ERON GP 17 27	136-329 388-904 MIANI (1 FG-FGA 392 ME SCOT FG-FGA 19-53 89-207	.429 Pct T (19 Pct .358 .430	3FG-FG/ 	.333 .306	266-390 FT-FTA 258 FT-FTA 11-21 43-65	.682 1,042 Pct - 1,038 Pct .524 .662	1042-13. Pts-Avy 104 Pts-Avy 55-3. 240-8. 372-13.
61 62 AL B. D ar 56 90 91 92	26 80 ICK N GP — ERON GP 17 27 28	136-329 388-904 MIANI (1 FG-FGA 392 ME SCOT FG-FGA 19-53 89-207 129-305	.429 1952- Pct T (19 Pct	3FG-FG/ 	.333 .306 .384	266-390 FT-FTA 258 FT-FTA 11-21 43-65 81-114	.682 1,042 Pct 1,038 Pct .524 .662 .711	1042-13. Pts-Avg 104
61 62 AL AL 56 56 90 91 92 AL	26 80 ICK N GP — ERON GP 17 27 28 32 104	136-329 388-904 MIANI (1 FG-FGA 392 ME SCOT FG-FGA 19-53 89-207 129-305 122-308 359-873	.429 1952- Pct T (19 Pct .358 .430 .423 .396 .411	3FG-FG/ 	.333 .306 .384 .338	266-390 FT-FTA 258 FT-FTA 11-21 43-65 81-114 100-142	.682 1,042 Pct 1,038 Pct .524 .662 .711 .704 .687	Pts-Avg 104 Pts-Avg 55-3. 240-8. 372-13. 371-11.
61 62 AL AL 56 56 56 89 90 91 92 AL	26 80 ICK N GP — ERON GP 17 27 28 32 104 ICK J	136-329 388-904 MIANI (1 FG-FGA 392 ME SCOT FG-FGA 19-53 89-207 129-305 122-308 359-873 ONES (1	.429 1952- Pct	3FG-FG/ 	.333 .306 .384 .338 .346	266-390 FT-FTA 258 FT-FTA 11-21 43-65 81-114 100-142 235-342	.682 1,042 Pct 1,038 Pct .524 .662 .711 .704 .687 1,029	1042-13. Pts-Avy 104 Pts-Avy 55-3. 240-8. 372-13. 371-11. 1038-10.
61 62 AL B. D ar 56 89 90 91 92 AL	26 80 ICK M GP — 17 27 28 32 104 ICK J GP	136-329 388-904 MIANI (1 FG-FGA 392 ME SCOT FG-FGA 19-53 89-207 129-305 122-308 359-873 ONES (1 FG-FGA	.429 952- Pct	3FG-FG/ 	.333 .306 .384 .338 .346	FT-FTA 258 FT-FTA 11-21 43-65 81-114 100-142 235-342 FT-FTA	.682 1,042 Pct 1,038 Pct .524 .662 .711 .704 .687 1,029 Pct	Pts-Ave 55-3. 240-8. 372-13. 371-11. 1038-10.
61 62 AL B. D ar 56 90 91 92 AL I. R	26 80 ICK M GP 	136-329 388-904 MIANI (1 FG-FGA 392 ME SCOT FG-FGA 19-53 89-207 129-305 122-308 359-873 ONES (1 FG-FGA 100-257	.429 1952- Pct	3FG-FG/ 	.333 .306 .384 .338 .346	FT-FTA 258 FT-FTA 11-21 43-65 81-114 100-142 235-342 FT-FTA 56-70	.682 1,042 Pct 1,038 Pct .524 .662 .711 .704 .687 1,029 Pct .800	1042-13. Pts-Avy 104 Pts-Avy 55-3. 240-8. 372-13. 371-11. 1038-10. Pts-Avy 256-9.
61 62 AL AL 56 56 56 89 90 91 92 AL	26 80 ICK M GP — 17 27 28 32 104 ICK J GP	136-329 388-904 MIANI (1 FG-FGA 392 ME SCOT FG-FGA 19-53 89-207 129-305 122-308 359-873 ONES (1 FG-FGA	.429 952- Pct	3FG-FG/ 	.333 .306 .384 .338 .346	FT-FTA 258 FT-FTA 11-21 43-65 81-114 100-142 235-342 FT-FTA	.682 1,042 Pct 1,038 Pct .524 .662 .711 .704 .687 1,029 Pct	Pts-Avg 104 Pts-Avg 55-3. 240-8. 372-13. 371-11.

All-Americans | NBA & ABA Drafts

DICK HICKOX, 1960

<u>YEAR</u>	GP	FG-FGA	FG%	FT-FTA	FT%	REB	RPG	PTS	PPG
1958-59	25	161-378	.426	131-162	.809	98	3.9	453	18.1
1959-60	27	219-460	.476	158-198	.798	100	3.7	596	22.1
<u>1960-61</u>	27	180-437	.412	120-152	.788	138	5.1	480	17.8
TOTALS	79	560-1275	.439	409-512	.799	336	4.3	1529	19.4

RICK BARRY, 1965

Consensus First Team

YEAR	GP	FG-FGA	FG%	FT-FTA	FT%	REB	RPG	PTS	PPG
1962-63	24	162-341	.475	131-158	.829	351	14.6	455	19.0
1963-64	27	314-572	.549	242-287	.843	448	16.6	870	32.1
<u>1964-65</u>	26	340-651	.522	292-341	.859	475	18.3	973	37.4
TOTALS	77	816-1564	522	665-786	846	1274	16.5	2298	29.8

DON CURNUTT, 1970

AP Second Team, UPI Second Team

YEAR	GP	FG-FGA	FG%	FT-FTA	FT%	REB	RPG	PTS	PPG
1967-68	28	268-559	.480	99-120	.825	64	2.3	635	22.7
1968-69	24	262-613	.428	138-170	.812	72	3.0	662	27.6
1969-70	25	283-644	.439	143-166	.861	54	2.2	709	28.4
TOTALS	77	813-1816	.448	380-456	.833	190	2.5	2006	26.1

TIM JAMES, 1999

AP Third Team, NABC Third Team

YEAR	GP	FG-FGA	FG%	3FG-3FGA	3FG%	FT-FTA	FT%	REB	RPG	PTS	PPG
1995-96	28	117-221	.529	2-6	.333	46-85	.541	151	5.4	282	10.1
1996-97	29	165-380	.434	2-8	.250	73-120	.608	196	6.8	405	14.0
1997-98	28	184-379	.485	4-17	.235	97-144	.674	263	9.4	469	16.8
<u> 1998-99</u>	30	215-451	.477	12-41	.293	115-165	.697	246	8.2	557	18.6
TOTALS	115	681-1431	.476	20-72	.278	331-514	.644	856	7.4	1713	14.9

UM PLAYERS SELECTED IN THE NBA DRAFT

<u>Player</u>	Team	Year	Rd-Overall pick
Dick Miani	New York Knickerbockers	1956	Knicks' 10th selection
Mike McCoy	Detroit Pistons	1963	3rd Round-21st overall
Rick Barry	San Francisco Warriors	1965	1st Round-2nd overall
Mike Wittman	St. Louis Hawks	1967	5th Round-49th overall
Rusty Parker	Atlanta Hawks	1968	5th Round-61st overall
Bill Soens	Philadelphia 76ers	1968	11th Round-145th overall
Don Curnutt	New York Knickerbockers	1970	10th Round-170th overall
Wayne Canady	Portland Trail Blazers	1970	15th Round-218th overall
Willie Allen	Baltimore Bullets	1971	4th Round-60th overall
Tito Horford	Milwaukee Bucks	1988	2nd Round-39th overall
Joe Wylie	Los Angeles Clippers	1991	2nd Round-38th overall
Constantin Popa	Los Angeles Clippers	1995	2nd Round-53rd overall
Tim James	Miami Heat	1999	1st Round-25th overall
John Salmons	San Antonio Spurs	2002	1st Round-26th overall
James Jones	Indiana Pacers	2003	2nd Round-49th overall
Guillermo Diaz	Los Angeles Clippers	2006	2nd Round-52nd overall
Jack McClinton	San Antonio Spurs	2009	2nd Round-51st overall
Dwayne Collins	Phoenix Suns	2010	2nd Round-60th overall

UM PLAYERS SELECTED IN THE ABA DRAFT

<u>Player</u>	Team	Year	Round	
Mike Wittman	Anaheim Amigos	1967	12th Round	
Bill Soens	New York Nets	1968	10th Round	
Rusty Parker	Oakland Oaks	1968	8th Round	
Don Curnutt	Indiana Pacers	1970	7th Round	
Willie Allen	Miami Floridians	1971	12th Round	

Conference Honor Roll

ACC

FIRST TEAM ALL-ACC

Jack McClinton 2007-08 2008-09 **Jack McClinton**

SECOND TEAM ALL-ACC

Guillermo Diaz 2004-05 Guillermo Diaz 2005-06

THIRD TEAM ALL-ACC

Robert Hite 2005-06 **Jack McClinton** 2006-07 Malcolm Grant 2010-11

HONORABLE MENTION ALL-ACC

Robert Hite 2004-05 Reggie Johnson 2010-11

ACC ALL-ROOKIE TEAM

Durand Scott 2009-10

ACC ALL-DEFENSIVE TEAM

Anthony King 2004-05

ACC ALL-ACADEMIC TEAM

Brian Asbury 2005-06 2005-06 Jimmy Graham **Adrian Thomas** 2005-06 Jimmy Graham 2006-07 **Jack McClinton** 2006-07 **Jack McClinton** 2007-08 Jack McClinton 2008-09 Antoine Allen 2009-10 2010-11 Erik Swoope Adrian Thomas 2010-11

ACC PLAYER OF THE WEEK

Robert Hite Dec. 13, 2004 Guillermo Diaz Jan. 10, 2005 **Jack McClinton** Dec. 4, 2006 Jack McClinton Dec. 17, 2007 Jack McClinton Feb. 9, 2009

ACC ROOKIE OF THE WEEK

Jan. 22, 2007 **Dwayne Collins Durand Scott** Nov. 16, 2009 **Durand Scott** Dec. 28, 2009 **Durand Scott** Jan. 11, 2010 **Durand Scott** Mar. 8, 2010

PRESEASON ALL-ACC TEAM

Jack McClinton 2008-09

BIG EAST

FIRST TEAM ALL-BIG EAST

Tim James 1997-98 Tim James 1998-99 Johnny Hemsley 1998-99

SECOND TEAM ALL-BIG EAST

Tim James 1996-97 Johnny Hemsley 1999-00 Darius Rice 2001-02 John Salmons 2001-02 **Darius Rice** 2003-04

THIRD TEAM ALL-BIG EAST

Constantin Popa 1992-93 **Constantin Popa** 1994-95 Mario Bland 1999-00 John Salmons 2000-01 James Jones 2001-02 **Darius Rice** 2002-03

HONORABLE MENTION ALL-BIG EAST

James Jones 2002-03

BIG EAST ALL-ROOKIE TEAM

Steven Edwards 1992-93 **Kevin Norris** 1994-95 1995-96 Tim James **Darius Rice** 2000-01 Guillermo Diaz 2003-04

BIG EAST PLAYER OF THE YEAR

Tim James 1998-99

BIG EAST COACH OF THE YEAR

Leonard Hamilton 1994-95 Leonard Hamilton 1998-99

BIG EAST MOST IMPROVED PLAYER

Johnny Hemsley 1998-99

SPORTSMANSHIP AWARD

John Salmons 2001-02

BIG EAST ALL-TOURNAMENT TEAM

Jerome Scott 1992 Tim James 1999 2002 Marcus Barnes

BIG EAST ACADEMIC ALL-STAR

1995-96

Nick Donovan

Brad Timpf 1995-96 Nick Donovan 1996-97 Nick Donovan 1997-98 Jerry Schlie 1998-99 Tarik El-Bassiouni 1999-00 James Jones 1999-00 Jerry Schlie 1999-00 Paulo Coelho 2000-01 James Jones 2000-01 Jerry Schlie 2000-01 James Jones 2001-02 Jerry Schlie 2001-02 2002-03 James Jones Danny Marakovits 2002-03

BIG EAST PLAYER OF THE WEEK

Jamal Johnson Dec. 20, 1993 Tim James Dec. 16, 1996 **Kevin Norris** Jan. 20, 1997 Tim James Nov. 24, 1997 Johnny Hemsley Jan. 5, 1998 Johnny Hemsley Dec. 21, 1998 Tim James Dec. 28, 1998 Jan. 4, 1999 Johnny Hemsley Tim James Feb. 8, 1999 Tim James Feb. 15, 1999 Johnny Hemsley Feb. 22, 1999 Mario Bland Mar. 5, 2000 John Salmons Mar. 4, 2001 John Salmons Dec. 23, 2001 John Salmons Dec. 31, 2001 **Darius Rice** Jan. 28, 2002 Jan. 27, 2003 **Darius Rice**

BIG EAST ROOKIE OF THE WEEK Jan. 24, 1993

Dec. 29, 2003

Robert Hite

Steven Edwards

Feb. 14, 1993 Steven Edwards Steven Edwards Feb. 28, 1993 **Kevin Norris** Jan. 16, 1995 Tim James Jan. 2, 1996 Tim James Jan. 9, 1996 Tim James Feb. 26, 1996 Tim James Mar. 3, 1996 **Marcus Barnes** Jan. 22, 2001 Feb. 19, 2001 **Darius Rice** Guillermo Diaz Dec. 8, 2003

Hurricane Lettermen

A—A—A—A		Clarke, Karron	2003-04	Gardner, Joe	1956-59	I—I—I—I	
Adams, Brandon	1988-92	Clemente, Denis	2005-07	Gardner, Michael	1991-94	Ibach, Ervin	1946-49
Adams, Garrius	2009-11	Cobb, Don	1947-49	Gay, Charles	1969-70	Ingemi, Mike	1947-48
Akpejiori, Raphael	2010-11	Coelho, João Paulo	1998-00,	Gee, Junior	1964-67	Isles, David	1994-95
Angelus, Charles	1945-46		2001-03	Gilbert, Lawrence	2006-07		
Alix, Lou	1961-62	Cohen, Julie	1959-62	Glenn, Darrell	1985-86	J—J—J—J	
Allen, Antoine	2009-10	Collins, Dwayne	2006-10	Glover, Landon	2006-08	James, Harvey	1945-46
Allen, Ken	1960-63	Contreras, Edward	1956-59	Godfrey, Ron	1958-61	James, Tim	1995-99
Allen, Willie	1968-71	Copeland, Keaton	2004-07	Gonzalez, Orlando	1999-01	Jennings, Vernon	1996-00
Alter, Foster	1930-31	Corcoran, John	1938-39	Gordon, Joe	2000-01	Johnson, Jamal	1993-94
Applegate, Bruce	1958-61	Courtney, Cliff	1927-28	Graham, Jimmy	2005-09	Johnson, Reggie	2009-11
Arterburn, Harold	1953-55	Crowe, Luke	1930-31	Grant, Malcolm	2009-11	Jones, DeQuan	2008-11
Asbury, Brian	2005-09	Curcio, Mike	1996-98	Green, Bob	1963-67	Jones, James	1999-03
Ashman, Rodger	1926-29	Curnutt, Don	1967-70	Green, Tom	1967-69	Jones, Rick	1964-67
				Grist, Joe	1949-51	Jupin, Gene	1941-42
B—B—B—B		D—D—D—D		Grob, Charles	1963-66		
Barker, Chuck	1994-96	Dampier, John	1963-65	Guimento, Chuck	1938-40	K—K—K—K	
Barnes, Lucas	1996-98	Davis, Jerry 1956-5	7, 1958-59			Kahn, Andy	1990-91
Barnes, Marcus	2000-02	Davis, Howard	1938-40	H—H—H—H		Kasulin, Al	1941-42
Barry, Rick	1962-65	Davis, Will	1992-97	Hagan, Arthur	1945-46	Keene, Howard	1950-53
Batemon, Glenn	2004-05	Dawson, Tim	1985-88	Hamilton, Gary	2002-06	Kees, James	1940-41
Bates, John 1963-64	l, 1965-67	Denton, Bob	1952-54	Hamilton, George	1938-39	Kessler, Larry	1962-63
Bazil, Alex	1940-41	Dews, James	2006-10	Hammond, Dod	1959-60	Kichefski, Robert	1954-55
Beckner, Wayne	1962-65	Diaz, Guillermo	2003-06	Hanley, Charles	1967-68	Kieserman, Jim	1991-92
Berghoff, Dick	1957-58	Djahue, Rodrigue	2000-04	Hansen, Louis 1928	-29,1930-31	King, Anthony 2003-	06, 2007-08
Berumen, Rafael	2001-03	Donovan, Nick	1995-99	Harden III, Leonard	2003-04	Kirk, Donnavan	2009-10
Bland, Mario	1996-00	Douglas, Bob	1941-42	Harris, Anthony	2003-07	Kisker, David	1970-71
Bleier, Ted	1927-29	Doyle, Keith	1945-46	Harris, Lionel	1970-71	Klein, Richard	1970-71
Boyle, Gene	1939-40	Dunn, Eddie	1938-39	Harvey, Tim	1985-87	Klima, Edward	1953-56
Brown, Eric	1985-89	Dunn, Mitchell	1994-95	Heffer, Larry	1961-62	Kojkowski, Stanley	1955-57
Brown, Rion	2010-11	Dusewicz, Adam	1991-94	Justin Heller	2010-11	Konel, Dave	1939-40
Buncum, Omari	2006-07			Hemsley, Johnny	1996-00	Krutulis, Joe	1939-42
Burdette, Marty	1955-58	E—E—E—E		Hickox, Dick	1958-61		
Burns, Dennis	1985-89	Edwards, Lou	1945-47	Hicks, Raymond	2004-08	L—L—L—L	
Burton, Trevor	1989-93	Edwards, Steven	1992-96	High, Tshombe	1993-94	Landis, Dave	1958-60
Butler, Lee	2004-06	El-Bassiouni, Tarik	1999-00	Hilbish, Tom	1938-41	Law, Rick	1969-71
Butts, Bernie	1962-64	Elliott, Doug	1989-91	Hill, Dan	1930-31	Lawrence, Anthony	1991-93
Byars-Dawson, Mike	1997-99	Evans, John 1928-2	9, 1930-31	Hite, Robert	2002-06	Lawrence, Bruce	1954-55
				Hoban, Gene	1954-56	Lawrence, Pat	1991-94
(—(—(F—F—F—F		Hocker, Thomas	1987-90	Lee, Harford	1940-41
Caldwell, Justin	1989-91	Ferrara, Tony	1947-50	Hoffman, Richard	1951-53	Leidy, Bob	1957-58
Cambell, Bob "Whitey"	1946-50	Fisher, Michael	1946-47	Holiber, Charles	1961-63	Lipchick, Pete	1945-46
Canaday, Wayne	1968-70	Focht, Dick	1950-51	Horford, Tito	1986-88	Logan, Reo	2000-01
Cantrell, Dennis	1967-70	Franklin, Alfred "Red"	1927-29	Houston, Kevin	1998-99	Logan, Samarr	1989-92
Carbonneau, Harold	1927-28	Fraser, Alex	1993-97	Howard, Lemuel	1986-87	Lutsky, Kal	1946-47
Carifeo, George	1940-42	Frazier, Steve 1992	2-96, 97-98	Howell, Douglas	1953-55	Lyons, Herman	1927-29
Carroll, Bob	1947-48	Friedman, Abe	1946-50	Hubbard, Lee	1970-71	,	
Carson, James	1952-55	Friedman, Mike	1955-56	Hughes, Bryan	1985-87	M—M—M—M	
Catha, Larry	1926-29	Frisby, William 2001-0	2, 2003-05	Hurd, Leroy	1999-01	MacDonald, Mackey	1948-51
Chadroff, Sy	1949-52			Hurdle, Lance	2007-09	Manuel, Todd	1997-98
Clark, Adam	1991-93	G—G—G—G		Hutslar, Mike	1967-70	Manushaw, Harry	1958-61
Clark, Clifton	1995-97	Gamble, Julian	2008-11			Marakovits, Danny	2000-03
	ı	-		I		, , ,	

Hurricane Lettermen

	,		
Marcus, Stewart	1963-66	Q—Q—Q—Q	
Mayhand, Antoine	2004-05	Quigtar, Ryan	2008-11
Masters, Tom	1966-69		
McClellan, William	1948-49	R—R—R—R	
McClinton, Jack	2006-09	Randon, Joseph	1988-92
McCormick, Torey	1993-97	Rice, Darius	2000-04
McCoy, Mike	1960-63	Rich, Steve	1993-96
McGowan, Cyrus	2008-10	Richardson, Mark	1985-89
McGuire, John	1926-28	Rios, Eddie	2007-09
McNulty, Joe	1946-48	Roberson, Terrell	1985-86
Mell, John	1945-46	Roberts, Oti	1999-00
Mercurio, Marion	1928-29	Rodgers, Dan	1965-68
Miani, Richard	1952-56	Rosa, Anthony	1992-96
Moore, Bruce	1987-89	Ross, Joe	1987-91
Morris, Edwin	1955-58	Ryan, Jack	1948-49
Morton, Jake	1988-93	Ryskamp, Kenneth	1954-55
Munley, Joe	1956-58		
Murray, Robert	1954-55	S—S—S—S	
Musante, Andy	1941-42	Salmons, John	1998-02
		Schayowitz, Willie	1951-54
NNN		· ·	99, 2000-02
Nass, Fabio	2006-08	Schneckenberg, Bob	1985-87
N'Diaye, Ismael	2002-03	Schneider, Jack	1949-52
Nebel, Norm	1957-59	Schuler, Harold	1946-47
Nicholas, Dave	1952-53	Schuyler, Charles	1947-48
Noblet, Mike	1985-87	Scott, Durand	2009-11
Norris, Kevin	1994-98	Scott, Jerome	1988-92
Noti, Charles	1966-68	Scott, Tom	1940-41
Nugent, Nick	1955-56	Shapiro, Bruce	1959-61
Nylin, Bob	1969-70	Shipe, Paul	1990-91
,,		Silvis, Richard	1951-52
0—0—0—0		Simmons, Michael	1998-99,
O'Brien, Jimmy	1926-27	Jillillolis, Michael	2000-03
Oesch, Harold	1938-39	Sistik, Phil	1945-46
Okpalobi, Brandon	2000-05	Skalaski, Charles	1945-46
O'Neil, Jack	1951-52	Snell, Willie	1943-40
Oram, Harold	1926-28	Snider, Martin	1970-71
O'Riordan, Kevin	1970-71	Soens, Bill	1966-68
Osbourne, John	1968-70	·	29, 1930-31
Osbourne, John	1900-70		-
P—P—P—P		Spagnolo, Bob	1969-71
	1001.04	•	60, 1961-63
Parker, Chris	1991-94	Stage, Gene	1955-58
Parker, Rusty	1965-68	Stanton, Bob	1926-28
Patrican, Don	1963-66	Stavreti, Carl	1960-63
Pearson, Lorenzo	1992-96	Stavreti, Chris	1959-62
Polnitz, Reggie	1987-89		56, 1957-58
Popa, Constantin	1991-95	Stevenson, Jerry	1967-69
Presto, Kevin	1985-89	Stratton, Jonathan	2004-08
Prieto, Ernest	1953-56	Strong, Donald	1970-71
		Surratt, Armondo	2002-04
		Swaby, Ochiel	1991-92
		Erik Swoope	2010-11

—T—T—T	1956-57	TEAM C	APTAINS
albot, Robert George nistlethwaite, Mark	1956-57	1926-27	Rodger Ashmar
·		1927-28	Rodger Ashmar
nomas, Adrian	2005-11	1928-29	Rodger Ashmar
mpf, Brad	1992-96	1939-40	Tom Hilbish
bin, John	1939-42	1940-41	Tom Hilbish
acy, Art	1939-40	1941-42	John Tobir
ıcker, Dick	1939-41	1941-42	Abe Friedmar
ıronis, Pete	1956-57	1940-49	Sy Chadrof
ler, Elton 1997-00	0, 2001-02		Mel Yanuck
		1952-53 1954-55	Harold Arterburr
—V—V—V			
olkman, Mike	1964-66	1955-56	Dick Mian
		1956-57	Gene Stage
/—W—W—W		1957-58	Marty Burdette
/aggoner, Jaime	1994-98	1958-59	Joe Gardne
/alker, Jermaine	1996-97	1959-60	Bruce Applegate
/ard, Hammie	1989-93	1960-61	Dick Hickox
/arren, Joel	1985-89	1961-62	Julie Coher
atson, Kaleaf	2001-02	1962-63	Kenny Aller
leinstein, Gerald	1946-50	1963-64	Wayne Beckner
/elch, Ron	1968-70	1964-65	Wayne Beckner
lestover, Brian	1970-71	1995-96	Steven Edwards
/ilkins, Eric	2002-06		Alex Frase
/illiams, Levertis	1987-89	1996-97	Alex Fraser
/imbley, Dwayne	1997-01	Torey	McCormick (Asst. Captain),
iseman, Charles	1997-98	ŀ	Kevin Norris (Asst. Captain)
/ittman, Mike	1964-67	2000-01	John Salmons
oods, Lee	1960-63		Dwayne Wimbley
rench, Roger	1949-52	2001-02	John Salmons
-	19 4 9-32 1988-91		James Jones, Elton Tyle
/ylie, Joe	1900-91	2002-03	Paulo Coelho
V V V			James Jones, Darius Rice
YYY			Mike Simmons
anuck, Mel	1950-53	2003-04	Rob Hite, Darius Rice
ounts, Austin	1928-29	2005-06	Guillermo Diaz
ovicsin, Anthony	1946-47		Anthony Harris, Rob Hite
			Anthony Kind
		2006-07	Anthony Harris
			Anthony Kind
		2007-08	Anthony King
			Jack McClintor
		2008-09	Jack McClinton
		2000 07	Jimmy Graham
		2009-10	Dwayne Collins
		2307 10	James Dews
		2010-11	Malcolm Grant
		2010 11	Durand Scot
			Dulaliu JUU

In the Polls

WEEK	AP POLL	UPI POLL
1959-60		
12/30/59	15th	
1/5/60	14th	
1/13/60	15th	
1/19/60	11th	_
1/27/60	11th	_
2/3/60	N/A	_
2/10/60	10th	_
2/16/60	10th (3 first place votes)	_
2/24/60	9th (2 first place votes)	
3/1/60	8th (7 first place votes)	
Final	10th	
1962-63		
12/27/62	HM	
1/2/63	HM	15th
1/9/63	HM	_
1/16/63		HM
1/23/63	HM	
1/30/63		18th
2/12/63	HM	iolli
2/12/63 2/26/93	HM	

1963-64		
12/24/63		HM
1/7/64	_	НМ
1964-65		
Preseason	HM	16th
12/23/64	_	HM
1/6/65	_	HM
1/20/65	_	T19th
2/3/65	_	HM
2/17/65	НМ	T19th
2/23/65	HM	17th
3/3/65	HM	HM
3/3/03	пи	нм
1967-68	ШМ	
2/28/68	НМ	_
1987-88 Preseason	ARV	ARV
1995-96		
12/11/95	ADV (2 ntc)	
12/11/95	ARV (2 pts)	ARV (1 pt)
1006.07		(. -9
1996-97		ADV/2 : :::
Preseason		ARV (3 pts-60th)
1/12/97		ARV (1 pt-Tied 49th)
1/19/97	ARV (19 pts-38th)	ARV (9 pts-41st)
1/26/97	ARV (32 pts-31st)	
2/4/97	ARV (4 pts-44th)	
2/10/97	ARV (18 pts-40th)	ARV (2 pts-43rd)
2/17/97	ARV (3 pts-Tied 47th)	
WEEK	AP POLL USA TO	DAY/ESPN POLL
1997-98		
11/24/97	ARV (27 pts-37th)	=
12/1/97	ARV (27 pts-37th) ARV (31 pts-36th)	ARV (9 pts-42nd)
12/8/97	ARV (60 pts-30th)	ARV (28 pts-29th)
12/15/97	ARV (78 pts-30th)	ARV (19 pts-33rd)
12/22/97	ARV (80 pts-31st)	ARV (18 pts-33rd)
12/29/97	ARV (19 pts-34th)	ARV (16 pts-32nd)
	ARV (38 pts-27th)	ARV (29 pts-29th)
	ARV (95 pts-26th)	
1/5/98 1/12/98 1/19/98	ARV (95 pts-26th)	ARV (41 pts-26th)
1/12/98 1/19/98	ARV (95 pts-26th) ARV (4 pts-43rd)	ARV (41 pts-26th) ARV (5 pts-39th)
1/12/98 1/19/98 1/26/98	ARV (95 pts-26th) ARV (4 pts-43rd)	ARV (41 pts-26th)
1/12/98 1/19/98 1/26/98 2/9/98	ARV (95 pts-26th) ARV (4 pts-43rd) — ARV (5 pts-41st)	ARV (41 pts-26th) ARV (5 pts-39th)
1/12/98 1/19/98 1/26/98	ARV (95 pts-26th) ARV (4 pts-43rd)	ARV (41 pts-26th) ARV (5 pts-39th)

WEEK	AP POLL USA	TODAY/ESPN POLL
1998-99		
Preseason	ARV (12 pts-44th)	ARV (9 pts-36th)
11/16/98	ARV (16 pts-35th)	No Poll
11/23/98	ARV (20 pts-34th)	
11/30/98	ARV (16 pts-36th)	
12/6/98	ARV (16 pts-43rd)	— — — — — — — — — — — — — — — — — — —
12/13/98	ARV (10 pts-48th)	ARV (1 pt-58th)
12/20/98	ARV (2 pts-54th)	
12/27/98 1/4/99	ARV (3 pts-52nd) ARV (25 pts-31st)	ARV (25 pts-27th)
1/11/99	ARV (47 pts-30th)	ARV (23 pts-27th) ARV (8 pts-35th)
1/18/99	25th (103 pts)	ARV (21 pts-27th)
1/25/99	23rd (307 pts)	25th (61 pts)
2/1/99	25th (156 pts)	ARV (42 pts-26th)
2/8/99	16th (581 pts)	21st (142 pts)
2/15/99	15th (824 pts)	16th (279 pts)
2/22/99	11th (1056 pts)	13th (382 pts)
3/1/99	9th (1230 pts)	10th (473 pts)
3/8/99	10th (1089 pts)	12th (444 pts)
Final	No Poll	T12th (296 pts)
1999-2000		
Preseason	25th (222 points)	24th (118 pts)
11/15/99	ARV (172 pts-26th)	No Poll
11/22/99	ARV (168 pts-26th)	24th (94 pts)
11/29/99	ARV (126 pts-26th)	25th (71 pts)
12/6/99	ARV (36 pts-31st)	ARV (14 pts-32nd)
12/13/99	ARV (15 pts-36th)	ARV (6 pts-35th)
12/20/99 12/27/99	ARV (5 pts-39th)	ARV (6 pts-38th) ARV (4 pts-42nd)
2/21/00	ARV (15 pts-29th)	ARV (4 pts-42llu) ARV (2 pts-T41st)
2/28/00	ARV (43 pts-26th)	ARV (2 pts-T40th)
3/6/00	23rd (185 pts)	ARV (34 pts-27th)
3/13/00	23rd (181 pts)	25th (39 pts)
Final	No Poll	20th (201 pts)
2000-01		
Preseason	ARV (2 pts-57th)	ARV (4 pts-55th)
11/20/00		ARV (18 pts-38th)
11/27/00	ARV (1 pt-T53rd)	ARV (9 pts-T42nd)
2001-02		
Preseason		ARV (16 pts-36th)
11/12/01	No Poll	ARV (13 pts-T36th)
11/19/01	ARV (1 pt-T50th)	ARV (10 pts-T39th)
11/26/01	ARV (3 pts-T49th)	ARV (10 pts-T37th)
12/3/01 12/10/01	ARV (6 pts-T45th)	ARV (12 pts-T37th) ARV (24 pts-T34th)
12/10/01	ARV (29 pts-T36th) ARV (153 pts-26th)	ARV (54 pts-26th)
12/17/01	24th (277 pts)	23rd (109 pts)
12/31/01	21st (471 pts)	21st (175 pts)
1/7/02	21st (378 pts)	20th (172 pts)
1/14/02	24th (265 pts)	20th (164 pts)
1/21/02	22nd (424 pts)	19th (209 pts)
1/28/02	15th (642 pts)	16th (275 pts)
2/4/02	12th (736 pts)	11th (344 pts)
2/11/02	13th (728 pts)	11th (419 pts)
2/18/02	17th (548 pts)	13th (348 pts)
2/25/02	22nd (308 pts)	18th (217 pts)
3/3/02	20th (427 pts)	16th (251 pts)
3/10/02 Final	21st (348 pts) No Poll	21st (189 pts) ARV (66 pts-27th)
ı IIIQI	110 1 011	7111 (00 ht2-51 (11)

2002-03

Preseason 11/25/02 12/2/02

EEK	AP POLL USAT	ODAY/ESPN POLL
04-05		
2/6/04	ARV (4 pts-T40th)	
2/13/04	ARV (3 pts-T38th)	_
2/20/04	ARV (3 pts-38th)	_
2/27/04	ARV (3 pts-T36th)	_
3/05	ARV (3 pts-T36th)	_
10/05	ARV (9 pts-38th)	_
17/05	ARV (30 pts-29th)	_
24/05	ARV (1 pt-48th)	_
7/05	ARV (1 pt-T46th)	_
14/05	ARV (6 pts-40th)	-
05-06		
eseason	ARV (16 pts-T38)	ARV (6 pts-41)
/21/05	ARV (9 pts-41)	
/28/05	ARV (2 pts-52)	
16/06	ARV (3 pts-T44)	ARV (4 pts-T36)
23/06	ARV (1 pt-T46)	ARV (2 pts-T41)
30/06	_	ARV (5 pts-T36)
6/06	ARV (3 pts-44)	ARV (9 pts-T31)
07-08		
/26/07	ARV (68 pts-31)	ARV (28 pts-33)
2/3/07	ARV (102 pts-27)	ARV (22 pts-32)
/10/07	ARV (133 pts-26)	ARV (35 pts-26)
/17/07	22nd (274 pts)	22nd (98 pts)
/24/07	19th (443 pts)	19th (188 pts)
2/31/07	ARV (59 pts-27)	ARV (46 pts-26)
7/08	25th (85 pts)	ARV (21pts-27)
14/08	21st (286 pts)	24th (84 pts)
21/08	ARV (15 pts-35)	ARV (2 pts-T41)
28/08	ARV (7 pts-43)	ARV (8 pts-37)
4/08		ARV (3 pts-T38)
25/08	ARV (62 pts-26)	ARV (8 pts-T31)
3/08	ARV (13 pts-32)	ADV /2+- 27\
nal	No Poll	ARV (3 pts-37)
008-09	17th (570 pts)	16+h (722+-)
eseason /17/08	17th (570 pts) 17th (591 pts)	16th (233 pts)
/17/08 /24/08		16th (238 pts) 21st (146 pts)
/24/08 2/1/08	22nd (272 pts) 21st (309 pts)	21st (146 pts) 22nd (158 pts)
2/8/08	ARV (63 pts-29th)	25th (69 pts)
2/15/08	ARV (64 pts-27th)	ARV (48 pts-27th)
2/22/08	ARV (64 pts-27th) ARV (6 pts-40th)	ARV (40 pts-Z7 til) ARV (10 pts-T33rd)
2/29/08	ARV (6 pts-40th)	/iii (10 pts 1551u)
5/09	ARV (8 pts-45th)	
12/09	ARV (25 pts-31st)	ARV (4 pts-41st)
19/09	ARV (8 pts-T38th)	ARV (2 pts-T38th)
9/09	ARV (7 pts-T35th)	
16/09	ARV (2 pts-39th)	ARV (2 pts-37th)
09-10		
/23/09	ARV (24 pts-40th)	ARV (16 pts-35th)
/30/09	ARV (77 pts-30th)	ARV (47 pts-30th)
2/7/09	ARV (46 pts-32nd)	
/14/09	ARV (40 pts-33rd)	
/21/09	ARV (50 pts-32nd)	ARV (3 pts-T47th)
/28/09	ARV (60 pts-31st)	
4/10	ARV (70 pts-31st)	
11/10	23rd (189 pts)	ARV (8 pts-35th)

1/17/87	Kansas 82, Miami 47	NBC
2/7/87	Navy 78, Miami 62	CBS
2/26/87	Florida State 108, Miami 84	ESPN
<u>1987-88</u>		
11/27/87	Michigan 109, Miami 76	ESPN
1/2/88	Georgetown 82, Miami 78	USA
2/15/88	Florida 83, Miami 73	USA
2/27/88	DePaul 101, Miami 82	NBC
3/8/88	Dayton 90, Miami 89	USA
1988-89		
1/12/89 1989-90	Miami 87, Kansas 86	ESPN
12/19/89 1991-92	Arizona 83, Miami 53	ESPN
1/29/92	Pittsburgh 82, Miami 52	ESPN
2/12/92	Providence 73, Miami 51	ESPN
1992-93		
1/6/93	Pittsburgh 85, Miami 78	ESPN
2/10/93	Miami 75, Boston College 71	ESPN
1993-94		
1/12/94	Pittsburgh 83, Miami 55	ESPN
1/26/94	Seton Hall 77, Miami 48	ESPN
2/16/94	Boston College 79, Miami 63	ESPN
1994-95	<i>3</i> ,	
1/11/95	Miami 82, St. John's 79	ESPN
2/22/95	Miami 61, Seton Hall 57	ESPN
3/15/95	Penn State 62, Miami 56	ESPN
1995-96		
2/14/96	Providence 77, Miami 54	ESPN
2/20/96	Miami 96, St. John's 91 (20T)	ESPN2
2/28/96	Miami 71, Notre Dame 59	ESPN
3/6/96	Miami 77, Rutgers 67	ESPN2
3/7/96	Georgetown 92, Miami 62	ESPN2
1996-97		
2/2/97	Rutgers 60, Miami 59	ESPN
2/5/97	Miami 78, Pittsburgh 63	ESPN
2/10/97	Miami 61, Seton Hall 51	ESPN2
3/5/97	Miami 76, St. John's 68 (OT)	ESPN2
	Miailii 70, 3t. Julii 300 (01)	231 112
3/6/97	Georgetown 63, Miami 59	ESPN2
3/6/97 1997-98	Georgetown 63, Miami 59	
	Georgetown 63, Miami 59 Miami 78, Seton Hall 65	ESPN2 ESPN
<u>1997-98</u>	Georgetown 63, Miami 59 Miami 78, Seton Hall 65 Syracuse 72, Miami 63	ESPN2
1997-98 12/31/97	Georgetown 63, Miami 59 Miami 78, Seton Hall 65	ESPN2 ESPN
1997-98 12/31/97 2/10/98	Georgetown 63, Miami 59 Miami 78, Seton Hall 65 Syracuse 72, Miami 63	ESPN2 ESPN ESPN2
1997-98 12/31/97 2/10/98 2/18/98 3/4/98 3/13/98	Miami 78, Seton Hall 65 Syracuse 72, Miami 63 Providence 59, Miami 57	ESPN2 ESPN ESPN2 ESPN
1997-98 12/31/97 2/10/98 2/18/98 3/4/98 3/13/98 1998-99	Miami 78, Seton Hall 65 Syracuse 72, Miami 63 Providence 59, Miami 57 Georgetown 62, Miami 56 UCLA 65, Miami 62	ESPN2 ESPN ESPN2 ESPN ESPN
1997-98 12/31/97 2/10/98 2/18/98 3/4/98 3/13/98	Georgetown 63, Miami 59 Miami 78, Seton Hall 65 Syracuse 72, Miami 63 Providence 59, Miami 57 Georgetown 62, Miami 56 UCLA 65, Miami 62 Kentucky 74, Miami 65	ESPN2 ESPN ESPN2 ESPN ESPN
1997-98 12/31/97 2/10/98 2/18/98 3/4/98 3/13/98 1998-99	Georgetown 63, Miami 59 Miami 78, Seton Hall 65 Syracuse 72, Miami 63 Providence 59, Miami 57 Georgetown 62, Miami 56 UCLA 65, Miami 62 Kentucky 74, Miami 65 Miami 74, Rutgers 62	ESPN2 ESPN ESPN2 ESPN ESPN CBS
1997-98 12/31/97 2/10/98 2/18/98 3/4/98 3/13/98 1998-99 12/5/98	Georgetown 63, Miami 59 Miami 78, Seton Hall 65 Syracuse 72, Miami 63 Providence 59, Miami 57 Georgetown 62, Miami 56 UCLA 65, Miami 62 Kentucky 74, Miami 65 Miami 74, Rutgers 62 Connecticut 70, Miami 68 (OT)	ESPN2 ESPN ESPN ESPN ESPN CBS
1997-98 12/31/97 2/10/98 2/18/98 3/4/98 3/13/98 1998-99 12/5/98 1/13/99	Georgetown 63, Miami 59 Miami 78, Seton Hall 65 Syracuse 72, Miami 63 Providence 59, Miami 57 Georgetown 62, Miami 56 UCLA 65, Miami 62 Kentucky 74, Miami 65 Miami 74, Rutgers 62	ESPN2 ESPN ESPN ESPN CBS CBS CBS ESPN2
1997-98 12/31/97 2/10/98 2/18/98 3/4/98 3/13/98 1998-99 12/5/98 1/13/99 1/20/99	Georgetown 63, Miami 59 Miami 78, Seton Hall 65 Syracuse 72, Miami 63 Providence 59, Miami 57 Georgetown 62, Miami 56 UCLA 65, Miami 62 Kentucky 74, Miami 65 Miami 74, Rutgers 62 Connecticut 70, Miami 68 (OT)	ESPN2 ESPN ESPN ESPN CBS CBS ESPN2 ESPN2 ESPN2
1997-98 12/31/97 2/10/98 2/18/98 3/4/98 3/13/98 1998-99 12/5/98 1/13/99 1/20/99 2/3/99	Georgetown 63, Miami 59 Miami 78, Seton Hall 65 Syracuse 72, Miami 63 Providence 59, Miami 57 Georgetown 62, Miami 56 UCLA 65, Miami 62 Kentucky 74, Miami 65 Miami 74, Rutgers 62 Connecticut 70, Miami 68 (OT) Miami 73, St. John's 70	ESPN2 ESPN ESPN ESPN CBS CBS ESPN2 ESPN ESPN
1997-98 12/31/97 2/10/98 2/18/98 3/4/98 3/13/98 1998-99 12/5/98 1/13/99 1/20/99 2/3/99 2/8/99	Georgetown 63, Miami 59 Miami 78, Seton Hall 65 Syracuse 72, Miami 63 Providence 59, Miami 57 Georgetown 62, Miami 56 UCLA 65, Miami 62 Kentucky 74, Miami 65 Miami 74, Rutgers 62 Connecticut 70, Miami 68 (OT) Miami 73, St. John's 70 Miami 76, Syracuse 63	ESPN2 ESPN ESPN ESPN CBS CBS ESPN2 ESPN ESPN ESPN ESPN ESPN ESPN ESPN ESPN
1997-98 12/31/97 2/10/98 2/18/98 3/4/98 3/13/98 1998-99 12/5/98 1/13/99 1/20/99 2/3/99 2/8/99 2/20/99 3/4/99	Miami 78, Seton Hall 65 Syracuse 72, Miami 63 Providence 59, Miami 57 Georgetown 62, Miami 56 UCLA 65, Miami 62 Kentucky 74, Miami 65 Miami 74, Rutgers 62 Connecticut 70, Miami 68 (OT) Miami 73, St. John's 70 Miami 76, Syracuse 63 Miami 73, Connecticut 71 Miami 65, Georgetown 54	ESPN2 ESPN ESPN CBS CBS ESPN2 ESPN ESPN ESPN CBS ESPN2 ESPN ESPN ESPN CBS
1997-98 12/31/97 2/10/98 2/18/98 3/4/98 3/13/98 1998-99 12/5/98 1/13/99 1/20/99 2/3/99 2/8/99 2/20/99	Miami 78, Seton Hall 65 Syracuse 72, Miami 63 Providence 59, Miami 57 Georgetown 62, Miami 56 UCLA 65, Miami 62 Kentucky 74, Miami 65 Miami 74, Rutgers 62 Connecticut 70, Miami 68 (OT) Miami 73, St. John's 70 Miami 76, Syracuse 63 Miami 73, Connecticut 71	ESPN2 ESPN ESPN ESPN CBS CBS ESPN2 ESPN ESPN ESPN ESPN ESPN ESPN ESPN ESPN

1985-86 1/18/86

2/22/86

1/17/87

1986-87

Arizona 81, Miami 74 (OT)

Notre Dame 126, Miami 73

Kansas 82, Miami 47

Network Television Broadcasts

CBS

ESPN

NBC

1999-2000	1	
12/18/99	North Carolina 78, Miami 68	ESPN
		ESPN
1/17/00	Miami 67, Villanova 66	
1/29/00 2/7/00	Kentucky 60, Miami 57 Miami 77, Georgetown 55	CBS
		ESPN ABC
2/19/00	Miami 63, Connecticut 57	
2/26/00	Miami 55, Notre Dame 52	ESPN
3/5/00	Miami 74, St. John's 70 (OT)	CBS
3/9/00	Miami 61, Notre Dame 58	ESPN2
3/10/00	St. John's 58, Miami 57	ESPN
3/17/00	Miami 75, Arkansas 71	CBS
3/19/00	Miami 75, Ohio State 62	CBS
3/24/00 2000-01	Tulsa 80, Miami 71	CBS
12/4/00	North Carolina 67, Miami 45	ESPN2
1/22/01	St. John's 67, Miami 63 (OT)	ESPN
2/1/01	Miami 72, Seton Hall 66	ESPN2
2/10/01	St. John's 85, Miami 79 (OT)	ABC
2/13/01	Miami 68, Syracuse 57	ESPN2
2/17/01	Miami 80, Villanova 62	ESPN
2/24/01	Connecticut 60, Miami 53	ABC
3/7/01	Pittsburgh 78, Miami 69	ESPN
2001-02	1 105 Daigii 70, Milailii 07	וו וכם
1/8/02	St. John's 71, Miami 60	ESPN2
2/10/02	Boston College 76, Miami 63	ABC
2/26/02	Miami 81, Providence 65	ESPN2
3/7/02	Miami 84, Georgetown 76 (OT)	ESPN
3/8/02	Pittsburgh 76, Miami 71	ESPN
3/14/02	Missouri 93, Miami 80	CBS
2002-03	·····	
1/4/03	Miami 64, North Carolina 61 (OT)	ESPN
1/20/03	Miami 77, Connecticut 76	ESPN
1/26/03	Syracuse 54, Miami 49	CBS
2/22/03	Georgetown 74, Miami 72	ESPN
3/8/03	St. John's 76, Miami 73	ESPN
3/12/03	Seton Hall 67, Miami 52	ESPN
2003-04		
1/7/04	North Carolina 89, Miami 64	ESPN
2004-05		
1/19/05	Duke 92, Miami 83	ESPN
3/3/05	Duke 83, Miami 59	ESPN
2005-06		
11/29/05	Michigan 75, Miami 53	ESPN2
1/14/06	Miami 81, North Carolina 70	ESPN2
1/24/06	Virginia 71, Miami 51	ESPNU
2/8/06	NC State 86, Miami 77 (20T)	ESPNU
2/22/06	Miami 70, Virginia Tech 59	ESPNU
3/10/06	Duke 80, Miami 76	ESPN2
3/15/06	Miami 62, Oklahoma State 59	ESPNU
3/22/06	Michigan 71, Miami 65	ESPNU
2006-07		
11/28/06	Northwestern 61, Miami 59	ESPN2
12/23/06	Louisville 82, Miami 59	ESPN
1/6/07	Wake Forest 79, Miami 78	ESPNU
1/31/07	North Carolina 105, Miami 64	ESPN
2/3/07	Virginia 81, Miami 70	ESPNU
2/7/07	Boston College 75, Miami 68	ESPNU

2007-08		
11/15/07	Miami 85, Marist 61	ESPNU
11/16/07	Miami 69, VCU 63	ESPNU
11/18/07	Miami 64, Providence 58	ESPN2
12/2/07	Miami 66, St. John's 47	FSN
2/2/08	Duke 88, Miami 73	ABC
3/5/08	Miami 74, Boston College 61	ESPNU
3/14/08	Virginia Tech 63, Miami 49	ESPN2
3/21/08	Miami 78, St. Mary's 64	CBS
3/23/08	Texas 75, Miami 72	CBS
2008-09		
12/2/08	Ohio State 73, Miami 68	ESPN
12/6/08	Miami 73, Kentucky 67	ESPN
12/21/08	Clemson 91, Miami 72	FSN
12/27/08	Miami 70, St. John's 56	ESPNU
1/10/09	Miami 77, Boston College 71	ESPNU
1/17/09	North Carolina 82, Miami 65	ESPN
1/25/09	Virginia Tech 88, Miami 83 (OT)	FSN
1/27/09	NC State 84, Miami 81 (OT)	ESPNU
2/4/09	Miami 79, Wake Forest 52	ESPN2
2/15/09	North Carolina 69, Miami 65	FSN
2/18/09	Florida State 80, Miami 67	ESPNU
3/18/09	Miami 78, Providence 66	ESPN2
3/20/09	Florida 74, Miami 60	ESPNU
2009-10		
11/22/09	Miami 85, South Carolina 70	ESPN2
12/2/09	Miami 63, Minnesota 58	ESPNU
12/6/09	Boston College 61, Miami 60	FSN
1/9/10	Miami 67, Wake Forest 66	ESPNU
1/16/10	Virginia 75, Miami 57	ESPNU
1/26/10	Maryland 81, Miami 59	ESPNU
2/2/10	Wake Forest 62, Miami 53	ESPN2
2/6/10	Florida State 71, Miami 65	ESPNU
2/17/10	Duke 81, Miami 74	ESPN
3/6/10	Florida State 61, Miami 60	ESPN2
3/12/10	Miami 70, Virginia Tech 65	ESPN2
3/13/10	Duke 77, Miami 74	ESPN
2010-11	Manualia 72 Minui 60	ECDV
11/14/10	Memphis 72, Miami 68	ESPN
12/18/10	UCF 84, Miami 78	FSN
1/2/11	Duke 74, Miami 63	FSN
1/8/11	Clemson 79, Miami 72	ESPNU
1/15/11	Miami 72, Boston College 71	ESPNU
1/26/11	North Carolina 74, Miami 71	ESPN2
1/30/11	Virginia Tech 72, Miami 68	FSN
2/3/11	Miami 59, Georgia Tech 57	ESPN2
2/13/11	Duke 81, Miami 71	FSN
2/20/11	Clemson 63, Miami 59	ESPNU
3/2/11	Miami 80, Maryland 66	ESPNU
3/11/11	North Carolina 61, Miami 59	ESPN2

MIAMI'S ALL-TI	ME TV RECORD
ABC	1-4
CBS	6-10
NBC	0-2
ESPN	17-35
ESPN2	17-13
ESPNU	11-14
USA	0-3
FSN	1-8
Total	49-81 (.377)

ARV (1 pt-T57th)
ARV (3 pts-50th)
ARV (4 pts-T41st)

Miami vs. Ranked Opponents

1962-6-65	1960-61				1992-93			
12/12/16 Duke (\$2 UP)	1/30/61	Louisville (#7 AP)	W	71-69				65-56
1996-65							W	80-69
1211/1216 St.John's (pf 10 Apr 18 July) L 79-77 1213/93 Pritibutuph (p2 Apr) L 8-78 1213/95 St. John's (p2 Apr) L 8-78 St. John's (p2 Apr) L 7-86 St. John's (p2 Apr)		Duke (#2 UPI)	W	71-69			L	
1995-66 1995							L	
1965-66 1993-94 1993								
129966		Miami (Ohio) (#20 UPI)	W	100-85			7.7	
1966-67		(C. F /#11 HDI)		105.00		Seton Hall (#14 AP)	L	85-/3
12/28/66		at San Francisco (#11 UPI)	L	105-89		at Curacusa (#21 AD #10 HCAT)		01 53
27.576		Western Kentusky (#17 HDI)	1	04.90			=	
272756 272796 2							L I	
1967-68 1994-970 106-64 1994-970 127-69 127-6							l l	
2715/68		dt 5t. 301113 (#17 011)	_	27 70			Ī	
1969-70		at Houston (#1 AP)	i	106-64		Syrucuse (#117#)	-	71 02
12/12/69 at UCLA (#2 AP) L 127-69 17/795 at Georgetown (#2 A AP) L 127-69 17/1070 at Jacksonville (#7 AP) L 121-87 17/295 at Houston (#13 AP) L 121-87 17/295 at Josconville (#7 AP) L 121-87 17/295 at Josconville (#7 AP) L 121-87 17/295 at Josconville (#7 AP) L 108-87 17/295 at Josconville (#7 AP) L 108-87 17/295 at Josconville (#7 AP) L 108-87 17/295 at Josconville (#7 AP) L 127-87 17/295 at Josconville (#7 AP) L 128-82 17/295 at Josconville (#7 AP) L 128-92 17/295 at Josconville (#7		(, m.)	_			Syracuse (#19 AP, #19 USAT)	L	83-65
12/30/69 Ohio University (#5 AP) L 99-74 12/39/5 at Syracuse (#13 AP) L 92-62 12/39/5 at Syracuse (#13 AP) L 12-82 12/39/5 at Syracuse (#13 AP) L 12-82 12/39/5 at Syracuse (#13 AP) L 12-82 12/39/5 at Syracuse (#13 AP) L 12-83 12/39/5 at Connecticut (#4 AP #5 USAT) L 25-53 12/39/5 at Connecticut (#4 AP #5 USAT) L 27-63 12/39/5 at Valianova (#16 AP, #18 USAT) L 27-63 12/39/5 at Valianova (#16 AP, #18 USAT) L 27-63 12/39/5 at Valianova (#16 AP, #18 USAT) L 27-63 12/39/5 at Valianova (#16 AP, #18 USAT) L 27-63 12/39/5 at Valianova (#16 AP, #18 USAT) L 27-63 12/39/5 at Valianova (#16 AP, #18 USAT) L 27-63 12/39/5 at Valianova (#16 AP, #18 USAT) L 27-63 12/39/5 at Valianova (#16 AP, #18 USAT) L 27-63 12/39/5 at Valianova (#16 AP, #18 USAT) L 27-63 12/39/5 at Valianova (#16 AP, #18 USAT) L 27-63 12/39/6 at Valianova (#16 AP, #18 USAT) L 27-63 12/39/6 at Valianova (#16 AP, #18 USAT) L 27-63 12/39/6 at Valianova (#17 AP, #17 USAT) W 75-63 12/39/6 at Valianova (#17 AP, #17 USAT) W 75-63 12/39/6 at Valianova (#17 AP, #17 USAT) L 27-53 12/39/6 at Valianova (#17 AP, #17 USAT) L 27-63 12/39/6 at Valianova (#18 AP, #19 USAT) L 27-63 12/39/6 at Valianova (#18 AP, #19 USAT) L 27-63 12/39/6 at Valianova (#18 AP, #19 USAT) L 27-63 12/39/6 at Valianova (#18 AP, #19 USAT) L 27-63 12/39/6 at Valianova (#18 AP, #19 USAT) L 27-63 12/39/6 at Valianova (#18 AP, #19 USAT) L 27-63 12/39/6 at Valianova (#18 AP, #19 USAT) L 27-63 12/39/6 at Valianova (#18 AP, #19 USAT) L 27-63 12/39/6 at Valianova (#18 AP, #19 USAT) L 27-63 12/39/6 at Valianova (#18 AP, #19 USAT) L 27-63 12/39/6 at Valianova (#18 AP, #19 USAT) L 27-63 12/39/6 at Valianova (#18 AP, #19 USAT) L 27-63 12/39/6 at Valianova (#18 AP, #19 USAT) L 27-63 12/39/6 at Valianova (#18 AP, #19	12/12/69	at UCLA (#2 AP)	L	127-69			L	71-64
21/47/0	12/30/69		L	99-74	1/25/95		L	92-62
172787	1/10/70	at Jacksonville (#7 AP)	L	121-87	1/28/95	at Syracuse (#6 AP, #6 USAT)	L	76-51
3/470	2/14/70	` ,	L	118-98			L	82-57
1970-71							W	67-61
1987-86		Jacksonville (#6 AP)	L	108-97		, , ,	L	
1985-96 1985								
1985-86						vs. Georgetown (#24 AP)	L	69-58
2179/86		Jacksonville (#9 AP)	L	94-75		ACH (#2 AD #2 HCAT)		70.60
126-73 173-52 1		-+ D. J (#2 AD)	1	104.03				
1986-87								
12/6/86		Notice Dame (# 14 AP)	L	120-73			L I	
11/17/87 at Kansas (#20 AP) L 82-47 2/10/96 at Syracuse (#18 AP, #16 USAT) L 72-51 2/12/187 at Florida (#18 AP) L 99-60 2/10/96 as Syracuse (#18 AP, #16 USAT) L 62-58 3/13/96 vs. Georgetown (#6 AP, #6 USAT) L 92-62 1987-88 11/12/187 vs. Michigan (#9 AP) L 109-76 12/13/0/87 vs. Purdue (#11 AP) L 110-82 12/19/97 at Boston College (#25 AP, #25 USAT) L 65-62 12/188 Georgetown (#18 AP) L 107-69 12/10/98 at Ouke (#1 AP) L 107-69 12/10/98 at Ouke (#1 AP) L 117-102 10/98 12/10/98 at Georgetown (#5 AP) L 117-102 10/98 12/10/98 at Georgetown (#5 AP) L 116-91 10/98 12/10/98 at Georgetown (#5 AP) L 106-91 12/10/98 at Georgetown (#5 AP) L 106-91 12/10/98 at Arizona (#20 AP) L 83-53 13/13/98 vs. UCLA (#19 AP, #20 USAT) L 72-63 12/19/99 at Connecticut (#5 AP, #3 USAT) L 72-63 13/13/92 vs. Georgetown (#6 AP) L 67-55 13/19/90 vs. Georgetown (#6 AP, #6 USAT) L 67-55 13/19/90 vs. Georgetown (#18 AP) L 77-64 13/19/90 vs. St. John's (#10 AP, #9 USAT) L 67-55 13/19/90 vs. Georgetown (#18 AP, #10 USAT) L 67-55 13/19/90 vs. Georgetown (#18 AP, #10 USAT) L 67-55 13/19/90 vs. Georgetown (#18 AP, #10 USAT) L 67-55 13/19/90 vs. Georgetown (#18 AP, #10 USAT) L 67-55 13/19/90 vs. Georgetown (#18 AP, #10 USAT) L 67-55 13/19/90 vs. Georgetown (#18 AP, #10 USAT) L 67-55 13/19/90 vs. Georgetown (#18 AP, #10 USAT) L 67-55 13/19/90 vs. Georgetown (#18 AP, #10 USAT) L 67-55 13/19/90 vs. Georgetown (#18 AP, #10 USAT) L 67-55 13/19/90 vs. Georgetown (#20 AP) L 67-55 13/19/90 vs. St. John's (#10 AP, #10 USAT) L 67-55 13/19/90 vs. Georgetown (#21 AP) L 67-55 13/19/90 vs. Georgetown (#21 AP) L 67-55 13/19/90 vs. Georgetown (#21 AP) L 67-55 13/19/90 vs. St. John's (#19 AP, #10 USAT) L 67-55 13/19/90 vs. Georgetown (#21 AP) L 67-55 13/19/90 vs.		at North Carolina (#1 AP)	I	127_77			L I	
1/21/87 at Florida (#18 AP) L 99-60 2/10/96 Boston College (#22 AP, #21 USAT) L 62-58 3/7/96 vs. Georgetown (#6 AP, #6 USAT) L 92-62 1/21/978 vs. Michigan (#9 AP) L 109-76 1/21/30/87 vs. Purdue (#11 AP) L 10-82 1/21/98 at Duke (#11 AP) L 10-82 1/21/98 at Duke (#9 AP) L 107-69 1/21/98 at Georgetown (#8 AP) L 107-69 1/21/79 at Villanova (#8 AP, #1 USAT) W 61-59 1/21/79 at Villanova (#8 AP, #1 USAT) W 61-59 1/21/79 at Villanova (#8 AP, #1 USAT) W 61-59 1/21/79 at Villanova (#8 AP, #1 USAT) W 61-59 1/21/79 at Villanova (#8 AP, #1 USAT) W 61-59 1/21/79 at Villanova (#8 AP, #1 USAT) W 61-59 1/21/79 at Villanova (#8 AP, #1 USAT) U 69-61 1/21/79 at Vil		, ,					l l	
3/5/87			Ī		I		Ī	
1986-97			Ĺ				Ĺ	92-62
11/27/87	1987-88	,				, , , , , , , , , , , , , , , , , , ,		
1/2/88 Georgetown (#18 AP) L 82-78 L 107-69 1/6/88 at Duke (#9 AP) L 107-69 1/2/9/88 Brigham Young (#8 AP) L 99-86 1/2/10/88 Duke (#1 AP) L 117-102 1/2/9/89 At Georgetown (#5 AP) L 117-102 L 117-102 1/1/9/89 At Georgetown (#5 AP) L 112-79 1/1/9/89 At Georgetown (#5 AP) L 112-79 1/1/9/88 at Syracuse (#15 AP, #15 USAT) L 98-84 1/1/9/89 At Massa (#12 AP) L 106-91 2/1/9/88 at Syracuse (#15 AP, #15 USAT) L 98-84 1/1/9/98 at Arizona (#20 AP) L 106-91 2/1/9/89 at North Garolina (#25 AP) L 87-74 1/9/99 at North Garolina (#25 AP) L 87-74 1/9/99 3/1/9/99 at DePaul (#25 AP) L 87-74 1/6/99 St. John's (#10 AP, #19 USAT) L 70-66 1/2/99 at DePaul (#25 AP) L 85-67 1/2/99 at Stonhall (#18 AP) L 64-52 1/2/99 at Syracuse (#20 AP) L 87-54 1/2/99 at Syracuse (#20 AP) L 87-54 1/2/99 at Syracuse (#3 AP, #3 USAT) L 70-66 1/2/99	11/27/87		L	109-76			W	67-63
1/6/88	12/30/87		L	110-82		at Boston College (#25 AP, #25 USAT)	L	65-62
2/9/88	1/2/88	3 • • •	L			at Villanova (#8 AP, #7 USAT)	W	61-59
1988-89			L					
12/10/88		Brigham Young (#8 AP)	L	99-86				
1/7/89 at Georgetown (#5 AP)		D 1 (#4.48)		117.100	I	<i>y</i> , ,		
1/12/89							W	
1/24/89					I		L	
1989-90								
12/19/89 at Arizona (#20 AP) L 83-53 1/10/90 Kansas (#1 AP) L 100-73 1/10/90 Kansas (#1 AP) L 100-73 1/10/90 at North Carolina (#25 AP) L 87-74 1/20/99 St. John's (#10 AP, #9 USAT) W 84-79 1/21/490 Georgia (#11 AP) L 75-88 1/6/99 St. John's (#10 AP, #9 USAT) W 84-79 1/20/99 At St. John's (#10 AP, #10 USAT) W 73-70 1/20/99 At St. John's (#9 AP, #10 USAT) W 73-70 1/20/99 At St. John's (#9 AP, #10 USAT) W 73-70 1/20/99 At St. John's (#9 AP, #10 USAT) W 73-70 1/20/99 At St. John's (#9 AP, #10 USAT) W 73-70 1/20/99 At St. John's (#9 AP, #10 USAT) W 73-70 1/20/99 At St. John's (#9 AP, #10 USAT) W 73-70 1/20/99 At St. John's (#9 AP, #10 USAT) L 62-59 1/20/99 At St. John's (#9 AP, #10 USAT) L 62-59 1/20/99 At St. John's (#9 AP, #10 USAT) L 62-59 1/20/99 At St. John's (#9 AP, #10 USAT) L 62-59 1/20/99 At St. John's (#9 AP, #10 USAT) L 63-65 1/29/90 At St. John's (#9 AP, #10 USAT) L 63-65 1/29/90 At St. John's (#9 AP, #10 USAT) L 63-65 1/29/90 At St. John's (#9 AP, #10 USAT) L 63-65 1/29/90 At St. John's (#9 AP, #10 USAT) L 63-65 1/29/90 At St. John's (#16 AP, #18 USAT) L 63-65 1/29/90 At St. John's (#18 AP, #18 USAT) L 63-65 1/29/90 At St. John's (#18 AP, #18 USAT) L 63-65 1/29/90 At St. John's (#18 AP, #18 USAT) L 63-65 1/29/90 At St. John's (#18 AP, #18 USAT) L 63-65 1/29/90 At St. John's (#18 AP, #18 USAT) L 63-65 1/29/90 At St. John's (#18 AP, #19 USAT) L 63-65 1/29/90 At St. John's (#18 AP, #18 USAT) L 63-65 1/29/90 At St. John's (#18 AP, #18 USAT) L 63-65 1/29/90 At St. John's (#18 AP, #18 USAT) L 63-65 1/29/90 At St. John's (#18 AP, #18 USAT) L 63-65 1/29/90 At St. John's (#18 AP, #18 USAT) L 63-65 1/29/90 At St. John's (#18 AP, #18 USAT) L 63-65 1/29/90 At St. John's (#18 AP, #18 USAT) L 63-65 1/29/90 At St. John's (#		1 Tovidence (#20 AT)	L	100-51				
1/10/90		at Arizona (#20 AP)	i	83-53				
2/5/90 at North Carolina (#25 AP) L 87-74 12/5/98 at Kentucky (#8 AP, #8 USAT) L 74-65 16/99 St. John's (#10 AP, #9 USAT) W 84-79 12/14/90 at DePaul (#25 AP) L 75-58 2/3/99 at St. John's (#10 AP, #1 USAT) W 73-70 1991-92 17/92 at Connecticut (#5 AP) L 85-62 2/20/99 at Syracuse (#18 AP, #17 USAT) W 73-71 17/92 at Syracuse (#20 AP) L 73-57 1/14/92 St. John's (#17 AP) W 45-42 1/18/92 Connecticut (#8 AP) L 77-58 1/8/00 Syracuse (#20 AP) L 77-58 1/8/90 Syracuse (#20 AP) L 77-58 1/8/90 Syracuse (#7 AP, #9 USAT) L 67-55 1/8/90 Syracuse (#18 AP, #18 USAT) L 67-55 1/19/90 Syracuse (#22 AP) L 68-63 1/29/00 Syracuse (#7 AP, #8 USAT) L 60-57 67-55 1/9/90 Syracuse (#18 AP, #18 USAT) L 60-57 67-56 Syracuse (#22 AP) L 67-56 Syracuse (#8 AP, #8 USAT) L 60-57 Syracuse (#8 AP, #8 USAT) L 60-57 Syracuse (#8 AP, #8 USAT) L 60-57 Syracuse (#8 AP, #8 USAT) Syracuse (#8 AP, #8 USAT) L 60-57 Syracuse (#8 AP, #8 USAT) L 60-57 Syracuse (#8 AP, #8 USAT) Syracuse (#8 AP, #8 USAT) L 60-57 Syracuse (#8 AP, #8 USAT) Syracuse						vs. ocen (#1574) #20 osna)	_	03 02
1990-91 1/6/99 St. John's (#10 AP, #9 USAT) W 84-79 12/14/90 Georgia (#11 AP) L 78-60 1/20/99 Connecticut (#1 AP, #1 USAT) L 70-68 3/6/91 at DePaul (#25 AP) L 75-58 2/3/99 at St. John's (#9 AP, #10 USAT) W 73-70 1991-92 at Connecticut (#5 AP) L 85-62 2/20/99 at Connecticut (#2 AP, #2 USAT) W 73-71 1/7/92 at Seton Hall (#18 AP) L 64-52 3/5/99 vs. St. John's (#9 AP, #10 USAT) W 73-71 1/1/92 at Syracuse (#20 AP) L 73-57 1999-2000 1999-2000 12/18/99 North Carolina (#7 AP, #9 USAT) L 62-59 1/18/92 Connecticut (#8 AP) L 77-58 1/8/00 Syracuse (#7 AP, #8 USAT) L 67-55 2/29/92 Syracuse (#22 AP) L 68-63 1/29/00 Kentucky (#16 AP, #18 USAT) L 67-55 3/4/92 Seton Hall (#22 AP) L 67-64 3/5/00 St. John's (#19 AP, #10 USAT						at Kentucky (#8 AP, #8 USAT)	L	74-65
1/2/14/90 Georgia (#11 AP) L 78-60 3/6/91 at DePaul (#25 AP) L 75-58 2/3/99 at St. John's (#9 AP, #10 USAT) W 73-70 1/2/92 at Connecticut (#5 AP) L 85-62 2/20/99 at Syracuse (#18 AP, #17 USAT) W 73-71 1/7/92 at Seton Hall (#18 AP) L 64-52 3/5/99 vs. St. John's (#9 AP, #10 USAT) Usati W 73-71 1/1/92 at Syracuse (#20 AP) L 73-57 1/1/92 St. John's (#17 AP) W 45-42 1/2/18/99 North Carolina (#7 AP, #9 USAT) L 67-55 1/8/92 Syracuse (#22 AP) L 68-63 1/29/00 Kentucky (#16 AP, #18 USAT) L 60-57 3/13/92 vs. Georgetown (#21 AP) L 77-64 3/5/00 St. John's (#18 AP, #18 USAT) W 74-70 3/10/00 vs. St. John's (#18 AP, #19 USAT) L 58-57 3/19/00 vs. Ohio State (#8 AP, #8 USAT) L 58-57 3/19/00 vs. Ohio State (#8 AP, #8 USAT) L 80-71 St. John's (#18 AP, #19 USAT) L 80-7		,						84-79
1/2/92 at Connecticut (#5 AP) L 85-62 2/20/99 at Connecticut (#2 AP, #2 USAT) W 76-63	12/14/90	Georgia (#11 AP)	L	78-60			_	70-68
1/2/92 at Connecticut (#5 AP) L 85-62 2/20/99 at Connecticut (#2 AP, #2 USAT) W 73-71 1/7/92 at Seton Hall (#18 AP) L 64-52 3/5/99 vs. St. John's (#9 AP, #10 USAT) L 62-59 1/11/92 at Syracuse (#20 AP) L 73-57 1999-2000	3/6/91	at DePaul (#25 AP)	L	75-58	2/3/99	at St. John's (#9 AP, #10 USAT)	W	73-70
1/7/92 at Seton Hall (#18 AP) L 64-52 3/5/99 vs. St. John's (#9 AP, #10 USAT) L 62-59 1/11/92 at Syracuse (#20 AP) L 73-57 1999-2000 12/18/99 North Carolina (#7 AP, #9 USAT) L 78-68 1/18/92 Connecticut (#8 AP) L 77-58 1/8/00 Syracuse (#7 AP, #8 USAT) L 67-55 2/29/92 Syracuse (#22 AP) L 68-63 1/29/00 Kentucky (#16 AP, #18 USAT) L 60-57 3/4/92 Seton Hall (#22 AP) L (0T) 90-82 2/19/00 at Connecticut (#18 AP, #18 USAT) W 63-57 3/13/92 vs. Georgetown (#21 AP) L 77-64 3/5/00 St. John's (#19 AP, #20 USAT) L 58-57 3/19/00 vs. Ohio State (#8 AP, #8 USAT) W 75-62 3/19/00 vs. Tulsa (#18 AP, #19 USAT) L 80-71					2/8/99	at Syracuse (#18 AP, #17 USAT)	W	76-63
1/11/92 at Syracuse (#20 AP) L 73-57 1999-2000 1/14/92 St. John's (#17 AP) W 45-42 12/18/99 North Carolina (#7 AP, #9 USAT) L 78-68 1/18/92 Connecticut (#8 AP) L 77-58 1/8/00 Syracuse (#7 AP, #8 USAT) L 67-55 2/29/92 Syracuse (#22 AP) L 68-63 1/29/00 Kentucky (#16 AP, #18 USAT) L 60-57 3/4/92 Seton Hall (#22 AP) L (OT) 90-82 2/19/00 at Connecticut (#18 AP, #18 USAT) W 63-57 3/13/92 vs. Georgetown (#21 AP) L 77-64 3/5/00 St. John's (#18 AP, #21 USAT) W 74-70 3/19/00 vs. Ohio State (#8 AP, #8 USAT) L 58-57 3/19/00 vs. Ohio State (#8 AP, #8 USAT) L 80-71			L				W	73-71
1/14/92 St. John's (#17 AP) W 45-42 12/18/99 North Carolina (#7 AP, #9 USAT) L 78-68 1/18/92 Connecticut (#8 AP) L 77-58 1/8/00 Syracuse (#7 AP, #8 USAT) L 67-55 2/29/92 Syracuse (#22 AP) L 68-63 1/29/00 Kentucky (#16 AP, #18 USAT) L 60-57 3/4/92 Seton Hall (#22 AP) L (OT) 90-82 2/19/00 at Connecticut (#18 AP, #18 USAT) W 63-57 3/13/92 vs. Georgetown (#21 AP) L 77-64 3/5/00 St. John's (#18 AP, #21 USAT) W 74-70 3/19/00 vs. Ohio State (#8 AP, #8 USAT) L 58-57 3/19/00 vs. Ohio State (#8 AP, #8 USAT) L 80-71							L	62-59
1/18/92 Connecticut (#8 AP) L 77-58 1/8/00 Syracuse (#7 AP, #8 USAT) L 67-55 2/29/92 Syracuse (#22 AP) L 68-63 1/29/00 Kentucky (#16 AP, #18 USAT) L 60-57 3/4/92 Seton Hall (#22 AP) L (OT) 90-82 2/19/00 at Connecticut (#18 AP, #18 USAT) W 63-57 3/13/92 vs. Georgetown (#21 AP) L 77-64 3/5/00 St. John's (#18 AP, #21 USAT) W 74-70 3/10/00 vs. St. John's (#19 AP, #20 USAT) L 58-57 3/19/00 vs. Ohio State (#8 AP, #8 USAT) W 75-62 3/24/00 vs. Tulsa (#18 AP, #19 USAT) L 80-71								
2/29/92 Syracuse (#22 AP) L 68-63 1/29/00 Kentucky (#16 AP, #18 USAT) L 60-57 3/4/92 Seton Hall (#22 AP) L (OT) 90-82 2/19/00 at Connecticut (#18 AP, #18 USAT) W 63-57 3/13/92 vs. Georgetown (#21 AP) L 77-64 3/5/00 St. John's (#18 AP, #21 USAT) W 74-70 3/10/00 vs. St. John's (#19 AP, #20 USAT) L 58-57 3/19/00 vs. Ohio State (#8 AP, #8 USAT) W 75-62 3/24/00 vs. Tulsa (#18 AP, #19 USAT) L 80-71								
3/4/92 Seton Hall (#22 AP) L (OT) 90-82 2/19/00 at Connecticut (#18 AP, #18 USAT) W 63-57 3/13/92 vs. Georgetown (#21 AP) L 77-64 3/5/00 St. John's (#18 AP, #21 USAT) W 74-70 3/10/00 vs. St. John's (#19 AP, #20 USAT) L 58-57 3/19/00 vs. Ohio State (#8 AP, #8 USAT) W 75-62 3/24/00 vs. Tulsa (#18 AP, #19 USAT) L 80-71			=					
3/13/92 vs. Georgetown (#21 AP) L 77-64 3/5/00 St. John's (#18 AP, #21 USAT) W 74-70 3/10/00 vs. St. John's (#19 AP, #20 USAT) L 58-57 3/19/00 vs. Ohio State (#8 AP, #8 USAT) W 75-62 3/24/00 vs. Tulsa (#18 AP. #19 USAT) L 80-71			-					
3/10/00 vs. St. John's (#19 AP, #20 USAT) L 58-57 3/19/00 vs. Ohio State (#8 AP, #8 USAT) W 75-62 3/24/00 vs. Tulsa (#18 AP. #19 USAT) L 80-71			L (UI					
3/19/00 vs. Ohio State (#8 AP, #8 USAT) W 75-62 3/24/00 vs. Tulsa (#18 AP, #19 USAT) L 80-71	J/ 13/7Z	vs. deorgetowii (#2 i Ar)	L	//-04	I			
3/24/00 vs. Tulsa (#18 AP. #19 USAT) L 80-71								
3/2 1/30								
	3				1 " • •			

Miami vs. Ranked Opponents

2000-01				2008-09		
12/4/00	at North Carolina (#14 AP, #12 USAT)	L	67-45	11/23/08	vs. UConn (#2 AP/#2 USAT)	L
1/13/01	at Boston College (#24 AP)	L	82-73	12/21/08	Clemson (#25 AP/#25 USAT)	L
1/20/01	Connecticut (#15 AP, #15 USAT)	W	77-74	1/10/09	at Boston College (#24 AP/#17 USAT)	W
2/1/01	Seton Hall (#22 AP, #25 USAT)	W	72-66	1/17/09	at North Carolina (#5 AP/#6 USAT)	L
2/13/01	at Syracuse (#10 AP, #7 USAT)	W	68-57	2/4/09	Wake Forest (#7 AP/#6 USAT) ^	W
2001-02	acs).acase (a.107.11, a.7 057.11)			2/7/09	at Duke (#4 AP/#3 USAT)	L (OT)
12/15/01	Indiana (#21 AP, #24 USAT)	W	58-53	2/15/09	North Carolina (#3 AP/#3 USAT)	I (0.7
1/2/02	at Georgetown (#23 AP, #24 USAT)	W	79-71		rgin of victory versus a ranked opponent and an A	ACC onnonent
2/2/02	Connecticut (#17 AP, #22 USAT)	W	68-66	2009-10	rgin of victory versus a fankea opponent and an i	ес орронена.
3/8/02	vs. Pittsburgh (#7 AP, #7 USAT)	Ľ	76-71	2/10/10	vs. Georgia Tech (#20 AP/#20 USAT)	W
2002-03	vs. ricesburgh (#7 rit, #7 Osrit)	_	7071	2/17/10	vs. Duke (#6 AP/#6 USAT)	ï
12/21/02	vs. Florida (#13 AP, #13 USAT)	L (20T)	94-93	3/13/10	vs. Duke (#4 AP/#4 USAT)	Ī
1/11/03	at Connecticut (#3 AP, #3 USAT)	L (OT)		2010-11	,	_
1/20/03	Connecticut (#11 AP, #8 USAT)	W	77-76	11/15/10	at Memphis (#19 AP/#19 USAT)	1
2003-04				1/2/11	at Duke (#1 AP/#1 USAT)	Ē
1/7/04	at North Carolina (#12 AP, #13 USAT)	L	89-64	2/13/11	vs. Duke (#5 AP/#5 USAT)	Ī
1/10/04	Pittsburgh (#15 AP, #15 USAT)	L (20T)		3/11/11	vs. North Carolina (#6 AP/#7 USAT)	Ī
2/14/04	Syracuse (#25 USAT)	L (201)	91-74	3, 11, 11	vs. Horar caronia (no my no osmy	-
2/18/04	at Connecticut (#8 AP, #8 USAT)	Ĺ	76-63			
2/21/04	at Providence (#19 AP, #17 USAT)	Ĺ	70-57			
2004-05	der rovidence (#12741, #17 03/41)	_	70 37			
12/4/04	at Florida (#19 AP, #18 USAT)	W	72-65			
1/6/05	at Georgia Tech (#9 AP, #10 USAT)	Ë	80-69	ALL-TIME		
1/9/05	NC State (#24 USAT)	W	67-66		NKED OPPONENT BEATEN ON ROAD	
1/19/05	Duke (#4 AP, #4 USAT)	i	92-83		#2 Connecticut, 73-71 (2/20/99)	
1/22/05	at North Carolina (#6 AP, #6 USAT)	Ī	87-67	HIGHEST RAI	NKED OPPONENT BEATEN AT HOME	
1/29/05	at Wake Forest (#5 AP, #5 USAT)	Ī	94-82		#2 Duke, 71-69 (12/21/62)	
2/5/05	Maryland (#22 AP, #24 USAT)	W (OT)			"	
2/15/05	Wake Forest (#5 AP, #5 USAT)	L	68-63	SINCE THE	REBIRTH IN 1985-86	
3/3/05	at Duke (#6 AP, #6 USAT)	Ĺ	83-59		NKED OPPONENT BEATEN ON ROAD	
2005-06	at bake (#674) #6 65/H)	-	03 37		#2 Connecticut, 73-71 (2/20/99)	
12/18/05	at NC State (#21 AP/#19 USAT)	L	81-69	HIGHEST RAI	NKED OPPONENT BEATEN AT HOME	
12/22/05	Florida (#5 AP/#5 USAT)	Ĺ	77-67		#4 Duke, 96-95 (2/20/08)	
12/31/05	vs. Louisville (#10 AP/#10 USAT)	ī	58-43		2 a, 2 0 72 (2, 20, 00)	
1/7/06	Maryland (#14 AP/#12 USAT)	W	84-70	UM vs. RAI	NKED TEAMS ALL-TIME	
1/14/06	at North Carolina (#20 AP/#20 USAT)	W	81-70	Home	29-47 (.382)	
1/21/06	Boston College (#21 AP/#21 USAT)	ï	65-61	at BankUnited		
2/8/06	NC State (#16 AP/#15 USAT)	L (20T)		Away	11-57 (.162)	
2/12/06	North Carolina (#23 AP/#24 USAT)	I (20.7)	80-70	Neutral	2-17 (.105)	
2/16/06	at Boston College (#13 AP/#15 USAT)	Ĺ	65-54	Overall	42-121 (.258)	
2/19/06	at Duke (#2 AP/#2 USAT)	Ĺ	92-71	Overan	12 121 (.250)	
3/10/06	vs. Duke (#3 AP/#3 USAT)	Ĺ	80-76	UM vs. RAI	NKED TEAMS SINCE THE REBIRTH (198	35-86)
2006-07	13. 2 4.10 (1.2 / 1.1 / 1.2 0 2 / 1.1 /	_		Home	26-40 (.394)	
12/3/06	Georgia Tech (#21 AP/#25 USAT)	W	90-82	Away	11-50 (.180)	
1/10/07	at Maryland (#25 USAT)	W	63-58	Neutral	2-17 (.105)	
1/14/07	Duke (#11 AP/#11 USAT)	i	85-63	Overall	39-107 (.267)	
1/23/07	Virginia Tech (#24 AP/#23 USAT)	Ī	92-85	Overan	33 107 (.207)	
1/31/07	at North Carolina (#3 AP/#3 USAT)	Ĺ.	105-64	UM vs. RAI	NKED OPPONENTS SINCE	
2/21/07	Virginia (#24 AP/#19 USAT)	W	68-60	JOINING ACC (
3/8/07	vs. Maryland (#17 AP/#21 USAT)	W	67-62	ACC	13-25 (.342)	
2007-08	V3. Marylana (#17 74 7 #21 0374)	••	07 02	Home	9-12 (.429)	
1/23/08	North Carolina (#5 AP/#4 USAT)	L	98-82	Away	3-13 (.188)	
1/27/08	Clemson (#25 USAT)	W	75-72	Tournament	1-3 (.250	
2/2/08	at Duke (#3 AP/#3 USAT)	L	88-73	- Carriament	. 5 (1250	
2/20/08	Duke (#5 AP/#4 USAT)	W	96-95	NON-CONF	ERENCE	
3/23/08	vs. Texas (#7 AP/#7 USAT)	L	75-72	Home	0-1 (.000)	
5, 25, 00	is islas (iii iii iii osiii)	_		Away	1-1 (.500)	
				Neutral	0-3 (.000)	
				Overall	1-3 (.250)	
					. 5 (1.250)	



Team Records

GAME		
Most Points Scored	vs. Rollins, 1965	148
Most Points Scored Against		127
Other Top Scoring Games	vs. Rollins, 1963	144
	vs. Tampa, 1965	141
	vs. Tampa, 1965	136
	vs. Tampa, 1964	134
	vs. Rollins, 1965	128
	vs. Jacksonville, 1965	127
	vs. Rollins, 1964	127
	vs. Florida Southern, 1965	124
	vs. La Salle, 1964	121
	vs. Florida Southern, 1960	121
Most Points in Loss	vs. Oklahoma City, 1962	113
Largest Margin of Victory	vs. Rollins, 1965	69
Highest Total Score	vs. Tampa, 1965	255
Most Players Scoring in a Game	vs. Florida A&M, 1995	14
Most Field Goals Made	vs. Rollins, 1965	60
Highest Field Goal Pct.	(24 (26) 1000	
· ·	State (24 of 36), 1988	.667
	e-Cookman (32 of 48), 1989	.667
•	ham-Southern (30 of 45), 2005	.667
3-Point Field Goals Made	vs. Georgetown, 1993	15 15
2 Daint Field Coal Attampts	vs. South Carolina State, 2010	15
3-Point Field Goal Attempts 3-Point Field Goal Pct.	vs. UConn (7 of 8), 1992	<u>36</u> .875
Most Free Throws Made	vs. Tampa, 1956	<u>.873</u> 46
Most Free Throws Attempted	-	61
Highest Free Throw Pct. (mi	· · · · · · · · · · · · · · · · · · ·	<u> </u>
ingliest ree illow i ct. (illi	vs. Maryland (18 of 18), 1965	1.000
	vs. Creighton (32 of 33), 1964	.970
Most Rebounds	vs. Northeastern Illinois, 1995	61
Most Assists	vs. Florida Southern, 2008	29
	vs. Lehigh, 1991	29
Most Steals	vs. Savannah State, 2002	21
Most Blocked Shots (Game)	vs. Hartford, 1996	17
Most Blocked Shots (Half)	vs. Hartford (1st half), 1996	13
Most Turnovers	vs. Georgetown, 1996	32
Most Personal Fouls	vs. Tampa, 1962	36
Most Total Fouls (both teams)	vs. Tampa, 1965	73
Fewest Personal Fouls	vs. Rollins, 1962	5_
Fewest Total Fouls (both teams)	vs. Rollins, 1962	13
MISCELLANEOUS		
Most Consecutive Games wi		
	2001-present	311

SEASON		
Most Victories	2001-02	24
2007-08, 1999-2000, 1989-99	9, 1962-63, 1959-60	23
Most Defeats	1991-92	24
Longest Winning Streak	1946-47, 2001-02	14
	2007-08	12
Longest Losing Streak	1993-94	17
Most Games Over 100 Points	s 1988-89	11_
Opponent	1988-89	10
Most Points	1988-89	2,809
Opponent	1988-89	2,778
Highest Scoring Average	1964-65	98.4
Opponent	1969-70	96.9
Most Rebounds	1962-63	1,559
Opponent	1959-60	1,398
Most Field Goals Made	1988-89	1,024
Opponent	1988-89	1,040
Most Field Goals Attempte	d 1963-64	2,194
Opponent	1967-68	2,138
Field Goal Percentage	1988-89 (1,024-2,083)	.492
Opponent	1988-89 (1,040-2,129)	.488
3-Point Field Goals Made	2010-11	283
Opponent	2005-06, 2010-11	245
3-Point FG Attempted	2010-11	750
Opponent	2008-09	703
3-Point Field Goal Pct	2007-08 (236-613)	.385
Opponent	1986-87 (151-370)	.408
Most Free Throws Made	1959-60	663
Opponent	1955-56	597
Most Free Throws Attempt	:ed 1956-57	914
Opponent	1955-56	909
Free Throw Percentage	1964-65 (642-807)	.796
Opponent	2008-09, (421-579)	.727
Most Assists	1988-89	583
Opponent	1988-89	516
Most Steals	1988-89	287
Opponent	1987-88	288
Most Blocked Shots	2001-02	190
Opponent	2000-01	144
Most Turnovers	1998-99	575
Opponent	1999-00	615
Most Personal Fouls	1991-92	701
Opponent	2007-08	678

Individual Records

POINTS SCORED, GAME	
Rick Barry vs. Rollins, 1965	59
Rick Barry vs. Tampa, 1965	55
Rick Barry vs. Florida Southern, 1965	54
Rick Barry vs. Jacksonville, 1964	52
Rick Barry vs. Tampa, 1965	51
Rick Barry vs. Oklahoma City, 1965	51
Rick Barry vs. Houston, 1965	50
Rick Barry vs. Rollins, 1964	50
Mike McCoy vs. Rollins, 1963	48
Sy Chadroff vs. Rollins, 1952	47
POINTS SCORED, SEASON	
Rick Barry, 1964-65 (26)	973
Rick Barry, 1963-64 (27)	870
Eric Brown, 1988-89 (31)	765
Don Curnutt, 1969-70 (25)	709
Don Curnutt, 1968-69 (24)	662
Don Curnutt, 1967-68 (28)	635
Jack McClinton, 2008-09 (32)	617
Dick Hickox, 1959-60 (27)	596
Guillermo Diaz, 2005-06 (34)	586
Mike Wittman, 1966-67 (26)	585
Mike Wittman, 1965-66 (26)	567
Jack McClinton, 2007-08 (32)	566
Robert Hite, 2005-06 (34)	558
Rusty Parker, 1967-68 (28)	558
nusty i dikei, 1907-00 (20)	330
SCORING AVERAGE, SEASON	
Rick Barry, 1964-65 (26)	37.4
Rick Barry, 1963-64 (27)	32.1
Don Curnutt, 1969-70 (25)	28.4
Don Curnutt, 1968-69 (24)	27.6
Eric Brown, 1988-89 (31)	24.7
Don Curnutt, 1967-68 (28)	22.7
Mike Wittman, 1966-67 (26)	22.7
Dick Hickox, 1959-60 (27)	22.1
Mike Wittman, 1965-66 (26)	21.8
Sy Chadroff, 1951-52 (22)	20.9
3y Cilauloii, 1731-32 (22)	20.7
POINTS SCORED (FG-FT), CAREER	
Rick Barry, 1962-65 (816-666)	2,298
Eric Brown, 1985-89 (805-633)	2,270
Don Curnutt, 1967-70 (813-380)	2,006
Darius Rice, 2000-04 (631-343)	1,865
Robert Hite, 2002-06 (622-245)	1,717
<u>Tim James, 1995-99 (681-331)</u>	1,713
Jack McClinton, 2006-09 (542-332)	1,702
Dennis Burns, 1985-89 (690-205)	1,594
Dick Hickox, 1958-61 (560-409)	1,529
Johnny Hemsley, 1996-00 (530-164)	1,497
Guillermo Diaz, 2003-06 (516-271)	1,477
Steven Edwards, 1992-96 (419-290)	1,393
Ron Godfrey, 1958-61 (518-348)	1,384
James Jones, 1999-03 (464-304)	1,356
Mike Wittman, 1964-67 (492-335)	1,319
Joe Wylie, 1988-91 (501-289)	1,297
Willie Allen, 1968-71 (482-329)	1,293
	'

John Salmons, 1998-02(444-313)	1,287
Dwayne Collins, 2006-10 (463-820)	1,245
Mike McCoy, 1960-63 (524-183)	1,231
Mario Bland, 1996-00 (450-289)	1,199
FIELD GOALS MADE, GAME	
Rick Barry vs. Houston, 1965	21
Rick Barry vs. Rollins, 1965	20
Rick Barry vs. Rollins, 1965	20
Mike McCoy vs. Rollins, 1963	20
Rick Barry vs. Oklahoma City, 1965	19
Mike Wittman vs. Oklahoma City, 1965	19
Rick Barry vs. Rollins, 1964	19
Rick Barry vs. Jacksonville, 1964	19
Steve Rich vs. St. John's, 1996	18
Wayne Beckner vs. Tampa, 1965	18
Rick Barry vs. Yale, 1965	18
John Dampier vs. Army, 1964	18
Sy Chadroff vs. Rollins, 1952	18
FIELD GOALS MADE, SEASON	
Rick Barry, 1964-65 (26)	340
Rick Barry, 1963-64 (27)	314
Don Curnutt, 1969-70 (25)	283
Don Curnutt, 1967-68 (28)	268
Don Curnutt, 1968-69 (24)	262
Eric Brown, 1988-89 (31)	255
Mike McCoy, 1962-63 (28)	237
Mike Wittman, 1966-67 (26)	219
Dick Hickox, 1959-60 (27)	219
Tim James, 1998-99 (30)	215
FIELD GOALS MADE, CAREER	
Rick Barry, 1962-65	816
Don Curnutt, 1967-70	813
Eric Brown, 1985-89	805
Dennis Burns, 1985-89	690
Tim James, 1995-99	681
Darius Rice, 2000-04	631
Robert Hite, 2002-06	622
Dick Hickox, 1958-61	560
Jack McClinton, 2006-09	542
Johnny Hemsley, 1996-00	530
FIELD GOALS ATTEMPTS, GAME	
(Since 1985-86)	
Johnny Hemsley vs. North Carolina, 1999	30
Darius Rice vs. Connecticut, 2003	27
Jack McClinton at Boston College, 2008	26
Joe Wylie vs. George Mason, 1990	26
Jack McClinton vs. North Carolina, 2009	25
Steve Rich vs. St. John's, 1996	25
Dennis Burns vs. Dayton, 1988	25
Robert Hite vs. Florida Atlantic, 2004	24
Joe Wylie vs. South Florida, 1991	24
Dennis Burns vs. New Mexico, 1989	24
Dennis Burns vs. Oral Roberts, 1989	24
z c z zamis isi olal mosci (s) 1707	4 r

FIELD GOALS ATTEMPTS, SEASON	
Rick Barry, 1964-65 (26)	651
Don Curnutt, 1969-70 (25)	644
Don Curnutt, 1968-69 (24)	613
Rick Barry, 1963-64 (27)	572
Don Curnutt, 1967-68 (28)	559
Mike McCoy, 1962-63 (28)	530
Johnny Hemsley, 1999-2000 (30)	488
Dick Miani, 1955-56 (26)	488
Mike McCoy, 1961-62 (26)	485
John Dampier, 1963-64 (27)	483
FIELD GOAL ATTEMPTS, CAREER	
Don Curnutt, 1967-70	1,816
Darius Rice, 2000-04	1,564
Rick Barry, 1962-65	1,564
Eric Brown, 1985-89	1,504
Tim James, 1995-99	1,431
Dennis Burns, 1985-89	1,409
Robert Hite, 2002-06	1,406
Dick Hickox, 1958-61	1,275
Johnny Hemsley, 1996-00	1,283
Jack McClinton, 2006-09	1,266
Mike McCoy, 1960-63	1,212
·	,
FIELD GOAL PERCENTAGE, GAME	
(Since 1985-86)	
Raymond Hicks vs. NC A&T, 2008 (7-7)	1.000
Alex Fraser vs. Providence, 1997 (6-6)	1.000
Alex Fraser vs. Syracuse, 1996 (6-6)	1.000
Jamal Johnson vs. Florida A&M, 1993 (6-6)	1.000
Reggie johnson vs. McNeese St., 2010 (5-5)	
Raymond Hicks vs. Georgia Tech, 2006 (5-5)	
Raymond Hicks vs. Stetson, 2006 (5-5)	1.000
Anthony King vs. Virginia Tech, 2005 (5-5)	1.000
Anthony King vs. Morgan State, 2005 (5-5)	1.000
Rafael Berumen vs. New Hampshire, 2002 (5-5)	1.000
Elton Tyler vs. Florida Atlantic, 1999 (5-5)	1.000
Anthony Rosa vs. Seton Hall, 1994 (5-5)	1.000
Samarr Logan vs. George Mason, 1990 (5-5)	
Eric Brown vs. Alabama State, 1987 (15-16)	.937
Eric Brown vs. Bethune-Cookman, 1988 (12-13	
Tim James vs. Memphis, 1997 (11-12)	.917
Trevor Burton vs. Maine, 1991 (11-12)	.917
FIELD GOAL PERCENTAGE, SEASON	
(Minimum 200 Attempts)	
Mario Bland, 1997-98 (122-200)	.610

Individual Records

FIELD GOAL PERCENTAGE, CAREER	
(Minimum 4 FGM Per Game Played)	
Eric Brown, 1985-89 (805-1504)	.5
Rick Barry, 1962-65 (816-1564)	.5
Donald Strong, 1970-71 (167-321)	.5
Rusty Parker, 1965-68 (472-915)	.5
Tito Horford, 1986-88 (313-613)	.5
Constantin Popa, 1991-95 (452-917)	.4
Dennis Burns, 1985-89 (690-1409)	.4
Joe Wylie, 1988-91 (501-1032)	.4
Tim James, 1995-99 (681-1431)	.4
Mike Wittman, 1964-67 (492-1040)	.4
3-POINT FIELD GOALS MADE, GAME	
Johnny Hemsley vs. Lafayette, 1999	
Samarr Logan vs. Boston College, 1990	
Jack McClinton at Providence, 2009	
Jack McClinton vs. North Carolina, 2009	
Jack McClinton vs. Virginia, 2008	
Robert Hite vs. Wake Forest, 2006	
Robert Hite vs. FIU, 2004	
Darius Rice vs. Connecticut, 2003	
Darius Rice vs. Virginia Tech, 2001	
3-POINT FIELD GOALS MADE, SEASON	
Jack McClinton, 2008-09 (32)	1
Malcolm Grant, 2010-11 (36)	
Jack McClinton, 2007-08 (32)	
Adrian Thomas, 2010-11 (36)	
Jack McClinton, 2006-07 (31)	
Robert Hite, 2005-06 (34)	
Marcus Barnes, 2001-02 (32)	
Steven Edwards, 1992-93 (27)	
Guillermo Diaz, 2005-06 (34)	
Darius Rice, 2001-02 (32)	
3-POINT FIELD GOALS MADE, CAREER	
Jack McClinton, 2006-09	2
Steven Edwards, 1992-96	2
Darius Rice, 2000-04	2
Robert Hite, 2002-06	2
Adrian Thomas, 2005-11	2
Guillermo Diaz, 2003-06	1
Kevin Presto, 1985-89	1
Johnny Hemsley, 1996-00	1
Malcolm Grant, 2009-present	1
	1
Jake Morton, 1988-93 Note: 3-point FGs were adopted in 1986-87	

3-PUINT FIELD GUALS ATTEMPTED, GAME	
Darius Rice vs. Virginia Tech, 2001	15
Jack McClinton at Providence, 2009	14
Jack McClinton at Georgia Tech, 2008	14
Marcus Barnes vs. Connecticut, 2001	14
Darius Rice vs. Florida State, 2003	13
Steven Edwards vs. Boston College, 1996	13
Steven Edwards vs. Robert Morris, 1994	13
15 occasions	12

3-POINT FIELD GOALS ATTEMPTED, SEASON Adrian Thomas, 2010-11 (36) 239

Marcus Barnes, 2001-02 (32)	229
Jack McClinton, 2008-09 (32)	223
Malcolm Grant, 2010-11 (36)	222
Jack McClinton, 2007-08 (32)	220
Guillermo Diaz, 2005-06 (34)	214
Darius Rice, 2001-02 (32)	208
Jack McClinton, 2006-07 (31)	207
Robert Hite, 2005-06 (34)	207
Steven Edwards, 1992-93 (27)	207
Johnny Hemsley, 1999-2000 (30)	200
Steven Edwards, 1995-96 (28)	200

3-POINT FIELD GOALS ATTEMPTED, CAREER

Steven Edwards, 1992-96	766
Darius Rice, 2000-04	755
Jack McClinton, 2006-09	650
Robert Hite, 2002-05	593
Adrian Thomas, 2005-11	521
Johnny Hemsley, 1996-2000	487
Guillermo Diaz, 2003-06	458
Kevin Presto, 1985-89	453
Kevin Norris, 1994-98	407
Jake Morton, 1988-93	390

3-POINT FIELD GOAL PERCENTAGE, GAME

(Minimum 4 Attempts)	
Malcolm Grant vs. NC State, 2011 (5-5)	1.000
Robert Hite vs. Va. Tech, 2004 (5-5)	1.000
Trevor Burton vs. Georgetown, 1993 (5-5)	1.000
Samarr Logan vs. Davidson, 1990 (5-5)	1.000
Levertis Williams vs. FIU, 1988 (5-5)	1.000
Jack McClinton vs. Ohio State, 2009 (4-4)	1.000
Anthony Harris vs. Maryland, 2006 (4-4)	1.000
Jerome Scott vs. Pittsburgh, 1992 (4-4)	1.000
Joel Warren vs. Marist, 1988 (4-4)	1.000
Jack McClinton at Duke, 2009 (5-6)	.833
Robert Hite vs. UMass, 2004 (5-6)	833
Steve Frazier vs. FAU, 1995 (5-6)	.833
Jake Morton vs. Georgetown, 1993 (5-6)	.833

B-POINT FIELD GOAL PERCENTAGE, SEASON	
Minimum 30 Attempts)	
Thomas Hocker, 1989-90 (27-55)	.491
ames Jones, 2000-01 (41-87)	.471
Samarr Logan, 1989-90 (40-86)	.465
Guillermo Diaz, 2003-04 (34-76)	.461
ack McClinton, 2008-09 (101-223)	.453
ack McClinton, 2006-07 (91-207)	.440
Mike Noblet, 1986-87 (27-62)	.435
ack McClinton, 2007-08 (94-220)	.427
Malcolm Grant, 2010-11 (94-222)	.423
evertis Williams, 1987-88 (22-52)	.423

3-POINT FIELD GOAL PERCENTAGE, CAREER (Minimum 75 Attempts)

minimum / 5 / iccempts/	
Jack McClinton, 2006-09 (286-650)	.440
Thomas Hocker, 1987-90 (53-125)	.424
Trevor Burton, 1989-93 (75-189)	.397
Adrian Thomas, 2005-11 (204-521)	.392
Robert Hite, 2002-06 (228-593)	.384
James Jones, 1999-03 (124-324)	.383
Guillermo Diaz, 2003-06 (174-458)	.380
Samarr Logan, 1989-92 (100-265)	.377
Kevin Presto, 1985-89 (170-453)	.375
Doug Elliott, 1989-91 (50-135)	.370
Levertis Williams, 1987-89 (68-184)	.370

CONSECUTIVE GAMES WITH 3-POINT FIELD GOAL MADE, CAREER

GOAL MADE, CARLER	
Jack McClinton, 2008-09	35
Steven Edwards, 1994-95	32
Jack McClinton, 2007-08	30
Steven Edwards, 1993	26
Malcolm Grant, 2011-present	23
Adrian Thomas, 2011	20
Johnny Hemsley, 1998-99	20
Steven Edwards, 1995-96	20
Marcus Barnes, 2002	17
James Dews, 2007-08	16

FREE THROWS MADE, GAME

Rick Barry vs. Florida Southern, 1965	22
Ron Godfrey vs. Oklahoma City, 1960	22
Rick Barry vs. Rollins, 1965	19
Rick Barry vs. St. Joseph's (PA), 1964	19
Rick Barry vs. St. Mary's, 1965	17
Rick Barry vs. Tampa, 1965	17
Rick Barry vs. San Francisco, 1964	17
Joe Munley vs. KyWesleyan, 1957	17
Jack McClinton vs. NC State, 2009	16
Dick Hickox vs. Stetson, 1959	16
8 occasions	15

FREE THROWS MADE, SEASON

Rick Barry, 1964-65 (26)	293
Eric Brown, 1988-89 (31)	246
Rick Barry, 1963-64 (27)	242
Eric Brown, 1987-88 (30)	161
Ron Godfrey, 1959-60 (27)	159
Dick Hickox, 1959-60 (27)	158
Mike Wittman, 1965-66 (26)	151
Mike Wittman, 1966-67 (26)	147
Gene Stage, 1956-57 (26)	145
Joe Wylie, 1990-91 (28)	143
Don Curnutt, 1969-70 (25)	143

Individual Records

FREE THROWS MADE, CAREER	
Rick Barry, 1962-65	666
Eric Brown, 1985-89	633
Dick Hickox, 1958-61	409
Eric Brown, 1985-89	387
Don Curnutt, 1967-70	380
Ron Godfrey, 1958-61	348
Darius RIce, 2000-04	343
Mike Wittman, 1964-67	335
Jack McClinton, 2006-09	332
Tim James, 1995-99	331

FREE THROWS ATTEMPTED, GAME

- K22 111K	
(Since 1985-86)	
Eric Brown vs. Brigham Young, 1989	19
Eric Brown vs. Marquette, 1989	17
Eric Brown vs. Tennessee Tech, 1989	17
Eric Brown vs. Providence, 1987	17
Jack McClinton vs. NC State, 2009	16
Dwayne Collins vs. Florida Atlantic, 2009	16
Robert Hite vs. North Carolina, 2006	16
Clifton Clark vs. Florida Atlantic, 2004	16
John Salmons vs. West Virginia, 2001	16
Steven Edwards vs. St. John's, 1995	16
Hammie Ward at Tennessee, 1991	16
Eric Brown vs. Virginia Commonwealth, 1988	16
Eric Brown vs. Bethune-Cookman, 1988	16

FREE THROWS ATTEMPTED, SEASON

Rick Barry, 1964-65 (26)	34
Eric Brown, 1988-89 (31)	310
Rick Barry, 1963-64 (27)	28
Eric Brown, 1987-88 (30)	229
Willie Allen, 1970-71 (25)	22
Ron Godfrey, 1959-60 (27)	20
Mike Wittman, 1965-66 (26)	200
Dick Hickox, 1959-60 (27)	198
Joe Wylie, 1990-91 (28)	194
Dwayne Collins, 2008-09 (32)	192

FREE THROWS ATTEMPTED, CAREER

Eric Brown, 1985-89	840
Rick Barry, 1962-65	786
Willie Allen, 1968-71	553
Tim James, 1995-99	514
Dick Hickox, 1958-61	512
Ron Godfrey, 1958-61	469
Don Curnutt, 1967-70	456
Joe Wylie, 1988-91	451
Darius Rice, 2000-04	443
Mike Wittman, 1964-67	441

FREE THROW PERCENTAGE, GAME

(Since 1985-86)	
Jack McClinton vs. NC State, 2009 (16-16)	1.000
Jack McClinton vs. St. Mary's, 2008 (11-11)	1.000
Durand Scott vs. FAU, 2011 (10-10)	1.000
Lance Hurdle vs. Boston Co., 2008 (10-10)	1.000
Jack McClinton vs. Georgia Tech, 2006 (10-1	0)1.000
Guillermo Diaz vs. Virginia, 2005 (10-10)	1.000
Robert Hite vs. Rutgers, 2004 (10-10)	1.000
Johnny Hemsley vs. Georgia St., 1997 (10-10)	0)1.000
Kevin Norris vs. Buffalo, 1996 (10-10)	1.000
Steve Edwards vs. Villanova, 1993 (10-10)	1.000
Joe Wylie vs. West Virginia, 1991 (10-10)	1.000
Lemuel Howard vs. Duquesne, 1988 (10-10)	1.000
Malcolm Grant vs. Oral Roberts, 2010 (9-9)1.000
Darius Rice vs. Providence, 2002 (9-9)	1.000
John Salmons vs. Villanova, 2001 (9-9)	1.000
14 occassions (8-8)	1.000

EDEE THROW DEDCENTAGE SEASON

FREE THROW PERCENTAGE, SEASON	
(Minimum 50 Attempts)	
Jack McClinton, 2007-08 (114-124)	.919
James Dews, 2007-08 (49-54)	.907
Jack McClinton, 2006-07 (102-114)	.895
Jack McClinton, 2008-09 (116-131)	.88
Dod Hammond, 1959-60 (64-73)	.87
Rick Jones, 1965-66 (134-153)	.876
Robert Hite, 2004-05 (71-82)	.866
Lance Hurdle, 2007-08 (96-111)	.865
Robert Hite, 2003-04 (68-79)	.86
Don Curnutt, 1969-70 (143-166)	.86
Rick Barry, 1964-65 (293-341)	.859
Johnny Hemsley, 1999-00 (90-106)	849
Brian Asbury, 2007-08 (82-97)	.845
Rick Barry, 1963-64 (242-287)	.843
John Salmons, 2001-02 (123-146)	.842

FREE THROW PERCENTAGE, CAREER

(Minimum 2 FIM Per Game Played)	
Jack McClinton, 2006-09 (332-369)	.900
Dod Hammond, 1959-60 (64-73)	.877
Lance Hurdle, 2007-08 (96-111)	.865
Robert Hite, 2002-06 (245-289)	848
Rick Barry, 1962-65 (665-786)	.846
Rick Jones, 1964-67 (281-337)	.834
Don Curnutt, 1967-70 (380-456)	.833
James Jones, 1999-03 (304-366)	.831
Johnny Hemsley, 1996-00 (273-339)	.805
John Salmons, 1998-02 (310-385)	805

REBOUNDS, GAME	
Rick Barry vs. Oklahoma City, 1965	29
Wayne Canaday vs. Bucknell, 1969	28
Rick Barry vs. Rollins, 1965	27
Harry Manushaw vs. Florida State, 1959	27
Harry Manushaw vs. Morehead St., 1959	26
Rusty Parker vs. Florida State, 1968	25
Rick Barry vs. Cornell, 1963	25
Rick Barry vs. Houston, 1965	24
Rick Barry vs. Tampa, 1965	24
Wayne Beckner vs. Rollins, 1963	24
Harry Manushaw vs. Toronto, 1959	24

REBOUNDS, SEASON

Rick Barry, 1964-65 (26)	47.
Rick Barry, 1963-64 (27)	44
Harry Manushaw, 1958-59 (25)	37.
Rick Barry, 1962-63 (24)	35
Mike McCoy, 1962-63 (28)	35
Dannia Jahmann 2010 11 (20)	2.4
Reggie Johnson, 2010-11 (36)	347
Mike McCoy, 1961-62 (26)	34 .
, , ,	
Mike McCoy, 1961-62 (26)	33
Mike McCoy, 1961-62 (26) Bill Soens, 1966-67 (26)	33

REBOUNDS, CAREER

HEDGONDS, CHILEEN	
Rick Barry, 1962-65	1,27
Willie Allen, 1968-71	910
Harry Manushaw, 1958-61	914
Mike McCoy, 1960-63	85
Tim James, 1995-99	850
Eric Brown, 1985-89	85.
Anthony King, 2003-08	824
Edwin Morris, 1955-58	78
Ron Godfrey, 1958-61	76
Joe Wylie, 1988-91	758
Constantin Popa, 1991-95	70

ASSISTS, GAME

Michael Gardner vs. Pittsburgh, 1993	1
John Salmons vs. Notre Dame, 2002	1
Bryan Hughes vs. The Citadel, 1985	1
Vernon Jennings vs. Bethune-Cookman, 2000	1
Vernon Jennings vs. Pittsburgh, 1999	1
Thomas Hocker vs. Florida State, 1990	1
Thomas Hocker vs. Tulane, 1990	1
John Salmons vs. St. John's, 2002	1
Vernon Jennings vs. Notre Dame, 2000	1
Vernon Jennings vs. Syracuse, 1999	1
Kevin Norris vs. Florida Atlantic, 1997	1
Michael Gardner vs. Syracuse, 1993	1
Jerome Scott vs. St. Joseph's (PA), 1991	1
Kevin Presto vs. Alabama State, 1987	1
10 occassions	1

Individual Records

ASSISTS, SEASON Vernon Jennings, 1999-00 (32)	218
John Salmons, 2001-02 (32)	195
Vernon Jennings, 1998-99 (30)	167
Michael Gardner, 1992-93 (27)	154
Kevin Norris, 1996-97 (29)	142
Thomas Hocker, 1989-90 (27)	139
Kevin Norris, 1997-98 (28)	138
Thomas Hocker, 1987-88 (31)	136
Anthony Harris, 2004-05 (29)	133
Bryan Hughes, 1985-86 (28)	129
ASSISTS, CAREER*	
Vernon Jennings, 1996-00	520
Kevin Norris, 1994-98	493
John Salmons, 1998-02	429
Kevin Presto, 1985-89	412
Thomas Hocker, 1987-90	384
Anthony Harris, 2002-07	330
Michael Gardner, 1991-94	319
Steven Edwards, 1992-96	312
Mike Simmons, 1998-03	263
Jerome Scott, 1988-92	257
lack McClinton, 2006-09	239
Guillermo Diaz, 2003-06	238
Dennis Burns, 1985-89	236
Joel Warren, 1985-89	225
Trevor Burton, 1989-93	223
STEALS, GAME	
Jerome Scott vs. FIU, 1991	9
Vernon Jennings vs. West Virginia, 2000	7
12 occasions	6
STEALS, SEASON	
lerome Scott, 1991-92 (32)	<u>77</u>
Vernon Jennings, 1999-2000 (32)	75
Jerome Scott, 1990-91 (28)	70
Robert Hite, 2003-04 (30)	61
Vernon Jennings, 1998-99 (30)	60
John Salmons, 2001-02 (32)	57
John Salmons, 2000-01 (29)	57
	56
	52
Michael Gardner, 1992-93 (27)	
Michael Gardner, 1992-93 (27) Robert Hite, 2005-06 (34)	50
Michael Gardner, 1992-93 (27) Robert Hite, 2005-06 (34) John Salmons, 1999-2000 (34)	50
Michael Gardner, 1992-93 (27) Robert Hite, 2005-06 (34) John Salmons, 1999-2000 (34) Kevin Norris, 1994-95 (28)	50 49
Michael Gardner, 1992-93 (27) Robert Hite, 2005-06 (34) John Salmons, 1999-2000 (34) Kevin Norris, 1994-95 (28) Dennis Burns, 1987-88 (31)	50 49 48
Michael Gardner, 1992-93 (27) Robert Hite, 2005-06 (34) John Salmons, 1999-2000 (34) Kevin Norris, 1994-95 (28) Dennis Burns, 1987-88 (31) Clifton Clark, 1996-97 (29)	50 49 48 47
Steven Edwards, 1992-93 (27) Michael Gardner, 1992-93 (27) Robert Hite, 2005-06 (34) John Salmons, 1999-2000 (34) Kevin Norris, 1994-95 (28) Dennis Burns, 1987-88 (31) Clifton Clark, 1996-97 (29) Brian Asbury, 2006-07 (32) Kevin Norris, 1996-97 (29)	50 49 48

STEALS, CAREER*	
Kevin Norris, 1994-98	208
Vernon Jennings, 1996-00	199
John Salmons, 1998-02	192
Robert Hite, 2002-06	187
Jerome Scott, 1988-92	187
Jake Morton, 1988-93	167
Kevin Presto, 1985-89	154
Mike Simmons, 1998-03	141
Steven Edwards, 1992-96	138
James Jones, 1999-03	137
Dennis Burns, 1985-89	136
Darius Rice, 2000-04	129
Tim James, 1995-99	127
Guillermo Diaz, 2003-06	123
Eric Brown, 1985-89	122
BLOCKED SHOTS, GAME	

BLOCKED SHOTS, GAME	
Anthony King vs. Florida Atlantic, 2004	13
James Jones vs. FIU, 2001	8
Tim James vs. West Virginia, 1996	8
Constantin Popa vs. Florida Atlantic, 1992	8
Anthony King vs. Marist, 2008	7
James Jones vs. North Carolina, 2003	7
James Jones vs. Florida Atlantic, 2000	7
Constantin Popa vs. St. John's, 1995	7
Constantin Popa vs. BethCookman, 1993	7
Tito Horford vs. South Carolina, 1987	7

BLOCKED SHOTS, SEASON	
Anthony King, 2004-05 (29)	86
Constantin Popa, 1992-93 (27)	85
Tito Horford, 1987-88 (30)	80
James Jones, 2001-02 (32)	78
Anthony King, 2005-06 (34)	65
Tim James, 1998-99 (30)	65
Tim James, 1996-97 (29)	64
Constantin Popa, 1991-92 (32)	64
Constantin Popa, 1993-94 (27)	59
Constantin Popa, 1994-95 (28)	55
James Jones, 2002-03 (28)	50
Tim James, 1995-96 (28)	50
Anthony King, 2007-08 (34)	48
Elton Tyler,. 2001-02 (32)	48
Dwayne Wimbley, 2000-01 (29)	48

BLOCKED SHOTS, CAREER*	
Constantin Popa, 1991-95	263
Tim James, 1995-99	224
Anthony King, 2003-08	219
James Jones, 1999-03	192
Tito Horford, 1986-88	125
Dennis Burns, 1985-89	123
Elton Tyler, 1997-2000, 2001-02	114
Jimmy Graham, 2005-09	104
Dwayne Wimbley, 1997-01	96
Gary Hamilton, 2002-06	85
Joe Wylie, 1988-91	84
Eric Brown, 1985-89	84
John Salmons, 1998-02	81
Jimmy Graham, 2005-09 Dwayne Wimbley, 1997-01 Gary Hamilton, 2002-06 Joe Wylie, 1988-91 Eric Brown, 1985-89	104 96 85 84 84

PERSONAL FOULS, SEASON	
Reggie Johnson, 2010-11 (36)	116
Hammie Ward, 1991-92 (32)	115
Constantin Popa, 1992-93 (27)	103
Constantin Popa, 1991-92 (32)	101
Kevin O'Riordan, 1970-71 (26)	101
Mike Hutslar, 1969-70 (23)	100
Ron Godfrey, 1960-61 (27)	100
Ron Godfrey, 1959-60 (27)	99
Jimmy Graham, 2007-08 (32)	98
Gary Hamilton, 2005-06 (34)	96
Tim Harvey, 1985-86 (27)	94
•	

PERSONAL FOULS, CAREER	
Constantin Popa, 1991-95	375
Eric Brown, 1985-89	332
John Salmons, 1998-02	316
Hammie Ward, 1989-93	311
Jake Morton, 1988-93	308
Mario Bland, 1996-00	305
Gary Hamilton, 2002-06	297
Jimmy Graham, 2005-09	290
Ron Godfrey, 1958-61	283
Kevin Presto, 1985-89	277
Vernon Jennings, 1996-00	269

DISQUALIFICATIONS, SEASON	
Bill Soens, 1967-68 (28)	9
Bill Soens, 1966-67 (26)	9
Ron Godfrey, 1960-61 (27)	9
Hammie Ward, 1990-91 (28)	8
Tim Harvey, 1985-86 (27)	8
Mike Hutslar, 1969-70 (23)	8
Mike Hutslar, 1968-69 (24)	8
Rusty Parker, 1965-66 (26)	8
Ed Morris, 1956-57 (26)	8
Ed Morris, 1955-56 (26)	8

Individual Records

15

35

DISQUALIFICATIONS, CAREER	
Mike Hutslar, 1967-70	25
Rusty Parker, 1965-68	21
Edwin Morris, 1955-58	20
Hammie Ward, 1989-93	18
Bill Soens, 1966-68	18
Eric Brown, 1985-89	18
Constantin Popa, 1991-95	18
Ron Godfrey, 1958-61	16
Willie Allen, 1968-71	15
Mark Richardson, 1985-89	15
GAMES STARTED, SEASON	
Malcolm Grant, 2010-11 (36)	36
Durand Scott, 2010-11 (36)	35
Reggie Johnson, 2010-11 (36)	34
Anthony King, 2007-08 (34)	34
Anthony King, 2005-06 (34)	34
Guillermo Diaz, 2005-06 (34)	34
Robert Hite, 2005-06 (34)	34
Mario Bland, 1999-2000 (34)	34
Elton Tyler, 1999-2000 (34)	34
John Salmons, 1999-2000 (34)	34
Julii Jaililulis, 1999-2000 (34)	
GAMES STARTED, CAREER*	113
Darius Rice, 2000-04	
Robert Hite, 2002-06	109
Kevin Norris, 1994-98	108
John Salmons, 1998-2002	106
Eric Brown, 1985-89	106
Anthony King, 2003-08	105
Alex Fraser, 1993-97	98
Mario Bland, 1998-00	97
Steven Edwards, 1992-96	91
Kevin Presto, 1985-89	91
CONSECUTIVE GAMES STARTED, CAR	
Kevin Norris, 1994-98	108
John Salmons, 1998-2002	106
James Jones, 1999-2003	89
Jerome Scott, 1990-92	72
Anthony King, 2004-06	71
Guillermo Diaz, 2003-06	69
Alex Fraser, 1994-96	67
Tim James, 1997-99	61
James Jones, 1999-2003	61
Mario Bland, 1998-2000	58
*-years listed are the years of the consecu	tive starts
GAMES PLAYED, CAREER	
Brian Asbury, 2005-09	130
Anthony King, 2003-08	126
Elton Tyler, 1997-00, 2001-02	124
John Calmone 1008_2007	124

John Salmons, 1998-2002

James Jones, 1999-2003 Robert Hite, 2002-06

Jimmy Graham, 2005-09

Kevin Presto, 1985-89

Mario Bland, 1996-2000	120
Eric Brown, 1985-89	120
Gary Hamilton, 2002-06	119
Dennis Burns, 1985-89	119
Mike Simmons, 1998-2003	118
Dwayne Wimbley, 1997-2001	118
Darius Rice, 2000-04	116
Tim James, 1995-99	115
Rodrigue Djahue, 2000-04	114
Kevin Norris, 1994-98	113
Constantin Popa, 1991-95	113
Jake Morton, 1988-93	113
Joel Warren, 1985-89	113
Raymond Hicks, 2004-08	112
Vernon Jenning, 1996-2000	111
Steven Edwards, 1992-96	110
Alex Fraser, 1993-97	110
Johnny Hemsley, 1996-2000	108
Mark Richardson, 1985-89	108
Trevor Burton, 1989-93	107
Anthony Harris, 2003-07	106
Jerome Scott, 1988-92	104
Hammie Ward, 1989-93	100
MINUTES PLAYED, SEASON	
Guillermo Diaz, 2005-06 (34)	1,196
Durand Scott, 2010-11 (36)	1,182
Malcolm Grant, 2010-11 (36)	1,165
Robert Hite, 2005-06 (34)	1,127
Vernon Jennings, 1999-00 (32)	1,117
Jerome Scott, 1991-92 (32)	1,108
John Salmons, 1999-00 (34)	1,104
Johnny Hemsley, 1998-99 (30)	1,078
John Salmons, 2001-02 (32)	1,077
Johnny Hemsley, 1999-00 (30)	1,075
Darius Rice, 2001-02, (32)	1,051
Dallas McC, 2001 02, (32)	1,048
	1,034
James Jones, 2001-02 (32)	1,05
James Jones, 2001-02 (32) Jerome Scott, 1990-91 (28)	
James Jones, 2001-02 (32) Jerome Scott, 1990-91 (28) Jack McClinton, 2008-09 (32)	1,030
James Jones, 2001-02 (32) Jerome Scott, 1990-91 (28)	1,030 1,030 1,027

MINUTES PLAYED, CAREER*	
John Salmons, 1998-2002	3,786
Eric Brown, 1985-89	3,761
Darius Rice, 2000-04	
Robert Hite, 2002-06	3,727 3,566
Kevin Presto, 1985-89	3,453
Tim James, 1995-99	3,433
James Jones, 1999-2003	3,351
Kevin Norris, 1994-98	
Dennis Burns, 1985-89	3,255 3,176
Johnny Hemsley, 1996-2000	
	3,170
Steven Edwards, 1992-96 Guillermo Diaz, 2003-06	3,062
	3,032
Jack McClinton, 2006-09	3,013
Anthony King, 2003-08	2,962
Vernon Jennings, 1996-2000	2,926
20-POINT GAMES, SEASON	
Eric Brown, 1988-89 (31)	24
Rick Barry, 1964-65 (26)	24
Rick Barry, 1963-64 (27)	24
Don Curnutt, 1969-70 (25)	21
Don Curnutt, 1968-69 (24)	21
Don Curnutt, 1967-68 (28)	19
Mike Wittman, 1966-67 (27)	17
Dick Hickox, 1959-60 (27)	
Jack McClinton, 2008-09 (32)	16
Joe Wylie, 1990-91 (28)	15
, , , , , ,	
20-POINT GAMES, CAREER	
Rick Barry, 1962-65	61
Don Curnutt, 1967-70	61
Eric Brown, 1985-89	54
Dick Hickox, 1958-61	41
Jack McClinton, 2006-09	37
Darius Rice, 2000-04	35
M:1., W:44,,,,,, 10(4 (7))
Mike Wittman, 1964-67	33
Johnny Hemsley, 1996-00	
Johnny Hemsley, 1996-00 Joe Wylie, 1988-91	33
Johnny Hemsley, 1996-00	33 29
Johnny Hemsley, 1996-00 Joe Wylie, 1988-91	33 29 29
Johnny Hemsley, 1996-00 Joe Wylie, 1988-91 Tim James, 1995-99	33 29 29 28
Johnny Hemsley, 1996-00 Joe Wylie, 1988-91 Tim James, 1995-99 Ron Godfrey, 1958-61	33 29 29 28 28
Johnny Hemsley, 1996-00 Joe Wylie, 1988-91 Tim James, 1995-99 Ron Godfrey, 1958-61 Willie Allen, 1968-71 Mike McCoy, 1960-63	33 29 29 28 28 28 28
Johnny Hemsley, 1996-00 Joe Wylie, 1988-91 Tim James, 1995-99 Ron Godfrey, 1958-61 Willie Allen, 1968-71	33 29 29 28 28 28
Johnny Hemsley, 1996-00 Joe Wylie, 1988-91 Tim James, 1995-99 Ron Godfrey, 1958-61 Willie Allen, 1968-71 Mike McCoy, 1960-63 Guillermo Diaz, 2003-06 Dennis Burns, 1985-89	33 29 29 28 28 28 28 27 25
Johnny Hemsley, 1996-00 Joe Wylie, 1988-91 Tim James, 1995-99 Ron Godfrey, 1958-61 Willie Allen, 1968-71 Mike McCoy, 1960-63 Guillermo Diaz, 2003-06 Dennis Burns, 1985-89	33 29 29 28 28 28 27 25 24
Johnny Hemsley, 1996-00 Joe Wylie, 1988-91 Tim James, 1995-99 Ron Godfrey, 1958-61 Willie Allen, 1968-71 Mike McCoy, 1960-63 Guillermo Diaz, 2003-06 Dennis Burns, 1985-89 30-POINT GAMES, SEASON Rick Barry, 1963-64 (27)	33 29 29 28 28 28 27 25 24
Johnny Hemsley, 1996-00 Joe Wylie, 1988-91 Tim James, 1995-99 Ron Godfrey, 1958-61 Willie Allen, 1968-71 Mike McCoy, 1960-63 Guillermo Diaz, 2003-06 Dennis Burns, 1985-89 30-POINT GAMES, SEASON Rick Barry, 1963-64 (27) Rick Barry, 1964-65 (26)	33 29 29 28 28 28 27 25 24
Johnny Hemsley, 1996-00 Joe Wylie, 1988-91 Tim James, 1995-99 Ron Godfrey, 1958-61 Willie Allen, 1968-71 Mike McCoy, 1960-63 Guillermo Diaz, 2003-06 Dennis Burns, 1985-89 30-POINT GAMES, SEASON Rick Barry, 1963-64 (27) Rick Barry, 1964-65 (26) Don Curnutt, 1968-69 (24)	33 29 29 28 28 28 27 25 24
Johnny Hemsley, 1996-00 Joe Wylie, 1988-91 Tim James, 1995-99 Ron Godfrey, 1958-61 Willie Allen, 1968-71 Mike McCoy, 1960-63 Guillermo Diaz, 2003-06 Dennis Burns, 1985-89 30-POINT GAMES, SEASON Rick Barry, 1963-64 (27) Rick Barry, 1964-65 (26) Don Curnutt, 1968-69 (24) Don Curnutt, 1969-70 (25)	33 29 29 28 28 28 27 25 24 19 18 11
Johnny Hemsley, 1996-00 Joe Wylie, 1988-91 Tim James, 1995-99 Ron Godfrey, 1958-61 Willie Allen, 1968-71 Mike McCoy, 1960-63 Guillermo Diaz, 2003-06 Dennis Burns, 1985-89 30-POINT GAMES, SEASON Rick Barry, 1963-64 (27) Rick Barry, 1964-65 (26) Don Curnutt, 1968-69 (24) Don Curnutt, 1969-70 (25) Eric Brown, 1988-89 (31)	33 29 29 28 28 28 27 25 24 19 18 11 10
Johnny Hemsley, 1996-00 Joe Wylie, 1988-91 Tim James, 1995-99 Ron Godfrey, 1958-61 Willie Allen, 1968-71 Mike McCoy, 1960-63 Guillermo Diaz, 2003-06 Dennis Burns, 1985-89 30-POINT GAMES, SEASON Rick Barry, 1963-64 (27) Rick Barry, 1964-65 (26) Don Curnutt, 1968-69 (24) Don Curnutt, 1969-70 (25) Eric Brown, 1988-89 (31) Rusty Parker, 1967-68 (28)	33 29 29 28 28 28 27 25 24 19 18 11 10 9
Johnny Hemsley, 1996-00 Joe Wylie, 1988-91 Tim James, 1995-99 Ron Godfrey, 1958-61 Willie Allen, 1968-71 Mike McCoy, 1960-63 Guillermo Diaz, 2003-06 Dennis Burns, 1985-89 30-POINT GAMES, SEASON Rick Barry, 1963-64 (27) Rick Barry, 1964-65 (26) Don Curnutt, 1968-69 (24) Don Curnutt, 1969-70 (25) Eric Brown, 1988-89 (31) Rusty Parker, 1967-68 (28) Don Curnutt, 1967-68 (28)	33 29 29 28 28 28 27 25 24 19 18 11 10 9
Johnny Hemsley, 1996-00 Joe Wylie, 1988-91 Tim James, 1995-99 Ron Godfrey, 1958-61 Willie Allen, 1968-71 Mike McCoy, 1960-63 Guillermo Diaz, 2003-06 Dennis Burns, 1985-89 30-POINT GAMES, SEASON Rick Barry, 1963-64 (27) Rick Barry, 1964-65 (26) Don Curnutt, 1968-69 (24) Don Curnutt, 1969-70 (25) Eric Brown, 1988-89 (31) Rusty Parker, 1967-68 (28)	33 29 29 28 28 28 27 25 24 19 18 11 10 9

Dick Hickox, 1959-60 (27)

Annual Leaders - Scoring / Rebounding

OPPONENT INDIVIDUAL SINGLE-GAME HIGHS Points 58 Danny Ferry (Duke) 12/10/88

Field Goals Made 23

Danny Ferry (Duke) 12/10/88

Field Goals Attempted 31

Victor Page (Georgetown) 3/6/97

FG% 1.000 (11-11)

Hakim Warrick (Syracuse) 2/14/04

3-PT FGM 9 Lewis Clinch (Georgia Tech) 3/4/09 Mike Hargett (George Mason) 11/23/90 3-PT FGA 16

Billy Donovan (Providence) 1/20/87

Jerome Coleman (Rutgers) 2/17/02

3-PT FG% 1.000 (5-5)

Jerry McCullough (Pittsburgh) 1/12/94

Lewis Clinch (Georgia Tech) 3/4/09

Jason Lawson (Villanova) 3/5/94 Troy Bell (Boston College) 1/13/01 C.J. Harris (Wake Forest) 2/9/11

Free Throws Made

| Section | Section | Section | Section | Section | Section | Section | Section | Section | Section | Section | Section | Section | Section | Section | Section | Section | Section | Section | Section | Section | Section | Section | Section | Section | Section | Section | Section | Section | Section | Section | Section | Section | Section | Section | Section | Section | Section | Section | Section | Section | Section | Section | Section | Section | Section | Section | Section | Section | Section | Section | Section | Section | Section | Section | Section | Section | Section | Section | Section | Section | Section | Section | Section | Section | Section | Section | Section | Section | Section | Section | Section | Section | Section | Section | Section | Section | Section | Section | Section | Section | Section | Section | Section | Section | Section | Section | Section | Section | Section | Section | Section | Section | Section | Section | Section | Section | Section | Section | Section | Section | Section | Section | Section | Section | Section | Section | Section | Section | Section | Section | Section | Section | Section | Section | Section | Section | Section | Section | Section | Section | Section | Section | Section | Section | Section | Section | Section | Section | Section | Section | Section | Section | Section | Section | Section | Section | Section | Section | Section | Section | Section | Section | Section | Section | Section | Section | Section | Section | Section | Section | Section | Section | Section | Section | Section | Section | Section | Section | Section | Section | Section | Section | Section | Section | Section | Section | Section | Section | Section | Section | Section | Section | Section | Section | Section | Section | Section | Section | Section | Section | Section | Section | Section | Section | Section | Section | Section | Section | Section | Section | Section | Section | Section | Section | Section | Section | Section | Section | Section | Section | Section | Section | Section | Sect

Tommy Amaker (Duke) 2/19/86

Brandon Knight (Pittsburgh) 3/8/02

Turnovers 11

Zlatko Savovic (Lehigh) 12/27/01

Blocked Shots 13

Kyle Davis (Auburn) 3/14/01

Eric Murdock (Providence) 1/27/88

Only seven players in program history have led the Hurricanes in scoring at least three-straight seasons: John Tobin (1940, 41, 42), Dick Hickox (1959, 60, 61), Don Curnutt (1968, 69, 70), Eric Brown (1986, 87, 88, 89), Tim James (1997, 98, 99), Darius Rice (2001, 02, 03, 04) and Jack McClinton (2007, 08, 09).

<u>Year</u>	Player	FG	FT	Pts
1926-27	No record available			
1927-28	Rodger Ashman			169
1928-29	Rodger Ashman	49	18	116
1929-31	No record available			
1931-32	Polger	71	25	167
1932-38	No team			
1938-39	No record available	06	24	100
<u>1939-40</u> 1940-41	John Tobin	86 71	24 27	196
1940-41 1941-42	John Tobin John Tobin	91	39	169 221
1943-45	No records available	71	39	221
1945-46	Louis Edwards	53	17	123
1946-47	Bob Campbell	164	39	367
1947-48	Abe Friedman	92	37	221
1948-49	Bob Campbell	164	39	367
1949-50	Mackey MacDonald	134	48	316
1950-51	Sy Chadroff	107	54	268
1951-52	Sy Chadroff	180	999	459
1952-53	Howard Keene	112	126	350
1953-54	Willie Schayowitz	95	37	227
1954-55	Dick Miani	114	73	301
1955-56	Dick Miani	186	139	511
1956-57	Gene Stage	158	145	461
1957-58	Gene Stage	137	79	353
1958-59	Dick Hickox	161	131	453
1959-60	Dick Hickox	219	158	596
1960-61	Dick Hickox	180	120	480
1961-62	Mike McCoy	199	80	478
1962-63	Mike McCoy	237	80	554
1963-64	Rick Barry	314	242	870
1964-65	Rick Barry	340	293	973
1965-66	Mike Wittman	208	151	567
1966-67	Mike Wittman	219	147	585
1967-68	Don Curnutt	268	99	635
<u>1968-69</u> 1969-70	Don Curnutt Don Curnutt	262 283	138 143	662 709
1970-71	Willie Allen	184	129	497
1972-85	No team	104	122	777
1985-86	Eric Brown	174	112	460
1986-87	Eric Brown	183	114	460
1987-88	Eric Brown	193	161	551
1988-89	Eric Brown	255	246	765
1989-90	Joe Wylie	210	91	514
1990-91	Joe Wylie	186	143	515
1991-92	Jerome Scott	100	122	371
1992-93	Steven Edwards	127	97	430
1993-94	Jamal Johnson	102	53	257
1994-95	Steven Edwards	102	91	359
1995-96	Steven Edwards	114	68	361
1996-97	Tim James	165	73	405
1997-98	Tim James	184	97	469
1998-99	Tim James	215	115	557
1999-00	Johnny Hemsley	194	90	542
2000-01	Darius Rice	140	67	409
2001-02	Darius Rice	155	92	478
2002-03	Darius Rice	170	99	506
2003-04	Darius Rice	166	85	472
2004-05 2005-06	Guillermo Diaz Guillermo Diaz	190 194	97 120	538 586
2005-06 2006-07	Jack McClinton	163	102	519
2000-07	Jack McClinton	179	114	566
2007-08	Jack McClinton	200	116	617
2008-09	James Dews	147	35	381
-007 10	Junica DCVVJ	158	122	532

Year	Player	off	def t	otal
1950-51	Howard Keene			271
1951-52	Howard Keene			218
1952-54	No record available			
1954-55	Ken Ryskamp			181
1955-56	Ed Morris			322
1956-57	Ed Morris			246
1957-58	Dick Berghoff			278
1958-59	Harry Manushaw			372
1959-60	Harry Manushaw			321
1960-61	Ron Godfrey			256
1961-62	Mike McCoy			338
1962-63	Rick Barry			351
1963-64	Rick Barry			448
1964-65	Rick Barry			475
1965-66	Mike Wittman			260
1966-67	Billy Soens			330
1967-68	Billy Soens			299
1968-69	Wayne Canaday			
	•			319
1969-70	Wayne Canaday			327
1970-71	Willie Allen			316
1972-85	No team			200
1985-86	Eric Brown		170	208
1986-87	Tito Horford	59	178	241
1987-88	Tito Horford	65	206	271
1988-89	Eric Brown	81	168	249
1989-90	Joe Wylie	89	177	266
1990-91	Joe Wylie	110	169	279
1991-92	Constantin Popa	64	88	152
1992-93	Constantin Popa	76	121	197
1993-94	Constantin Popa	57	105	162
1994-95	Constantin Popa	76	114	190
1995-96	Steve Rich	70	90	160
1996-97	Tim James	88	108	196
1997-98	Tim James	90	173	263
1998-99	Tim James	83	163	246
1999-00	Mario Bland	90	147	237
2000-01	John Salmons	62	111	173
2001-02	James Jones	65	138	203
2002-03	James Jones	52	117	169
2003-04	Darius Rice	55	123	178
2004-05	Anthony King	91	134	231
2005-06	Anthony King	104	132	236
2006-07	Dwayne Collins	105	102	207
2007-08	Anthony King	83	156	239
2008-09	Dwayne Collins	95	132	227
2009-10	Dwayne Collins	85	140	225
2010-11	Reggie Johnson	126	221	347
	JJ			

Team Leaders - Assists / Blocked Shots / Steals

Year	Player	Assists
1985-86	Bryan Hughes	129
1986-87	Kevin Presto	117_
1987-88	Thomas Hocker	136
1988-89	Thomas Hocker	109
<u> 1989-90</u>	Thomas Hocker	139
1990-91	Jerome Scott	111_
<u> 1991-92</u>	Michael Gardner	98
1992-93	Michael Gardner	154
<u>1993-94</u>	Torey McCormick	85
<u>1994-95</u>	Kevin Norris	102
1995-96	Kevin Norris	111_
<u>1996-97</u>	Kevin Norris	142
1997-98	Kevin Norris	138
<u>1998-99</u>	Vernon Jennings	167
1999-00		
2000-01	John Salmons	115
2001-02	John Salmons	195
2002-03	Armondo Surratt	93
2003-04	Armondo Surratt	121
2004-05	Anthony Harris	133
2005-06	Guillermo Diaz	97
2006-07	Anthony Harris	110
2007-08	Lance Hurdle	82
	Jack McClinton	82
2008-09	Jack McClinton	91
2009-10	Malcolm Grant	117_
2010-11	Malcolm Grant	115

Year	Player	Blocks
1985-86	Tim Harvey	46
1986-87	Tito Horford	45
1987-88	Tito Horford	80
1988-89	Dennis Burns	36
1989-90	Joe Wylie	32
1990-91	Joe Wylie	37
1991-92	Constantin Popa	64
1992-93	Constantin Popa	85
1993-94	Constantin Popa	59
1994-95	Constantin Popa	55
1995-96	Tim James	50
1996-97	Tim James	64
1997-98	Tim James	45
1998-99	Tim James	65
1999-00	Elton Tyler	34
2000-01	Dwayne Wimbley	48
2001-02	James Jones	78
2002-03	James Jones	50
2003-04	Gary Hamilton	26
2004-05	Anthony King	86
2005-06	Anthony King	65
2006-07	Brian Asbury	20
2007-08	Anthony King	48
2008-09	Jimmy Graham	36
2009-10	Dwayne Collins	32
2010-11	Reggie Johnson	45

<u>Year</u>	Player	Steal
	Bryan Hughes	
	Kevin Presto	
1987-88	Dennis Burns	48
1988-89	Eric Brown	4
1989-90	Jake Morton	4.
	Jerome Scott	
	Jerome Scott	
1992-93	Steven Edwards	50
1993-94	Torey McCormick	4.
	Kevin Norris	
1995-96	Kevin Norris	4.
1996-97	Clifton Clark	4
1997-98	Kevin Norris	6
1998-99	Vernon Jennings	6
1999-00	Vernon Jennings	7.
	John Salmons	
	John Salmons	
2002-03	James Jones	4
2003-04	Robert Hite	6
2004-05	Robert Hite	4.
2005-06	Robert Hite	5
2006-07	Brian Asbury	4
2007-08	James Dews	2
2008-09	Dwayne Collins	3
	Durand Scott	
2010-11	Durand Scott	4.

^{*} Did not become an official NCAA statistic until 1985-86

Year-by-Year Stats

1955-56 Miami	FG-FGA 789-2043	Pct .386	3FG-FGA	Pct	FT-FTA 592-839	Pct .706	Reb 1271	Avg 48.9	PF-DQ 545-30	A	T0	Blk	Stl	Pts-Avg – 2170-83.5
Opponents	759-1976	.384			597-909	.657	1121	42.9	503-16					- 2115-81.3
1956-57 Miami Opponents	691-1892 786-1980	.365 .396			647-914 595-880	.708 .676	1198 1343	46.1 51.6	531-24 546-23					- 2029-78.0 - 2167-83.3
1957-58 Miami Opponents	654-1636 625-1640	.399 .381			433-623 391-585	.697 .668	999 943	45.4 42.8	419-12 435-20					- 1741-79.1 - 1641-74.6
1958-59 Miami Opponents	808-1910 769-2004	.421 .384			574-825 481-817	.696 .671	1252 1029	50.1 41.1	510-19 565-30					- 2190-87.6 - 2029-80.8
1959-60 Miami Opponents	882-1961 828-2034	.449 .407			663-897 536-793	.739 .676	1478 1398	54.7 51.8	562-19 619-36					- 2427-89.9 - 2192-81.2
1960-61 Miami Opponents	888-1924 766-1891	.462 .405			454-679 504-721	.671 .699	1395 1208	51.5 45.1	509-20 501-17					- 2230-82.6 - 2036-75.4
1961-62 Miami Opponents	841-1994 803-1875	.421 .426			387-567 439-666	.683 .659	1434 1198	55.2 46.1	492-26 431-13					- 2069-79.7 - 2045-78.7
1962-63 Miami Opponents	982-2151 880-2051	.457 .435			545-739 441-651	.738 .678	1559 1155	55.7 41.2	490-14 532-30					- 2509-89.6 - 2201-78.6
1963-64 Miami Opponents	991-2194 946-2060	.452 .459			593-780 460-707	.760 .645	1483 1268	54.9 46.9	545-19 577-33					- 2575-95.4 - 2352-87.1
1964-65 Miami Opponents	958-2077 865-1970	.461 .436			642-807 460-680	.796 .677	1462 1145	55.2 44.0	521-18 588-32					- 2558-98.4 - 2190-84.2
1965-66 Miami Opponents	850-1920 855-1971	.437 .434			571-806 498-751	.709 .663	1363 1299	52.4 50.0	539-21 581-27					- 2271-87.3 - 2208-84.9
1965-66 Miami Opponents	850-1920 855-1971	.437 .434			571-806 498-751	.709 .663	1363 1299	52.4 50.0	539-21 581-27					- 2271-87.3 - 2208-84.9
1966-67 Miami Opponents	809-1814 831-1839	.444 .452			514-712 429-629	.722 .682	1333 1081	51.3 41.7	490-26 499-27					- 2126-81.8 - 2091-80.4
1967-68 Miami Opponents	905-1936 937-2138	.467 .438			558-765 545-788	.729 .691	1337 1345	47.8 48.0	531-30 532-18					- 2368-84.6 - 2419-86.4
1968-69 Miami Opponents	777-1731 777-1702	.444 .457			431-607 494-684	.710 .722	1238 1017	51.6 41.1	492-23 448-15					- 1985-82.0 - 2048-85.0
1969-70 Miami Opponents	911-2069 992-2051	.442 .484			471-684 537-743	.692 .723	1289 1347	49.5 51.8	527-26 518-13					- 2293-88.2 - 2521-96.9
1970-71 Miami Opponents	849-1954 909-1893	.435 .480			445-723 555-793	.616 .669	1270 1335	48.8 51.3	542-22 544-19					- 2143-82.4 - 2373-91.3
1985-86 Miami Opponents	805-1692 902-1910	.476 .472			396-603 327-500	.657 .654	1059 1061	37.8 37.9	468-22 545-18	453 499	441 356	109 54	156 228	2006-71.6 2131-76.1
1986-87 Miami Opponents	869-1922 857-1954	.452 .439	127-332 151-370	.383 .408	467-686 470-710	.681 .662	363-791-1263 333-698-1150	40.7 37.1	609-24 621-29	491 435	534 433	128 48	169 282	2332-75.2 2335-75.3
1987-88 Miami Opponents	897-1826 922-2104	.491 .438	132-374 116-338	.353 .343	527-736 440-645	.716 .682	306-771-1151 431-668-1190	37.1 38.4	558-9 618-12	542 475	563 472	175 60	198 288	2453-79.1 5400-77.4
1988-89 Miami Opponents	1024-2083 1040-2129		173-496 146-385	.349 .379	588-832 552-838	.707 .659	317-739-1164 419-772-1302	37.5 42.0	678-23 666-23	583 516	513 542	102 62	287 256	2809-90.6 2778-89.6
1989-90 Miami Opponents	737-1723 800-1688	.428 .474	169-460 117-328	.367 .357	371-572 415-606	.649 .685	283-582-962 320-710-1146	34.4 40.9	518-16 506-22	406 407	407 471	77 71	245 163	2014-71.9 2132-76.1

Year-by-Year Stats

1990-91 Miami	FG-FGA 729-1657	Pct .440	3FG-FGA Pct 145-386 .376	424-604	Pct .702	Reb 333-542-1002	Avg 35.8	PF-DQ 524-24	A 381	TO 458	Blk 86	Stl 230	Pts-Avg 2027-72.4
Opponents 1991-92 Miami	770-1624 671-1692	.474	142-426 .333 128-404 .314		.671 .640	298-556-985 375-591-1098	35.2 34.3	551-16 701-8	425 372	442 500	84 131	190 259	2078-74.2 1941-60.7
Opponents	709-1627	.436	168-446 .377		.670	431-710-1141	35.7	645-7	440	516	129	248	2160-67.5
1992-93 Miami	692-1600	.433	186-521 .357		.599	392-586-978	36.2	575-21	449	421	128	421	1929-71.4
Opponents	683-1543	.443	138-356 .388		.693	389-664-1050	38.9	534-9	397	434	88	204	2004-74.2
1993-94 Miami	638-1523	.419	138-428 .322		.585	382-685-1067	39.5	537-15	413	543	141	191	1690-62.6
Opponents	645-1626	.397	172-466 .369		.676	412-616-1028	38.1	483-14	388	371	97	286	1909-70.7
1994-95 Miami	653-1627	.401	155-486 .319		.651	406-683-1089	38.9	542-15	377	485	123	218	1831-64.5
Opponents	658-1637	.402	177-546 .324		.669	410-664-1074	38.4	526-20	368	446	87	249	1888-67.4
1995-96 Miami	667-1577	.423	145-455 .319		.629	411-676-1087	38.8	542-10	392	477	121	224	1883-67.3
Opponents	662-1601	.413	186-514 .362		.673	370-630-1000	35.7	566-19	363	451	87	229	1873-66.9
1996-97 Miami	695-1169	.416	107-360 .297		.647	414-691-1105	38.1	560-17	406	488	173	235	1887-65.1
Opponents	632-1662	.380	146-507 .288		.666	445-681-1126	38.8	558-18	314	488	97	243	1821-62.8
1997-98 Miami	735-1669	.440	114-397 .287		.661	388-732-1120	40.0	563-11	395	496	120	259	1962-70.1
Opponents	634-1672	.379	165-571 .289		.648	422-660-1082	38.6	521	352	502	72	241	1836-65.6
1998-99 Miami	791-1671	.473	123-369 .333		.699	389-791-1180	39.3	521-8	458	575	158	259	2178-72.6
Opponents	695-1810	.384	193-614 .314		.644	429-607-1036	34.5	587	368	530	81	315	1950-65.0
1999-00 Miami	849-1971	.431	132-440 .300		.748	489-793-1282	37.7	615-10	498	504	126	286	2346-69.0
Opponents	741-1883	.394	190-637 .298		.680	467-738-1205	35.4	639	406	615	110	232	2127-62.6
2000-01 Miami	713-1728	.413	206-595 .346		.717	396-628-1024	35.3	567-10	409	434	137	257	2039-70.3
Opponents	677-1576	.430	187-541 .346		.707	372-711-1083	37.3	539	392	553	144	219	1963-67.7
2001-02 Miami	818-1902	.430	236-684 .345		.771	388-786-1174	36.7	593-5	525	460	190	285	2395-74.8
Opponents	754-1885	.400	208-673 .309		.675	453-780-1233	38.5	609	401	554	121	236	2156-67.4
2002-03 Miami	692-1627	.425	171-513 .333		.717	370-648-1018	36.4	557-11	393	463	119	272	1956-69.9
Opponents	664-1523	.436	183-503 .364		.692	318-653-971	34.7	517	348	497	113	240	1924-68.7
2003-04 Miami	793-1765	.449	177-523 .338	385-546	.705	387-673-1060	35.5	572-10	406	462	105	256	2148-71.6
Opponents	736-1629	.452	155-454 .341	440-647	.680	343-674-1017	33.9	514	409	514	111	243	2067-68.9
2004-05 Miami	761-1768	.430	197-561 .351		.673	433-714-1147	39.6	484-11	337	376	139	209	2071-71.4
Opponents	724-1700	.426	236-653 .361		.661	355-669-1024	35.3	503-7	369	398	117	170	2020-69.7
2005-06 Miami	825-1895	.435	218-625 .349		.697	446-741-1187	34.9	603-10	399	421	135	241	2308-67.9
Opponents	728-1756	.415	245-663 .370		.720	386-722-1108	32.6	584-5	447	479	126	192	2213-65.1
2006-07 Miami	833-1916	.435	208-588 .354		.702	451-673-1124	35.1	624-18	398	405	93	202	2279-71.2
Opponents	779-1681	.463	259-677 .383		.694	341-721-1062	33.2	588-9	460	442	136	171	2332-72.9
2007-08 Miami	867-1985	.437	236-613 .385		.747	433-860-1293	38.0	638-12	451	454	157	202	2542-74.8
Opponents	803-1972	.407	239-677 .353		.668	432-790-1222	35.9	678-17	400	494	136	218	2309-67.9
2008-09 Miami	796-1865	.427	251-682 .368		.683	463-809-1272	39.8	539-8	406	427	122	194	2325-72.7
Opponents	738-1863	.396	226-703 .321		.727	378-729-1107	34.6	618-18	427	412	125	205	2123-66.3
2009-10 Miami	843-1820	.463	245-670 .366		.678	385-801-1186	35.9	573-12	461	464	146	229	2390-72.4
Opponents	737-1813	.407	210-635 .331		.701	371-711-1082	32.8	584-14	417	448	105	239	2136-64.7
2010-11 Miami	872-1955	.446	283-750 .377		.725	429-879-1308	36.3	650-17	416	498	124	203	2579-71.6
Opponents	833-1999	.417	245-693 .354		.690	400-771-1171	32.5	674-14	447	430	120	255	2433-67.6

Overtime Games / 100-Point Games

Date	ME GAMES (32 Opponent	W/L	Score
12/29/48	Princeton	L (20T)	55-62
1/12/51	Tampa	L (0T)	75-77
2/6/51	La Salle	W (0T)	77-75
2/13/54	at Fla Southern	W (20T)	77-70
12/30/58	Miami (Ohio)	L (OT)	87-89
1/2/60	South Carolina	W (0T)	107-106
1/13/60	at Jacksonville	W (0T)	78-70
1/4/61	Miami (Ohio)	W (20T)	102-100
1/13/61	at Jacksonville	W (0T)	93-84
<u>1/6/62</u> 11/30/62	Oklahoma City Florida	L (OT) W (OT)	113-118
1/12/62	at Florida State	L (OT)	91-87 74-77
12/14/63	at Nevada	W (0T)	81-78
12/28/63	vs. Syracuse	L (OT)	85-86
2/15/64	at Loyola (N.O.)	W (OT)	97-90
12/28/65	Louisville	L (0T)	84-85
2/1/69	Morehead State	W (OT)	92-91
3/1/69	Florida State	L (0T)	86-89
2/13/70	at Pepperdine	L (0T)	90-93
2/19/71	vs. Oklahoma City	L (0T)	91-94
1/29/71	at Fla Southern	L (0T)	95-96
1/18/86	Arizona	L (0T)	74-81
12/29/86	vs. Yale	W (0T)	78-75
1/24/87	Marquette	W (0T)	91-89
1/31/87	at San Diego St	W (0T)	83-82
2/1/88	vs. Marist	W (0T)	79-76
2/4/88	Monmouth	L (OT)	62-64
1/3/89	at Rutgers	W (0T)	99-94
2/6/89	South Florida	W (20T)	106-104
1/1/90 1/18/90	at George Mason Florida State	W (0T) W (20T)	101-91
12/19/90	at SMU	L (20T)	101-97 88-93
12/27/90	vs. Miami (Ohio)	L (20T)	99-101
2/11/91	Memphis State	L (OT)	82-83
3/4/92	Seton Hall	L (0T)	82-90
2/25/95	at Boston College	W (0T)	77-71
2/28/95	Pittsburgh	W (OT)	76-68
12/23/95	Clemson	L (0T)	52-66
2/20/96	at St. John's	W (20T)	96-91
1/18/97	Georgetown	W (0T)	68-65
3/5/97	vs. St. John's	W (0T)	76-68
1/20/99	Connecticut	L (0T)	68-70
3/5/00	St. John's	W (0T)	74-70
1/15/02	Pittsburgh	W (0T)	76-69
1/19/02	Providence	W (20T)	102-96
3/7/02	vs. Georgetown	W (0T)	84-76
12/3/02	at Florida Atlantic	L (OT)	73-74
12/21/02 1/4/03	vs. Florida North Carolina	L (20T)	93-94
<u>1/4/03</u> 1/11/03	at Connecticut	W (OT) L (OT)	64-61 80-83
2/8/03	Villanova	L (0T)	67-72
1/10/04	Pittsburgh	L (20T)	80-84
1/31/04	Georgetown	L (OT)	80-87
2/4/04	at Rutgers	L (0T)	70-72
2/11/04	Boston College	L (0T)	72-74
11/27/04	vs. Xavier	L (0T)	70-83
2/6/05	Maryland	W (OT)	75-73
1/29/06	at Florida State	W (0T)	84-78
2/8/06	NC State	L (20T)	77-86
2/28/07	at Clemson	L (0T)	70-74
3/3/07	Florida State	L (0T)	90-98
3/9/07	vs. Boston College	L (0T)	71-74
1/19/08	at NC State	L (0T)	77-79
3/8/08	at Florida State	L (0T)	72-75
1/25/09	Virginia Tech	L (OT)	83-88
1/27/09	at NC State	L (OT)	81-84
2/7/09	at Duke	L (OT)	75-78
2/5/11	vs. Virginia vs. Virginia	W (OT) W (OT)	70-68 69-62
3/10/11		W (1111)	

					12/19/63	Rollins	W	108	90	1/5/70	Rhode Island	W	105	95
	100-POINT GA	MEC			1/4/64	Rhode Island	W	105	88	1/23/70		W	103	92
Date		W/L	UM		1/23/64	La Salle	W	121	99	2/7/70	Florida A&M	W	118	111
	Opponent Florida Southern	W/L W	106		1/28/64	at Rollins	W	127	85	2/17/70	La Salle	W	103	96
1/9/52 1/17/55		W	100	43 76	1/29/64	at Tampa	W	134	104	1/8/71	at Florida State	Ľ	106	114
	Tampa	W	105	89	2/4/64	Jacksonville	W	117	92	2/27/71	Florida State	W	100	94
2/17/55 1/24/57	at Tampa		100	95	2/18/64	Florida Southern	W	120	79	1/31/86	vs. Brooklyn Co.	W	102	93
1/8/58	Kentucky Weslyan Stetson	W W	100	80	12/1/64	Tampa	W	136	119	1/9/87	vs. PR-Rio Piedras	W	111	64
	Rollins	W	103	80 87	1/13/65	Florida Southern	W	124	93	2/18/87	Florida International	W	102	81
12/3/58		W	113	71	1/16/65	Jacksonville	W	127	99	2/28/87	Coppin State	W	115	76
12/5/58	Tampa Florida Southern	W	107	80	1/23/65	at Rollins	W	128	92		Alabama State	W	110	107
12/8/58 1/31/59	Western Kentucky	W	107	95	1/30/65	Oklahoma City	W	115	92		vs. American	W	104	70
2/23/59	Morehead State	W	109	95 85	2/2/65	Miami (Ohio)	W	115	95	3/5/88	Central Florida	W	100	80
12/1/59	Rollins	W	110	86	2/9/65	Tampa	W	141	110	-,-,	MD-Eastern Shore	W	108	80
12/1/39	Jacksonville	W	106	98	2/13/65	Loyola (La.)	W	115	86	11/28/88	Oral Roberts	W	108	103
12/3/39		W	110	93	2/20/65	Houston	W	103	91	12/10/88	Duke	Ĺ	102	117
1/2/60	South Carolina	W (OT)	107	106	2/23/65	Rollins	W	148	79		Long Island Univ.	W	102	66
2/18/60	Florida Southern	W (01)	121	85	12/1/65	Tampa	W	120	91		vs. Pennsylvania	W	102	69
2/10/00	Kentucky Weslyan	W	104	95	12/18/65	Ohio University	W	105	100	1/28/89	Marquette	W	106	90
2/27/60	Florida State	W	107	89	1/28/66	at Florida Southern	W	101	80	2/4/89	Brigham Young	W	107	86
1/4/61	Miami (Ohio)	W (20T)		100	2/12/66	Jacksonville	W	117	104	2/6/89	South Florida	W (20T)	106	104
2/1/61	Rollins	W (201)	103	75	2/28/66	Florida State	W	112	90	2/8/89	Tennessee Tech	W	111	101
2/18/61	at Tampa	W	108	99	3/5/66	La Salle	W	108	102	2/22/89	at Texas	L	104	123
1/6/62	Oklahoma City	L (OT)	113	118	1/10/67	Oklahoma City	W	111	109	3/2/89	Savannah State	W	107	98
	Florida Southern	W	116	93	1/14/67	Jacksonville	W	106	86	1/1/90	at George Mason	W (0T)	101	91
1/9/63	at Jacksonville	w	103	91	1/19/67	Florida Southern	W	102	83	1/18/90	Florida State	W (20T)	101	97
1/30/63	at Rollins	W	120	72	3/1/67	Florida State	W	110	90	2/16/99	Villanova	W	103	82
2/5/63	Jacksonville	W	112	105	12/6/67	at Hawaii	W	102	83	11/30/99	Bethune-Cookman	W	102	75
2/9/63	Louisville	W	112	84	12/12/67	Tampa	W	104	103	1/19/02	Providence	W (20T)	102	96
2/12/63	Rollins	W	114	75	12/27/67	Dartmouth	W	100	81	1/3/04	Savannah State	W	105	65
2/18/63	Tampa	W	112	91	12/28/67	New York Univ.	W	102	91	11/9/07	Florida Southern	W	104	61
12/3/63	Tampa	W	101	95	1/6/68	Pittsburgh	W	100	84	11/16/09	Nova Southeastern	W	108	58
	at St. Mary's (Calif.)	W	101	86	2/10/68	Florida A&M	W	108	98					
,, 03		.,			2/24/68	Creighton	W	106	93					
				1										

OPPONENT 100-POINT GAMES

	Date	Opponent	W/L	UM	Opp.	2/17/66	at Houston	L	96	111	12/21/85	at UCLA	L	64	1
l	1/25/52	Western Kentucky	L	74	102	3/5/66	La Salle	W	108	102	2/19/86	at Duke	L	82	1
l	12/21/53	Ohio State	L	81	106	12/3/66	Florida	L	88	113	2/22/86	Notre Dame	L	73	1.
	2/11/54	at Stetson	L	56	108	1/10/67	Oklahoma City	W	111	109	12/6/86	at North Carolina	L	77	1.
	2/20/56	Morehead State	L	89	102	2/18/67	Houston	L	86	105	2/26/87	at Florida State	L	84	1
l	12/3/56	Kentucky	L	75	114	12/7/67	at Hawaii	L	76	110	11/27/87	vs. Michigan	L	76	1
l	12/8/56	at Akron	L	80	106	12/12/67	Tampa	W	104	103	12/21/87	Alabama State	W	110	1
l	2/5/59	at Stetson	L	97	110	1/12/68	at Florida State	L	93	122	12/30/87	vs. Purdue	L	82	1
l	1/2/60	South Carolina	W (0T)	107	106	2/15/68	at Houston	L	64	106	1/6/88	at Duke	L	69	1
l	3/8/60	vs. Western Ky.	L	84	107	12/6/68	vs. Florida State	L	84	111	2/27/88	DePaul	L	82	1
l	12/10/60	at Brigham Young	L	80	112	12/7/68	vs. Florida	L	62	111	11/28/88	Oral Roberts	W	108	1
l	1/4/61	Miami (Ohio)	W (20T)	102	100	12/12/69	at UCLA	L	69	127	12/10/88	Duke	L	102	1
l	12/4/61	at Morehead State	L	81	107	1/9/70	at Florida State	L	63	114	12/19/88	at Florida	L	81	1
	1/6/62	Oklahoma City	L (0T)	113	118	1/10/70	at Jacksonville	L	87	121	1/7/89	at Georgetown	L	79	1
l	1/30/62	at Tampa	L	95	113	1/24/70	at Stetson	L	88	116	1/24/89	Providence	L	91	1
l	2/10/62	Loyola (La.)	L	70	113	1/29/70	at Tulane	L	90	105	2/1/89	New Mexico	L	93	1
l	2/5/63	Jacksonville	W	112	105	2/7/70	Florida A&M	W	118	111	2/6/89	South Florida	W (20T)	106	1
l	3/19/63	vs. Providence	L	96	106	2/12/70	at Centenary	L	86	107	2/8/89	Tennessee Tech	W	111	1
l	1/9/64	at Florida	L	91	114	2/14/70	at Houston	L	98	118	2/22/89	at Texas	L	104	1.
l	1/29/64	at Tampa	W	134	104	2/28/70	Florida State	L	96	112	1/10/90	Kansas	L	73	1
l	12/1/64	at Tampa	W	136	119	3/4/70	Jacksonville	L	97	108	1/27/90	at Notre Dame	L	60	10
l	2/9/65	Tampa	W	141	110	12/29/70	,	L	77	111	2/21/90	at Providence	L	67	10
	12/9/65	at San Francisco	L	89	105	1/8/71	at Florida State	L	106	114		Miami (Ohio)	L (20T)	99	10
	12/18/65	Ohio University	W	105	100	1/9/71	at Jacksonville	L	82	124	1/3/07	at North Carolina	L	64	10
	1/12/66	at Florida	1	66	111	1/23/71	at Creighton	- 1	84	104					

2/12/66 Jacksonville W 117 104 2/6/71 Loyola (La.)

Home Attendances

TOP 10 HOME ATTENDANCE

Att	Opponent	Site	Kesult	Score	Date
15,147	Connecticut	Miami Arena	L	70-68 (OT)	1/20/99
11,263	Connecticut	Miami Arena	L	75-67	3/4/95
11,051	Ohio State	National Car Rental Center	W	72-64	12/27/98
10,896	Georgetown	Miami Arena	L	75-58	2/15/92
10,497	Rutgers	Miami Arena	W	68-63	2/27/99
10,419	Georgetown	Miami Arena	W	68-65 (OT)	1/18/97
10,231	Connecticut	Miami Arena	L	77-58	1/18/92
10,140	North Carolina	National Car Rental Center	L	78-68	12/18/99
10.135	Connecticut	Miami Arena	W	68-66	2/2/02
10,037	Notre Dame	Miami Arena	L	90-77	2/23/02
	15,147 11,263 11,051 10,896 10,497 10,419 10,231 10,140 10,135	15,147 Connecticut 11,263 Connecticut 11,051 Ohio State 10,896 Georgetown 10,497 Rutgers 10,419 Georgetown 10,231 Connecticut 10,140 North Carolina 10,135 Connecticut	15,147 Connecticut Miami Arena 11,263 Connecticut Miami Arena 11,051 Ohio State National Car Rental Center 10,896 Georgetown Miami Arena 10,497 Rutgers Miami Arena 10,419 Georgetown Miami Arena 10,231 Connecticut Miami Arena 10,140 North Carolina National Car Rental Center 10,135 Connecticut Miami Arena	15,147 Connecticut Miami Arena L 11,263 Connecticut Miami Arena L 11,051 Ohio State National Car Rental Center W 10,896 Georgetown Miami Arena L 10,497 Rutgers Miami Arena W 10,419 Georgetown Miami Arena W 10,231 Connecticut Miami Arena L 10,140 North Carolina National Car Rental Center L 10,135 Connecticut Miami Arena W	15,147 Connecticut Miami Arena L 70-68 (OT) 11,263 Connecticut Miami Arena L 75-67 11,051 Ohio State National Car Rental Center W 72-64 10,896 Georgetown Miami Arena L 75-58 10,497 Rutgers Miami Arena W 68-63 10,419 Georgetown Miami Arena W 68-65 (OT) 10,231 Connecticut Miami Arena L 77-58 10,140 North Carolina National Car Rental Center L 78-68 10,135 Connecticut Miami Arena W 68-66

YEARLY HO	ME ATTENDANCE				Conference	e Games	
Year	Site	Total	Games	Avg	Total	Games	Avg
1985-86	Knight Center	54,544	18	3,030	_	_	
1986-87	Knight Center	43,129	17	2,537	_	_	
1987-88	Knight Center	41,343	18	2,297	_	_	_
1988-89	Miami Arena	48,968	17	2,880	_	_	_
1989-90	Miami Arena	33,505	16	2,094	_	_	_
1990-91	Miami Arena	33,406	15	2,227	_	_	_
1991-92	Miami Arena	56,677	14	4,048	46,380	9	5,153
1992-93	Miami Arena	51,262	15	3,417	41,169	9	4,574
1993-94	Miami Arena	38,219	15	2,548	28,154	9	3,128
1994-95	Miami Arena	53,953	15	3,597	43,630	9	4,848
1995-96	Miami Arena	46,150	16	2,884	34,186	9	3,798
1996-97	Miami Arena	60,517	15	4,034	48,093	9	5,344
1997-98	Miami Arena	65,958	14	4,711	47,132	9	5,236
1998-99	Miami Arena	75,560	13	5,812	57,609	9	6,401
1999-00	Miami Arena	63,920	16	3,995	33,268	8	4,159
2000-01	Miami Arena	46,364	16	2,898	26,718	8	3,340
2001-02	Miami Arena	74,415	16	4,651	51,248	8	6,406
2002-03	Miami Arena/BUC	50,397	14	3,600	35,203	8	4,400
2003-04	BankUnited Center	45,813	18	2,545	26,160	8	3,270
2004-05	BankUnited Center	68,842	16	4,303	51,027	8	6,378
2005-06	BankUnited Center	68,247	16	4,265	46,091	8	5,761
2006-07	BankUnited Center	51,974	15	3,465	34,065	8	4,258
2007-08	BankUnited Center	69,152	16	4,322	49,115	8	6,139
2008-09	BankUnited Center	72,599	16	4,537	45,155	8	5,644
2009-10	BankUnited Center	75,411	16	4,713	44,319	8	5,540
2010-11	BankUnited Center	80,963	17	4,763	47,048	8	5,881
Totals		1,471,288	410	3,589	835,770	168	4,975

MIAMI'S RECORD AT...

<u>rear</u>	Home Site	Home	(Site lotal)	Away	<u> Neutrai</u>	<u>iotai </u>
1985-86	Knight Center	12-6		1-8	1-0	14-14
1986-87	Knight Center	9-8		1-6	5-2	15-16
1987-88	Knight Center	11-7	(32-21)	3-5	3-2	17-14
1988-89	Miami Arena	12-5		2-6	5-1	19-12
1989-90	Miami Arena	11-5		2-8	0-2	13-15
1990-91	Miami Arena	8-7		0-11	1-1	9-19
1991-92	Miami Arena	4-10		0-11	4-3	8-24
1992-93	Miami Arena	10-5		0-10	0-2	10-17
1993-94	Miami Arena	5-10		2-9	0-1	7-20
1994-95	Miami Arena	11-4		4-8	0-1	15-13
1995-96	Miami Arena	12-4		2-8	1-1	15-13
1996-97	Miami Arena	12-3		3-9	1-1	16-13
1997-98	Miami Arena	11-3		7-5	0-2	18-10
1998-99	Miami Arena	11-2		10-3	2-2	23-7
1999-00	Miami Arena	11-4		8-2	4-4	23-11
2000-01	Miami Arena	12-4		4-8	0-1	16-13
2002-03	Miami Arena	5-0	(135-66)			
	BankUnited Center	4-5		2-10	0-2	11-17
2003-04	BankUnited Center	10-8		3-6	1-2	14-16
2004-05	BankUnited Center	11-5		5-6	0-2	16-13
2005-06	BankUnited Center	11-5		4-8	3-3	18-16
2006-07	BankUnited Center	8-7		3-9	1-4	12-20
2007-08	BankUnited Center	14-2		4-6	5-3	23-11
2008-09	BankUnited Center	12-4		5-7	2-2	19-13
2009-10	BankUnited Center	12-4		2-8	6-1	20-13
2010-11	BankUnited Center	13-4	(95-44)	4-9	4-2	21-15
Totals		262-131		81-186	49-47	392-365

Regular Season Tournaments

1954-5	5	
Mosts (Mosts	ay Tournament	
(1 1101119 12/17	omery, Ala.) vs. Tennessee	L. 89-
12/18	vs. Washington 8	Lee W, 80-
		,
1955-50 Orango	6 Bowl Classic (Mi	ami Ela \
orange 12/29	vs. Tulane	aiiii, Fid.) W. 86-
12/30	vs. Tulane vs. West Virginia	W, 86- L, 83-
Conical	Bowl Classic (Mo	
3 e 1110f 1 1/04	vs. Memphis Stat	pii e, Aia.) e 79-
1/05	vs. Clemson	L, 98-
1956-5	7	
	, Bowl Classic (Mi	ami. Fla.)
12/27	vs Connecticut	1 74-
12/28	vs. Valparaiso vs. Seton Hall	L, 81-
12/29	vs. Selon Hall	L, 92-
1957-5	8	
Montgo	mery Classic	
(Montg 12/12	omery, Ala.) vs. Mississippi	L, 66-
12/13	vs. Texas Christiai	1 L, 82-
		-, - -
1958-59 Stool B	9 owl Classic (Pitts	hurah Da
12/12	vs. Pittsburgh	1 69-
12/13	vs. Clemson	L, 66-
The Cit	adel Invitational	
	ston, S.C.)	I
12/20	vs. The Citadel	L, 93-
U.,	ne Classic	
Hurrica 12/29	vs. Tulane	W, 94-
12/30	vs. Miami (Ohio)	L, 89-87 (C
1959-60 Hurrica	v ne Classic	
12/28	vs. Brigham Youn	g W, 110- W, 87-
42/20	vs. Xavier	1/1/07
12/29	vs. Naviei	VV, 0/-
		VV, 07-
1960-6 Hurrica	1 ne Classic	
1960-6 Hurrica 12/28	1 ne Classic vs. Army	
	1 ne Classic	
1960-6 Hurrica 12/28 12/29	1 ne Classic vs. Army vs. Holy Cross	
1960-6 Hurrica 12/28 12/29 1961-6 Hurrica	1 ne Classic vs. Army vs. Holy Cross 2 ne Classic	W, 82- W, 77-
1960-6 Hurrica 12/28 12/29 1961-6 Hurrica 12/28	1 ne Classic vs. Army vs. Holy Cross 2 ne Classic vs. Miami (Ohio)	W, 82- W, 77- W, 83-
1960-6 Hurrica 12/28 12/29 1961-6 Hurrica 12/28	1 ne Classic vs. Army vs. Holy Cross 2 ne Classic	W, 82- W, 77- W, 83-
1960-6 Hurrica 12/28 12/29 1961-6 Hurrica 12/28 12/29 1962-6	ne Classic vs. Army vs. Holy Cross ne Classic vs. Miami (Ohio) vs. Temple	W, 82- W, 77- W, 83-
1960-6 Hurrica 12/28 12/29 1961-6 Hurrica 12/28 12/29 1962-6 Hurrica	ne Classic vs. Army vs. Holy Cross ne Classic vs. Miami (Ohio) vs. Temple ne Classic	W, 82- W, 77- W, 83- L, 85-
1960-6 Hurrica 12/28 12/29 1961-6 Hurrica 12/29 1962-6 Hurrica 12/27	ne Classic vs. Army vs. Holy Cross ne Classic vs. Miami (Ohio) vs. Temple ne Classic vs. Cornell	W, 82- W, 77- W, 83- L, 85-
1960-6 Hurrica 12/28 12/29 1961-6 Hurrica 12/29 1962-6 Hurrica 12/27	ne Classic vs. Army vs. Holy Cross ne Classic vs. Miami (Ohio) vs. Temple ne Classic	W, 82- W, 77- W, 83- L, 85-
1960-6 Hurrica 12/28 12/29 1961-6 Hurrica 12/29 1962-6 Hurrica 12/27 12/28	ne Classic vs. Army vs. Holy Cross ne Classic vs. Miami (Ohio) vs. Temple ne Classic vs. Cornell vs. Pittsburgh	W, 82- W, 77- W, 83- L, 85-
1960-6 Hurrica 12/28 12/29 1961-6 Hurrica 12/29 1962-6 Hurrica 12/27 12/28 1963-6 Hurrica	ne Classic vs. Army vs. Holy Cross ne Classic vs. Miami (Ohio) vs. Temple ne Classic vs. Cornell vs. Pittsburgh 4 ne Classic	W, 82- W, 77- W, 83- L, 85- W, 94- W, 86-
1960-6 Hurrica 12/28 12/29 1961-6 Hurrica 12/29 1962-6 Hurrica 12/27 12/28 1963-6 Hurrica 12/27	ne Classic vs. Army vs. Holy Cross ne Classic vs. Miami (Ohio) vs. Temple ne Classic vs. Cornell vs. Pittsburgh ne Classic vs. Army	W, 82- W, 77- W, 83- L, 85- W, 94- W, 86-
1960-6 Hurrica 12/28 12/29 1961-6 Hurrica 12/29 1962-6 Hurrica 12/27 12/28 1963-6	ne Classic vs. Army vs. Holy Cross ne Classic vs. Miami (Ohio) vs. Temple ne Classic vs. Cornell vs. Pittsburgh 4 ne Classic	W, 82- W, 77- W, 83- L, 85- W, 94- W, 86-
1960-6 Hurrica 12/28 12/29 1961-6 Hurrica 12/29 1962-6 Hurrica 12/27 12/28 1963-6 Hurrica 12/27 12/28	ne Classic vs. Army vs. Holy Cross ne Classic vs. Miami (Ohio) vs. Temple ne Classic vs. Cornell vs. Pittsburgh 4 ne Classic vs. Army vs. Syracuse	W, 82- W, 77- W, 83- L, 85- W, 94- W, 86- W, 79- L, 86-85 (0
1960-6 Hurrica 12/28 12/29 1961-6 Hurrica 12/28 12/29 1962-6 Hurrica 12/27 12/28 1963-6 Hurrica 12/27 12/28	ne Classic vs. Army vs. Holy Cross ne Classic vs. Miami (Ohio) vs. Temple ne Classic vs. Cornell vs. Pittsburgh ne Classic vs. Army vs. Syracuse bowl (Pittsburgh,	W, 82- W, 77- W, 83- L, 85- W, 94- W, 86- W, 79- L, 86-85 (0
1960-6 Hurrica 12/28 12/29 1961-6 Hurrica 12/28 12/29 1962-6 Hurrica 12/27 12/28 1963-6 Hurrica 12/27 12/28	ne Classic vs. Army vs. Holy Cross ne Classic vs. Miami (Ohio) vs. Temple ne Classic vs. Cornell vs. Pittsburgh ne Classic vs. Army vs. Syracuse bowl (Pittsburgh,	W, 82- W, 77- W, 83- L, 85- W, 94- W, 86- W, 79- L, 86-85 (0
1960-6 Hurrica 12/28 12/29 1961-6 Hurrica 12/29 1962-6 Hurrica 12/27 12/28 1963-6 Hurrica 12/27 12/28	ne Classic vs. Army vs. Holy Cross ne Classic vs. Miami (Ohio) vs. Temple ne Classic vs. Cornell vs. Pittsburgh 4 ne Classic vs. Army vs. Syracuse 5 owl (Pittsburgh, vs. Duquesne vs. Pittsburgh	W, 82- W, 77- W, 83- L, 85- W, 94- W, 86- W, 79- L, 86-85 (0
1960-6 Hurrica 12/28 12/29 1961-6 Hurrica 12/29 1962-6 Hurrica 12/27 12/28 1963-6 Hurrica 12/27 12/28 1964-6 Steel B 12/4 12/5 Hurrica	ne Classic vs. Army vs. Holy Cross ne Classic vs. Miami (Ohio) vs. Temple ne Classic vs. Cornell vs. Pittsburgh te Classic vs. Army vs. Syracuse bwl (Pittsburgh, vs. Duquesne vs. Pittsburgh re Classic	W, 82- W, 77- W, 83- L, 85- W, 94- W, 86- W, 79- L, 86-85 (0
1960-6 Hurrica 12/28 12/29 1961-6 Hurrica 12/29 1962-6 Hurrica 12/27 12/28 1963-6 Hurrica 12/27 12/28 1964-6 Steel B 12/4 12/5 Hurrica 12/4	ne Classic vs. Army vs. Holy Cross ne Classic vs. Miami (Ohio) vs. Temple ne Classic vs. Cornell vs. Pittsburgh 4 ne Classic vs. Army vs. Syracuse 5 owl (Pittsburgh, vs. Duquesne vs. Pittsburgh ne Classic	W, 82- W, 77- W, 83- L, 85- W, 94- W, 86- W, 79- L, 86-85 (0
1960-6 Hurrica 12/28 12/29 1961-6 Hurrica 12/29 1962-6 Hurrica 12/27 12/28 1963-6 Hurrica 12/27 12/28	ne Classic vs. Army vs. Holy Cross ne Classic vs. Miami (Ohio) vs. Temple ne Classic vs. Cornell vs. Pittsburgh te Classic vs. Army vs. Syracuse bwl (Pittsburgh, vs. Duquesne vs. Pittsburgh re Classic	W, 82- W, 77- W, 83- L, 85- W, 94- W, 86- W, 79- L, 86-85 (0
1960-6 Hurrica 12/28 12/29 1961-6 Hurrica 12/29 1962-6 Hurrica 12/27 12/28 1963-6 Hurrica 12/27 12/28 1964-6 Steel B 12/4 12/5 Hurrica 12/27	ne Classic vs. Army vs. Holy Cross ne Classic vs. Miami (Ohio) vs. Temple ne Classic vs. Cornell vs. Pittsburgh temple se Classic vs. Army vs. Syracuse se Wil (Pittsburgh, vs. Duquesne vs. Pittsburgh me Classic vs. Army vs. Syracuse	W, 82- W, 77- W, 83- L, 85- W, 94- W, 86- W, 79- L, 86-85 (0
1960-6 Hurrica 12/28 12/29 1961-6 Hurrica 12/29 1962-6 Hurrica 12/27 12/28 1963-6 Hurrica 12/27 12/28 1964-6 Steel B 12/4 12/5 Hurrica 12/25 Hurrica 12/25 Hurrica 12/28	ne Classic vs. Army vs. Holy Cross ne Classic vs. Miami (Ohio) vs. Temple ne Classic vs. Cornell vs. Pittsburgh ne Classic vs. Army vs. Syracuse bowl (Pittsburgh, vs. Duquesne vs. Pittsburgh re Classic vs. Army vs. Syracuse bowl (Pittsburgh, vs. Maryland	W, 82- W, 77- W, 83- L, 85- W, 94- W, 86- W, 79- L, 86-85 (0

1966-67 Volunteer Classic	1988-89 Chaminade Classic
12/16 vs. Clemson L, 73-64	12/23 vs. St. Louis L, 86-73
12/17 vs. Auburn W, 87-73	12/24 vs. Eastern Illinois W, 83-68
12/17 13:7/400411 11/07/73	12/25 vs. Old Dominion W, 77-76
Hurricane Classic	
12/27 vs. Pennsylvania W, 82-78	Eastern Airlines Palm Beach Classic
12/28 vs. Western Kentucky L, 94-89	(Palm Beach, Fla.)
1967-68	12/28 vs. Penn W, 102-69 12/30 vs. Wichita State W, 81-59
Hurricane Classic	12/30 VS. WICHILA STATE W, 61-39
12/27 vs. Dartmouth W, 100-81	1989-90
12/28 vs. NYU W, 102-91	Eastern Airlines Palm Beach Classic
	(Palm Beach, Fla.)
1968-69	12/27 vs. Lehigh L, 83-59
Sunshine State Classic (Jacksonville, Fla.)	12/29 vs. Boston College L, 69-60
12/6 vs. Florida State L, 111-84	1000.01
12/7 vs. Florida L, 111-62	1990-91 Eastern Airlines Palm Beach Classic
Marshall Tournament	(Palm Beach, Fla.)
(Huntington, W.Va.)	12/27 vs. Miami (Ohio) L, 101-99
12/20 vs. Yale W, 77-71	12/28 vs. Mississippi St. W, 74-67
12/21 vs. Maryland L, 95-92	
	1991-92
Hurricane Classic	San Juan Shootout
12/27 vs. Pittsburgh W, 72-70 12/28 vs. Illinois L, 86-76	(San Juan, Puerto Rico) 11/29 vs. Maine W, 62-57
12/20 V3. IIIIIIUI3 L, 00-/0	11/29 vs. Maine w, 62-37 11/30 vs. Eastern Kentucky L, 66-61
1969-70	12/1 vs. Tennessee W, 72-60
Steel Bowl (Pittsburgh, Pa.)	
12/5 vs. Pittsburgh W. 85-67	Palm Beach Classic
12/6 vs. Duquesne L, 94-88	(Palm Beach, Fla.)
Humisana Classic	12/27 vs, Marshall W, 70-55
Hurricane Classic 12/29 vs. Seton Hall L, 76-69	12/29 vs. George Washington L, 78-64
12/29 VS. Seton Hall L, 76-69 12/30 VS. Ohio L, 99-74	1994-95
12/30 V3. OHIO L, 37-74	Orange Bowl Classic (Miami, Fla.)
1970-71	12/28 vs. UNLV L, 56-55
Husker Classic (Lincoln, Neb.)	
12/18 vs. Nebraska L, 85-58	1995-96
12/19 vs. Oklahoma City L, 94-91 (OT)	Orange Bowl Classic (Miami, Fla.)
1985-86	12/27 vs. Tennessee L, 56-54
AMI Classic	1996-97
11/29 vs. Georgia State W. 82-77	Orange Bowl Classic (Miami, Fla.)
11/30 vs. Georgia W, 81-78	12/28 vs. DePaul W, 61-45
Orango Poud Tournamant	1007.09
Orange Bowl Tournament 12/27 vs. Brown L, 62-61	1997-98 Orange Bowl Classic (Miami, Fla.)
12/27 vs. blown L, 62-61 12/28 vs. Manhattan W, 79-61	12/27 vs. Georgia Tech L, 69-61
12, 25 13. mannattan 11, 17 01	12, 27 13, deorgia (eti 1, 0) 01
1986-87	1998-99
AMI Classic	Orange Bowl Classic (Sunrise, Fla.)
11/28 vs. Central Florida W, 64-54	12/27 vs. Ohio State W, 72-64
11/29 vs. Penn State L, 74-61	1000.00
Palm Beach Hurricane Classic	1999-00 Orange Bowl Classic (Sunrise, Fla.)
12/29 vs. Yale W, 78-75 (OT)	12/18 vs. North Carolina L, 78-68
12/30 vs. Stanford W, 71-58	12, 10 V3. North Carolina L, 70-00
,	San Juan Shootout
Puerto Rico Tournament	(San Juan, Puerto Rico)
1/8 vs. Bayamon (PR) W, 75-54	12/20 vs. UL-Lafayette L, 66-60
1/9 vs. Rio Piedras (PR) W. 111-64	12/21 vs. Detroit-Mercy W, 68-64
1/10 vs. Radford W, 66-62	12/22 vs. Illinois State L, 87-78
1987-88	2000-01
Great Alaska Shootout	Orange Bowl Classic (Sunrise, Fla.)
(Anchorage, Alaska)	12/16 vs. Nebraska L, 72-64
11/27 vs. Michigan L, 109-76	, 10 13.11CD1u3Ru L, 12 UT
11/28 vs. Duguesne W, 84-73	2001-02
11/29 vs. Alaska-Anchorage L, 78-77	Paradise Jam (U.S. Virgin Islands)
City of Minusi Classic (Minusi Flat)	11/18 vs. Eastern Michigan W, 93-56 11/19 vs. UAB W, 81-79
City of Miami Classic (Miami, Fla.)	11/19 vs. UAB W, 81-79
12/4 vs. Colgate W, 96-68	11/20 vs. Clemson W, 67-65
12/5 vs. South Carolina L, 76-63	Orange Bowl Classic (Miami, Fla.)
Eastern Airlines Palm Beach Classic	12/15 vs. Indiana W, 58-53
(Palm Beach, Fla.)	<u>, 15 151114114114 111, 50 55</u>
12/29 vs. American W, 104-70	2002-03
12/30 vs. Purdue L, 110-82	Orange Bowl Classic (Miami, Fla.)
	12/21 vs. Florida L, 94-93 (20T)

2003-04 Las Vegas Tournament (Coral Gables, Fla.) 11/21 vs. Lubbock Christian W, 86-66 11/23 vs. UL-Monroe W, 78-60 Las Vegas Tournament (Las Vegas, Nev.) 11/25 vs. Rhode Island 11/26 vs. Bradley Orange Bowl Classic (Miami, Fla.) 12/20 vs. Temple W, 72-66 2004-05 Orange Bowl Classic (Miami, Fla.)

11/27	vs. Xavier	L, 83-70 (OT)
2005-0		
BCA CI	assic (Seattle,	Wash.)

BCA Classic (Seattle, Wash.)				
11/13	vs. Texas-Arlington	W, 76-65		
11/14	vs. Air Force	L, 53-57		
11/15	vs. WiscGreen Bay	W, 80-54		
Orange Bowl Classic (Sunrise, Fla.)				

12/31	vs. Loui	sville	(Jui	L, 58-43
2006-07	,			

(Evansville, Ind.)				
11/17	vs. Evansville	W, 74-69		
11/18	vs. Buffalo	L, 60-57		
11/19	vs. Cleveland State	L, 78-67		

Orange	Bowl Classic (Mia	ami, Fla.)
12/30	vs. Nebraska	L, 82-67

2007-08

ruerto San Ju	i Kico Tip-Oπ Ian, Puerto Rico)	
1/15	vs. Marist	W, 85-61
1/16	vs. VCU	W, 69-63
1/18	vs. Providence	W, 64-58

Orange	Bowl Classic (S	Sunrise, Fla.)
12/29	Bowl Classic (S vs. Winthrop	Ĺ, 76-70

Paradise Jam (U.S. Virgin Islands)				
11/21	vs. Southern Miss	W, 70-60		
11/23	vs. UConn	L, 76-63		
11/24	vs. San Diego	W, 80-45		

Charles	บ ston Classic (Charles	ton, S.C.)
11/19	vs. Tulane	W, 74-54
11/20	vs. UNC Wilmington	W, 67-60
11/22	vs. South Carolina	W, 85-70

Orange	Bowl	Classic	(Sunri	se, Fla.)	
12/19	vs. Fl	orida Atl	àntic	W, 87-69)

(Las Ve	gas Holiday Hoops gas, Nev.)	Classic
12/12	Stetson (at UM)	W, 68-54
12/21	vs. Oral Roberts	W, 69-56
12/22	vs. Rice	W, 73-67
12/23	vs. Akron	W, 69-61

Orange	Bowl Cla	ssic (Sunrise, Fla.)
	vs. UCF	Ĺ, 84-78

Series Records

pponent	W-L	First Gm.	Last Gm.
goga	2-0	1928-29	1928-29
ir Force	0-1	2005-06	2005-06
kron	1-1	1956-57	2010-11
labama	0-2	1968-69	2010-11
AB	1-0	2001-02	2001-02
labama State	2-1	1987-88	2007-08
laska-Anchorage	0-1	1987-88	1987-88
lbany Ga. Blues	0-1	1938-39	1938-39
lcorn State	1-0	2006-07	2006-07
lumni	1-0	1941-42	1941-42
merican University	2-1	1970-71	1987-88
ppalachian State	1-0	2004-05	2004-05
rizona	0-2	1985-86	1989-90
rizona State	0-2	1989-90	1991-92
rkansas	1-0	1999-00	1999-00
rkansas-Pine Bluff	1-0	2002-03	2002-03
rmstrong State	1-0	1986-87	1986-87
rmy	3-0	1957-58	1963-64
uburn	1-1	1966-67	2000-01
anana River A.F.	1-0	1946-47	1946-47
aptist	2-0	1985-86	1989-90
arry	2-0	1991-92	1992-93
ethune-Cookman	5-0	1988-89	2009-10
inghamton	0-1	2006-07	2006-07
irmingham-Southern	1-0	2005-06	2005-06
	1-0	1951-52	
oca Chica			1951-52
oca Raton AAF	1-2	1945-46	1946-47
oston College	13-24	1962-63	2010-11
oston University	1-0	1965-66	1965-66
owling Green	0-1	1951-52	1951-52
oynton	1-0	1939-40	1939-40
radley	1-1	1955-56	2003-04
randeis	0-1	1953-54	1953-54
righam Young	2-2	1959-60	1988-89
rooklyn College	3-0	1985-86	1989-90
rown University	1-1	1967-68	1985-86
ucknell	2-0	1968-69	1969-70
uffalo	2-1	1993-94	2006-07
aribbean A.S.	1-0	1945-46	1945-46
entenary	2-2	1959-60	1969-70
entral Connecticut State	1-0	1989-90	1989-90
entral Florida	6-1	1986-87	2010-11
harlotte	2-4	1997-98	2002-03
hecker Cab	1-0	1948-49	1948-49
hurch League All-Stars	1-0	1928-29	1928-29
he Citadel	1-1	1958-59	1985-86
incinnati	1-0	1946-47	1946-47
ity College Charleston	1-0		
		1946-47	1946-47
ity Hall	1-0	1928-29	1928-29
lemson	6-11	1955-56	2010-11
leveland State	0-1	2006-07	2006-07
oast Guard	2-0	1945-46	1945-46
olgate	1-0	1987-88	1987-88
olorado	0-1	1956-57	1956-57
olumbia	2-1	1952-53	2000-01

Opponent	W-L		Last Gm.
Connecticut	8-16	1956-57	2008-09
Coppin State	2-0	1986-87	1987-88
Cornell	1-0	1962-63	1962-63
Creighton	3-2	1963-64	2005-06
Culver-Stockton	1-0	1951-52	1951-52
Dartmouth	3-1	1950-51	1990-91
Davidson	3-1	1988-89	1991-92
Dayton	1-7	1956-57	1989-90
DePaul	1-6	1987-88	1996-97
Detroit-Mercy	1-0	1999-00	1999-00
Duke	2-15		
		1962-63	2010-11
Duquesne	2-1	1964-65	1987-88
Eastern Airlines	1-0	1939-40	1939-40
Eastern Illinois	2-1	1948-49	2000-01
astern Kentucky	2-1	1967-68	1997-98
Eastern Michigan	1-0	2001-02	2001-02
Eglin Field	0-1	1952-53	1952-53
Elon	0-1	1939-40	1939-40
Evansville	1-0	2006-07	2006-07
zvansvine	1-0	2000-07	2000-07
-airfield	0-1	1985-86	1985-86
airleigh Dickinson	1-1	1986-87	1987-88
Florida	22-45	1927-28	2008-09
Florida A&M	7-0	1967-68	2001-02
-lorida Atlantic	20-1	1988-89	2010-11
Florida Gulf Coast	2-0	2009-10	2010-11
- - - - - - - - - - - - - - - - - - -	12-1	1986-87	2008-09
Florida Southern	60-8	1927-28	2008-09
Florida State	28-38	1950-51	2010-11
ordham	1-1	1970-71	1994-95
t. Lauderdale NAS	0-1	1945-46	1945-46
urman	0-2	1951-52	1954-55
Saawaa Masaa	1 1	1000 00	1000 01
George Mason	1-1	1989-90	1990-91
George Washington	0-2	1970-71	1991-92
Georgetown	12-19	1954-55	2003-04
Georgia	1-3	1938-39	1992-93
Georgia State	3-0	1985-86	1998-99
Georgia Tech	7-6	1952-53	2010-11
Hartford	3-1	1985-86	1999-00
Havana	5-1	1927-28	1948-49
Hawaii	2-1	1967-68	1968-69
Hofstra	1-0	1985-86	1985-86
Holy Cross	1-0	1960-61	1960-61
Houston	5-9	1955-56	1970-71
Howard	1-1	1991-92	2001-02
III	0.1	10/0 /0	1040 45
llinois	0-1	1968-69	1968-69
llinois State	0-1	1999-00	1999-00
ndiana	1-0	2001-02	2001-02
PFW	1-0	2003-04	2003-04
ona	1-0	1959-60	1959-60

<u>Opponent</u>	W-L	First Gm.	Last Gr
Jacksonville Navy	1-2	1941-42	1941-
Jacksonville University	26-6	1957-58	2010-
Jewish Prog. AA-Atlanta	0-1	1938-39	1938-
Junior C. of C.	1-1	1928-29	1928-
Kansas	1-3	1986-87	1990-
Kentucky	1-3	1956-57	2008-
Kentucky Wesleyan	4-1	1955-56	1959-
Key West Navy	1-0	1951-52	1951-
Lafayette	4-1	1970-71	2006-
La Salle	4-9	1950-51	1970-
Lehigh	6-1	1970-71	2006-
Long Island	1-0	1988-89	1988-
Louisiana-Lafayette	0-1	1999-00	1999-
Louisiana-Monroe	1-0	2003-04	2003-
LSU	3-1	1950-51	2001-
Louisville	2-7	1950-51	2006-
Loyola (N.O.)	9-7	1952-53	1970-
Lubbock Christian	1-0	2003-04	2003-
Labboth Christian	. 0	2003 01	2005
Maine	1-0	1991-92	1991-
Manhattan	1-0	1985-86	1985-
Marist	2-1	1987-88	2007-
Marquette	2-2	1985-86	1988-
Marshall	2-1	1941-42	1991-
Maryland	11-7	1948-49	2010-
Maryland-Baltimore Cty.	3-0	1987-88	2003-
Maryland-Eastern Shore	3-0	1985-86	1988-
Massachusetts	2-0	2004-05	2005-
McDill Field	2-0	1945-46	1947-
McNeese State	1-0	2010-11	2010-
Mediterranean A.S.	1-0	1945-46	1945-
Memphis	5-7	1955-56	2010-
Mercer	1-1	1938-39	1989-
Miami Beach	1-0	1928-29	1928-2
Miami Beach All-Stars	1-0	1952-53	1952-
Miami Beach Canoe Club	2-0	1927-28	1927-
Miami (Ohio)	5-4	1946-47	1990-
Michigan	0-4	1987-88	2005-
Minnesota	1-0	2009-10	2009-
Mississippi	3-0	1949-50	2010-
Mississippi College	1-0	1955-56	1955-
Mississippi State	2-2	1957-58	2007-
Missouri	0-1	2001-02	2001-
Missouri State	1-0	2010-11	2010-
Monmouth	1-1	1987-88	1999-
Morehead State	4-3	1946-47	1970-
Morgan State	2-0	2005-06	2007-
Mount St. Mary's	1-0	1966-67	1966-
Muffetts	2-0	1948-49	1949-
Murray State	2-1	1952-53	1961-

2002-03 Orange Bowl Classic (Miami, Fla.)<u>12/21</u> vs. Florida L, 94-93 (20T)

Series Records

Opponent	W-L	First Gm.	Last Gm.
Navy	0-1	1986-87	1986-87
Navy Rec. Barracks	0-1	1945-46	1945-46
Nebraska	1-3	1951-52	2006-07
Nevada	1-1	1963-64	1965-66
New Hampshire	1-0	2002-03	2002-03
New Mexico	0-2	1986-87	1988-89
New Orleans	0-2	1985-86	1985-86
New York University	1-1	1954-55	1967-68
Niagara	1-0	1964-65	1964-65
Norfolk State	1-0	2004-05	2004-05
North Carolina	2-16	1949-50	2010-11
North Carolina A&T	4-0	2003-04	2009-10
UNC Asheville	1-0	1993-94	1993-94
North Carolina Central	3-0	2008-09	2010-11
NC State	4-7	1939-40	2010-11
UNC Greensboro	1-0	2010-11	2010-11
UNC Wilmington	1-1	1992-93	2009-10
North Florida	2-0	2007-08	2008-09
Northeastern	2-0	1990-91	2000-01
Northeastern Illinois	2-0	1994-95	1995-96
Northern Iowa	1-0	1998-99	1998-99
Northwestern	0-1	2006-07	2006-07
Notre Dame	7-8	1985-86	2003-04
Nova Southeastern	1-0	2009-10	2009-10
Nova Southeastern	10	2007 10	2007 10
Ohio State	2-2	1953-54	2008-09
Ohio University	1-1	1965-66	1969-70
Oklahoma City	5-4	1957-58	1970-71
Oklahoma State	1-0	2005-06	2005-06
Old Dominion	1-0	1988-89	1988-89
Oral Roberts	2-1	1988-89	2010-11
Oregon State	0-1	1969-70	1969-70
Penn State	0-4	1986-87	1994-95
Pennsylvania	5-3	1947-48	2007-08
Pensacola NAS	2-0	1946-47	1946-47
Pepperdine	2-1	1969-70	2010-11
Pi Chi	2-0	1939-40	1940-41
Pittsburgh	16-17	1947-48	2003-04
Ponce de Leon	0-1	1928-29	1928-29
Princeton	1-1	1948-49	1948-49
Providence	15-15	1962-63	2008-09
Purdue	0-2	1987-88	1998-99
Quinnipiac	1-0	1999-00	1999-00
Radford	1-0	1986-87	1986-87
Redland	1-0	1928-29	1928-29
Rhode Island	4-1	1961-62	2003-04
Rice	1-0	2010-11	2010-11
Rider	1-0	1985-86	1985-86
Rio Grande	0-1	1953-54	1953-54
Robert Morris	2-0	1994-95	2008-09
Rollins	36-13	1927-28	1964-65
Rutgers	8-5	1988-89	2010-11
natycis	נ-ט	1200-07	ZU 1U-11

Opponent	W-L	First Gm.	Last Gm.
Sacred Heart	1-0	2005-06	2005-06
St. Francis (NY)	1-0	1962-63	1962-63
St. Francis (PA)	2-0	1986-87	2001-02
St. John's	14-16	1962-63	2008-09
St. Joseph's (PA)	1-3	1950-51	1990-91
St. Louis	0-2	1960-61	1988-89
St. Mary's (CA)	5-0	1963-64	2007-08
St. Peter's	1-0	1962-63	1962-63
St. Thomas*	2-0	1969-70	1987-88
Sam Houston State	1-0	1993-94	1993-94
San Diego	1-0	2008-09	2008-09
San Diego State	1-1	1986-87	1987-88
San Francisco	2-1	1960-61	1965-66
Santa Clara	0-3	1960-61	1965-66
Savannah State	3-0	1988-89	2003-04
Sebring A.C.	1-0	1927-28	1927-28
	1-0		
Sebring Firemen	8-15	1930-31	1930-31
Seton Hall Seventh Naval District		1956-57	2003-04
	0-1	1945-46	1945-46
Shenandoah Presb.	1-0	1940-41	1940-41
South Carolina	6-3	1948-49	2009-10
South Carolina State	1-1	2004-05	2009-10
South Carolina Upstate	1-0	2009-10	2009-10
South Florida	6-2	1987-88	1990-91
Southern California	0-2	1990-91	1992-93
Southern Illinois	1-0	1997-98	1997-98
Southern Methodist	0-2	1990-91	1991-92
Southern Miss	2-1	1955-56	2008-09
Southwest Texas State	0-1	1992-93	1992-93
Spring Hill College	0-2	1955-56	1956-57
Stanford	1-1	1986-87	1988-89
Stetson	48-33	1927-28	2010-11
Syracuse	5-14	1963-64	2003-04
Tamna	44 10	1020 40	1060 60
Tampa Tanchare Callage of Conn	44-10		1968-69
Teachers College of Conn.	1-0	1950-51	1950-51
Temple	1-2	1961-62	2005-06
Tennessee Martin	1-3	1954-55	1996-97
Tennessee-Martin	1-0	2000-01	2000-01
Tennessee Tech	4-0	1946-47	2004-05
Texas	1-2	1987-88	2007-08
Texas A&M	3-0	1956-57	2002-03
Texas-Arlington	1-0	2005-06	2005-06
Texas Christian	0-1	1957-58	1957-58
Texas Tech	1-0	1952-53	1952-53
<u>Toledo</u>	1-0	1956-57	1956-57
Toronto	1-0	1958-59	1958-59
Towson State	1-0	1985-86	1985-86
<u>Tulane</u>	5-4	1946-47	2009-10
Tulsa	1-1	1961-62	1999-00
Turner's Sports Shop	2-2	1928-29	1930-31
IICI A		1060 ==	1007.55
UCLA	0-4	1969-70	1997-98
UNLV	0-2 1-0	1994-95 1965-66	1996-97 1965-66
lltah	1_()	1465-66	1465-66

Utah

Opponent	W-L	First Gm.	Last Gm
Valparaiso	0-1	1956-57	1956-5
Villanova	10-13	1991-92	2003-0
Virginia	9-4	1965-66	2010-1
Virginia Commonwealth	3-1	1987-88	2007-0
Virginia Tech	10-10	2000-01	2010-1
Volks A.C.	0-1	1927-28	1927-2
Wagner	0-1	1993-94	1993-9
Wake Forest	5-8	1939-40	2010-1
Washington	0-3	1967-68	1989-9
Washington & Lee	1-0	1954-55	1954-5
West Virginia	7-7	1955-56	2010-1
Western Kentucky	1-13	1946-47	1966-6
Wichita State	1-0	1988-89	1988-8
William & Mary	1-0	1965-66	1965-6
Winthrop	2-2	1986-87	2007-0
Wisconsin	0-2	1985-86	1986-8
Wisconsin-Green Bay	2-1	1985-86	2005-0
Wofford	2-0	2004-05	2005-0
Xavier	2-1	1955-56	2004-0
Yale	4-2	1950-51	1986-8
YMHA	2-0	1940-41	1948-4

^{*} Formerly Biscayne College Bold indicates a 2010-11 opponent

All-Time Series Results

AGOGA (2-0))			BAPTIST (2
1928-29	W	49-19	(h)	1/23/86
1928-29	W	63-33	(h)	12/1/89
AIR FORCE (0-1)			BARRY (2-0
11/14/05	L	57-53	(n)	11/23/91
AKRON (1-1))			12/11/92
12/8/56	L	106-80	(a)	BETHUNE-
12/23/10	W	69-61	(n)	12/5/88
ALABAMA (0)-2)			2/4/93
12/13/68	L	85-72	(a)	12/10/93
3/23/11	L	79-64	(a)	11/30/99
UAB (1-0)				12/30/09
11/19/01	W	81-79	(n)	BINGHAM 1
ALABAMA S	TATE	(2-1)		12/20/06
12/21/87	W	110-107	(h)	BIRMINGH
12/16/89	L	98-81	(h)	12/3/05
11/28/07	W	83-74	(h)	Boca Chica (
ALASKA-AN	CHOF	RAGE (0-1)		1951-52
11/29/87	L	78-77	(a)	BOCA RATO
ALBANY GA.	BLU	ES (0-1)		1/25/46
1938-39	L	53-35	(a)	2/5/46
ALCORN STA	TE (1	-0)		1/29/47
11/14/06	W	96-57	(h)	BOSTON CO
<u> ALUMNI (1-</u>	0)			12/4/62
1941-42	W	52-32	(h)	12/29/89
<u>AMERICAN (</u>				1/21/92
2/13/71	L	93-82	(a)	2/22/92
2/26/86	W	73-64	(h)	2/10/93
12/29/87	W	104-70	(n)	2/27/93
<u>APPALACHI</u>				1/15/94
12/30/04	W	80-63	(h)	2/16/94
ARIZONA (0				1/21/95
1/18/86 (OT)	L	81-74	(h)	2/25/95 (OT
12/19/89	L .	83-53	(a)	2/10/96
ARIZONA ST	ATE (1/2/97
1/20/90	L	62-58	(h)	2/19/97
12/23/91	L	62-57	(a)	1/28/98
ARKANSAS (12/8/98
3/17/00	W	75-71	(n)	1/24/99
ARKANSAS-				1/22/00
12/18/02	W	79-42	(h)	1/7/01
ARMSTRONG			<u>/L\</u>	1/13/01
2/16/87	W	97-47	(h)	1/29/02
ARMY (3-0) 2/8/58	W	92-82	(h)	2/10/02 2/15/03
12/28/60	W	92-62 82-75	(h) (h)	3/1/03
12/28/60	W	79-71	(h)	2/11/04 (OT
12/27/03	VV	13-11	(11)	1/21/06
AUBURN (1-	1)			2/16/06
12/17/66	W	87-73	(n)	1/16/07
3/14/01	L	60-58	(ii) (a)	2/7/07
BANANA RIV	_		(a)	3/9/07 (OT)
2/28/47	W	68-48	(h)	1/15/08
2,20,11	**	00 10	(11)	1, 15,00

BAPTIST (2-	0)			3/5/08	W	74-61	(h)
1/23/86	W	71-60	(h)	1/10/09	W	77-71	(a)
12/1/89	W	77-67	(h)	2/21/09	W	69-58	(h)
BARRY (2-0))		` ,	12/6/09	L	60-61	(a)
11/23/91	W	80-67	(h)	1/19/10	L	75-79	(h)
12/11/92	W	81-64	(h)	1/15/11	W	72-71	(h)
BETHUNE-C				2/23/11	W	73-64	(a)
12/5/88	W	88-72	(h)	BOSTON UN			
2/4/93	W	78-54	(h)	12/27/65	W	81-60	(h)
12/10/93	W	82-54	(h)	BOWLING ((/
11/30/99	W	102-75	(h)	2/1/52	L	78-67	(h)
12/30/09	W	73-55	(h)	BOYNTON (1-0)		()
BINGHAMTO			(,	1939-40	W	41-29	
12/20/06	L	74-79	(h)	BRADLEY (1-1)		
BIRMINGHA	M-SC			12/22/55	W	80-73	(h)
12/3/05	W	82-55	(h)	11/26/03	Ĺ	83-82	(n)
Boca Chica (1		0_ 00	(,	BRANDEIS		00 02	(/
1951-52	W	90-53	(h)	1/4/54	<u>(</u>	68-48	(h)
BOCA RATO			(,	BRIGHAM	_		(,
1/25/46	L	55-40	(h)	12/28/59	W	110-93	(h)
2/5/46	Ī	48-41	(h)	12/10/60	Ĺ	112-80	(a)
1/29/47	W	61-43	(a)	2/9/88	Ĺ	99-86	(h)
BOSTON CO			(α)	2/4/89	W	107-86	(h)
12/4/62	W	72-69	(a)	BROOKLYN			(***/
12/29/89	Ľ	69-60	(n)	1/31/86	W	102-93	(n)
1/21/92	Ĺ	51-50	(h)	3/7/87	W	83-64	(h)
2/22/92	Ĺ	55-49	(a)	1/12/90	W	94-61	(h)
2/10/93	W	75-71	(h)	BROWN UN			
2/27/93	Ľ	70-58	(a)	12/19/67	W	72-71	(h)
1/15/94	Ĺ	69-49	(a)	12/27/85	Ü	62-61	(h)
2/16/94	Ĺ	79-63	(h)	BUCKNELL	_	02 01	(,
1/21/95	W	69-68	(h)	1/4/69	W	89-84	(h)
2/25/95 (OT)	W	77-71	(a)	1/3/70	W	93-88	(h)
2/10/96	Ĺ	62-58	(h)	BUFFALO (2		75 00	(,
1/2/97	Ĺ	65-62	(a)	12/19/93	W	63-57	(a)
2/19/97	Ĺ	59-57	(h)	11/22/96	W	78-61	(h)
1/28/98	W	67-57	(a)	11/18/06	Ĺ	60-57	(n)
12/8/98	W	77-64	(h)	11, 10, 00	-	00 37	(,
1/24/99	W	75-67	(a)	CARIBBEAI	N A.S.	(1-0)	
1/22/00	W	62-54	(h)	1945-46	W	46-41	(h)
1/7/01	Ĺ	73-72	(h)	CENTENAR			(11)
1/13/01	Ĺ	82-73	(a)	12/10/59	<u>. (2 2</u>	, 84-77	(a)
1/29/02	Ĺ	70-65	(h)	1/26/61	W	86-74	(h)
2/10/02	Ĺ	76-63	(a)	1/15/70	W	94-78	(h)
2/15/03	Ĺ	76-65	(a)	2/12/70	Ĺ	107-86	(a)
3/1/03	Ĺ	72-68	(h)	CENTRAL C			
2/11/04 (OT)	Ĺ	74-72	(h)	2/15/90	W	62-40	(h)
1/21/06	Ĺ	65-61	(h)	CENTRAL F			(11)
2/16/06	L	65-54	(ii) (a)	11/28/86	W	64-54	(h)
1/16/07	L	82-63	(a)	3/5/88	W	100-80	(h)
2/7/07	Ĺ	75-68	(a) (h)	12/11/98	W	66-56	(h)
3/9/07 (OT)	L	73-08 74-71	(II) (n)	11/19/99	W	87-54	(ii) (a)
1/15/08	L	7 4 -71 76-66	(ii) (a)	12/9/00	W	83-72	(a) (h)
1/ 13/00	L	70-00	(a)	12/3/00	۷V	03-12	(11)
1				ı			

/5/08	W	74-61	(h)	12/27/02	W	62-51	(a
/10/09	W	77-71	(a)	12/18/10	Ĺ	84-78	(n
/21/09	W	69-58	(h)	CHARLOTTE			(
2/6/09	Ĺ	60-61	(a)	11/21/97	W	89-72	(h
/19/10	L	75-79	(h)	11/23/98	L	66-59	(a
/15/11	W	72-71	(h)	12/7/99	L	75-65	(h
/23/11	W	73-64	(a)	11/28/00	Ĺ	95-63	(a
OSTON UN				12/22/01	W	64-56	(h
2/27/65	W	81-60	(h)	12/15/02	Ĺ	69-64	(a
OWLING G			(,	CHECKER CA	B (1		(
/1/52	L	78-67	(h)	1948-49	W	73-33	(h
OYNTON (1	-0)			CHURCH LEAG	iUE A	LL-STARS	
939-40	W	41-29		1928-29	W	68-23	(h
RADLEY (1	-1)			THE CITADEL	. (1-'	1)	
2/22/55	W	80-73	(h)	12/20/58	L	93-77	(a
1/26/03	L	83-82	(n)	11/22/85	W	85-77	(h
RANDEIS (0-1)			CINCINNATI	(1-0)	
/4/54	L	68-48	(h)	2/6/47	W	57-54	(h
RIGHAM Y		G (2-2)		CITY COL. OF		RLESTON (<u>1-0)</u>
2/28/59	W	110-93	(h)	3/6/47	W	56-52	(n
2/10/60	L	112-80	(a)	CITY HALL (1			
/9/88	L	99-86	(h)	1928-29	W	28-20	(h
/4/89	W	107-86	(h)	CLEMSON (6	-11)		
ROOKLYN (1/5/56	L	98-96	(n
/31/86	W	102-93	(n)	12/13/58	L	66-61	(n
/7/87	W	83-64	(h)	12/16/66	L	73-64	(n
/12/90	W	94-61	(h)	12/20/94	L	75-55	(a
ROWN UNI		<u>SITY (1-1)</u>		12/23/95 (OT)		66-52	(h
2/19/67	W	72-71	(h)	11/20/01	W	67-65	(n
2/27/85	L	62-61	(h)	1/26/05	W	69-65	(h
<u>UCKNELL (</u>				2/12/05	W	83-77	(a
/4/69	W	89-84	(h)	1/18/06	W	65-61	(h
/3/70	W	93-88	(h)	3/9/06	W	66-63	(n
UFFALO (2				2/28/07 (OT)	L	74-70	(a
2/19/93	W	63-57	(a)	1/27/08	W	75-72	(h
1/22/96	W	78-61	(h)	2/27/08	L	79-69	(a
1/18/06	L	60-57	(n)	12/21/08	L	91-72	(h
				2/13/10	L	66-74	(a
<u>aribbean</u>				1/8/11	L	79-72	(a
945-46	W	46-41	(h)	2/20/11	L	63-59	(h
ENTENARY				CLEVELAND	STAT		
2/10/59	L	84-77	(a)	11/19/06	L - '-	78-67	(n
/26/61	W	86-74	(h)	COAST GUAR			
/15/70	W	94-78	(h)	1/11/46	W	46-45	(h
/12/70	L	107-86	(a)	1/26/46	W	52-45	(h
ENTRAL CO				COLGATE (1-			
/15/90	W	62-40	(h)	12/4/87	W	96-68	(h
ENTRAL FL			(1.)	COLORADO (-	72.66	/1
1/28/86	W	64-54	(h)	1/3/57	 	73-66	(h
/5/88	W	100-80	(h)	COLUMBIA ((F F2	/1
2/11/98	W	66-56	(h)	12/18/52	L	65-59	(h
1/19/99	W	87-54	(a)	12/29/95	W	69-62	(h
2/9/00	W	83-72	(h)	11/21/00	W	65-41	(h
				I			

1-0 1965-66 1965-66

CONNECTIC	JT (8	-16)		2/8/86	L	79-68	(a)	EVANSVILI	LE (1-0)		11/30/62 (OT)	w	91-87	(h)
12/27/56	L	74-70	(h)	2/14/87	Ĺ	92-78	(h)	11/17/06	W	74-69	(a)	1/10/63	W	86-77	(a)
1/2/92	Ĺ	85-62	(a)	3/8/88	Ĺ	90-89	(a)	FAIRFIELD			(-)	12/7/63	W	95-79	(h)
1/18/92	L	77-58	(h)	12/6/90	W	87-82	(h)	1/2/86	L	56-47	(h)	1/9/64	Ĺ	114-91	(a)
1/26/93	W	80-65	(h)	DEPAUL (1	-6)		()	FAIRLEIGH	DICKI			12/19/64	W	67-58	(h)
2/13/93	Ĺ	88-72	(a)	2/27/88	L	101-82	(h)	2/10/87	L	73-70	(n)	1/21/65	Ĺ	86-69	(a)
2/5/94	Ĺ	73-57	(a)	2/11/89	Ĺ	87-79	(a)	1/4/88	W	81-68	(h)	12/4/65	Ĺ	77-66	(h)
2/22/94	Ĺ	74-49	(h)	1/31/90	Ĺ	76-48	(a)	FLORIDA (2			(,	1/12/66	Ĺ	111-66	(a)
1/31/95	Ĺ	82-57	(a)	2/12/90	Ĺ	66-49	(h)	2/15/28	W	40-39	(a)	12/3/66	Ĺ	113-88	(h)
3/4/95	L	75-67	(h)	2/23/91	Ĺ	66-53	(h)	1939-40	Ĺ	36-23	(a)	2/8/67	Ĺ	73-57	(a)
1/6/96	L	73-52	(a)	3/6/91	L	75-58	(a)	1939-40	L	53-26	(a)	12/7/68	L	111-62	(h)
1/22/97	W	69-46	(h)	12/28/96	W	61-45	(h)	1940-41	L	48-35	(h)	12/17/85	L	81-64	(h)
2/15/97	L	72-52	(a)	DETROIT-N	IERCY		()	1940-41	L	62-50	(h)	1/27/86	L	75-53	(a)
1/6/98	W	76-67	(h)	12/21/99	W	68-64	(n)	1941-42	L	47-31	(a)	2/21/87	L	99-60	(a)
1/20/99 (OT)	L	70-68	(h)	DUKE (2-15	5)		` ,	1941-42	L	37-34	(a)	2/15/88	L	83-73	(h)
2/20/99	W	73-71	(a)	12/21/62	W	71-69	(h)	12/20/46	W	36-33	(h)	12/19/88	L	101-81	(a)
2/19/00	W	63-57	(a)	2/19/86	Ĺ	104-82	(a)	12/21/46	W	39-35	(h)	2/19/90	W	62-59	(h)
1/20/01	W	77-74	(h)	12/22/86	Ĺ	74-67	(h)	1/3/47	L	42-28	(a)	12/30/90	L	62-60	(a)
2/24/01	L	60-53	(a)	1/6/88	Ĺ	107-69	(a)	1/4/47	L	61-28	(a)	12/21/02 (20T) L	94-93	(n)
1/5/02	L	76-75	(a)	12/10/88	Ĺ	117-102	(h)	12/19/47	W	67-50	(h)	12/04/04	W	72-65	(a)
2/2/02	W	68-66	(h)	1/19/05	Ĺ	92-83	(h)	12/20/47	L	58-55	(h)	12/22/05	L	77-67	(h)
1/11/03 (OT)	L	83-80	(a)	3/3/05	L	83-59	(a)	2/20/48	L	72-50	(a)	3/20/09	L	74-60	(a)
1/20/03	W	77-76	(h)	2/19/06	Ĺ	92-71	(a)	2/21/48	W	52-49	(a)	FLORIDA A&	M (7	-0)	
2/18/04	L	76-63	(a)	3/10/06	Ĺ	80-76	(n)	1/14/49	W	75-65	(h)	2/10/68	W	108-98	(h)
11/23/08	L	76-63	(n)	1/14/07	Ĺ	85-63	(h)	1/15/49	W	44-42	(h)	2/8/69	W	94-91	(h)
COPPIN STA	TE (2	-0)		2/2/08	Ĺ	88-73	(a)	2/22/49	L	90-56	(a)	2/7/70	W	118-111	(h)
2/28/87	W	115-76	(h)	2/20/08	W	96-95	(h)	2/23/49	W	60-50	(a)	12/4/93	W	91-47	(h)
1/20/88	W	64-54	(h)	2/7/09 (OT)	L	78-75	(a)	12/10/49	L	60-53	(h)	12/10/94	W	67-53	(h)
CORNELL (1	0)			2/17/10	L	74-81	(h)	2/18/50	L	66-46	(a)	12/9/95	W	77-53	(h)
12/27/62	W	94-74	(h)	3/13/10	L	74-77	(n)	2/2/51	L	78-71	(h)	12/18/01	W	90-62	(h)
CREIGHTON	(3-2))		1/2/11	L	74-63	(a)	2/13/51	L	71-61	(a)	FLORIDA AT	LANT	IC (20-1)	
2/10/64	L	124-94	(h)	2/13/11	L	81-71	(h)	12/17/51	L	69-65	(a)	2/14/89	W	79-74	(n)
2/5/66	W	91-81	(h)	DUQUESNE	(2-1)			2/18/52	W	76-68	(h)	11/25/91	W	83-53	(h)
2/24/68	W	106-93	(h)	12/4/64	W	99-95	(a)	12/16/52	W	75-73	(h)	12/19/92	W	84-61	(h)
1/23/71	L	104-84	(a)	12/6/69	L	94-88	(a)	2/2/53	L	78-56	(a)	11/26/93	W	85-53	(h)
3/20/06	W	53-52	(a)	11/28/88	W	84-73	(n)	12/12/53	W	85-75	(h)	1/4/94	W	79-62	(a)
CULVER-STO				EASTERN A	IRLIN	ES (1-0)		1/15/54	L	75-52	(a)	11/28/94	W	76-59	(h)
1951-52	W	68-54	(h)	1939-40	W	30-25		12/16/54	L	70-61	(h)	3/2/95	W	80-70	(a)
DARTMOUTI				EASTERN I	LLINO	IS (2-1)		1/13/55	L	80-68	(a)	11/27/95	W	76-56	(a)
12/27/50	W	61-52	(h)	3/7/49	L	89-73	(n)	12/19/55	L	74-69	(h)	12/20/95	W	61-51	(h)
12/27/67	W	100-81	(h)	12/24/88	W	83-68	(n)	1/13/56	L	87-85	(a)	11/24/96	W	83-74	(h)
12/20/86	L	88-86	(h)	12/18/00	W	83-73	(h)	12/15/56	L	89-65	(h)	11/16/97	W	69-47	(h)
12/17/90	W	72-60	(h)	EASTERN K		CKY (2-1)		1/10/57	L	98-63	(a)	11/13/98	W	97-73	(a)
<u>DAVIDSON (</u>				12/16/67	W	93-87	(h)	12/21/57	L	73-64	(h)	12/27/99	W	89-52	(h)
2/27/89	W	90-78	(h)	11/30/91	L	66-61	(n)	1/16/58	L	75-70	(a)	11/18/00	W	76-59	(a)
2/10/90	W	72-64	(a)	11/24/97	W	86-64	(a)	12/17/58	W	92-82	(h)	11/26/01	W	74-48	(h)
2/2/91	W	79-67	(h)	EASTERN N		iAN (1-0)		1/15/59	L	85-70	(a)	12/3/02 (OT)	L	74-73	(a)
2/1/92	Ĺ	66-62	(a)	11/18/01	W	93-56	(n)	12/19/59	W	79-77	(h)	12/27/03	W	76-51	(h)
DAYTON (1-				EGLIN FIEL	D (0-1)		1/14/60	W	70-65	(a)	11/29/04	W	84-68	(h)
12/5/56	L	87-48	(a)	2/24/53	L	66-64	(a)	12/17/60	W	93-74	(h)	1/5/09	W	85-69	(h)
2/21/67	L	80-79	(h)	ELON (0-1)				1/11/61	L	81-73	(a)	12/19/09	W	87-69	(n)
2/1/68	L	98-60	(a)	2/6/40	L	58-30	(a)	12/16/61	W	66-61	(h)	3/16/11	W	85-62	(h)
12/11/70	L	91-77	(a)					1/11/62	L	74-62	(a)				
0				I				I				I			

All-Time Series Results

11/12/10 W 77-58	FLORIDA GU	LF CO	DAST (2-0)	2/13/54 (20T)) W	77-70	(a)	1/16/60	W	93-91	(a)	FURMAN (0-	2)		
					, , ,		58-44		2/27/60	W	107-89			Ĺ	55-53	(h)
Fig.	11/27/10	W	87-75		2/16/55	W	73-71		1/14/61	L	89-78		1/3/55	L	91-74	
371/288	FIU (12-1)			` '	12/3/55	W	92-80		2/25/61	W	75-73		GEORGE MAS	SON	(1-1)	. ,
371/288	2/18/87	W	102-81	(h)	2/10/56	W	91-90	(a)	1/13/62	L	65-60	(a)	1/1/90 (OT)	W	101-91	(a)
3/4/91 W 87-65 (h) 2/5/5/8 W 84-69 (a) 2/3/63 W 99-70 (h) 2/11/71 L 83-81 (a) 3/4/91 W 87-65 (h) 2/11/5/8 W 76-58 (h) 12/8/6/8 U 82-80 (h) 12/29/91 L 78-64 (h) 12/11/92 L 72-64 (h) 2/11/5/8 W 76-58 (h) 12/8/8 W 107-80 (h) 12/8/64 W 82-80 (h) 16-2000 H 1/2/4/55 W 82-72 (h) 12/8/60 W 84-81 (h) 12/8/65 L 76-66 (a) 17/8/9 L 112-79 (a) 12/8/07 W 87-75 (h) 17/8/6 L 78-64 (a) 17/8/9 L 112-79 (a) 12/8/07 W 87-75 (h) 17/8/6 L 78-64 (a) 17/8/9 L 112-79 (a) 12/9/07 W 87-75 (h) 17/8/9 L 112-79 (a) 12/9/97 L 16-60 (a) 2/15/92 L 75-58 (h) 12/8/97 W 87-75 (h) 12/8/9 L 17-54 (h) 12/8/97 L 17/8/9 L 112-79 (a) 12/9/97 L 18-64 (a) 17/8/9 L 112-79 (a) 12/9/97 L 18-64 (a) 12/15/92 L 75-58 (h) 12/8/97 L 18-64 (a) 12/15/93 L 82-64 (a) 12/15/93 L 8	3/12/88	W	92-76	(h)	12/1/56	W	84-69	(h)	2/24/62	L	83-80		11/23/90	L	97-91	(h)
3/2/92	3/6/89	W	89-82	(h)	2/8/57	L	95-85	(a)	1/12/63 (OT)	L	77-74	(a)	GEORGE WAS	SHIN	IGTON (0-	2)
3/2/92	3/6/90	W	83-55	(h)	2/5/58	W	84-69		2/23/63	W	99-70		2/11/71	L	83-81	(a)
	3/4/91	W	87-65	(h)	2/17/58	W	76-58	(h)	1/11/64	L	80-78	(a)	12/29/91	L	78-64	(n)
121/3/01 W 77-59 (h) 216/60 W 88-71 (a) 311/65 W 82-75 (h) 1/21/88 L 82-78 (h) 121/6/03 W 89-87 (a) 121/5/60 W 87-54 (h) 272/8/66 W 112-90 (h) 1/25/92 L 60-40 (a) 11/11/106 W 73-50 (h) 221/6/61 W 92-80 (a) 17/767 L 61-60 (a) 21/5/92 L 75-58 (h) 121/8/07 W 75-50 (h) 221/4/61 W 96-67 (h) 31/167 W 110-90 (h) 31/3/92 L 77-64 (n) 121/2/93 W 80-69 (h) 121/2/93 W 121-2/93 W 80-69 (h) 121/2/93 W 80-69 (h) 121/2/93 W 121-2/93 W 80-69 (h) 121/2/93 W 121-2/93 W	3/2/92	W	68-63	(h)	12/8/58	W	107-80	(h)	2/29/64	W	82-80	(h)	GEORGETOW	N (1	2-19)	
12/6003	12/1/92	L	72-64	(h)	2/2/59	W	79-76	(a)	1/9/65	L	67-66	(a)	1/24/55	W	84-81	(h)
17/17/106 W 80-67 (a) 12/15/60 W 87-54 (b) 2/28/66 W 112-90 (b) 1/25/92 L 60-40 (a) 11/17/11/106 W 73-50 (b) 2/4/61 W 92-80 (a) 17/767 W 110-90 (b) 3/13/92 L 77-64 (n) 12/12/08 W 76-50 (b) 2/3/62 W 92-80 (a) 17/767 W 110-90 (b) 3/13/92 L 77-64 (n) 12/12/08 W 76-50 (b) 2/3/62 W 92-80 (a) 17/167 W 110-90 (b) 3/13/92 L 77-64 (n) 12/12/08 W 76-50 (a) 2/13/62 W 92-80 (a) 17/167 W 110-90 (b) 3/13/92 L 77-64 (n) 12/15/28 L 40-26 (a) 2/13/62 W 98-83 (a) 17/16/68 L 122-93 (a) 12/93 L 61-47 (b) 19/28-29 W 36-29 (b) 1/13/65 W 124-93 (b) 1/970 L 104-63 (a) 17/795 L 71-64 (a) 1930-31 W 27-24 (b) 2/5/65 W 94-82 (a) 2/28/70 L 112-96 (b) 2/4/95 W 67-61 (b) 1939-40 W 37-30 (a) 17/966 W 89-66 (b) 14/171 L 114-106 (a) 3/10/95 L 69-58 (n) 1939-40 W 37-30 (a) 17/268 W 87-73 (a) 2/27/71 W 100-94 (b) 1/13/96 L 72-67 (a) 1940-41 W 57-43 (a) 1/27/68 W 87-73 (a) 2/28/66 W 101-80 (a) 2/28/67 L 108-84 (a) 3/796 L 92-62 (a) 1/49/74 W 69-67	12/3/01	W	77-59	(h)	2/6/60	W	88-71	(a)	3/1/65	W	82-75	(h)	1/2/88	L	82-78	(h)
11/11/106 W 73-50 (h) 2/4/61 W 92-80 (a) 17/67 L 61-60 (a) 2/15/92 L 75-58 (h) 12/18/07 W 76-50 (h) 2/3/62 W 82-73 (a) 17/16/68 L 112-93 (a) 17/293 W 80-69 (h) 17/28/28 L 40-26 (a) 2/2/63 W 99-83 (a) 12/13/68 L 111-84 (h) 3/13/93 L 82-64 (a) 17/28/28 L 40-26 (a) 2/2/63 W 99-83 (a) 12/16/68 L 111-84 (h) 3/13/93 L 82-64 (a) 17/28/28 W 38-18 (h) 2/18/64 W 85-78 (a) 17/10/69 L 86-81 (a) 12/17/93 L 67-40 (n) 12/18/28 M 39-15 (a) 2/18/64 W 120-79 (h) 3/1/69 L 89-86 (h) 12/19/94 L 77-40 (a) 1928-29 W 36-29 (h) 1/13/65 W 124-93 (h) 1/16/69 L 89-86 (h) 1/29/94 L 77-40 (a) 1930-31 W 27-24 (h) 2/5/65 W 94-82 (a) 2/28/70 L 112-96 (h) 2/44/95 W 67-61 (h) 1930-31 L 40-21 (a) 1/15/66 W 89-66 (h) 1/8/71 L 114-106 (a) 3/10/95 L 69-58 (n) 1939-40 W 37-30 (a) 1/19/67 W 102-72 (h) 1/20/86 W 83-75 (h) 3/1/99 L 69-60 (h) 1941-42 W 41-33 (h) 1/27/68 W 94-76 (a) 2/26/87 L 108-84 (a) 3/6/97 L 63-59 (n) 1941-42 W 41-34 (a) 11/23/70 W 103-92 (a) 11/15/96 W 36-67 (a) 1941-42 W 41-34 (a) 11/15/96 W 89-66 (h) 1/18/90 L 77-54 (a) 1/15/95 W 89-66 (b) 1/21/790 L 92-73 (a) 3/4/98 L 62-56 (h) 1941-42 W 41-34 (a) 11/15/96 W 89-73 (a) 2/26/87 L 108-84 (a) 2/26/97 W 66-65 (h) 1941-42 W 41-34 (a) 11/15/96 W 89-76 (b) 1/15/96 W 89-76 (b) 1/15/96 W 89-77 (a) 1/15/96 W 89-86 (b) 1/16/97 W 69-67 (a) 1/16/97	12/6/03	W	89-72	(h)	2/18/60	W	121-85	(h)	1/7/66	L	78-62	(a)	1/7/89	L	112-79	(a)
12/8/07	12/07/04	W	80-67	(a)	12/15/60	W	87-54	(h)	2/28/66	W	112-90	(h)	1/25/92	L	60-40	(a)
12/12/08 W 76-50 h	11/11/06	W	73-50	(h)	2/4/61	W	92-80	(a)	1/7/67	L	61-60	(a)	2/15/92	L	75-58	(h)
Total Temporal T	12/8/07	W	67-53	(a)	12/14/61	W	96-67	(h)	3/1/67	W	110-90	(h)	3/13/92	L	77-64	(n)
1/25/28	12/12/08	W	76-50	(h)	2/3/62	W	82-73	(a)	1/12/68	L	122-93	(a)	1/2/93	W	80-69	(h)
2/18/28 W 38-18 (h) 2/1/64 W 85-78 (a) 1/10/69 L 86-81 (a) 12/7/93 L 61-47 (h) 1928-29 L 39-15 (a) 2/18/64 W 120-79 (h) 3/1/69 L 89-86 (h) 1/29/94 L 77-40 (a) 1930-31 W 27-24 (h) 2/5/65 W 94-82 (a) 2/28/70 L 112-96 (h) 2/4/95 W 67-61 (h) 1930-31 L 40-21 (a) 1/15/66 W 89-66 (h) 1/87/1 L 114-106 (a) 3/10/95 L 69-58 (n) 1939-40 W 37-30 (a) 1/19/67 W 102-72 (h) 1/20/86 W 83-75 (h) 3/10/96 L 92-62 (n) 1940-41 W 57-43 (a) 1/27/68 W 87-73 (a) 2/28/87 W 63-57 (h) 3/17/96 L 92-62 (n) 1941-42 W 41-21 (h) 1/23/70 W 103-92 (a) 1/18/90 (201) W 101-90 (h) 1/29/77 W 66-65 (h) 1941-42 W 41-34 (a) 1/19/07 W 104-61 (h) 1/28/69 W 57-48 (a) 1/19/19/50 W 58-48 (a) 1/19/19/50 W 64-63 (a) 1/27/48 W 52-40 (b) 1/29/11 (b) 2/21/37 W 55-53 (b) 1/19/19/50 W 68-65 (b) 1/21/46 W 45-40 (b) 1/29/15 W 58-59 (b) 1/21/46 W 53-47 (b) 2/21/35 L 73-70 (n) 1/21/40 L 61-57 (a) 3/4/99 W 65-54 (b) 2/21/35 L 73-70 (n) 1/21/40 L 61-57 (a) 3/4/99 U 61-63 (b) 2/21/35 L 73-70 (n) 1/21/34 W 50-43 (a) 1/9/53 W 93-65 (b) 3/3/07 (01) L 98-90 (b) 2/22/03 L 74-72 (b) 2/21/35 W 50-60 (a) 1/21/36 W	FLORIDA SO	UTHI	ERN (60-8	3)	12/13/62	W	116-93	(h)	3/1/68	W	96-84	(h)	3/3/93	L	82-64	(a)
1928-29	1/25/28	L	40-26	(a)	2/2/63	W	99-83	(a)	12/6/68	L	111-84	(h)	3/11/93	L	67-40	(n)
1928-29 W 36-29 (h) 1/13/65 W 124-93 (h) 1/9/70 L 104-63 (a) 1/7/95 L 71-64 (a) 1930-31 W 27-24 (h) 2/5/65 W 94-82 (a) 2/28/70 L 112-96 (h) 2/4/95 W 67-61 (h) 1930-31 L 40-21 (a) 1/15/66 W 89-66 (h) 1/8/71 L 114-106 (a) 3/10/95 L 67-57 (a) 1939-40 W 43-42 (a) 1/28/66 W 101-80 (a) 2/27/71 W 100-94 (h) 1/13/96 L 72-67 (a) 1939-40 W 37-30 (a) 1/19/67 W 102-72 (h) 1/20/86 W 83-75 (h) 3/7/96 L 92-62 (n) 1940-41 W 57-43 (a) 1/27/68 W 94-76 (a) 2/4/87 W 63-57 (h) 1/18/97 W 69-67 (a) 1/940-41 L 50-38 (h) 1/28/69 W 87-73 (a) 2/26/87 L 108-84 (a) 3/6/97 L 63-59 (n) 1941-42 W 41-21 (h) 1/23/70 W 103-92 (a) 1/18/90 (20T) W 101-97 (h) 12/6/97 W 66-56 (h) 1941-42 W 40-25 (h) 1/29/71 (0T) L 96-95 (h) 2/17/90 L 72-55 (a) 12/30/98 L 62-56 (n) 1941-42 W 45-40 (h) ELORIDA STATE (28-38) L 1/15/08 W 96-60 (h) 1/21/403 L 67-58 (h) 2/23/99 W 65-54 (h) 1/21/446 L 41-37 (h) 2/28/52 L 73-70 (n) 1/20/17 L 86-67 (a) 3/7/00 W 77-55 (a) 1/21/446 L 41-37 (h) 2/28/52 L 73-70 (n) 1/20/17 L 86-67 (a) 2/21/03 L 74-72 (a) 1/21/48 W 55-43 (a) 2/25/55 L 86-80 (h) 2/26/10 L 65-57 (a) 2/21/94 W 68-57 (a) 2/25/55 L 86-80 (h) 2/26/11 L 65-59 (a) 1/21/90 L 78-60 (h) 1/21/95 W 59-69 (h) 1/21/978 W 58-41 (h) 1/21/978 W 58-41 (h) 1/21/978 W 58-79 (h) 1/21/978 W 58-79 (h) 1/21/978 W 58-79 (h) 1/21/978 W 58-69 (2/18/28	W	38-18	(h)	2/1/64	W	85-78	(a)	1/10/69	L	86-81	(a)	12/7/93	L	61-47	(h)
1930-31 W 27-24 (h) 2/5/65 W 94-82 (a) 2/28/70 L 112-96 (h) 2/4/95 W 67-61 (h) 1930-31 L 40-21 (a) 1/15/66 W 89-66 (h) 1/8/71 L 114-106 (a) 3/10/95 L 69-58 (n) 1939-40 W 43-42 (a) 1/28/66 W 101-80 (a) 2/27/71 W 100-94 (h) 1/13/96 L 72-67 (a) 1939-40 W 37-30 (a) 1/19/67 W 102-72 (h) 1/20/86 W 83-75 (h) 3/7/96 L 92-62 (n) 1940-41 W 57-43 (a) 1/27/68 W 94-76 (a) 2/4/87 W 63-57 (h) 1/37/96 L 92-62 (n) 1940-41 W 57-43 (a) 1/27/68 W 94-76 (a) 2/4/87 W 63-57 (h) 1/8/97 (II) W 69-67 (a) 1940-41 L 50-38 (h) 1/28/69 W 87-73 (a) 2/26/87 L 108-84 (a) 3/6/97 L 63-59 (n) 1941-42 W 41-21 (h) 1/28/70 W 103-92 (a) 1/18/90 (20T) W 101-97 (h) 12/6/97 W 66-56 (h) 1941-42 W 40-25 (h) 1/29/71 (OT) L 96-95 (h) 2/17/90 L 92-73 (a) 3/4/98 L 62-56 (n) 1941-42 W 43-83 (a) 11/15/08 W 96-60 (h) 12/14/03 L 67-58 (h) 2/6/99 W 71-58 (h) 2/11/46 W 53-47 (h) 12/19/50 W 80-61 (h) 2/22/05 W 65-49 (a) 1/15/00 U 80-61 (h) 2/22/05 W 65-49 (a) 1/15/00 U 80-61 (h) 2/22/05 W 65-49 (a) 1/15/00 U 80-61 (h) 1/29/60 (T) W 84-78 (a) 2/7/04 W 55-43 (a) 1/9/53 W 93-65 (h) 3/3/07 (II) 98-90 (h) 1/2/02 W 79-71 (a) 1/2/4/48 W 52-43 (a) 2/23/53 L 81-75 (a) 2/6/08 L 62-55 (h) 1/31/04 (OT) L 87-80 (h) 2/28/48 W 59-42 (h) 2/25/55 L 86-80 (h) 2/6/10 L 65-571 (a) 2/21/48 W 52-43 (a) 2/23/53 L 81-75 (a) 2/26/10 L 65-571 (a) 2/22/02 L 69-67 (a) 1/29/90 W 68-57 (a) 2/25/55 W 98-82 (h) 1/29/50 W 68-61 (a) 1/9/54 W 78-61 (h) 2/22/70 L 85-83 (h) 1/38/89 W 52-43 (a) 1/9/54 L 71-66 (a) 2/28/48 W 59-42 (h) 2/25/555 L 86-80 (h) 2/26/10 L 65-571 (a) 2/22/29 L 69-67 (a) 1/29/50 W 68-61 (a) 1/9/58 W 85-77 (a) 2/26/11 L 65-59 (a) 1/21/99 U 79-65 (h) 1/21/950 W 68-61 (a) 1/15/59 W 85-77 (a) 2/26/11 L 65-59 (a) 1/21/29 L 69-67 (b) 1/21/29 L 69-67 (a) 1/21/29 U 59-49 (h) 2/23/57 W 98-82 (h) 1/21/29/70 L 85-83 (h) 1/21/29 U 50-67 (a) 1/21/29 U 50-67 (a) 1/21/29 U 50-64 (h) 1/21/29 U 50-67 (a) 1/21/29 U 50-64 (h) 1/21/29 U 50-67 (a) 1/21/29 U 50-67 (a) 1/21/29 U 50-67 (a) 1/21/29 U 50-67	1928-29	L	39-15	(a)	2/18/64	W	120-79	(h)	3/1/69	L	89-86	(h)	1/29/94	L	77-40	(a)
1930-31	1928-29	W	36-29	(h)	1/13/65	W	124-93	(h)	1/9/70	L	104-63	(a)	1/7/95	L	71-64	(a)
1939-40 W 43-42 (a) 1/28/66 W 101-80 (a) 2/27/71 W 100-94 (h) 1/13/96 L 72-67 (a) 1939-40 W 37-30 (a) 1/19/67 W 102-72 (h) 1/20/86 W 83-75 (h) 3/7/96 L 92-62 (n) 1940-41 W 57-43 (a) 1/27/67 W 55-49 (a) 2/3/86 L 90-72 (a) 1/4/97 W 69-67 (a) 1940-41 L 50-38 (h) 1/28/69 W 87-73 (a) 2/26/87 L 108-84 (a) 3/6/97 L 63-59 (n) 1941-42 W 41-21 (h) 1/23/70 W 103-92 (a) 1/18/90 (20T) W 101-97 (h) 12/6/97 W 66-56 (h) 1941-42 W 40-25 (h) 1/29/71 (0T) L 96-95 (h) 2/17/90 L 92-73 (a) 3/4/98 L 62-56 (n) 1941-42 W 41-34 (a) 11/9/07 W 104-61 (h) 12/8/02 L 72-55 (a) 12/30/98 W 64-63 (a) 11/15/08 W 96-60 (h) 12/14/03 L 67-58 (h) 2/699 W 71-58 (h) 2/11/46 W 33-47 (h) 12/19/50 W 80-61 (h) 2/22/05 W 65-49 (a) 1/15/00 L 65-61 (a) 2/20/46 W 46-43 (a) 17/52 W 93-56 (h) 1/29/10 (0T) W 84-78 (a) 2/77/47 W 55-43 (a) 17/5/38 W 93-65 (h) 3/3/07 (0T) L 98-90 (h) 1/2/20/20 W 79-71 (a) 12/14/48 L 59-50 (a) 1/9/53 W 93-65 (h) 3/6/08 L 62-55 (h) 1/21/19 W 76-73 (a) 3/6/08 L 62-55 (h) 1/21/19 W 76-74 (a) 1/29/49 W 68-57 (a) 2/25/55 L 86-80 (h) 2/6/10 L 65-71 (a) 2/29/49 W 68-57 (a) 2/25/55 L 86-80 (h) 2/26/10 L 65-59 (a) 1/31/88 W 81-78 (h) 1/20/50 W 69-59 (h) 1/12/57 W 85-77 (a) 2/26/11 L 65-59 (a) 1/21/490 L 79-50 (h) 1/21/50 W 89-49 (h) 1/12/57 W 85-77 (a) 2/26/11 L 65-59 (a) 1/21/490 L 79-60 (h) 1/21/50 W 99-49 (h) 1/21/57 W 85-77 (a) 2/26/11 L 65-59 (a) 1/21/490 L 79-60 (h) 1/21/50 W 99-49 (h) 1/21/57 W 85-77 (a) 2/26/11 L 65-59 (a) 1/21/490 L 78-60 (h) 1/21/50 W 99-49 (h) 1/21/57 W 85-77 (a) 2/26/11 L 65-59 (a) 1/21/490 L 78-60 (h) 1/21/50 W 99-59 (h) 1/12/57 W 85-77 (a) 2/26/11 L 65-59 (a) 1/21/490 L 78-60 (h) 1/21/50 W 99-49 (h) 1/21/57 W 85-77 (a) 2/26/11 L 65-59 (a) 1/21/490 L 78-60 (h) 1/21/50 W 99-55 (h) 1/21/58 W 86-66 (h) 1/21/59 W 85-74 (a) 1/19/52 W 106-43 (h) 1/21/59 K 85-79 (a) 1/21/490 W 75-65 (b) 1/21/59 K 85-79 (a) 1/21/59 W 85-79 (a) 1/21/59 W 85-79 (a) 1/21/59 W 86-66 (h) 1/21/59 W 85-71 (a) 1/21/59 W 80-64 (h) 1/21/59 W 85-75 (a) 1/21/59 W 85-75	1930-31	W	27-24	(h)	2/5/65	W	94-82	(a)	2/28/70	L	112-96	(h)	2/4/95	W	67-61	(h)
1939-40 W 37-30 (a) 1/19/67 W 102-72 (b) 1/20/86 W 83-75 (b) 3/7/96 L 92-62 (n) 1940-41 W 57-43 (a) 1/27/67 W 55-49 (a) 2/3/86 L 90-72 (a) 1/4/97 W 69-67 (a) 1940-41 W 41-33 (b) 1/28/69 W 87-73 (a) 2/4/87 W 63-57 (b) 1/18/97 (DT) W 68-65 (b) 1940-41 L 50-38 (b) 1/28/69 W 87-73 (a) 2/26/87 L 108-84 (a) 3/6/97 L 63-59 (n) 1941-42 W 41-21 (b) 1/23/70 W 103-92 (a) 1/18/90 (20T) W 101-97 (b) 12/6/97 W 66-56 (b) 1941-42 W 41-34 (a) 11/9/07 W 104-61 (b) 12/8/02 L 72-55 (a) 12/30/98 W 64-63 (b) 1941-42 W 38-32 (a) 11/15/08 W 96-60 (b) 12/14/03 L 67-58 (b) 2/6/99 W 71-58 (b) 2/12/46 W 45-40 (b) FLORIDA STATE (28-38)	1930-31	L	40-21	(a)	1/15/66	W	89-66	(h)	1/8/71	L	114-106	(a)	3/10/95	L	69-58	(n)
1940-41 W 57-43 (a) 1/27/68 W 94-76 (a) 2/3/86 L 90-72 (a) 1/4/97 W 69-67 (a) 1940-41 W 41-33 (h) 1/27/68 W 94-76 (a) 2/4/87 W 63-57 (h) 1/18/97 (OT) W 68-65 (h) 1940-41 L 50-38 (h) 1/28/69 W 87-73 (a) 2/26/87 L 108-84 (a) 3/6/97 L 63-59 (n) 1941-42 W 41-21 (h) 1/23/70 W 103-92 (a) 1/18/90 (20T) W 101-97 (h) 12/6/97 W 66-56 (h) 1941-42 W 40-25 (h) 1/29/71 (OT) L 96-95 (h) 2/17/90 L 92-73 (a) 3/4/98 L 62-56 (n) 1941-42 W 38-32 (a) 11/9/07 W 104-61 (h) 12/8/02 L 72-55 (a) 12/30/98 W 64-63 (a) 1941-42 W 38-32 (a) 11/15/08 W 96-60 (h) 12/14/03 L 67-58 (h) 2/6/99 W 71-58 (h) 2/11/46 W 45-40 (h) 12/19/50 W 80-61 (h) 12/14/03 L 67-58 (h) 3/4/99 W 65-54 (h) 12/19/50 W 84-78 (a) 17/15/05 W 65-49 (a) 17/15/00 L 65-61 (a) 2/20/46 W 46-43 (a) 17/15/2 W 93-56 (h) 17/29/06 (OT) W 84-78 (a) 2/7/00 W 77-55 (h) 12/13/46 L 41-37 (h) 2/28/52 L 73-70 (n) 1/20/17 L 86-67 (a) 3/7/02 (OT) W 84-76 (n) 2/8/47 W 61-43 (a) 2/23/53 L 81-75 (a) 2/6/08 L 62-55 (h) 13/31/04 (OT) L 87-80 (h) 2/22/03 L 74-72 (h) 12/18/48 W 52-43 (a) 2/25/55 L 86-80 (h) 3/8/09 L 80-67 (a) 2/7/04 L 80-64 (a) 2/27/48 W 59-42 (h) 2/22/55 C W 91-85 (h) 1/19/11 L 55-53 (h) 11/3/185 W 81-78 (h) 1/20/50 W 69-59 (h) 1/12/57 W 85-77 (a) 1/29/50 W 69-59 (h) 1/12/57 W 85-77 (a) 1/29/50 W 69-69 (h) 1/12/57 W 85-77 (a) 1/29/50 W 69-69 (h) 1/12/57 W 85-79 (h) 1/29/50 W 69-69 (h) 1/12/19/58 W 85-79 (h) 1/29/50 W 69-61 (a) 1/18/58 L 71-70 (a) 1/2/27/70 L 85-83 (h) 11/3/98 W 76-65 (h) 1/29/950 W 69-69 (h) 1/18/58 L 71-70 (a) 1/2/27/70 L 85-83 (h) 11/3/98 W 76-69 (h) 1/2/19/50 W 69-69 (h) 1/18/58 L 71-70 (a) 1/2/27/70 L 85-83 (h) 11/3/98 W 81-78 (h) 1/29/50 W 69-69 (h) 1/18/58 L 71-70 (a) 1/2/27/70 L 85-83 (h) 11/3/98 W 76-65 (a) 1/2/19/50 W 69-69 (h) 1/18/58 L 71-70 (a) 1/2/27/70 L 85-83 (h) 11/3/98 W 76-65 (a) 1/2/19/50 W 69-69 (h) 1/18/58 L 71-70 (a) 1/2/27/70 L 85-83 (h) 11/3/98 W 76-65 (a) 1/2/19/50 W 69-69 (h) 1/18/58 L 71-70 (a) 1/2/27/70 L 85-83 (h) 11/3/98 W 76-65 (a) 1/2/19/97 W 86-64 (h) 12/19/58 W 85-79 (h) 12/19/50 W 58-41 (a) 1/18/58 L 71-70 (a) 12/2/4/6 L 32-31 (b	1939-40	W	43-42	(a)	1/28/66	W	101-80	(a)	2/27/71	W	100-94	(h)	1/13/96	L	72-67	(a)
1940-41	1939-40	W	37-30	(a)	1/19/67	W	102-72	(h)	1/20/86	W	83-75	(h)	3/7/96		92-62	(n)
1940-41 L 50-38 (h) 1/28/69 W 87-73 (a) 2/26/87 L 108-84 (a) 3/6/97 L 63-59 (n) 1941-42 W 41-21 (h) 1/23/70 W 103-92 (a) 1/18/90 (20T) W 101-97 (h) 12/6/97 W 66-56 (h) 1941-42 W 40-25 (h) 1/29/71 (0T) L 96-95 (h) 2/17/90 L 92-73 (a) 3/4/98 L 62-56 (n) 1941-42 W 38-32 (a) 11/9/07 W 104-61 (h) 12/8/02 L 72-55 (a) 12/30/98 W 64-63 (a) 1941-42 W 38-32 (a) 11/15/08 W 96-60 (h) 12/14/03 L 67-58 (h) 2/6/99 W 71-58 (h) 2/11/46 W 45-40 (h) 12/19/50 W 80-61 (h) 12/19/50 W 64-63 (h) 3/4/99 W 65-54 (h) 2/20/46 W 46-43 (a) 17/152 W 93-56 (h) 1/29/06 (0T) W 84-78 (a) 2/7/00 W 77-55 (h) 12/13/46 U 38-25 (h) 2/111/52 W 76-73 (a) 3/5/06 L 64-61 (h) 1/2/02 W 79-71 (a) 12/14/46 L 41-37 (h) 2/28/52 L 73-70 (n) 1/20/17 L 86-67 (a) 3/7/02 (0T) W 84-76 (n) 2/28/47 W 61-43 (a) 2/23/53 L 81-75 (a) 2/6/08 L 62-55 (h) 1/31/04 (0T) L 87-80 (h) 2/6/48 L 59-50 (a) 1/9/54 W 78-61 (h) 3/8/08 (0T) L 75-72 (a) 2/27/04 L 80-64 (a) 2/28/48 W 59-42 (h) 12/20/54 L 71-66 (a) 2/18/49 W 68-47 (a) 17/56 L 78-76 (a) 3/6/10 L 65-57 (a) 2/218/49 W 68-47 (a) 17/56 L 78-76 (a) 3/6/10 L 65-59 (a) 12/21/950 W 69-59 (h) 1/12/57 W 85-77 (a) 2/6/11 L 65-59 (a) 12/14/90 L 78-60 (h) 1/29/50 W 64-61 (a) 1/18/58 L 71-70 (a) 12/29/51 W 79-65 (h) 2/22/58 W 86-66 (h) 12/20/08 U 59-49 (h) 1/21/59 W 80-64 (h) 12/20/58 W 86-66 (h) 12/20/50 W 59-49 (h) 2/23/57 W 98-82 (h) 12/30/94 W 55-43 (h) 1/18/58 L 71-70 (a) 12/29/50 W 64-61 (a) 1/18/58 L 71-70 (a) 12/29/50 W 64-61 (a) 1/18/58 L 71-70 (a) 12/29/50 W 64-61 (a) 1/18/58 L 71-70 (a) 12/20/70 L 85-83 (h) 11/29/85 W 82-72 (h) 12/29/50 W 58-41 (a) 1/18/58 L 71-70 (a) 12/20/70 L 85-83 (h) 11/29/85 W 82-72 (h) 12/29/50 W 58-41 (a) 1/18/58 L 71-70 (a) 12/20/70 L 85-83 (h) 11/29/85 W 82-72 (h) 12/29/50 W 58-41 (a) 1/18/58 L 71-70 (a) 12/20/70 L 85-83 (h) 12/12/97 W 80-64 (h) 12/20/58 W 86-66 (h) 12/20/08 W 55-43 (h) 11/29/85 W 76-55 (a) 12/18/98 W 76-55 (a) 12/18/9																
1941-42 W 41-21 (h) 1/23/70 W 103-92 (a) 1/18/90 (20T) W 101-97 (h) 12/6/97 W 66-56 (h) 1941-42 W 40-25 (h) 1/29/71 (0T) L 96-95 (h) 2/17/90 L 92-73 (a) 3/4/98 L 62-56 (n) 1941-42 W 38-32 (a) 11/15/08 W 96-60 (h) 12/8/02 L 72-55 (a) 12/30/98 W 64-63 (a) 1941-42 W 38-32 (a) 11/15/08 W 96-60 (h) 12/14/03 L 67-58 (h) 2/6/99 W 71-58 (h) 2/11/46 W 45-40 (h) FLORIDA STATE (28-38)		W								W			, ,	W		
1941-42 W 40-25 (h) 1/29/71 (0T) L 96-95 (h) 2/17/90 L 92-73 (a) 3/4/98 L 62-56 (n) 1941-42 W 41-34 (a) 11/9/07 W 104-61 (h) 12/8/02 L 72-55 (a) 12/30/98 W 64-63 (a) 1941-42 W 38-32 (a) 11/15/08 W 96-60 (h) 12/14/03 L 67-58 (h) 2/6/99 W 71-58 (h) 2/11/46 W 45-40 (h) FIDENIA STATE (28-38) T1/15/05 W 64-63 (h) 3/4/99 W 65-54 (h) 2/21/46 W 53-47 (h) 12/19/50 W 80-61 (h) 2/22/06 (0T) W 84-78 (a) 2/7/00 W 77-55 (h) 12/13/46 W 38-25 (h) 2/11/52 W 93-56 (h) 1/29/06 (0T) W 84-78 (a) 2/7/00 W 77-55 (h) 12/13/46 U 38-25 (h) 2/11/52 W 76-73 (a) 3/5/06 L 64-61 (h) 1/2/02 W 79-71 (a) 12/14/46 L 41-37 (h) 2/28/52 L 73-70 (n) 1/20/17 L 86-67 (a) 3/7/02 (0T) W 84-76 (n) 2/8/47 W 61-43 (a) 1/9/53 W 93-65 (h) 3/3/07 (0T) L 98-90 (h) 2/22/03 L 74-72 (h) 2/8/47 W 61-43 (a) 2/23/53 L 81-75 (a) 2/6/08 L 62-55 (h) 1/31/04 (0T) L 87-80 (h) 2/27/48 W 52-43 (a) 2/5/54 L 76-69 (a) 1/21/09 W 75-69 (h) 2/22/03 L 74-72 (h) 2/28/48 W 59-42 (h) 2/25/55 L 86-80 (h) 2/6/10 L 65-71 (a) 2/8/49 W 68-47 (a) 1/7/56 L 78-76 (a) 2/18/09 L 80-67 (a) 2/18/09 L 80-67 (a) 2/29/49 W 68-57 (a) 2/25/55 L 86-80 (h) 2/6/10 L 65-71 (a) GEORGIA (1-3) (h) 1/20/50 W 69-59 (h) 1/12/57 W 85-77 (a) 2/26/11 L 65-59 (a) 1/21/90 L 78-60 (h) 1/29/50 W 64-61 (a) 1/18/58 L 71-70 (a) 2/29/50 W 64-61 (a) 1/18/58 L 71-70 (a) 1/29/50 W 64-61 (a) 1/18/58 L 71-70 (a) 1/29/50 W 64-61 (a) 1/18/58 L 71-70 (a) 1/29/50 W 58-41 (a) 1/18/58 W 85-79 (h) 1/29/50 W 58-41 (a) 1/17/59 L 93-69 (a) 1/24/46 L 32-31 (h) 12/18/98 W 76-55 (a) 2/17/52 W 58-41 (a) 1/17/59 L 93-69 (a) 1/24/46 L 32-31 (h) 12/18/98 W 76-55 (a)			50-38					(a)				(a)			63-59	
1941-42 W 41-34 (a) 11/9/07 W 104-61 (h) 12/8/02 L 72-55 (a) 12/30/98 W 64-63 (a) 1941-42 W 38-32 (a) 11/15/08 W 96-60 (h) 12/14/03 L 67-58 (h) 2/6/99 W 71-58 (h) 2/11/46 W 45-40 (h) FLORIDA STATE (28-38)						W				W			1			
1941-42 W 38-32 (a) 11/15/08 W 96-60 (h) 12/14/03 L 67-58 (h) 2/6/99 W 71-58 (h) 2/11/46 W 45-40 (h) FLORIDA STATE (28-38) 1/15/05 W 64-63 (h) 3/4/99 W 65-54 (h) 2/22/046 W 46-43 (a) 1/1/52 W 93-56 (h) 1/29/06 (OT) W 84-78 (a) 2/7/00 W 77-55 (h) 12/13/46 W 38-25 (h) 2/11/52 W 76-73 (a) 3/5/06 L 64-61 (h) 1/2/02 W 79-71 (a) 12/14/46 L 41-37 (h) 2/28/52 L 73-70 (n) 1/20/17 L 86-67 (a) 3/7/02 (OT) W 84-76 (n) 2/8/47 W 61-43 (a) 2/23/53 L 81-75 (a) 2/6/08 L 62-55 (h) 1/31/04 (OT) L 87-80 (h) 2/22/48 W 59-42 (h) 12/25/55 L 86-80 (h) 2/6/10 L 65-71 (a) 2/28/48 W 59-42 (h) 2/25/55 L 86-80 (h) 2/6/10 L 65-71 (a) 2/9/49 W 68-57 (a) 2/25/56 W 91-85 (h) 1/29/06 (h) 2/27/50 W 69-59 (h) 1/12/57 W 85-77 (a) 1/29/50 W 64-61 (a) 1/18/58 L 71-70 (a) 1/29/50 W 58-41 (a) 1/17/59 L 93-69 (a) 2/4/46 L 32-31 (h) 1/2/18/98 W 76-55 (a) 1/2/19/50 W 58-41 (a) 1/17/59 L 93-69 (a) 2/4/466 L 32-31 (h) 1/2/18/98 W 76-55 (a)																
2/11/46 W 45-40 (h) FLORIDA STATE (28-38) 2/12/46 W 53-47 (h) 12/19/50 W 80-61 (h) 2/22/05 W 65-49 (a) 1/15/00 L 65-61 (a) 2/20/46 W 46-43 (a) 1/15/2 W 93-56 (h) 1/29/06 (OT) W 84-78 (a) 2/7/00 W 77-55 (h) 12/13/46 W 38-25 (h) 2/11/52 W 76-73 (a) 3/5/06 L 64-61 (h) 1/2/02 W 79-71 (a) 12/14/46 L 41-37 (h) 2/28/52 L 73-70 (n) 1/20/17 L 86-67 (a) 3/7/02 (OT) W 84-76 (n) 2/7/47 W 55-43 (a) 1/9/53 W 93-65 (h) 3/3/07 (OT) L 98-90 (h) 2/22/03 L 74-72 (h) 2/8/47 W 61-43 (a) 2/23/53 L 81-75 (a) 2/6/08 L 62-55 (h) 1/31/04 (OT) L 87-80 (h) 2/6/48 L 59-50 (a) 1/9/54 W 78-61 (h) 3/8/08 (OT) L 75-72 (a) 2/7/04 L 80-64 (a) 2/7/48 W 52-43 (a) 2/5/54 L 76-69 (a) 1/21/09 W 75-69 (h) 2/22/38 W 76-44 (h) 12/20/55 L 86-80 (h) 2/9/49 W 68-57 (a) 2/25/55 L 86-80 (h) 2/9/49 W 68-57 (a) 2/25/56 W 91-85 (h) 1/20/50 W 69-59 (h) 1/12/57 W 85-77 (a) 2/26/11 L 65-59 (a) 11/3/85 W 81-78 (h) 1/20/50 W 69-59 (h) 1/12/57 W 85-77 (a) 2/26/11 L 65-59 (a) 12/24/90 L 78-60 (h) 1/2/9/50 W 64-61 (a) 1/18/58 L 71-70 (a) 12/22/70 L 85-83 (h) 1/20/29/2 L 69-67 (a) 1/9/52 W 106-43 (h) 12/19/58 W 85-79 (h) FORDHAM (1-1)										L						
2/12/46 W 53-47 (h) 12/19/50 W 80-61 (h) 2/22/05 W 65-49 (a) 1/15/00 L 65-61 (a) 2/20/46 W 46-43 (a) 1/15/2 W 93-56 (h) 1/29/06 (0T) W 84-78 (a) 2/7/00 W 77-55 (h) 12/13/46 W 38-25 (h) 2/11/52 W 76-73 (a) 3/5/06 L 64-61 (h) 1/2/02 W 79-71 (a) 12/14/46 L 41-37 (h) 2/28/52 L 73-70 (n) 1/20/17 L 86-67 (a) 3/7/02 (0T) W 84-76 (n) 2/7/47 W 55-43 (a) 1/9/53 W 93-65 (h) 3/3/07 (0T) L 98-90 (h) 2/22/03 L 74-72 (h) 2/8/47 W 61-43 (a) 2/23/53 L 81-75 (a) 2/6/08 L 62-55 (h) 1/31/04 (0T) L 87-80 (h) 2/6/48 L 59-50 (a) 1/9/54 W 78-61 (h) 3/8/08 (0T) L 75-72 (a) 2/7/04 L 80-64 (a) 2/7/48 W 52-43 (a) 2/5/54 L 76-69 (a) 1/21/09 W 75-69 (h) 2/22/48 W 76-44 (h) 12/20/54 L 71-66 (a) 2/18/09 L 80-67 (a) 2/28/48 W 59-42 (h) 2/25/55 L 86-80 (h) 2/6/10 L 65-71 (a) 4/29/49 W 68-47 (a) 1/7/56 L 78-76 (a) 3/6/10 L 60-61 (h) 1938-39 L 41-19 (a) 1/20/50 W 69-59 (h) 1/12/57 W 85-77 (a) 2/26/11 L 55-53 (h) 11/3/85 W 81-78 (h) 1/21/50 W 59-49 (h) 2/23/57 W 98-82 (h) FORDHAM (1-1)			38-32			·		(h)							71-58	
2/20/46 W 46-43 (a) 1/1/52 W 93-56 (h) 1/29/06 (0T) W 84-78 (a) 2/7/00 W 77-55 (h) 12/13/46 W 38-25 (h) 2/11/52 W 76-73 (a) 3/5/06 L 64-61 (h) 1/2/02 W 79-71 (a) 12/14/46 L 41-37 (h) 2/28/52 L 73-70 (n) 1/20/17 L 86-67 (a) 3/7/02 (0T) W 84-76 (n) 2/7/47 W 55-43 (a) 1/9/53 W 93-65 (h) 3/3/07 (0T) L 98-90 (h) 2/22/03 L 74-72 (h) 2/8/47 W 61-43 (a) 2/23/53 L 81-75 (a) 2/6/08 L 62-55 (h) 1/31/04 (0T) L 87-80 (h) 2/6/48 L 59-50 (a) 1/9/54 W 78-61 (h) 3/8/08 (0T) L 75-72 (a) 2/7/04 L 80-64 (a) 2/27/48 W 52-43 (a) 2/5/54 L 76-69 (a) 1/21/09 W 75-69 (h) 1/21/09 W 75-69 (h) 2/28/48 W 59-42 (h) 2/25/55 L 86-80 (h) 2/6/10 L 65-71 (a) 6EORGIA (1-3) 2/9/49 W 68-57 (a) 2/25/56 W 91-85 (h) 1/19/11 L 55-53 (h) 11/3/85 W 81-78 (h) 1/20/50 W 69-59 (h) 1/12/57 W 85-77 (a) 2/26/11 L 65-59 (a) 12/21/490 L 78-60 (h)																
12/13/46 W 38-25 (h) 2/11/52 W 76-73 (a) 3/5/06 L 64-61 (h) 1/2/02 W 79-71 (a) 12/14/46 L 41-37 (h) 2/28/52 L 73-70 (n) 1/20/17 L 86-67 (a) 3/7/02 (0T) W 84-76 (n) 2/7/47 W 55-43 (a) 1/9/53 W 93-65 (h) 3/3/07 (0T) L 98-90 (h) 2/22/03 L 74-72 (h) 2/8/47 W 61-43 (a) 2/23/53 L 81-75 (a) 2/6/08 L 62-55 (h) 1/31/04 (0T) L 87-80 (h) 2/6/48 L 59-50 (a) 1/9/54 W 78-61 (h) 3/8/08 (0T) L 75-72 (a) 2/7/04 L 80-64 (a) 2/27/48 W 52-43 (a) 2/5/54 L 76-69 (a) 1/21/09 W 75-69 (h) 2/22/8/48 W 59-42 (h) 1/2/05/55 L 86-80 (h) 2/6/10 L 65-71 (a) 2/8/49 W 68-47 (a) 1/7/56 L 78-76 (a) 3/6/10 L 60-61 (h) 1938-39 L 41-19 (a) 2/9/49 W 68-57 (a) 2/25/56 W 91-85 (h) 1/19/11 L 55-53 (h) 11/3/85 W 81-78 (h) 1/20/50 W 69-59 (h) 1/12/57 W 85-77 (a) 2/26/11 L 65-59 (a) 12/14/90 L 78-60 (h) 1/21/50 W 59-49 (h) 2/23/57 W 98-82 (h) FORDHAM (1-1) 1/2/29/52 W 106-43 (h) 12/19/58 W 85-79 (h) 1/9/52 W 106-43 (h) 12/19/58 W 85-79 (h) 1/9/52 W 58-41 (a) 1/17/59 L 93-69 (a) 2/4/46 L 32-31 (h) 12/18/98 W 76-55 (a)																
12/14/46 L 41-37 (h) 2/28/52 L 73-70 (n) 1/20/17 L 86-67 (a) 3/7/02 (OT) W 84-76 (n) 2/7/47 W 55-43 (a) 1/9/53 W 93-65 (h) 3/3/07 (OT) L 98-90 (h) 2/22/03 L 74-72 (h) 2/8/47 W 61-43 (a) 2/23/53 L 81-75 (a) 2/6/08 L 62-55 (h) 1/31/04 (OT) L 87-80 (h) 2/6/48 L 59-50 (a) 1/9/54 W 78-61 (h) 3/8/08 (OT) L 75-72 (a) 2/7/04 L 80-64 (a) 2/27/48 W 52-43 (a) 2/25/55 L 86-80 (h) 2/6/10 L 65-71 (a) 2/7/04 L 80-64 (a) 2/8/49 W 68-57 (a) 2/25/56 W 91-85 (h) </td <td></td>																
2/7/47 W 55-43 (a) 1/9/53 W 93-65 (h) 3/3/07 (OT) L 98-90 (h) 2/22/03 L 74-72 (h) 2/8/47 W 61-43 (a) 2/23/53 L 81-75 (a) 2/6/08 L 62-55 (h) 1/31/04 (OT) L 87-80 (h) 2/6/48 L 59-50 (a) 1/9/54 W 78-61 (h) 3/8/08 (OT) L 75-72 (a) 2/7/04 L 80-64 (a) 2/7/48 W 52-43 (a) 2/5/54 L 76-69 (a) 1/21/09 W 75-69 (h) 2/28/48 W 59-42 (h) 2/25/55 L 86-80 (h) 2/6/10 L 65-71 (a) 6EORGIA (1-3) 2/9/49 W 68-47 (a) 1/7/56 L 78-76 (a) 3/6/10 L 60-61 (h) 1938-39 L 41-19 (a) 1/20/50 W 69-59 (h) 1/12/57 W 85-77 (a) 2/26/11 L 65-59 (a) 12/14/90 L 78-60 (h) 1/2/9/50 <td></td>																
2/8/47 W 61-43 (a) 2/23/53 L 81-75 (a) 2/6/08 L 62-55 (h) 1/31/04 (OT) L 87-80 (h) 2/6/48 L 59-50 (a) 1/9/54 W 78-61 (h) 3/8/08 (OT) L 75-72 (a) 2/7/04 L 80-64 (a) 2/7/48 W 52-43 (a) 2/5/54 L 76-69 (a) 1/21/09 W 75-69 (h) 2/28/48 W 59-42 (h) 2/25/55 L 86-80 (h) 2/6/10 L 65-71 (a) 6EORGIA (1-3) 2/8/49 W 68-47 (a) 1/7/56 L 78-76 (a) 3/6/10 L 60-61 (h) 1938-39 L 41-19 (a) 2/9/49 W 68-57 (a) 2/25/56 W 91-85 (h) 1/19/11 L 55-53 (h) 11/3/85 W 81-78 <td></td>																
2/6/48 L 59-50 (a) 1/9/54 W 78-61 (h) 3/8/08 (OT) L 75-72 (a) 2/7/04 L 80-64 (a) 2/7/48 W 52-43 (a) 2/5/54 L 76-69 (a) 1/21/09 W 75-69 (h) 2/27/48 W 76-44 (h) 12/20/54 L 71-66 (a) 2/18/09 L 80-67 (a) 2/28/48 W 59-42 (h) 2/25/55 L 86-80 (h) 2/6/10 L 65-71 (a) 1938-39 L 41-19 (a) 2/9/49 W 68-57 (a) 2/25/56 W 91-85 (h) 1/19/11 L 55-53 (h) 11/3/85 W 81-78 (h) 1/20/50 W 69-59 (h) 1/12/57 W 85-77 (a) 2/26/11 L 65-59 (a) 12/14/90 L 78-60 (h) <										L						
2/7/48 W 52-43 (a) 2/5/54 L 76-69 (a) 1/21/09 W 75-69 (h) (a) 2/218/09 L 80-67 (a) (a) 2/28/48 W 76-44 (h) 12/20/54 L 71-66 (a) 2/18/09 L 80-67 (a) (a) 2/18/09 L 80-67 (a) (a) 2/28/48 W 59-42 (h) 2/25/55 L 86-80 (h) 2/6/10 L 65-71 (a) 6EORGIA (1-3) 1938-39 L 41-19 (a) 1938-39 (b) 11/3/85 W 81-78 (b) 11/3/85 W 81-78 (b) 11/214/90 L 78-60 (b) 11/214/90 L 78-60 (b) 12/214/90 L 78-60 (b) 12/22/70 L 85-83 (b) 12/22/92 L 69-67 (a) 12/22/92 L 69-67 (a) 12/22/92 L 69-67 (a) 12/29/85 W 82-72 (b) 11/29/85 W 82-75 (b) 12/4/46 L 32-31 (b) 12/18/98 W 76-55										L			, ,			
2/27/48 W 76-44 (h) 12/20/54 L 71-66 (a) 2/18/09 L 80-67 (a) Empty and the control of the cont													2///04	L	80-64	(a)
2/28/48 W 59-42 (h) 2/25/55 L 86-80 (h) 2/6/10 L 65-71 (a) GEORGIA (1-3) 2/8/49 W 68-47 (a) 1/7/56 L 78-76 (a) 3/6/10 L 60-61 (h) 1938-39 L 41-19 (a) 2/9/49 W 68-57 (a) 2/25/56 W 91-85 (h) 1/19/11 L 55-53 (h) 11/3/85 W 81-78 (h) 1/20/50 W 69-59 (h) 1/12/57 W 85-77 (a) 2/26/11 L 65-59 (a) 12/14/90 L 78-60 (h) 1/29/50 W 69-59 (h) 1/18/58 L 71-70 (a) FORDHAM (1-1) 12/22/92 L 69-67 (a) 12/9/50 W 64-61 (a) 1/18/58 L 71-70 (a) 12/22/70 L 85-83 (h) 11/29/85										_						
2/8/49 W 68-47 (a) 1/7/56 L 78-76 (a) 3/6/10 L 60-61 (h) 1938-39 L 41-19 (a) 2/9/49 W 68-57 (a) 2/25/56 W 91-85 (h) 1/19/11 L 55-53 (h) 11/3/85 W 81-78 (h) 1/20/50 W 69-59 (h) 1/12/57 W 85-77 (a) 2/26/11 L 65-59 (a) 12/14/90 L 78-60 (h) 1/21/50 W 59-49 (h) 2/23/57 W 98-82 (h) FORDHAM (1-1) 12/22/70 L 85-83 (h) 12/22/92 L 69-67 (a) 2/9/51 W 79-65 (h) 2/22/58 W 86-66 (h) 12/30/94 W 55-43 (h) 11/29/85 W 82-72 (h) 1/9/52 W 106-43 (h) 12/19/58 W 85-79 (h) FORT LAUDERDALE NAS (0-1) 12/12/97 W 80-64 (h) 2/7/52 W 58-41 (a) 1/17/59 L 93-69 (a) 2/4/46 L 32-31 (h) 12/18/98 W 76-55 (a)										_			CEODCIA (1	٦١		
2/9/49 W 68-57 (a) 2/25/56 W 91-85 (h) 1/19/11 L 55-53 (h) 11/3/85 W 81-78 (h) 1/20/50 W 69-59 (h) 1/12/57 W 85-77 (a) 2/26/11 L 65-59 (a) 12/14/90 L 78-60 (h) 1/21/50 W 59-49 (h) 2/23/57 W 98-82 (h) FORDHAM (1-1) 12/22/92 L 69-67 (a) 12/9/50 W 64-61 (a) 1/18/58 L 71-70 (a) 12/22/70 L 85-83 (h) GEORGIA STATE (3-0) 2/9/51 W 79-65 (h) 2/22/58 W 86-66 (h) 12/30/94 W 55-43 (h) 11/29/85 W 82-72 (h) 1/9/52 W 106-43 (h) 12/19/58 W 85-79 (h) FORT LAUDERDALE NAS (0-1) 12/12/97 W 80-64 (h) 2/7/52 W 58-41 (a) 1/17/59 L 93-69 (a) 2/2/4/46 L 32-31 (h) 12/18/98 W 76-55 (a)										_					41 10	(2)
1/20/50 W 69-59 (h) 1/12/57 W 85-77 (a) 2/26/11 L 65-59 (a) 12/14/90 L 78-60 (h) 1/21/50 W 59-49 (h) 2/23/57 W 98-82 (h) FORDHAM (1-1) 12/22/70 L 85-83 (h) 12/22/92 L 69-67 (a) 12/9/50 W 64-61 (a) 1/18/58 L 71-70 (a) 12/22/70 L 85-83 (h) GEORGIA STATE (3-0) 2/9/51 W 79-65 (h) 2/22/58 W 86-66 (h) 12/30/94 W 55-43 (h) 11/29/85 W 82-72 (h) 1/9/52 W 106-43 (h) 12/19/58 W 85-79 (h) FORT LAUDERDALE NAS (0-1) 12/12/97 W 80-64 (h) 2/7/52 W 58-41 (a) 1/17/59 L 93-69 (a) 2/4/46 L 32-31 (h) 12/18/98 W 76-55 (a)										_						
1/21/50 W 59-49 (h) 2/23/57 W 98-82 (h) FORDHAM (1-1) 12/22/70 L 85-83 (h) 12/22/92 L 69-67 (a) 12/9/50 W 64-61 (a) 1/18/58 L 71-70 (a) 12/22/70 L 85-83 (h) GEORGIA STATE (3-0) 2/9/51 W 79-65 (h) 2/22/58 W 86-66 (h) 12/30/94 W 55-43 (h) 11/29/85 W 82-72 (h) 1/9/52 W 106-43 (h) 12/19/58 W 85-79 (h) FORT LAUDERDALE NAS (0-1) 12/12/97 W 80-64 (h) 2/7/52 W 58-41 (a) 1/17/59 L 93-69 (a) 2/4/46 L 32-31 (h) 12/18/98 W 76-55 (a)										_						
12/9/50 W 64-61 (a) 1/18/58 L 71-70 (a) 12/22/70 L 85-83 (h) GEORGIA STATE (3-0) 2/9/51 W 79-65 (h) 2/22/58 W 86-66 (h) 12/30/94 W 55-43 (h) 11/29/85 W 82-72 (h) 1/9/52 W 106-43 (h) 12/19/58 W 85-79 (h) FORT LAUDERDALE NAS (0-1) 12/12/97 W 80-64 (h) 2/7/52 W 58-41 (a) 1/17/59 L 93-69 (a) 2/4/46 L 32-31 (h) 12/18/98 W 76-55 (a)											03-39	(d)				
2/9/51 W 79-65 (h) 2/22/58 W 86-66 (h) 12/30/94 W 55-43 (h) 11/29/85 W 82-72 (h) 1/9/52 W 106-43 (h) 12/19/58 W 85-79 (h) FORT LAUDERDALE NAS (0-1) 12/12/97 W 80-64 (h) 2/7/52 W 58-41 (a) 1/17/59 L 93-69 (a) 2/4/46 L 32-31 (h) 12/18/98 W 76-55 (a)											00 00	(h)				(d)
1/9/52 W 106-43 (h) 12/19/58 W 85-79 (h) FORT LAUDERDALE NAS (0-1) 12/12/97 W 80-64 (h) 2/7/52 W 58-41 (a) 1/17/59 L 93-69 (a) 2/4/46 L 32-31 (h) 12/18/98 W 76-55 (a)																(h)
2/7/52 W 58-41 (a) 1/17/59 L 93-69 (a) 2/4/46 L 32-31 (h) 12/18/98 W 76-55 (a)																
12/1/32 10 03-00 (11) 2/20/37 10 92-03 (11)									Z/ 1/1 0	L	JZ-J I	(11)	12/10/70	٧V	70-33	(a)
	14/1/34	vv	05 00	(11)	21 201 37	v v	72 UJ	(11)								

GEORGIA TI	CH (7-6)		ILLINOIS (0-	.1)			KANSAS (1-	3)			LSU (3-1)			
1/3/53	W	82-60	(h)	12/28/69	1	86-76	(h)	1/17/87	L	82-47	(a)	12/11/50	W	68-62	(h)
2/27/67	Ĺ	90-84	(a)	ILLINOIS ST	ATE ((11)	1/12/89	W	87-86	(h)	12/11/52	Ĺ	86-58	(a)
12/27/97	Ĺ	89-61	(h)	12/22/99	L	87-78	(n)	1/10/90	Ĺ	100-73	(h)	12/11/57	W	73-65	(a)
1/06/05	Ĺ	80-69	(a)	INDIANA (1	·O)	0 0	(,	1/16/91	Ĺ	73-60	(a)	12/27/01	W	68-61	(n)
2/26/05	Ĺ	76-72	(h)	12/15/01	W	58-53	(h)	KENTUCKY (()	LOUISVILLE			(,
2/4/06	W	70-53	(a)	IPFW (1-0)	•		(,	12/3/56	L	114-75	(a)	1/5/51	L	73-60	(h)
12/3/06	W	90-82	(h)	12/30/03	W	75-52	(h)	12/5/98	Ĺ	74-65	(a)	12/29/52	Ĺ	84-74	(h)
1/12/08	W	78-68	(h)	IONA (1-0)	•		(,	1/29/00	Ĺ	60-57	(h)	1/31/57	Ĺ	89-60	(h)
2/17/08	W	64-63	(a)	1/7/60	W	69-67	(a)	12/6/08	W	73-67	(a)	1/30/61	W	71-69	(h)
3/4/09	L	78-68	(a)	JACKSONVII				KENTUCKY				12/6/61	L	77-59	(a)
2/10/10	W	64-62	(h)	1941-42	W	44-18	(h)	1/31/56	L	86-82	(h)	2/9/63	W	94-84	(h)
2/3/11	W	59-57	(h)	1941-42	Ĺ	46-25	(a)	1/24/57	W	100-95	(h)	12/28/65 (OT)		85-84	(h)
3/6/11	L	66-57	(a)	1941-42	Ĺ	44-37	(a)	12/16/57	W	96-78	(a)	12/31/05	Ĺ	58-43	(n)
HARTFORD			(/	JACKSONVII			()	1/26/59	W	69-64	(h)	12/23/06	Ĺ	82-59	(a)
3/3/86	W	66-62	(h)	12/2/57	W	89-87	(h)	2/22/60	W	104-95	(h)	Loyola (N.O.) (9-7)		()
2/27/90	L	62-58	(h)	1/17/58	L	86-72	(a)	KEY WEST N			()	12/10/52	Ĺ	71-54	(a)
12/13/96	W	74-58	(h)	1/16/59	W	64-62	(a)	1951-52	W	85-55	(h)	12/10/55	W	83-82	(a)
12/11/99	W	97-61	(h)	2/14/59	W	95-93	(h)	Lafayette (4-			()	12/10/57	L	76-52	(h)
HAVANA (5	-1)		()	12/3/59	W	106-98	(h)	1/11/71	Ŵ	78-75	(h)	1/25/58	W	89-82	(h)
2/3/28	W	38-14	(h)	1/13/60 (OT)	W	78-70	(a)	1/14/91	L	73-57	(h)	2/16/59	W	93-84	(h)
1928-29	L	26-22	(h)	1/13/61 (OT)	W	93-84	(a)	3/12/99	W	75-54	(n)	12/12/59	W	86-70	(a)
1938-39	W	38-34	(h)	2/20/61	W	96-80	(h)	11/24/01	W	79-69	(h)	2/11/61	W	65-61	(h)
1938-39	W	46-40	(h)	12/2/61	W	93-80	(h)	11/25/06	W	98-66	(h)	2/10/62	L	113-70	(h)
1/7/49	W	73-57	(h)	11/29/97	W	74-70	(a	LA SALLE (4	-9)		` ,	2/15/64 (OT)	W	97-90	(a)
1/8/49	W	66-53	(h)	1/10/62	W	90-89	(a)	2/5/51	Ĺ	95-84	(h)	2/13/65	W	115-86	(h)
HAWAII (2-	1)			1/9/63	W	103-91	(a)	2/6/51 (OT)	W	77-75	(h)	2/19/66	L	89-76	(a)
12/6/67	W	102-83	(a)	2/5/63	W	112-105	(h)	1/7/61	L	88-74	(a)	2/11/67	W	68-66	(h)
12/7/67	L	110-76	(a)	1/8/64	W	97-92	(a)	1/25/62	L	73-61	(h)	2/17/68	L	86-84	(a)
1/31/69	W	84-82	(h)	2/4/64	W	117-92	(h)	1/4/63	L	78-76	(a)	2/15/69	W	89-80	(h)
HOFSTRA (1	l -0)		, ,	1/7/65	W	86-82	(a)	1/23/64	W	121-99	(h)	1/31/70	L	98-84	(a)
1/4/86	W	70-63	(h)	1/16/65	W	127-99	(h)	12/8/64	L	90-86	(a)	2/6/71	L	107-88	(h)
HOLY CROSS	S (1-0)	, ,	1/8/66	L	71-69	(a)	3/5/66	W	108-102	(h)	LUBBOCK CH	RIST	IAN (1-0)	
12/29/61	W	77-71	(h)	2/12/66	W	117-104		12/7/66	L	99-82	(a)	11/21/03	W	86-66	(h)
HOUSTON (5-9)			1/6/67	W	75-70	(a)	1/2/68	L	92-84	(h)	MAINE (1-0)			
1/25/56	L	95-77	(h)	1/14/67	W	106-86	(h)	12/11/68	L	96-71	(a)	11/29/91	W	62-57	(n)
12/22/56	W	67-63	(h)	1/13/68	W	72-67	(a)	2/17/70	W	103-96	(h)	MANHATTAN	I (1-0)	
12/9/59	W	72-63	(a)	1/18/68	W	76-75	(h)	12/9/70	L	97-77	(a)	12/28/85	W	79-61	(h)
1/23/60	L	88-79	(h)	1/11/69	W	94-87	(a)	LEHIGH (6-1	I)			MARIST (2-1)		
1/21/61	W	89-78	(h)	2/25/69	W	95-86	(h)	12/4/70	W	74-67	(h)	2/1/88 (OT)	W	79-76	(a)
2/8/62	L	80-69	(h)	1/10/70	L	121-87	(a)	12/27/89	L	83-59	(n)	2/18/88	L	73-62	(h)
1/24/63	W	71-70	(h)	3/4/70	L	108-97	(h)	1/9/91	W	99-67	(h)	11/15/07	W	85-61	(n)
2/13/64	L	93-83	(a)	1/9/71	L	124-82	(a)	12/30/96	W	68-32	(h)	MARQUETTE	(2-2)	
2/20/65	W	103-91	(h)	3/2/71	L	94-75	(h)	12/27/00	W	71-52	(h)	3/5/86	L	84-62	(a)
2/17/66	L	111-96	(a)	12/18/96	W	74-57	(h)	12/30/02	W	68-62	(h)	1/24/87 (OT)	W	91-89	(h)
2/18/67	L	105-86	(h)	11/29/97	W	74-70	(a)	12/9/06	W	79-58	(h)	1/16/88	L	65-51	(a)
2/15/68	L	106-64	(a)	11/12/10	W	89-77	(h)	LONG ISLAN	ID (1-	0)		1/28/89	W	106-90	(h)
2/14/70	L	118-98	(a)	JEWISH PRO	G. A	TLANTA (O)- 1)	12/16/88	W	102-66	(h)	MARSHALL (2-1)		
2/20/71	L	99-93	(h)	1938-39	L	39-24	(h)	UL LAFAYET	TE (0	-1)		1941-42	L	37-33	(h)
HOWARD (1	-1)			JUNIOR C. O	F C. (1-1)		12/20/99	Ĺ	66-60	(n)	2/23/71	W	89-88	(h)
12/6/91	Ĺ	64-55	(h)	1928-29	W	25-24	(h)	UL MONROE	(1-0)		12/27/91	W	70-55	(n)
11/29/01	W	87-71	(h)	1928-29	L	28-23	(h)	11/23/03	W	78-60	(h)				•
)															

All-Time Series Results

MARYLAND	/11 ₋ ·	7\		MIAMI BEA	CU (1	-0)		MOUNT ST.	AA A DV	//C (1_A)		3/2/10	ı	62-69	(2)
		43-42	(h)	1928-29	W	- 0) 66-18	(h)	12/8/66	W	86-83	(2)		L	02-09 74-71	(a)
1/28/49	L		(h)				(h)			80-83	(a)	1/26/11	L		(h)
1/29/49	W	58-48	(h)	MIAMI BEAC				MUFFETS (2		(O F1	/b\	3/11/11	L	61-59	(n)
2/1/54	L	63-57	(h)	12/3/52	W	70-45	(h)	12/14/48	W	69-51	(h)	NORTH CAR			
1/22/62	L	71-68	(h)	MIAMI BEAC				12/6/49	W ATE (78-37	(h)	12/22/03	W	81-62	(h)
12/29/64	W	80-73	(h)	2/21/28	W	52-21	(h)	MURRAY ST			/b\	11/22/05	W	87-62	(h)
1/30/68	W	93-73	(h)	2/23/28	W	18-9	(h)	1/30/53	L	69-65	(h)	12/23/07	W	95-64	(h)
12/21/68	W	92-85	(n)	MIAMI (OHI	<u>U) (3</u>		(-)	12/14/59	W	92-80	(h)	12/21/09	W	80-59	(h)
12/29/70	L	111-77	(h)	1/17/47	L	60-44	(a)	12/8/61	W	69-67	(a)	UNC ASHEVI		· · ·	
2/5/05 (OT)	W	75-73	(h)	1/10/55	L	75-73	(h)	NAVY (0-1)		70.62	()	12/1/93	W	82-60	(h)
1/7/06	W	84-70	(h)	12/30/58 (OT	•	89-87	(h)	2/7/87	L	78-62	(n)	NORTH CARO			
3/1/06	L	65-61	(a)	12/21/59	W	83-78	(a)	NAW DEC E		NCVC (0. 1		1/3/09	W	76-42	(h)
1/10/07	W	63-58	(a)	1/4/61 (20T)	W	102-100	(h)	NAVY REC. E				11/14/09	W	83-53	(h)
3/8/07	W	67-62	(n)	12/28/61	W	83-73	(h)	1/16/46	_ (a_a)	46-43	(h)	11/19/10	W	88-65	(h)
2/23/08	W	78-63	(h)	2/2/65	W	100-85	(h)	NEBRASKA		70.60	/I- \	UNC GREENS			
1/14/09	W	62-60	(h)	2/22/69	W	74-68	(h)	11/30/51	W	70-60	(h)	2/15/11	W	78-58	(a)
1/31/09	L	73-68	(a)	12/27/90 (20T	•	101-99	(n)	12/18/71	L	85-58	(a)	NC STATE (4-		44.05	
1/26/10	L	59-81	(a)	MICHIGAN (400.74	<u> </u>	12/16/00	L	72-64	(h)	1939-40	L	46-35	(a)
3/2/11	W	80-66	(h)	11/27/87	L	109-76	(n)	12/30/06	L	82-67	(h)	1/09/05	W	67-66	(h)
MD-BALTIM				3/13/97	L	76-63	(a)	NEVADA (1-				12/18/05	L	81-69	(a)
1/11/88	W	75-56	(h)	11/29/05	Ļ	74-53	(a)	12/14/63 (OT	´ .	81-78	(a)	2/8/06 (20T)	L	86-77	(h)
11/27/89	W	91-74	(h)	3/22/06	L	71-65	(a)	12/11/66	L	89-79	(a)	2/10/07	W	80-65	(h)
12/9/03	W	61-52	(h)	MINNESOTA		_		NEW HAMP				1/19/08 (OT)	L	79-77	(a)
		 ()		12/2/09	W	63-58	(h)	11/23/02	W	93-58	(h)	3/13/08	W	63-50	(n)
MD-EASTER				MISSISSIPP			———	NEW MEXIC	0 (0-2			1/27/09 (OT)	L	84-81	(a)
2/12/86	W	77-55	(h)	12/21/49	W	82-67	(h)	1/29/87	L	87-78	(a)	3/7/09	W	72-64	(h)
1/14/87	W	88-66	(h)	12/22/49	W	55-43	(h)	2/1/89	L	110-93	(h)	2/27/10	L	66-71	(h)
11/25/88	W	108-80	(h)	11/30/10	W	86-73	(h)	NEW ORLEA		_		1/23/11	L	72-70	(a)
MASSACHU				MISSISSIPP				1/7/86	L	64-57	(a)	UNC WILMIN			
12/12/04	W	80-53	(h)	1/19/56	W	89-84	(h)	2/15/86	L	85-75	(h)	12/29/92	L	88-73	(h)
1/2/06	W	72-71	(a)	MISSISSIPP	I STA			NEW YORK I				11/20/09	W	67-60	(n)
MCDILL FIE				12/13/57	L	66-64	(n)	12/29/54	L	74-67	(h)	NORTH FLOR		• •	
2/19/46	W	54-50	(a)	12/28/90	W	74-67	(n)	12/28/67	W	102-91	(h)	12/20/07	W	85-63	(h)
1/31/48	W	67-48	(a)	12/11/06	L	70-52	(h)	NIAGARA (1				12/31/08	W	94-41	(h)
MCNEESE S				12/13/07	W	64-58	(a)	12/10/64	W	74-67	(a)	NORTHEAST		• •	
11/24/10	_ W	79-59	(h)	MISSOURI (<u> </u>	NORFOLK ST				1/31/91	W	79-63	(h)
MEMPHIS (5-7)			3/14/02	_L	93-80	(n)	1/02/05	W	76-58	(h)	11/25/00	W	92-86	(h)
1/4/56	L	79-71	(n)	MISSOURI S				NORTH CAR	-			NORTHEAST			
1/18/64	W	78-69	(h)	3/21/11	W	81-72	(h)	1/13/50	L	55-53	(h)	11/25/94	W	66-48	(h)
2/15/66	L	86-72	(a)	MONMOUTI	-			1/14/50	L	66-51	(h)	11/24/95	W	81-58	(h)
2/2/67	W	88-63	(h)	2/4/88 (OT)	L	64-62	(h)	12/6/86	L	122-77	(a)	NORTHERN			
2/13/68	L	67-44	(a)	11/22/99	W	67-46	(h)	2/5/90	L	87-74	(a)	11/27/98	W	78-69	(h)
1/21/91	L	80-72	(a)	MOREHEAD				12/18/99	L	78-68	(n)	NORTHWEST	TERN		
2/11/91 (OT)	L	83-82	(h)	1/18/47	W	61-56	(a)	12/4/00	L	67-45	(a)	11/28/06	L	59-61	(a)
12/22/97	W	65-57	(a)	2/20/56	L	102-89	(h)	1/4/03 (OT)	W	64-61	(h)	NOTRE DAM	E (7-		
12/22/98	W	80-64	(a)	2/23/59	W	102-85	(h)	1/7/04	L	89-64	(a)	2/22/86	L	126-73	(h)
12/4/99	L	82-72	(a)	2/23/61	W	85-70	(h)	1/22/05	L	87-67	(a)	3/5/87	L	65-49	(a)
12/21/00	W	66-57	(h)	12/4/61	L	107-81	(a)	1/14/06	W	81-70	(a)	1/27/90	L	107-60	(a)
11/15/10	L	72-68	(a)	2/1/69 (OT)	W	92-91	(h)	2/12/06	L	80-70	(h)	1/12/91	L	60-52	(h)
Formerly Mem	phis St	tate Univers	ity	2/1/71	L	76-75	(h)	1/31/07	L	105-64	(a)	1/23/96	W	72-64	(h)
MERCER (1-	1)			MORGAN ST	ATE ((2-0)		1/23/08	L	98-82	(h)	2/28/96	W	71-59	(a)
1938-39	L	56-37	(a)	11/19/05	W	83-51	(h)	1/17/09	L	82-65	(a)	2/25/97	L	69-60	(a)
2/3/90	W	53-47	(h)	11/24/07	W	55-51	(h)	2/15/09	L	69-65	(h)	2/14/98	W	66-57	(h)
				1				1				I			

2/22/98	W	65-59	(a)	PEPPERDIN	E (2-	1)		3/7/92	L	62-57	(a)	1930-31	L	39-36	(a)
1/9/99	L	71-68	(h)	12/13/69 (OT)		93-90	(a)	1/19/93	W	75-66	(h)	1930-31	L	26-22	(a)
1/25/00	W	63-49	(a)	1/3/10	W	86-63	(a)	2/16/93	L	75-60	(a)	1938-39	W	48-29	(h)
2/26/00	W	55-52	(h)	12/30/10	W	94-59	(h)	1/8/94	L	81-59	(a)	1938-39	L	49-45	(h)
3/9/00	W	61-58	(n)	PI CHI (2-0)				2/26/94	L	88-60	(h)	1938-39	W	52-39	(a)
2/23/02	L	90-77	(h)	1939-40	W	42-29	(n)	1/18/95	W	81-75	(a)	1938-39	L	42-28	(a)
1/28/04	L	72-62	(a)	1940-41	W	45-27	(n)	2/11/95	W	69-63	(h)	1939-40	L	51-50	(h)
NOVA SOUT	HEAS	TERN (1-0)	PITTSBURG	1 (16	5-17)		2/14/96	L	77-54	(a)	1939-40	L	38-25	(h)
11/16/09	W	108-58	(h)	12/26/47	W	43-40	(a)	3/2/96	W	66-59	(h)	1939-40	L	56-49	(a)
OHIO STATE	(2-2)			12/21/48	W	58-52	(h)	1/15/97	W	71-69	(h)	1939-40	W	50-49	(a)
12/21/53	L	106-81	(h)	12/22/48	L	80-48	(h)	2/4/98	W	64-54	(h)	1940-41	W	55-29	(h)
12/27/98	W	72-64	(h)	1/18/51	L	81-56	(a)	2/18/98	L	59-57	(a)	1940-41	W	57-41	(h)
3/19/00	W	75-62	(n)	2/9/55	L	78-72	(h)	2/13/99	W	69-65	(a)	1940-41	W	44-35	(a)
12/2/08	L	73-68	(h)	12/12/58	L	69-65	(a)	2/16/00	L	47-45	(h)	2/11/50	W	70-54	(a)
OHIO UNIVE	RSIT	Y (1-1)		12/28/62	W	86-85	(h)	1/16/01	W	78-64	(a)	12/7/50	L	59-58	(a)
12/18/65	W	105-100	(h)	12/5/64	W	85-71	(a)	1/20/01	L	80-70	(h)	1/10/51	W	79-54	(h)
12/30/69	L	99-74	(h)	1/6/68	W	100-84	(h)	1/19/02 (OT)	W	102-96	(h)	12/15/51	L	78-63	(a)
<u>OKLAHOMA</u>				12/27/68	W	72-70	(h)	2/26/02	W	81-65	(a)	2/15/52	W	98-61	(h)
2/10/58	W	83-66	(h)	12/5/69	W	85-67	(a)	1/29/03	W	60-57	(h)	2/5/53	W	68-60	(a)
1/29/60	W	97-84	(h)	1/29/92	L	82-52	(a)	2/18/03	L	73-63	(a)	2/12/53	W	95-69	(h)
1/6/62 (OT)	L	118-113	(h)	2/4/92	L	77-55	(h)	2/21/04	L	70-57	(a)	2/4/54	L	85-71	(a)
1/30/65	W	115-92	(h)	3/12/92	W	83-71	(n)	11/18/07	W	64-58	(n)	1/8/55	W	93-76	(h)
1/10/67	W	111-109	(h)	1/6/93	L	85-78	(a)	3/18/09	W	78-66	(a)	2/12/55	W	77-69	(a)
2/26/70	L	91-90	(h)	1/23/93	L	86-84	(h)	PURDUE (0-				1/21/56	W	86-72	(h)
12/19/70 (OT)		94-91	(n)	1/12/94	L	83-55	(a)	12/30/87	L	110-82	(n)	2/9/56	W	89-82	(a)
1/2/71	W	90-87	(h)	2/1/94	L	80-71	(h)	3/14/99	L	73-63	(n)	1/19/57	W	63-51	(h)
1/22/71	L	88-75	(a)	2/18/95	L	67-61	(a)	QUINNIPIAC			——————————————————————————————————————	2/7/57	W	93-86	(a)
OKLAHOMA			<i>(</i> 1.)	2/25/95 (OT)	W	76-68	(h)	12/29/99	W	80-66	(h)	1/13/58	W	90-71	(h)
3/15/06	W	62-59	(h)	1/20/96	W	66-57	(h)	RADFORD (1		((()		1/30/58	L	72-68	(a)
OLD DOMIN			(m)	1/8/97	L	76-72	(a)	1/10/87	W	66-62	(n)	12/3/58	W	104-87	(h)
12/26/88 ORAL ROBEI	W > T C /	77-76 2-1)	(n)	2/5/97	W W	78-63	(h)	REDLAND (1 1928-29	- 0) W	42-11	(h)	2/6/59	W W	84-81 110-86	(a)
11/28/88	113 (W	108-103	(h)	1/3/98 1/30/99		73-65 60-54	(a)	RHODE ISLA			(11)	12/1/59 2/2/60	W	90-79	(h)
2/25/89	L VV	99-92	(II) (a)	2/23/99	L W	85-52	(a) (h)	1/3/62	W (4	80-70	(h)	12/1/60	W	90-79 80-62	(a) (a)
12/21/10	W	69-56	(a) (n)	2/23/99	W	64-60	(h)	1/3/02	W	88-80	(ii) (a)	2/1/61	W	103-75	(a) (h)
OREGON STA			(11)	2/1/00	W	74-66	(a)	1/4/64	W	105-88	(a) (h)	1/31/62	W	89-67	(ii) (a)
12/1/69	<u>\ </u>	86-81	(h)	1/8/01	L	62-51	(a)	1/5/70	W	105-86	(h)	2/19/62	W	92-54	(h)
PENN STATE	_		(11)	3/7/01	Ĺ	78-69	(a)	11/25/03	L	54-53	(n)	1/30/63	W	120-72	(ii) (a)
11/29/86	L	, 74-61	(h)	1/15/02 (OT)	W	76-69	(h)	RICE (1-0)	L	34 33	(11)	2/12/63	W	144-75	(h)
11/27/90	Ĺ	93-67	(a)	3/8/02	Ĺ	76-71	(n)	12/22/10	W	73-67	(n)	12/19/63	W	108-90	(h)
1/25/91	Ĺ	69-57	(h)	1/10/04 (20T)		84-80	(h)	RIDER (1-0)	••	, 5 0,	(,	1/28/64	W	127-85	(a)
3/15/95	Ĺ	62-56	(a)	PONCE DE LI			(,	12/18/85	W	81-58	(h)	1/23/65	W	128-95	(a)
PENNSYLVA			()	1928-29	L	12-11	(h)	RIO GRANDI			(,	2/23/65	W	148-79	(h)
1/2/48	L	53-46	(h)	PRINCETON	- (1-1		(,	12/19/53	L	89-88	(h)	RUTGERS (8			(,
12/29/49	W	64-62	(h)	12/28/48	W	37-35	(h)	ROBERT MO	RRIS		(/	1/3/89 (OT)	W	99-94	(a)
12/30/49	W	53-51	(h)	12/29/48 (20T		62-55	(h)	11/30/94	W	66-51	(h)	2/25/96	L	71-55	(a)
12/29/51	L	89-64	(h)	PROVIDÈNC			()	12/14/08	W	70-62	(h)	3/6/96	W	77-67	(n)
12/28/53	L	67-54	(h)	12/8/62	W	82-75	(a)	ROLLINS (36	5-13)		()	2/2/97	L	60-59	(a)
12/27/66	W	82-78	(h)	3/19/63	L	106-96	(n)	1/14/28	W	52-15	(h)	2/8/97	W	53-50	(h)
12/28/88	W	102-69	(n)	1/20/87	Ĺ	92-88	(h)	1/23/28	Ĺ	32-21	(a)	12/2/97	W	63-55	(h)
1/2/08	W	88-62	(h)	1/27/88	W	83-77	(a)	1928-29	W	34-15	(h)	1/13/99	W	74-62	(a)
PENSACOLA				1/24/89	L	106-91	(h)	1928-29	W	34-13	(a)	2/27/99	W	68-63	(h)
2/14/47	W	69-50	(h)	2/21/90	L	101-67	(a)	1930-31	L	32-22	(h)	2/5/00	W	58-52	(a)
2/15/47	W	64-36	(h)	2/12/92	L	73-51	(h)	1930-31	W	41-39	(h)	2/17/02	L	64-61	(a)
<u> </u>															

All-Time Series Results

1/21/04	W	73-63	(h)	12/19/69	W	91-84	(h)	3/12/03	L	67-52	(n)	1/24/28	L	32-26	(a)
2/4/04 (OT)	Ĺ	72-70	(n) (a)	3/21/08	W	78-64	(n)	2/24/04	Ĺ	76-66	(h)	1928-29	W	35-13	(h)
11/21/10	Ĺ	61-45	(a)	ST. PETER'S			(,	7TH NAVAL			(…)	1928-29	Ĺ	20-13	(a)
SACRED HE	_		(α)	1/19/63	W	91-75	(h)	1/17/46		53-19	(h)	1930-31	Ĺ	36-16	(h)
1/2/06	W	63-57	(h)	ST. THOMAS			(,	SHENANDO	AH PI		٠,,	1930-31	Ī	37-15	(a)
ST. FRANCI			(,	12/3/69	W	62-60	(h)	1940-41	W	50-36		1939-40	Ĺ	33-29	(h)
3/16/63	W	71-70	(n)	12/17/87	W	71-47	(h)	SOUTH CAR				1939-40	Ī	39-27	(h)
ST. FRANCI			(,	Formerly Bisco			(,	12/17/48	W	59-40	(h)	1939-40	Ĺ	48-42	(a)
1/5/87	W	85-82	(h)	SAM HOUST	,	,)	12/18/48	W	65-64	(h)	1939-40	L	46-37	(a)
12/30/01	W	71-48	(h)	12/17/93	W	73-58	(h)	12/14/49	W	64-54	(h)	1940-41	L	46-29	(h)
ST. JOHN'S	(14-1	6)		SAN DIEGO	(1-0)			12/15/49	W	57-56	(h)	1940-41	L	51-41	(h)
1/3/63	W	67-59	(a)	11/24/08	W	80-45	(n)	2/5/55	L	83-77	(h)	1940-41	L	45-40	(a)
12/12/64	L	79-77	(h)	SAN DIEGO	STAT	E (1-1)		1/2/60 (OT)	W	107-106	(h)	1940-41	W	40-35	(a)
2/25/67	L	97-70	(a)	1/31/87 (OT)	W	83-82	(a)	12/5/87	L	76-63	(h)	1941-42	L	47-42	(a)
1/4/92	L	83-69	(a)	2/6/88	L	56-49	(h)	3/15/05	L	69-67	(a)	1941-42	L	42-34	(a)
1/14/92	W	45-42	(h)	SAN FRANC	ISCO	(2-1)		11/22/09	W	85-70	(n)	1941-42	L	44-37	(h)
1/16/93	L	78-74	(a)	12/8/60	W	68-56	(a)	SOUTH CAR	OLIN	A STATE (1	<u>-1)</u>	1941-42	W	46-36	(h)
2/20/93	W	82-77	(h)	12/17/63	W	95-83	(h)	11/23/04	L	60-50	(h)	1/24/47	L	53-46	(h)
1/22/94	L	75-63	(h)	12/9/65	L	105-89	(a)	12/12/09	W	91-54	(h)	1/25/47	W	74-50	(h)
2/8/94	L	78-63	(a)	SANTA CLAF	RA (0			SOUTH CARC				2/21/47	W	54-41	(a)
1/11/95	W	82-79	(a)	12/6/60	L	66-65	(a)	11/28/09	W	70-41	(h)	2/22/47	W	44-38	(a)
2/13/95	W	71-69	(h)	12/10/63	L	86-77	(a)	SOUTH FLOI				1/16/48	L	49-46	(a)
2/20/96 (20	T) W	96-91	(h)	12/7/65	L	78-74	(a)	1/23/88	W	80-75	(h)	1/17/48	W	59-39	(a)
12/3/96	L	61-57	(h)	SAVANNAH				3/1/88	W	92-71	(a)	2/14/48	L	41-36	(h)
2/22/97	L	77-73	(a)	3/2/89	W	107-98	(h)	2/6/89 (20T)	W	106-104	(h)	2/5/49	W	53-42	(h)
3/5/97 (OT)	W	76-68	(n)	11/30/02	W	91-57	(h)	2/18/89	W	85-78	(a)	2/11/49	W	81-46	(a)
1/13/98	L	73-64	(a)	1/3/04	W	105-65	(h)	1/6/90	L	93-77	(a)	2/12/49	W	70-58	(a)
1/6/99	W	84-79	(h)	SEBRING A.				2/24/90	W	81-73	(h)	1/7/50	W	65-58	(h)
2/3/99	W	73-70	(a)	2/16/28	W	36-23	(a)	12/5/90	L	79-71	(a)	2/8/50	W	88-61	(a)
3/5/99	L	62-59	(h)	SEBRING FI				2/25/91	W	67-58	(h)	2/9/50	W	82-63	(a)
3/5/00	W	74-70	(h)	1930-31	W	38-35	(a)	SOUTHERN	CALIF			1/24/51	W	82-55	(h)
3/10/00	L	58-57	(n)	SETON HALI	<u>. (8-1</u>			12/1/90	L	92-71	(a)	2/14/51	W	78-66	(a)
1/22/01 (OT)	,	67-63	(a)	12/29/56	L	92-80	(h)	12/27/92	. L	86-66	(n)	1/14/52	W	88-57	(h)
2/10/01 (20		85-79	(h)	12/29/69	L	93-90	(h)	SOUTHERN				2/9/52	W	80-74	(a)
1/8/02	L	71-60	(a)	1/4/71	W	89-81	(h)	11/14/97	W	73-61	(a)	1/12/53	W	71-70	(h)
2/13/02	W	79-56	(h)	1/7/92	L	64-52	(a)	SOUTHERN 12/10/00/20T				2/4/53	L	80-77	(a)
2/2/03	L	77-74	(a)	3/4/92 (OT)	L	90-82	(h)	12/19/90 (20T		93-88	(a)	1/18/54	L	85-63	(h)
3/8/03	L	76-73	(h)	12/7/92	L	65-56	(a)	12/20/91	L	69-60	(h)	2/11/54	L	108-56	(a)
1/14/04	W	70-64	(a)	2/23/93	L	85-73	(h)	SOUTHERN 12/1/55	-		(2)	2/14/55	L	89-85 70. 77	(a)
12/2/07	W W	66-47	(h)	1/26/94	L	77-48 or 62	(h)	12/1/55	L	63-61 or 70	(a)	2/22/55	W	79-77 95-70	(h)
12/27/08 ST. JOSEPH		70-56	(a)	2/19/94 3/10/94	L	85-63 69-51	(a)	2/16/57 11/21/08	W W	85-78 70-60	(h)	1/16/56	W	85-79	(h)
<u>31. JUSEPH</u> 1/20/51	3 (P <i>F</i>	58-47	(2)	1/2/95	L	72-54	(n)	Formerly Miss			(n)	2/8/56 1/7/57	L W	91-84 89-81	(a)
3/12/64	L	86-76	(a)	2/22/95	L W	61-57	(a) (h)	SOUTHWEST			n ₋ 1)	2/6/57	L VV	95-93	(h) (a)
1/3/91	L	92-79	(n) (a)	12/2/95	W	80-70	(II) (h)	12/4/92	 	60-57	(h)	1/8/58	W	103-80	(a) (h)
2/6/91	W	92-79 87-64	(a) (h)	1/10/96	L	66-63	(ii) (a)	SPRING HIL	_			2/15/58	W	92-85	(ii) (a)
ST. LOUIS (07-0 1	(11)	2/10/97	W	61-51	(a)	12/14/55	<u> </u>	79-71	(a)	2/13/30	L	110-97	(a)
3/16/61	<u>U Z)</u> 	58-56	(n)	12/31/97	W	78-65	(a)	2/2/57	Ĺ	84-75	(a) (h)	2/19/59	W	99-81	(h)
12/23/88	L I	86-71	(n)	2/24/98	L	76-03 76-71	(a) (h)	STANFORD		04-73	(11)	2/19/39	W	94-86	(a)
ST. MARY'S	(CA)		(11)	1/27/99	W	70-71 77-71	(II) (h)	12/30/86	W	71-58	(n)	2/3/00	L	73-72	(a) (h)
12/12/63	W	101-86	(a)	1/11/00	W	71-64	(a)	1/16/89	L	93-59	(ii) (a)	2/11/00	L	76-68	(a)
12/12/03	W	89-77	(h)	2/1/01	W	71-64	(a) (h)	STETSON (4		,, ,,	(u <i>)</i>	2/3/01	W	91-84	(h)
12/4/67	W	77-70	(h)	1/18/03	Ľ	76-53	(a)	1/20/28	W W	33-25	(h)	2/13/61	W	79-70	(a)
, ., 5,	••		(…)	., . 5, 55	-	. 5 55	(~)	., _0, _0	••		\··/	-, -, 5-	••		(ω)

2/13/62	W	86-78	(h)	1/11/47	W	52-34	(h)	TEMPLE (1	-2)			TURNER'S S	POR1	S SHOP (2	2-2)
2/1/63	L	66-64	(a)	1/31/47	W	53-25	(a)	12/29/61	Ĺ	85-67	(h)	1928-29	W	43-23	(h)
2/26/63	W	75-60	(h)	2/1/47	W	82-36	(a)	12/20/03	W	72-66	(n)	1928-29	W	36-17	(h)
1/31/64	W	81-75	(a)	12/12/47	L	47-35	(h)	12/27/05	L	73-56	(a)	1928-29	L	36-27	(h)
2/22/64	W	87-70	(h)	12/13/47	W	58-46	(h)	TENNESSEI	E (1-3)			1930-31	L	33-24	(h)
2/4/65	W	86-84	(a)	2/3/48	W	60-55	(a)	12/17/54	L	89-80	(n)	UCLA (0-4)			
2/16/65	W	95-84	(h)	2/4/48	W	86-67	(a)	12/1/91	W	72-60	(n)	12/12/69	L	127-69	(a)
1/27/66	W	89-78	(a)	2/19/49	W	74-57	(h)	12/27/95	L	56-54	(h)	12/21/85	L	109-64	(a)
2/24/66	W	86-77	(h)	2/25/49	L	81-58	(a)	12/22/96	L	78-65	(a)	12/1/88	L	91-66	(h)
1/26/67	L	56-53	(a)	1/6/50	W	76-61	(h)	TENNESSE	E-MAR	TIN (1-0)		3/13/98	L	65-62	(n)
2/14/67	W	95-84	(h)	2/6/50	L	67-55	(a)	12/29/00	W	70-54	(h)	<u>UNLV (0-2)</u>			
1/26/68	W	72-67	(a)	1/12/51 (OT)	L	77-75	(h)	TENNESSEI				12/28/94	L	56-55	(h)
2/20/68	W	88-71	(h)	2/24/51	L	94-74	(a)	3/7/47	W	55-51	(n)	11/29/96	L	55-43	(a)
1/29/69	W	98-90	(a)	1/18/52	W	87-61	(h)	2/8/89	W	111-101	(h)	<u>UTAH (1-0)</u>			
2/4/69	L	87-83	(h)	2/23/52	W	87-78	(a)	11/26/02	W	78-72	(h)	1/3/66	W	88-87	(h)
1/24/70	L	116-88	(a)	1/16/53	L	72-65	(h)	12/23/04	W	69-57	(h)	VALPARAIS	0 (0-1	-	
2/21/70	L	95-86	(h)	2/21/53	L	86-84	(a)	TEXAS (1-2				12/28/56	_L	81-76	(h)
1/30/71	L	90-74	(a)	2/12/54	W	69-65	(a)	12/19/87	W	85-56	(h)	VILLANOVA	<u>(10-1</u>	_	
2/8/71	L	91-76	(h)	2/22/54	W	67-59	(h)	2/22/89	L	123-104	(a)	2/18/92	L	74-50	(a)
12/2/03	W	91-70	(h)	1/17/55	W	103-76	(h)	3/23/08	_ _ (2, a)	75-72	(n)	2/25/92	L	61-50	(h)
12/18/04	W	81-50	(h)	2/17/55	W	105-89	(a)	TEXAS A&N		06.00	/I- \	1/30/93	L	82-69	(a)
12/27/05	W	65-56	(h)	12/6/55	W	96-59	(h)	12/19/56	W	86-80	(h)	3/6/93	W	77-76	(h)
12/16/06	W	89-64	(h)	2/11/56	W	94-74	(a)	12/9/01	W	64-55	(a)	2/12/94	Ļ	77-58	(h)
12/17/07	W W	89-53	(h)	12/11/56	W	97-84 79-77	(h)	11/26/02	W	79-72	(h)	3/5/94	L	83-63	(a)
11/29/08 12/16/09	W	79-65 69-49	(h)	2/9/57 12/5/57	W W	78-77 69-67	(a)	TEXAS-ARL 11/13/05	W	76-65	(n)	1/25/95 2/7/95	L	92-62 73-63	(h)
12/10/09	W	68-54	(a) (h)	1/31/58	W	90-84	(h) (a)	TEXAS CHR			(11)	12/5/95	L	75-65 70-68	(a) (h)
SYRACUSE			(11)	12/5/58	W	113-71	(a) (h)	12/14/57	 	82-59	(n)	1/27/96	L	90-62	(II) (a)
12/28/63 (0		86-85	(h)	2/3/59	W	86-84	(ii) (a)	TEXAS TECI	- -		(11)	1/11/97	W	61-59	(a)
1/11/92	., <u>-</u> L	73-57	(a)	12/5/59	W	98-65	(h)	12/22/52	W W	79-64	(h)	1/22/98	W	78-63	(h)
2/29/92	Ĺ	68-63	(h)	2/3/60	W	74-73	(ii)	TOLEDO (1-		77 01	(11)	1/31/98	Ľ	78-75	(ii)
1/9/93	Ĺ	89-81	(a)	12/3/60	W	93-64	(h)	12/6/56	W	68-67	(a)	2/16/99	W	103-82	(h)
2/6/93	W	81-74	(h)	2/18/61	W	108-99	(a)	TORONTO (00 07	(ω)	1/11/00	W	67-66	(a)
12/22/93	Ĺ	81-52	(a)	1/30/62	Ĺ	113-95	(a)	1/8/59	W	97-75	(h)	2/17/01	W	80-62	(a)
3/1/94	L	71-69	(h)	2/17/62	W	96-81	(h)	TOWSON S	TATE (1-0)	. ,	3/3/01	W	65-53	(h)
12/6/94	L	83-65	(h)	1/29/63	W	78-76	(a)	1/11/86	W	71-66	(h)	1/24/02	W	76-58	(h)
1/28/95	L	76-51	(a)	2/18/63	W	112-91	(h)	TULANE (5	-4)			2/5/02	W	65-56	(a)
1/3/96	W	75-66	(h)	12/3/63	W	101-95	(h)	1/22/47	L	60-39	(h)	2/8/03 (OT)	L	72-67	(h)
2/1/96	L	72-51	(a)	1/29/64	W	134-104	(a)	12/29/55	W	86-75	(h)	2/25/03	L	75-56	(a)
12/7/96	W	67-63	(h)	12/1/64	W	136-119	(a)	12/29/58	W	94-72	(h)	1/25/04	L	76-69	(h)
1/18/98	L	85-67	(a)	2/9/65	W	141-110	(h)	2/3/68	L	99-88	(a)	3/2/04	W	59-56	(a)
2/10/98	L	72-63	(h)	12/1/65	W	120-91	(h)	1/16/69	L	90-79	(h)	VIRGINIA (9			
2/8/99	W	76-63	(a)	1/29/66	W	83-71	(a)	1/29/70	L	105-90	(a)	2/10/66	W	80-75	(h)
1/8/00	L	67-55	(h)	12/1/66	W	72-63	(a)	1/16/71	W	74-71	(h)	12/10/66	W	80-78	(a)
2/13/01	W	68-57	(a)	1/16/67	W	97-86	(h)	3/3/90	W	93-60	(h)	1/12/05	W	91-80	(a)
1/26/03	Ļ	54-49	(h)	12/12/67	W	104-103	(h)	11/19/09	W	74-54	(n)	3/10/05	L	66-65	(n)
2/14/04		91-74	(h)	1/10/68	L	78-76	(a)	TULSA (1-1		02.66	/1.\	1/24/06	L	71-51	(a)
TAMPA (44		20.21	(-)	1/6/69	L	62-61	(a)	2/22/62	W	83-66	(h)	2/3/07	L	81-70	(a)
1939-40	W	39-31	(a)	2/18/69	W	95-79	(h)	3/24/00	L	80-71	(n)	2/21/07	W	68-60	(h)
1941-42	W	38-34	(h)	TEACHERS CO								3/1/08	W	95-93	(h)
1941-42	W	52-38	(h)	12/15/50	W	60-48	(h)					2/26/09	W	62-55 57-75	(a)
2/18/46 1/10/47	W W	44-23 53-27	(a) (b)									1/16/10 2/23/10	L W	57-75 74-62	(a) (b)
1/10/4/	٧V	JJ-2/	(h)									2/23/10	٧V	/ 11 -02	(h)

All-Time Series Results

2/5/11 (OT)	W	70-68	(h)	WEST VIRGI	NIA ((7-7)	
3/10/11 (OT)	W	69-62	(n)	12/30/55	L	83-78	(h)
VCU (3-1)			(,	1/5/91	Ĺ	71-67	(a)
2/22/88	W	96-93	(a)	2/6-96	W	68-65	(h)
1/9/89	Ĺ	87-77	(h)	2/17/96	L	72-69	(a)
2/9/91	W	73-58	(h)	3/1/97	Ĺ	82-54	(h)
11/16/07	W	69-63	(n)	1/10/98	Ĺ	98-84	(ii)
VIRGINIA TE			(11)	2/28/98	W	70-66	(h)
1/10/01	L	85-74	(a)	1/16/99	W	64-55	(a)
2/6/01	W	86-61	(h)	1/5/00	W	66-58	(h)
1/12/02	W	77-68	(a)	2/22/00	W	68-50	(ii)
3/2/02	W	83-77	(h)	2/28/01	W	73-66	(h)
2/11/03	W	85-65	(h)	1/7/03	L	68-63	(a)
3/5/03	W	79-71	(a)	3/6/04	Ĺ	58-53	(h)
1/17/04	W	65-59	(a)	12/4/10	W	79-76	(h)
2/02/05	L	73-63	(a) (h)	WESTERN K			
2/02/05	Ĺ	73-03 71-58	(a)	3/8/47	L	55-46	(a)
2/19/05	W	70-59	(a) (h)	1/21/49	Ĺ	78-45	
1/23/07	L VV	92-85		1/21/49	L	63-47	(h)
	L		(h)		L		(h)
2/24/07	W	73-57 74-71	(a)	1/27/50	L	65-61	(h)
2/9/08	L		(a)	1/28/50	L	78-61	(h)
3/14/08	_	63-49	(n)	2/15/50		79-57	(a)
1/25/09 (OT)	L	88-83	(h)	2/16/50	L	83-47	(a)
3/12/09	L	65-47	(n)	1/16/51	L	89-47	(a)
1/13/10	L	66-81	(a)	1/26/51	Ļ	68-64	(h)
1/31/10	W	82-75	(h)	1/25/52	L	102-74	(h)
3/12/10	W	70-65	(n)	1/22/53	L	98-56	(h)
1/30/11	L (2.4)	72-68	(a)	1/31/59	W	109-95	(h)
VOLKS A.C.	-	40.04	——————————————————————————————————————	3/8/60	L	107-84	(n)
2/10/28	_L	42-26	(h)	12/28/66	L *****	94-89	(h)
WAGNER (0-	1)		<i>(</i> 1.)	WICHITA ST			
12/29/93	L /-	57-55	(h)	12/30/88	W	81-59	(n)
WAKE FORES			()	WILLIAM &			(1.)
2/5/40	L	46-17	(a)	2/2/66	W	88-66	(h)
1/28/91	L	72-66	(a)	WINTHROP	-		
1/29/05	L	94-82	(a)	12/14/86	L	63-55	(h)
2/15/05	L	68-63	(h)	1/9/88	W	62-60	(h)
1/31/06	W	78-69	(h)	12/16/96	W	81-56	(h)
1/6/07	L	59-58	(h)	12/29/07	L	76-70	(n)
2/17/07	L	74-69	(a)	WISCONSIN	(0-2		
1/29/08	L	70-68	(a)	12/7/85	L	88-66	(a)
2/4/09	W	79-52	(h)	12/8/86	L	65-54	(h)
1/9/10	W	67-66	(h)	WISCONSIN			
2/2/10	L	53-62	(a)	12/9/85	W	67-63	(a)
3/11/10	W	83-62	(n)	1/3/87	L	62-45	(h)
2/9/11	W	74-73	(a)	11/15/05	W	80-54	(n)
WASHINGTO	N (0			WOFFORD (2			
12/1/67	L	96-54	(a)	11/20/04	W	67-64	(h)
12/2/67	L	81-80	(a)	12/10/05	W	71-40	(h)
1/15/90	L	83-67	(a)	XAVIER (2-1)		
WASHINGTO	N &	LEE (1-0)		2/2/56	W	77-75	(h)
12/18/54	W	80-75	(n)	12/29/59	W	87-69	(h)
				11/27/04 (OT) L	83-70	(n)
				T			

	YALE (4-2)			
)	12/29/50	L	78-62	(h)
)	12/27/51	L	70-68	(h)
)	12/27/55	W	92-90	(h)
)	12/28/64	W	86-71	(h)
)	12/20/68	W	77-71	(n)
)	12/29/86 (OT)	W	78-75	(n)
)	YMHA (2-0)			
)	1940-41	W	48-39	(h)
)	12/15/48	W	61-46	(h)
)				

(n)

1926-27 SEASON RECORD: 7-1 ART WEBB, HEAD COACH			1930-31 SEASON RECORD: 3 ART WEBB, HEAD O				-40 ON RECORD: 8-12 I MORRIS, HEAD (1	-42 ON RECORD: 9-7 I MORRIS, HEAD (:OACH	I
	٧	45-20	Turner's Sport		24-33		Stetson	L	29-33		Marshall	L	33-37
	V	55-11	Rollins	L	22-32		Stetson	Ĺ	27-39		Jacksonville Navy	W	44-18
	V	45-23	Rollins	W	41-39		Rollins	Ĺ	50-51		Florida Southern	W	41-21
	Ĺ	23-28	Florida South		27-24		Rollins	Ĺ	25-38		Florida Southern	W	41-25
	V	49-26	Stetson	L	16-36		at NC State	Ĺ	35-46		Alumni	W	52-32
- ·	٧	38-18	at Sebring Fire		38-35	2/5	at Wake Forest	L	17-46	2/5	at Florida	L	31-47
	٧	54-24	at Stetson	L	15-37		at Elon	L	30-58	2/6	at Florida	L	34-37
Florida V	٧	39-20	at Florida Sou	thern L	21-40	2/8	at Florida	L	23-36		at Florida Souther	n W	41-34
Season Totals:	3	348-170	at Rollins	L	26-29	2/9	at Florida	L	26-53		at Stetson	L	42-47
			at Rollins	L	22-26		at Tampa	W	39-31		at Stetson	L	34-42
1927-28			Season Totals:		252-331		at Florida Souther	n W	43-42		Tampa	W	38-34
SEASON RECORD: 8-4							at Rollins	L	49-56		Tampa	W	52-38
ART WEBB, HEAD COACH			1931-32				at Rollins	W	50-49		at Jacksonville Na	vy L	25-46
1/14 Rollins V	V	52-15	SEASON RECORD: 1	l 7-1			at Stetson	L	43-48		at Jacksonville Na	y L	37-44
1/20 Stetson V	٧	33-25	TOM MCCANN, HEA	AD COACH			at Stetson	L	37-46		Stetson	Ĺ	37-44
1/23 at Rollins	L	21-32	Won South Florida A	AU title			at Florida Souther	n W	37-30		Stetson	W	46-36
1/24 at Stetson	L	26-32					Eastern Air Lines	W	30-25	Seaso	n Totals:		628-570
1/25 at Florida Southern	L	26-40	1932-38				*Boynton	W	41-29				
2/3 Havana V	V	38-14	UM DID NOT HAVE	A TEAM			*Pi Chi	W	42-29	1942	-45		
2/10 Volks AC	L	26-42					*Freshmen	W	43-39	RESU	ILTS NOT AVAILAE	LE	
2/15 at Florida V	V	40-39	1938-39			Seaso	n Totals:		716-824				
2/16 at Sebring AC V	V	36-23	SEASON RECORD: 4	l-6		* Gol	d Ball Tournament			1945	-46		
2/18 Florida Southern V	V	38-18	HART MORRIS, HE	AD COACH						SEAS	ON RECORD: 8-5		
2/21 Mia Beach Canoe Club	W	52-21	Havana	W	38-34	1940				W.H.	STEERS, HEAD CO	ACH	
2/23 Mia Beach Canoe Club		18-9	Havana	W	46-40		ON RECORD: 10-6			1/11	Coast Guard	W	46-45
Season Totals:	4	406-310	Rollins	W	48-29	HAR	MORRIS, HEAD (COACH		1/16	Navy Rec. Barrack	s L	43-46
			Rollins	L	45-49		Stetson	L	29-46	1/17	7th Navy District	L	19-53
1928-29			at Rollins	W	52-39		Stetson	L	41-51	1/25	Boca Raton AAF	L	40-55
SEASON RECORD: 13-6			at Rollins	L	28-42		YMHA	W	48-39	1/26	Coast Guard	W	54-45
TOM MCCANN, HEAD COAC		24.45	at Mercer	L	37-56		Rollins	W	55-29	2/4	Ft. Lauderdale NA		31-32
	V	34-15	at Georgia	L	19-41		Rollins	W	57-41	2/5	Boca Raton AAF	L	41-48
	L	22-26	Jewish Prog.,		24-39		at Florida Souther		57-43	2/9	Caribbean A.S.	W	46-41
	L	11-12	at Albany Ga.	Blues L	35-53		at Rollins	W	44-35	2/11	Florida Southern	W	45-40
	V	66-18	Season Totals:		372-422		at Stetson	L	40-45	1	Florida Southern	W	53-47
	V	35-13					at Stetson	W	40-35	1	at Tampa	W	44-23
J J	V	49-19					Florida Southern	W	41-33	1	at McDill Field	W	54-50
	V	34-13				2/21	Florida Southern	L	38-50	1	at Florida Souther	n w	46-43
at Florida Southern at Stetson		15-39				2/21		L	35-48	Seaso	n Totals:		560-568
	L	13-20 68-23				2/22	Florida Pi Chi*	L W	50-62 45-27				
Church League All-Stars		43-17					Shenandoah Presl		50-36				
Turner's Sports Shop V Turner's Sports Shop V		36-17					Freshmen*	uy. vv W	37-34				
	V V	36-29				Saaca	n Totals:	VV	707-654				
	V	25-24				1	d Ball Tournament		/ U/ TUJ4				
	V V	63-33				1000	a Dan IVANIANIENE						
	v L	23-28											
	V	42-11											
	V	28-20											
Turner's Sports Shop		27-36											
Season Totals:		570-419											
1929-30													
UM did not have a team													
										1			

1946-47		1948-49		1950-	51		1952-53		
SEASON RECORD: 20-7		SEASON RECORD: 19-8		SEASO	N RECORD: 10-12		SEASON RECORD: 8-12		
HART MORRIS, HEAD COACH		HART MORRIS, HEAD CO.	ACH	HART	MORRIS, HEAD COA	CH	DAVE WIKE, HEAD COA	CH	
12/13 Florida Southern W	38-25	1948 Checker Cab	W 73-	_	at Rollins	L 58-59	12/1 Florida Southern	W	83-60
12/14 Florida Southern L	25-41	12/14 Muffets	W 69-	1 12/9	at Florida Southern	W 64-61	12/10 at Loyola (N.O.)	L	54-71
12/20 Florida W	36-33	12/15 YMHA	W 61-	6 12/11	LSU	W 68-62	12/11 at Louisiana State	L	58-86
12/21 Florida W	39-35	12/17 South Carolina	W 59-	•	Teachers Coll. of CT		12/16 Florida	W	75-73
1/3 at Florida L	28-42	12/18 South Carolina	W 65-	4		W 80-61	12/18 Columbia	L	59-65
1/4 at Florida L	28-61	12/21 Pittsburgh	W 58-	2		W 61-52	12/22 Texas Tech	W	79-64
1/10 Tampa W	53-27	12/22 Pittsburgh	L 48-	Λ .	Yale University	L 78-62	12/29 Louisville	Ĺ	74-84
1/11 Tampa W	52-34	12/28 Princeton	W 37-	E	Louisville	L 73-60	1/3 Georgia Tech	W	82-60
1/17 at Miami (Ohio) L	44-60		20T 55-	2 1/10		W 79-54	1/9 Florida State	W	93-65
1/18 at Morehead State W	61-56		W 73-	7		OT 75-77	1/12 Stetson	W	71-70
1/22 Tulane L	39-60	1/8 Havana	W 66-	3 1/16	at Western Kentucky		1/16 Tampa	Ľ	65-72
1/24 Stetson L	46-53		W 75-	5 1/18	at Pittsburgh	L 56-81	1/22 Western Kentucky		56-98
1/25 Stetson W	74-50	1/15 Florida	W 44-	2 1/20	•	L 47-58	1/30 Murray State	Ĺ	65-69
1/29 at Boca Raton AAF W	61-43	1/21 Western Kentucky	L 45-	° 1/24		W 82-55	2/2 at Florida	Ĺ	56-78
1/31 at Tampa W	53-25	1/22 Western Kentucky	L 47-	3 1/26		L 64-68	2/4 at Stetson	Ĺ	77-80
2/1 at Tampa W	82-36	1/28 Maryland	L 42-) _{1/1}	Florida	L 71-78	2/5 at Rollins	W	68-60
2/6 Cincinnati W	57-54	1/29 Maryland	W 58-	0 2/5	La Salle	L 84-95	2/12 Rollins	W	95-69
2/7 at Florida Southern W	55-43	2/5 Stetson	W 53-	2 2/6	La Salle W(2/12 Nollins 2/21 at Tampa	L	84-86
2/8 at Florida Southern W	61-43	2/8 at Florida Southern		2/0		W 79-65	2/21 at fampa 2/23 at Florida State	L	75-81
2/14 Pensacola NAS W	69-50	2/9 at Florida Southern		7 2/12	at Florida	V 79-03 L 61-71	2/24 at Eglin Field	L I	64-66
2/15 Pensacola NAS W	64-36		W 81-	2/44		W 78-66	Season Totals:	L 1/	-04-00 33-1457
2/21 at Stetson W	54-41		W 70-	2/24	at Tampa		Season iolais.	14	·33-143/
2/22 at Stetson W	44-38	•	W 74-	′ _	•	L 74-94 1487-1520	1953-54		
	68-48	2/22 at Florida	L 56-	•	iotais.	1407-1320	SEASON RECORD: 5-10		
	56-52		W 60-		.			rш	
•	55-51	2/25 at Tampa	L 58-	•			DAVE WIKE, HEAD COAG		05 75
	33-31 46-55	3/7 vs. Eastern Illinois* Season Totals:	L 73-		IN RECORD: 14-8 Morris, Head Coa	CU	12/12 Florida	W	85-75
3/8 Western Kentucky L Season Totals: 1400-1192	40-33	* NAIB Tournament (Kansa:					12/19 Rio Grande	L	88-98
Season locals: 1400-1192		INAID IUUIIIdillelit (Kalisa:	s City, Mo.)			W 90-53 W 85-55	12/21 Ohio State	L	81-106 54-67
1947-48		1949-50			, ,	W 85-55 W 68-54	12/28 Pennsylvania 1/4 Brandeis	L	48-68
1747-40		SEASON RECORD: 14-9			Cuiver-Stockton	W 00-34		L W	78-61
CEACON DECODD, 11.7				17/15	at Dalling	1 62 70		VV	76-61 52-75
SEASON RECORD: 11-7			ΔCH		at Rollins	L 63-78	1/9 Florida State	- 1	
HART MORRIS, HEAD COACH	25 47	HART MORRIS, HEAD CO		12/17	at Florida	L 65-69	1/15 at Florida	L	
HART MORRIS, HEAD COACH 12/12 Tampa L	35-47	HART MORRIS, HEAD CO. 12/7 Muffets	W 78-	7 11/30	at Florida Nebraska	L 65-69 W 70-60	1/15 at Florida 1/18 Stetson	L	63-85
HART MORRIS, HEAD COACH 12/12 Tampa L 12/13 Tampa W	58-46	HART MORRIS, HEAD CO. 12/7 Muffets 12/10 Florida	W 78- L 53-	7 12/17 7 11/30 0 12/27	at Florida Nebraska Yale	L 65-69 W 70-60 L 68-70	1/15 at Florida 1/18 Stetson 2/1 Maryland	L	63-85 57-63
HART MORRIS, HEAD COACH 12/12 Tampa L 12/13 Tampa W 12/19 Florida W	58-46 67-50	HART MORRIS, HEAD CO. 12/7 Muffets 12/10 Florida 12/14 South Carolina	W 78- L 53- W 64-	7 12/17 7 11/30 0 12/27 4 12/29	at Florida Nebraska Yale Pennsylvania	L 65-69 W 70-60 L 68-70 L 64-89	1/15 at Florida 1/18 Stetson 2/1 Maryland 2/4 at Rollins	L L L	63-85 57-63 71-85
HART MORRIS, HEAD COACH 12/12 Tampa L 12/13 Tampa W 12/19 Florida W 12/20 Florida L	58-46 67-50 55-58	HART MORRIS, HEAD CO. 12/7 Muffets 12/10 Florida 12/14 South Carolina 12/15 South Carolina	W 78- L 53- W 64- W 57-	7 12/17 7 11/30 0 12/27 4 12/29 6 1/4	at Florida Nebraska Yale Pennsylvania Furman	L 65-69 W 70-60 L 68-70 L 64-89 L 53-55	1/15 at Florida 1/18 Stetson 2/1 Maryland 2/4 at Rollins 2/5 at Florida State	L	63-85 57-63 71-85 69-76
HART MORRIS, HEAD COACH 12/12 Tampa L 12/13 Tampa W 12/19 Florida W 12/20 Florida L 12/26 Pittsburgh W	58-46 67-50 55-58 43-40	HART MORRIS, HEAD CO. 12/7 Muffets 12/10 Florida 12/14 South Carolina 12/15 South Carolina 12/21 Mississippi	W 78- L 53- W 64- W 57- W 82-	7 12/17 7 11/30 0 12/27 4 12/29 6 1/4 7 1/9	at Florida Nebraska Yale Pennsylvania Furman Florida Southern	L 65-69 W 70-60 L 68-70 L 64-89 L 53-55 W 106-43	1/15 at Florida 1/18 Stetson 2/1 Maryland 2/4 at Rollins 2/5 at Florida State 2/11 at Stetson	L L W L	63-85 57-63 71-85 69-76 56-108
HART MORRIS, HEAD COACH 12/12 Tampa L 12/13 Tampa W 12/19 Florida W 12/20 Florida L 12/26 Pittsburgh W 1/2 Pennsylvania L	58-46 67-50 55-58 43-40 46-53	HART MORRIS, HEAD CO. 12/7 Muffets 12/10 Florida 12/14 South Carolina 12/15 South Carolina 12/21 Mississippi 12/22 Mississippi	W 78- L 53- W 64- W 57- W 82-	7 12/17 7 11/30 0 12/27 4 12/29 6 1/4 7 1/9 3 1/11	at Florida Nebraska Yale Pennsylvania Furman Florida Southern Florida State	L 65-69 W 70-60 L 68-70 L 64-89 L 53-55 W 106-43 W 93-56	1/15 at Florida 1/18 Stetson 2/1 Maryland 2/4 at Rollins 2/5 at Florida State 2/11 at Stetson 2/12 at Tampa	L L W L	63-85 57-63 71-85 69-76 56-108 69-65
HART MORRIS, HEAD COACH 12/12 Tampa L 12/13 Tampa W 12/19 Florida W 12/20 Florida L 12/26 Pittsburgh W 1/2 Pennsylvania L 1/16 at Stetson L	58-46 67-50 55-58 43-40 46-53 46-49	HART MORRIS, HEAD CO. 12/7 Muffets 12/10 Florida 12/14 South Carolina 12/15 South Carolina 12/21 Mississippi	W 78- L 53- W 64- W 57- W 82- W 55-	7 12/17 7 11/30 0 12/27 4 12/29 6 1/4 7 1/9 3 1/11 2 1/14	at Florida Nebraska Yale Pennsylvania Furman Florida Southern Florida State Stetson	L 65-69 W 70-60 L 68-70 L 64-89 L 53-55 W 106-43 W 93-56 W 88-57	1/15 at Florida 1/18 Stetson 2/1 Maryland 2/4 at Rollins 2/5 at Florida State 2/11 at Stetson 2/12 at Tampa 2/13 at Fla. Southern W	L L W L W	63-85 57-63 71-85 69-76 56-108 69-65 77-70
HART MORRIS, HEAD COACH 12/12 Tampa L 12/13 Tampa W 12/19 Florida W 12/20 Florida L 12/26 Pittsburgh W 1/2 Pennsylvania L 1/16 at Stetson L 1/17 at Stetson W	58-46 67-50 55-58 43-40 46-53 46-49 59-39	HART MORRIS, HEAD CO. 12/7 Muffets 12/10 Florida 12/14 South Carolina 12/15 South Carolina 12/21 Mississippi 12/22 Mississippi 12/29 Pennsylvania	W 78- L 53- W 64- W 57- W 82- W 55- W 64-	7 12/17 7 11/30 0 12/27 4 12/29 6 1/4 7 1/9 3 1/11 2 1/14 1 1/18	at Florida Nebraska Yale Pennsylvania Furman Florida Southern Florida State Stetson Tampa	L 65-69 W 70-60 L 68-70 L 64-89 L 53-55 W 106-43 W 93-56 W 88-57 W 87-61	1/15 at Florida 1/18 Stetson 2/1 Maryland 2/4 at Rollins 2/5 at Florida State 2/11 at Stetson 2/12 at Tampa 2/13 at Fla. Southern W 2/22 Tampa	L L W L W /20T W	63-85 57-63 71-85 69-76 56-108 69-65 77-70 67-59
HART MORRIS, HEAD COACH 12/12 Tampa L 12/13 Tampa W 12/19 Florida W 12/20 Florida L 12/26 Pittsburgh W 1/2 Pennsylvania L 1/16 at Stetson L 1/17 at Stetson W 1/31 at McDill Field W	58-46 67-50 55-58 43-40 46-53 46-49 59-39 67-38	HART MORRIS, HEAD CO. 12/7 Muffets 12/10 Florida 12/14 South Carolina 12/15 South Carolina 12/21 Mississippi 12/22 Mississippi 12/29 Pennsylvania 12/30 Pennsylvania	W 78- L 53- W 64- W 57- W 82- W 55- W 64- W 53-	7 12/17 7 11/30 0 12/27 4 12/29 6 1/4 7 1/9 3 1/11 2 1/14 1 1/18 1 1/25	at Florida Nebraska Yale Pennsylvania Furman Florida Southern Florida State Stetson Tampa Western Kentucky	L 65-69 W 70-60 L 68-70 L 64-89 L 53-55 W 106-43 W 93-56 W 88-57 W 87-61 L 74-102	1/15 at Florida 1/18 Stetson 2/1 Maryland 2/4 at Rollins 2/5 at Florida State 2/11 at Stetson 2/12 at Tampa 2/13 at Fla. Southern W	L L W L W /20T W	63-85 57-63 71-85 69-76 56-108 69-65 77-70
HART MORRIS, HEAD COACH 12/12 Tampa L 12/13 Tampa W 12/19 Florida W 12/20 Florida L 12/26 Pittsburgh W 1/2 Pennsylvania L 1/16 at Stetson L 1/17 at Stetson W 1/31 at McDill Field W 2/3 at Tampa W	58-46 67-50 55-58 43-40 46-53 46-49 59-39 67-38 60-5	HART MORRIS, HEAD CO. 12/7 Muffets 12/10 Florida 12/14 South Carolina 12/15 South Carolina 12/21 Mississippi 12/22 Mississippi 12/29 Pennsylvania 12/30 Pennsylvania 1/6 Tampa	W 78- L 53- W 64- W 57- W 82- W 55- W 64- W 53- W 76-	7 12/17 7 11/30 0 12/27 4 12/29 6 1/4 7 1/9 3 1/11 2 1/14 1 1/18 1 1/25 8 2/1	at Florida Nebraska Yale Pennsylvania Furman Florida Southern Florida State Stetson Tampa Western Kentucky Bowling Green	L 65-69 W 70-60 L 68-70 L 64-89 L 53-55 W 106-43 W 93-56 W 88-57 W 87-61 L 74-102 L 67-78	1/15 at Florida 1/18 Stetson 2/1 Maryland 2/4 at Rollins 2/5 at Florida State 2/11 at Stetson 2/12 at Tampa 2/13 at Fla. Southern W 2/22 Tampa	L L W L W /20T W	63-85 57-63 71-85 69-76 56-108 69-65 77-70 67-59
HART MORRIS, HEAD COACH 12/12 Tampa L 12/13 Tampa W 12/19 Florida W 12/20 Florida L 12/26 Pittsburgh W 1/2 Pennsylvania L 1/16 at Stetson L 1/17 at Stetson W 1/31 at McDill Field W 2/3 at Tampa W 2/4 at Tampa W	58-46 67-50 55-58 43-40 46-53 46-49 59-39 67-38 60-5 86-67	HART MORRIS, HEAD CO. 12/7 Muffets 12/10 Florida 12/14 South Carolina 12/15 South Carolina 12/21 Mississippi 12/22 Mississippi 12/29 Pennsylvania 12/30 Pennsylvania 1/6 Tampa 1/7 Stetson	W 78- L 53- W 64- W 57- W 82- W 55- W 64- W 53- W 76- W 65-	7 12/17 7 11/30 0 12/27 4 12/29 6 1/4 7 1/9 3 1/11 2 1/14 1 1/18 1 1/25 8 2/1 6 2/7	at Florida Nebraska Yale Pennsylvania Furman Florida Southern Florida State Stetson Tampa Western Kentucky Bowling Green at Florida Southern	L 65-69 W 70-60 L 68-70 L 64-89 L 53-55 W 106-43 W 93-56 W 88-57 W 87-61 L 74-102 L 67-78 W 58-41	1/15 at Florida 1/18 Stetson 2/1 Maryland 2/4 at Rollins 2/5 at Florida State 2/11 at Stetson 2/12 at Tampa 2/13 at Fla. Southern W 2/22 Tampa	L L W L W /20T W	63-85 57-63 71-85 69-76 56-108 69-65 77-70 67-59
HART MORRIS, HEAD COACH 12/12 Tampa L 12/13 Tampa W 12/19 Florida W 12/20 Florida L 12/26 Pittsburgh W 1/2 Pennsylvania L 1/16 at Stetson L 1/17 at Stetson W 1/31 at McDill Field W 2/3 at Tampa W 2/4 at Tampa W 2/6 at Florida Southern L	58-46 67-50 55-58 43-40 46-53 46-49 59-39 67-38 60-5 86-67 50-59	HART MORRIS, HEAD CO. 12/7 Muffets 12/10 Florida 12/14 South Carolina 12/15 South Carolina 12/21 Mississippi 12/22 Mississippi 12/29 Pennsylvania 12/30 Pennsylvania 1/6 Tampa 1/7 Stetson 1/13 North Carolina	W 78- L 53- W 64- W 57- W 82- W 55- W 64- W 53- W 76- W 65- L 53-	7 12/17 7 11/30 0 12/27 4 12/29 6 1/4 7 1/9 3 1/11 2 1/14 1 1/18 1 1/25 8 2/1 6 2/7 9 2/9	at Florida Nebraska Yale Pennsylvania Furman Florida Southern Florida State Stetson Tampa Western Kentucky Bowling Green at Florida Southern at Stetson	L 65-69 W 70-60 L 68-70 L 64-89 L 53-55 W 106-43 W 93-56 W 88-57 W 87-61 L 74-102 L 67-78 W 58-41 W 80-74	1/15 at Florida 1/18 Stetson 2/1 Maryland 2/4 at Rollins 2/5 at Florida State 2/11 at Stetson 2/12 at Tampa 2/13 at Fla. Southern W 2/22 Tampa	L L W L W /20T W	63-85 57-63 71-85 69-76 56-108 69-65 77-70 67-59
HART MORRIS, HEAD COACH 12/12 Tampa L 12/13 Tampa W 12/19 Florida W 12/20 Florida L 12/26 Pittsburgh W 1/2 Pennsylvania L 1/16 at Stetson L 1/17 at Stetson W 1/31 at McDill Field W 2/3 at Tampa W 2/4 at Tampa W 2/6 at Florida Southern L 2/7 at Florida Southern W	58-46 67-50 55-58 43-40 46-53 46-49 59-39 67-38 60-5 86-67 50-59 52-43	HART MORRIS, HEAD CO. 12/7 Muffets 12/10 Florida 12/14 South Carolina 12/15 South Carolina 12/21 Mississippi 12/22 Mississippi 12/29 Pennsylvania 12/30 Pennsylvania 1/6 Tampa 1/7 Stetson 1/13 North Carolina 1/14 North Carolina	W 78- L 53- W 64- W 57- W 82- W 55- W 64- W 53- W 65- L 53- L 51-	7 12/17 7 11/30 0 12/27 4 12/29 6 1/4 7 1/9 3 1/11 2 1/14 1 1/18 1 1/25 8 2/1 5 2/7 9 2/9 9 2/11	at Florida Nebraska Yale Pennsylvania Furman Florida Southern Florida State Stetson Tampa Western Kentucky Bowling Green at Florida Southern at Stetson at Florida State	L 65-69 W 70-60 L 68-70 L 64-89 L 53-55 W 106-43 W 93-56 W 88-57 W 87-61 L 74-102 L 67-78 W 58-41 W 80-74 W 76-63	1/15 at Florida 1/18 Stetson 2/1 Maryland 2/4 at Rollins 2/5 at Florida State 2/11 at Stetson 2/12 at Tampa 2/13 at Fla. Southern W 2/22 Tampa	L L W L W /20T W	63-85 57-63 71-85 69-76 56-108 69-65 77-70 67-59
HART MORRIS, HEAD COACH 12/12 Tampa L 12/13 Tampa W 12/19 Florida W 12/20 Florida L 12/26 Pittsburgh W 1/2 Pennsylvania L 1/16 at Stetson L 1/17 at Stetson W 1/31 at McDill Field W 2/3 at Tampa W 2/4 at Tampa W 2/6 at Florida Southern L 2/7 at Florida Southern W 2/14 Stetson L	58-46 67-50 55-58 43-40 46-53 46-49 59-39 67-38 60-5 86-67 50-59 52-43 36-41	HART MORRIS, HEAD CO. 12/7 Muffets 12/10 Florida 12/14 South Carolina 12/15 South Carolina 12/21 Mississippi 12/22 Mississippi 12/29 Pennsylvania 12/30 Pennsylvania 1/6 Tampa 1/7 Stetson 1/13 North Carolina 1/14 North Carolina 1/20 Florida Southern 1/21 Florida Southern 1/27 Western Kentucky	W 78- L 53- W 64- W 57- W 82- W 55- W 64- W 53- W 65- L 53- L 51- W 69-	7 12/17 7 11/30 0 12/27 4 12/29 6 1/4 7 1/9 3 1/11 2 1/14 1 1/18 1 1/25 8 2/1 5 2/7 9 2/9 9 2/11 5 2/15	at Florida Nebraska Yale Pennsylvania Furman Florida Southern Florida State Stetson Tampa Western Kentucky Bowling Green at Florida Southern at Stetson at Florida State Rollins	L 65-69 W 70-60 L 68-70 L 64-89 L 53-55 W 106-43 W 93-56 W 88-57 W 87-61 L 74-102 L 67-78 W 58-41 W 80-74 W 76-63 W 98-61	1/15 at Florida 1/18 Stetson 2/1 Maryland 2/4 at Rollins 2/5 at Florida State 2/11 at Stetson 2/12 at Tampa 2/13 at Fla. Southern W 2/22 Tampa	L L W L W /20T W	63-85 57-63 71-85 69-76 56-108 69-65 77-70 67-59
HART MORRIS, HEAD COACH 12/12 Tampa L 12/13 Tampa W 12/19 Florida W 12/20 Florida L 12/26 Pittsburgh W 1/2 Pennsylvania L 1/16 at Stetson L 1/17 at Stetson W 1/31 at McDill Field W 2/3 at Tampa W 2/4 at Tampa W 2/4 at Tampa W 2/6 at Florida Southern L 2/7 at Florida Southern W 2/14 Stetson L	58-46 67-50 55-58 43-40 46-53 46-49 59-39 67-38 60-5 86-67 50-59 52-43 36-41 50-72	HART MORRIS, HEAD CO. 12/7 Muffets 12/10 Florida 12/14 South Carolina 12/15 South Carolina 12/21 Mississippi 12/22 Mississippi 12/29 Pennsylvania 12/30 Pennsylvania 1/6 Tampa 1/7 Stetson 1/13 North Carolina 1/14 North Carolina 1/20 Florida Southern 1/21 Florida Southern 1/27 Western Kentucky 1/28 Western Kentucky	W 78- L 53- W 64- W 57- W 82- W 55- W 64- W 53- W 65- L 53- L 51- W 69- W 59- L 61- L 61-	7 12/17 7 11/30 0 12/27 4 12/29 6 1/4 7 1/9 3 1/11 2 1/14 1 1/18 1 1/25 8 2/1 5 2/7 9 2/11 5 2/18 8 2/18	at Florida Nebraska Yale Pennsylvania Furman Florida Southern Florida State Stetson Tampa Western Kentucky Bowling Green at Florida Southern at Stetson at Florida State Rollins Florida	L 65-69 W 70-60 L 68-70 L 64-89 L 53-55 W 106-43 W 93-56 W 88-57 W 87-61 L 74-102 L 67-78 W 58-41 W 80-74 W 98-61 W 98-61 W 76-63	1/15 at Florida 1/18 Stetson 2/1 Maryland 2/4 at Rollins 2/5 at Florida State 2/11 at Stetson 2/12 at Tampa 2/13 at Fla. Southern W 2/22 Tampa	L L W L W /20T W	63-85 57-63 71-85 69-76 56-108 69-65 77-70 67-59
HART MORRIS, HEAD COACH 12/12 Tampa L 12/13 Tampa W 12/19 Florida W 12/20 Florida L 12/26 Pittsburgh W 1/2 Pennsylvania L 1/16 at Stetson L 1/17 at Stetson W 1/31 at McDill Field W 2/3 at Tampa W 2/4 at Tampa W 2/6 at Florida Southern L 2/7 at Florida Southern W 2/14 Stetson L 2/14 Stetson L	58-46 67-50 55-58 43-40 46-53 46-49 59-39 67-38 60-5 86-67 50-59 52-43 36-41 50-72 52-49	HART MORRIS, HEAD CO. 12/7 Muffets 12/10 Florida 12/14 South Carolina 12/15 South Carolina 12/21 Mississippi 12/22 Mississippi 12/29 Pennsylvania 12/30 Pennsylvania 1/6 Tampa 1/7 Stetson 1/13 North Carolina 1/14 North Carolina 1/20 Florida Southern 1/21 Florida Southern 1/21 Western Kentucky 1/28 Western Kentucky 2/6 at Tampa	W 78- L 53- W 64- W 57- W 82- W 55- W 64- W 53- W 65- L 53- L 51- W 69- W 59- L 61- L 55-	7 12/17 7 11/30 0 12/27 4 12/29 6 1/4 7 1/9 3 1/11 2 1/14 1 1/18 1 1/25 8 2/1 5 2/7 9 2/11 5 2/15 8 2/18 7 2/23	at Florida Nebraska Yale Pennsylvania Furman Florida Southern Florida State Stetson Tampa Western Kentucky Bowling Green at Florida Southern at Stetson at Florida State Rollins Florida at Tampa	L 65-69 W 70-60 L 68-70 L 64-89 L 53-55 W 106-43 W 93-56 W 88-57 W 87-61 L 74-102 L 67-78 W 58-41 W 80-74 W 76-63 W 98-61 W 76-68 W 87-78	1/15 at Florida 1/18 Stetson 2/1 Maryland 2/4 at Rollins 2/5 at Florida State 2/11 at Stetson 2/12 at Tampa 2/13 at Fla. Southern W 2/22 Tampa	L L W L W /20T W	63-85 57-63 71-85 69-76 56-108 69-65 77-70 67-59
HART MORRIS, HEAD COACH 12/12 Tampa L 12/13 Tampa W 12/19 Florida W 12/20 Florida L 12/26 Pittsburgh W 1/2 Pennsylvania L 1/16 at Stetson L 1/17 at Stetson W 1/31 at McDill Field W 2/3 at Tampa W 2/4 at Tampa W 2/6 at Florida Southern L 2/7 at Florida Southern W 2/14 Stetson L 2/20 at Florida W 2/21 at Florida W 2/21 Florida W 2/21 Florida Southern W	58-46 67-50 55-58 43-40 46-53 46-49 59-39 67-38 60-5 86-67 50-59 52-43 36-41 50-72 52-49 76-44	HART MORRIS, HEAD CO. 12/7 Muffets 12/10 Florida 12/14 South Carolina 12/15 South Carolina 12/21 Mississippi 12/22 Mississippi 12/29 Pennsylvania 12/30 Pennsylvania 1/6 Tampa 1/7 Stetson 1/13 North Carolina 1/14 North Carolina 1/20 Florida Southern 1/21 Florida Southern 1/27 Western Kentucky 1/28 Western Kentucky 1/28 at Tampa 2/8 at Stetson	W 78- L 53- W 64- W 57- W 82- W 55- W 64- W 53- W 65- L 53- L 51- W 69- W 59- L 61- L 61- L 55- W 88-	7 12/17 7 11/30 0 12/27 4 12/29 6 1/4 7 1/9 3 1/11 2 1/14 1 1/18 1 1/25 8 2/1 5 2/7 9 2/11 5 2/15 8 2/18 7 2/23 1 2/28	at Florida Nebraska Yale Pennsylvania Furman Florida Southern Florida State Stetson Tampa Western Kentucky Bowling Green at Florida Southern at Stetson at Florida State Rollins Florida at Tampa vs. Florida State*	L 65-69 W 70-60 L 68-70 L 64-89 L 53-55 W 106-43 W 93-56 W 88-57 W 87-61 L 74-102 L 67-78 W 58-41 W 80-74 W 76-63 W 98-61 W 76-68 W 87-78 L 70-73	1/15 at Florida 1/18 Stetson 2/1 Maryland 2/4 at Rollins 2/5 at Florida State 2/11 at Stetson 2/12 at Tampa 2/13 at Fla. Southern W 2/22 Tampa	L L W L W /20T W	63-85 57-63 71-85 69-76 56-108 69-65 77-70 67-59
HART MORRIS, HEAD COACH 12/12 Tampa L 12/13 Tampa W 12/19 Florida W 12/20 Florida L 12/26 Pittsburgh W 1/2 Pennsylvania L 1/16 at Stetson L 1/17 at Stetson W 1/31 at McDill Field W 2/3 at Tampa W 2/4 at Tampa W 2/4 at Florida Southern L 2/7 at Florida Southern W 2/14 Stetson L 2/20 at Florida W 2/21 at Florida W 2/221 at Florida W 2/27 Florida Southern W 2/28 Florida Southern W	58-46 67-50 55-58 43-40 46-53 46-49 59-39 67-38 60-5 86-67 50-59 52-43 36-41 50-72 52-49 76-44 59-42	HART MORRIS, HEAD CO. 12/7 Muffets 12/10 Florida 12/14 South Carolina 12/15 South Carolina 12/21 Mississippi 12/22 Mississippi 12/29 Pennsylvania 12/30 Pennsylvania 1/6 Tampa 1/7 Stetson 1/13 North Carolina 1/14 North Carolina 1/20 Florida Southern 1/21 Florida Southern 1/27 Western Kentucky 1/28 Western Kentucky 1/28 at Stetson 2/9 at Stetson	W 78- L 53- W 64- W 57- W 82- W 55- W 64- W 53- W 65- L 53- L 51- W 69- W 59- L 61- L 55- W 88- W 82-	7 12/17 7 11/30 0 12/27 4 12/29 6 1/4 7 1/9 3 1/11 2 1/14 1 1/18 1 1/25 5 2/1 6 2/7 9 2/11 5 2/15 8 2/18 7 2/23 1 2/28 3 Season	at Florida Nebraska Yale Pennsylvania Furman Florida Southern Florida State Stetson Tampa Western Kentucky Bowling Green at Florida Southern at Stetson at Florida State Rollins Florida at Tampa vs. Florida State* Totals:	L 65-69 W 70-60 L 68-70 L 64-89 L 53-55 W 106-43 W 93-56 W 88-57 W 87-61 L 74-102 L 67-78 W 58-41 W 80-74 W 76-63 W 98-61 W 76-63 W 98-61 W 76-68 W 87-78 L 70-73	1/15 at Florida 1/18 Stetson 2/1 Maryland 2/4 at Rollins 2/5 at Florida State 2/11 at Stetson 2/12 at Tampa 2/13 at Fla. Southern W 2/22 Tampa	L L W L W /20T W	63-85 57-63 71-85 69-76 56-108 69-65 77-70 67-59
HART MORRIS, HEAD COACH 12/12 Tampa L 12/13 Tampa W 12/19 Florida W 12/20 Florida L 12/26 Pittsburgh W 1/2 Pennsylvania L 1/16 at Stetson L 1/17 at Stetson W 1/31 at McDill Field W 2/3 at Tampa W 2/4 at Tampa W 2/4 at Florida Southern L 2/7 at Florida Southern W 2/14 Stetson L 2/20 at Florida W 2/21 at Florida W 2/221 at Florida W 2/27 Florida Southern W 2/28 Florida Southern W	58-46 67-50 55-58 43-40 46-53 46-49 59-39 67-38 60-5 86-67 50-59 52-43 36-41 50-72 52-49 76-44	HART MORRIS, HEAD CO. 12/7 Muffets 12/10 Florida 12/14 South Carolina 12/15 South Carolina 12/21 Mississippi 12/22 Mississippi 12/29 Pennsylvania 12/30 Pennsylvania 1/6 Tampa 1/7 Stetson 1/13 North Carolina 1/14 North Carolina 1/10 Florida Southern 1/21 Florida Southern 1/27 Western Kentucky 1/28 Western Kentucky 1/28 Western Kentucky 1/28 at Tampa 2/8 at Stetson 2/9 at Stetson 2/11 Rollins	W 78- L 53- W 64- W 57- W 82- W 55- W 64- W 53- W 65- L 53- L 51- W 69- W 59- L 61- L 55- W 88- W 82-	7 12/17 7 11/30 0 12/27 4 12/29 6 1/4 7 1/9 3 1/11 2 1/14 1 1/18 1 1/25 5 2/1 6 2/9 9 2/11 5 2/15 8 2/18 7 2/23 1 2/28 Season 4 * NAIB	at Florida Nebraska Yale Pennsylvania Furman Florida Southern Florida State Stetson Tampa Western Kentucky Bowling Green at Florida Southern at Stetson at Florida State Rollins Florida at Tampa vs. Florida State*	L 65-69 W 70-60 L 68-70 L 64-89 L 53-55 W 106-43 W 93-56 W 88-57 W 87-61 L 74-102 L 67-78 W 58-41 W 80-74 W 76-63 W 98-61 W 76-63 W 98-61 W 76-68 W 87-78 L 70-73	1/15 at Florida 1/18 Stetson 2/1 Maryland 2/4 at Rollins 2/5 at Florida State 2/11 at Stetson 2/12 at Tampa 2/13 at Fla. Southern W 2/22 Tampa	L L W L W /20T W	63-85 57-63 71-85 69-76 56-108 69-65 77-70 67-59
HART MORRIS, HEAD COACH 12/12 Tampa L 12/13 Tampa W 12/19 Florida W 12/20 Florida L 12/26 Pittsburgh W 1/2 Pennsylvania L 1/16 at Stetson L 1/17 at Stetson W 1/31 at McDill Field W 2/3 at Tampa W 2/4 at Tampa W 2/4 at Florida Southern L 2/7 at Florida Southern W 2/14 Stetson L 2/20 at Florida W 2/21 at Florida W 2/221 at Florida W 2/27 Florida Southern W 2/28 Florida Southern W	58-46 67-50 55-58 43-40 46-53 46-49 59-39 67-38 60-5 86-67 50-59 52-43 36-41 50-72 52-49 76-44 59-42	HART MORRIS, HEAD CO. 12/7 Muffets 12/10 Florida 12/14 South Carolina 12/15 South Carolina 12/21 Mississippi 12/22 Mississippi 12/29 Pennsylvania 12/30 Pennsylvania 1/6 Tampa 1/7 Stetson 1/13 North Carolina 1/14 North Carolina 1/120 Florida Southern 1/21 Florida Southern 1/27 Western Kentucky 1/28 Western Kentucky 1/28 Western Kentucky 2/6 at Tampa 2/8 at Stetson 2/9 at Stetson 2/11 Rollins 2/15 at Western Kentucky	W 78- L 53- W 64- W 57- W 82- W 55- W 64- W 53- W 65- L 53- L 51- W 69- W 59- L 61- L 55- W 88- W 82- W 70- / L 57-	12/17 7 11/30 0 12/27 4 12/29 6 1/4 7 1/9 3 1/11 2 1/14 1 1/18 1 1/25 8 2/1 6 2/9 9 2/11 5 2/18 7 2/28 8 2/23 1 2/28 3 Season 4 * NAIB 9 Fla.)	at Florida Nebraska Yale Pennsylvania Furman Florida Southern Florida State Stetson Tampa Western Kentucky Bowling Green at Florida Southern at Stetson at Florida State Rollins Florida at Tampa vs. Florida State* Totals:	L 65-69 W 70-60 L 68-70 L 64-89 L 53-55 W 106-43 W 93-56 W 88-57 W 87-61 L 74-102 L 67-78 W 58-41 W 80-74 W 76-63 W 98-61 W 76-63 W 98-61 W 76-68 W 87-78 L 70-73	1/15 at Florida 1/18 Stetson 2/1 Maryland 2/4 at Rollins 2/5 at Florida State 2/11 at Stetson 2/12 at Tampa 2/13 at Fla. Southern W 2/22 Tampa	L L W L W /20T W	63-85 57-63 71-85 69-76 56-108 69-65 77-70 67-59
HART MORRIS, HEAD COACH 12/12 Tampa L 12/13 Tampa W 12/19 Florida W 12/20 Florida L 12/26 Pittsburgh W 1/2 Pennsylvania L 1/16 at Stetson L 1/17 at Stetson W 1/31 at McDill Field W 2/3 at Tampa W 2/4 at Tampa W 2/4 at Florida Southern L 2/7 at Florida Southern W 2/14 Stetson L 2/20 at Florida W 2/21 at Florida W 2/221 at Florida W 2/27 Florida Southern W 2/28 Florida Southern W	58-46 67-50 55-58 43-40 46-53 46-49 59-39 67-38 60-5 86-67 50-59 52-43 36-41 50-72 52-49 76-44 59-42	HART MORRIS, HEAD CO. 12/7 Muffets 12/10 Florida 12/14 South Carolina 12/15 South Carolina 12/21 Mississippi 12/22 Mississippi 12/29 Pennsylvania 1/6 Tampa 1/7 Stetson 1/13 North Carolina 1/14 North Carolina 1/120 Florida Southern 1/21 Florida Southern 1/27 Western Kentucky 1/28 Western Kentucky 1/28 Western Kentucky 2/6 at Tampa 2/8 at Stetson 2/9 at Stetson 2/11 Rollins 2/15 at Western Kentucky 2/16 at Western Kentucky	W 78- L 53- W 64- W 57- W 82- W 55- W 64- W 53- W 65- L 53- L 51- W 69- W 59- L 61- L 55- W 88- W 82- W 70- / L 57- / L 57-	12/17 7 11/30 0 12/27 4 12/29 6 1/4 7 1/9 3 1/11 2 1/14 1 1/18 1 1/25 8 2/1 6 2/7 9 2/11 5 2/18 7 2/28 3 Season 4 * NAIB 9 Fla.)	at Florida Nebraska Yale Pennsylvania Furman Florida Southern Florida State Stetson Tampa Western Kentucky Bowling Green at Florida Southern at Stetson at Florida State Rollins Florida at Tampa vs. Florida State* Totals:	L 65-69 W 70-60 L 68-70 L 64-89 L 53-55 W 106-43 W 93-56 W 88-57 W 87-61 L 74-102 L 67-78 W 58-41 W 80-74 W 76-63 W 98-61 W 76-63 W 98-61 W 76-68 W 87-78 L 70-73	1/15 at Florida 1/18 Stetson 2/1 Maryland 2/4 at Rollins 2/5 at Florida State 2/11 at Stetson 2/12 at Tampa 2/13 at Fla. Southern W 2/22 Tampa	L L W L W /20T W	63-85 57-63 71-85 69-76 56-108 69-65 77-70 67-59
HART MORRIS, HEAD COACH 12/12 Tampa L 12/13 Tampa W 12/19 Florida W 12/20 Florida L 12/26 Pittsburgh W 1/2 Pennsylvania L 1/16 at Stetson L 1/17 at Stetson W 1/31 at McDill Field W 2/3 at Tampa W 2/4 at Tampa W 2/4 at Florida Southern L 2/7 at Florida Southern W 2/14 Stetson L 2/20 at Florida W 2/21 at Florida W 2/221 at Florida W 2/27 Florida Southern W 2/28 Florida Southern W	58-46 67-50 55-58 43-40 46-53 46-49 59-39 67-38 60-5 86-67 50-59 52-43 36-41 50-72 52-49 76-44 59-42	HART MORRIS, HEAD CO. 12/7 Muffets 12/10 Florida 12/14 South Carolina 12/15 South Carolina 12/21 Mississippi 12/22 Mississippi 12/29 Pennsylvania 12/30 Pennsylvania 1/6 Tampa 1/7 Stetson 1/13 North Carolina 1/14 North Carolina 1/120 Florida Southern 1/21 Florida Southern 1/27 Western Kentucky 1/28 Western Kentucky 1/28 Western Kentucky 2/6 at Tampa 2/8 at Stetson 2/9 at Stetson 2/11 Rollins 2/15 at Western Kentucky	W 78- L 53- W 64- W 57- W 82- W 55- W 64- W 53- W 65- L 53- L 51- W 69- W 59- L 61- L 55- W 88- W 82- W 70- / L 57-	7 12/17 7 11/30 0 12/27 4 12/29 6 1/4 7 1/9 3 1/11 2 1/14 1 1/18 1 1/25 5 2/1 2/7 9 2/11 5 2/18 7 2/28 8 2/23 1 2/28 Season 4 NAIB 9 Fla.)	at Florida Nebraska Yale Pennsylvania Furman Florida Southern Florida State Stetson Tampa Western Kentucky Bowling Green at Florida Southern at Stetson at Florida State Rollins Florida at Tampa vs. Florida State* Totals:	L 65-69 W 70-60 L 68-70 L 64-89 L 53-55 W 106-43 W 93-56 W 88-57 W 87-61 L 74-102 L 67-78 W 58-41 W 80-74 W 76-63 W 98-61 W 76-63 W 98-61 W 76-68 W 87-78 L 70-73	1/15 at Florida 1/18 Stetson 2/1 Maryland 2/4 at Rollins 2/5 at Florida State 2/11 at Stetson 2/12 at Tampa 2/13 at Fla. Southern W 2/22 Tampa	L L W L W /20T W	63-85 57-63 71-85 69-76 56-108 69-65 77-70 67-59

1954-55 SEASON RECORD: 10-11	1956-57 SEASON RECORD: 13-13	1958-59 SEASON RECORD: 18-7	2/4 at Stetson W 94-8 2/6 at Florida Southern W 88-7
BRUCE HALE, HEAD COACH	BRUCE HALE, HEAD COACH	BRUCE HALE, HEAD COACH	2/11 Stetson L 72-7
12/13 Florida Southern W 58-44	12/1 Florida Southern W 84-69	12/3 Rollins W 104-87	2/18 Florida Southern W 121-8
12/16 Florida L 61-70 12/17 vs. Tennessee* L 80-89	12/3 Kentucky L 75-114	12/5 Tampa W 113-71	2/22 Kentucky Wesleyan W 104-9
12/18 vs. Washington & Lee*W 80-75	12/5 at Dayton L 48-87	12/8 Florida Southern W 107-80	2/27 Florida State W 107-8
12/10 vs. Washington & Lee W 60-73 12/20 at Florida State L 66-71	12/6 at Toledo W 68-67	12/12 vs. Pittsburgh* L 65-69	3/8 vs. Western Kentucky^
12/29 New York University L 67-74	12/8 at Akron L 80-106	12/13 vs. Clemson* L 61-66	84-107
1/3 Furman L 74-91	12/11 Tampa W 97-84	12/17 Florida W 92-82	Season Totals: 2427-219
1/8 Rollins W 93-76	12/15 Florida L 65-89	12/19 Florida State W 85-79	* Hurricane Classic
1/10 Miami (Ohio) L 73-75	12/19 Texas A&M W 86-80	12/20 vs. The Citadel^ L 77-93	^ NCAA Tournament (Lexington, Ky.)
1/13 at Florida L 68-80	12/22 Houston W 67-63	12/29 vs. Tulane+ W 94-72	
1/17 Tampa W 103-76	12/27 vs. Connecticut* L 70-74	12/30 vs. Miami (Ohio)+ LOT 87-89	1960-61
1/24 Georgetown W 84-81	12/28 vs. Valparaiso* L 76-81	1/8 Toronto W 97-55	SEASON RECORD: 20-7
2/5 South Carolina W 77-83	12/29 vs. Seton Hall* L 80-92	1/15 at Florida L 70-85	NIT
2/9 Pittsburgh L 72-78	1/3 Colorado L 66-73	1/16 at Jacksonville W 64-62	BRUCE HALE, HEAD COACH
2/12 at Rollins W 77-69	1/7 Stetson W 89-81		-
2/14 at Stetson L 85-89	1/10 at Florida L 63-98		
2/16 at Florida Southern W 73-71	1/12 at Florida State W 85-77	1/26 Kentucky Wesleyan W 69-64	12/3 Tampa W 93-6
2/17 at Tampa W 105-89	1/19 Rollins W 63-51	1/31 Western Kentucky W 109-95	12/6 at Santa Clara L 65-6
2/19 at Key West Navy W 87-75	1/24 Kentucky Wesleyan W 100-95	2/2 at Florida Southern W 79-76	12/8 at San Francisco W 68-5
2/22 Stetson W 79-77		2/3 at Tampa W 86-84	12/10 at Brigham Young L 80-11
2/25 Florida State L 80-86		2/5 at Stetson L 97-110	12/15 Florida Southern W 87-5
Season Totals: 1642-1619	2/2 Spring Hill L 75-84	2/6 at Rollins W 84-81	12/17 Florida
* Blue Gray Tournament (Montgomery, Ala.)	2/6 at Stetson L 93-95	2/14 Jacksonville W 95-93	12/28 vs. Army* W 82-7
	2/7 at Rollins W 93-86	2/16 Loyola (N.O.) W 93-84	12/29 vs. Holy Cross* W 77-7
1955-56	2/8 at Florida Southern L 85-95	2/19 Stetson W 99-81	1/4 Miami (Ohio) W20T 102-10
SEASON RECORD: 14-12	2/9 at Tampa W 78-77	2/23 Morehead State W 102-85	1/7 at La Salle L 74-8
BRUCE HALE, HEAD COACH	2/26 Mississippi Southern W 85-78	2/28 Florida State W 92-85	1/11 at Florida L 73-8
12/3 Florida Southern W 92-80	2/23 Florida State W 98-82	Season Totals: 2190-2029	1/13 at Jacksonville WOT 93-8
12/6 Tampa W 96-59	Season Totals: 2029-2167	* Steel Bowl Classic (Pittsburgh, Pa.)	1/14 at Florida State L 78-8
12/10 at Mississippi Southern L 61-63	* Orange Bowl Classic	^ The Citadel Invitational (Charleston,	1/21 Houston W 89-7
12/12 at Loyola (N.O.) W 83-82		S.C.)	
12/14 at Spring Hill College L 71-79	1957-58		,
12/19 Florida L 69-74	SEASON RECORD: 14-8	+ Hurricane Classic	1/30 Louisville W 71-6
12/22 Bradley W 80-73	BRUCE HALE, HEAD COACH	4070 40	2/1 Rollins W 103-7
12/27 Yale W 92-90 12/29 vs. Tulane* W 86-75	12/2 Jacksonville W 89-87	1959-60	2/3 at Stetson W 91-8
	12/5 Tampa W 69-67	SEASON RECORD: 23-4	2/4 at Florida Southern W 92-8
12/30 vs. West Virginia* L 78-83 1/4 vs. Memphis State^ L 71-79	12/10 Loyola (N.O.) L 62-76	NCAA TOURNAMENT	2/11 Loyola (N.O.) W 65-6
1/5 vs. Clemson \ L 96-98	12/11 at Louisiana State W 73-65	BRUCE HALE, HEAD COACH	2/15 Stetson W 91-8
1/7 at Florida State L 76-78	12/13 vs. Mississippi State* L 64-66	12/1 Rollins W 110-86	2/18 at Tampa
1/9 Mississippi College W 89-84	12/14 vs. Texas Christian* L 59-82	12/3 Jacksonville W 106-98	2/20 Jacksonville W 96-8
1/13 at Florida L 85-87	12/16 at Kentucky WesleyanW 96-78	12/5 Tampa W 98-65	2/23 Morehead State W 85-7
1/16 Stetson W 85-79	12/21 Florida L 64-73	12/9 at Houston W 72-63	2/25 Florida State W 75-7
1/21 Rollins W 86-72	1/8 Stetson W 103-80	12/10 at Centenary L 77-84	3/16 vs. St. Louis ^ L 56-5
1/25 Houston L 77-95	1/13 Rollins W 90-71	12/12 at Loyola (N.O.) W 86-70	Season Totals: 2230-203
1/31 Kentucky Wesleyan L 82-86		12/14 Murray State W 92-80	* Hurricane Classic
2/2 Xavier W 77-75		12/19 Florida W 79-77	^ National Invitational Tournament
2/8 at Stetson L 84-91	1/17 Jacksonville L 72-86	12/21 at Miami (Ohio) W 83-78	(New York, N.Y.)
2/9 at Rollins W 89-82	1/18 at Florida State L 70-71	12/28 vs. Brigham Young* W 110-93	(NCW TOTK, N. 1.)
2/10 at Florida Southern W 91-90	1/25 Loyola (N.O.) W 89-82	, ,	
2/11 at Tampa W 94-74	1/30 at Rollins L 68-72	12/29 vs. Xavier* W 87-69	
2/20 Morehead State L 89-102	1/31 at Tampa W 90-84	1/2 South Carolina WOT 107-106	
2/25 Florida State W 91-85	2/5 at Florida Southern W 84-69	1/7 at Iona W 69-67	
Season Totals: 2170-2115	2/8 Army W 92-82	1/13 at Jacksonville WOT 78-70	
* Orange Bowl Classic (Miami, Fla.)	2/10 Oklahoma City W 83-66	1/14 at Florida W 70-65	
↑ Senior Bowl Classic (Mobile, Ala.)	2/15 at Stetson W 92-85	1/16 at Florida State W 93-91	
Z classic (mosnic, ma.,	2/17 Florida Southern W 76-58	1/23 Houston L 79-88	
	2/22 Florida State W 86-66	1/29 Oklahoma City W 97-84	
	Season Totals: 1741-1652	2/2 at Rollins W 90-79	
	* Montgomery Classic	2/3 at Tampa W 74-73	
R		1	I

1061	.63			2/16	Lovela (N.O.)		77 04	12/20	ve Valo A	14/	06 71	1066	47		
1961-				2/16	Loyola (N.O.)	L	77-84		vs. Yale^	W	86-71	1966-			
	ON RECORD: 14-12			2/18	Tampa	W	112-81		vs. Maryland^	W	80-73		ON RECORD: 15-11	.	
	E HALE, HEAD COA		02.00	2/23	Florida State	W	99-70	1/7	at Jacksonville	W	86-82		E HALE, HEAD COA		72.62
12/2	Jacksonville	W	93-80	2/26	Stetson	W	75-60	1/9	at Florida State	L	66-67	12/1	at Tampa	W	72-63
12/4	at Morehead State	L	81-107		vs. St. Francis (N.		71-70	1/13	Florida Southern	W	124-93	12/3	Florida	L	88-113
12/6	at Louisville	L	59-77		vs. Providence^	L	96-106	1/16	Jacksonville	W	127-99	12/7	at La Salle	L	82-99
12/8	at Murray State	W	69-67		n Totals:	2	505-2212	1/21	at Florida	L	69-86	12/8	at Mount St. Mary's		86-83
	Florida Southern	W	96-67		ricane Classic	_		1/23	at Rollins	W	128-92		at Virginia	W	80-78
	Florida	W	66-61		ional Invitational	lournar	nent	1/30	Oklahoma City	W	115-92		vs. Clemson*	L	64-73
	vs. Miami (Ohio)*	W	83-73	(New)	York, N.Y.)			2/2	Miami (Ohio)	W	100-85		vs. Auburn*	W	87-73
	vs. Temple*	L	67-85					2/4	at Stetson	W	86-84		•	W	82-78
1/3	Rhode Island	W	80-70	1963-				2/5	at Florida Southerr		94-82		vs. Western Kentucky		89-94
1/6	Oklahoma City		T 113-118		ON RECORD: 20-	7		2/9	Tampa	W	141-110	1/6	at Jacksonville	W	75-70
1/10	at Jacksonville	W	90-89	NIT				2/13	Loyola (N.O.)	W	115-86	1/7	at Florida State	L	60-61
1/11	at Florida	L	62-74		E HALE, HEAD C	OACH		2/16	Stetson	W	95-84	1/10	Oklahoma City	W	111-109
1/13	at Florida State	L	60-65		Tampa	W	101-95	2/20	Houston	W	103-91	1/14	Jacksonville	W	106-86
1/22	Maryland	L	68-71		Florida	W	95-79	2/23	Rollins	W	148-79	1/16	Tampa	W	97-86
1/25	La Salle	L	61-73	12/10	at Santa Clara	L	77-86	3/1	Florida State	W	82-75	1/19	Florida Southern	W	102-73
1/30	at Tampa	L	95-113	12/12	at St. Mary's (CA)	L	101-86	Seaso	n Totals:	- 2	2558-2190	1/26	at Stetson	L	53-56
1/31	at Rollins	W	89-67	12/14	at Nevada	W0T	81-78	* Stee	el Bowl (Pittsburgh,	Pa.)		1/27	at Florida Southern	W	55-49
2/2	at Stetson	W	79-70	12/17	San Francisco	W	95-83	^ Hu	rricane Classic			2/2	Memphis State	W	88-63
2/3	at Florida Southern	W	82-73	12/19	Rollins	W	108-90					2/8	at Florida	L	57-73
2/8	Houston	L	69-80	12/27	vs. Army*	W	79-71	1965 ⁻	-66			2/11	Loyola (N.O.)	W	68-66
2/10	Loyola (N.O.)	L	70-113	12/28	vs. Syracuse*	LOT	85-86	SEAS	ON RECORD: 15-11	l		2/14	Stetson	W	95-84
2/13	Stetson	W	86-78	1/4	Rhode Island	W	105-88	BRUC	E HALE, HEAD CO	ACH		2/18	Houston	L	86-105
2/17	Tampa	W	96-81	1/8	Jacksonville	W	97-92	12/1	Tampa	W	120-91	2/21	Dayton	L	79-80
2/19	Rollins	W	92-54	1/9	at Florida	L	91-114	12/4	Florida	L	66-77	2/25	at St. John's	L	70-97
2/22	Tulsa	W	83-66	1/11	at Florida State	L	78-80	12/7	at Santa Clara	L	74-78	2/27	at Georgia Tech	L	84-90
2/24	Florida State	L	80-83	1/18	Memphis State	W	78-69	12/9	at San Francisco	L	89-105	3/1	Florida State	W	110-90
Seaso	n Totals:	2	2069-2045	1/23	La Salle	W	121-99	12/11	at Nevada	L	79-89	Seasor	n Totals:	2	126-2091
* Hurr	icane Classic			1/28	at Rollins	W	127-85	12/18	Ohio University	W	105-100	* Volu	nteer Classic		
				1/29	at Tampa	W	134-104		vs. Boston*	W	81-60	^ Hui	ricane Classic		
1962-	63			1/31	at Stetson	W	81-75	12/28	vs. Louisville*	LOT	84-85				
SEAS	ON RECORD: 23-5			2/1	at Florida Southe	rn W	85-78	1/3	Utah University	W	88-87	1967-	68		
NIT				2/4	Jacksonville	W	117-92	1/7	at Florida State	L	62-78	SEASO	ON RECORD: 17-11		
BRUC	E HALE, HEAD COA	CH		2/10	Creighton	L	94-124	1/8	at Jacksonville	L	69-71	RON	GODFREY, HEAD CO	ACH	
11/30	Florida V	VOT	91-87	2/13	at Houston	L	83-93	1/12	at Florida	L	66-111	12/1	at Washington	L	54-96
12/4	at Boston College	W	72-69	2/15	at Loyola (N.O.)	WOT	97-90	1/15	Florida Southern	W	89-66	12/2	at Washington	L	80-81
12/6	at Rhode Island	W	88-80	2/18	Florida Southern	W	120-79	1/27	at Stetson	W	89-78	12/4	at St. Mary's (CA)	W	77-70
12/8	at Providence	W	82-75	2/22	Stetson	W	87-70	1/28	at Florida Southerr	ı W	101-80	12/6	at Hawaii	W	102-83
12/13	Florida Southern	W	116-93	2/29	Florida State	W	82-80	1/29	at Tampa	W	83-71	12/7	at Hawaii	L	76-110
12/21	Duke	W	71-69	3/12	vs. St. Joseph's (P	a.)∧L	76-86	2/2	William & Mary	W	88-66		Tampa	W	104-103
	vs. Cornell*	W	94-85		n Totals:		575-2352	2/5	Creighton	W	91-81		Eastern Kentucky	W	93-87
	vs. Pittsburgh*	W	86-85		ricane Classic			2/10	Virginia	W	80-75		Brown	W	72-71
1/3	at St. John's	W	67-59	^ Nat	ional Invitational	Tournar	nent	2/12	Jacksonville	W	117-104	12/27	vs. Dartmouth*	W	100-81
1/4	at La Salle	L	76-78	(New \	York, N.Y.)			2/15	at Memphis State	L	72-86	12/28	vs. New York Univ.*	W	102-91
1/9	at Jacksonville	W	103-91	,				2/17	at Houston	L	96-111	1/2	La Salle	L	84-92
1/10	at Florida	W	86-77	1964-	65			2/19	at Loyola (N.O.)	L	76-89	1/6	Pittsburgh	W	100-84
1/12		LOT	74-77		ON RECORD: 22-	4		2/24	Stetson	W	86-77	1/10	at Tampa	L	76-78
1/19	St. Peter's	W	99-75		E HALE, HEAD C			2/28	Florida State	W	112-90	1/12	at Florida State	L	93-122
1/24	Houston	W	71-70			W	136-119	3/5	La Salle	W	108-102	1/13	at Jacksonville	W	72-67
1/29	at Tampa	W	78-76		vs. Duquesne*	W	99-95		n Totals:		2271-2208	1/18	Jacksonville	W	76-75
1/30	at Rollins	W	120-72		vs. Pittsburgh*	W	85-71		ricane Classic			1/26	at Stetson	W	72-67
2/1	at Stetson	L	64-66		at La Salle	L	86-90					1/27	at Florida Southern		94-76
2/2	at Florida Southern		99-83		at Niagra	W	74-67					1/30	Maryland	W	93-73
2/5	Jacksonville	W	112-105		St. John's	L	77-79					2/1	at Dayton	L	60-98
2/9	Louisville	W	112-103		St. Mary's (CA)	W	89-77					2/3	at Tulane	L	88-99
2/12	Rollins	W	114-75		Florida	W	67-58					2/10	Florida A&M	W	108-98
				, .,	· · ·										
							_								

2/13 at Memphis State L	44-67	1/23 at Florida Southern W 103-92	12/9 at WisGreen Bay W 67-63	2/26 at Florida State L 84-108
•	64-106	1/24 at Stetson L 88-116	12/17 Florida L 64-81	2/28 Coppin State W 115-76
2/17 at Loyola (N.O.) L	84-86	1/29 at Tulane L 90-105	12/18 Rider W 81-58	3/5 Notre Dame L 49-65
2/20 Stetson W	88-71	1/31 at Loyola (N.O.) L 84-98	12/21 at UCLA L 64-109	3/7 Brooklyn College W 83-64
	106-93	2/7 Florida A&M W 118-111	12/27 Brown^ L 61-62	Season Totals: 2332-2335
3/1 Florida State W	96-84	2/12 at Centenary L 86-107	12/28 Manhattan W 79-61	* AMI Classic
	58-2419	2/14 at Houston L 98-118	1/2 Fairfield L 47-56	# Palm Beach Hurricane Classic
* Hurricane Classic	00 2117	2/17 La Salle W 103-96	1/4 Hofstra W 70-63	+ Puerto Rico Tournament
Trufficulte clussic		2/21 Stetson L 86-95	1/11 Towson State W 71-66	^ at Meadowlands
1968-69		2/26 Oklahoma City L 90-91	1/18 Arizona LOT 74-81	at Meadowianus
SEASON RECORD: 14-10		2/28 Florida State L 96-112	1/20 Florida State W 83-75	1987-88
RON GODFREY, HEAD COACH		3/4 Jacksonville L 97-108	1/23 Baptist W 71-60	SEASON RECORD: 17-14
	84-111	Season Totals: 2290-2521	1/27 at Florida L 53-75	BILL FOSTER, HEAD COACH
	62-111	* Steel Bowl (Pittsburgh, Pa.)	1/31 at Brooklyn College+W 102-93	11/27 vs. Michigan* L 76-109
12/11 at La Salle W	71-96	^ Hurricane Classic	2/3 at Florida State L 72-90	11/28 vs. Duquesne* W 84-73
12/13 at Alabama L	72-85	Trufficulte clussic	2/8 at Dayton L 68-79	11/29 vs. Alaska-Anchorage*L 77-78
12/20 vs. Yale^ W	72 03 77-71	1970-71	2/12 MD-Eastern Shore W 77-55	12/4 vs. Colgate W 96-68
12/21 vs. Maryland^ W	92-85	SEASON RECORD: 7-19	2/12 Mb-Lastern Shore W 77-33 2/15 New Orleans L 75-85	12/5 vs. South Carolina \(L \) 63-76
12/27 vs. Pittsburgh+ W	72-70	RON GODFREY, HEAD COACH	2/19 at Duke L 82-102	12/17 St. Thomas W 71-47
•	72-70 76-86	12/4 Lehigh W 74-67		12/17 St. Hollids W 71-47 12/19 Texas L 85-86
	70-80 89-84			12/19 Texas L 85-80 12/21 Alabama State W 110-107
			2/26 American W 73-64 3/3 Hartford W 66-62	12/21 Alabama State W 110-107 12/29 vs. American+ W 104-70
•	61-62 81-86	,		12/30 vs. Purdue+ L 82-110
			3/5 at Marquette L 62-84 Season Totals: 2006-2131	
	94-87 79-90	12/19 vs. Oklahoma City*LOT 91-94 12/22 Fordham L 83-85	* AMI Classic	, , , , , , , , , , , , , , , , , , , ,
1/16 Tulane L 1/28 at Florida Southern W	87-83		↑ Orange Bowl Tournament	•
1/29 at Stetson W	67-65 98-90	,	•	1/6 at Duke L 69-107 1/9 Winthrop W 62-60
1/31 Hawaii W		1/2 Oklahoma City W 90-87 1/4 Seton Hall W 89-81	+ West Palm Beach Auditorium	•
	84-82 92-91		1986-87	
				•
2/4 Stetson L	83-87	1/9 at Jacksonville L 82-124	SEASON RECORD: 15-16	1/20 Coppin State W 64-54
2/8 Florida A&M W	94-91	1/11 Lafayette W 78-75 1/16 Tulane W 74-71	BILL FOSTER, HEAD COACH	1/23 South Florida W 80-75
2/15 Loyola (N.O.) W	89-80		11/28 vs. Central Florida* W 64-54 11/29 vs. Penn State* L 61-74	1/27 at Providence W 83-77
2/18 Tampa W	95-79	1/22 at Oklahoma City L 75-88		2/1 Marist\$ WOT 79-76
2/22 Miami (Ohio) W 2/25 Jacksonville W	74-68	1/23 at Creighton L 84-104	12/6 at North Carolina L 77-122	2/4 Monmouth LOT 62-64
	95-86	1/29 at Florida Southern LOT 95-96 1/30 at Stetson L 74-90	12/8 Wisconsin L 54-65	2/6 San Diego State L 49-56
3/1 Florida State LOT	86-89		12/14 Winthrop L 55-63	2/9 at Brigham Young L 86-99 2/15 Florida L 73-83
	35-2048		12/20 Dartmouth L 86-88	
* Sunshine State Classic (Jacksonvill		2/6 Loyola (N.O.) L 88-107	12/22 Duke L 67-74	2/18 Marist L 62-72
^ Marshall Tournament (Huntington	1, VV.Va.)	2/8 Stetson L 76-91	12/29 vs. Yale# WOT 78-75	2/22 at VCU W 96-93
+ Hurricane Classic		2/11 at George WashingtonL 81-83	12/30 vs. Stanford# W 71-58	2/27 DePaul L 82-101
1000 70		2/13 at American L 82-93	1/3 Wisconsin-Green Bay L 45-62	3/1 at South Florida W 92-71 3/5 Central Florida W 100-80
1969-70 SEASON RECORD: 9-17		2/20 Houston L 93-99 2/23 Marshall W 89-88	1/5 St. Francis (Pa.) L 85-82 1/8 vs. PR-Bayamon+ W 74-54	
			,	,
RON GODFREY, HEAD COACH	01 06			
12/1 Oregon State L	81-86	3/2 Jacksonville L 75-94	1/10 vs. Radford+ W 66-62	
12/3 Biscayne W	62-60	Season Totals: 2143-2373	1/14 MD-Eastern Shore W 88-66	* Great Alaska Shootout
12/5 vs. Pittsburgh* W	85-67	* Husker Classic (Lincoln, Neb.)	1/17 at Kansas L 47-82	(Anchorage, Alaska)
12/6 vs. Duquesne* L	88-94	1071 05	1/20 Providence L 88-92	↑ City of Miami Classic
	69-127	1971-85	1/24 Marquette WOT 91-89	+ Eastern Airlines Palm Beach Classic
12/13 at Pepperdine LOT	90-93	UM DID NOT HAVE A TEAM	1/29 at New Mexico L 78-87	\$ at Madison Square Garden
12/19 at St. Mary's (CA) W	91-84	4007.04	1/31 at San Diego StateWOT 83-82	
12/29 vs. Seton Hall \\	69-76	1985-86	2/4 Florida State W 63-57	
12/30 vs. Ohio University \ L	74-99	SEASON RECORD: 14-14	2/7 Navy W 62-78	
1/3 Bucknell W	93-88	BILL FOSTER, HEAD COACH	2/10 at Farleigh Dickinson L 70-73	
	105-95	11/22 The Citadel W 85-77	2/14 Dayton L 78-92	
	63-114	11/29 Georgia State* W 82-77	2/16 Armstrong State W 97-47	
	87-121	11/30 Georgia* W 81-78	2/18 Florida International W 102-81	
1/15 Centenary W	94-78	12/7 at Wisconsin L 66-88	2/21 at Florida L 60-99	

	1/31 at DePaul L	48-76	11/30	Eastern Kentucky#	L	61-66	2/13	at Connecticut*	L	72/88
1988-89	2/3 Mercer W	53-47	12/1	Tennessee#	W	72-60	2/16	at Providence*	L	60-75
SEASON RECORD: 19-12	2/5 at North Carolina L	74-87	12/6	Howard	L	55-64	2/20	St. John's*	W	82-77
BILL FOSTER, HEAD COACH	2/10 at Davidson W	72-64	12/20	Southern Methodist	: L	60-69	2/23	Seton Hall*	L	73-85
11/25 Md. Eastern Shore W 108-80	2/12 DePaul L	49-66	12/23	at Arizona State	L	57-62	2/27	at Boston College*	L	58-70
11/28 Oral Roberts W 108-103	2/15 Central Conn. St. W	62-40		Marshall+	W	70-55	3/3	at Georgetown*	L	64-82
12/1 UCLA L 66-91	2/17 at Florida St. L	73-92		George Washington	+L	64-78	3/6	Villanova*	W	77-76
12/5 Bethune-Cookman W 88-72	2/19 Florida W	62-59	1/2	at Connecticut*	L	62-85	3/11	Georgetown^	L	40-67
12/10 Duke L 102-117		67-101	1/4	at St. John's*	L	69-83		n Totals:	192	29-2004
12/16 Long Island W 102-66	2/24 South Florida W	81-73	1/7	at Seton Hall*	L	52-64	_	East Game		
12/19 at Florida L 81-101	2/27 Hartford L	58-62	1/11	at Syracuse*	L	57-73	^ Big	East Tournament (Ne	w Yorl	(, N.Y.)
12/23 St. Louis* L 71-86	3/3 Tulane W	93-60	1/14	St. John's*	W	45-42				
12/24 Eastern Illinois* W 83-68	3/6 Florida International W	83-55	1/18	Connecticut*	L	58-77	1993-			
12/25 Old Dominion* W 77-76		14-2132	1/21	Boston College*	L	50-51		ON RECORD: 7-20		
12/28 Pennsylvania+ W 102-69	* Eastern Airlines Palm Beach Cla	SSIC	1/25	at Georgetown*	L	40-60		BIG EAST)		
12/30 Wichita State+ W 81-59	1000 01		1/29	at Pittsburgh*	L	52-82		ARD HAMILTON, H		
1/3 at Rutgers WOT 99-94	1990-91		2/1	at Davidson	L	62-66		Florida Atlantic	W	85-53
1/7 at Georgetown L 79-112	SEASON RECORD: 9-19	04611	2/4	Pittsburgh*	L	55-77	12/1	UNC Asheville	W	82-60
1/9 VCU L 77-87	LEONARD HAMILTON, HEAD CO		2/12	Providence*	L	51-73		Florida A&M	W	91-47
1/12 Kansas W 87-86	11/23 George Mason L	91-97	2/15	Georgetown*	L	58-75	12/7	Georgetown*	L	47-61
1/16 at Stanford L 59-93 1/24 Providence L 91-106	11/27 at Penn State L 12/1 at Southern Cal L	67-93	2/18	at Villanova*	L	50-74		Bethune-Cookman	W	82-54
., =		71-92	2/22	at Boston College*	L	49-55		Sam Houston State		73-58
1/28 Marquette W 106-90	12/5 at South Florida L	71-79	2/25	Villanova*	L	50-61		at Buffalo	W	63-57
2/1 New Mexico L 93-110	12/14 Georgia L	60-78		Syracuse*	L	63-68		at Syracuse*	L	52-81
2/4 Brigham Young W 107-86	12/17 Dartmouth W 12/19 at SMU L20T	72-60	3/2	Florida Internationa		68-63		Wagner	L	55-57
2/6 South Florida W20T 106-104		88-93	3/4		LOT	82-90	1/4	at Florida Atlantic	W	79-62
2/8 Tennessee Tech W 111-101 2/11 at DePaul L 79-87		99-101 74-67	3/7	at Providence*	L W	57-62 83-71	1/8	at Providence*	L	59-81 55-83
			3/12	Pittsburgh^	VV I	64-77	1/12	at Pittsburgh*	L	33-63 49-69
		60-62	3/13	Georgetown ^ n Totals:	-		1/15	at Boston College* St. John's*	L	49-69 63-75
	1/3 at St. Joseph's (Pa.) L 1/5 at West Virginia L	79-92		ast Game	194	1-2160	1/22	Seton Hall*	L L	65-75 48-77
		67-71 99-67	_	Juan Shootout					L	40-77 40-77
• • • • • • • • • • • • • • • • • • • •	1/9 Lehigh W 1/12 Notre Dame L			n Beach Classic			1/29 2/1	at Georgetown* Pittsburgh*	L	71-80
2/27 Davidson W 90-78 3/2 Savannah State W 107-98	1/12 Notice Daine L 1/14 Lafayette L	52-60 57-73		East Tournament (No	wy Vork	N V)	2/1	at Connecticut*	L	71-60 57-73
3/6 Florida International W 89-82	1/16 at Kansas L	60-73	/ bly	Last Iouinament (No	W IUIK	, IV. I. <i>)</i>	2/3	at St. John's*	L	63-78
Season Totals: 2809-2778	1/21 at Memphis State L	72-80	1992-	03				Villanova*	L	58-77
* Chaminade Classic	1/25 Penn State L	57-69)N RECORD: 10-17				Boston College*	L	63-79
+ Eastern Airlines Palm Beach Classic	1/28 at Wake Forest L	66-72		BIG EAST)			l	at Seton Hall*	L	63-85
^ at West Palm Beach Auditorium	1/31 Northeastern W	79-63		ARD HAMILTON, H	FAD ((АСН	2/13	Connecticut*	L	49-74
at west i ann beach / autonam	2/2 Davidson W	79-67		Florida Internationa		64-72	2/26	Providence*	Ĺ	60-88
1989-90	2/6 St. Joseph's (Pa.) W	87-64		Southwest Texas St.		57-60	3/1	Syracuse*	Ĺ	69-71
SEASON RECORD: 13-15	2/9 VCU W	73-58		at Seton Hall*	Ĺ	56-65	3/5	at Villanova*	Ĺ	63-83
BILL FOSTER, HEAD COACH	2/11 Memphis State LOT	82-83	12/11		Ĺ	81-64		Seton Hall^	Ĺ	51-69
11/27 Md. Baltimore Co. W 91-74	2/23 DePaul L	53-66		Florida Atlantic	W	84-61		Totals:	_	0-1909
12/1 Baptist W 77-67	2/25 South Florida W	67-58		at Georgia	Ĺ	67-69		East Game	102	0 1707
12/6 Dayton W 87-82	3/4 Florida International W	87-65		Southern California	Ĺ	66-86	_	East Tournament (Ne	w Yorl	(, N.Y.)
12/16 Alabama State L 81-98	3/6 at DePaul L	58-75		UNC Wilmington	Ĺ	73-88	2.9			.,,
12/19 at Arizona L 53-83		27-2078	1/2	Georgetown*	W	80-69	1994-	95		
12/27 Lehigh* L 59-83	* Eastern Airlines Palm Beach Cla			at Pittsburgh*	Ĺ	78-85		ON RECORD: 15-13		
12/29 Boston College* L 60-69				at Syracuse*	Ĺ	81-89		IG EAST)		
1/1 at George Mason WOT 101-91	1991-92			at St. John's*	Ĺ	74-78	NIT	- •		
1/6 at South Florida L 77-93	SEASON RECORD: 8-24		1/19	Providence*	Ĺ	75-66		ARD HAMILTON, H	EAD C	DACH
1/10 Kansas L 73-100	(1-17 BIG EAST)		1/23	Pittsburgh*	Ĺ	84-86		Northeastern Illinois		66-48
1/12 Brooklyn College W 94-61	INAUGURAL BIG EAST SEASON	ı	1/26	Connecticut*	W	80-65		Florida Atlantic	W	76-59
1/15 at Washington L 67-83	LEONARD HAMILTON, HEAD CO			at Villanova*	L	69-82		Robert Morris	W	66-51
1/18 Florida State W20T 101-97	11/23 Barry L	91-97	2/4	Bethune-Cookman	W	78-54		Syracuse*	Ĺ	65-83
1/20 Arizona State L 58-62	11/25 Florida Atlantic W	83-53	2/6	Syracuse*	W	81-74		Florida A&M	W	67-53
1/27 at Notre Dame L 60-107	11/29 Maine# W	62-57	2/10	Boston College*	W	75-71		at Clemson	L	55-75

12/28	UNLV+	L	55-56	3/7 vs. Georgetown^ L 62-92 12/22 at Memphis W 65-57 3/12 vs. Lafayette#	W	75-54
	Fordham	W	55-43	Season Totals: 1883–1873 12/27 vs. Georgia Tech+ L 61-69 3/14 vs. Purdue#	i	63-73
1/2	at Seton Hall*	Ľ	54-72	* Big East Game 12/31 at Seton Hall* W 78-65 Season Totals:	·	178-1950
1/7	at Georgetown*		64-71	+ Orange Bowl Classic 1/3 at Pittsburgh* W 73-65 * Big East Game	_	170 1750
1/11	at St. John's*	W	82-79	A Big East Tournament (New York, N.Y.) 1/6 Connecticut* W 76-67 + Orange Bowl Classic		
1/18	at Providence*	W	81-75	1/10 at West Virginia* L 84-98 A BIG East Tournament	Ίλονν Vc	rk NV)
1/10	Boston College*		69-68	1996-97 1/13 at St. John's* L 64-73 # NCAA Tournament (Bo		
1/25	Villanova*	L VV	62-92	SEASON RECORD: 16-13 1/18 at Syracuse* L 67-85	ston, w	ass.)
1/23	at Syracuse*	Ĺ	51-76	(9-9 BIG EAST) 1/22 Villanova* W 78-63 1999-00		
1/31	at Connecticut*	Ĺ	57-82	NIT 1/28 at Boston College* W 67-57 SEASON RECORD: 23-1	1	
2/4	Georgetown*	W	67-61	LEONARD HAMILTON, HEAD COACH 1/31 at Villanova* L 75-78 (13-3 BIG EAST)	1	
2/7	at Villanova*	L VV	63-73	11/22 Buffalo W 78-61 2/4 Providence* W 64-54 BIG EAST REGULAR SE	VCUN	
2/1	Providence*	W	69-63	11/24 Florida Atlantic W 83-74 2/10 Syracuse* L 63-72 CO-CHAMPIONS	AJUN	
2/13	St. John's*	W	71-69	11/29 at UNLV L 43-55 2/14 Notre Dame* W 66-57 NCAA SWEET SIXTEEN		
	at Pittsburgh*	Ľ	61-67	12/3 St. John's* L 57-61 2/18 at Providence* L 57-59 LEONARD HAMILTON,		CUVCH
2/10	Seton Hall*	W	61-57	12/7 Syracuse* W 67-63 2/22 at Notre Dame* W 65-59 11/19 at Central Florida	W	81-54
2/25	at Boston Colleg		77-71	12/13 Hartford W 74-58 2/24 Seton Hall* L 71-76 11/23 Monmouth	W	67-46
2/23	Pittsburgh*	WOT	77-71 76-68	12/18 Jacksonville W 74-58 2/24 Seton Hall L 71-76 11/25 Molinioutil 12/18 Jacksonville W 74-57 2/28 West Virginia* W 70-66 11/30 Bethune-Cookma		102-75
3/2	at Florida Atlant		80-70		II W	72-82
			67-75			65-75
3/4	Connecticut*	. L			L W	97-61
	vs. Georgetown		58-69			78-68
	at Penn State#	L 10	56-62	1/2 at Boston College* W 65-62 * Big East Game 12/18 vs. North Carolina		
	n Totals:	10	31-1888	1/4 at Georgetown* W 69-67 + Orange Bowl Classic 12/20 vs. LaLafayette/		60-66 68-64
-	East Game			1/8 at Pittsburgh* L 72-76 ^ Big East Tournament (New York, N.Y.) 12/21 vs. Detroit Mercy		
	nge Bowl Classic	(Now Vo	L NV)	1/11 at Villanova* W 61-59 # NCAA Tournament (Atlanta, Ga.) 12/22 vs. Illinois State^ 1/15 Providence* W 71-69 # NCAA Tournament (Atlanta, Ga.) 12/27 Florida Atlantic	L W	78-87 89-52
-	East Tournament onal Invitation To				W	80-66
# IVali	onai mvitation io	umamen	ι	1/18 Georgetown* WOT 68-65 1998-99 12/29 Quinnipiac 1/22 Connecticut* W 69-46 SEASON RECORD: 23-7 1/5 West Virginia*	W	66-58
1995-	.06			2/2 at Rutgers* L 59-60 (15-3 BIG EAST) 1/8 Syracuse*	L vv	55-67
	ON RECORD: 15-	.12		2/5 Pittsburgh* W 78-63 NCAA TOURNAMENT 1/11 at Seton Hall*	W	71-64
	BIG EAST)	13		2/8 Rutgers* W 53-50 LEONARD HAMILTON, HEAD COACH 1/15 at Georgetown*	L vv	61-65
	ARD HAMILTON	HEAD	UVCH	2/10 at Seton Hall* W 61-51 11/13 at Florida Atlantic W 97-73 1/17 at Villanova*	W	67-66
	Northeastern Illi	•	81-58	2/15 at Connecticut* L 52-72 11/23 at UNC Charlotte L 59-66 1/22 Boston College*	W	62-54
	at Florida Atlant		76-56	2/19 Boston College* L 57-59 11/27 Northern Iowa W 78-69 1/25 at Notre Dame*	W	63-49
	Seton Hall*	W	80-70	2/22 at St. John's* L 73-77 12/5 at Kentucky L 65-74 1/29 Kentucky	L	57-60
	Villanova*	Ľ	68-70	2/25 at Notre Dame* L 60-69 12/8 Boston College* W 77-64 2/1 Pittsburgh*	W	64-60
	Florida A&M	W	77-53	3/1 West Virginia* L 54-82 12/11 Central Florida W 66-56 2/5 at Rutgers*	W	58-52
	Winthrop	W	81-56	3/5 vs. St. John's \ WOT 76-68 12/18 at Georgia State \ W 76-55 2/7 Georgetown*	W	77-55
	Florida Atlantic	W	61-51	3/6 vs. Georgetown^ L 59-63 12/22 Memphis W 80-64 2/16 Providence*	Ľ	45-47
	Clemson	LOT	52-66	3/13 vs. Michigan# L 63-76 12/27 vs. Ohio State+ W 72-64 2/19 at Connecticut*	W	63-57
	vs. Tennessee+	L	54-56	Season Totals: 1105-1126 12/30 at Georgetown* W 64-63 2/22 at West Virginia*	W	68-50
	Columbia	W	69-62	* Big East Game	W	55-52
1/3	Syracuse*	W	75-66	+ Orange Bowl Classic 1/9 Notre Dame* L 68-71 2/29 at Pittsburgh*	W	74-66
1/6	at Connecticut*	Ĺ	52-73	^ Big East Tournament (New York, N.Y.) 1/13 at Rutgers* W 74-62 3/5 St. John's*	W	74-70
1/10	at Seton Hall*	Ĺ	63-66	# National Invitational Tournament 1/16 at West Virginia* W 64-55 3/9 vs. Notre Dame\$	W	61-58
1/13	at Georgetown*		67-72	1/20 Connecticut* L 68-70 3/10 vs. St. John's\$	Ĺ	57-58
1/20	Pittsburgh*	W	66-57	1997-98	W	75-71
1/23	Notre Dame*	W	72-64	SEASON RECORD: 18-10 1/27 Seton Hall* W 77-71 3/19 vs. Ohio State#1	W	75-62
1/27	at Villanova*	Ĺ	62-90	(11-7 BIG EAST) 1/30 at Pittsburgh* L 54-60 3/24 vs. Tulsa#2	Ĺ	71-80
2/1	at Syracuse*	Ĺ	51-72	NCAA TOURNAMENT 2/3 at St. John's* W 73-70 Season Totals:	2	346-2127
2/6	West Virginia*	W	68-65	LEONARD HAMILTON, HEAD COACH 2/6 Georgetown* W 71-58 * Big East Game	_	
2/10	Boston College*		58-62	11/14 at Southern Illinois W 73-61 2/8 at Syracuse* W 76-63 + Orange Bowl Classic		
2/14	at Providence*	Ĺ	54-77	11/16 Florida Atlantic W 69-47 2/13 at Providence* W 69-65 ^ San Juan Shootout		
2/17	at West Virginia*		69-72	11/21 Charlotte W 89-72 2/16 Villanova* W 103-82 \$ BIG East Tournament (New Yo	rk, N.Y.)
2/20	St. John's*	W20T	96-91	11/24 Eastern Kentucky W 86-64 2/20 at Connecticut* W 73-71 # NCAA Tournament		,,
2/25	at Rutgers*	L	55-71	11/29 at Jacksonville W 74-70 2/23 Pittsburgh* W 85-52 (1Nashville, Tenn., 2Aust	in. Texa	s)
2/28	at Notre Dame*	W	71-59	12/2 Rutgers* W 63-55 2/27 Rutgers* W 68-63	, тели	-/
3/2	Providence*	W	66-59	12/6 Georgetown* W 66-56 3/4 vs. Georgetown^ W 65-54		
3/6	vs. Rutgers^	W	77-67	12/12 Georgia State W 80-64 3/5 vs. St. John's ^ L 59-62		
•	,		-			

2000-01	1/2 at Georgetown* W 79-71	Season Totals: 1956-1924	12/12 Massachusetts W 80-53
SEASON RECORD: 16-13	1/5 at Connecticut* L 75-76	* Big East Game	12/18 Stetson W 81-50
(8-8 BIG EAST)	1/8 at St. John's* L 60-71	+ Orange Bowl Classic	12/23 Tennessee Tech W 69-57
NIT	1/12 at Virginia Tech* W 77-68	↑ Big East Championship (New York, N.Y.)	12/30 Appalachian State W 80-63
Perry Clark, Head Coach	1/15 Pittsburgh* W20T 76-69	\$ First game at BankUnited Center	1/2 Norfolk State W 76-58
11/18 at Florida Atlantic W 76-59	1/19 Providence* WOT 102-96	7 inst game at bankomtea center	1/6 at Georgia Tech* L 69-80
11/25 Northeastern W 92-86	1/24 Villanova* W 76-58	2003-04	1/9 NC State* W 67-66
11/28 at Charlotte L 63-95	1/29 Boston College* L 65-70	SEASON RECORD: 14-16	1/12 at Virginia* W 91-80
12/4 at North Carolina L 45-67	2/2 Connecticut* W 68-66	(4-12 BIG EAST)	1/15 Florida State* W 64-63
12/9 Central Florida W 83-72	2/5 at Villanova* W 65-56	PERRY CLARK, HEAD COACH	1/19 Duke* L 83-92
12/16 vs. Nebraska+ L 64-72	2/10 at Boston College* L 63-76	11/21 Lubbock Christian \ W 86-66	1/22 at North Carolina* L 67-87
12/18 Eastern Illinois W 83-73	2/10 at boston conege 2 03 70 2/13 St. John's* W 79-56	11/23 Louisiana-Monroe^ W 78-60	1/26 Clemson* W 69-65
12/10 Ediscin minors W 63-73	2/17 at Rutgers* L 61-64	11/25 vs. Rhode Island \(^\) L 53-54	1/29 at Wake Forest* L 82-94
12/27 Lehigh W 71-52	2/23 Notre Dame* L 77-90	11/26 vs. Bradley^^ L 82-83	2/2 Virginia Tech* L 63-73
12/29 Tennessee-Martin W 70-54	2/26 at Providence* W 81-65	12/2 Stetson W 91-70	2/5 Maryland* WOT 75-73
1/3 at Pittsburgh* L 51-62	3/2 Virginia Tech* W 83-77	12/6 Florida International W 89-72	2/12 at Clemson* W 83-77
1/7 Boston College* L 72-73	3/7 vs. Georgetown \ \ \ \ \ \ \ \ \ \ \ \ \ \ \ \ \ \ \	12/9 UMBC W 61-52	2/15 Wake Forest* L 63-68
1/10 at Virginia Tech* L 74-85	3/8 vs. Pittsburgh^ L 71-76	12/14 Florida State L 58-67	2/19 at Virginia Tech* L 58-71
1/13 at Boston College* L 73-82	3/14 vs. Missouri# L 80-93	12/20 vs. Temple+ W 72-66	2/22 at Florida State* W 65-49
1/16 at Providence* W 78-64	Season Totals: 2395-2156	12/22 North Carolina A&T W 81-62	2/26 Georgia Tech* L 72-76
1/20 Connecticut* W 77-74	* Big East Game	12/27 Florida Atlantic W 76-51	3/3 at Duke* L 59-83
1/22 at St. John's* LOT 63-67	! Virgin Islands Paradise Jam	12/30 IPFW W 75-52	3/10 vs. Virginia \ L 65-66
1/28 Providence* L 70-80	+ Orange Bowl Classic	1/3 Savannah State W 105-65	3/15 at South Carolina# L 67-69
2/1 Seton Hall* W 72-66	↑ Big East Championship (New York, N.Y.)	1/7 at North Carolina L 64-89	Season Totals: 2071-2020
2/6 Virginia Tech* W 86-61	# NCAA Tournament (Albuquerque, N.M.)	1/10 Pittsburgh* L20T 84-80	* ACC Game
2/10 St. John's* L20T 79-85	" New Tournament (Albaquerque, N.M.)	1/14 at St. John's* W 70-64	+ Orange Bowl Basketball Classic
2/13 at Syracuse* W 68-57	2002-03	1/17 at Virginia Tech* W 65-59	^ ACC Tournament (Washington, D.C.)
2/17 at Villanova* W 80-62	SEASON RECORD: 11-17	1/21 Rutgers* W 73-63	# National Invitation Tournament
2/24 at Connecticut* L 53-60	(4-12 BIG EAST)	1/25 Villanova* L 69-76	" National Invitation rounding
2/28 West Virginia* W 73-66	PERRY CLARK, HEAD COACH	1/28 at Notre Dame* L 62-72	2005-06
3/3 Villanova* W 65-53	11/23 New Hampshire W 93-58	1/31 Georgetown* LOT 80-87	RECORD: 18-16
3/7 vs. Pittsburgh^ L 69-78	11/26 Texas A&M W 78-72	2/4 at Rutgers* LOT 70-72	(7-9 ACC)
3/14 vs. Auburn# L 58-60	11/30 Savannah State W 91-57	2/7 at Georgetown* L 64-80	NIT
Season Totals: 2039-1963	12/3 at Florida Atlantic LOT 73-74	2/11 Boston College* LOT 72-74	FRANK HAITH, HEAD COACH
* Big East Game	12/8 at Florida State L 55-72	2/14 Syracuse* L 74-91	11/13 vs. Texas-Arlington! W 76-65
+ Orange Bowl Classic	12/15 at Charlotte L 64-69	2/18 at Connecticut* L 63-76	11/14 vs. Air Force! L 53-57
^ Big East Championship (New York,	12/18 Arkansas-Pine Bluff W 79-42	2/21 at Providence* L 57-70	11/15 vs. WiscGreen Bay! W 80-54
N.Y.)	12/21 vs. Florida+ L20T 93-94	2/24 Seton Hall* L 66-76	11/19 Morgan State W 83-51
# National Invitation Tournament	12/27 at Central Florida W 62-51	3/2 at Villanova* W 59-56	11/22 North Carolina A&T W 87-62
" National Invitation fournament	12/30 Lehigh W 68-62	3/6 West Virginia* L 53-58	11/27 at Temple L 56-73
2001-02	1/4 North Carolina\$ WOT 64-61	Season Totals: 2148-2067	11/29 at Michigan\$ L 53-74
SEASON RECORD: 24-8	1/7 at West Virginia* L 63-68	* Big East Game	12/03 Birmingham-SouthernW 82-55
(10-6 BIG EAST)	1/11 at Connecticut* LOT 80-83	^ Las Vegas Tournament (Coral Gables, Fla.)	12/10 Wofford W 71-40
NCAA TOURNAMENT	1/18 at Seton Hall* L 53-76	^^ Las Vegas Tournament (Las Vegas, Nev.)	12/18 at NC State* L 69-81
PERRY CLARK, HEAD COACH	1/20 Connecticut* W 77-76	+ Orange Bowl Classic	12/22 Florida L 67-77
11/18 vs. Eastern Michigan!W 93-56	1/26 Syracuse* L 49-54		12/27 Stetson W 65-56
11/19 vs. UAB! W 81-79	1/29 Providence* W 60-57	2004-05	12/31 vs. Louisville+ L 43-58
11/20 vs. Clemson! W 67-65	2/2 at St. John's* L 74-77	RECORD: 16-13	01/02 Sacred Heart W 63-57
11/24 Lafayette W 79-69	2/8 Villanova* LOT 67-72	(7-9 ACC)	01/07 Maryland* W 84-70
11/26 Florida Atlantic W 74-48	2/11 Virginia Tech* W 85-65	INAUGURAL ACC SEASON	01/14 at North Carolina* W 81-70
11/29 Howard W 87-71	2/15 at Boston College* L 65-76	NIT	01/18 Clemson* W 62-38
12/3 Florida International W 77-59	2/18 at Providence* L 63-73	Frank Haith, Head Coach	01/21 Boston College* L 61-65
12/8 at Texas A&M W 64-55	2/22 Georgetown* L 72-74	11/20 Wofford W 67-64	01/24 at Virginia* L 51-71
12/15 vs. Indiana+ W 58-53	2/25 at Villanova* L 56-75	11/23 South Carolina State L 50-60	01/29 at Florida State* WOT 84-78
12/18 Florida A&M W 90-62	3/1 Boston College* L 68-72	11/27 vs. Xavier+ LOT 70-83	01/31 Wake Forest* W 78-69
	3/5 at Virginia Tech* W 79-71	11/29 Florida Atlantic W 84-68	02/04 at Georgia Tech* W 70-53
12/22 Charlotte W 64-56	1 3/3 at viiulilia ietii VV / 7-/ i	T 11/22 HUHUA AHAHUC W 04-00	1 UZ/U4 al UCUIUIA ICLII VV /U-))
12/22 Charlotte W 64-56 12/27 at Louisiana State W 68-61			_
12/22 Charlotte W 64-56 12/27 at Louisiana State W 68-61 12/30 St. Francis (Pa.) W 71-48	3/8 St. John's* L 73-76 3/12 vs. Seton Hall \(\) L 52-67		02/04 at deorgia lecti W 70-33 02/08 NC State* L20T 77-86 02/12 North Carolina* L 70-80

,—————————————————————————————————————			
02/16 at Boston College* L 54-65	2007-08	12/14 Robert Morris W 70-62	2/17 Duke* L 74-81
02/19 at Duke* L 71-92	RECORD: 23-11	12/21 Clemson* L 72-91	2/23 Virginia* W 74-62
02/22 Virginia Tech* W 70-59	(8-8 ACC)	12/27 at St. John's W 70-56	2/27 NC State* L 66-71
03/01 at Maryland* L 61-65	NCAA TOURNAMENT	12/31 North Florida W 94-41	3/2 at North Carolina* L 62-69
03/05 Florida State* L 64-67	FRANK HAITH, HEAD COACH	1/3 NC Central W 76-42	3/6 Florida State* L 60-61
03/09 vs. Clemson^ W 66-63	11/9 Florida Southern W 104-61	1/5 Florida Atlantic W 85-69	3/11 vs. Wake Forest% W 83-62
03/10 vs. Duke^ L 76-80	11/15 vs. Marist! W 85-61	1/10 at Boston College* W 77-71	3/12 vs. Virginia Tech% W 70-65
03/15 Oklahoma State# W 62-59	11/16 vs. VCU! W 69-63	1/14 Maryland* W 62-60	3/13 vs. Duke% L 74-77
03/20 at Creighton# W 53-52	11/18 vs. Providence! W 64-58	1/17 at North Carolina* L 65-82	Season Totals: 2390-2136
03/22 at Michigan# L 65-71	11/24 Morgan State W 55-51	1/21 Florida State* W 75-69	* ACC Game
Season Totals: 2308-2213	11/28 Alabama State W 83-74	1/25 Virginia Tech* LOT 83-88	! Charleston Classic (Charleston, S.C.)
* ACC Game	12/2 St. John's W 66-47	1/27 at NC State* LOT 81-84	\$ Big Ten/ACC Challenge
! BCA Classic (Seattle, Wash.)	12/8 at Fla. International W 67-53	1/31 at Maryland* L 68-73	^ Orange Bowl Classic (Sunrise, Fla.)
\$ ACC/Big Ten Challenge	12/13 at Mississippi State W 64-58	2/4 Wake Forest* W 79-52	% ACC Tournament (Greensboro, N.C.)
+ Orange Bowl Basketball Classic	12/17 Stetson W 89-53	2/7 at Duke* LOT 75-78	
^ ACC Tournament (Greensboro, N.C.)	12/20 North Florida W 85-63	2/15 North Carolina* L 65-69	2010-11
# National Invitational Tournament	12/23 North Carolina A&T W 95-64	2/18 at Florida State* L 67-80	RECORD: 21-15
	12/29 vs. Winthrop+ L 70-76	2/21 Boston College* W 69-58	(6-10 ACC)
2006-07	1/2 Penn W 88-62	2/26 at Virginia* W 62-55	NIT
RECORD: 12-20	1/12 Georgia Tech* W 78-68	3/4 at Georgia Tech* L 68-78	FRANK HAITH, HEAD COACH
(4-12 ACC)	1/15 at Boston College* L 66-76	3/7 NC State* W 72-64	11/12 Jacksonville W 89-77
FRANK HAITH, HEAD COACH	1/19 at NC State* LOT 77-79	3/12 vs. Virginia Tech \ L 47-65	11/15 at Memphis L 68-72
11/11 Florida International W 73-50 11/14 Alcorn State W 96-57	1/23 North Carolina* L 82-98 1/27 Clemson* W 75-72	3/18 at Providence# W 78-66 3/20 at Florida# L 60-74	11/19 N.C. Central W 88-65 11/21 at Rutgers L 45-61
			11/21 at Rutgers L 45-61 11/24 McNeese State W 79-59
• • • • • • • • • • • • • • • • • • • •		Season Totals: 2325-2123 * ACC Game	
11/18 vs. Buffalo! L 57-60 11/19 vs. Cleveland State! L 67-78	2/2 at Duke* L 73-88 2/6 Florida State* L 55-62	! Paradise Jam (U.S. Virgin Islands)	11/27 at Florida Gulf Coast W 87-75 11/30 Ole Miss W 86-73
11/25 Lafayette W 98-66	2/9 at Virginia Tech* W 74-71	\$ ACC/Big Ten Challenge	12/4 West Virginia W 79-76
11/28 at Northwestern# L 59-61	2/17 at Georgia Tech* W 64-63	^ ACC Tournament (Atlanta, Ga.)	12/12 Stetson! W 68-54
12/03 Georgia Tech* W 90-82	2/17 at deorgia fecti W 04-05 2/20 Duke* W 96-95	# National Invitation Tournament	12/12 Stetson: W 08-54 12/18 vs. UCF^ L 78-84
12/09 Lehigh W 79-58	2/23 Maryland* W 78-63	" National Invitation fournament	12/21 vs. Oral Roberts! W 69-56
12/11 Mississippi State L 52-70	2/27 at Clemson* L 69-79	2009-10	12/22 vs. Rice! W 73-67
12/16 Stetson W 89-64	3/1 Virginia* W 95-93	RECORD: 20-13	12/23 vs. Akron! W 69-61
12/20 Binghamton L 74-79	3/5 Boston College* W 74-61	(4-12 ACC)	12/30 Pepperdine W 94-59
12/23 at Louisville L 59-82	3/8 at Florida State* LOT 72-75	FRANK HAITH, HEAD COACH	1/2 at Duke* L 63-74
12/30 vs. Nebraska+ L 67-82	3/13 vs. NC State^ W 63-50	11/14 NC Central W 83-53	1/8 at Clemson* L 72-79
1/2 at Massachusetts W 72-71	3/14 vs. Virginia Tech∧ L 49-63	11/16 Nova Southeastern W 108-58	1/15 Boston College* W 72-71
1/6 Wake Forest* L 58-59	3/21 vs. St. Mary's (Calif.)#W 78-64	11/19 vs. Tulane! W 74-54	1/19 Florida State* L 53-55
1/10 at Maryland* W 63-58	3/23 vs. Texas# L 72-75	11/20 vs. UNC Wilmington! W 67-60	1/23 at NC State* L 70-72
1/14 Duke* L 63-85	Season Totals: 2542-2309	11/22 vs. South Carolina! W 85-70	1/26 North Carolina* L 71-74
1/16 at Boston College* L 63-82	* ACC Game	11/25 Florida Gulf Coast W 77-58	1/30 at Virginia Tech* L 68-72
1/20 at Florida State* L 67-86	! Puerto Rico Tip-Off Classic (San Juan,	11/28 USC Upstate W 70-41	2/3 Georgia Tech* W 59-57
1/23 Virginia Tech* L 85-92	P.R.)	12/2 Minnesota\$ W 63-58	2/5 Virginia* WOT 70-68
1/31 at North Carolina* L 64-105	+ Orange Bowl Basketball Classic	12/6 at Boston College* L 60-61	2/9 at Wake Forest* W 74-73
2/3 at Virginia* L 70-81	^ ACC Tournament (Charlotte, N.C.)	12/12 South Carolina State W 91-54	2/13 Duke* L 71-81
2/7 Boston College* L 68-75	# NCAA Tournament (Little Rock, Ark.)	12/16 at Stetson W 69-49	2/15 at UNC Greensboro W 78-58
2/10 NC State* W 80-65		12/19 vs. Florida Atlantic^ W 87-69	2/20 Clemson* L 59-63
2/17 at Wake Forest* L 69-74	2008-09	12/21 North Carolina A&T W 80-59	2/23 at Boston College* W 73-64
2/21 Virginia* W 68-60	RECORD: 19-13	12/30 Bethune-Cookman W 73-55	2/26 at Florida State* L 59-65
2/24 at Virginia Tech* L 57-73	(7-9 ACC)	1/3 at Pepperdine W 86-63	3/2 Maryland* W 80-66
2/28 at Clemson* LOT 70-74	NIT	1/9 Wake Forest* W 67-66	3/6 at Georgia Tech* L 57-66
3/3 Florida State* LOT 90-98	FRANK HAITH, HEAD COACH	1/13 at Virginia Tech* L 66-81	3/10 vs. Virginia% W0T 69-62
3/8 vs. Maryland \ W 67-62	11/15 Florida Southern W 96-60	1/16 at Virginia* L 57-75	3/11 vs. North Carolina% L 59-61
3/9 vs. Boston College \ LOT 71-74	11/21 vs. Southern Miss! W 70-60	1/19 Boston College* L 75-79	3/16 Florida Atlantic# W 85-62
Season Totals: 2279-2332	11/23 vs. UConn! L 63-76	1/26 at Maryland* L 59-81	3/21 Missouri State# W 81-72
* ACC Game	11/24 vs. San Diego! W 80-45	1/31 Virginia Tech* W 82-75	* ACC Game
! American Youth Classic (Evansville, III.)	11/29 Stetson W 79-65	2/2 at Wake Forest* L 53-62	! Las Vegas Holiday Hoops Classic
# ACC/Big Ten Challenge	12/2 Ohio State\$ L 68-73	2/6 at Florida State* L 65-71	% ACC Tournament (Atlanta, Ga.)
+ Orange Bowl Classic (Miami, Fla.)	12/6 at Kentucky W 73-67	2/10 Georgia Tech* W 64-62	# National Invitation Tournament
^ ACC Tournament (Tampa, Fla.) 4	12/12 Fla. International W 76-50	2/13 at Clemson* L 66-74	
•			

www.HurricaneSports.com | @CanesHoops | MiamiBasketball

