



Redeem Process Instruction



TRUE GAMING

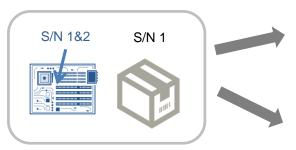


Redeem Process

Redeem Process

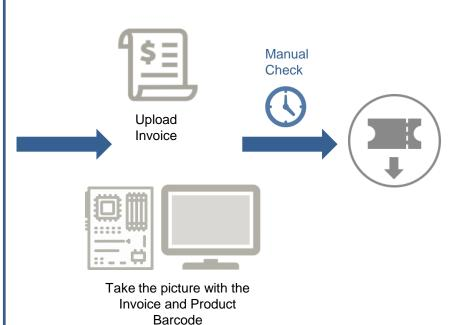


Motherboard or another eligible products





Standard Redemption

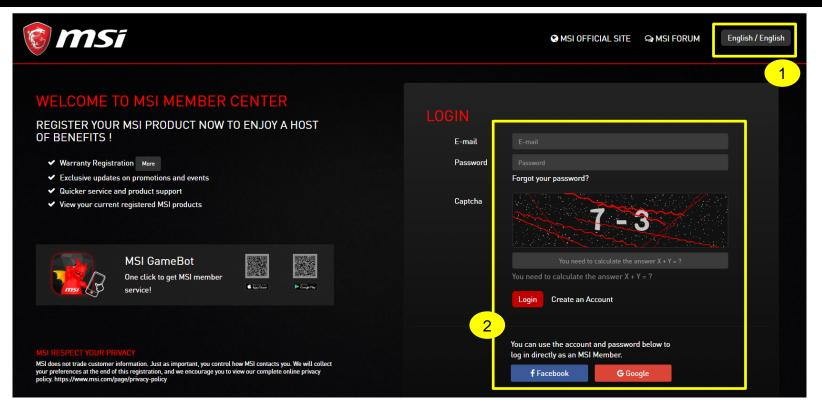




Standard Redemption Process

Step 2: Register/Login to MSI Member Center

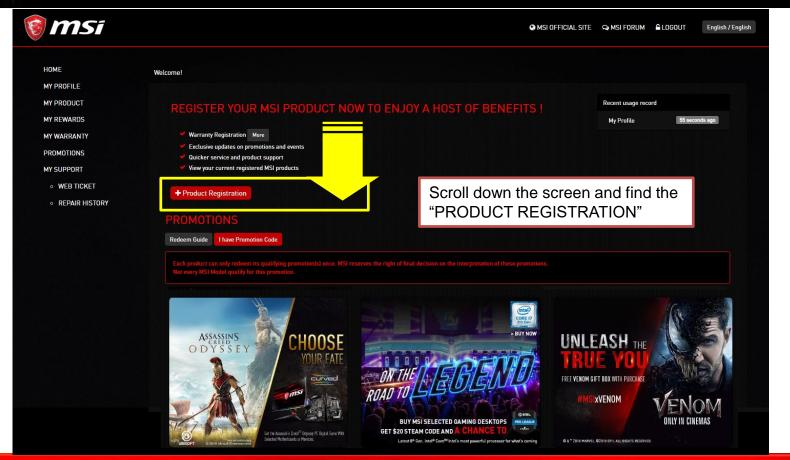




- Select your preferred language
- 2. Create account by fulfilling member form or register by Facebook/Google+ account

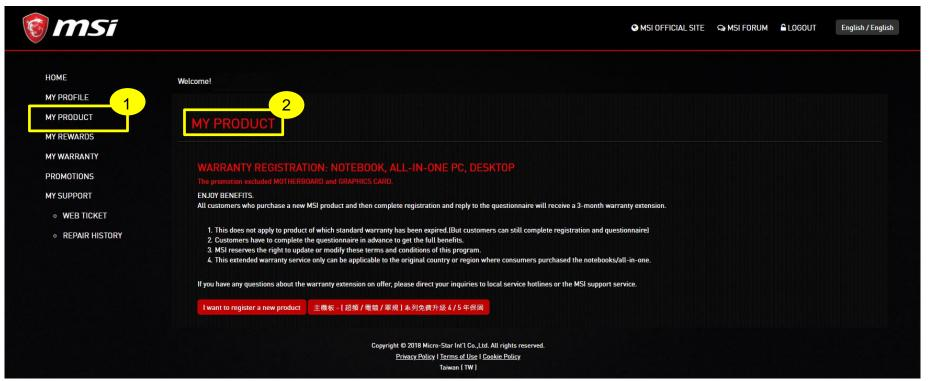






Step 4: Start to register a product

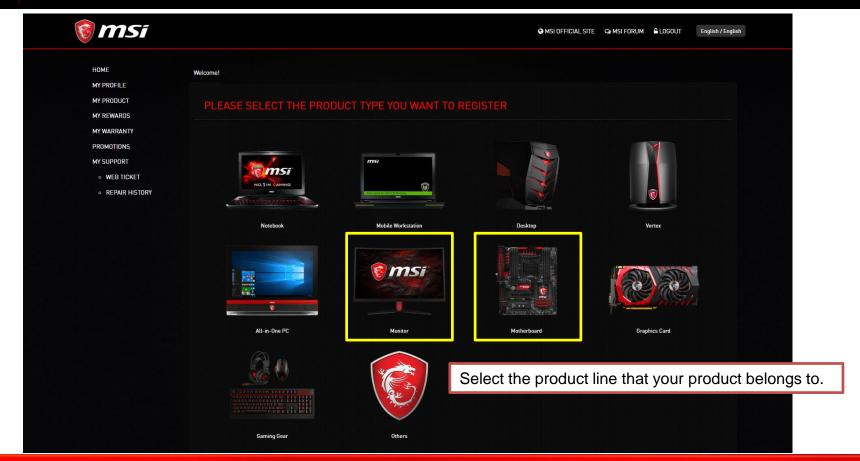




- 1. Select "MY PRODUCT"
- 2. Click button with "+Register Product"







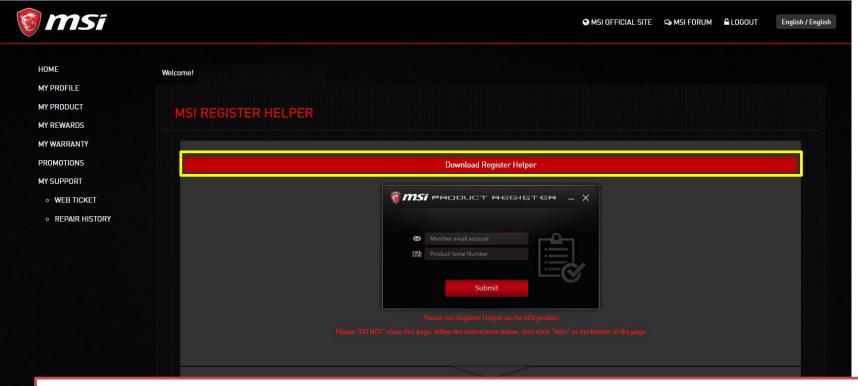
Step 6: Choose the way to find S/N number











Download register helper. The computer you run the Helper should be your purchased motherboard/Desktop.

*If your purchased motherboard is not installed, please click "Try other register way" beside Download button.



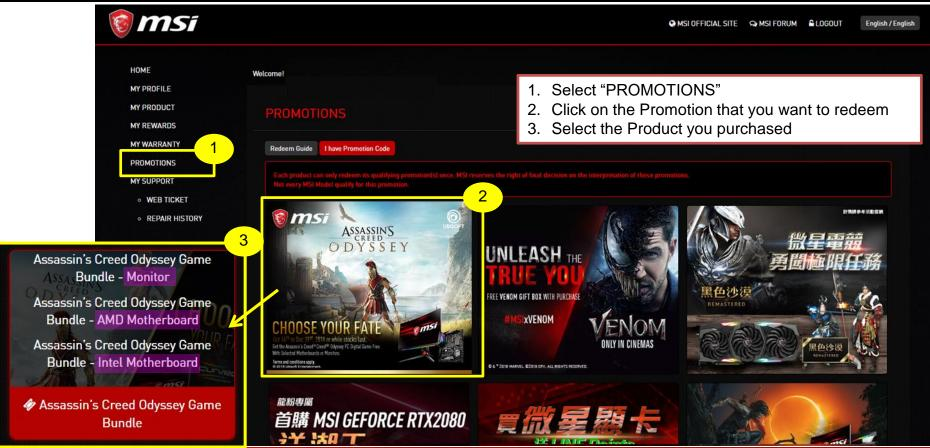


ethelhsieh@msi.com	
Type in the Product Serial Number	
§MSi PRODUCT REGISTER _ X	
test@msi.com	
EU 601-7681-100B1234567890	
<u>~~</u>	
Submit	
Click on the Product to Learn How to Identify the Serial Number	
UISA WILLIET TOUGHT IN CERTIF THAN IN THE SELECT THANKS	
Click "Submit" to send registration data and back to this page to "Next" step.	
MSIProductRegHelper	
Success! product active please back to website click next step	
· · · · · · · · · · · · · · · · · · ·	
Next	

Submit registration data with Register Helper Back to this page and click red button with "NEXT"

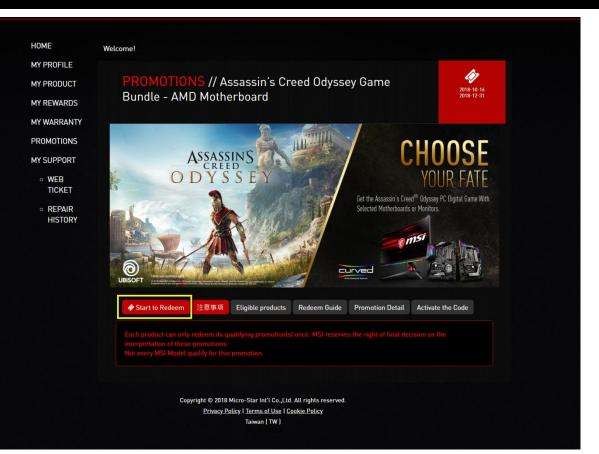
Step 9: Select the promotion you want to redeem



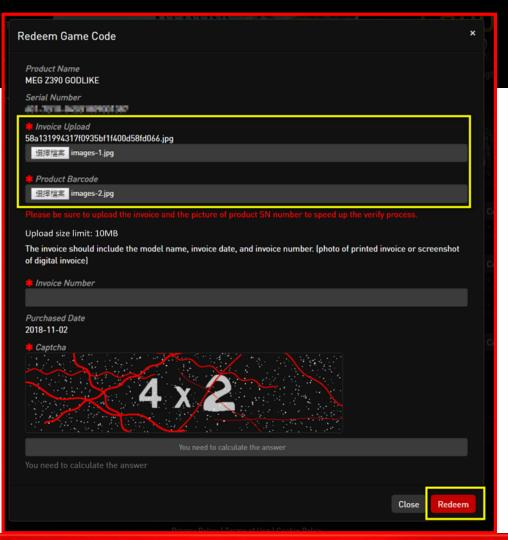








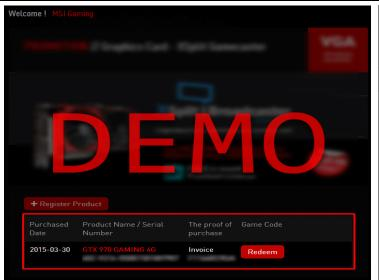
Step 4 : Fill in the Form Again



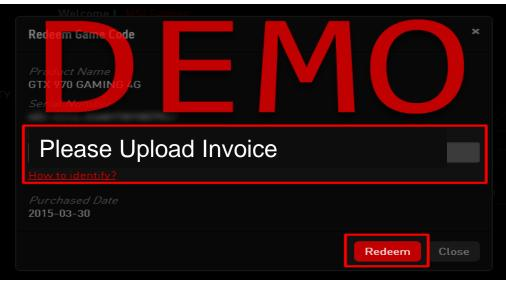


Step 12 : Provide Invoice & Product Barcode Photos to Verify





If you have registered a product, system will show which product he can use for promotion redemption.



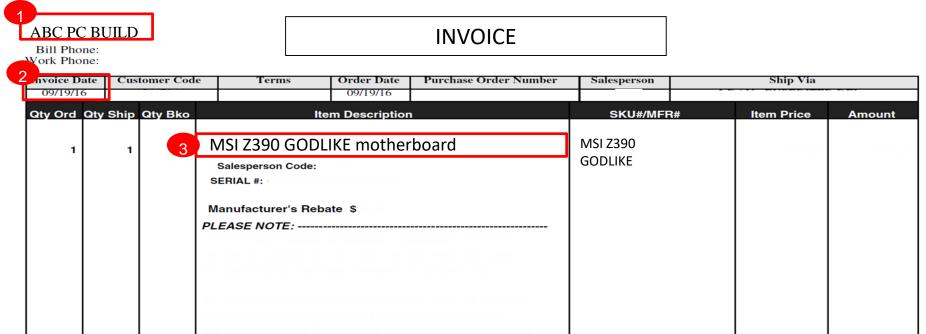
To redeem the game code, you need to provide "Invoice" and click redeem.

MSI staff will verify the submission shortly. Please make sure the invoice is recognizable and includes your registered product model name on it. Or the redemption process may be stalled.

Photo and scan are acceptable.

Example of Uploaded Invoice





Please make sure you have uploaded two items 1) Invoice/Purchase Proof 2) Purchased Product Barcode Photo


- 1. Invoice/Purchase Proof: 1) Channel Partner name 2) Purchase Date 3) Purchase Model Name
- 2. Purchased Product Barcode Photo: Product S/N number (show like upper example)

Example of Uploaded Product Barcode Photo



Product Barcode Photo: S/N NUMBER LABEL

MOTHERBOARD





Please make sure you have uploaded two items 1) Invoice/Purchase Proof 2) Purchased Product Barcode Photo

- 1. Invoice/Purchase Proof: 1) Channel Partner name 2) Purchase Date 3) Purchase Model Name
- 2. Purchased Product Barcode Photo: Product S/N number (show like upper example)

Step 13: Redeem Complete





MSI OFFICIAL SITE AMSI FORUM

LOGOUT

English / English

MESSAGE

Dear Customer.

Your request has been successfully sent. Application is under process, please keep in mind that all applications are checked by our staff and might take up to 7 ~ 14 working days. Game code will be sent to your registered email address once confirmed.

Thank you for your patience.

*If you didn't receive our email in your inbox, please kindly check in the Spam, Junk, Trash, Deleted Items, or Archive folder.

Home

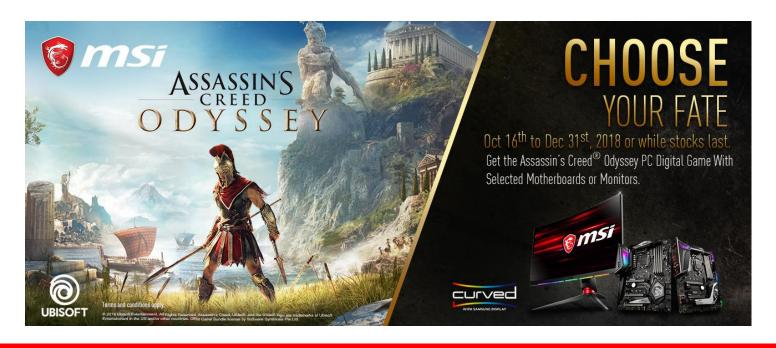
Copyright © 2018 Micro-Star Int'l Co., Ltd. All rights reserved.

Privacy Policy | Terms of Use | Cookie Policy

Taiwan (TW)

Get Your Game Key!





Agree to the Event Terms and Conditions to complete product registration and await MSI review. If MSI determines You meet all eligibility criteria, the game code(s) (see below) will be sent to your registered email address. Submission review process may take up to 14 business days.



TRUE GAMING





