




A Guide to CalPERS

# Reinstatement From Retirement



# TABLE OF CONTENTS

What Is Reinstatement?
Things to Consider Before You Reinstate
PEPRA vs. Classic Membership
Final Compensation and Compensation Limits 5
Health Benefits
Cost-of-Living Adjustments
Reciprocal Benefits
Golden Handshake
Reinstating to a School Employer
Sick Leave Service Credit
Community Property
How to Estimate Your Future Service Retirement Benefit 9
Less Than One Year of Service Credit Earned
Sample Calculation—Classic/PEPRA
At Least One Year of Service Credit Earned
Sample Calculation—Classic/PEPRA
Sample Calculation—Classic/Classic
How to Reinstate From Service Retirement
Notify the Right People
Get a Firm Start or Hire Date
Submit Your Reinstatement From Service Retirement
Application Form
How to Reinstate From Disability or
Industrial Disability Retirement
Obtain Approval From CalPERS
Submit Your Reinstatement From Disability/Industrial
Disability Retirement Application Form
Submit Your Required Documentation
Submit Your Medical Clearance Report
Mandatory Reinstatement Rights—State or CSU Retirees 17
Industrial Disability to Miscellaneous Position
Become a More Informed Member
CalPERS Website
myCalPERS
CalPERS Education
Experience CalPERS Through Social Media
Reach Us by Phone
Visit Your Nearest CalPERS Regional Office
Privacy Notice 21

Forr	ms
	Reinstatement From Service Retirement Application Form 23
	Reinstatement From Disability/Industrial Disability
	Retirement Application Form
	Authorization to Disclose Protected Health Information Form 27
	Physical Requirements of Position/Occupational Title Form 29

#### WHAT IS REINSTATEMENT?

If you retired from CalPERS and are considering returning to work for a CalPERS-covered employer, there are rules and restrictions you need to know about before accepting any position. As a CalPERS retiree, you may either work as a retired annuitant or reinstate to active service.

#### Work as a Retired Annuitant

Retired annuitants are retirees who work for a CalPERS employer and continue to receive a retirement allowance from CalPERS. Employment is limited to 960 hours per year and is not a permanent position.

or

#### Reinstate to Active Service

Reinstatement means you come out of retirement to work for a CalPERS employer as a permanent employee. This is any permanent position, even if it's part time. You receive regular paychecks, earn service credit, and make contributions to CalPERS, just as you did before retiring. Your retirement checks stop until you decide to retire again.

There are laws CalPERS retirees must follow when returning to CalPERS-covered employment, but retirees can work under another California public retirement system with no restrictions.

This publication provides information about **voluntarily reinstating** to active employment. For information on working as a retired annuitant, please refer to *A Guide to CalPERS Employment After Retirement* (PUB 33). You can find this publication on our website at **www.calpers.ca.gov**.

#### Voluntary reinstatement

is your choice. Mandatory reinstatement can happen when you violate the rules for working after retirement.

## THINGS TO CONSIDER BEFORE YOU REINSTATE

## PEPRA vs. Classic Membership

The California Public Employees' Pension Reform Act of 2013 (PEPRA) changed the way CalPERS retirement benefits are applied. Before you come out of retirement, it's important to understand whether your new service will be subject to the rules of PEPRA and how PEPRA may affect your future retirement benefit.

If you are not subject to PEPRA, you are considered a "classic" member and the time you work as a classic member is typically subject to the laws in place before PEPRA. However, it's possible to be both a PEPRA and classic member.

If you currently are or were a member of another California public retirement system and you want to know whether you will be a PEPRA or classic member when you reinstate, contact us for more information.

If you had some or all classic membership when you retired, determining whether you will be a PEPRA or classic member when you reinstate depends on which employer you reinstate to and how long you have been separated—not retired—from CalPERS employment. Refer to the chart below.

If you separated from your last employer as	Then you reinstate with	You will be a
a classic member only	<ul><li>any employer, and</li><li>have been separated for less than six months</li></ul>	classic member
	<ul> <li>any employer you previously worked for,* and</li> <li>have been separated for more than six months</li> </ul>	classic member
	<ul> <li>an employer you have never worked for, and</li> <li>have been separated for more than six months</li> </ul>	PEPRA member
a PEPRA member only	any employer regardless of how long you have been separated	PEPRA member

<sup>\*</sup>All State of California departments, including California State Universities (CSU), are considered the same state employer. All school county offices and districts are considered the same school employer. Public agencies are considered different employers.

If you separated from your last employer as	Then you reinstate with	You will be a
both a classic and a PEPRA member	any employer you previously worked for as a classic member	classic member
member	any employer you previously worked for as a PEPRA member	PEPRA member
	<ul> <li>any employer you have never worked for, and</li> <li>have been separated for more than six months</li> </ul>	PEPRA member

#### Final Compensation and Compensation Limits

Final compensation is your highest average annual compensation during any consecutive 12- or 36-month period of employment. All PEPRA members have a 36-month final compensation period. PEPRA salaries only apply to PEPRA service, and classic salaries only apply to classic service (California Code of Regulations section 579.24).

The amount we can use in your retirement calculation may be limited by PEPRA, Internal Revenue Code section 401(a)(17), or both. These limits do not limit the salary you can receive, but rather limit the amount we can use to calculate your retirement benefit. The limits are updated at the beginning of each year. You can read more about these compensation limits on our website at www.calpers.ca.gov.

#### **Health Benefits**

If you currently have CalPERS retiree health coverage, you will need to enroll in a basic health plan as an active employee with your new employer or get other health coverage. You may be eligible to resume your retiree health coverage from the employer you first retired with if you meet all of the following requirements:

- You are eligible for CalPERS retiree health coverage before you reinstate.
- Your first employer's health premium contribution amount is higher than the new employer.
- You re-retire within 120 days of separating from employment with the new employer.
- You notify us in writing within 60 days of your new retirement date or during Open Enrollment that you want to receive health benefits from the employer you first retired from.

If you are not currently eligible for CalPERS retiree health benefits, ask your new employer if they contract for CalPERS health benefits. You may be eligible for CalPERS retiree health benefits when you re-retire.

# Cost-of-Living Adjustments

Cost-of living adjustments (COLA) are typically paid beginning the second calendar year after you retire and compound annually. The longer you've been retired, the higher the compounded factor. When you reinstate and then re-retire, your COLA is paid the second calendar year after your new retirement date and is based on your new retirement benefit, but you do not retain the compounded factor. This could cause your future benefit to be lower than what it is now.

Example: You retired in 2011, and your employer's contracted COLA percentage is 2%. You reinstate in 2019, and your current COLA factor is 12.41%. If you retire again in 2021, you become eligible for your first COLA in 2023. The COLA factor would be the lower of either the rate of inflation or 2%.

#### **Reciprocal Benefits**

If you retired concurrently (on the same day) with another California public retirement system and we used the other system's salaries to calculate your CalPERS retirement benefit, reinstatement breaks the concurrent retirement. This means your CalPERS retirement will be based on your CalPERS salaries when you re-retire.

#### Golden Handshake

If you received additional service credit as an incentive to retire, this benefit is lost when you reinstate and will not be included in your future retirement benefit. This could cause your future retirement benefit to be lower than it is now.

# Reinstating to a School Employer

If you are reinstating to CalPERS membership under a school employer, we will need to verify your reinstatement eligibility, which may delay the processing of your reinstatement application.

#### Sick Leave Service Credit

If unused sick leave days are included in your current retirement calculation, your sick leave may be restored to your active employee account depending on what type of agency you retired from and how long you've been retired. See the following chart for details.

If you retired from	And you return to work with	Then your sick leave
the State of California	the State of California within six months of your initial retirement date	will be restored to your active employee balance
	<ul> <li>a public agency,</li> <li>school employer, or</li> <li>the State of California more than six months from your initial retirement date</li> </ul>	stays in your retirement account
a school employer or a public agency	<ul><li>a school employer,</li><li>public agency, or</li><li>the State of California</li></ul>	stays in your retirement account*

<sup>\*</sup>If your school or public agency employer will be restoring your unused sick leave to your active employee account, they must notify us immediately upon your return so your sick leave can be removed from your retirement account. Otherwise, it stays credited to your retirement account.

If you have unused sick leave with your new employer when you're ready to re-retire, this sick leave will be used in your new retirement calculation if the employer contracts for this benefit and you retire within 120 days of separating from employment. Any sick leave credit that remained in your retirement account will also be included in your new benefit.

## **Community Property**

If you resolved a community property claim from your first retirement using a time rule division, your nonmember spouse's benefit will stop when you reinstate to active employment. Depending on the type of model order used to divide your benefits, you may need to submit a new court order before you retire again. Refer to the chart below.

If your benefits were divided using	Then
Model Order B (Time Rule Future Division)	<ul> <li>we will use the existing court order on file, or</li> <li>you and your nonmember spouse can agree to use a different method of division before you re-retire.</li> </ul>
Model Order C (Time Rule Post-Retirement Split)	the existing court order on file will no longer be valid, and a new court order will be required before you re-retire.

Note: Refer to A Guide to CalPERS Community Property (PUB 38A) for more information.

#### Important!

Your future benefit could be lower than your current retirement benefit. Some reasons that can cause this are:

- Your and your beneficiary's ages are different when you retire again.
- You may have received a temporary annuity payment on your first retirement.
- You may have changed your retirement type. For example, you originally retired on a service retirement but re-retire on a disability retirement.
- You do not retain your compounded COLA factor when COLA becomes payable again. This could cause your future retirement benefit to be lower than it was when you returned to active membership.

# HOW TO ESTIMATE YOUR FUTURE SERVICE RETIREMENT BENEFIT

Often the decision to come out of retirement depends on whether your future retirement benefit will increase and by how much.

Your future retirement benefit will depend on:

- · How much additional service credit you earn
- PEPRA vs. classic membership
- How long you were initially retired
- · Your age at your next retirement

We have provided sample calculations to help you figure out your potential future retirement benefit. Before we continue, let's go over key points of the basic retirement calculation.

#### **Unmodified Allowance**

The Unmodified Allowance is the highest possible benefit and is based on three things:

- · Years of service credit
- Benefit factor
- Final compensation



We calculate an Unmodified Allowance for each employer you work for and then add them to get your total Unmodified Allowance.

#### Service Credit

Service credit is earned on a fiscal year basis, which is July 1 through June 30. If you are paid on a monthly basis, 10 months of full-time employment will equal one year. You cannot earn more than one year of service credit in one fiscal year. If you work less than eight hours per day, it will take you longer to earn a year of service credit.

#### **Benefit Factor**

Your benefit factor, also known as "age factor," is the percentage of pay you receive for each year of service credit earned. Your benefit factor is determined by your retirement formula and age at retirement. Benefit factor charts are located on our website at www.calpers.ca.gov/benefitcharts.

#### Final Compensation

Your final compensation is your highest average annual compensation during any consecutive 12- or 36-month period of employment. We use your full-time **pay rate**, not your earnings. If you work part time or are paid hourly, we convert your pay rate to a monthly equivalent.

Pay rate excludes any additional pay you receive like longevity pay, uniform allowance, etc.

#### Classic to Classic

If your new employer's salaries are higher, but you don't work the entire final compensation period, we bridge your new and old salaries to come up with the additional months needed to complete the consecutive 12- or 36-month period.

**Example:** If your employer has a 12-month final compensation period and you work six months during your reinstatement period, we will use these six months of salaries and take your last six months of salaries prior to your first retirement to come up with 12 months.

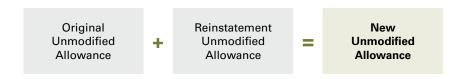
#### Classic to PEPRA

If you work less than 36 months, we will extend your first PEPRA pay rate backward for the amount of months needed to come up with the consecutive 36 months. We will use classic salaries for classic service and PEPRA salaries for PEPRA service, which means you will have more than one final compensation amount.

**Example:** If you reinstated as a PEPRA member and you only worked for 24 months out of the 36-month final compensation period, we will extend your first PEPRA pay rate backward to come up with the number of months needed to complete the 36 consecutive months of final compensation. Your classic salaries cannot be combined with your PEPRA salaries.

#### Less Than One Year of Service Credit Earned

If you earn less than one year of service credit after you reinstate, we calculate an Unmodified Allowance based on your new service and then add it to your original Unmodified Allowance along with any cost-of-living increase to get your new Unmodified Allowance.



Your actual allowance will depend on whether you choose to name a beneficiary to receive all or some of your benefits upon your death. For simplicity, we will use the Unmodified Allowance for the first and second retirement benefit.

## Sample Calculation—Classic/PEPRA

Dan retired as a classic member and reinstated as a PEPRA member. He earns five months of service credit and then re-retires.

New retirement formula: PEPRA 2% at 62

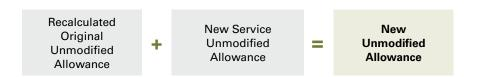
PEPRA salaries: \$5,500 Age at second retirement: 65.00 years Original Unmodified Allowance: \$4,000



Dan's new benefit is \$4,000 + \$63.25 = **\$4,063.25\*** 

#### At Least One Year of Service Credit Earned

If you earn one year or more of service credit after you reinstate, we use your age at the second retirement to calculate an Unmodified Allowance on your new service. Then we recalculate your original Unmodified Allowance using a **determined age** and add them together to come up with your new Unmodified Allowance.



**Determined age** is the age at your second retirement minus the number of years and months you were originally retired.

Your actual allowance will depend on whether you choose to name a beneficiary to receive all or some of your benefits upon your death. For simplicity, we will use the Unmodified Allowance for the first and second retirement benefit.

<sup>\*</sup>The data used in this example is hypothetical and is not based on any real-life person(s). Final compensation may be affected by allowable special compensation, service coordinated with Social Security, and/or applicable compensation caps.

# Sample Calculation—Classic/PEPRA

Barbara retired as a classic member and reinstated as a PEPRA member. She earns five years of service credit and re-retires.

New retirement formula: PEPRA 2% at 62

PEPRA salaries: \$5,500 Age at second retirement: 65.00 years

Original retirement formula: Classic 2% at 55 (local miscellaneous)

Classic salaries: \$4,500

Determined age: 65.00 - 2.00 = 63.00 years



Barbara's new benefit is \$632.50 + \$2,720.25 = \$3,352.75\*

<sup>\*</sup>The data used in this example is hypothetical and is not based on any real-life person(s). Final compensation may be affected by allowable special compensation, service coordinated with Social Security, and/or applicable compensation caps.

## Sample Calculation—Classic/Classic

Keith retired as a classic member and reinstated as a classic member. He earns three years of service credit and re-retires.

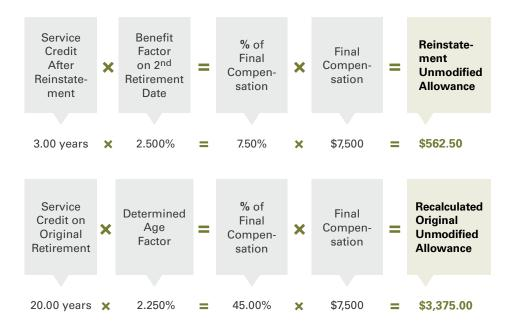
New retirement formula: Classic 2% at 55 (state miscellaneous)

New salaries: \$7,500 Age at second retirement: 63.00 years

Original retirement formula: Classic 2% at 55 (state miscellaneous)

Original salaries: \$5,000

Determined age: 63.00 - 4.00 = 59.00 years



Keith's new benefit is \$562.50 + \$3,375.00 = \$3,937.50\*

<sup>\*</sup>The data used in this example is hypothetical and is not based on any real-life person(s). Final compensation may be affected by allowable special compensation, service coordinated with Social Security, and/or applicable compensation caps.

#### HOW TO REINSTATE FROM SERVICE RETIREMENT

# Notify the Right People

If you are currently working as a retired annuitant and want to accept a permanent position with another CalPERS-covered employer, you must inform your current employer. You cannot be an active permanent employee and a retired annuitant at the same time.

#### Get a Firm Start or Hire Date

Make sure your actual start or hire date with your future employer is after your retirement date. If you return to work before your actual retirement date, you are not officially retired and you may owe us for any retirement benefits you received. Your employment start date is the first day you physically return to work.

# Submit Your Reinstatement From Service Retirement Application Form

The application form is located in the back of this publication and in the Forms & Publications area of our website at www.calpers.ca.gov. Prior approval is not needed before you start working. Once we receive your completed application, we will confirm your start date with your employer and provide you written confirmation of your retirement end date and reinstatement start date.

Due to the timing of processing your reinstatement application and our calendar cut-off dates for issuing retirement checks, you may incur an overpayment of retirement benefits. For example, if your reinstatement date is March 15, but the cut-off date for your April 1 check is March 8, you will receive your full retirement check for the month of March and owe us for 14 days of retirement benefits. If this happens, we will provide written notification of the amount of overpaid benefits and instructions on how to repay.

#### Important!

If your start date changes or you decide not to return to work and you've already turned in your reinstatement application, you must notify us immediately to avoid any disruption in benefit payments.

# HOW TO REINSTATE FROM DISABILITY OR INDUSTRIAL DISABILITY RETIREMENT

# Obtain Approval From CalPERS

If you retired on disability or industrial disability, you must have approval from CalPERS **before** you can return to active employment for any CalPERS-covered employer.

The reinstatement process can take three to six months, depending on how complete your reinstatement application packet is and whether you will be sent for an independent medical examination. Therefore, you will want to submit your reinstatement request as far in advance as possible. You may request a specific reinstatement date, but the effective date of employment cannot be prior to the date of CalPERS' approval.

# Submit Your Reinstatement From Disability/Industrial Disability Retirement Application Form

The application form is located in the back of this publication and in the Forms & Publications area of our website at www.calpers.ca.gov.

If you are a **local safety retiree** who retired on a disability or industrial disability retirement, and **you want to return to any safety position** (public agency or state), submit your reinstatement application to your former employer. They determine whether you're eligible to return to work.

If you are a **local safety retiree** who retired on a disability or industrial disability retirement, and **you want to return to work in a miscellaneous position** with a CalPERS-covered employer, submit your reinstatement application to CalPERS.

## Submit Your Required Documentation

The reinstatement process and required documentation varies depending on the employer you retired from and what position and employer you want to work for.

For CalPERS to begin the determination process, you must submit the following forms and documentation:

- Reinstatement From Disability/Industrial Disability Retirement Application
- · Authorization to Disclose Protected Health Information
- Physical Requirements of Position/Occupational Title
- Position Duty Statement
- Medical Clearance Report

You can find the forms in the back of this publication and in the Forms & Publications area of our website at www.calpers.ca.gov.

If you are a **local safety retiree** who retired on a disability or industrial disability retirement, and **you want to return to work in a miscellaneous position** with a CalPERS-covered employer, you must also submit a position duty statement describing the position you held when you became disabled and the medical documentation used at the time of your retirement identifying the restrictions placed upon you.

# Submit Your Medical Clearance Report

Obtain a current medical report from your specialist and submit it to CalPERS. If you had more than one disabling condition at the time of retirement, you must provide a medical report from each medical specialist. The specialist(s) must include in the medical report the following pertinent information:

- Your name and the date of the most recent examination.
- Your current diagnosis.
- Confirmation that the specialist(s) reviewed and discussed with you the
  position duty statement(s) (by title) and the *Physical Requirements of*Position/Occupational Title form(s).
  - State/CSU retirees: The confirmation should include the position you retired from, in addition to the new position you have applied for.
- A statement as to whether you are presently capable of performing all tasks involved in your new position with or without restrictions or limitations.
  - State/CSU retirees: The report should also include a statement as to
    whether you are still incapacitated from performing all tasks for your
    former position with or without restrictions or limitations. If you are still
    incapacitated from the former position, state whether the incapacity is
    permanent or temporary. If temporary, provide the expected duration.
- If there are restrictions or limitations, include specific details about the restrictions for the new position.
  - State/CSU retirees: If there are restrictions or limitations, include specific details about the restrictions for the former position.
- The specialist's signature, printed name, medical specialty, and contact information.

Sometimes we may need additional information or an independent medical examination to supplement your medical specialist's report. If so, CalPERS will select the medical specialist, schedule the appointment, and pay for the examination.

# Mandatory Reinstatement Rights-State or CSU Retirees

If you are a State of California or California State University (CSU) disability retiree, you have mandatory reinstatement rights to your prior civil service position from which you were found disabled. Your right to return depends on medical clearance that your condition has improved to the point where you can perform the essential functions of the position.

If you are medically cleared to return to the position from which you retired and choose not to return, you will forever forfeit your mandatory reinstatement rights to that position.

The chart below shows different scenarios for when your mandatory reinstatement rights would be forfeited.

	Scenario	Reinstatement Rights
1	You retired on disability from your position as an office assistant. Your condition improves, and you are medically cleared to perform your former office assistant job duties. You find another office assistant job that you're interested in applying for with another employer.	You may  • return to your former position, or  • accept the new office assistant job with the other employer.  You will forfeit your right to return to your former position with the employer you retired from (Government Code section 21193).
2	You retired on disability from your position as an office assistant. Your condition improves, and you are medically cleared to perform your former office assistant job duties. You find another job within the same classification as an office assistant, which you're interested in applying for.	You may • return to your former position, or • reinstate into the vacant position in the same classification as your former position as long as you are first determined to be capable of performing the new job duties. You will forfeit your right to return to your former position with the employer you retired from (Government Code section 21193).
3	You retired on disability from your position as a cook. You are still incapacitated from performing your job duties as a cook, but you were medically cleared to perform a different job. You are now working in that new job. Later, you are medically cleared to perform your former cook job duties.	You may  • reinstate to your former cook position, or  • keep working in your new position and forfeit your rights to return to the cook position (Government Code section 21193).

	Scenario	Reinstatement Rights
4	You retired on industrial disability from your position as a correctional officer. You reinstate as an administrative assistant under Government Code section 21197 because you were determined to be capable of performing those duties. Later, you are medically cleared to perform your former correctional officer duties.	<ul> <li>You may</li> <li>reinstate into your former correctional officer position, or</li> <li>remain in your administrative assistant position and forfeit your rights to return to your former position. You will also no longer be entitled to resume an industrial disability retirement allowance when you retire in the future (Government Code sections 21193, 21197, and 21201).</li> </ul>

# Industrial Disability to Miscellaneous Position

Government Code section 21197 provides an industrial disability retiree the right to reinstate into a miscellaneous position and then re-retire on an industrial disability with no additional medical documentation.

When you retire again, we will take into consideration your membership type (classic or PEPRA), additional earned service credit, contributions made to CalPERS, and salaries when calculating your future industrial disability retirement.

An industrial disability benefit pays the higher of:

- 50% of your highest consecutive 12-month or 36-month average monthly salary. An additional annuity may be paid if you have contributions associated with non-safety service.
- A service retirement allowance, if you qualify for service retirement.
- If under age 50, an actuarially reduced benefit factor (determined by your retirement formula and how many quarter years you are under age 50) multiplied by the number of years of service credit.

Remember, if your industrial disability benefit was based on classic salaries, and you become subject to PEPRA in your new miscellaneous position, your PEPRA salaries cannot be used toward your classic service or vice versa.

#### BECOME A MORE INFORMED MEMBER

#### CalPERS Website

Visit www.calpers.ca.gov for information on all our benefits and services. You can also sign up to receive email newsletters and alerts.

#### myCalPERS

Log in at my.calpers.ca.gov to access real-time details and balances of your CalPERS accounts. With myCalPERS you can:

- View, print, and save current and past statements.
- · Ask a question by sending us a secure message.
- Order and download member publications.
- Search for health plans available in your area and confirm which dependents are covered on your health plan.
- Estimate your future retirement benefit and save estimates to view later.
- · Send account information to third parties, such as banks.
- Apply for service retirement.
- Change your beneficiary designation.
- Request service credit cost information and view the status of your request.
- Elect and pay for your service credit purchase, review your elected service credit details, and request payoff information.
- Retirees can update contact information, set up direct deposit, change tax withholdings, and view annual tax statements.

## CalPERS Education

Whether you're in the early stages of your career or getting ready to retire, visit the **Education** section in myCalPERS to:

- Take online classes to help you understand your benefits.
- · Register for instructor-led classes and download class materials.
- Register to attend a CalPERS Benefits Education Event at a location near you.
- Schedule a one-on-one appointment at your nearest CalPERS Regional Office.

# Experience CalPERS Through Social Media

f Facebook: www.facebook.com/myCalPERS

Twitter: www.twitter.com/CalPERS

Instagram: www.instagram.com/CalPERS

YouTube: www.youtube.com/CalPERS

LinkedIn: www.linkedin.com/company/CalPERS

## Reach Us by Phone

Call us toll free at **888 CalPERS** (or **888**-225-7377). Monday through Friday, 8:00 a.m. to 5:00 p.m. TTY: (877) 249-7442

# Visit Your Nearest CalPERS Regional Office

# Fresno Regional Office

10 River Park Place East, Suite 230 Fresno, CA 93720

# Glendale Regional Office

Glendale Plaza 655 North Central Avenue, Suite 1400 Glendale, CA 91203

## Orange Regional Office

500 North State College Boulevard, Suite 750 Orange, CA 92868

## Sacramento Regional Office

Lincoln Plaza East 400 Q Street, Room 1820 Sacramento, CA 95811

# San Bernardino Regional Office

650 East Hospitality Lane, Suite 330 San Bernardino, CA 92408

# San Diego Regional Office

7676 Hazard Center Drive, Suite 350 San Diego, CA 92108

# San Jose Regional Office

181 Metro Drive, Suite 520 San Jose, CA 95110

# Walnut Creek Regional Office

Pacific Plaza 1340 Treat Boulevard, Suite 200 Walnut Creek, CA 94597

## Visit the CalPERS website for directions to your local office.

Regional Office hours are Monday through Friday, 8:00 a.m. to 5:00 p.m.

#### PRIVACY NOTICE

The privacy of personal information is of the utmost importance to CalPERS. The following information is provided to you in compliance with the Information Practices Act of 1977 and the Federal Privacy Act of 1974.

# Information Purpose

The information requested is collected pursuant to the Government Code (sections 20000 et seq.) and will be used for administration of Board duties under the Retirement Law, the Social Security Act, and the Public Employees' Medical and Hospital Care Act, as the case may be. Submission of the requested information is mandatory. Failure to comply may result in CalPERS being unable to perform its functions regarding your status. Please do not include information that is not requested.

## Social Security Numbers

Social Security numbers are collected on a mandatory and voluntary basis. If this is CalPERS' first request for disclosure of your Social Security number, then disclosure is mandatory. If your Social Security number has already been provided, disclosure is voluntary. Due to the use of Social Security numbers by other agencies for identification purposes, we may be unable to verify eligibility for benefits without the number.

Social Security numbers are used for the following purposes:

- 1. Enrollee identification
- 2. Payroll deduction/state contributions
- 3. Billing of contracting agencies for employee/employer contributions
- 4. Reports to CalPERS and other state agencies
- 5. Coordination of benefits among carriers
- 6. Resolving member appeals, complaints, or grievances with health plan carriers

#### Information Disclosure

Portions of this information may be transferred to other state agencies (such as your employer), physicians, and insurance carriers, but only in strict accordance with current statutes regarding confidentiality.

#### Your Rights

You have the right to review your membership files maintained by the System. For questions about this notice, our Privacy Policy, or your rights, please write to the CalPERS Privacy Officer at 400 Q Street, Sacramento, CA 95811 or call us at 888 CalPERS (or 888-225-7377).

CalPERS is governed by the Public Employees' Retirement Law and the Alternate Retirement Program provisions in the Government Code, together referred to as the Retirement Law. The statements in this publication are general. The Retirement Law is complex and subject to change. If there is a conflict between the law and this publication, any decisions will be based on the law and not this publication. If you have a question that is not answered by this general description, you may make a written request for advice regarding your specific situation directly to the CalPERS Privacy Officer at 400 Q Street, Sacramento, CA 95811.




# Reinstatement From Service Retirement Application

888 CalPERS (or 888-225-7377) • TTY: (877) 249-7442

By completing this form you are requesting to reinstate into active membership with a CalPERS-covered employer. Prior CalPERS approval is not required. You must notify us immediately if your first day of compensated employment changes. For important information about how reinstatement can affect your retirement benefits, refer to the publication *Reinstatement From Retirement* (PUB 37).

Section 1	Information About You					
ease provide your name			I			
as it appears on your	Your Name (First Name, Middle Initial, La	ast Name)	(	CalPERS ID or So	ocial Security	y Number
Social Security card.			( )		( )	
occiai occurry carai	Birth Date (mm/dd/yyyy)		Daytime Phone		Alternate Ph	one
	Address					
					I	1
	City				State	ZIP
Section 2	<b>Employer Information</b>					
ployee's Start Date is		1				
	Employee's Start Date (mm/dd/yyyy)	Employee's Job Title (do	not abbreviate)			
the day the member	1				I	
starts employment.	Name of Employer				CalPERS Bus	siness Partner ID
	( )	( )	ı			
	Employer Phone	Employer Fax	I	Employer Email		
	Address					
	1				ı	1
	City				State	ZIP
	<b>Employer Certification</b>					
	I hereby certify, under penalty of p	perjury, that the above inf	ormation is true, co	mplete, and	correct	
	to the best of my knowledge.					
	1				ı	
	Authorized Employer Signature				Date (mm/de	d/yyyy
	1		1			
	Print Name		Title			
Section 3	Your Signature and Cer	rtification				
	I understand that reinstatement w	vill terminate mv current (	CalPERS retirement	benefit and	can channe	e
	the benefits I am entitled to receiv				a. Criang	-
	and administration to recom					
	Your Signature				Date (mm/de	d/yyyy)

Mail to:





# Reinstatement From Disability/Industrial Disability Retirement Application

888 CalPERS (or 888-225-7377) • TTY: (877) 249-7442

By completing this form you are requesting to reinstate from disability or industrial disability retirement into active membership with a CalPERS-covered employer. **Prior CalPERS approval is required**. You must submit additional required documentation with this application. Refer to the publication **Reinstatement From Retirement** (PUB 37) and the back of this form for details.

			<u></u>			
Section 1	Information About You					
Please provide your name						
as it appears on your	Your Name (First Name, Middle Initial, Last Name)	Call	PERS ID or Social Security Number			
Social Security card.						
Social Security Card.	Address					
	1		1			
	City	Stat	re ZIP			
	5.1,	544.				
	Prospective Employer					
	Trospective Employer					
	Prospective Job Title	Esti	mated Start Date (mm/dd/yyyy)			
	Safety Members Requesting Reinstatement U	Inder Government Code 21197	,			
	outery members nequesting nemotiatement of	muci doverniment dode 21137				
	☐ I am requesting reinstatement from an indus	strial disability retirement into a	miscellaneous position under			
	Government Code section 21197. I have rea	d the publication <i>Reinstatemen</i>	nt From Retirement (PUB 37)			
	and understand the requirements of this pro	vision.	, ,			
	·					
Section 2	Your Signature and Certification					
	Lundaratand that rainatatament will terminate m	w ourrant CalDEDC ratirament h	anofit and can abong			
	I understand that reinstatement will terminate m	•	enent and can change			
	the benefits I am entitled to receive in the future	wnen i re-retire.				
			( )			
	Your Signature	Date (mm/dd/yyyy)	Phone			
Section 3	Employer Certification					
This section does not need	It is our intent to hire for the following:					
	it is out intent to fine for the following.					
to be completed by all						
employers. See the back	Name of Member					
of this form for further						
instructions.	Name of Employer	Call	PERS Business Partner ID			
		1				
	Job Title	Esti	mated Hire Date (mm/dd/yyyy)			
	I					
	L Authorized Employer Signature					
		ı	( )			
	Title	Date (mm/dd/yyyy)	Phone			
	1100	Date (IIIII/ du/yyyy)	1 110110			

This offer is contingent upon written approval from CalPERS.

Mail to:

CalPERS Disability & Survivor Benefits Division • P.O. Box 2796, Sacramento, California 95812-2796

# **Instructions for Completing Form**

## **Section 1**

#### Information About You

· Complete all fields.

# Section 2

# **Your Signature and Certification**

· Complete all fields.

#### State/CSU Retirees

If you are a State of California or California State University (CSU) retiree, please read the "Mandatory Reinstatement Rights" section of the publication *Reinstatement From Retirement* (PUB 37) before accepting any employment.

#### **Section 3**

# **Employer Certification**

· Complete all fields.

#### State/CSU Retirees

If you are a State of California or California State University (CSU) retiree and are reinstating to the position from which you retired on disability, the employer does not need to complete this section.

#### **Local Safety Retirees**

If you are a **local safety retiree** who retired on disability or industrial disability and you want to return to any local safety position, you must submit this form to your former employer. They determine whether you are eligible to return to work.

If you are a **local safety retiree** who retired on a disability or industrial disability retirement, and **you want to return to work in a miscellaneous position** with a CalPERS-covered employer, submit this form to CalPERS.

You must also submit a position duty statement describing the position you held when you became disabled and the medical documentation used at the time of your retirement identifying the restrictions placed upon you.

#### **Additional Documentation**

You must submit the following documentation along with this form:

- Authorization to Disclose Protected Health Information form
- Physical Requirements of Position/Occupational Title form
- · Current medical report from your specialist
- Position duty statement from the prospective employer (Note: If you are a state/CSU retiree, also include a position duty statement from the employer you retired from.)



# **Authorization to Disclose Protected Health Information**

888 CalPERS (or 888-225-7377) • TTY: (877) 249-7442 • Fax: (800) 959-6545

Section 1	<b>Member Information</b>				
	Name of Member (First Name, Middle Ini	tial, Last Name)	Social S	Security Number or CalPERS ID	
	Birth Date (mm/dd/yyyy)				
Section 2	Purpose of Authoriz	zation			
The purpose for this disability and the rig Employees' Retirem	authorization is to det tht, if any, to retiremen ent Law (PERL) (Gover and Hospital Act (PEN	termine a phys nt, reinstateme nment Code so	nt, or other benef ections 20000, e	fits under the Pu t seq.) and the P	ıblic Public
l,	(Na	me of Membe	or Authorized R	epresentative), ł	nereby
authorize		(Name of	Health Care Provi	ider/Facility or Pl	hysician)
·	health information to		• •	-	tem
(CalPERS) or its repre	esentative relating to			(Name of Me	ember
or Disabled Depende	ent).				
This authorization including the follow	applies to any and al wing:	ll health and/o	or medical relat	ed information	,
operative reports, la	agnoses, examination b and medication reco ment, or diagnosis of a	ords, prescription	. •	•	•
	rom mental health dep protected. I authorize t				_
Mental health	n department records				
Alcohol/drug dependency treatment records					
HIV antibody	test results				
1			1		
Signature of Membe	er or Authorized Repres	sentative	Date (mm/dd/yy	ууу)	
Dates of service for the present.	which I am authorizing	g release of inf		(mm/dd/yyyy)	to

# **Expiration of Authorization:**

Unless canceled by me in writing, this authorization shall be valid for four years from the date shown below. A photocopy of this authorization shall be as valid as the original.

Your Name Social Security Number or CalPERS ID

# Section 3

# **Acknowledgment and Signature**

I acknowledge and understand the following:

- I authorize the use and/or disclosure of the individually identifiable health information as described above for the purpose listed. I understand that this authorization is voluntary.
- I have the right to receive a copy of this authorization.
- I have the right to revoke this authorization at any time by sending a signed notice to CalPERS
  at the address below. The authorization will cease on the date my valid revocation release
  is received.
- This authorization may not be revoked if CalPERS has acted in reliance thereon, or the authorization was obtained as a condition of obtaining insurance coverage.
- Under California law, the recipient of my medical information is prohibited from re-disclosing the information, except with a written authorization or as specifically required or permitted by law.
- My treatment, payment, enrollment, or eligibility for benefits will continue to be subject to current policies and regulations if I do not sign this authorization.
- If the organization or person I have authorized to receive the information is not a health plan or health care provider, the released information may no longer be protected by federal privacy regulations.

Signature of Member or Authorized Representative*	Date (mm/dd/vvvv)

Mail to:

<sup>\*</sup>If this is a request from the Authorized Representative, please attach the member's written authorization or a copy of the applicable Power of Attorney or conservatorship document(s) when returning the form.



# **Physical Requirements of Position/Occupational Title**

888 CalPERS (or 888-225-7377) • TTY: (877) 249-7442 • Fax: (916) 795-1280

This form must be completed by your employer based on the usual job duties of your position.

	Both you and your employer m	nust sign this form	n. We advise you	sign this form togeth	er.			
Section 1	Member Information							
	Name of Member (First Name, Middle Initial, Last Name)				Social Security Number or CalPERS ID			
	Position/Occupational Title Name of Emp			e of Employer	er			
Section 2	Usual Job Duties of	Position						
Employer: You must	Usual hours worked per day: _							
be familiar with the	Has the member been through	n the reasonable a	ccommodation p	rocess? $\square$ Yes	□ No			
member's position as it	If yes, provide CalPERS with th		_					
is usually performed.	700, p. 01.00 0.0 2 1 1.0 00001101100101010 00001100001001100001100							
Indicate with one check	Activity	Never/Rarely < 5 min.	Infrequently 5-30 min.	Occasionally 31 min2.5 hrs.	Frequently 2.5-5.0 hrs.	Constantly > 5 hrs.		
mark (✓) per activity	Interacting/communicating:							
the duration of each	Face-to-face with public							
activity required to carry out the member's	By phone with public							
usual job duties.								
usuu job uutos.	With inmates, patients, or clients							
	With co-workers							
	Supervising staff							
	Lifting/Carrying:							
	0-10 lbs.							
	11 05 11-							

The total of these activities should not exceed the usual hours worked per day.

or clients			
With co-workers			
Supervising staff			
Lifting/Carrying:			
0-10 lbs.			
11-25 lbs.			
26-50 lbs.			
50+ lbs.			
- Sitting			
Standing			
Walking			
Running			
Crawling			
Kneeling			
Climbing			
Squatting			
Bending (neck)			
Bending (waist)			
Twisting (neck)			
Twisting (waist)			
Reaching (above shoulder)			
Reaching (below shoulder)			
		Cont	inued on page 2

Continued on page 2.

Put your name and Social Security number or CalPERS ID at the top of every page.

Your Name	Social Security Number or CalPERS ID

# Section 2 (continued)

Employer: If there is not enough space to enter all the additional requirements, attach a separate sheet. Be sure to clearly write the member's name and Social Security number or CalPERS ID on each attachment.

# **Usual Job Duties of Position, continued**

Activity	Never/Rarely < 5 min.	Infrequently 5-30 min.	Occasionally 31 min2.5 hrs.	Frequently 2.5-5.0 hrs.	Constantly > 5 hrs.
Pushing and pulling					
Power grasping					
Handling (holding, light grasping)					
Fine fingering (pinching, picking)					
Computer use (keyboard, mouse)					
Walking on uneven ground					
Driving					
Operating hazardous machinery					
Exposure to excessive noise					
Exposure to extreme temperature					
Exposure to dust, gas, fumes, or chemicals					
Working at heights					

	Working at Holgino								
Section 3	Signature of Employer								
	Once you have completed and	Once you have completed and signed this form, please have the member sign Section 4.							
	You must send the original to CalPERS.								
						1			
	Signature of Employer Representative					Date (mm	Date (mm/dd/yyyy)		
						(	)		
	Print Employer Representative Name					Phone Nu	mber		
	Position Title of Employer Represen	tative							
Section 4	Signature of Membe	er							
You must provide this									
form and your job duty	If you do not agree with your employer's assessment, please provide your comments below. If needed, you may								
statement to your medical									
specialist for review.									
			(		)	1			
	Signature of Member		F	Phone N	umber	Date (mm	/dd/yyyy)		

Mail to:

CalPERS Disability & Survivor Benefits Division • P.O. Box 2796, Sacramento, California 95812-2796



400 Q Street P.O. Box 942701 Sacramento, CA 94229-2701

888 CalPERS (or 888-225-7377) www.calpers.ca.gov

> PUB 37 February 2022

> > 2022.2.1