

# Report of a Working Group on Medicinal and Aromatic Plants



First Meeting, 12–14 September 2002, Gozd Martuljek, Slovenia D. Baričevič, J. Bernáth, L. Maggioni and E. Lipman, *compilers* 





IPGRI is a Future Harvest Centre supported by the Consultative Group on International Agricultural Research (CGIAR)



First Meeting, 12–14 September 2002, Gozd Martuljek, Slovenia D. Baričevič, J. Bernáth, L. Maggioni and E. Lipman, *compilers* 

The International Plant Genetic Resources Institute (IPGRI) is an independent international scientific organization that seeks to advance the conservation and use of plant genetic diversity for the well-being of present and future generations. It is one of 15 Future Harvest Centres supported by the Consultative Group on International Agricultural Research (CGIAR), an association of public and private members who support efforts to mobilize cutting-edge science to reduce hunger and poverty, improve human nutrition and health, and protect the environment. IPGRI has its headquarters in Maccarese, near Rome, Italy, with offices in more than 20 other countries worldwide. The Institute operates through three programmes: (1) the Plant Genetic Resources Programme, (2) the CGIAR Genetic Resources Support Programme and (3) the International Network for the Improvement of Banana and Plantain (INIBAP).

The international status of IPGRI is conferred under an Establishment Agreement which, by January 2003, had been signed by the Governments of Algeria, Australia, Belgium, Benin, Bolivia, Brazil, Burkina Faso, Cameroon, Chile, China, Congo, Costa Rica, Côte d'Ivoire, Cyprus, Czech Republic, Denmark, Ecuador, Egypt, Greece, Guinea, Hungary, India, Indonesia, Iran, Israel, Italy, Jordan, Kenya, Malaysia, Mauritania, Morocco, Norway, Pakistan, Panama, Peru, Poland, Portugal, Romania, Russia, Senegal, Slovakia, Sudan, Switzerland, Syria, Tunisia, Turkey, Uganda and Ukraine.

Financial support for IPGRI's research is provided by more than 150 donors, including governments, private foundations and international organizations. For details of donors and research activities please see IPGRI's Annual Reports, which are available in printed form on request from ipgripublications@cgiar.org or from IPGRI's Web site (www.ipgri.cgiar.org).

The European Cooperative Programme for Crop Genetic Resources Networks (ECP/GR) is a collaborative programme including most European countries aimed at facilitating the long-term conservation and the increased utilization of plant genetic resources in Europe. The Programme, which is entirely financed by the member countries and coordinated by IPGRI, is overseen by a Steering Committee composed of National Coordinators nominated by the participating countries and a number of relevant international bodies. The Programme operates through ten networks in which activities are carried out through a number of permanent working groups or through *ad hoc* actions. The ECP/GR networks deal with either groups of crops (cereals, forages, vegetables, grain legumes, fruit, minor crops, industrial crops and potato) or general themes related to plant genetic resources (documentation and information, *in situ* and on-farm conservation, inter-regional cooperation). Members of the working groups and other scientists from participating countries carry out an agreed workplan with their own resources as inputs in kind to the Programme.

The geographical designations employed and the presentation of material in this publication do not imply the expression of any opinion whatsoever on the part of IPGRI or the CGIAR concerning the legal status of any country, territory, city or area or its authorities, or concerning the delimitation of its frontiers or boundaries. Similarly, the texts and taxonomic definitions in these proceedings reflect the views of the respective authors and not necessarily those of the compilers or their institutions.

Mention of a proprietary name does not constitute endorsement of the product and is given only for information.

#### Citation:

Baričevič, D., J. Bernáth, L. Maggioni and E. Lipman, compilers. 2004. Report of a Working Group on Medicinal and Aromatic Plants. First meeting, 12-14 September 2002, Gozd Martuljek, Slovenia. International Plant Genetic Resources Institute, Rome, Italy.

ISBN 92-9043-633-6

IPGRI Via dei Tre Denari 472/a 00057 Maccarese, Rome, Italy

© International Plant Genetic Resources Institute, 2004

# CONTENTS

PART I. SUMMARY REPORT OF THE MEETING	1
Introduction Opening of the meeting / Welcome addresses Adoption of the agenda and selection of the Chairperson for the meeting	1 1 3
Presentations Conservation of medicinal and aromatic plants (MAPs) – needs and strategy Country reports Documentation and databases Methodological approaches in MAP conservation and evaluation	3 3 6 7
Discussion and recommendations	8
Conclusion	11
PART II. PRESENTED PAPERS	13
General papers	14
<b>Conservation strategies for medicinal and aromatic plants</b> <i>Peter Skoberne</i>	14
Sustainable use of medicinal and aromatic plants in Europe Susanne F. Schmitt and Susanne Honnef	19
<b>The origin of medicinal plants in Central Europe – an ecological approach</b> <i>Ernst Schneider</i>	21
Country reports Medicinal and aromatic plants in Austria	25 25
Wolfgang Kainz Medicinal and aromatic plant diversity in Bulgaria – protection, collection, study, use and conservation Kana Varbanova	27
Legal protection, conservation and cultivation of medicinal and aromatic plants in Croatia	34
<i>Zlatko Šatović</i> Genetic resources of medicinal and aromatic plants in Cyprus with emphasis on the selection, evaluation and management of <i>Origanum dubium</i> <i>Demetrios Droushiotis and Athena Della</i>	39
Current status of the collection of aromatic, culinary and medicinal plants in the Czech Gene Bank in Olomouc Karel Dušek	42
Medicinal and aromatic plants in Estonia Ulve Pihlik	44
Perspectives and achievements in genetic conservation of medicinal and aromatic plants in Hungary Jenő Bernáth and Éva Németh	46
Medicinal and aromatic plants in the Israeli Gene Bank (IGB) Eli Putievsky	57
<b>Conservation of medicinal and aromatic plants in Italy</b> <i>Carla Vender and Pietro Fusani</i>	63
Medicinal and aromatic plants in Latvia Ieva Zukauska	70

Conservation of medicinal and aromatic plants in Lithuania	73
<i>Jolita Radušienė</i> Status of medicinal and aromatic plants in the Republic of Macedonia F.Y.R.	82
Gjoshe Stefkov and Svetlana Kulevanova	-
Status of medicinal and aromatic plants in Malta	85
Everaldo Attard	
Medicinal and aromatic plants in the Nordic Countries Katarina Wedelsbäck Bladh	88
Medicinal and aromatic plants in Finland	91
Bertalan Galambosi	
The status of medicinal and aromatic plants in Poland	96
Zenon Węglarz and Anna Geszprych	
Medicinal and aromatic plants in Portugal – a survey	106
Rena Martins Farias	109
<b>Status of the Romanian medicinal and aromatic plant collection</b> Danela Murariu, Silvia Strajeru, Constantin Milica and Steluta Radu	109
Conservation of medicinal and aromatic plant genetic resources in Slovenia	114
Dea Baričevič, Alenka Zupančič, Anita Železnik-Kušar and Janko Rode	
Current status of medicinal and aromatic plants in Spain	118
Roser Cristóbal Cabau, Astrid van Ginkel and Federico Varela	
Activities on medicinal and aromatic plants at the Aegean Agricultural Research	
Institute	121
Ali Osman Sari and Bilgin Oguz Medicinal and aromatic plant production in the United Kingdom	128
Rosemary Cole	
Genetic resources of medicinal and aromatic plants of Yugoslavia – current situat	
and further prospects	130
Zora Dajić	
Documentation and databases	143
The Central Database of the Slovene Plant Gene Bank	143
Vladimir Meglič	
Research	146
Molecular tools for determining genetic variability	146
Branka Javornik	4 4 7
Genetic variability of native populations of oregano in Slovenia Jelka Šuštar-Vozlič	147
Jeiku Susiur-v 02in	
APPENDICES	151
	-
Appendix I. List of priority species/genera	151
Appendix II. Abbreviations and acronyms	152
Appendix III. Agenda	154
Appendix IV. List of participants	156

# **INDEX OF AUTHORS**

161

# PART I. SUMMARY REPORT OF THE MEETING

# Introduction

The newly established Working Group on Medicinal and Aromatic Plants (MAPs) of the European Cooperative Programme for Crop Genetic Resources Networks (ECP/GR) met for the first time in Gozd Martuljek, Slovenia, 12-14 September 2002. The meeting brought together 18 members representing 20 European countries and 12 observers, including Slovenian officials and scientists, representatives from the World Wide Fund for Nature (WWF-UK and WWF-TRAFFIC Europe) and a private consultant from Germany (see list of participants in Appendix IV).

# Opening of the meeting / Welcome addresses

**Mihaela Černe**, National Coordinator for ECP/GR in Slovenia welcomed the participants with the following address:

Dear Members of the Working Group on Medicinal and Aromatic Plants, distinguished guests from the Ministry of Agriculture, Forestry and Food (MAFF) and Ministry of Environment and Spatial Planning, and observers,

As National Coordinator for Slovenia I am glad that a new ECP/GR Working Group on Medicinal and Aromatic Plants was established and that Slovenia was chosen to host its first meeting. This is also the first time that Slovenia hosts an ECP/GR Working Group meeting.

Slovenia was invited to join the ECP/GR in 1993 and after 5 years of efforts, Slovenia joined the programme in the last year of Phase V (1998).

I would like to express my sincere thanks to the Ministry of Agriculture, Forestry and Food for the establishment of the National Commission and nomination of a National Coordinator for plant genetic resources (PGR), for the financial support to the Slovenian programme on PGR, and for the contribution to the ECP/GR.

My thanks go also to the ECP/GR coordinators for their useful suggestions and support regarding the formation of the National Commission and plant genetic resources (PGR) programme before Slovenia became an official member of ECP/GR and for continued cooperation since then.

The Slovenian Gene Bank was established in the frame of the late Yugoslav Gene Bank in 1988, although collections of indigenous landraces of bean and cabbage were established before World War II. New collections of maize, bean, cabbage, onion and buckwheat were established after World War II for breeding purposes. Landraces were used as a source material for Slovenian cultivars. Since then only maize accessions were properly stored, but data are available for the bean, cabbage and buckwheat collections for the study of genetic erosion. The national genebank is decentralized. Accessions are kept at three institutions: Biotechnical Faculty of the University of Ljubljana; Agricultural Institute of Slovenia in Ljubljana; and Institute for Hop and Brewery in Žalec. A standardized documentation system is used by all three institutions and also for forest genetic resources.

Collections of medicinal and aromatic plants are kept at the Biotechnical Faculty in Ljubljana and at the Institute for Hop and Brewery in Žalec.

I am very happy that the programme for Slovenian Plant Genetic Resources, which has been financed since 1996 by the Ministry of Agriculture, Forestry and Food, is now expanding and our researchers are well integrated in different ECP/GR Working Groups. I would also like to express my sincere thanks to the local organizer of this meeting, Dea Baričevič from the Biotechnical Faculty of the University of Ljubljana, who, in collaboration with Prof. Karl Hammer from the University of Kassel, Germany, prepared the proposal for the establishment of a new Working Group on medicinal and aromatic plants. This proposal was submitted to the ECP/GR Steering Committee at its mid-term meeting in St. Petersburg, Russian Federation, October 2001.

I wish all participants a pleasant stay in Gozd Martuljek and fruitful discussions. Welcome to Slovenia!

Janez Glavač (Ministry for Agriculture, Forestry and Food of Slovenia) made the following speech:

Ladies and gentlemen, experts and scientists,

I consider it a great pleasure and privilege to welcome you to the first meeting of the ECP/GR Working Group on Medicinal and Aromatic Plants on behalf of the Ministry for Agriculture, Forestry and Food of Slovenia as well as on behalf of our Minister, Mr Franc But.

The MAFF is honoured and very proud that the first meeting of the Working Group on Medicinal and Aromatic Plants is taking place in our country. This is certainly a recognition for our experts and scientists working in the field of plant genetic resources, with modest financial support from the state, but with great enthusiasm.

Slovenia is a small country and therefore we cannot afford to make big mistakes. Lack of attention to the conservation and sustainable use of medicinal and aromatic plants, anywhere in the world, would be a great and unreasonable mistake, with many unpredictable consequences to follow.

Because of the increased global interest in the use of medicinal and aromatic plants and their habitat loss and alteration, the development of a conservation strategy for these important natural resources is a necessity. To reach that objective, we wish you successful work at this meeting as well as in the future.

We would like to wish you also a pleasant stay here in Gozd Martuljek, on the sunny side of the Alps, surrounded with majestic mountains. We hope you will keep a pleasant memory of this particular occasion and of our country.

**Dea Baričevič** also welcomed all Working Group members and observers to the meeting on behalf of the Slovenian genebank and of Lorenzo Maggioni, the ECP/GR Coordinator, who was unable to attend. She indicated that an invitation had been sent to Melpo Skoula, from the MEDUSA Network<sup>1</sup>, who expressed interest to keep in contact but was unable to attend the present meeting due to other commitments. Vernon Heywood was also informed of the meeting and considered it an excellent development, and declared himself happy to cooperate with the Group, both personally and on behalf of ICMAP (International Council of Medicinal and Aromatic Plants). IUCN (International Union for the Conservation of Nature), FAO (Food and Agriculture Organization of the United Nations) and ISF (International Seed Federation) were also invited as observers but could not send any representative.

<sup>&</sup>lt;sup>1</sup> MEDUSA Network for the identification, conservation and use of wild plants in the Mediterranean region (http://medusa.maich.gr/network/).

#### Adoption of the agenda and selection of the Chairperson for the meeting

Dea Baričevič then presented the meeting agenda, which was accepted by the participants (see Appendix III).

The group agreed that Dea Baričevič and Jenő Bernáth would co-chair the meeting during the first day, taking alternate roles as Chairperson and Vice-Chairperson. It was also agreed that on the second day, Wolfgang Kainz (Austria) and Zlatko Šatović (Croatia) would cochair the morning sessions, and Eli Putievsky (Israel) and Zlatko Šatović the afternoon sessions.

# Presentations

The presentations given at the meeting are mentioned below in chronological order. Full papers, when available, are published in Part II of this report. The discussions held between the presentations and the ensuing recommendations made by the Group, leading to the elaboration of the workplan, are grouped and summarized in the section *Discussion and Recommendations* (see below, pages 8-11).

# Conservation of medicinal and aromatic plants (MAPs) – needs and strategy

#### The role of ECP/GR and IPGRI in MAP conservation

On behalf of the ECP/GR Secretariat, Elinor Lipman provided some background information in the two following presentations:

#### ECP/GR and the Working Group on Medicinal and Aromatic Plants

For the benefit of the many participants who were attending an ECP/GR meeting for the first time, the historical background, overall purpose and current structure of the ECP/GR programme were presented<sup>2</sup>, with particular focus on the steps leading to the establishment of the Working Group on Medicinal and Aromatic Plants within the Minor Crops Network:

- The recommendations of the Minor Crops Network Coordinating Group meeting in Turku, Finland, June 1999, were as follows:
  - Propose the establishment of a Working Group on Medicinal and Aromatic Plants to the Steering Committee
  - Dea Baričevič and Karl Hammer to develop a proposal for collaborative action, to be implemented in the context of a Working Group
  - Focal persons, in consultation with relevant experts, to identify crops/species for priority action, on the basis of agreed criteria for prioritization (risk of genetic erosion; economic importance; regional or subregional distribution; traditional knowledge in Europe)
  - Focal persons, in collaboration with experts from different parts of Europe, to compile information regarding: ex *situ* and *in situ* conservation status; distribution and level of utilization; list of experts/institutions; list of ongoing activities; elaboration of a conservation strategy to be proposed for further action.

<sup>&</sup>lt;sup>2</sup> Update at time of publication: the structure of the Programme has been re-defined by the ECP/GR Steering Committee during its end-of-phase VI meeting held 22-25 October 2003, Izmir, Turkey (see http://www.ecpgr.cgiar.org/Introduction/AboutECPGR.htm).

- The proposal to establish a Working Group was developed by Dea Baričevič and Karl Hammer as recommended and presented successfully at the mid-term meeting of the ECP/GR Steering Committee (14-17 October 2001, St. Petersburg, Russian Federation). The SC recommended that a Working Group on Medicinal and Aromatic Plants be established and that a meeting of the Working Group be held in 2002, considering the recent developments and increasing interest in these species.
- This present meeting is the concrete outcome of these recommendations. The activities listed in the proposal should form the basis for the development of the workplan of the WG on Medicinal and Aromatic Plants (MAPs), now that it is formally established. These activities include:
  - An inventory of natural populations of MAPs
  - A review of the acreage of MAPs under cultivation
  - A review of legal issues for the conservation of MAPs
  - An assessment of the quantities of MAPs collected from the wild and encouragement of the use of cultivated MAPs
  - Preparation of a list of potentially endangered/rare/vulnerable MAP species
  - Developing a strategy for the future development of a MAP conservation strategy
  - Preparation of a proposal for submission to the 6th EU Framework Programme.

The Web pages of the Minor Crops Network and of the Working Group on Medicinal and Aromatic Plants<sup>3</sup> were presented to the participants, who were invited to make comments and suggestions for their improvement.

Other important outcomes of the ECP/GR Steering Committee mid-term meeting in October 2001 were mentioned: in order to develop a strategy for the next Phase (VII), two task forces composed of a few Steering Committee members were established to discuss (1) the impact on PGR of recent developments in science, technology and international policy; and (2) how genebanks might implement relevant international agreements and their impact on their operation. A questionnaire sent to all Working Group Chairs and National Coordinators is being used to sound out opinions on future priorities and mode of operation of ECP/GR, to be defined during the Steering Committee meeting planned for October 2003.

# • IPGRI's contribution to the conservation and sustainable use of medicinal plant species

This presentation showed how the issue of MAP conservation fits into the global framework in which IPGRI operates. It was illustrated by the example of the IPGRI/IFAD project *"Enhancing the contribution of neglected and underutilized species to food security, and to incomes of the rural poor"*.<sup>4</sup> This project, started in 2001, focuses specifically on MAPs in the Central and West and North Africa (CWANA) region, Andean grains in Latin America and nutritious millets in Asia. The MAP species/genera considered in the CWANA region are the following:

Aloe spp. Boerhavia elegans Capparis spp. Coriandrum sativum Cuminum cyminum Flemingia congesta Glycyrrhiza glabra Lawsonia inermis Mentha piperita Nigella spp. Origanum syriacum Solenostemma arghel

<sup>&</sup>lt;sup>3</sup> http://www.ecpgr.cgiar.org/Workgroups/Med\_aromatic/med\_aromatic.htm

<sup>&</sup>lt;sup>4</sup> http://www.ipgri.cgiar.org/nus/docs/IFAD-NUS.doc

Examples of activities carried out by the project include:

- Strengthening or establishing local seed production
- Surveying the distribution of available genetic diversity and of traditional knowledge together with analyses of genetic erosion
- Investigations throughout the production-consumption chain
- Identification of improved agronomic and production procedures and value-adding strategies
- Analysis of market opportunities
- Research on nutritional value of the species, and characterization and evaluation work
- Development of networks
- Studies to identify policy failures

These areas of research might be considered by the WG on MAPs to define its own workplan.

#### **MAP** conservation strategies

Peter Skoberne (Ministry of Environment, Spatial Planning and Energy of Slovenia) gave an overview of the situation regarding plant conservation, with a detailed review of the legal instruments available at all levels:

- international treaties or conventions, including protocols and recommendations either at global level (RAMSAR Convention, World Heritage, CMS or Bonn Convention, CITES or Washington Convention, CBD, GPA...), regional level (the Bern Convention, the European Landscape Convention...) or sub-regional level (Alpine Convention, Barcelona Convention);
- supranational legislation such as the EU Habitat Directive and Endangered Species Regulation;
- global strategies such as the World Conservation Strategy (IUCN/UNEP/WWF 1980); Caring for the Earth (IUCN/UNEP/WWF 1991); and the Global Biodiversity Strategy (WRI/IUCN/UNEP 1992). Of special interest to this working group are the *Guidelines on the Conservation of Medicinal Plants* (WHO/IUCN/WWF 1993);
- ministerial processes (Environment for Europe, Protection of Forests in Europe)
- national legislation, the essential tool for implementation of these legal treaties and strategies.

Dr Skoberne concluded by saying that it is now time to move from the writing of papers to action. The basic cornerstone of our work should be to respect life and learn from plants, working "from the ground", but we cannot work alone. This is what networks are for!

*The full text of the presentation is included in Part II of this report (pages 14-18).* 

#### Sustainable use of medicinal and aromatic plants in Europe

Susanne Schmitt (WWF-UK) and Susan Honneff (WWF-Germany/TRAFFIC-Europe) *The abstract of the presentation is included in Part II (pages 19-20).* 

#### Origin of medicinal plants in Central Europe - an ecological approach

Ernst Schneider (Pharmacist and Biologist, PhytoConsulting) *The full text of the paper is included in Part II (pages 21-24).* 

# Country reports

Before the meeting, all Working Group members had been requested to prepare a country report covering the following topics:

- legal protection of MAP species and their natural habitats;
- *ex situ* conservation;
- existence of MAP inventory activities at national level, and if so, type of data recorded;
- review of the acreage of MAPs under cultivation;
- availability of information regarding the use of MAPs by processing industries (respective amounts of material of cultivated origin and of raw materials gathered in the wild);
- experiences in sustainable use of MAPs.

The following reports were presented at the meeting by the respective country representatives: Austria, Bulgaria, Croatia, Cyprus, Estonia, Hungary, Israel, Italy, Lithuania, Macedonia F.Y.R., Nordic countries, Poland, Romania, Slovenia, Turkey, United Kingdom and F.R. Yugoslavia.

Non-attending members (representatives from the Czech Republic, Malta and Portugal) provided contributions for publication in the proceedings.

All full papers available are included in Part II (see pages 25-142).

# Documentation and databases

# The European Internet Search Catalogue, EURISCO and the EPGRIS project

On behalf of IPGRI, Elinor Lipman presented the EPGRIS project for the Establishment of a Plant Genetic Resources Infra-Structure. This 3-year project (2000-2003) was developed within the ECP/GR Documentation and Information Network and was approved for funding within the Fifth Framework Programme of the European Union. The objective is to establish a European Internet Search Catalogue (EURISCO) with passport information of plant genetic resources maintained *ex situ* in Europe. The catalogue will be frequently updated and publicly accessible via Internet. Initial data sets will be derived from the European Central Crop Databases (ECCDBs); however the project will promote the creation of national inventories, which are planned to become the main source of data. PGR National Coordinators of the large majority of European countries have nominated national inventory focal persons. These people will be invited to attend three subregional meetings, to discuss coordination and standardization of the data flow from the national inventories to the central catalogue. The project partners will also provide technical support to the focal persons and a limited number of training visits to the main European documentation support centres will be arranged. EURISCO is seen as an important European contribution to the Clearing House Mechanism (CHM) of the Convention on Biological Diversity (CBD) and the implementation of the Global Plan of Action (GPA). A Web-based interface will allow easy searching of the European national inventories, in the same way as it is possible today to use SINGER (System-wide Information Network for Genetic Resources) to search the CGIAR collections and GRIN (Germplasm Resources Information System) to search the USDA collections. The catalogue will carry an important minimum set of passport data, frequently and automatically updated from the national inventories. These data are based on the revised version of the FAO/IPGRI Multi-crop passport descriptor list (MCPD), finalized in December 2001. The full list is available on-line at http://www.ecpgr.cgiar.org/Databases/Databases.htm.

The project has implications for the central databases that are often the main product of collaboration within the ECP/GR Working Groups. The idea will be to take the workload of collecting the passport data away from the central crop database managers, since these data will become directly accessible from the EURISCO catalogue. On the other hand, ECCDB

managers will be expected to dedicate more time to compile and analyze characterization and evaluation data. $^{5}$ 

# The Slovenian Gene Bank Database and the National Inventory

Vladimir Meglič (Agricultural Institute of Slovenia) The full text of the paper is included in Part II (pages 143-145).

#### Presentation of the MEDPLANT database

Dea Baričevič gave a demonstration of the MEDPLANT relational database, currently under development. The MEDPLANT database was established to hold data on flora, fauna, taxonomy and analysis for medicinal and aromatic plants (MAPs) of Central European and Mediterranean regions. The MEDPLANT system works on relational databases principles: collected data are arranged according to their characters in appropriate databases (systematics, geography, habitats, pedology, phytocoenoses, chemical analyses, varieties/cultivars). Pointers which connect specific data in these databases enable establishing mutual relationships between required data in the network. The objectives/advantages of this first version of the database, which offers user-friendly data management, are:

- rapid and easy input or output of desired/required data;
- the large database dimension enables fast processing of large data volumes;
- MEDPLANT is a multi-user system for a network;
- it is an open system which enables addition of new data types without changing the present structure;
- the MEDPLANT application is open to the addition of processing modules (models). The MEDPLANT graphic module enables the presentation of geographical data (e.g. maps) as well as pictures, and the establishment of their correlations with recorded data.

# Methodological approaches in MAP conservation and evaluation

# Molecular tools for determining genetic variability

Branka Javornik (Biotechnical Faculty, University of Ljubljana, Slovenia) *The abstract of the presentation is included in Part II (page 146).* 

#### Genetic variability of native populations of oregano in Slovenia

Jelka Šuštar-Vozlič (Agricultural Institute, Slovenia) *The full text of the paper is included in Part II (pages 147-149).* 

<sup>&</sup>lt;sup>5</sup> Update at time of publication: EURISCO was launched officially at the Final Conference of the EPGRIS Project, 11-13 September 2003, Prague, Czech Republic. A demo version of the catalogue is available at http://eurisco.ecpgr.org/

# **Discussion and recommendations**

A summary of discussions and recommendations leading to the elaboration of the workplan is presented below.

# Scope of the Working Group's activities

# • Preliminary definitions

#### What are MAPs?

The Group agreed that definitions were needed for "medicinal and aromatic plants" and the following were approved temporarily:

- Medicinal plants are plants used in official and traditional medicine
- Aromatic plants are plants used for their aroma and flavour

#### Geographical origin of MAP species

The WG will consider autochthonous European species (of which the centre of origin is located in Europe) and species which were domesticated in Europe or are well adapted to European ecological conditions.

# Long-term tasks

# Inventory of MAP genetic resources in Europe

Knowledge about available wild genetic resources is rather scarce. An inventory needs to be prepared of MAP distribution and abundance at a European level.

#### Conservation of MAP genetic resources in Europe

According to the country reports presented, a very high proportion of European MAP species on the market is gathered from the wild. The existing legislation at national and European levels does not sufficiently prevent the unsustainable exploitation of MAP natural resources. Only a limited number of species are officially protected but other important MAP species may be endangered. These species must be identified, conserved (*in situ* and/or *ex situ*) and proposed for official protection.

#### Characterization/evaluation of MAPs: development of descriptors at genus level

MAP species differ substantially from other crops (where descriptors are available) due to their content and high variability of secondary metabolites in different environments. The Group agreed that characterization is only possible when descriptors (at the genus level) are defined and that it would be important to prepare a standard list of descriptors to harmonize the data recording methodology, to increase reliability of recorded data and to eventually facilitate data exchange.

#### Development of a central MAP database

The WG agreed that access to and sharing of information on European MAPs would be greatly enhanced by the creation of a MAP database.

#### - Coverage

Given the large number of species concerned, it was agreed that if such a database were to be created it would initially be restricted to only a few priority species identified as defined below (section on short-term tasks).

#### - Data format

It was agreed that the data format should ensure compatibility with the EURISCO catalogue, i.e. FAO/IPGRI *Multi-crop passport descriptors* (second version, Dec. 2001<sup>6</sup>) with the 6 additional descriptors defined for EURISCO.<sup>7</sup>

#### - Financial support

The Group agreed that the creation of the database is not possible without financial support. Funding opportunities from international organizations (FAO, EC, etc.) or pharmaceutical companies which might be interested in MAP genetic resource conservation will be explored by the Chair of the WG.

Ernst Schneider kindly offered to assist in establishing contacts with potential donors from the pharmaceutical industry in Germany and his offer was accepted.

#### Short-term tasks

#### **Election of the Chair and Vice-Chair**

Before establishing the workplan for short-term activities, the Group considered it necessary to identify the Chairperson and Vice-Chairperson who would be responsible for ensuring the progress of the workplan and coordination between the WG members until the end of the next meeting of the Working Group. Dea Baričevič was elected as Chairperson and Jenő Bernáth was elected as Vice-Chairperson, both receiving warm congratulations from the Group for their contribution to this first meeting of the WG.

#### Selection of a list of priority species/genera

The Group agreed that it should concentrate its short-term activities on a small number of species/genera of importance to all and considered as needing urgent attention. A list of priority species /genera will be elaborated according to the workplan indicated below.

The methodology developed for these priority species/genera (e.g. inventory of existing material *in situ* and *ex situ*, definition of characterization descriptors, establishment of a database, etc.) will serve as a model for other species and will encourage appropriate activities to be carried out on MAPs at national level.

#### Workplan

- 1. Each country representative will send a list of 30 species/genera important at national level to the Vice-Chair of the WG by the **end of October 2002**. The list should be accompanied by background information on the selection criteria used.
- 2. After analyzing the national lists received, the Vice-Chair will select 10 species/genera and will circulate this priority list to all WG members by the **end of December 2002**.<sup>8</sup>

Note: the identification of the priority species will take in consideration (i) the CITES convention<sup>9</sup>; and (ii) the subregional distribution of the species/genera in order to ensure a balanced geographical distribution.

<sup>&</sup>lt;sup>6</sup> FAO/IPGRI's *Multi-crop passport descriptors* (version 2, December 2001) are available on-line (http://www.ipgri.cgiar.org/system/page.asp?frame=catalogue/select.asp).

<sup>&</sup>lt;sup>7</sup> The document EURISCO Descriptors for uploading information from National Inventories to EURISCO was distributed at the meeting. The descriptors are also available on-line (http://www.ecpgr.cgiar.org/epgris/Tech\_papers/EURISCO\_Descriptors.doc).

<sup>&</sup>lt;sup>8</sup> Update at time of publication: the list of priority species has been elaborated and circulated to all members by the Vice-Chair (Appendix I).

<sup>&</sup>lt;sup>9</sup> Convention on International Trade in Endangered Species of Wild Fauna and Flora (http://www.cites.org).

# Development of MAP descriptors for the priority list

It was agreed that it would be more effective to make use of descriptor lists already available for species which have some degree of similarity to MAPs (e.g. IPGRI's descriptors for *Allium* spp., *Piper nigrum*, *Elettaria cardamomum*). These would be modified in order to fit MAP specificities. To illustrate this, D. Baričevič presented a selection of relevant descriptors taken from *Allium* and cardamom lists. After discussion, the Group agreed on the following workplan:

# Workplan

- 1. Dea Baričevič, in consultation with V. Meglič, will prepare a proposal for a list of characterization descriptors, to be circulated to all WG members **before the end of 2002.**
- 2. After the priority list of species/genera has been identified by the Vice-Chair and validated by the Working Group, D. Baričevič will refine the descriptor list with regard to specific characters of the 10 selected species, and send back the proposed descriptor list to all WG members within two months after reception of the priority list of species/genera.<sup>10</sup>

# Inventory of MAP populations at national level

On the basis of the priority list species, each member of the WG should make all possible efforts to ensure that an exhaustive survey of natural populations of the selected MAPs is carried out in her/his country, in order to provide information for a European MAP genetic resources inventory.

# Workplan

At the next WG meeting, WG members will report progress on surveys made in their country and the responsible institute for compiling the European inventory will be defined.

#### **Research/training activities**

#### Recommendations

- The Working Group encourages collaboration between national programmes working on the same plants/groups of plants. The Chair and Vice-Chair of the WG should facilitate collaboration and coordination of target teams.
- The Working Group recognizes the need for the development of harmonized methodologies/protocols (sampling and conservation techniques, etc.) by the national and international research programmes. The Chair and Vice-Chair of the WG will seek funding from relevant international institutions.
- The Working Group encourages the collectors to provide specimens to the national herbarium collections.

<sup>&</sup>lt;sup>10</sup> A provisional list of descriptors has been elaborated according to the decisions made at the first meeting of the Working Group on MAPs and will be available on-line at http://www.ecpgr.cgiar.org/Workgroups/Med\_aromatic/med\_aromatic.htm. This list is adapted from other descriptor lists produced by IPGRI. It is not final but represents a proposal open for discussion at the next Working Group meeting.

# Next meeting of the Working Group

Considering the urgency of implementing activities on MAP conservation in Europe, and the number of issues to be addressed, the WG agreed that it would be important to meet again within a short time frame.

#### Recommendation

The Working Group recommends that another meeting be organized **no later than 2004** in order to assess the progress achieved in the implementation of the workplan.

# Conclusion

The section *Discussion and Recommendations* of the report was presented to the participants and was approved with some modifications.

The organizers thanked the participants for their high degree of involvement and valuable inputs, and with best wishes to all for a fruitful implementation of the workplan, the meeting was closed.

# **PART II. PRESENTED PAPERS**

General papers	14
Conservation strategies for medicinal and aromatic plants	14
Sustainable use of medicinal and aromatic plants in Europe	19
The origin of medicinal plants in Central Europe – an ecological approach	21
Country reports	25
Medicinal and aromatic plants in Austria	25
Medicinal and aromatic plant diversity in Bulgaria – protection, collection, study, use and conservation	27
Legal protection, conservation and cultivation of medicinal and aromatic plants	
in Croatia	34
Genetic resources of medicinal and aromatic plants in Cyprus with emphasis on	
the selection, evaluation and management of Origanum dubium	39
Current status of the collection of aromatic, culinary and medicinal plants in the	
Czech Gene Bank in Olomouc	42
Medicinal and aromatic plants in Estonia	44
Perspectives and achievements in genetic conservation of medicinal and	
aromatic plants in Hungary	46
Medicinal and aromatic plants in the Israeli Gene Bank (IGB)	57
Conservation of medicinal and aromatic plants in Italy	63
Medicinal and aromatic plants in Latvia	70
Conservation of medicinal and aromatic plants in Lithuania	73
Status of medicinal and aromatic plants in the Republic of Macedonia F.Y.R.	82
Status of medicinal and aromatic plants in Malta	85
Medicinal and aromatic plants in the Nordic Countries	88
Medicinal and aromatic plants in Finland	91
The status of medicinal and aromatic plants in Poland	96
Medicinal and aromatic plants in Portugal – a survey	106
Status of the Romanian medicinal and aromatic plant collection	109
Conservation of medicinal and aromatic plant genetic resources in Slovenia	114
Current status of medicinal and aromatic plants in Spain	118
Activities on medicinal and aromatic plants at the Aegean Agricultural	
Research Institute	121
Medicinal and aromatic plant production in the United Kingdom	128
Genetic resources of medicinal and aromatic plants of Yugoslavia –	
current situation and further prospects	130
Documentation and databases	143
The Central Database of the Slovene Plant Gene Bank	143
Research	146
Molecular tools for determining genetic variability	146
Genetic variability of native populations of oregano in Slovenia	147

# **General papers**

#### Conservation strategies for medicinal and aromatic plants

#### Peter Skoberne<sup>11</sup>

Environmental Agency of the Republic of Slovenia, Ljubljana, Slovenia

#### Introduction

This paper gives a broad framework regarding plant conservation, especially in relation to plant use, highlighting international legislation and emphasizing its implementation at the national level.

#### Nature conservation and plants

The vital role of plants is usually underestimated in our everyday life. We hardly imagine and recognize their importance as life supporters (transformers of solar energy, oxygen producers,  $CO_2$  fixers), their use for food, spices, medicinal purposes, natural resources for timber, oil, fibres, etc.

Exploiting the many possible uses for plants requires wisdom. With new technologies we are inventing new ways of using plants but on the other hand we are losing a lot of wisdom collected within communities closely related to and dependent on nature.

Common sense suggests that we should respect plants and find sustainable ways to use them, as our lives are directly dependent on conserving their diversity.

Thus it is very logical that early conservation ideas in Europe in the second half of the 19<sup>th</sup> century were connected with plant conservation. For instance, in a part of what is now Slovenian territory, edelweiss (*Leontopodium alpinum*) has been protected since 1896.

Species conservation was later integrated into a broader concept of "biodiversity", a term widely used in biological circles since 1987. Finally, at the Rio Earth Summit (UNCED, United Nations Conference on Environment and Development) in June 1992 the expression "biodiversity" was introduced in the political vocabulary, mostly through the signature of the Convention on Biological Diversity (CBD). But before we take a closer look at this important international treaty, let us have a brief overview of various legal instruments concerning plant conservation.

#### **Overview of legal instruments**

Different legal instruments are available according to geographic scope and basic aim. As threats for plants are not confined within national borders, international legal instruments are essential, especially as the responsibility for species protection is a global one. It is a responsibility of mankind. Major levels are:

#### • International treaties (conventions) including protocols and recommendations

Conventions deal with international problems. Countries commit themselves to common goals and implement them in a coordinated way through national legislation. Regarding

<sup>11</sup> Address at time of publication:

Ministrstvo za okolje, prostor in energijo (Ministry of Environment, Spatial Planning and Energy), Dunajska 47, 1000 Ljubljana, Slovenia.

Tel.: (386-1) 478 7157 / Fax: (386-1) 478 7424 / Email: peter.skoberne@gov.si

11 (2004)

geographical scope we are talking about global, regional and sub-regional conventions. The main treaties are presented in Table 1.

Logo	Name of the treaty	Place, year of signature	Number of parties (year)
	Global level		
Ramsar	Convention on Wetlands of International Importance, especially as Waterfowl Habitat (Ramsar Convention)	Ramsar, 1971	130 (2002)
A DATE OF CONTRACT OF THE OWNER	Convention Concerning the Protection of the World Cultural and Natural Heritage (World Heritage Convention)	Paris, 1972	161 (2001)
<b>S</b> TS	Convention on International Trade in Endangered Species of Wild Fauna and Flora (CITES or Washington Convention)	Washington, 1973	150 (2000)
CMS	Convention on the Conservation of Migratory Species of Wild Animals (CMS or Bonn Convention)	Bonn, 1979	70 (2000)
	Convention on Biological Diversity (CBD)	Rio de Janeiro, 1992	178 (2000)
	Regional level (European	)	
	Convention on the Conservation of European Wildlife and Natural Habitats (Bern Convention)	Bern, 1979	45 (2003)

# Table 1. International treaties in the field of nature conservation

Sub-regional level (concerning Europe)	

Florence, 2000

European Landscape Convention

A.	Alpine Convention	Salzburg, 1991	9 (1999)
	Convention for the Protection of the Marine Environment and the Coastal Region of the Mediterranean (Barcelona Convention)	Barcelona, 1976	21 (2000)

# • Supranational legislation (e.g. European Union)

Unlike international treaties that cannot be directly implemented, the legislation of the European Communities has an immediate legal effect on the member states. Most important for plant conservation are:

- The Habitat Directive (Council Directive 92/43/EEC of 21 May 1992 on the conservation of natural habitats and of wild fauna and flora OJ L 206, 22.7.1992) defining a list of plant species (Annex II) that require habitat protection and are part of the NATURA 2000 ecological network, a list of strictly protected plants (Annex IV) and a list of plants that can be utilized in a managed way (Annex V).
- The Endangered Species Regulation (Council Regulation (EC) No. 338/97 of 9 December 1996 on the protection of species of wild fauna and flora by regulating trade therein OJ L 61, 3. 3. 1997) regulates the trade of threatened species.

# • Strategies

Long-term goal setting and a vision for conservation are set up by strategic documents. Some global documents that were the basis for the preparation of some international conventions (e.g. the CBD) and national activities are mentioned below.

- 1980: World Conservation Strategy (IUCN, UNEP, WWF)
- 1991: Caring for the Earth (IUCN, UNEP, WWF)
- 1992: Global Biodiversity Strategy (WRI, IUCN, UNEP)

Specially focused on medicinal plants are the *Guidelines on the conservation of medicinal plants* (WHO, IUCN, WWF), published in 1993. Selected guidelines, more related to the topic of our meeting, are mentioned below:

- **basic studies:** study traditional knowledge of plant uses, identify medicinal plants, study distribution and ecology;
- **utilization:** wherever possible, to cultivate medicinal plants as the source of supply; ensure sustainable collecting from the wild;
- *in situ* and *ex situ* conservation of medicinal plant populations;
- build **public support**, ensure equitable sharing of benefits.

In the framework of the CBD the *Global Strategy for Plant Conservation* was developed in 2002. The overall goals of the strategy are quite ambitious:

- no species of wild flora to be endangered by international trade;
- 30% of plant-based products derived from sources that are sustainably managed;
- the decline of plant resources, and associated local and indigenous knowledge, innovations and practices that support sustainable livelihoods, local food security and health care, to be halted.

These goals were further elaborated at the European level through the Planta Europa Network in the *European Plant Conservation Strategy* (2002) which deals with specific regional aspects, going in some cases beyond global goals, setting clear goals and targets. Target 3.1 is specially related to conservation and use of plants: *"Best practise for the conservation and sustainable use of medicinal plants (and other sociologically important plants) identified and promoted to relevant policy-makers."* 

# • Ministerial processes

Ministerial processes can also serve plant conservation. Most relevant are *Environment for Europe* (meeting of ministers responsible for the environment) and *Protection of Forests in Europe* (ministers responsible for forests).

# • National legislation

This is the most crucial part of the system of legal instruments as the essential tool for implementation. The success of implementation of international treaties and strategies depends on the quality of national legislation and on the level of liability.

# **Convention on Biological Diversity (CBD)**

This treaty is the most recent and the most sophisticated of all global conventions in the field of nature conservation.

In June 1987 UNEP convened an *Ad hoc* Working Group of Experts on Biological Diversity to harmonize existing biodiversity-related conventions. At its very first meeting, the Group agreed on the need for a binding international agreement on the overall problem of biological diversity. In May 1988, UNEP established another *Ad hoc* Working Group of Experts on Biological Diversity with a mandate to prepare an international legally binding instrument for the conservation and sustainable use of biological diversity. It was instructed to take into account *"the need to share costs and benefits between developed and developing countries and the ways and means to support innovation by local people"*. In 1991, the *Ad hoc* Working Group evolved into an Intergovernmental Negotiating Committee (INC). The INC held seven working sessions to negotiate and adopt the text of the Convention on Biological Diversity.

Finally on 22 May 1992 in Nairobi the final text of the Convention was agreed (this important day is celebrated every year as "International Day for Biological Diversity").

The Convention was opened for signature on 5 June 1992 during the Rio Earth Summit, where it received over 150 signatures. UNEP then convened an Intergovernmental Committee on the Convention on Biological Diversity which held two meetings to prepare, among other things, the first meeting of the Conference of the Parties (COP), the Convention's supreme body.

The Convention was formally adopted at the UNCED in Rio, entering in force on 29 December 1993, 90 days after the 30<sup>th</sup> ratification.

The Cartagena Protocol on Biosafety was adopted in 2000.

The expression "biodiversity" is broadly defined in the Convention and encompasses all living forms at genetic, species and ecosystem levels. The Convention has three main goals:<sup>12</sup>

- the conservation of biological diversity,
- the sustainable use of the components of biodiversity, and
- the fair and equitable sharing of the benefits arising from the use of genetic resources.

All three goals are very relevant to the work with medicinal plants.

They are reflected in obligations. It is obvious that they are very broadly defined and the more detailed elaboration is upon the further development of the convention through its bodies (e.g. COP; Subsidiary Body on Scientific, Technical and Technological Advice, SBSTTA) as well as through national implementation.

# The main obligations are:

to adopt national strategies, plans or programmes: the main improvement of the CBD is that the responsibility for the biodiversity convention is not restricted to a particular body but everyone is a stakeholder in this process and cannot avoid responsibility. Thus the CBD strategy and its implementation concern all economic sectors and the general public, and is a splendid opportunity to deliver the message of the importance of biodiversity and the need for its conservation;

<sup>&</sup>lt;sup>12</sup> The text of the CBD is available at http://www.biodiv.org/convention/articles.asp

- to integrate biodiversity conservation concerns into relevant sectors. The CBD formalized in a political sense the changing nature conservation paradigm: a shift from confrontation of nature conservationists and all others (e.g. developers) to their harmonization;
- identification of processes which have significant adverse effects a possibility for preventive measures and instruments that influence general processes and are not only focused on particular areas or species;
- Clearing House Mechanism (CHM) an information system for exchange of knowledge worldwide.

# What next?

The easy part – writing strategies and treaties – is definitely over. We have enough good instruments, so it is time for action. But all action has to be based on personal commitment towards plants: they have to be regarded as living beings that are an integral part of a larger system. They have a role and function in it. We must take this into account when planning to use or actually using plants. The basic cornerstone of our work should be: *respect life and learn from plants*!

#### Sustainable use of medicinal and aromatic plants in Europe<sup>13</sup>

#### Susanne F. Schmitt<sup>1</sup> and Susanne Honnef<sup>2</sup>

<sup>1</sup> WWF-UK, Panda House, Weyside Park, Godalming, United Kingdom <sup>2</sup> WWF-Germany/TRAFFIC-Europe Germany, Frankfurt, Germany

The trade in European medicinal plants is long established but has been growing rapidly over the past decade. An estimate 150 European medicinal and aromatic plants (MAPs) are threatened in at least one European country by this trade and by habitat loss. The conservation community, concerned practitioners and the more aware consumer are calling for sustainable herbal products. To date only few companies are concerned about sustainable and ethical sourcing. Cultivation is generally seen as the main solution. Indeed, there is much to be said for cultivation both from a commercial as well as conservation point of view. In this paper, however, we would like to emphasize that cultivation cannot be the sole solution in the context of a complex trade in many hundreds of species, predominantly harvested from the wild, providing livelihoods for large numbers of people in numerous European countries. Efforts of domestication should be coupled with measures to achieve sustainable management for controlled wild harvesting.

In this context a number of potential strategies aimed at more sustainable sourcing are highlighted and some of the existing initiatives of WWF-UK and WWF-Germany/TRAFFIC-Europe Germany presented. The relevance of the European Plant Conservation Strategy (http://www.plantaeuropa.org/html/plant\_conservation\_strategy.htm) and its specific MAP target, imbedded in the wider context of the newly adopted Global Strategy for Plant Conservation of the Convention on Biological Diversity (CBD) (http://www.biodiv.org) are stressed.

We hope that the ECP/GP Working Group on Medicinal and Aromatic Plants takes the points raised into consideration and seeks collaboration with the wider MAP conservation community, interested companies and government bodies.

#### Information sources

Aumeeruddy-Thomas, Y. 2000. Medicinal plants in the hidden land of Dolpo: working with Himalayan healers at Shey Phoksundo National Park. People and Plants Video (26 minutes).

- Garg, M., S. Honnef and R. Melisch. 2002. Medizinalpflanzen: rechtliche Rahmenbedingungen und Möglichkeiten der Verankerung von Prinzipien der Nachhaltigkeit. Diskussionsvorlage für das 2. AG Treffen zum Thema "Nachhaltige Nutzung von Heil-, Kosmetik- und Gewürzpflanzen" am 24.04.2002 in Schwäbisch-Gemünd [Medicinal plants: legal prevailing conditions and possibilities to embody principles of sustainability. Contribution to a discussion at the 2<sup>nd</sup> Working Group Meeting on "Sustainable utilization of medicinal, cosmetic and spice plants", 24.04.2002, Schwäbisch Hall, Germany]. WWF-Germany/TRAFFIC-Europe Germany (unpublished report).
- Laird, S.A. and A.R. Pierce. 2002. Promoting sustainable and ethical botanicals: strategies to improve commercial raw material sourcing. Rainforest Alliance, New York (http://www.rainforest-alliance.org/news/archives/news/4.html).
- Lama, Y.C., S.K. Ghimire and Y. Aumeeruddy-Thomas. 2001. Medicinal plants of Dolpo: Amchis' knowledge and conservation. WWF Nepal program, Kathmandu. 150pp.
- Lange, D. 1998. Europe's medicinal and aromatic plants: their use, trade and conservation. Traffic International, Cambridge, United Kingdom. 77pp.

<sup>&</sup>lt;sup>13</sup> Summary of the presentation made at the meeting.

- WHO (World Health Organization). 2004. WHO guidelines on good agricultural and collection practices (GACP) for medicinal plants (http://www.who.int/medicines/library/trm/medicinalplants/agricultural.shtml).
- WWF-Germany. 2000. Apotheke Wildnis: Naturmedizin boomt auf Kosten der Natur [Drugstore Wilderness: Natural medicine booms at nature's expense]. WWF Journal 4/2000.

#### The origin of medicinal plants in Central Europe – an ecological approach

#### Ernst Schneider

PhytoConsulting, Marklkofen, Germany

When discussing medicinal and aromatic plants (MAPs), different points of view can be adopted. The genetic science deals with collecting plants and describing the different origins of plant genetic resources, while the pharmaceutical science only considers quality parameters such as identity, purity and the contents of active ingredients. Scientists in the pharmaceutical industry are under pressure from the marketing departments, striving to obtain higher contents, better quality and a distinguishable product. But all are dependent on the agronomist as primary supplier, who is only looking for highest yield.

When discussing MAP genetic resources these different opinions should be considered. And, most importantly, the optimal ecological conditions for plant growth must be known.

#### Worldwide origin

To learn about the most important medicinal plants used in Europe, some statistics and a look at the origin of medicinal plants in the pharmacopoeia are necessary. Some figures for the market in medicinal plants used in Germany are given in Table 1. In recent decades the number of medicinal plants in use has decreased and the demand in terms of quantity has increased.

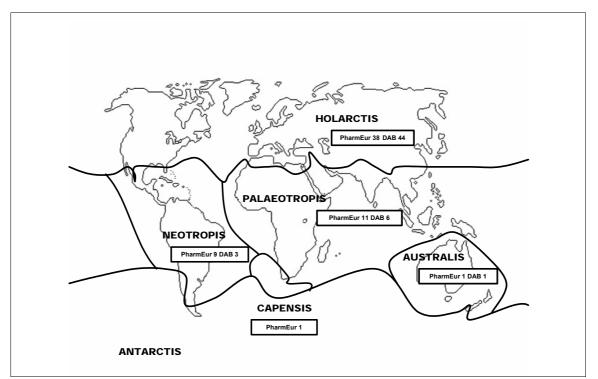
	•			
ar		No. of species	Amount (t)	References
	Medicinal plants used in Germany			
35	Plants used by one company	400		pers. comm.
36	BGA Aufruf Nr.16 1986 - medicinal plants in use	708		BGA 1986
94	Commission E monographs - evaluated	188		Blumenthal 1998
93	List of traditional plants	193		BGA 1993
01	Traditional herbal medicinal products	1045		Gaedcke 2003
01	Deutsches Arzneibuch Stand - plant monographs	75		Gaedcke 2003
01	European Pharmacopoeia plant monographs	71		Gaedcke 2003
	Importation data			
79	Amount of herbs imported into Germany		27900	Lange 1997
94	Amount of herbs imported into Germany		43900	Lange 1997
	Amount of herbs imported into Germany			43900

Table 1. Number of species used and amounts of medicinal plants imported in Germany

BGA = Bundesgesundheitsamt

The worldwide origin of the medicinal plants used in Europe is illustrated in Fig. 1. Most of the species used have their origin in the holarctic region of Eurasia and North America and in the palaeotropic region of Africa.

Examples will be presented from the alpine area of Central Europe, from certain valleys in southern Europe, from tropical West Africa and from the arid zones of Southern Africa.



**Fig. 1.** Floristic regions of the world with the number of medicinal plants used in the pharmacopoeia originating in the different regions (PharmEur = European pharmacopoeia; DAB = German pharmacopoeia).

#### Ecology of medicinal plants

The ecological parameters influence not only plant growth but also the physiological conditions and in parallel the quality of medicinal properties.

#### • Vegetation ecology

Most plants are adapted to growing in a wide variety of ecosystems, but some are dependent on the particular conditions of their vegetation unit.

The first example is that of the willow species (*Salix* spp.) providing "green aspirin". The quality is described in the European Pharmacopoeia and only a few species contain the high content of salicin required. A special problem with these species is the production of high yield. According to distribution maps of the most important species, *Salix purpurea* L. and *S. daphnoides* Vill. in Central Europe, the first is fairly equally distributed and the latter is found only alongside alpine rivers. Samples with a high salicin content have to be selected from collections along transects through the gallery forests of alpine rivers. Not only is the high content important but also suitability to cultivation. A very good breed of *Salix* eventually failed because of roe deer foraging leading to destruction of the cultivated crop.

Another example of a famous medicinal plant dependent on very special conditions of its vegetation unit is Spanish arnica (*Arnica montana* L. subsp. *atlantica*) that only grows in Galicia, northern Spain. Because of its special chemical composition and lower allergenic potency the Spanish origin is preferred. The species is under threat in its natural habitat because of changing ecological conditions. Decades of wild crafting were not harmful to the species but the improvement of the marshy meadows along the typical rias valleys preferred by the plant caused disappearance of the species.

#### Centres of origin and diversity

The ecological conditions in the centre of origin and diversity of the species are very important. Only limited information is available about these centres for medicinal plants, and in some cases it will be difficult to identify these owing to the long history of cultivation.

Rosella, a favourite herbal beverage in Europe brewed from the red flower calyx of *Hibiscus sabdariffa*, has its centre of origin and diversity in the Sahel area in western Africa, the so-called "non-centre A2" according to Harlan (1971). *Hibiscus sabdariffa* L. var. *ruber* is not only used as herbal tea but also, in its place of origin, in a traditional sauce with millet dishes. The species is better known as the source of the fibre kenaf.

For further use as a beverage or for other medicinal or aromatic uses the variability of the calyx is important. As usual in the centre of diversity, this variability can be found, and even the colour of the calyx is very variable.

#### Physiological ecology

The quality of the medicinal properties of a plant depends on the contents of secondary metabolites. Plant metabolism and the physiological conditions of the plant are influenced by ecological parameters. The very harsh conditions of arid zones are best to demonstrate this influence on active ingredients of medicinal plants.

A very suitable example is devil's claw (*Harpagophytum procumbens* DC.) growing in the bush savannah of the Kalahari in southern Africa. Because of severe wild crafting the species was considered as endangered. Due to its adaptability in terms of seed germination the plant is able to survive under hard conditions and has a good regeneration rate. The secondary root tuber is used as herbal remedy in rheumatic diseases. The main trait of interest is the level of harpagoside – one of the active ingredients. When testing many single plants it was found that the genetic variation in harpagoside content is exceeded by the influence of many environmental and other factors: precipitation, nutrients (phosphorus is a limiting factor in the Kalahari), age of mother plant, age of secondary tuber and competition with other plants. Removing the competition of other plants on vegetation-free plots results in an astonishing increase in the growth of *Harpagophytum procumbens*. Influenced by higher precipitation in recent decades, the growth of other bushes in the Kalahari increased competition and this may be an important reason for the endangering of *Harpagophytum*.

#### Conclusions

The points to consider when discussing future cooperation in collecting and describing MAP genetic resources are summarized below.

From the scientific point of view, the pharmaceutical/food quality of plant material is most important. The ecological conditions of the original habitat and genetic properties are the basis of the variation in quality. To select proper agricultural conditions for cultivation it is necessary to know the ecological tolerance of the species. Interdisciplinary scientific research may be necessary to collect the necessary data.

For the agronomist, high yield and good prices are the most important criteria. He must ensure good management for quality, for which he will depend on scientific knowledge.

The future legal conditions are also very important. In the future herbal market there will be several categories of products: medicinal plant products, traditional herbal remedies and products called food supplements with functional properties.

As mentioned above (Table 1) the number of species used as MAPs has fallen in recent years. With the legal framework for food supplements with functional properties that will be established in future years the number of species used will increase once more. All scientists involved in MAP research will have to cope with this challenge.

The solution must be an interdisciplinary effort of pharmacognosy, ecology and plant genetics to cooperate in building up a knowledge database of MAP ecological requirements.

It is highly recommended to elaborate pharmacognostic and ecological fact sheets for medicinal plants, and the data should be included in the characterization descriptors for MAP genetic resources.

#### Literature

- BGA. 1986. Aufruf Nr. 16 zum Einreichen von wissenschaftlichem Erkenntnismaterial über Arzneimittel zur Aufbereitung [Official call for information on medicinal plants in use]. Bundesanzeiger Nr. 99 vom 4.6.1986.
- BGA. 1993. 21. Bekanntmachung über die Verlängerung der Zulassungen. Stoffe mit traditionellen Indikationsangeben [Official list of traditional medicinal plants]. Bundesanzeiger Nr. 119, S. 6015 vom 1.7.1993.
- Blumenthal, M., editor. 1998. The Complete German Commission E Monographs: Therapeutic Guide to Herbal Medicines. Integrative Medicine Communications, Austin.
- De Bolos, A. 1948. El *Arnica montana* en la Peninsula Iberica [*Arnica montana* in the Iberian Peninsula]. Agronomia lusitana 10:113.
- Gaedcke, F. and B. Steinhoff. 2003. Herbal Medicinal Products. Scientific and Regulatory Basis for Development, Quality Assurance and Marketing Authorisation. Medpharm Scientific Publishers, Stuttgart
- Heinrich, M. and J. Leimkugel. 1999. Arzneidrogen im deutschen und europäischen Arzneibuch [Medicinal drugs in the German and European pharmacopoeia]. Zeitschrift für Phytotherapie 20:264-267.
- Hörandl, E. 1992. Die Gattung *Salix* in Österreich [The genus *Salix* in Austria]. Abhandlungen der zoologisch-botanischen Gesellschaft in Österreich 27, Wien.
- Lange, D. and U. Schippmann. 1997. Trade survey of medicinal plants in Germany. A contribution to international plant species conservation. Bundesamt für Naturschutz (BfN), Bonn.
- Menßen, H.G. and K. Staesche. 1974. Hibiscusblüten, *Hibisci flos* Herkunft, Morphologie und Anatomie [*Hibiscus* flowers, *Hibisci* flos origin, morphology and anatomy]. Deutsche Apotheker Zeitung 114:1211-1216.
- Schneider, E. 1997. Sustainable use in semi-wild populations of *Harpagophytum procumbens* in Namibia. Medicinal Plant Conservation, Newspaper of the IUCN Medicinal Plant Specialist Group (Bonn) 4:7-9.

Willert, D.J. von and E. Schneider. 2001. Teufelskralle-Anbau und Wildsammlung – Ein Beitrag zur pharmakognostischen Ökologie [Devil's claw cultivation and wild crafting – an example of pharmacognostic ecology]. Deutsche Apotheker Zeitung 141(6):683-688.

# **Country reports**

# Medicinal and aromatic plants in Austria

Wolfgang Kainz

Austrian Agency for Health and Food Safety – AGES Linz, Austria

#### Introduction - General information on the Austrian collections

In 2002 the former Federal Office of Agrobiology became part of the Austrian Agency for Health and Food Safety and was renamed "Austrian Agency of Health and Food Safety – AGES Linz". The new agency is a merger of 19 Austrian institutes dealing with human healthcare, food analysis and agriculture. It belongs to the ministries of Health, Environment and Agriculture. The reason for the establishment of this agency was to encourage synergy, reducing costs for the government.

The Austrian seed collections are well documented as far as the state genebanks are concerned. The *Index Seminum Austriae*, survey of the seed collections in Austria according to the multicrop passport descriptor format, is available on-line.

These seed collections are held in the following institutions:

- Organizations funded by the district government:
  - Genebank Tyrol, maintaining the oldest cereal collection in Austria, established in the 1920s, which consists mainly of cereals grown in the alpine regions.
  - Landesversuchsanlage Wies/Styria, maintaining "special crops" such as medicinal plants, spices, traditional oil plants (e.g. Styrian oil pumpkin) and vegetables. They serve as experimental stations under Styrian climatic conditions.
- Organization funded by the federal government:
  - The Austrian Agency for Health and Food Safety, maintaining the largest collection in Austria with mainly cereals for the pre-alpine and pannonical climate areas, a traditional poppy collection, and a medicinal plant collection started in 1898.
- Private organizations
  - Arche Noah Association, with a large vegetable collection, but no detailed passport information published so far. Data are not included in the Index Seminum Austriae yet. This will be changing in the near future.
  - Several local associations maintaining traditional fruit trees in ex situ arboreta.

Details of the collections (excluding the cereal collections) are given in Table 1.

	Crops	No. of accessions	Origin
Landesversuchsanlage Wies/Styria	special crops, vegetables	260	Austrian
AGES-Linz	special crops	250	Austrian/German
	vegetables	700	Austrian Phaseolus
	medicinal plants, spices*	590	European
	poppy**	150	Austrian landraces

#### Table 1. The Austrian collections

\* This collection was set up in 1898 with importance as a spice-tea store and has increased in importance since the renewed interest in natural products in the 1980s.

\*\* This collection was set up in 1968 with the main task of collecting the last existing landraces of cereals and poppy. In 2003 the genebank collections of the Vienna and Linz institutes were concentrated in Linz.

# Legal protection

The Red list of endangered species is updated every few years.

#### Sustainable use of medicinal and aromatic plants (MAPs) in Austria

Over 80% of the different species of medicinal plants cultivated in Austria are selections of wild plants, but are mainly distributed as cultivars. Most of these selections are very old and their origin can no longer be verified. Advanced cultivars are rather rare.

- The cultivation and processing are carried out by:
- seed companies
- agricultural cooperatives working as seed companies
- agricultural associations of farmers.

# Use of MAPs

MAPs are used mainly for the production of:

- teas (of herbs and fruits)
- single herbs or mixtures of herbs in small packages (e.g. Petroselinum or Carum)
- foodstuffs with a bacteriostatic effect (*Thymus vulgaris, Origanum vulgare*) used as dry matter directly; this is increasingly important for the large number of farmers using organic/biodynamic methods in Austria.

Only the production and packaging of medicinal and aromatic plants is done in Austria. For the processing/extraction itself, semi-processed products are exported to Switzerland or Germany.

Production of poppy should be mentioned separately because of its high volume of 1000 to 1500 tonnes per year, grown on an area of over 1000 ha. It is only used in traditional food prepared in home kitchens and in the pastry industry. There is no production of poppy syrup for medicinal processing at all in Austria, because of its low alkaloid content under the prevailing climatic conditions.

# Medicinal and aromatic plant diversity in Bulgaria – protection, collection, study, use and conservation

#### Kana Varbanova

Institute of Plant Genetic Resources (IPGR), Sadovo, Bulgaria

The geographic location of Bulgaria, with its central European, Mediterranean and East Asian flora, as well as the very rugged terrain, determine the rich plant species diversity (Bondev 1995). Data summarized from different studies showed that of the known 3567 higher plant species, 750 are medicinal plants. There are different views on the number of commonly used species. According to some authors this number is 150 (Stoeva 2000), while according to others it is 248 (Hardalova *et al.* 1994). The number of medicinal and aromatic plants (MAPs) is probably much higher if we include the species classified only as aromatic. Among the MAPs used, 85% are wild plants and only 15% are introduced or local cultivars.

#### Legal protection of MAP species

The legal protection of MAPs was established in 1936 by passing a law prohibiting or limiting the collection of flowers and herbs in certain regions.

The increased trade in medicinal plants from native habitats led to the *Law for Medicinal Plants*, passed in 1941 and regulating the protection of 63 species (Hardalova *et al.* 1994).

Current legal protection is provided by the *Law for Nature Protection* (LNP) (1967) regulating the listing of species with protected status. According to the last normative papers of 2001, a special regime is imposed for 79 species, including 44 protected, 24 banned for use and 11 with limited use.

The use of medicinal plants from forest territories is regulated by the *Forest Law* and is controlled by the Forest Office at the Ministry of Agriculture, Forestry and Agrarian Reform.

The Ministry of Environment and Waters is in charge of the management and control of the national natural resources (forests excepted) in the protected territories. A different regime of protection has been imposed on 3.5% of the total area of the country, and 82% of the protected territory (nature reserves and national parks) received nature protection status corresponding to categories I and II defined by IUCN (Mihova 1994). Besides nature reserves and national parks, MAPs are also preserved in 49 protected territories, specified for definite medicinal plants: *Leucojum aestivum* L., *Paeonia peregrina* Mill., *Glycyrrhiza glabra* L., *Galanthus nivalis* L., *Juniperus communis* L., *Sideritis taurica* Steph., *Inula helenium* L. and *Primula veris* L. (Hardalova *et al.* 1994).

A new *Law for Medicinal Plants* (LMP), regulating the sustainable use of natural resources and biodiversity protection has been passed on 7 April 2000 (Official Gazette 29, Sofia).

Another basis for active protection is the *Red Book of Bulgaria* which includes 38 medicinal plant species according to Hardalova *et al.* (1994).

#### Ex situ collections

The main activities of the Institute of Plant Genetic Resources (IPGR) in Sadovo are focused on the protection and conservation of plant resources as a source of germplasm enrichment (Koeva 1998). Part of this general programme is related to MAP resources (Angelova *et al.* 1994; Varbanova and Dimitrova 2000).

The main lines of study include: (i) collecting plants for their diversity; (ii) creation and enrichment of collections; (iii) evaluation; and (iv) conservation. They are detailed below.

#### Collecting plants for their diversity

MAP collecting is funded by IPGR, through national and international projects.

MAP collecting in Sadovo started as early as 1902, but significant activities related to genetic resources started in 1983 with the establishment of international exchanges with botanical gardens, research institutes, firms, etc. (Guteva *et al.* 1998).

Active collaboration and germplasm exchange are currently maintained with the Research Institute for Roses, Aromatic and Medicinal Plants in Kazanlak, the Agricultural University in Plovdiv, the Institute of Botany in Sofia, as well as with non-governmental organizations (NGOs).

The collection of wild accessions started in 1993 and is carried out through collecting missions in different regions of the country. A total of four joint projects with the Committee of Forests, the Ministry of Education and Science, the Bulgarian/Swiss Biodiversity Conservation Programme (BSBCP) and 13 collecting missions in the country were carried out during the period reported.

#### Creation and structure of the collections

The strategy for the creation of collections is to achieve:

- Species diversity
- Intraspecific diversity
- Diversity of plants with protected status
- Ecogeographic diversity.

The *ex situ* MAP collection in IPGR is represented by 461 accessions distributed in 24 families. The highest species diversity is found in the families Lamiaceae (28 species) and Asteraceae (15). Other families include from 1 to 7 species (Table 1).

				No	of accession	S
No.	Family	No. of species	Total	Wild	Foreign	Bulgarian (local cultivars and populations)
1	Amaryllidaceae	1	23	-	23	-
2	Araceae	1	1	1	-	-
2 3	Asteraceae	15	292	18	252	22
4	Boraginaceae	1	3	3	-	-
5	Caryophyllaceae	7	9	5	4	-
6	Cistaceae	2	2	2	-	-
7	Crassulaceae	3	3	3	-	-
8	Fabaceae	3	3	3	-	-
9	Ericaceae	2	2	2	-	-
10	Gentianaceae	1	1	1	-	-
11	Hypericaceae	1	2	2	-	-
12	Iridaceae	6	12	10	2	-
13	Lamiaceae	28	83	69	5	10
14	Malvaceae	1	1	1	-	-
15	Onagraceae	2	2	2	-	-
16	Paeoniaceae	2	3	3	-	-
17	Primulaceae	2	2	2	-	-
18	Ranunculaceae	4	4	4	-	-
19	Resedaceae	1	1	1	-	-
20	Rosaceae	4	4	4	-	-
21	Rubiaceae	1	1	1	-	-
22	Rutaceae	1	1	1	-	-
23	Scrophulariaceae	5	5	5	-	-
24	Solanaceae	1	1	1	-	-
Total		95	461	143	286	32

#### Table 1. Structure of the ex situ field collection

According to the plant material origin, MAPs are divided into two groups – cultivated and wild:

#### - Cultivated species

This group includes local and foreign cultivars and populations and is represented by 318 accessions. Among the introduced MAPs obtained by exchange with 15 countries, those from European countries are predominant, with the Netherlands and Russia being the most represented. Seven countries are represented by 1 to 5 accessions only. The highest share in the collection is that of foreign accessions (252) of the family Asteraceae, including mainly species with ornamental qualities: *Calendula officinalis* L., *Tagetes* sp., *Narcissus* sp. The cultivated Bulgarian MAP species are represented by 10 cultivars and 22 populations.

#### Wild species

This group is represented by 143 accessions from nine floristic regions of the country. Most MAPs have been collected from the North and South Black Sea coast, followed by Strandza, East Rhodope Mountains, and the hilly Tundza river plain. A rich species diversity of steppe origin is also represented. This group includes 23 families, the highest diversity being shown by the family Lamiaceae (28 species). A rich species diversity is collected from the genera *Salvia (S. verticillata* L., *S. aethiopis* L., *S. sclarea* L., *S. pratensis* L., *S. officinalis* L., *S. nutans* L., *S. austriaca* Jacq., *S. virgata* Jacq., *S. pinnata* L.) and *Mentha (M. aquatica* L., *M. x piperita* L., *M. viridis* L.). Collecting from different habitats contributed to the achievement of intraspecific diversity in *Inula helenium, Symphitum officinale, Thymus* sp., *Teucrium chamaedris, Hypericum perforatum, Mentha viridis* L., *Salvia verticillata* and *S. pratensis*.

A total of 32 wild species with different degrees of vulnerability and protection have been collected and conserved in *ex situ* collections (Table 2). Twenty-two of those are registered in the *Red Book of Bulgaria*, with 12 being categorized as rare, 4 as threatened and 6 as endemic.

Under the *Law for Nature Protection* (LNP), 17 MAPs have been included in the collection, 6 of which are protected, 5 are banned for use and 6 are allowed limited use.

#### • Evaluation

The MAP *ex situ* field collection is studied in three stages: preliminary evaluation, complex evaluation and special evaluation.

Preliminary evaluation is compulsory for the introduced accessions and is performed in the quarantine field, where accessions are assessed for quarantine diseases.

Complex evaluation is an important source of information to be recorded in databases and is required for seeds that will be placed under long-term storage in the national genebank. It involves biological, morphological and economic characteristics.

A special evaluation is made for some of the accessions which have undergone complex evaluation. It is performed in accordance with the specific lines of use – breeding, trade, biogarden establishment, etc. (Varbanova *et al.* 2003). Trait collections were created for *Tagetes* sp. and *Calendula officinalis* L., for use as a source of information in breeding programmes.

In wild accessions, special attention is paid to the adaptability of species to the new growing conditions and the establishment of suitable propagation methods.

The evaluation of species adaptability comprises biological, morphological and economic traits and is carried out in the habitats and conditions of Sadovo (Peeva *et al.* 1995; Varbanova *et al.* 1997; Dimitrova and Varbanova 1995; Dimitrova *et al.* 1997) (Table 3).

Na	Species	Red Book of Bulgaria			Law for Nature Protection		
No.		Rare	Threatened	Endemic	Protected	Banned	Limited
1	Rubia tinctorum L.					+	
2	Symphytum officinale L.						+
3	Inula helenium L.					+	
4	Glycyrrhiza glabra L.		+		+		
5	Origanum vulgare subsp. hirtum (Link) letswaart					+	
6	Gypsophila trichotoma Wend.	+					
7	Gypsophila tekirae Stefanov			+			
8	Acorus calamus L.				+		
8 9	Iris aphylla L.				+		
10	Iris suaveolens Bois et Reut.			+			
11	Rhododendron ponticum L.		+				
12	Cistus salvifolius L.	+					
13	Artemisia pedemontana Balbbs.		+				
14	Achillea clypeolata Sibth. et Sm.			+			
15	Adonis vernalis L.						+
16	Althaea officinalis L.					+	
17	Atropa bella-donna L.	+					+
18	Paeonia peregrina Mill.						+
19	Salvia pinnata L.				+		
20	Ruta graveolens L.	+			+		
21	Alchemilla asteroantha Rotbm.	+		+			
22	Erica arborea L.	+					
23 .	Satureja coerulea Janka.			+			
24	Sedum acre L.						+
25	Helichrysum arenarium (L.) Moench	+				+	
26	Saponaria stranjensis D. Jord.			+			
27	Centaurium erythraea Rafin.	+					
28	Onanthus maritimus (L.) Hoffm. et Link	+					
29	Adonis wolgensis Stev.	+					
30	Primula vulgaris Huds. subsp. sibthorpii (Hoffm.) Sm. et Forest	+					+
31	Primula veris L.	+					
32	Galanthus nivalis L.		+		+		
Total		12	4	6	6	5	6

Table 2. Wild MAPs with protected status	s in the <i>ex situ</i> collec	ction
--	--------------------------------	-------

#### Table 3. Adaptability of wild MAPs to cultivation

No.	Species	Adaptability			
NO.		Very good	Good	Low	
1	Inula helenium	+			
2	Iris aphylla	+			
3	Gypsophila trichotoma	+			
4	Gypsophila tekirae	+			
5	Gypsophila paniculata		+		
6	Clinopodium vulgare		+		
7	Althaea officinalis	+			
8	Mentha longifolia		+		
9	Symphitum officinale		+		
10	Paeonia tenuifolia		+		
11	Rubia tinctorum	+			
12	Origanum vulgare subsp. hirtum	+			
13	Adonis vernalis			+	
14	Rhododendron ponticum			+	
15	Vaccinium arctostaphyllos			+	
16	Cistus incanus			+	
17	Cistus salvifolius		+		

To study the propagation abilities of some wild species (difficult to propagate, valuable, with protected status, commercial, etc.) traditional and *in vitro* methods are applied (Dimitrova *et al.* 1994, 1996, 2001). The results are used to create *ex situ* field collections and *in vitro* collections, as well as for commercial propagation.

Many MAPs have ornamental value and can be successfully grown in home biogardens. The collection of Sadovo includes more than 35 MAP species with ornamental qualities. Of high ornamental value are the species *Calendula officinalis, Artemisia* sp., *Iris* sp., *Adonis vernalis, Althaea officinalis, Oenothera biennis, Inula helenium, Paeonia peregrina, Salvia* sp., *Tagetes* sp.

#### • MAP conservation

MAP species are conserved *ex situ* (field collections, genebank seed collections and *in vitro* collections), and *in situ* (Stoyanova *et al.* 1998).

#### - *Ex situ* conservation (Table 4)

A total of 196 accessions are conserved under **field conditions**. Two collections are maintained: a working collection and an *in vivo* conservation collection. The working collection includes 75 accessions. Besides conservation, studies and propagation of accessions are performed to produce seed material for the genebank. The *in vivo* collection contains 121 vegetatively propagated accessions.

The national **genebank** of IPGR in Sadovo contains 266 seed accessions of 27 MAP species, kept in three types of collections: base, active and exchange collections. The base collection provides long-term conservation of 152 accessions at a temperature of  $-18^{\circ}$ C for a period of 15-20 years. The active collection contains a total of 114 accessions under mid-term storage conditions, at a temperature of  $6^{\circ}$ C.

An alternative method for conservation and storage of MAPs is the creation of *in vitro* **collections**. Sixteen wild MAP species are propagated and stored *in vitro* at IPGR-Sadovo.

Family	Total	No. of accessions				
		Genebank		Field		In vitro
		Long-term	Medium-term	<i>In vivo</i> collection	Working collection	
Amaryllidaceae	23	-	-	23	-	-
Araceae	1			1		
Asteraceae	292	146	96	12	38	-
Boraginaceae	4	-	1	1	1	1
Caryophyllaceae	12	2	3	2	2	3
Cistaceae	3	-	-	2	-	1
Crassulaceae	3	-	-	2	1	-
Fabaceae	4	-	-	2	1	1
Ericaceae	2	1	-	-	1	-
Gentianaceae	2	-	-	-	1	1
Hypericaceae	3	-	-	-	2	1
Iridaceae	12	-	2	10	-	-
Lamiaceae	88	-	11	57	15	5
Malvaceae	1	-	-	-	1	-
Onagraceae	2	1	-	-	1	-
Paeoniaceae	3	-	-	2	1	-
Primulaceae	2	-	-	-	2	-
Ranunculaceae	4	-	1	1	2	-
Resedaceae	2	-	-	1	-	1
Rosaceae	4	1	-	2	1	-
Rubiaceae	1	-	-	1	-	-
Rutaceae	3	1	-	-	1	1
Scrophulariaceae	5	-	-	1	4	-
Solanaceae	2	-	-	1	-	1
Total	478	152	114	121	75	16

Table 4. Ex situ conservation of MAP species

# - In situ conservation

Within the framework of a Bulgarian/Swiss Biodiversity Conservation Programme (BSBCP) project, a programme for *in situ* conservation was implemented. Ecogeographic investigations in the Kaliakra nature reserve and the habitats of *Adonis vernalis* and *Paeonia tenuifolia* were conducted. During the 5-year investigation period, information about the status of populations was collected (Varbanova *et al.* 1998, 2001). Databases for the biodiversity in the Kaliakra nature reserve and its adjacent territories were created and a management plan was developed (Angelova and Varbanova 2002).

# Use and trade

Herb collecting in Bulgaria has long-established traditions (Mladenova 2000). Bulgarian medicinal plants are considered to be among the highest quality plants in the world owing to the specific soil and climatic conditions. Annually, from 12 000 to 15 000 tonnes of herbs are collected and processed in the country. Wild plants account for 70% of the total herb production while 30% are cultivated; 60-70% of the MAPs collected are intended for export, the other 30-40% remaining in the country as raw material for pharmaceutical and cosmetic industries, for the preparation of medicated and common teas, spices, etc. Of the wild plant species, the largest quantities exported are of *Mentha* sp., *Melissa officinalis, Lavandula vera, Hypericum perforatum, Matricaria chamomilla, Lamium album, Rosa canina, Tilia* sp. Bulgaria is one of the biggest MAP exporters in Europe, Germany being the major consumer. Recently, exports to Italy and Spain have also increased.

# Conclusion

The great MAP diversity in Bulgaria, the traditions and the trade activities for MAP collecting determine the main priorities in the conservation of MAP genetic resources:

- Effective legislative protection at the national level;
- Clear strategy of IPGR for MAP collecting, study and conservation;
- Coordinated activities and interrelations of IPGR as a national coordinator with related institutions, research institutes, NGOs, etc.;
- International collaboration, established and enriched through projects and programmes;
- Development of a database and participation in research on biodiversity conservation (Angelova *et al.* 1996; Angelova and Varbanova 2002).

# References

- Angelova, S., E. Ivanova, Zh. Spiridonov, R. Koeva, M. Michailov and K. Varbanova. 1996. Interaction between agriculture and nature conservation in Bulgaria. Bulgarian Swiss Biodiversity Conservation Programme (BSBCP), Sofia, Bulgaria.
- Angelova, S. and K. Varbanova. 2002. Plan for managing the Kaliakra nature reserve. Ministry of Environment and Water, BSBCP, Sofia, Bulgaria.
- Angelova, S., K. Varbanova, I. Peeva, Y. Guteva and D. Dimitrova. 1994. Cultivation of medicinal plants from the wild flora in Bulgaria possibilities and prospects. Journal of Herbs, Spices and Medicinal Plants 2(2):3-8.
- Bondev, I. 1995. Flora and Medicine. Pp. 9-10 *in* Chorological atlas of medicinal plants in Bulgaria. Academic Publishing House "Prof. Marin Drinov", Sofia, Bulgaria.
- Dimitrova, D. and K. Varbanova. 1995. Characteristics of the development of *Althaea officinalis* L. in field conditions. Scientific Works of the Higher Agricultural Institute, Plovdiv 40(1):267-269.
- Dimitrova, D., K. Varbanova and L. Evstatieva. 1996. Possibilities for *in vitro* propagation of *Atropa belladonna*. Pp. 385-388 *in* Proceedings of the Second Balkan Scientific Conference on Investigation, Conservation and Use of Forest Resources, 3-5 June 1996, Sofia. Vol. 1. PSSA, Sofia, Bulgaria.

- Dimitrova, D., K. Varbanova, L. Evstatieva and K. Kozhuharova. 1997. Growth and development of *Symphytum officinale* L. in field conditions. Pp. 263-268 *in* Proceedings of the Jubilee Scientific Session, held on the occasion of the 95<sup>th</sup> Anniversary of Acad. P. Popov, 31 October 1997, Plovdiv, Academic Publishing House/Higher Agricultural Institute, Plovdiv, Bulgaria.
- Dimitrova, D., K. Varbanova and K. Kozhuharova. 2001. Experiments for adaptation of *Atropa belladonna* L. Scientific Works of Agricultural University, Plovdiv XLVI(1):101-106.
- Dimitrova, D., K. Varbanova, I. Peeva, S. Angelova and Y. Guteva. 1994. A study on *in vitro* cultivation of *Glycirrhiza glabra*. Plant Genetic Resources Newsletter 100:12-13.
- Guteva, Y., K. Varbanova and D. Shamov. 1998. Enrichment of the national collection of plant genetic resources with new germplasm. Plant Science, Sofia 35(10):791-795.
- Hardalova, R., L. Evstatieva and Ch. Gusev. 1994. Wild medicinal plant resources in Bulgaria and recommendation for their long-term development. Pp. 527-561 *in* Bulgaria's biological diversity: conservation status and needs assessment (C. Meine, ed.). Pensoft, Sofia.
- Koeva, R. 1998. Plant diversity in Bulgaria a strategy and challenge of the present days. Plant Science, Sofia 35(10):781-790.
- Mihova, B. 1994. Status of the system of protected territories. Pp. 374 in National Strategy for Biological Diversity Conservation. Vol. 2. Bulvest, Sofia, Bulgaria.
- Mladenova, M. 2000. Bulgaria the biggest herb exporter in Europe. Pp. 110-117 *in* Proceedings of the International Interdisciplinary Conference "Medicinal Plants–Solution 2000", 21-23 June 1999, Sofia. Academic Publishing House "Prof. Marin Drinov", Sofia, Bulgaria.
- Peeva, I., K. Varbanova and D. Dimitrova. 1995. Characteristics of *Clinopodium vulgare* L. under natural and cultivating conditions. Scientific Works of the Higher Agricultural Institute, Plovdiv 40(1):49-52.
- Stoeva, T. 2000. Cultivation of medicinal and essential oil plants in Bulgaria: Traditions and prospects. Arandelovac (Yugoslavia) 213-217.
- Stoyanova, S., Y. Guteva, D. Dimitrova, K. Varbanova, I. Peikova and A. Lichkov. 1998. Biological diversity conservation at the level of organism. Plant Science, Sofia 35(10):796-804.
- Varbanova, K., S. Angelova, D. Dimitrova and Y. Guteva. 2001. Distribution of *Paeonia tenuifolia* L. and *Adonis vernalis* L. in the steppes of Kaliakra. Scientific Works of Agricultural University, Plovdiv XLVI(1):135-138.
- Varbanova, K., S. Angelova and Y. Guteva. 1998. Ornamental and medicinal plant species in the Kaliakra nature reserve. Plant Science, Sofia (10):856-858.
- Varbanova, K. and D. Dimitrova. 2000. Collection, propagation and conservation of wild medicinal plant species. Pp. 41-44 *in* Proceedings of the International Interdisciplinary Conference "Medicinal Plants–Solution 2000", 21-23 June 1999, Sofia. Academic Publishing House "Prof. Marin Drinov", Sofia, Bulgaria.
- Varbanova, K., D. Dimitrova and St. Dimitrov. 1995. Possibilities for propagation of *Inula helenium* L. and reaction of plants to growth conditions. Scientific Works of the Higher Agricultural Institute, Plovdiv 40(1):283-286.
- Varbanova, K., D. Dimitrova and K. Kozhuharova. 1997. Salvia verticillata L. under conditions of cultivation. Pp. 257-262 in Proceedings of the Jubilee Scientific Session, held on the occasion of the 95<sup>th</sup> Anniversary of Acad. P. Popov, 31 October 1997, Plovdiv. Academic Publishing House/Higher Agricultural Institute, Plovdiv, Bulgaria.
- Varbanova, K., D. Dimitrova and K. Kozhuharova. 2003. Agrobiological characteristics of some wild species of genus *Gypsophila* at introduction. Pp. 214-218 *in* Proceedings of the Jubilee Scientific Session, held on the occasion of the 120<sup>th</sup> Anniversary of Agricultural Science in Sadovo, 21-22 May 2002, Institute of Plant Genetic Resources, Sadovo, Bulgaria.

# Legal protection, conservation and cultivation of medicinal and aromatic plants in Croatia

#### Zlatko Šatović

Department of Seed Science and Technology, Faculty of Agriculture, University of Zagreb, Zagreb, Croatia

### Legal protection of medicinal and aromatic plants (MAPs) and their natural habitats

The *Law on Nature Protection* (Official Gazette 'Narodne novine' Nos. 30/94 and 72/94) is the basic Croatian law regulating the issues of biological and landscape diversity preservation. The principal *in situ* biological conservation method is the establishment of protected natural areas. Pursuant to the *Law on Nature Protection*, approximately 7.5% of the Croatian State territory is protected in this manner. This Law establishes 8 spatial protection categories (national park, park of nature, strict reserve, special reserve, monument of nature, protected landscape, park-forest and park architecture monument). All protected areas are subject to very strict biodiversity protection measures (Radović 2000).

Apart from the protected areas, certain plant species (44) are also protected pursuant to the *Law on Nature Protection* (Box 1). Five out of these 44 species (in **bold**) are traditionally used in folk medicine although it is not likely that overexploitation for medical purposes is the main reason of their rareness. However, overexploitation of related species such as *Gentiana lutea* L. and *Paeonia officinalis* L. has led to genetic erosion of these plants in some environments.

The Ministry of Environmental Protection and Physical Planning is currently working on a Rule Book that would regulate protection of all plant species on the Red List in Croatia. The *Red Data Book of Plant Taxa of the Republic of Croatia* (Šugar 1994) provided a list of 401 nationally threatened plant species classified as extinct (2), possibly extinct (2), endangered (87), vulnerable (85), rare (214), and indeterminate (11). According to the *Red Data Book* there are 17 plant species that are endangered, *inter alia*, due to their collecting as medicinal plants (Box 2). Nevertheless, other factors such as habitat loss or modification (drainage works, dam building, clearing of land for agriculture, road construction, mining) as well as small population size and collecting for decorative purposes seems to be more important in most cases.

According to Article 36 of the *Law on Nature Protection* the Ministry's approval should be obtained for gathering plants (and their parts) that are not protected by the present or other laws if this is done for processing, commercial or trading purposes. The *Rule Book on Collecting Plants in the Wild* which regulates the gathering, trade and export of particular wild medicinal plants is still in preparation. Upon request, the Ministry issues permissions and sets quotas for the gathering of particular wild medicinal plants. In 1991, nine companies have obtained permissions for wild-collecting of 87 plant species (Box 3) and a total quota for the quantities to be wild-collected was set to 108 886.50 kg. The quantities were set according to the state of the natural population for the different species on the basis of research made by specialists from the Faculty of Science and the Faculty of Pharmacy and Biotechnology. Data on actual quantities gathered upon permissions are not complete.

In the framework of the project "Biological database and geographic information system" (main researcher: Toni Nikolić, Faculty of Science, University of Zagreb), the *Flora Croatica: Index Florae Croaticae* and *Flora Croatica* Database have been developed. They are continuously updated, supplemented and modified regarding the qualitative structure of Croatian flora (Nikolić 1994, 1997, 2000). However, the survey of the status of MAP natural resources still has to be done.

	Box 1. List of 44 prote	cteo	d plant species in Croatia
1.	Anacamptis pyramidalis (L.) L.C.M. Richard	23.	llex aquifolium L.
2.	Anthyllis barba-jovis L.	24.	Leontopodium alpinum Cassini var. krasense (Derg.) Hayek
3.	Aquilegia kitaibelli Schott	25.	Lilium bulbiferum L.
4.	Arbutus andrachnoides Link	26.	Lilium carniolicum Bern. ex Koch
5.	Betula pubescens Ehrh.	27.	Lilium martagon L.
6.	Centaurea ragusina L.	28.	Nigritella nigra (L.) Reichenbach fil.
7.	Cephalanthera damasonium (Mill.) Druce	29.	Paeonia mascula (L.) Mill. subsp. mascula
8.	Cephalanthera longifolia (L.) Fritsch	30.	Pinus mugo Turra
9.	Cephelanthera rubra (L.) L.C.M. Richard	31.	Platanthera bifolia (L.) L.C.M. Richard
10.	Convolvus cneorum L.	32.	Platanthera chlorantha (Custer) Reichenbach & Moessler
11.	Cypripedium calceolus L.	33.	Polygala chamaebuxus L.
12.	Daphne blagayana Freyer	34.	Primula auricula L.
13.	Daphne cneorum L.	35.	Primula kitaibeliana Schott
14.	Daphne laureola L.	36.	Primula wulfeniana Schott
	<i>Degenia velebitica</i> (Degen) Hayek	37.	Quercus coccifera L.
16.	Doronicum orientale Hoffmann	38.	Rhododendron hirsutum L.
17.	Eranthis hyemalis (L.) Salisbury	39.	Ruscus hypoglossum L.
18.	Eryngium alpinum L.	40.	Scopolia carniolica Jacuin
19.	Fritillaria meleagris L.	41.	Sibiraea croatica Degen
20.	Gentiana acaulis L.	42.	Styrax officinalis L.
21.	Gentiana clusii Perr. & Songeon	43.	Taxus baccata L.

- 22. Gentiana lutea L. subsp. symphyandra (Murbeck)
- Hayek

43. *Taxus baccata* L

9. Iris illyrica Tomm

10. Ophrys fusca Link

11. Orchis laxiflora Lam.

14. Paeonia officinalis L.

17. Trollius europeaus L.

12. Orchis mascula (L.) L.

13. Paeonia mascula (L.) Mill.

15. Scopolia carniolica Jacq.

16. Silybum marianum (L.) Gaertner

44. Trollius europaeus L.

#### Box 2. List of 17 plant species endangered by wild collecting as medicinal plants

- 1. Achillea clavenae L.
- 2. Anacamptis pyramidalis (L.) L.C.M.Rich.
- 3. Arctostaphylos uva-ursi (L.) Spreng.
- 4. Arnica montana L.
- 5. Crataegus transaplina Kern.
- 6. Digitalis grandiflora Mill.
- Gentiana acaulis L. 7.
- 8. Gentiana symphyadra (Murb.) Fritsch
- (syn. G. lutea L. subsp. symphyandra Murbeck)
  - Box 3. List of 87 wild-collected species for which permission was granted in 1991
- 1. Abies alba Mill.
- 2. Achillea millefolium L.
- 3. Aesculus hippocastaneum L.
- 4. Agropyron repens (L.) PB.
- 5. Alchemilla vulgaris L.
- 6. Allium ursinum L.
- 7. Althaea officinalis L.
- 8. Anthyllis vulneraria L.
- 9. Arctium lappa L.
- 10. Arctostaphylos uva-ursi (L.) Spr.
- 11. Artemisia absinthium L.
- 12. Artemisia vulgaris L.
- 13. Asarum europaeum
- 14. Bellis perennis L.
- 15. Berberis vulgaris L.
- 16. Betula pendula Roth.
- 17. Calendula arvensis L.
- 18. Calluna vulgaris (L.) Hull.
- 19. Capsella bursa-pastoris (L.) Med.
- 20. Castanea sativa Mill.
- 21. Centaurium erythraea Rafn.
- 22. Centaurium umbellatum L.
- 23. Ceratonia siliqua L.
- 24. Chelidonium majus L.
- 25. Cichorium inthibus L.
- 26. Colchicum automnale L.
- 27. Corvlus avellana L.
- 28. Crataegus monogyna (Poir.) DC.
- 29. Crataegus oxycantha L.

- 30. Daucus silvestris L.
- 31. Equisetum arvense L.
- 32. Euphrasia officinalis L.
- 33. Filipendula ulmaria (L.) Maxim.
- 34. Fragaria vesca L.
- 35. Fumaria officinalis L.
- 36 Galium verum I
- 37. Geranium robertianum L.
- 38. Glechoma hederacea L.
- 39. Hedera helix L.
- 40. Helichrysum italicum (Roth.) Mill.
- 41. Humulus lupulus L. 42. Hypericum perforatum L.
- 43. Juniperus communis L.
- 44. Lamium album L.
- 45. Malva silvestris L.
- 46. *Melilotus officinalis* (L.) Pall.
- 47. Melissa officinalis L.
- 48. Ononis spinosa L.
- 49. Origanum vulgare L.
- 50. Petasites hybridus (L.) G.
- 51. Phyllitis scolopendrium (L.) Newm.
- 52. Plantago lanceolata L.
- 53. Plantago major L.
- 54. Polygonum aviculare L.
- 55. Potentilla erecta (L.) Rauschel.
- 56. Prunus spinosa L.
- 57. Pulmonaria officinalis L.
- 58. Quercus robur L.

64. Rumex acetosa L. 65. Salix alba L. 66. Salvia officinalis L.

59. Rhamnus frangula L.

62. Rubus fruticosus L.

63. Rubus idaeus L.

60. Rosa canina L. 61. Rosmarinus officinalis L.

- 67. Sambucus ebulus L.
- 68. Sambucus nigra L.
- 69. Satureja montana L.
- 70. Solidago serotina Ait.
- 71. Solidago virgaurea L.
- 72. Symphytium officinale L.
- 73. Taraxacum officinale Web.
- 74. Teucrium montanum L.
- 75. Thymus serpyllum L.
- 76. Tilia cordata Mill.
- 77. Tilia platyphyllos Scop.
- 78. Tussilago farfara L.
- 79. Urtica dioica L.
- 80. Vaccinium myrtillus L.
- 81. Valeriana officinalis L.

87. Vitex agnus-castus L.

- 82. Verbascum sp.
- 83. Vinca minor L.
- 84. Viola odorata L. 85. Viola tricolor L. 86. Viscum album L.

# *Ex situ* conservation of MAP species

*Ex situ* conservation of MAP species is carried out at the Pharmaceutical Botanic Garden "Fran Kušan"; Faculty of Pharmacy and Biochemistry, University of Zagreb; and Croatian Bank of Plant Genes, Faculty of Agriculture, University of Zagreb.

# • Pharmaceutical Botanic Garden "Fran Kušan"

This garden was established in 1947, and since then it is one of the few European botanical gardens specialized in growing medical plants. The collections include about 3000 taxa which are intended for morphological, systematic and ecological studies for scientific, practical and educational purposes and needs and also for making collections. This garden publishes a *Delectus seminum* since 1958, and since 1962 the publication *Informationes Botanicae*.

# • Faculty of Pharmacy and Biochemistry

Ongoing projects include:

- "Research on medicinal plants of Croatia" (main researcher: Zdenka Kalođera),
- "Pharmacobotanical and chemotaxonomical investigation of medicinal plants" (main researcher: Željan Maleš), and
- "Medicinal plants biologically active compounds and QSAR" (main researcher: Marica Medić-Šarić).

# • Croatian Bank of Plant Genes

The MAP collection was established in 1998. Accessions are held in classical *ex situ* maintenance facilities (cold chamber 75 m<sup>3</sup>; medium-term seed storage at +4°C; seed samples in paper bags and glass jars). Currently, the collection covers more than 900 accessions of about 180 MAP species. Most accessions represent wild material of Croatian origin. Foreign accessions were obtained from commercial seed companies (Austria, Germany, Hungary, Italy, the Netherlands, Russia, USA) as well as from other genebanks (Austria, Czech Republic, Germany, Lithuania, Poland, Slovakia, USA) and botanical gardens (Italy, Germany).

Collecting of MAP species is set as one of the priorities of the Croatian Bank of Plant Genes and a number of collecting missions are organized each year. In 2002 an international collecting mission (Croatia, Czech Republic, Slovakia and Slovenia) was carried out in Istria with the aim of collecting medicinal and aromatic plants and forage legumes and grasses. In collaboration with the Central Slovene Genebank for Plant Genetic Resources at Ljubljana a collecting mission to Kvarner islands (Krk, Cres, Rab, Pag) is planned for September 2003.

A MAP multicrop collecting form was developed to standardize collecting information. Collected information includes: accession identification (taxonomy, distinguishing morphology, etc.); collecting site information: physical description (latitude, longitude, elevation, topographic landform, soil characteristics, etc.), vegetation description (local vegetation classification, dominant vegetation, etc.); and assessment of overall risk of genetic erosion (abundance, spatial pattern, diversity status, causes of biodiversity loss, overexploitation status, etc.).

The main problem in the characterization and evaluation of the collected material is the lack of suitable descriptor lists. A descriptor list for basil species (*Ocimum* spp.) based on Hiltunen and Holm (1999) has been developed and the characterization of basil accessions has been carried out (Karlović 2002). Descriptor lists are currently being developed for marshmallow (*Althaea officinalis* L.), helichrysum (*Helichrysum italicum* (Roth) G. Don), St John's wort (*Hypericum perforatum* L.), oregano (*Origanum vulgare* L.), sage (*Salvia*)

officinalis L.), winter savory (*Satureja montana* L.) and Dalmatian pyrethrum (*Tanacetum cinerariifolium* (Trev.) Schultz Bip.).

These activities have been carried out as part of two projects at the Faculty of Agriculture, University of Zagreb: "Croatian Bank of Plant Genes" (main researcher: Ivan Kolak), and "Genetic variability of medicinal and aromatic plants" (main researcher: Zlatko Šatović).

Characterization and evaluation of germplasm samples in plant genebanks is traditionally based on morphological traits, but recently modern conservation programmes include the analysis of genetic variability using molecular genetics techniques. Currently, molecular genetics research activities include phylogenetic studies of basils (Šatović 2002) and investigations on the genetic structure of Croatian sage populations. In collaboration with the Agricultural Institute of Slovenia, Ljubljana, studies on the genetic variability of oregano populations have been carried out.

#### **Cultivation of MAP species**

According to the Croatian Bureau of Statistics (CBS 2002), MAPs are cultivated on an area of about 2000 ha (yearly average between 1997 and 2001: 2146 ha). The share of MAP production amounts only to 0.16% of the area of arable land and gardens (or 0.07% of total agricultural land). About 80% of the total cultivation area of MAPs is on family farms and the rest is owned by agricultural companies.

Major cultivated MAP species are: German chamomile (*Chamomilla recutita* (L.) Rauschert), peppermint (*Mentha* x *piperita* L.), lavender (*Lavandula angustifolia* Mill.), sage (*Salvia officinalis* L.), marshmallow (*Althaea officinalis* L.), pot marigold (*Calendula officinalis* L.), fennel (*Foeniculum* vulgare Mill.) and St John's wort (*Hypericum perforatum* L.). Since there are no statistical data available on the production of specific crops, it is very difficult to give a correct estimation.

The dominant cultivated MAP is German chamomile. Its area of cultivation is estimated to amount to more than 3000 ha and this is clearly in contradiction with official statistics. It is cultivated on more than 800 family farms concentrated in three Croatian counties (Virovitičko-podravska, Osječko-baranjska, and Koprivničko-križevačka). Nearly all the farmers have contracts with wholesalers who supply them with seeds and technical information and buy the harvested crop. There are three main wholesalers who buy almost the entire production (Duhanprodukt, Pitomača; Jan Spider, Pitomača; Agristar, Osijek). The average yield of dry chamomile flower is about 600 kg/ha. More than 90% of dried chamomile flowers is exported.

MAP cultivation on family farms is usually a marginal activity and only a few farms specialize in MAP production. Most of the farmers produce crops on the basis of contracts with wholesalers or industry. The trade is dominated by a few wholesalers who purchase plant material from cultivators and also from collectors. There are 15 registered wholesalers dealing with MAPs. The harvested MAP material is delivered to different kinds of industries, such as the pharmaceutical, cosmetic or food industries, or exported. The main buyers of MAP material in Croatia are Pliva (Zagreb) and Frack (Zagreb).

Trade figures obtained from the Croatian Chamber of Economy are based on the tariff heading "Medicinal plants and spices". Unfortunately, tariff codes do not discriminate between the wild or cultivated nature of the material. Moreover, sometimes they do not refer to actual plant species (or plant parts), but to a mixture of dried herbs that may include a number of different species.

The annual volume of MAP material exported from Croatia in 2001 was 1856 t. German chamomile was the most important export commodity and it accounted for more than 60% (1207 t) of overall MAP exports. Other important species include peppermint (46 t), sage (21 t), marshmallow (12 t) and fennel (11 t). Since all these species are regularly produced in

Croatia it seems that the export is largely based on cultivated material. MAPs are exported mainly to European countries (Bosnia and Herzegovina, Yugoslavia, Slovenia, Austria, Germany, Sweden, Italy, Macedonia, etc.) and USA. However, the annual volume of MAP material imported into Croatia in 2001 amounted to 2463 t.

Since 1999, Croatian MAP producers and processors are organized as the "Affiliation of Medicinal Herb Producers and Processors at the Croatian Chamber of Economy". The main aim of the Affiliation is to encourage cooperation in this sector and to strengthen links between research institutes, private companies and government agencies. The Affiliation is also involved in making regulations and legislation affecting production, processing, quality control, and trade of MAP species and products.

MAP producers and processors generally agree that marketing opportunities do exist but there are many problems to be solved and increased governmental support is clearly needed. The main problems are the lack of commercially manufactured specialized machinery, lack of suitable storage and drying facilities, lack of commercially available seeds of high quality (high-yielding cultivars) and lack of knowledge on crop-specific management (especially fertilizer requirements: lack of approved herbicides/pesticides) and harvesting techniques. Specific investments are often essential to start production and the return on investment is less predictable than for traditional crops.

#### References

CBS. 2002. Statistical Yearbook of the Republic of Croatia 2001. Croatian Bureau of Statistics, Zagreb.

- Hiltunen, R. and Y. Holm, editors. 1999. Basil: The Genus *Ocimum*. Harwood Academic Publishers, Amsterdam.
- Karlović, K. 2002. Analiza raznolikosti bosiljka (*Ocimum* spp.) [Biodiversity analysis in basils (*Ocimum* spp.)]. MSc Thesis, Faculty of Agriculture, University of Zagreb, Zagreb.
- Nikolić, T., editor. 1994. *Flora Croatica: Index Florae Croaticae Pars 1.* Natura Croatica, Hrvatski prirodoslovni muzej, Zagreb.
- Nikolić, T., editor. 1997. *Flora Croatica: Index Florae Croaticae Pars 2.* Natura Croatica, Hrvatski prirodoslovni muzej, Zagreb.
- Nikolić, T., editor. 2000. Flora Croatica: Index Florae Croaticae Pars 3. Natura Croatica, Hrvatski prirodnoslovni muzej, Zagreb.
- Radović, J., editor. 2000. An overview of the state of biological and landscape diversity of Croatia with the protection strategy and action plans. Ministry of Environmental Protection and Physical Planning, Zagreb.
- Satović, Z., Z. Liber, K. Karlović and I. Kolak. 2002. Genetic relatedness among basil (*Ocimum* spp.) accessions using RAPD markers. Acta Biologica Cracoviensia Series Botanica 44:155-160.
- Šugar, I., editor. 1994. Crvena knjiga biljnih vrsta Republike Hrvatske [The Red Data Book of Plant Taxa of the Republic of Croatia]. Ministarstvo graditeljstva i zaštite okoliša [Ministry of Construction and Environmental Protection], Zagreb.

# Genetic resources of medicinal and aromatic plants in Cyprus with emphasis on the selection, evaluation and management of Origanum dubium

*Demetrios Droushiotis and Athena Della Agricultural Research Institute (ARI), Nicosia, Cyprus* 

#### Introduction

Cyprus is the third largest island in the Mediterranean with an area of 9251 km<sup>2</sup> and includes four distinct topographical areas. The climate is intense Mediterranean with wet, changeable winters from November to March, and hot, dry summers from May to September, separated by short spring and autumn seasons. The vegetation consists mainly of coniferous forest, the maquis, the garigue and batha. A total of 1907 taxa have been recorded as native or naturalized and 376 taxa as cultivated. Of the native taxa 141 are endemic (Della 1999a, 2000). A number of aromatic, medicinal and other useful plants are being exploited in Cyprus, e.g. Origanum dubium, Salvia fruticosa, Sideritis perfoliata, Matricaria recutita, Urtica urens, Plantago coronopus subsp. commutata, Mentha spicata subsp. spicata, Rosmarinus officinalis, etc. Among the wild shrubs which are partly used for their aromatic fruits are: lentisk, Pistacia lentiscus L. ("schinia", "schinnos") and Pistacia terebinthus L. (terebinth, "trimithkia"). The aromatic fruit of Pistacia atlantica Desf. ("tremithos"), the mastic-producing tree, which is used for making pies, was used in the past for oil production. Laurus nobilis L. (laurel) is gathered or grown for its aromatic leaves and fruit. The leaves are used as aromatics and the oil from its fruit in cosmetics. An interesting plant of economic importance is Rhus coriaria L. (sumach, "roudhi", "soumatji"), an erect or spreading shrub of about 2 m in height, which grows on stony mountainsides and in vineyards above 600-1800 m. The leaves of *Rhus coriaria*, an industrial plant rich in tannin, are collected every year and exported. Crataegus azarolus L. (azarole, "mosphilia"), a small round-headed tree, is grown on rocky mountainsides, by road sides or by field margins, where it is often planted. It is found from sea level to 1200 m altitude. Its fruit is gathered and eaten fresh or used to make home-made jams. It is used also in industry. The carob tree, Ceratonia siliqua L., the "charoupia" or "teratsia" of the Cypriots, which is grown in the wild, is also cultivated for its ripe fruit. It grows on dry hillsides in the garigue and in coastal and sub-maritime maquis from sea level to 700 m. It is widely cultivated in lowland areas (Della 1999b, 1999c).

*Ex situ* collections are conserved in the National Genebank (Della 1997). National legislation protects the forest, rare endemic plants, national forest parks or nature reserves, as well as very old trees. A framework law has recently been ratified for the protection of nature. Although aromatic plants have always been grown in Cyprus, their cultivation has increased in recent years due to their use in international cuisine and to their association with better health. It is fortuitous that the agroclimatic conditions in Cyprus are very suitable for a wide range of aromatic crops. Aromatic and medicinal plants are grown at the Athalassa (near Nicosia) Government Nursery (Department of Agriculture) for evaluation and utilization. A number of the above species are already grown on a commercial scale.

Research work at the Agricultural Research Institute includes studies of plant population density, cutting height, selection of different genotypes of oregano, experiments with preand post-emergence herbicides in a number of aromatic plant species, and irrigation experiments to study the effect of irrigation on the yield and quality of oregano and sage.

#### Selection of local genotypes of oregano

The aim of this study is to select among local genotypes of oregano the best clone for yield and quality. It has been observed that the populations of oregano were not uniform for many parameters such as flowering time, type of flowers (single or double), colour of leaves, size of leaves, plant size, growth habit (erect/prostrate), and scent (strong/weak). These differences, particularly in flowering time, create difficulties at harvest, resulting in yield and quality loss, since oregano is normally harvested at full bloom. Oregano is a cross-pollinated species, and hence not genetically uniform. Because of its genetic heterogeneity it is possible to select better genotypes for agronomic and quality traits. Twenty-one genotypes collected from various parts of Cyprus were multiplied vegetatively and planted at Saittas in replicated trials for evaluation. Seed of the best genotypes will be produced in isolation and will be bulked to produce a synthetic stock. The results so far showed that there are large differences in yield and other parameters among the various genotypes tested. Total dry matter yield (leaves and flowers) during the last two years (2000-2001) ranged from 4190 kg/ha to 8670 kg/ha, while the oil content ranged on average from 3.3% to 5.85%.

### Plant population density of oregano

The aim of this experiment is to determine the optimum population density of oregano plants. The treatments comprised nine combinations of three row spacings (60, 90 and 120 cm) and three within-row spacings (30, 45 and 60 cm). Two experiments were established in spring 1997, one at Saittas, which lies at an altitude of approximately 600 m above sea level, and the other at Zygi, located at sea level. During the whole experimental period from 1997 to 2001 there were 8 cuts at Saittas and 6 at Zygi. The total dry matter yield (leaves and flowers) at Saittas and Zygi was 22 100 kg/ha and 9000 kg/ha, respectively. The highest yield at Zygi during the experimental period was obtained from plants spaced 60 x 30 cm giving 5.5 plants/m<sup>2</sup> (10900 kg/ha) and the lowest from plants spaced 90 x 60 cm giving 1.8 plants/m<sup>2</sup> (7450 kg/ha), SE ± 727.0. At Saittas there were also significant differences among treatments in the first three years, with the plant density of 5.5/m<sup>2</sup> being the best in 1997, while the 3.7/m<sup>2</sup> was best in 1998 and 1999. Thereafter, differences disappeared because the plants grew large enough to cover the whole plot area.

#### Effect of cutting height on the yield of oregano

Height of cut is important for yield and persistence. A tall stubble leaves a photosynthetic area that provides additional carbohydrates for regrowth after cutting. Also, by adjusting the cutting height it may be possible to get more cuts per year. Three cutting heights, 8, 13, and 18 cm from the soil surface were tested. Two experiments were established in spring 1997, one at Saittas and the other at Zygi. During the whole experimental period from 1997 to 2001 there were 8 cuts at Saittas and 6 at Zygi. The total dry matter yield of leaves and flowers over the experimental period at Saittas and Zygi was 24330 kg/ha and 10100 kg/ha, respectively.

Cutting at a height of 18 cm from the soil surface at Saittas produced the highest yield, 26 500 kg/ha whilst a height of 8 cm gave the lowest, 22 300 kg/ha. Cutting at 13 cm was intermediate. At Zygi there were no significant differences among the three cutting heights.

#### **Control of weeds**

Weeds are a serious problem in aromatic and medicinal crops especially where the crop is irrigated. In a series of preliminary experiments initiated in 1996 at the Agricultural Research Institute several pre-emergence herbicides were screened for their suitability and effectiveness in 15 aromatic plant species, i.e. *Foeniculum vulgare, Hyssopus officinalis, Laurus nobilis, Lavandula angustifolia, Melissa officinalis, Mentha piperita, M. viridis, Ocimum basilicum, Origanum dictamus, O. dubium, O. majorana, Rosmarinus officinalis, Salvia fruticosa, Sideritis scardica* and *Thymus vulgaris.* The herbicides selected were further tested in field trials. Trials that started in autumn 1996 with *Lavandula, Salvia* and *Origanum*, were completed in 1998. The results showed that among the residual herbicides tested, chlorthal dimethyl, oxadiazon

and oxyfluorfen, applied post-planting to crops at 7.5 kg, 0.75 kg and 0.75 kg a.i./ha. respectively, were suitable for the above three crops (Vouzounis 2000).

### Irrigation

#### • Oregano

Four amounts of water were tested with drip-irrigated Oregano at Zygi. Irrigation in 1999 started in mid-April, ending in mid-November, and was applied every two weeks early in the irrigation season and weekly during the summer and autumn months. The amounts of water tested were 165, 290, 415 and 540 mm, equivalent to 40, 70, 100 and 130% of the estimated irrigation requirement, respectively. The crop was harvested in late May, but due to high summer temperatures regrowth was prevented, irrespective of irrigation treatment. Total fresh yield (stems, leaves, and flowers), marketable air-dried yield (leaves and flowers), oil content, and oil yield increased with increasing amount of water applied up to 415 mm (Metochis 2000).

#### • Sage

Four amounts of water applied by drip irrigation were tested with sage, also at Zygi. Irrigation in 1999 started in mid-April ending in mid-November and was applied every 2 weeks early in the irrigation season and weekly during the summer and autumn months. The amounts of water tested were 125, 215, 310 and 405 mm, equivalent to 40, 70, 100 and 130% of the estimated irrigation requirement, respectively. The crop was harvested in late March, mid-June and early December. Annual fresh yield (stems, leaves, and flowers), marketable air-dried yield (leaves and flowers), and oil yield decreased when seasonal irrigation was less than 310 mm (Metochis 2000).

#### References

- Della, A. 1997. Collecting, conserving and utilizing plant genetic resources in Cyprus. Miscellaneous Reports Series No. 65. ARI, Ministry of Agriculture, Natural Resources and the Environment, Cyprus. 12pp.
- Della, A. 1999a. The Cyprus flora in checklist format; native or naturalized, cultivated, endemic, rarities, additions. International Plant Genetic Resources Institute, Rome, Italy/Agricultural Research Institute, Nicosia, Cyprus. 299pp.
- Della, A. 1999b. Neglected and underutilized species of Cyprus: use and conservation. Pp. 86-93 in Priority setting for underutilized and neglected plant species of the Mediterranean region (S. Padulosi, ed.). Report of the IPGRI Conference, 9-11 February 1998, ICARDA-Aleppo, Syria. International Plant Genetic Resources Institute, Rome, Italy.
- Della, A. 1999c. Minor crops in the Mediterranean region. Pp. 28-31 *in* Report of a Network Coordinating Group on Minor Crops. *Ad hoc* meeting, 16 June 1999, Turku, Finland (L. Maggioni, compiler). International Plant Genetic Resources Institute, Rome, Italy.
- Della, A. 2000. Contribution to the endemism of the flora of Cyprus. PhD Thesis, University of Patras, Greece. 460pp.
- Metochis, C. 2000. Irrigation of oregano and sage. Pp. 61-62 *in* Review for 1999. Agricultural Research Institute, Nicosia, Cyprus.
- Vouzounis, N.A. 2000. Control of weeds in aromatic crops. Pp. 42-43 *in* Review for 1999. Agricultural Research Institute, Nicosia, Cyprus.

# *Current status of the collection of aromatic, culinary and medicinal plants in the Czech Gene Bank in Olomouc*

#### Karel Dušek

Research Institute of Crop Production (RICP), Vegetable Gene Bank Olomouc, Czech Republic

The genetic resources of aromatic, culinary and medicinal plants are maintained in the Gene Bank in Olomouc, which is now part of the Czech national genebank for agricultural crops. Since 1994 it has been, from an organization point of view, affiliated to the Research Institute of Crop Production (RICP) in Prague-Ruzyne. The bases of the germplasm collections were constituted at the Research Institute of Vegetables Growing and Breeding (RIVGB) in Olomouc, which was established in 1951 and ceased operating in 1994. The station in Olomouc now maintains genetic resources of all vegetable species usually grown in Central Europe (genera *Allium, Beta, Brassica, Capsicum, Cucumis, Cucurbita, Daucus, Lactuca, Lycopersicon,* etc.), and a wide range of aromatic, culinary and medicinal plants. Within the ECP/GR, the Gene Bank in Olomouc is responsible for holding the international field genebank for vegetatively propagated long-day *Allium* species.

Collecting and growing medicinal and culinary plants have a long tradition in the Czech Republic. These activities were supported by intensive breeding based on selection from rich collections of genetic resources. In spite of a relatively limited growing area (the biggest production areas are, with the exception of mountains, in Moravia, along the river Elbe, around the towns of Litoměřice, Teplice, Pardubice and Hradec Králové, and in South Bohemia), the importance of medicinal and culinary plants is based on their specific quality.

#### The collection of aromatic, culinary and medicinal plants

This collection consists of 973 accessions representing 78 species, including 286 accessions that are vegetatively propagated and 687 propagated from seed. The species composition of this collection is shown in Table 1. New accessions are obtained from botanical gardens, private seed companies, research institutes and international and local collecting missions.

Species	No. of accessions
Carum L.	277
Origanum L.	67
Ocimum L.	44
Satureja L.	42
Lavandula L.	41
Plantago L.	41
Salvia L.	37
Mentha L.	35
Calendula L.	34
Anethum L.	24
Althaea L.	22
Foeniculum vulgare Miller	19
Leonurus L.	19
Hyssopus L.	16
Thymus L.	14
Malva L.	13
Melissa L.	12
Ruta L.	12
Achillea L.	11
Hypericum L.	11
Verbascum L.	11
Other species (Agrimonia L., Anchusa L., Anthemis L., Valeriana L., Verbena L.)	171
Total	973

Table 1. Species composition of the aromatic, culinary and medicinal plants collection in Olomouc

The aromatic, culinary and medicinal plant accessions of the Gene Bank Olomouc are grown in the field at Holice. Cross-pollinated species (e.g. *Satureja, Origanum, Carum*) are grown in isolation cages. Every year 50 accessions are regenerated on average. Regeneration of the collection was started in 1994. The whole collection will be regenerated during the next 6 years. The harvested seeds are stored in boxes at –20°C. Work on genetic resources complies with the rules of the National Programme on plant genetic resources conservation and utilization in the Czech Republic.

The evaluation of aromatic, culinary and medicinal plants includes a basic morphological description. Chemical analyses (essential oil content) are made on important species (e.g. *Carum, Lavandula, Origanum, Ocimum*).

Passport data are fully processed and computerized. Evaluation data are gradually recorded and the development of a suitable database is in progress.

# Medicinal and aromatic plants in Estonia

# **Ulve** Pihlik

Tartu University, Pharmacy Institute, Tartu, Estonia

# Introduction

The flora and vegetation of Estonia are both very interesting for their biological diversity. Despite its small surface area, Estonia has two different biogeographical subdivisions. Geologically, eastern Estonia can be characterized by its sandstone bedrock and western Estonia by its limestone bedrock. Therefore different soil types occur in these areas. The composition of plant communities of western Estonia is, in turn, under the influence of the more maritime climate. These conditions give rise to very different plant communities. About half of Estonia is covered by forest, over 20% by mires, and about 20% by meadows. The indigenous flora of Estonia includes approximately 1500 vascular plants. More than 500 plant species are situated on the margin of their distribution area: 121 on the northern, 128 on the northeastern, 45 on the eastern, 56 on the southeastern, 27 on the southern, 11 on the southwestern, 15 on the western and 52 on the northwestern margins.

# Legislation

The *Law of Natural Objects under Protection* (passed in 1994, supplemented in 1998) establishes the terms for the protection of both plant communities and plant species. Almost 10% of the country's area is subject to various levels of protection. The strict regime of protection applies to over 1% of the whole area, and is planned to cover up to 5% of the mainland by 2010. The above-mentioned law has established the following categories of protection:

- Conservation areas
  - national parks, meant for the protection of typical landscapes and the biological diversity of ecosystems (Lahemaa – northern Estonian plant communities; Karula – southern Estonian plant communities; Soomaa – the communities of mires and bogs; Vilsandi – littoral communities);
  - wildlife conservation areas, meant for the protection of rare species and species in danger of extinction;
  - landscape conservation areas (parks, arboreta, botanical gardens), usually small;
  - programmed areas, in which monitoring, research work and educational activities are carried out in accordance with the programme;
- Protected natural individual objects (live or lifeless natural objects of high scientific, historical or cultural value (e.g. single trees, rocks and stones, waterfalls, caves, etc.);
- Species, fossils and minerals under protection.

Endangered plant species are divided into three categories according to the protection regime:

- 1. The first category includes 22 protected species of high scientific value (relicts, species with a narrow area of distribution and those on the margin of an area), very rare plants (1-5 sites) and clearly endangered species (Kukk 1999).
- 2. The second category (145 species) consists of rare and endangered species and species of scientific value, for which the threat is not as acute as for the species in the first category. They include endemic species, relicts from earlier climatic periods or species situated on the margin of their distribution area. The following species used as medicinal plants belong to this category: *Taxus baccata* L., *Jovibarba globifera* (L.) J. Parnell (syn. *J. sobolifera* (Sims) Opiz), *Prunus spinosa* L., *Rubus arcticus* L., *Hedera helix* L., *Helichrysum arenarium* (L.) Moench and *Orchis* spp.

3. The third category of protected species covers 41 quite common species that are endangered for various reasons. These include many decorative, medicinal and edible plants. The following medicinal species are listed: *Huperzia selago* (L.) Bernh. ex Schrank. et Mart., *Lycopodium clavatum* L., *Daphne mezereum* L., *Myrica gale* L., *Allium ursinum* L., *Colchicum autumnale* L. and *Orchis* spp.

#### In situ and ex situ conservation of medicinal and aromatic plants

Given the rather large coverage of protected areas in Estonia, the habitats of numerous medicinal plants enjoy a fairly good level of protection. In case of necessity it is possible, besides protecting the species under observation, to protect the habitat also by setting up small conservation areas, thus making the protection of plant communities considerably more effective.

Regarding *ex situ* conservation, the collection of medicinal and aromatic plants (MAPs) in the experimental garden of the Pharmacy Institute at the University of Tartu has a leading role. The collection is essential to the research and studies of the pharmacy students. Regrettably, an adequate MAP seed bank is still lacking. The botanical gardens of Tartu and Tallinn have organized to a certain degree the *ex situ* conservation of medicinal plants, kept in the Department of plant systematics, and a collection of useful plants. In the Nigula Wildlife Conservation area, *ex situ* conservation has been arranged for 760 indigenous forms of *Oxycoccus palustris* Pers. as well as for natural forms of *Vaccinium vitis-idaea* L. and *Rubus arcticus* L. at the University of Agriculture.

In Estonia, the following measures are taken for *in situ* and *ex situ* conservation:

- Further development and unification of laws;
- Land use restrictions in the areas under protection;
- Arranging support systems and paying compensation in the areas under protection;
- Claims for damages in case of violation of the law.

#### Use of MAPs

Estonia has long traditions in using medicinal and aromatic plants. Even now one can find considerably more herbal drugs and tea blends in our chemists' shops than in most European countries. Some of the drugs are gathered in the wild. These include mainly common, widely spread species. Along with the restoration of land ownership within the last decade, a number of farmers have started growing indigenous MAP species. On the average, about ten species are grown but there are also farms where 30 or more species are grown. Statistical data about MAPs gathered in the wild and grown on-farm are lacking since no reporting or monitoring system has been established yet.

Regarding medicinal plants, thorough research was done in Estonia in the 1980s on the resources and sustainable use of two forest plants: *Arctostaphylos uva-ursi* (L.) Spreng. and *Vaccinium vitis-idaea* L. A possible annual use was calculated on the yearly gain in growth of the biomass that guaranteed a continuous renewal of resources. Based on the findings, distribution maps of the resources were drawn up.

### Conclusion

To summarize, owing to long-term traditions of nature conservation in Estonia, the status of *in situ* protection of MAPs is considerably better than that of *ex situ* conservation.

#### Reference

Kukk, U. 1999. Eesti kaitstavad taimeliigid [Protected plants of Estonia]. Huma, Tartu, Estonia.

# Perspectives and achievements in genetic conservation of medicinal and aromatic plants in Hungary

#### Jenő Bernáth and Éva Németh

Szent István University (SZI), Department of Medicinal and Aromatic Plants, Budapest, Hungary

#### Tradition and future of the utilization of medicinal plants growing wild in Hungary

The first reports of collection and small-scale cultivation of medicinal and aromatic plants (MAPs) in Hungary are found in the books written by monks settled in the country in the Middle Ages, arriving from the Mediterranean regions (Italy, France). Furthermore many medicinal and aromatic plants, especially members of the Lamiaceae family, were introduced into the Carpathian valley in these early times. However, till the end of the 19<sup>th</sup> century, MAP production was carried out on the "family scale" only. Intensification of production (both collecting and cultivation) started in the first years of the 20<sup>th</sup> century, when the processing of the plant raw material including oil distillation also started. In spite of the political and economic strife of the former century the MAP sector became a successful branch of the Hungarian economy (Bernáth 1994). Some of the national products made from either collected or cultivated species became known as special Hungarian products ("Hungaricum") highly valued on the world market (*Chamomillae flos, Basilici herba* and *folium*).

When evaluating the future of the worldwide utilization of natural habitats it should be noted that about 90% of the 1200-1300 MAP species which are sold in EU countries are of wild origin and originate in developing countries (Lange 1996). In Hungary about 30-35% of the total MAP production is based on the natural flora. This means that about 10 000-15 000 t dry biomass is produced from the wild, from about 120-130 different species (Németh 1997). This places Hungary in an intermediate position considering the European situation as a whole. In western European countries there is practically no collecting, while in eastern and southern Europe the proportion of drugs gathered in the wild often reaches 100%. International data show that for instance in England collecting is restricted to occasional selfconsumption, while in Spain about 50% and in Albania 100% of the total drug production comes from the wild. A feature of the Hungarian MAP sector is that the spectrum of collected species is rather wide. In most countries the collecting of some particular species dominates: Thymus in Spain, Origanum in Turkey and Italy, while collecting of Salvia and Tillia spp. in Albania provides an important export crop. According to statistical data the number of medicinal plants collected in Hungary and either exported or found on the domestic market is relatively high (Box 1).

The worldwide reduction in the number of collected MAPs drew attention to the fact that the damage to plant communities over the "theoretical losses" could result in a large decrease in profit. The protection of many territories used for collecting MAPs in the past, as well as the extension of the protection to individual species resulted in an enormous limitation in MAP production. The importance of MAP preservation was recognized by international organizations as well as Hungarian authorities. It was recognized that the protection and development of plant communities based on scientific analysis and activity, including gene conservation, can contribute to sustaining or even increasing the production capacity of the indigenous flora.

#### Box 1. List of medicinal and aromatic plants of great importance collected in Hungary Medicinal plant drugs produced in natural ecosystems (collected species) Achilleae herba\* Lamii albi flos, herba Lepidii herba Anserinae herba Linariae herba Apii herba Menthae aquaticae herba Asarae herba cum radix Asperulae herba Mori folium Bardanae radix\* Myrtilli folium, fructus Ononidis radix Betonicae folium, herba Betulae folium Papaveris rhoeas flos Plantaginis lanceolatae folium Bursae pastoris herba *Calcatrippae* flos, herba Plantaginis majoris folium Cerefolii herba Polygalae herba Chelidonii herba\* Polygoni herba Cichorii herba, radix Polygoni hydropiperis herba Clematitis herba Populi gemma Coryli folium Primulae flos, folium, radix Crataegi fructus, summitas\* Pruni spinosae flos, fructus Cynodon dactylon rhizome Pulmonariae folium Cynosbati fructus\* Quercus cerris folium, lichen Echii herba Rhei rhizome Equiseti herba\* Robiniae flos Eupatorii herba Salicis cortex Euphrasiae herba Sambuci flos\*, fructus Fagopvri herba Sedi herba Farfarae flos, folium Serpylli herba Filipendulae herba Sideritidis herba Fragariae folium Solidaginis herba\* Frangulae cortex Sorbi aucupariae fructus Fraxini folium Stellariae herba Taraxaci folium, herba, radix\* Fumariae herba Galegae herba Tiliae flos. folium\* Galeopsidis herba Tormentillae rhizome Galli herba Urticae folium\* Gei rhizome Verbenae herba Glandes quercus testae pulvis Veronicae herba Graminis rhizome Vincae herba Violae odoratae folium Hederae herba Helianthemi herba Violae tricoloris herba Herniariae herba Virgae aureae solidaginis herba Juniperi fructus\* Visci stipes\*

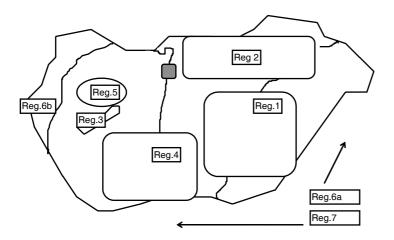
# Medicinal plant drugs produced in both natural and agrarian systems (collected and/or cultivated species)

Absinthii herba Agrimoniae herba Althaeae flos, folium, radix Armoraciae radix Amygdalae dulcis farina Centauri herba Chamomillae flos\* Cotinius folium Hyperici herba\* Inulae radix Leonurii cardiacae herba Malvae silvestris flos, folium Marrubii herba Meliloti flos, herba Millefolii flos, herba Origani herba Saponariae albae Saponariae officinalis herba, radix Tanaceti flos, herba Verbasci flos

\* = about 10–500 tonnes collected per year

#### Regions of Hungary specialized in MAP collecting and/or cultivation

The traditional regions of utilization of the indigenous flora and the main cultivation areas of MAPs are shown in Fig. 1.



**Fig. 1.** Traditional regions for utilization of indigenous flora and main cultivation areas of medicinal and aromatic plants in Hungary:

- Reg. 1 = Great Plain and East Tisza river region
- Reg. 2 = North-central mountainous region of Hungary
- Reg. 3 = Balaton highland
- Reg. 4 = South Hungary
- Reg. 5 = Bakony and its surroundings
- Reg. 6a = Region suitable for "spring poppy" cultivation
- Reg. 6b = Northern part of Transdanubia suitable for "autumn poppy" cultivation

Reg. 7 = Region of plant species which can be cultivated all over the country

# • Traditional regions of utilization of the indigenous flora

The regional specialization in Hungary for utilization of the indigenous flora dates back to the beginnings of the 1920s. This specialization took place spontaneously in response to various biological, economical and social factors (Bernáth 1994). As a result of spontaneous specialization during the past 80-90 years, well-defined production areas have appeared, which have had a great influence on the effectiveness of the medicinal plant sector in the past and may also affect its future development.

#### - Region 1

The natural occurrence of *Matricaria recutita* in Hungary is one of the model examples illustrating the regional specialization for utilization of species of the indigenous flora (Fig. 1). From a biological point of view, chamomile grown in saline habitats was regarded as high quality. This was first based on empirical observations and later confirmed by sophisticated chemical and pharmacological analysis. From a socioeconomical point of view the development of this region was promoted by the abundance of labour locally. According to the data of trading companies, as many as 15 000-20 000 people are involved in gathering chamomile flowers at harvest time, even today. Because of the short duration of the chamomile harvest and processing, the regional activity had to be complemented by utilization of other MAPs indigenous to the region (*Juniperus communis, Achillea millefolium, Gypsophila paniculata, Crataegus* spp., *Rosa* spp., etc.).

# - Region 2

The development of special regions for utilization of indigenous plant flora was obvious in the north-central mountainous region of Hungary (Fig. 1) since the beginning of the 20<sup>th</sup> century. In the production areas of *Rosa* spp., *Sambucus nigra*, *Prunus spinosa*, *Crataegus* spp., etc., buying arrangements and centralized processing facilities were installed. Examples of centres of MAP production in the northern part of Hungary include Balassagyarmat, Pásztó, Veresegyháza and other towns and villages.

# • Specialization of cultivation areas

In the development of the specialized cultivation areas for MAPs, beside traditional and accidental elements the ecological and economical considerations became ever more important.

# - Region 3

The region for lavender cultivation (*Lavandula angustifolia* and *L. intermedia*) was created in the 1930s mostly based on ecological considerations. Suitable ecological conditions had to be chosen for the cultivation of species of Mediterranean origin (Németh 1996). Plantations were established on the southern slopes of the Tihany Peninsula and in the neighbouring territories (Balatonakali, Daránypuszta, etc.) where the ecological conditions show some similarity to the Mediterranean. The importance of lavender plantations has decreased in recent decades; however a relict of the first plantation still exists in the Tihany Peninsula.

# - Region 4

Both ecological and economical considerations led to specialization in marjoram (*Origanum majoranna*) and basil (*Ocimum basilicum*) cultivation in the region. The climate of Region 4, situated in the southern part of Hungary, is relatively warm and receives appropriate sunshine. Its climate meets the ecological requirements of species of Mediterranean and subtropical origin. From an economical point of view, this area is also known as a major cultivation area for red pepper. The drying and postharvest processing of red pepper and medicinal and aromatic plant/spices are very similar. This means that the available technology and processing facilities located in the region can be utilized for both plant groups.

# - Region 5

The introduction of the cultivation of ergot (*Claviceps purpurea*) in this area was motivated by both ecological and economical considerations. From the wide-ranging cultivation areas of the host plant (*Secale cereale*), a special area possessing suitable ecological conditions for the development of fungi had to be chosen. As a result of compromise the southwestern slopes of Bakony Mountain were selected for the purpose. The cultivation area has since been equipped with valuable cultivation and postharvest technological tools.

# - Region 6

The cultivation of poppy (*Papaver somniferum*) has a great tradition in Hungary owing to its wide-scale use as both an important food plant and a source of oil and industrial raw material. Its large-scale cultivation is organized and controlled by the pharmaceutical factory "Alkaloida". The poppy cultivation region can be divided into two sub-regions. The cultivation of spring-sown varieties is concentrated in the Great Plain of Hungary and some parts of the northwestern regions of the country (Region 6a), while autumn-sown varieties, because of their susceptibility to winter damage, are situated in the western part of Hungary (Region 6b) where winters are usually much milder and snow covers the fields more frequently.

# • Species cultivated and collected country-wide

# - Region 7

Several MAP species can be cultivated and/or collected in Hungary without much restriction. Such cultivated species include members of the Apiaceae family (*Foeniculum vulgare, Carum carvi, Anethum graveolens, Coriandrum sativum, Pimpinella anisum,* etc.), mustard (*Sinapis and Brassica spp.*), *Silybum marianum, Cucurbita spp.,* and among collected plants, examples include *Sambucus nigra, Rosa canina, Equisetum arvense, Crataegus* spp., etc.

# Preservation of Hungarian MAP production potential and biodiversity

Even today, a considerable proportion of the medicinal and aromatic plant drugs produced and sold by the Hungarian MAP sector comes from indigenous sources. This exploitation of natural plant populations without scientific analysis and control may reduce the productivity of natural plant populations and the biodiversity of the Hungarian flora. The analysis of the Hungarian situation shows that the ratio of MAPs is high among the 400-plus species that are legally protected in Hungary. The reduction of the local medicinal plant spectrum is shown, however, by the fact that 17 species which were recommended for collecting on a large scale and used as herbs and extracts in 1948 and in 1961 had to be removed from the production list. The danger is more obvious if we take into consideration the list of protected species which can be used as MAPs according to various literature references (Box 2).

Box 2. List of the Hungarian protected species	which are used as medicinal and aromatic plants
according to lite	erature references
Achillea crithmifolia	Alchemilla crinita
Achillea ptarmica	Alkanna tinctoria
Acorus calamus	Armoracia macrocarpa
Adonis vernalis	Arnica montana
Betula pubescens	Carlina acaulis
Colchicum arenarium	Gentiana asclepiadea
Dictamnus albus	Gentiana cruciata
Equisetum hyemale	Gentiana pneumonanthe
Helichrysum arenarium	Globularia cordifolia
Helleborus purpurascens	Hippophae rhamnoides
Hepatica nobilis	Hypericum elegans
Inula helenium	Hypericum maculatum
Iris pumila	Isatis tinctoria
Lycopodium clavatum	Petasites albus
Menyanthes trifoliate	Peucedanum officinale
Nigricans	Phyllitis scolopendrium
Orchis morio	Plantago maxima
Polygonum bistorta	Polygala major
Primula elatior	Ruscus hypoglossum
Primula vulgaris	Scopolia carniolica
Quercus farnetto	Sempervivum marmoreum
Ribes nigrum	Sempervivum tectorum
Rosa pendulina	Tamus communis
Ruscus aculeatus	Taxus baccata
Vaccinium vitis-idaea	Urtica kioviensis
Valeriana sambucifolia	Vitis sylvestris

# • Factors playing a role in the decrease of the Hungarian MAP production potential and biodiversity

The scientific study of the Hungarian indigenous flora has a long tradition. However the detailed study of populations utilized as MAPs (coenological, chemical and yield characters was undertaken only recently, in the early 1960s. This seems to be a very important phenomenon, especially in the case of medicinal plants which became protected or endangered. On the basis of recent investigations, the factors having an adverse effect on MAP productivity can be divided into two main groups:

# 1. Direct factors limiting the spectrum and productivity of indigenous MAP populations

- Overexploitation of MAP populations by intensive and inconsiderate collecting may result in irreversible damage. Owing to profit seeking and lack of scientific control, more and more species have to be included in the list of endangered species. Examples include *Adonis vernalis, Primula* spp. and *Dictamnus albus,* which became protected due to their unregulated exploitation from the wild.
- The overall reduction of forest areas resulting from progressive industrialization limits both the spectrum and productivity of MAP populations. The decrease in the populations of *Dryopteris filix-mas*, *Crataegus nigra*, *Primula vulgaris*, *Veronica officinalis*, etc., can be explained by this phenomenon.
- Drainage of marshy-moist ecosystems as a result of the political decision of the former socialist administration (especially in the 1950s) has had an adverse effect on the medicinal plant populations after many years. The most valuable species in this respect, which have had to be removed from the list of utilized plants, are *Acorus calamus* and *Menianthes trifoliata*.
- There are huge losses to former ruderal MAP populations, gathered from cultivated field headlands, meadows, farmyards, etc. The biodiversity of these systems has been reduced drastically. Species which were collected from these habitats on a large scale, such as *Marrubium vulgare* and *Fumaria schleicheri*, have become very rare and botanists consider there is a need for their protection.
- The natural distribution of MAPs is limited by pollution. Because of the increasing quality requirements, the production area has to be farther from the main roads, industrial facilities, etc. This means that more and more territories are withdrawn from the production of medicinal and aromatic plants. Some species, especially *Arnica montana* and *Vaccinium* spp., are very susceptible to pollution.

# 2. Indirect factors limiting the spectrum and productivity of indigenous MAP populations

The overall reduction in the species range in natural plant communities, which is a general phenomenon throughout Europe (plants becoming endangered, rare or extinct) is also observable in Hungary. Medicinal and aromatic plants, as constituents of the different ecosystems, are affected by any factor that damages plants generally. The severe reduction of biodiversity affects all Europe and is reflected in the large number of species now extinct (Bernáth 1988). This reduction also means the extinction of some chemotaxa existing in given natural systems, which may have had potential therapeutic use but are lost forever.

Several indirect factors such as industrial pollution, increasing amount of agrochemicals, harmful human influences, etc., damage the natural ecosystems continuously, including plant species utilized as MAPs.

# • Efforts made to preserve the MAP spectrum in the country and sustain their production capacity (*ex situ* and *in situ*)

The importance of MAP preservation was recognized by the scientists, representatives of Hungarian authorities and drug producers, and concrete steps were taken recently to increase the effectiveness of protection. To harmonize and distribute the government funds allocated to MAP conservation in Hungary a Central Medicinal Conservation Board was established within the Ministry of Agriculture and Rural Development. The experts of the Department of Medicinal and Aromatic Plants of SZI University in Budapest head the Board.

# 1. In situ conservation of MAPs

# - Complex protection

The complex protection of particular geographical regions or areas regulated by administrative measures is an indirect form of MAP conservation. The Hungarian protected areas that are important from the point of view of MAPs are listed in Table 1. However, the MAPs grown in these areas (with some exceptions) cannot be used as a source of raw material. Their plant spectrum and chemical diversity constitutes a source for scientific studies and further development.

Name	Type <sup>(1)</sup>	Name	Type <sup>(1)</sup>
Adony	PA	Csorvás - Adonis pop.	PA
Aggtelek*	NP	Erdôbényei - woody pasture	PA
Ágotapuszta	PA	Erdôtelek – arboretum	PA
Alcsút - arboretum	PA	Fényi – forest	PA
Ásotthalom - marshland	PA	Fertô - lake	NP
Aszófő - forest	PA	Fóti Somlyó**	PA
Badacsony	PR	Füzérradvány – garden	PA
Baktalorándháza - forest	PA	Gemenc	PR
Baláta-tó, Szente	PA	Gerencse	PR
Balatonfüred - forest	PA	Gödöllô - ridge of hills	PR
Barcs	PR	Gyöngyös, Sár – hill	PA
Bátorliget - pasture	PA	Hajdúság - woodydeserts	PR
Bátorliget - marshland	PA	Hajós	PA
Béda-karapancsa	PR	Hanság	PR
Bélmegyer - forest-desert	PA	Hencida - Quercus forest	PA
Bihar - pasture	PA	Hortobágy*	NP
Biharugra	PR	Jakab hegy, Kôvágószôlôs	PA
Bikács, Ökör - hill	PA	Jeli - arboretum**	PA
Bodrogszeg, castle - hill	PA	Káli - basin	PR
Boronka region	PR	Kámon - arboretum	PA
Borsod - fields	PR	Karancs-Medves	PR
Börzsöny - hill*	PR	Kardoskút - "white" lake	PA
Buda, Sas - hill	PA	Kecsker - pasture	PA
Budapest - botanical garden **	PA	Kelemér, Mohos - lakes	PA
Bükk*	NP	Kéleshalom - sand hills	PA
Cegléd - meadow	PA	Kelet-Cserhát	PR
Császártöltés - red marshland	PA	Kelet-Mecsek*	PR
Csévharaszt - Juniperus pop. **	PA	Kerecsend - forest	PA
Csokonyavisonta - woody pasture	PA	Kesznyéteni	PR
Dabas	PA	Keszthely	PR
Dámányadacs - meadow	PA	Kis-Balaton	PR
Darvas Lake (Sümeg)	PA	Kiskunság*	NP
Dévaványa	PR	Kistápé - marshland	PA
Devecser, Szék - forest	PA	Kôszeg	PR
Dinnyés, Fertô	PA	Közép-Tisza*	PR
Lankóc - forest	PA	Szársomlyó, Nagyharsány	PA
Láz-Horst	PR	Szarvas - arboretum**	PA
Lesencetomaj	PA	Szatmár-Bereg	PR
Magas-Bakony	PR	Szedres - Crocus pop. **	PA
Makó-landor - forest	PA	Szeleste - arboretum	PA
Mártély	PR	Szendrôlád - marshland	PA
Mátra*	PR	Szentgál - Taxus pop. **	PA

Table 1. List of Hungarian conservation areas with potential importance for MAPs

Name	Type <sup>(1)</sup>	Name	Type <sup>(1)</sup>
Melegmány völgy, Mánfa	PA	Szentgyörgyvölgy	PR
Nagycenk - Tilia pop.	PA	Szigetköz	PR
Nagyerdö, Debrecen - Quercus pop.	PA	Szöllôskert - forest	PA
Némethkér, Látó - hill	PA	Tállya, Patócs - hill	PA
Ócsa	PR	Tapolcafô - marshland	PA
Ohat - forest	PA	Tatársánc - grassland, Pusztaföldvár	PA
Ôrség	PR	Tátika - <i>Fagus</i> pop.	PA
Ôrtilos, Szent Mihály - hill	PA	Tihany **	PR
Pannonhalma - arboretum	PA	Tiszadorogma, Göbe - forest	PA
Pilis	PR	Tiszaigar, arboretum	PA
Pitvaros - pastures	PR	Tiszavasvári, white-saline	PA
Pusztakócs - marshland	PA	Tokaj-Bodrogzug	PR
Rinyaszentkirály - forest	PA	Tura - pasture	PA
Ság-hegy	PR	Újszentmargita - forest	PA
Sárrét	PR	Úrkút - karst	PA
Sárvár - arboretum	PA	Uzsai - <i>Calluna</i> pop.	PA
Somogyvár, Kapuvár - hill	PA	Vácrátót - botanical garden **	PA
Sopron - Botanical Garden	PA	Vajdalapos - forest	PA
Sopron	PR	Vértes	PR
Sümeg, Mogyorós-Domb	PA	Zákány, <i>Quercus</i> pop.	PA
Szabadkígyós	PR	Zemplén*	PR
Szakadát, pasture	PA	Zirc - arboretum **	PA
Szaporca, Ó-Dráva - river bed	PA	Zselic	PR

Table 1 (cont.). List of Hungarian conservation areas with potential importance for MAPs

<sup>(1)</sup> Type: NP = National Park, PR = Protected Region, PA = Protected Area

\* = Conservation areas of main importance from the point of view of production

\*\*= Conservation areas of main importance from the point of view of conservation

#### Controlled utilization of MAP species

There are possibilities for the controlled utilization of MAP species grown in special protected areas. Model examples are the collections of *Juniperus communis* in the Kiskunság National Park and the collection of *Matricaria recutita* in Hortobágy National Park. These species are very abundant in these regions. The well organized collecting of the plants controlled by scientists and experts results in no harm to the plant populations and even contribute to a better knowledge of these *Juniperus* and *Matricaria* populations, which is the basis for further development and increased production. Another advantage of this method is that the plant drugs coming from such areas are very likely to be free of pollutants. This type of collection seems to be profitable from both biological and economic points of view and ought to be extended to other MAP species.

#### - Protection of individual plants

Protection of individual plants is used in the *in situ* conservation of MAP species in Hungary. However its effectiveness greatly depends on the actual biodiversity of the species existing at the time of protection. The plants can be divided into three groups according to their natural biodiversity status:

- a. Individual protection of MAPs which have become extinct or extremely rare is only of limited practical importance. Some representatives of this group include *Arnica montana*, *Digitalis lanata*, *Digitalis ferruginea*, etc. The chemical, morphological and biological product diversity of these species is probably lost. There is little hope for their utilization as a genetic source for further development of the MAP sector.
- b. A number of protected MAPs are widely studied for their chemical and biological characters in Hungary. The main representatives of this group include *Achillea* spp., *Adonis vernalis, Dictamnus albus, Primula* spp. and *Pulsatilla* spp. Many of these species show high chemical and biological diversity which can be utilized for the development of artificial production models or later on for cultivation. The simple protection of these

species hardly meets the theoretical and practical expectations. The different bio- and chemotypes must be preserved by other methods of plant conservation.

c. Only very limited information is available for the majority of MAP species under protection. Thus, for this group, protection is only an administrative measure. Again, this simple protection hardly meets the requirements of real plant conservation. The intensification of scientific activities in this respect appears necessary. The biological and chemical diversity of the species listed in this group could be utilized through international cooperation projects.

# - Monitoring of the abundance or extinction of MAPs

Monitoring of the abundance or extinction of MAPs or their populations appears as a very important field of scientific activity related to MAP conservation. The changes occurring in the MAP populations must be monitored and predicted. The restriction of the collection of plant material from local sites should not be deferred until the populations become endangered. The stability of the natural populations should be guaranteed on the basis of scientific data. Model investigations in this field are carried out very efficiently in the following Hungarian research institutes:

- SZI University, Department of Medicinal and Aromatic Plants, Villányi str. 29-45, 1118 Budapest
- Research Institute for Medicinal Plants, Lupaszigeti str. 4, 2011 Budakalász
- Ecological and Botanical Research Institute of the Hungarian Academy of Science, Alkotmány str. 2-6, 2163 Vácrátot

Scientific activities in this area require greater international cooperation and funds allocated from international sources.

# 2. *Ex situ* conservation of MAPs

In addition to the protection of genetic resources, *ex situ* conservation of MAPs may contribute to the construction of a valuable genepool which serves as a reserve for the development of highly productive cultivars or plants possessing diverse chemical characters. The distinction of well defined chemical types seems to have both theoretical and practical importance. It is well known that the need for chemical compounds varies with time. In the case of poppy (*Papaver somniferum*) the demand for morphine, codeine or thebaine changes unexpectedly. The need for different chemotypes of *Matricaria recutita* also varies from time to time. In some cases the most recent pharmacological studies generate new requirements, such as requirement for low beta-thujone taxa of *Salvia officinalis*, or pyrrolisidine-free populations of Scrophulariaceae and Asteraceae species.

# - Chemotaxonomical gardens

The simplest way of *ex situ* conservation of medicinal and aromatic plants is the establishment and management of chemotaxonomical gardens. There are two of these gardens specialized in MAPs in Hungary:

- Chemotaxonomical Garden of the Research Institute of Medicinal Plants, Budakalász (address as above) based on the Dahlgren system (Dahlgren et al. 1981)
- Medicinal and Aromatic Plant Garden of the Department of Medicinal and Aromatic Plants, Soroksár (address as above)

### - MAP genebanks

In Hungary, the conservation of seed material of MAP species started at the beginning of the 1980s (Tóth and Németh 1996). The following two genebanks are specialized in MAPs:

- Genebank of the Research Institute of Medicinal Plants, Budakalász (address as above)
- Genebank of the Department of Medicinal and Aromatic Plants, Soroksár (address as above)

Genetic conservation of MAPs is a difficult task compared to that of the agricultural crops cultivated on a large scale throughout the world. Many difficulties arise from the large number of species, varieties and chemotypes which are utilized in practice. The main factors making gene conservation work difficult can be summarized as follows:

- The number of MAP species in Hungary is large (ca. 200), while the number of chemotaxa with potential theoretical and practical importance is about ten times greater.
- The majority of medicinal plants are found at a very low level of domestication. Knowledge regarding their biological and chemical properties is lacking.
- There is no reliable information on MAP genetic conservation methods.
- The genetic conservation of medicinal plants needs to be accompanied by expensive chemical analyses.

As a result of the efforts of the above-mentioned two institutions, 1500 accessions of MAP seed are available in Hungary, including seeds of wild populations, chemotaxa, cultivated populations and registered cultivars.

### - Biotechnology

Advanced biotechnological methods are applied for the conservation of MAP species and practised in both above-mentioned institutions. This is of great importance in the case of MAPs which cannot be propagated from seed or in the case of species whose chemical characteristics can be preserved only by clonal propagation. Microclonal propagation and biotechnological conservation methods have been developed for the following species: *Artemisia dracunculus, Lavandula intermedia, Melissa officinalis, Mentha piperita, Salvia officinalis, Sempervivum tectorum* and *Tanacetum parthenium*.

# - Introduction of protected and endangered MAPs into cultivation

From a practical point of view, this seems to be a most effective *ex situ* conservation method (Bernáth 1992, 1993). It involves complex biological and chemical studies aimed at determining the ecological requirements, biological and chemical diversity as well as effective propagation methods of the given species. Achievements from Hungarian experts in this field are summarized in Table 2.

Species	Reason for conservation	Cultivation status
Adonis vernalis	protected	in progress
Achillea crithmifolia	protected	in progress
Alkanna tinctoria	protected	cultivated
Arnica montana	protected	cultivated
Dictamnus albus	protected	in progress
Digitalis ferruginea	protected to an increased degree	in progress
Digitalis lanata	protected to an increased degree	cultivated
Equisetum arvense	alkaloid-free populations	in progress
Glycyrrhiza glabra	endangered	cultivated
Inula helenium	protected	cultivated
Primula vulgaris	protected	in progress
Isatis tinctoria	protected	in progress
Marrubium vulgare	endangered	cultivated
Sempervivum tectorum	protected	cultivated
Solidago virgaurea	endangered	in progress
Taxus baccata	protected	Cultivated
Valeriana sambucifolia	protected	Cultivated

Table 2. List of p	protected and er	ndangered MAP	s introduced or	being intro	duced into cultivation

#### References

- Bernáth, J. 1987. Recent efforts of preservation and exploitation of medicinal and aromatic plants. Pp. 121-123 *in* Medicinal and poisonous plants of the tropics (A.J.M. Leeuwenberg). Pudoc, Wageningen, The Netherlands.
- Bernáth, J. 1992. Ecophysiological approach in the optimalization of medicinal plant agro-systems. Acta Horticulturae 306:397-318.
- Bernáth, J. 1993. Introduction and cultivation of traditional and new medicinal and aromatic plant crops in Hungary. Acta Horticulturae 344:238-248.
- Bernáth, J. 1994. Recent advances achieved by the Hungarian medicinal and aromatic plant sector. Pp. 246-247 *in* Plantes aromatiques et médicinales [Medicinal and aromatic plants] (N. Verlet). Ministère de l'Agriculture, Région Rhône-Alpes, Nyons, France.
- Dahlgren, R., S. Rosendal-Jensen and B.J. Nielsen. 1981. A revised classification of the angiosperms with comments between chemical and other characters. Pp. 109-204 *in* Phytochemistry and angiosperm phylogeny (D.A. Young and D.S. Seigler, eds). Praeger Publ., New York.
- Lange, D. 1996. Untersuchungen zum Heilpflanzenhandel in Deutschland [Research on the market of medicinal plants in Germany]. Bundesamt für Naturschutz, Landwirtschaftsverlag GmbH, Bonn-Bad Godesberg, Germany.
- Németh, É. 1996. Cultivation and utilization of Mediterranean medicinal and aromatic plants in the temperate zone of Europe. P. 51 *in* Book of Abstracts, World Congress of Pharmacy and Pharmaceutical Sciences, 1-6 Sept. 1996, Jerusalem, Israel (56<sup>th</sup> International Congress of FIP, International Pharmaceutical Federation).
- Tóth, E. and É. Németh. 1996. Recent results in the development of genebank technologies specialized for medicinal plants. Beitrage zur Züchtungsforschung 2(1):76-79.

#### Medicinal and aromatic plants in the Israeli Gene Bank (IGB)

#### Eli Putievsky

Agricultural Research Organization (ARO), Division of Medicinal and Aromatic Plants, The Volcani Center, Bet-Dagan, Israel

#### Introduction

Israel is located at the meeting point of three phytogeographical regions: Mediterranean, Irano-Turanian and Saharo-Arabian. Thus it represents all three regions, with the consequence of profuse richness of plant species and varieties. Moreover, Israel is part of the Fertile Crescent and is located on the border between desert and temperate regions, where domestication of Old World crop plants began. Therefore, quite a number of its native species are wild relatives, feral derivatives or even direct ancestors of cultivated plants. In addition, other local species may have an untapped economic potential.

The Israeli Gene Bank (IGB) was established in 1979 and affiliated to two Ministries: the Ministry of Science (MOS) and the Ministry of Agriculture (MOA). The structural functions of the IGB are shown in Fig. 1. The headquarters are at Bet-Dagan (Volcani Center).

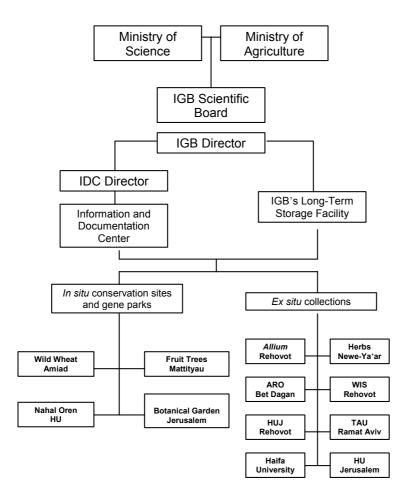


Fig. 1. Structure of the Israeli Gene Bank (IBG) for Agricultural Crops.

Today we face various types of immediate threats to the Israeli genepool:

- rapid increase in the human population and with it increased urbanization;
- road construction, industrial parks and military installations;
- pollution resulting from industry, traffic, sewage, agricultural fertilizers, etc.;
- farming activities such as general overgrazing, goat grazing, stubble burning, etc.;
- forestry activities and fire;
- collecting of plants from nature;
- tourism;
- gene contamination through introduction of new cultivars.

The IGB is responsible for the collection, preservation, documentation and practical evaluation of genetic resources of crop plants and their relatives across Israel; it holds in its central storage facilities some 16 000 accessions of indigenous species, landraces, agricultural and horticultural crops and their germplasm.

The Information and Documentation Center (IDC) at the IGB is responsible for the documentation of genetic resource holdings in all genebank collections throughout Israel, and for maintenance of the database and the information network.

Other activities of the IGB include: national and international exchange of plant material; promotion of national and international collaboration and coordination; organization of and participation in workshops, conferences and training activities; and support and guidance of research on genetic resources.

Today, the IGB also focuses on the collection and preservation of the genetic diversity of plants that are direct ancestors, wild relatives or landraces of domesticated plants which are endemic to our region. The establishment of a central modern seed bank as a long-term storage facility is in process (investment of more than US\$ 2.5 million), and it will start to function in late 2004.

Until the IGB's new facility is finished, each specialist will be responsible for his own collection. Medicinal and aromatic plants (MAPs) in Israel are handled by a group of specialists located at the Newe-Ya'ar Research Center, where seeds and living plants are preserved (*ex situ*) and include all aromatic and some medicinal plants (Fig. 1).

#### **MAPs in Israel**

All the threats that endanger any wild plants in Israel also endanger MAPs, especially the threat of collecting for dietary purposes. In Arabic culture, plants like za'atar (*Origanum syricum*) or three-leaved sage (*Salvia fruticosa*) are part of the diet. Therefore in 1956 a law was adopted (*The Plant Protection Law*) which made the gathering of certain protected plants illegal. Besides this law, some areas were designated as "National Park" and/or "Reserve Area" in which no grazing or cutting is permitted.

Special permission allows collecting of plants and seeds from all the wild MAP populations in Israel. Throughout the last 20 years or so, *ex situ* collections of some MAP species have been established. Table 1 lists part of these collections (more than 15 different species including 584 accessions), all growing at the Newe-Ya'ar Research Center, in the north of Israel. Besides these living plants we hold a large collection of MAP seeds, collected from wild populations in Israel and abroad, and seeds that are collected regularly from the *ex situ* plants at Newe-Ya'ar.

		No. of accessior	IS	
Species	In situ	Ex situ	Seed collection	
Coridothymus capitatus	14	21	35	
Foeniculum vulgare	17	5	25	
Melissa officinalis	19	11	28	
Mentha sp.	25	17	9	
Micromeria fruticosa	17	17	22	
<i>Origanum</i> sp.	18	97	115	
Marjoram hortensis	-	15	35	
Rosmarinus officinalis	-	48	10	
Salvia officinalis	-	78	96	
Salvia fruticosa	15	6	32	
Satureja thymbra	12	28	37	
Thymus vulgaris	-	141	75	
Achillea fragrantissima	12	8	15	
Achillea sp.	14	15	12	
Artemisia sp.	34	77	30	
Total	197	584	576	

Table 1.Some examples of the MAP collection at Newe-Ya'ar and in situ in Israel

National competitive budgets received annually from the MOS and the MOA are applied to specific species by the IGB. For example national surveys have been conducted, covering *Foeniculum vulgare, Micromeria futicosa, Satureja thymbra* and other wild species.

For each species, after herbarium specimens had been studied and documentation prepared, physical searches were conducted in order to locate the largest wild populations covering the full range of variation, with primary attention to geographic and climatic variation (ecotypes). Then, from each of the populations that were selected, all morphological, phenological and chemical information was collected. Some of the plants were transferred to Newe-Ya'ar, mainly as cuttings but sometimes by removing the whole plant. The *ex situ* plants are compared with the *in situ* plants that grow in the wild, with respect to all the information mentioned above. Seeds were collected from the *in situ* and from the *ex situ* plants for at least two successive years.

Thus, from the living collections, as well as from *in situ* sites, we have obtained and hold data on morphological characters, flowering behaviour, harvest recovery and essential oil content and composition. This information is unique and helps us in our selection programme, in cooperation with other scientists, and as a link to the industry. The reports that are submitted to the IGB are in the public domain.

#### MAP production

Israel produces MAPs on a commercial scale, including the various products listed in Table 2. Each group of products involves a great number of species and varieties. For example, we grow more than 42 species for fresh herb production (about 100 varieties) and more than 30 species for ornamental purposes (more than 80 varieties). Some of the varieties that are used commercially are cultivars but some are unregistered varieties that were brought, by us, directly from the wild.

Collection from wild populations (from more than 200 acres) includes a great number of species. The specific species that are collected depend on the origin and the diet of the collectors.

There is a small industry in Israel that distils or extracts secondary metabolites from MAPs growing in the country, but most of their raw material is imported.

If we exclude herbs (plants containing essential oils) that are used also for medicinal purposes, the "true" medicinal plants that are grown commercially are very limited, grown by a few farmers for local use.

Product	Green/net houses	Open field	Wild collection
Fresh herbs	600	1450	50
Dry herbs	25	1650	100
Seeds used as herbs	-	1200	20
Seeds for propagation	5	25	5
Ornamental herbs	18	3	
Distillation/extraction	-	20	
Medicinal plants	-	30	10
Total	648	4378	285

Table 2. Production area (in acres) of MAPs in Israel

# Wild MAPs in Israel

Some years ago a very extensive survey was carried out in order to identify potential wild MAPs in Israel that could be used in the future. The list is given in Table 3 for 74 species with their distribution area, shown in Fig. 2. This list is the basic national inventory of MAP natural resources of Israel. Normally from each population, depending on its size, the IGB stores 50 seeds or more, together with information on the name of the collector, the time of collection, and details of the site and its location.

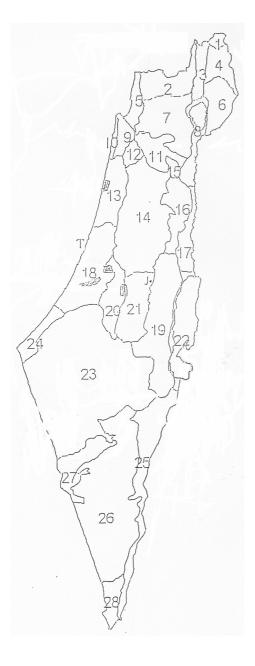
Table 3. Wild Israeli MAP species	(74)	) with an economic potential
-----------------------------------	------	------------------------------

Species	Family	Common name	Distribution area (*)	Abundance (**)
Achillea biebersteinli	Compositae	Yellow milfoil	1 2 4 5 9 13 14 21 23 27 28	R
Achillea fragrantissima	Compositae	Lavender cotton	1 14 17 18 19 21 22 23 25 26 27 28	CC
Agrimonia eupatoria	Rosaceae	Common agrimony	12	Х
Alhagi maurorum	Papilionaceae	Cameltorn	2 3 4 5 6 7 8 9 10 11 12 13 14 15 16 17 18 19 20 21 22 23 24 25 26 27 28	С
Ammi majus	Umbelliferae	Common bishop's weed	1 2 3 4 5 6 7 8 9 10 11 12 13 14 15 17 18 20 21 22 23	CC
Ammi Visnaga	Umbelliferae	Toothpick	2 3 4 5 6 7 8 9 10 11 12 13 14 16 18 20 21 23	CC
Anethum graveolens	Umbelliferae	Dill	3 7 14 18 2023	RR
Artemisia arborescens	Compositae	Shrubby wormwood	2 5 7 9 13	RR
Artemisia nerbaalba	Compositae	White wormwood	8 14 17 19 21 22 23 25 26 27 28	CC
Asphodelus aestivus	Lillaceae	Tall asphodel	1 2 3 4 5 6 7 8 9 10 11 12 13 14 15 16 17 18 19 20 21 22 23	CC
Asteriscus graveolens	Compositae	Fragrant oxeye	10 16 17 19 20 22 23 25 26 27 28	С
Atriplex halimus	Chenopodiacea	Shrubby orache	3 4 5 6 7 8 10 13 14 16 17 18 19 20 21 22 23 25 26 27 28	С
Balanites aegyptiaca	Zygophyllaceae	Jencho balsam	8 16 17 19 22 23 25	F
Brassica nigra	Cruciferae	Black mustard	1 2 3 4 5 6 7 8 9 10 11 13 18	С
Brassica tournefortli	Cruciferae	Tournefort's mustard	2 5 6 8 9 10 13 14 18 20 23 24 25 26	С
Calamintha incana	Labiatae	Gray calamint	23 7 9 12 14 19 20 21	R
Capparis spinosa	Capparaceae	Thorny caper	1 2 3 4 5 6 7 8 9 10 11 12 13 14 15 16 17 18 19 20 21 22 23 24 25 26 27 28	CC
Chenopodium ambrosioides	Chenopodiacea	Common crosswort	3 5 6 8 9 10 11 13 14 17 18 19 21 23 24	F
Cichorium pumilum	Compositae	Dwarf chicory	1 2 3 4 5 6 7 8 9 10 11 12 13 14 15 16 17 18 19 20 21 22 23 26 27	CC
Conium maculatum	Umbelliferae	Mother die	1 2 3 4 6 7 9 11 12 13 14 1518 21	F
Coriandrum sativum	Umbelliferae	Coriander	1 2 3 4 5 6 7 8 9 11 14 15 18 19 20 21	R
Coridothymus capitatus	Labiatae	Capitate thyme	1 2 4 5 6 7 9 10 13 14 16 17 18 19 20 21 22 23 26	CC
Crataegus aronia	Rosaceae	Spiny hawthorn	1 2 3 4 5 6 7 8 9 10 11 12 13 14 15 16 18 19 20 21 22 23	С
Crataegus azarolus	Rosaceae	Mediterranean hawthorn	2 4 9 21	RR
Crocus hyemalis	Tridaceae	Winter crocus	1 2 3 4 5 6 7 8 9 10 11 12 13 14 15 16 18 19 20 21	CC
Crocus pallasil	Tridaceae	Pallas crocus	1 2 4 6 10 14 21	F
Deverra tortuosus	Umbelliferae		18 19 20 21 22 23 25 26 27 28	С
Ecballium elaterium	Cucurbitaceae	Squirting cucumber	1  2  3  4  5  6  7  8  9  10  11  12  13  14  16  18 19  20  21  23	С
Foeniculum vulgare	Umbelliferae	Common fennel	1 2 3 4 5 6 7 8 9 10 11 12 13 14 15 17 18 19 20 21 22 23 24	CC
Galium aparine	Rubiaceae	Goose-grass	1 2 3 4 5 6 7 8 9 10 11 12 13 14 15 17 18 19 20 21 22 23	С
Glaucium flavum	Papaverceae	Yellow horned poppy	2 5 9 10 13 18 21	F
Haptophyllum tuberculatum	Rutaceae	Warty rue	2 5 6 7 8 9 10 16 17 18 19 21 22 23 25 26 27 28	С
Hyoscyamus aureus	Sotanaceae	Golden henbane	1 2 3 4 5 6 7 8 9 10 12 13 14 15 16 17 18 19 20 21 22 23 25 26 27	CC

Species	Family	Common name	Distribution area (*)	Abundanc (**)
Inula viscose	Compositae	Lesser eiecampane	1 2 3 4 5 6 7 8 9 10 11 12 13 14 16 17 18 19 20 21 22 23	CC
Laurus nobilis	Lauraceae	Laurel	1 2 3 4 7 9 10 12 14 21	С
Lavandula stoechas	Labiatae	French lavender	1 3 5 9 13 18 19 20 21 22	RR
Mandragora autumnalis	Solanaceae	Autumn mandrake	1 2 3 4 5 6 7 8 9 10 11 12 13 14 15 16	С
Matricaria aurea	Compositae	Wild chamomile	17 18 19 20 21 23 2 5 6 7 8 9 11 13 14 17 18 19 20 21 22	F
Matricaria chamomilla	Compositae	Wild chamomile	23 26 27 1 2 3 5 6 7 9 13 20 21 23	F
Melissa officinalis	Labiatae	Common balm	1 2 3 4 5 6 7 8 9 10 11 12 13 14 15 16	F
Mentha longifolia	Labiatae	Horse mint	17 18 21 1 2 3 4 5 6 7 8 9 10 11 12 13 14 16 17 18 19 20 21 22 28	С
Micromeria fruticosa	Labiatae	White savory	2 4 5 6 7 8 9 10 11 12 13 14 15 19 20 21 22	F
Nasturtium officinale	Cruciferae	True water-cress	1 2 3 4 5 6 7 8 9 11 12 13 14 16 17 18 19 21 23	С
Origanum dayi	Labiatae		14 19 21 23 25 26 27	F
Origanum syriacum	Labiatae	Syrian marjoram	1 2 3 4 5 6 7 8 9 10 11 12 13 14 15 16 17 18 19 20 21 22 23	CC
Papaver subpiriforme	Papaveraceae	Corn poppy	1 2 3 4 5 6 7 8 9 10 11 12 13 14 15 16 17 18 19 20 21 22 23 24	CC
Peganum harmala	Zygophylaceae	Wild rue	6 7 8 10 14 17 18 19 20 21 22 23 25 26 27 28	F
Plantago lanceolata	Plantaginaceae	Ribwort plantain	1 2 3 4 5 6 7 8 9 10 11 12 13 14 18 20 21 23 28	С
Plantago major	Plantaginaceae	Great plantain	12 3 4 5 6 7 8 9 10 11 13 14 16 18 19	R
Plantago ovata	Plantaginaceae	Ovate plantain	1 2 6 7 8 9 13 14 15 16 17 19 20 21 22 23 25 26 27 28	CC
Rhus coriaria	Anacardiaceae	Sumach	1 2 7 9 13 14 18 19 20 21 22	F
Ricinus communis	Euphorbiaceae	Castoroil plant	1 2 3 5 6 7 8 10 11 12 13 14 16 18 19	F
Ridolfia segetum	Umbelliferae	Bishop's weed	21 23 24 1 2 3 4 5 6 7 8 9 11 12 13 14 16 17 18 10 20 21 22	CC
Ruta chalepensis	Rutaceae	Common rue	<u>19 20 21 23</u> 1 2 3 4 5 6 7 8 9 10 11 12 13 14 15 16 18 20 21 23	F
Salix acmophylla	Salicaceae	Willow	1 2 3 4 5 6 7 8 9 10 11 12 13 14 16 17 18 19 21 22	С
Salix alba	Salicaceae	White willow	3 4 7 8 11 18	F
Salsola Kali	Chenopodiacea	Prickly saltwort	2 5 7 10 11 13 18 20 21 22 23 24	C
Salsola Kall Salsola soda	Chenopodiacea	French saltwort	5 9 13	0
		Toothbrush tree	17 19 22 25 26	RR
Salvadora persica	Saivadoraceae		2 3 6 7 8 9 10 11 12 14 15 16 17 18 19	C RR
Salvia dominica	Labiatae	Dominica sage	20 21 22 23 27	-
Salvia fruticosa	Labiatae	Three-leaved sage	1  2  3  4  5  6  7  9  10  12  13  14  15  19  20  21 22  23	CC
Salvia indica	Labiatae	Blue sage	1 2 4 6 7 14 18 19	
Silybum marianum	Compositae	Holy thistle	1 2 3 4 5 6 7 8 9 10 11 12 13 14 15 16 17 18 19 20 21 22 23	CC
Sinapis alba	Cruciferae	White mustard	1 2 3 4 5 6 7 8 9 10 11 12 13 14 15 16 17 18 19 20 21 22 23	CC
Styrax officinalis	Styracaceae	Officinal storax	1 2 3 4 5 6 7 8 9 11 12 13 14 15 16 20 21	С
Teucrium polium	Labiatae	Mountain germander	1 2 3 4 5 6 7 8 9 10 11 12 13 14 15 16 17 18 19 20 21 22 23 25 26 27 28	CC
Thymbra spicata	Labiatae	Spiked thymbra	1 2 3 5 7 9 12 13 14 19 20 21	F
Trigonella berythea	Papilionaceae	Beirut fenugreek	1 2 3 4 5 6 7 8 9 10 11 12 13 14 18 20 21	F
Urginea maritime	Liliaceae	Maritime squill	1  2  3  4  5  6  7  8  9  10  11  12  13  14  15  16 17  18  19  20  21  22  23  25  26  27	CC
Urtica pilulifera	Urticaceae	Roman nettle	1  2  3  4  5  6  7  8  9  10  11  12  13  14  15  16 17  18  19  20  21  23	F
Varthemia iphionoides	Compositae	Goldilocks	1 2 3 4 5 6 7 8 9 10 11 12 13 14 15 16 17 18 19 20 21 22 23 25 26 27 28	CC
Verbascum eremobium	Scrophulariaceae	Round-leaved mullein	19 20 23 25 26 27 28	-1
Verbena officinalis	Verbenaceae	Common vervain	1 2 3 4 5 6 7 8 9 10 11 12 13 14 16 17 18 19 20 21 22 23	С
Withania somnifera	Solanaceae	Common winter-cherry	2 3 4 5 6 7 8 9 10 11 12 13 14 16 17 18 19 20 21 22 23 24	С
Ziziphus spinachristi	Rhamnaceae	Christ-thorn jujube	1 2 3 4 5 7 8 9 10 11 1314 16 17 18 19	CC

### Table 3 (cont.). Wild Israeli MAP species (74) with an economic potential

(\*) see Fig. 2 (\*\*) Abundance: CC = Very common; C = Common; F = Frequent (between C and R); R = Rare; RR = Very rare (3 to 30 sites); O = 1 to 3 sites; X = Not observed since 1960



- 1. Mount Hermon
- 2. Upper Galilee 3.
- Hula and Dan Valleys 4. North Golan
- 5. Akko Plain
- South Golan 6.
- 7. Lover Galilee
- Upper Jordan Valley 8.
- Mount Carmel 9.
- 10. Carmel Coast
- 11. Esdraelon Plain
- 12. Menashe Hills
- 13. Sharon Plain
- 14. Samaria Mountains
- 15. Mount Gilboa
- 16. Samaria Desert
- 17. Lower Jordan Valley
- 18. Philistean Plain
- 19. Judean Desert
- 20. Shefela
- 21. Judean Mountains
- 22. Dead Sea Area
- 23. Northern and Western Negev
- 24. Gaza Strip
- 25. Arava Valley
- 26. Southern and Central Negev
- 27. Negev Mountains
- 28. Elat

Fig. 2. Districts in which target species are distributed.

### Conservation of medicinal and aromatic plants in Italy

# Carla Vender and Pietro Fusani

ISAFA (Forest and Range Management Research Institute), Villazzano, Trento, Italy

# Legal protection of medicinal and aromatic plant species and their natural habitats

The fundamental text of Italian legislation concerning medicinal and aromatic plants (MAPs) is still the Royal Decree (R.D.) no. 772 of 1932, in which a list of MAPs is reported and where the maximum quantity allowed to be harvested, upon authorization, is indicated (Table 1).

2       Acchillea moschata Wulfen       (aeria part) 1 kg         3       Accius calamus L.       (reaves and roots) 0 kg         4       Accius calamus L.       (reaves and roots) 0 kg         6       Angelica archangelica L.       (seeds and roots) 2 kg         7       Arctium lapa L.       (roots) 5 kg         8       Arrica montana L.       (lowers and roots) 5 kg         9       Arterinsia campestris L subsp. borealis (Pall.)       (aerial parts) 1 kg         11       Arterinsia campestris L subsp. borealis (Pall.)       (aerial parts) 1 kg         12       Arterinsia campestris L subsp. borealis (Pall.)       (aerial parts) 1 kg         13       Arterinsia vallesiaca All.       (aerial parts) 1 kg         14       Arterinsia vallesiaca All.       (flowers, leaves, roots) 2 kg         15       Arterinsia vallesiaca All.       (flowers, leaves, roots) 2 kg         16       Arterinsia vallesiaca All.       (flowers, leaves, roots) 2 kg         17       Artonia doica Jacq.       (flowers, leaves, roots) 2 kg         18       Bryonia doica Jacq.       (flowers) bkg         19       Centaurium rythraea Rafn       (flowers) bkg         20       Circulus colocynthis (L.) Sochrad.       (flowers) bkg         21       Circulus colocynthis (L.	No.	Species	Quantity allowed to be harvested
3     Aconitum sp.     (leaves and roots) 0 kg       4     Acous calamus L.     (roots) 2 kg       5     Adonis sp.     (full plants) 0 kg       6     Angelica archangelica L.     (roots) 5 kg       7     Arctium lappa L.     (roots) 5 kg       8     Arnica montana L.     (leaves and roots) 5 kg       9     Artemisia absinitum L.     (aerial parts) 1 kg       10     Artemisia ganjit Weber     (aerial parts) 1 kg       11     Artemisia ganjit Weber     (aerial parts) 1 kg       12     Artemisia plantia L.     (aerial parts) 1 kg       13     Artemisia publica L.     (aerial parts) 1 kg       14     Artemisia valisaizada All.     (aerial parts) 1 kg       15     Artemisia valisaizada All.     (aerial parts) 1 kg       16     Artemisia valisaizada All.     (aerial parts) 1 kg       17     Artonisia valisaizada All.     (aerial parts) 2 kg       18     Bryonia dioca Jacq.     (flowered plants) 5 kg       20     Urginea maritima (L.) Baker     (boults and seeds) 0 kg       21     Ciriculus colocynthis (L.) Schrad.     (flowered plants) 2 kg       22     Choicus autumnale L.     (boults and seeds) 0 kg       23     Colchicum autumnale L.     (boults and seeds) 0 kg       24     Coltinum aututum L.		Achillea erba-rotta All.	(aerial parts) 1 kg
4       Acorus catamus L.       (notis sp.         6       Adonis sp.       (full plants) 0 kg         6       Angelica archangelica L.       (roots) 5 kg         7       Artemisia absinthium L.       (flowers and roots) 5 kg         9       Artemisia absinthium L.       (aerial parts) 1 kg         11       Artemisia campestris L. subsp. borealis (Pall.)       (aerial parts) 1 kg         12       Artemisia ganpi Weber       (aerial parts) 1 kg         13       Artemisia galacias L.       (aerial parts) 1 kg         14       Artemisia valigaris L.       (aerial parts) 1 kg         15       Artemisia valigaris L.       (aerial parts) 1 kg         16       Artemisia valigaris L.       (lowers, leaves, roots) 2 kg         17       Artemisia valigaris L.       (lowers, leaves, roots) 2 kg         18       Artemisia valigaris L.       (lowers, leaves, roots) 2 kg         19       Centaurium erythraea Rafn       (lowers, leaves, roots) 2 kg         20       Urginea maritima (L.) Baker       (bubs o kg         21       Citrulius colocynthis (L.) Schrad.       (flowered plants) 2 kg         22       Colchicum autumnale L.       (bubs and seeds) 0 kg         23       Delphinium staphisagrai L.       (lowered plants) 2 kg			
5       Adonis sp.       (fuil paints) Č kg         6       Angelica archangelica L.       (seeds and roots) 2 kg         7       Arcitum lappa L.       (flowers and roots) 5 kg         8       Artiemisia absinthium L.       (aerial parts) 1 kg         10       Artemisia acompestris L. subsp. borealis (Pall.)       (aerial parts) 1 kg         11       Artemisia ganip Weber       (aerial parts) 1 kg         12       Artemisia galocilis L.       (aerial parts) 1 kg         13       Artemisia qualicatis L.       (aerial parts) 1 kg         14       Artemisia vulgaris Lam.       (aerial parts) 1 kg         15       Artemisia vulgaris Lam.       (aerial parts) 1 kg         16       Artemisia vulgaris Lam.       (aerial parts) 1 kg         17       Artop abella-donna L.       (flowers) bkg         18       Bryonia diocia Jaco,       (flowers) bkg         20       Urginea maritima (L.) Baker       (bubs) 0 kg         21       Citiculus colocynthis (L.) Schrad.       (fruits) 0.5 kg         22       Colchicum auturnate L.       (bubs) 0 kg         23       Colchicum auturn nale L.       (bubs) 0 kg         24       Coninu maculatum L.       (aerial parts) 2 kg         25       Datura stramonium L.		<i>Aconitum</i> sp.	(leaves and roots) 0 kg
6       Argelicä archangelica L.       (seeds and roots) 2 kg         7       Archum lappa L.       (flowers and roots) 5 kg         9       Artemisia admostana L.       (flowers and roots) 5 kg         9       Artemisia admostana L.       (aerial parts) 1 kg         11       Artemisia galocialis L.       (aerial parts) 1 kg         12       Artemisia galocialis L.       (aerial parts) 1 kg         13       Artemisia galocialis L.       (aerial parts) 1 kg         14       Artemisia vallelizations L.       (aerial parts) 1 kg         15       Artemisia vallelizations L.       (aerial parts) 1 kg         16       Artemisia vallegiris L.       (aerial parts) 1 kg         17       Artemisia vallegiris L.       (aerial parts) 1 kg         18       Bryonia diocia Jaeo,       (leaves) 0 kg         19       Conticum autimum erythraea Rafn       (flowers) b kg         20       Urginea maritima (L.) Eaker       (bulbs ond seed) 0 kg         21       Clinulus colocynthrois (L.) Schrad.       (flowers) 0 kg         22       Conium maculatum L.       (beaves) 0 kg         23       Digitalis purpara L.       (leaves) 0 kg         24       Conium anculatum L.       (leaves) 0 kg         25       Datus Attemis		Acorus calamus L.	
7       Arritum lappa L       (flowers and roots) 5 kg         8       Arrita montana L       (flowers and roots) 5 kg         9       Artemisia absinthium L.       (aerial parts) 1 kg         10       Artemisia genip Weber       (aerial parts) 1 kg         11       Artemisia genip Weber       (aerial parts) 1 kg         12       Artemisia galicalis L.       (aerial parts) 1 kg         13       Artemisia quicalisa L.       (aerial parts) 1 kg         14       Artemisia valiesiaca All.       (aerial parts) 1 kg         15       Artemisia valiesiaca All.       (aerial parts) 1 kg         16       Artemisia valiesiaca All.       (aerial parts) 1 kg         17       Atropa bella-donna L.       (flowers, leaves, roots) 2 kg         18       Bryonia dioica Jacq.       (flowers, leaves, roots) 2 kg         19       Centaurium erythraea Rafn       (flowers, leaves, roots) 2 kg         20       Urginea maritima (L) Baker       (bulbs) 0 kg         21       Cilculus colocynthis (L) Schrad.       (flowered plants) 5 kg         22       Colchicum auturnale L.       (balay ades) 0 kg         23       Colchicum auturnale L.       (barks) 0.5 kg         24       Colinum acudatum L.       (beaves) 0 kg         25		Adonis sp.	(full plants) 0 kg
8       Artica monitana L.       (floweris) a bisinitum L.         9       Artemisia a campestris L. subsp. borealis (Pall.)       (aerial parts) 1 kg         11       Artemisia campestris L. subsp. borealis (Pall.)       (aerial parts) 1 kg         11       Artemisia glacialis L.       (aerial parts) 1 kg         12       Artemisia glacialis L.       (aerial parts) 1 kg         13       Artemisia valigarias L.       (aerial parts) 1 kg         14       Artemisia valigarias L.       (aerial parts) 1 kg         15       Artemisia valigarias L.       (aerial parts) 1 kg         16       Artemisia valigarias L.       (aerial parts) 1 kg         17       Artopa bella-donna L.       (aerial parts) 1 kg         18       Bryonia dioica Jacoq.       (leaves) 0 kg         10       Continum enythraea Rafan       (flowers) leaves) 0 kg         11       Cinclus benedicius L.       (balbs 0 kg         12       Conicum autammale L.       (balbs 0 kg         12       Conicum autamate L.       (balexes) 0 kg         12       Delphinium staphisagria L.       (aereal) aths) 2 kg         13       Delphinium staphisagria L.       (aeres) 0 kg         14       Conium maculatum L.       (aereal) 0 kg         12 <td< td=""><td>6</td><td>Angelica archangelica L.</td><td>(seeds and roots) 2 kg</td></td<>	6	Angelica archangelica L.	(seeds and roots) 2 kg
9       Arternisia absinthium L.       (aerial parts) 1 kg         10       Arternisia campestris L. subsp. borealis (Pall.)       (aerial parts) 1 kg         11       Arternisia genipi Weber       (aerial parts) 1 kg         12       Arternisia glacialis L.       (aerial parts) 1 kg         13       Arternisia umbelliformis Lam.       (aerial parts) 1 kg         14       Arternisia umbelliformis Lam.       (aerial parts) 1 kg         15       Arternisia vulgaris L.       (aerial parts) 1 kg         16       Arternisia vulgaris L.       (leaves) 0 kg         17       Atropa bella-donna L.       (leaves) 0 kg         18       Bryonia dioica Jacq.       (leaves) 0 kg         19       Centaurium erythraea Rafn       (bullso) 0 kg         20       Urginee maritima (L.) Saker       (bullso) 0 kg         21       Colchicum autumnale L.       (bullso and seeds) 0 kg         22       Colchicus L.       (leaves) 0 kg         23       Colchicum autumnale L.       (bullso and seeds) 0 kg         24       Contin maculatum L.       (bullso and seeds) 0 kg         25       Datura stramonium L.       (leaves) 0 kg         26       Delphinium staphisagria L.       (leaves) 0 kg         27       Dictammus albus	7	Arctium lappa L.	(roots) 5 kg
10       Arternisia campestris L. subsp. borealis (Pall.)       (aerial parts) 1 kg         11       Arternisia glacialis L.       (aerial parts) 1 kg         12       Arternisia pontica L.       (aerial parts) 1 kg         13       Arternisia pontica L.       (aerial parts) 1 kg         14       Arternisia unbeliformis Lam.       (aerial parts) 1 kg         15       Arternisia vallesiaca All.       (aerial parts) 1 kg         16       Arternisia vallesiaca All.       (aerial parts) 1 kg         17       Atropa bella-donna L.       (leaves, leaves, noots) 2 kg         18       Bryonia dioica Jacq.       (leaves) 0 kg         19       Circus benedictus L.       (aerial parts) 2 kg         20       Urginea maritima (L.) Baker       (bulbs) 0 kg         21       Colicium autumale L.       (aeves) 0 kg         25       Dalchicum autumale L.       (aeves) 0 kg         21       Colicium autumale L.       (bulbs ond seeds) 0 kg         22       Dictamnus albus L.       (leaves) 0 kg         23       Dalchamus albus L.       (leaves) 0 kg         24       Dictamnus albus L.       (leaves) 0 kg         25       Daltar stranonium L.       (leaves) 0 kg         26       Dictamus albus L.       (le	8	Arnica montana L.	(flowers and roots) 5 kg
11       Arternisia genipi Weber       (aerial parts) 1 kg         12       Arternisia giocialis L.       (aerial parts) 1 kg         13       Arternisia umbelliformis Lam.       (aerial parts) 1 kg         14       Arternisia umbelliformis Lam.       (aerial parts) 1 kg         15       Arternisia vulgaris L.       (aerial parts) 1 kg         16       Arternisia vulgaris L.       (leaves) 0 kg         17       Atrop bella-donna L.       (leaves) 0 kg         18       Bryonia dioica Jacq.       (leaves) 0 kg         19       Certaurium erythraea Rafn       (leaves) 0 kg         20       Urginea maritima (L.) Schrad.       (flowered plants) 2 kg         21       Colchicum autumnaie L.       (bulbs) ol kg         22       Chicus benedictus L.       (leaves) 0 kg         23       Colchicum autumnaie L.       (leaves) 0 kg         24       Conium maculatum L.       (leaves) 0 kg         25       Datura stramonium L.       (leaves) 0 kg         26       Delphnium stephisagria L.       (flowered plants) 2 kg         28       Digitalinus albus L       (flowered plants) 2 kg         29       Frangula alnus Mill.       (baves) 0 kg         29       Frangula alnus Mill.       (baves) 0 kg	9	Artemisia absinthium L.	(aerial parts) 1 kg
12       Arternisia glaciatis L.       (aerial parts) 1 kg         13       Arternisia contica L.       (aerial parts) 1 kg         14       Arternisia umbeliformis Lam.       (aerial parts) 1 kg         15       Arternisia vallesiaca All.       (aerial parts) 1 kg         16       Arternisia vallesiaca All.       (aerial parts) 1 kg         17       Atropa bella-donna L.       (leaves) 0 kg         18       Bryonia dioica Jacq.       (leaves) 0 kg         19       Centaurium erythraea Ratn       (flowered plants) 5 kg         20       Urginea maritima (L.) Baker       (bubs) 0 kg         21       Chicus benedictus L.       (aerial parts) 2 kg         22       Colicium autummale L.       (bubs o kg         23       Colchicum autummale L.       (bubs o kg         24       Conium maculatum L.       (leaves) 0 kg         25       Datura stramonium L.       (leaves) 0 kg         26       Digitalis purpurea L.       (leaves) 0 kg         27       Dictamuns albus L.       (leaves) 0 kg         28       Frangula alnus Mill.       (bark) 0.5 kg         29       Frangula alnus Mill.       (bark) 0.5 kg         29       Frangula alnus Mill.       (roots) 10 kg         29	10	Artemisia campestris L. subsp. borealis (Pall.)	(aerial parts) 1 kg
13       Arternisia pontica L.       (aerial parts) 1 kg         14       Arternisia umbelliformis Lam.       (aerial parts) 1 kg         15       Arternisia vulgaris L.       (aerial parts) 1 kg         16       Arternisia vulgaris L.       (flowers, leaves, roots) 2 kg         17       Atropa bella-donna L.       (flowers, leaves, roots) 2 kg         18       Bryonia dioica Jacq,       (flowers) 0 kg         19       Centaurium erythraea Rafin       (flowered plants) 5 kg         20       Urginea maritima (L.) Baker       (bubs) 0 kg         21       Citruilus colocynthis (L.) Schrad.       (truits) 0.5 kg         22       Colchicum autunnale L.       (bubs and seeds) 0 kg         23       Colchicum autunnale L.       (leaves) 0 kg         24       Conium maculatum L.       (leaves) 0 kg         25       Datura stramonium L.       (leaves) 0 kg         26       Delphinium staphisagria L.       (leaves) 0 kg         27       Dicitalus purpurea L.       (leaves) 0 kg         28       Digitalis purpurea L.       (manna) 0.5 kg         30       Fraxinus sp. L.       (manna) 0.5 kg         31       Gentiana tutea L.       (roots) 10 kg         32       Hyoscyamus niger L.       (leaves) 0	11	Artemisia genipi Weber	(aerial parts) 1 kg
14     Arternisia 'unbelilformis Lam.     (aerial 'parts') 1kg'       15     Arternisia 'unbelilformis Lam.     (aerial parts) 1 kg       16     Arternisia vulgaris L.     (ltowers, leaves, roots) 2 kg       17     Atropa bella-donna L.     (leaves) 0 kg       18     Bryonia dioica Jacq.     (leaves) 0 kg       19     Centaurium erythraea Rafn     (flowered plants) 5 kg       20     Urginea maritima (L.) Baker     (bubs) 0 kg       21     Chiculus colocynthis (L.) Schrad.     (truits) 0.5 kg       22     Conicus benedictus L.     (aerial parts) 2 kg       23     Colchicum autummale L.     (bulss and seeds) 0 kg       24     Conium maculatum L.     (leaves) 0 kg       25     Datura stramonium L.     (leaves) 0 kg       26     Delphnium staphisagria L.     (seeds) 1 kg       27     Dictamnus albus L.     (flowered plants) 2 kg       28     Digitalis purpurera L.     (teaves) 0 kg       29     Frangula alnus Mill.     (bark) 0.5 kg       30     Fraxinus sp. L.     (nots) 10 kg       31     Gendinan lutea L.     (roots) 10 kg       32     Glycyrrhiza glabra L.     (sprigs) 2 kg       33     Hyoscyanus niger L.     (leaves) 0 kg       34     Hyssopus officinalis L.     (sprigs) 2 kg	12		(aerial parts) 1 kg
15       Arternisia vallesiaca All.       (aerial parts) 1 kg         16       Arternisia vulgaris L.       (flowers, leaves, roots) 2 kg         17       Atropa bella-donna L.       (leaves) 0 kg         18       Bryonia dioica Jacq.       (leaves) 0 kg         19       Centaurium erythraea Ratn       (flowered plants) 5 kg         20       Urginea maritima (L.) Baker       (bulbs) 0 kg         21       Citruilus colocynthis (L.) Schrad.       (aerial parts) 2 kg         22       Colchicum autumnale L.       (leaves) 0 kg         23       Colchium maculatum L.       (leaves) 0 kg         24       Conium maculatum L.       (leaves) 0 kg         25       Datura stramonium L.       (leaves) 0 kg         26       Delphinium staphisagria L.       (lowered plants) 2 kg         27       Digitalis purpurea L.       (flowered plants) 2 kg         28       Digitalis purpurea L.       (lowers) 0 kg         29       Fraxinus sp. L.       (flowers) 0 kg         31       Gentiana lutea L.       (roots) 10 kg         32       Glycyrrhiza glabra L.       (roots) 10 kg         33       Hysospous officinalis L.       (sprigs) 2 kg         34       Hysospous officinalis L.       (sprigs) 10 kg     <	13		(aerial parts) 1 kg
16       Artemisia vulgaris L.       (flowers, leaves, roots) 2 kg         17       Atropa bella-donna L.       (leaves) 0 kg         18       Bryonia dioica Jacq.       (leaves) 0 kg         19       Centaurium erythraea Rafn       (flowered plants) 5 kg         0       Urginee maritima (L.) Baker       (bubls) 0 kg         21       Citrullus colocynthis (L.) Schrad.       (fruits) 0.5 kg         22       Colchicum attummale L.       (bubls) 0 kg         23       Colchicum attummale L.       (bubls) 0 kg         24       Conium maculatum L.       (leaves) 0 kg         25       Datura stramonium L.       (leaves) 0 kg         26       Delphinium staphisagria L.       (leaves) 0 kg         27       Dictamnus albus L.       (flowered plants) 2 kg         28       Digital's purpurea L.       (leaves) 0 kg         29       Frangula alnus Mill.       (bark) 0.5 kg         30       Fraxinus sp. L.       (noots) 10 kg         31       Gentiana lutea L.       (roots) 10 kg         32       Glycyrrhiz glabra L.       (leaves) 0 kg         33       Hyscopus officinalis L.       (roots) 10 kg         34       Hyscopus officinalis L.       (flowered tips) 10 kg         34<	14	Artemisia umbelliformis Lam.	
17       Atropa bella-donna L.       (leaves) 0 kg         18       Bryonia dioica Jaco,       (leaves) 0 kg         19       Centaurium erythraea Rafn       (flowered plants) 5 kg         20       Urginea maritima (L.) Baker       (bulbs) 0 kg         21       Citrullus colocynthis (L.) Schrad.       (fruits) 0.5 kg         22       Chicus benedictus L.       (aerial parts) 2 kg         23       Colchicum autunnale L.       (leaves) 0 kg         24       Conium macutatum L.       (leaves) 0 kg         25       Datura stramonium L.       (leaves) 0 kg         26       Delphinium staphisagria L.       (leaves) 0 kg         27       Dictamuus albus L.       (leaves) 0 kg         28       Digitalis purpurea L.       (leaves) 0 kg         29       Frazinus sp. L.       (mana) 0.5 kg         31       Gentiana lutea L.       (roots) 10 kg         32       Glycynrhiza glabra L.       (roots) 10 kg         33       Hyoscyamus niger L.       (leaves) 0 kg         34       Hyoscyamus officinalis L.       (roots) 2 kg         35       Peucedanum ostruthium (L.) W.D.J.Koch       (roots) 2 kg         36       Inula helenium L.       (spore) 0.5 kg         37	15	Artemisia vallesiaca All.	(aerial parts) 1 kg
18       Bryonia dioica Jacq.       (leaves) 0 kg         19       Centaurium erythræa Rafn       (lowered plants) 5 kg         0       Urginea martimma (L.) Baker       (bulbs) 0 kg         21       Citrulus colocynthis (L.) Schrad.       (furits) 0.5 kg         22       Cnicus benedictus L.       (bulbs and seeds) 0 kg         23       Colchicum autumnale L.       (bulbs and seeds) 0 kg         24       Conium maculatum L.       (leaves) 0 kg         25       Datura stramonium L.       (leaves) 0 kg         26       Delphinium staphisagria L.       (leaves) 0 kg         27       Dictamnus albus L.       (leaves) 0 kg         28       Digitalis purpurea L.       (leaves) 0 kg         29       Frangula alnus Mill.       (leaves) 0 kg         29       Frangula alnus Mill.       (leaves) 0 kg         31       Gentiana lutea L.       (roots) 10 kg         32       Glycyrrhiza glabra L.       (leaves) 0 kg         34       Hysosyaus officinalis L.       (leaves) 0 kg         35       Peucedanum ostruthium (L.) W.D.J.Koch       (roots) 2 kg         36       Inula helenium L.       (flowered tips) 10 kg         39       Lycopodium clavatum L.       (gspors) 10 kg	16	Artemisia vulgaris L.	(flowers, leaves, roots) 2 kg
19       Céntaurium erythraea Rafn       (flowered plants) 5 kg         20       Urginea mantima (L.) Baker       (bulbs) 0 kg         21       Citrulus colocyrthis (L.) Schrad.       (furits) 0.5 kg         22       Cnicus benedictus L.       (bulbs and seeds) 0 kg         23       Colchicum autumale L.       (bulbs and seeds) 0 kg         24       Conium maculatum L.       (leaves) 0 kg         25       Datura stramonium L.       (leaves) 0 kg         26       Delphinium staphisagria L.       (flowered plants) 2 kg         27       Dictamnus albus L.       (flowered plants) 2 kg         28       Digitalis purpurea L.       (flowered plants) 2 kg         29       Frazugua alnus Mill.       (bark) 0.5 kg         30       Fraxinus sp. L.       (manna) 0.5 kg         31       Gentiana lutea L.       (roots) 10 kg         32       Gilycyrntriz glabra L.       (roots) 10 kg         33       Hyssopus officinalis L.       (sprigs) 2 kg         34       Hyssopus officinalis L.       (sprigs) 0 kg         35       Peucedanum ostruthium (L) W.D.J.Koch       (roots) 2 kg         36       Inula helenium L.       (sprigs) 0 kg         37       Juniperus sabina L.       (sprigs) 0 kg	17	Atropa bella-donna L.	(leaves) 0 kg
20       Urginea maritima (L.) Baker       (bulbs) 0 kg         21       Citrulus colocynthis (L.) Schrad.       (furitis) 0.5 kg         22       Cnicus benedictus L.       (aerial parts) 2 kg         23       Colchicum autumnale L.       (bulbs and seeds) 0 kg         24       Conium maculatum L.       (leaves) 0 kg         25       Datura stramonium L.       (leaves) 0 kg         26       Delphinium staphisagria L.       (leaves) 0 kg         27       Dictamus abus L.       (flowered plants) 2 kg         28       Digitalis purpurea L.       (leaves) 0 kg         29       Frangula alnus Mill.       (bark) 0.5 kg         30       Fraxinus sp. L.       (manna) 0.5 kg         31       Gentiana lutea L.       (roots) 10 kg         32       Glycynrhiza glabra L.       (roots) 10 kg         33       Hyoscopaus ficinalis L.       (sprigs) 2 kg         34       Hyssopus officinalis L.       (sprigs) 0 kg         35       Peucedanum ostruthium (L.) W.D.J.Koch       (roots) 2 kg         36       Inula helenium L       (sprigs) 0 kg         36       Lavandula angustifolia Mill.       (flowered tips) 10 kg         37       Juniperus sabina L.       (spore) 0.5 kg <td< td=""><td>18</td><td><i>Bryonia dioica</i> Jacq.</td><td>(leaves) 0 kg</td></td<>	18	<i>Bryonia dioica</i> Jacq.	(leaves) 0 kg
21       Citrulius colocynthis (L.) Schrad.       (fruits) 0.5 kg         22       Cnicus benedictus L.       (bulbs and seeds) 0 kg         23       Colchicum autumnale L.       (bulbs and seeds) 0 kg         24       Conium maculatum L.       (leaves) 0 kg         25       Datura stramonium L.       (leaves) 0 kg         26       Delphinium staphisagria L.       (seeds) 1 kg         27       Dictamnus albus L.       (flowered plants) 2 kg         28       Digitalis pupurea L.       (leaves) 0 kg         29       Fraxinus sp. L.       (flowered plants) 2 kg         30       Fraxinus sp. L.       (manna) 0.5 kg         31       Gentiana lutea L.       (roots) 10 kg         32       Glycyrrhiza glabra L.       (roots) 10 kg         33       Hyoscopamus niger L.       (sprigs) 2 kg         34       Hysospus oficinalis L.       (sprigs) 2 kg         35       Peucedanum ostruthium (L.) W.D.J.Koch       (roots) 2 kg         39       Lavandula angustiolia Mill.       (flowered tips) 10 kg         39       Lavandula latiolia Medik.       (flowered tips) 10 kg         39       Lavandula latiolia Medik.       (flowered tips) 10 kg         30       Lycopodium clavatum L.       (sprigs) 10 kg	19		(flowered plants) 5 kg
22       Cricus benedictus L.       (aerial parts) 2 kg         23       Colchicum autumnale L.       (bubs and seeds) 0 kg         24       Conium maculatum L.       (leaves) 0 kg         25       Datura stramonium L.       (leaves) 0 kg         26       Delphinium staphisagria L.       (leaves) 0 kg         27       Dictamnus albus L.       (lowered plants) 2 kg         28       Digitalis purpurea L.       (leaves) 0 kg         29       Frangula alnus Mill.       (bark) 0.5 kg         30       Fraxinus sp. L.       (mots) 10 kg         31       Gentiana lutea L.       (roots) 10 kg         32       Glycyrrhiza glabra L.       (roots) 10 kg         33       Hyoscyamus niger L.       (leaves) 0 kg         44       Hysosopus officinalis L.       (roots) 2 kg         55       Peucedanum ostruthium (L.) W.D.J.Koch       (roots) 2 kg         61       Inula helenium L.       (sprigs) 0 kg         38       Lavandula angustifolia Mill.       (flowered tips) 10 kg         39       Lavandula angustifolia Mill.       (flowered tips) 10 kg         40       Lycopodium clavatum L.       (spore) 0.5 kg         41       Matricaria recutita L.       (flowered tips) 10 kg         <		<i>Urginea maritima</i> (L.) Baker	(bulbs) 0 kg
23       Colchicum autumnale L.       (buibs and seeds) 0 kg         24       Conium maculatum L.       (leaves) 0 kg         25       Datura stramonium L.       (leaves) 0 kg         26       Delphinium staphisagria L.       (seeds) 1 kg         27       Dictarnus albus L.       (flowered plants) 2 kg         28       Digitalis purpurea L.       (leaves) 0 kg         29       Frangula alnus Mill.       (bark) 0.5 kg         30       Fraxinus sp. L.       (manna) 0.5 kg         31       Gentiana lutea L.       (roots) 10 kg         23       Hyoscyamus niger L.       (roots) 10 kg         33       Hyoscyamus niger L.       (roots) 2 kg         34       Hyssopus officinalis L.       (roots) 2 kg         35       Peucedanum ostruthium (L.) W.D.J.Koch       (roots) 2 kg         36       Inula helenium L.       (sprigs) 0 kg         38       Lavandula angustifolia Mill.       (flowered tips) 10 kg         39       Lavandula angustifolia Mill.       (flowered tips) 10 kg         40       Lycopodium clavatum L.       (sprigs) 10 kg         41       Matricaria recutita L.       (flowered tips, leaves) 5 kg         43       Oenanthe aquatica (L.) Poir.       (seeds) 0.5 kg <tr< td=""><td></td><td>Citrullus colocynthis (L.) Schrad.</td><td>(fruits) 0.5 kg</td></tr<>		Citrullus colocynthis (L.) Schrad.	(fruits) 0.5 kg
24Conium maculatum L.(leaves) 0 kg25Datura stramonium L.(leaves) 0 kg26Delphinium staphisagria L.(leaves) 0 kg27Dictamnus albus L.(flowered plants) 2 kg28Digitalis purpurea L.(leaves) 0 kg29Frangula alnus Mill.(bark) 0.5 kg30Fraxinus sp. L.(mons) 10 kg31Gentiana lutea L.(roots) 10 kg32Gilycyrrhiza glabra L.(roots) 10 kg34Hyssopus officinalis L.(roots) 2 kg35Peucedanum ostruthium (L.) W.D.J.Koch(roots) 2 kg36Inula helenium L.(roots) 2 kg37Juniperus sabina L.(flowered tips) 10 kg38Lavandula angustifolia Mill.(flowered tips) 10 kg40Lycopodium clavatum L.(flowered tips) 10 kg41Matricaria recutita L.(flowered tips) 10 kg42Melissa officinalis L.(flowered tips) 10 kg43Oenanthe aquatica (L.) Poir.(seeds) 0.5 kg44Pinus mugo Turra(sprigs) 10 kg45Psyllium afrum (L.) Mirb.(seeds) 0.5 kg46Rhamus cathartica L.(floweres) 5 kg47Saponaria officinalis L.(leaves) 0.5 kg48Solarum dulcamara L.(sterns)49Tanacetum vulgare L.(toweres) 5 kg50Taraxacum officinale Weber(roots, 5 kg),51Teucrium montanum L.(aerial parts) 2 kg52Thymus vulgaris L.(floweres) 10 kg53 <td< td=""><td>22</td><td>Cnicus benedictus L.</td><td></td></td<>	22	Cnicus benedictus L.	
25Datura stramonium L.(leaves) 0 kg26Delphinium staphisagria L.(seeds) 1 kg27Dictamnus albus L.(flowered plants) 2 kg28Digitalis purpurea L.(leaves) 0 kg29Frangula alnus Mill.(bark) 0.5 kg30Fraxinus sp. L.(manna) 0.5 kg31Gentiana lutea L.(roots) 10 kg32Glycyrrhiza glabra L.(roots) 10 kg33Hyoscyamus niger L.(leaves) 0 kg34Hyssopus officinalis L.(sprigs) 2 kg35Peucedanum ostruthium (L.) W.D.J.Koch(roots) 2 kg36Inula helenium L.(sprigs) 2 kg37Juniperus sabina L.(sprigs) 0 kg38Lavandula angustifolia Mill.(flowered tips) 10 kg40Lycopodium clavatum L.(spore) 0.5 kg41Matricaria recutita L.(flowered tips) 10 kg42Melissa officinalis L.(spore) 0.5 kg43Oenanthe aquatica (L.) Poir.(seeds) 0.5 kg44Pinus mugo Turra(sprigs) 10 kg45Psyllium afrum (L.) Mirb.(seeds) 0.5 kg46Rhamnus cathartica L.(flowered tips, leaves) 5 kg47Saponaria officinalis L.(flowers) 5 kg48Solanum dulcamara L.(stems)49Tanacetum vulgare L.(flowered plants) 10 kg48Solanum dulcamara L.(aerial parts) 2 kg49Tanacaum officinalis L.(flowered tips) 10 kg40Lycapodium clauatura L.(stems)41 <t< td=""><td>23</td><td>Colchicum autumnale L.</td><td>(bulbs and seeds) 0 kg</td></t<>	23	Colchicum autumnale L.	(bulbs and seeds) 0 kg
26Delphinium staphisagria L.(seeds) 1 kg27Dictamnus albus L.(flowered plants) 2 kg28Digitalis purpurea L.(leaves) 0 kg29Frangula alnus Mill.(bark) 0.5 kg30Fraxinus sp. L.(manna) 0.5 kg31Gentiana lutea L.(roots) 10 kg32Glycyrniza glabra L.(roots) 10 kg33Hyoscyanus niger L.(roots) 10 kg34Hyoscyanus niger L.(roots) 2 kg35Peucedanum ostruthium (L.) W.D.J.Koch(roots) 2 kg36Inula helenium L.(roots) 2 kg37Juniperus sabina L.(flowered tips) 10 kg38Lavandula angustifolia Mill.(flowered tips) 10 kg39Lavandula latifolia Medik.(flowered tips) 10 kg40Lycopodium clavatum L.(spore) 0.5 kg41Matricaria recutita L.(flowered tips) 10 kg42Melissa officinalis L.(flowered tips) 10 kg43Oenanthe aquatica (L.) Poir.(seeds) 0.5 kg44Pinus mugo Turra(sprigs) 10 kg45Psyllium afrum (L.) Mirb.(seeds) 0.5 kg46Rhamnus cathartica L.(flowered tips) 10 kg47Saponaria officinalis L.(floweres) 5 kg48Solanum dulcamara L.(sterms)48Solanum dulcamara L.(sterms)48Solanum dulcamara L.(floweres) 5 kg.49Tanacetum wulgare L.(floweres) 5 kg.50Taraxacum officinalis L.(floweres) 5 kg.51<	24	Conium maculatum L.	(leaves) 0 kg
27Dictamnus albus L.(flowered plants) 2 kg28Digitalis purpurea L.(leaves) 0 kg29Frangula alnus Mill.(bark) 0.5 kg30Fraxinus sp. L.(manna) 0.5 kg31Gentiana lutea L.(roots) 10 kg32Giycyrrhiza glabra L.(roots) 10 kg34Hyssopus officinalis L.(sprigs) 2 kg35Peucedanum ostruthium (L.) W.D.J.Koch(roots) 2 kg36Inula helenium L.(sprigs) 0 kg38Lavandula angustifolia Mill.(flowered tips) 10 kg39Lavandula angustifolia Mill.(flowered tips) 10 kg39Lavandula latifolia Medik.(flowered tips) 10 kg40Lycopodium clavatum L.(sprigs) 0 kg41Matricaria recutita L.(flowered tips) 10 kg42Melissa officinalis L.(flowered tips) 10 kg43Oenanthe aquatica (L.) Poir.(sprigs) 10 kg44Pinus mugo Turra(sprigs) 10 kg45Psyllium afrum (L.) Mirb.(seeds) 0.5 kg46Rhamnus cathartica L.(flowered tips, leaves) 5 kg47Saponaria officinalis L.(leaves and roots) 10 kg48Solanum dulcamara L.(stems)49Tanacetum vulgare L.(flowers) 5 kg51Teucrium montanum L.(aerial parts) 2 kg52Thymus vulgaris L.(flowers) 10 kg53Tilia sp.(flowers) 10 kg54Tussilago farfara L.(flowers) 5 kg	25	Datura stramonium L.	(leaves) 0 kg
28Digitalis purpurea L.(leaves) 0 kg29Frangula alnus Mill.(bark) 0.5 kg30Fraxinus sp. L.(manna) 0.5 kg31Gentiana lutea L.(roots) 10 kg32Glycyrrhiza glabra L.(roots) 10 kg33Hyoscyamus niger L.(leaves) 0 kg34Hyssopus officinalis L.(sprigs) 2 kg35Peucedanum ostruthium (L.) W.D.J.Koch(roots) 2 kg36Inula helenium L.(roots) 2 kg37Juniperus sabina L.(sprigs) 0 kg38Lavandula angustifolia Mill.(flowered tips) 10 kg39Lavandula latifolia Medik.(flowered tips) 10 kg40Lycopodium clavatum L.(spore) 0.5 kg41Matricaria recutita L.(flowered tips) 10 kg42Melissa officinalis L.(flowered tips) 10 kg44Pinus mugo Turra(sprigs) 10 kg45Psyllium afrum (L.) Mirb.(seeds) 0.5 kg46Rhamnus cathartica L.(flowered tips) 10 kg48Solanum dulcamara L.(sterms)49Tanacetum vulgare L.(flowered tips) 10 kg48Solanum dulcamara L.(sterms)49Tanacetum vulgare L.(flowered tips) 2 kg50Taraxacum officinalis L.(flowered tips) 10 kg51Teucrium montanum L.(aerial parts) 2 kg52Thymus vulgaris L.(flowered plants) 10 kg53Tilia sp.(flowered plants) 10 kg54Tussilago farfara L.(floweres) 5 kg	26	Delphinium staphisagria L.	(seeds) 1 kg
29Frangula alnus Mill.(bark) 0.5 kg30Fraxinus sp. L.(manna) 0.5 kg31Gentiana lutea L.(roots) 10 kg32Glycyrrhiza glabra L.(roots) 10 kg33Hyoscyamus niger L.(leaves) 0 kg34Hyssopus officinalis L.(roots) 2 kg35Peucedanum ostruthium (L.) W.D.J.Koch(roots) 2 kg36Inula helenium L.(roots) 2 kg37Juniperus sabina L.(roots) 2 kg38Lavandula angustifolia Mill.(flowered tips) 10 kg39Lavandula latifolia Medik.(flowered tips) 10 kg40Lycopodium clavatum L.(spore) 0.5 kg41Matricaria recutita L.(flowers) 10 kg42Melissa officinalis L.(flowered tips, leaves) 5 kg43Oenanthe aquatica (L.) Poir.(seeds) 0.5 kg44Pinus mugo Turra(sprigs) 10 kg45Psyllium afrum (L.) Mirb.(seeds) 0.5 kg46Rhamnus cathartica L.(flowered tips, leaves) 5 kg47Saponaria officinalis L.(flowered tips, leaves) 10 kg48Solanum dulcamara L.(sterms)49Tanacetum vulgare L.(flowered plants) 10 kg50Taraxacum officinale Weber(roots, 5 kg.)51Teucium montanum L.(aerial parts) 2 kg52Thymus vulgaris L.(floweres) 10 kg53Tilia sp.(flowers) 10 kg54Tussilago farfara L.(flowers) 5 kg	27	Dictamnus albus L.	(flowered plants) 2 kg
30Fraxinus sp. L.(manna) 0.5 kg31Gentiana lutea L.(roots) 10 kg32Glycyrrhiza glabra L.(roots) 10 kg33Hyoscyamus niger L.(leaves) 0 kg34Hyssopus officinalis L.(sprigs) 2 kg35Peucedanum ostruthium (L.) W.D.J.Koch(roots) 2 kg36Inula helenium L.(sprigs) 0 kg38Lavandula angustifolia Mill.(flowered tips) 10 kg39Lavandula angustifolia Medik.(flowered tips) 10 kg39Lavandula latifolia Medik.(flowered tips) 10 kg40Lycopodium clavatum L.(spore) 0.5 kg41Matricaria recutita L.(flowered tips) 10 kg42Melissa officinalis L.(flowered tips, leaves) 5 kg43Oenanthe aquatica (L.) Poir.(seeds) 0.5 kg44Pinus mugo Turra(sprigs) 10 kg45Psyllium afrum (L.) Mirb.(seeds) 0.5 kg46Rhamnus cathartica L.(flowers) 5 kg47Saponaria officinalis L.(leaves and roots) 10 kg48Solanum dulcamara L.(stems)49Tanacetum vulgare L.(flowers) 5 kg51Teucrium montanum L.(aerial parts) 2 kg52Thymus vulgaris L.(flowered plants) 10 kg53Tilia sp.(flowers) 10 kg54Tussilago farfara L.(flowers) 5 kg	28	Digitalis purpurea L.	(leaves) 0 kg
31Gentiana lutea L.(roots) 10 kg32Glycyrrhiza glabra L.(roots) 10 kg33Hyoscyamus niger L.(leaves) 0 kg34Hyssopus officinalis L.(sprigs) 2 kg35Peucedanum ostruthium (L.) W.D.J.Koch(roots) 2 kg36Inula helenium L.(roots) 2 kg37Juniperus sabina L.(sprigs) 0 kg38Lavandula angustifolia Mill.(flowered tips) 10 kg39Lavandula angustifolia Medik.(flowered tips) 10 kg30Lavandula attifolia Medik.(flowered tips) 10 kg41Matricaria recutita L.(flowered tips) 10 kg42Melissa officinalis L.(flowered tips, leaves) 5 kg43Oenanthe aquatica (L.) Poir.(seeds) 0.5 kg44Pinus mugo Turra(sprigs) 10 kg45Psyllium afrum (L.) Mirb.(seeds) 0.5 kg46Rhamnus cathartica L.(flowers) 10 kg47Saponaria officinalis L.(flowers) 10 kg48Solanum dulcamara L.(flowers) 10 kg49Tanacetum vulgare L.(flowers) 5 kg50Taraxacum officinale Weber(roots, 5 kg.)51Teucrium montanum L.(aerial parts) 2 kg52Thrymus vulgaris L.(flowers) 10 kg53Tilia sp.(flowers) 5 kg54Tussilago farfara L.(flowers) 5 kg	29	Frangula alnus Mill.	(bark) 0.5 kg
32Glycyrrhiza glabra L.(roots) 10 kg33Hyoscyamus niger L.(leaves) 0 kg34Hyssopus officinalis L.(leaves) 0 kg35Peucedanum ostruthium (L.) W.D.J.Koch(roots) 2 kg36Inula helenium L.(roots) 2 kg37Juniperus sabina L.(sprigs) 0 kg38Lavandula angustifolia Mill.(flowered tips) 10 kg39Lavandula latifolia Medik.(flowered tips) 10 kg40Lycopodium clavatum L.(spore) 0.5 kg41Matricaria recutita L.(flowered tips) 10 kg42Melissa officinalis L.(flowered tips) 10 kg43Oenanthe aquatica (L.) Poir.(seeds) 0.5 kg44Pinus mugo Turra(sprigs) 10 kg45Psyllium afrum (L.) Mirb.(seeds) 0.5 kg46Rhamnus cathartica L.(flowered tips.) 10 kg47Saponaria officinalis L.(flowered tips.) 10 kg48Solanum dulcamara L.(stems)49Tanacetum vulgare L.(flowers) 5 kg50Taraxacum officinale Weber(roots, 5 kg.)51Teucrium montanum L.(aerial parts) 2 kg52Thymus vulgaris L.(floweres) 10 kg53Tilia sp.(floweres) 5 kg54Tussilago farfara L.(flowers) 5 kg	30	<i>Fraxinus</i> sp. L.	(manna) 0.5 kg
33Hyoscyamus niger L.(leaves) 0 kg34Hyssopus officinalis L.(sprigs) 2 kg35Peucedanum ostruthium (L.) W.D.J.Koch(roots) 2 kg36Inula helenium L.(roots) 2 kg37Juniperus sabina L.(sprigs) 0 kg38Lavandula angustifolia Mill.(flowered tips) 10 kg39Lavandula latifolia Medik.(flowered tips) 10 kg40Lycopodium clavatum L.(spore) 0.5 kg41Matricaria recutita L.(flowered tips, leaves) 5 kg42Melissa officinalis L.(flowered tips, leaves) 5 kg43Oenanthe aquatica (L.) Poir.(seeds) 0.5 kg44Pinus mugo Turra(sprigs) 10 kg45Psyllium afrum (L.) Mirb.(seeds) 0.5 kg46Rhamnus cathartica L.(flowers) 10 kg47Saponaria officinalis L.(leaves and roots) 10 kg48Solanum dulcamara L.(flowers) 5 kg49Tanacetum vulgare L.(flowers) 5 kg50Taraxacum officinale Weber(roots, 5 kg.)51Teucrium montanum L.(aerial parts) 2 kg52Thymus vulgaris L.(floweres) 10 kg53Tilia sp.(flowers) 5 kg54Tussilago farfara L.(flowers) 5 kg	31	Gentiana lutea L.	(roots) 10 kg
34Hyssopus officinalis L.(sprigs) 2 kg35Peucedanum ostruthium (L.) W.D.J.Koch(roots) 2 kg36Inula helenium L.(roots) 2 kg37Juniperus sabina L.(sprigs) 0 kg38Lavandula angustifolia Mill.(flowered tips) 10 kg39Lavandula latifolia Medik.(flowered tips) 10 kg40Lycopodium clavatum L.(spore) 0.5 kg41Matricaria recutita L.(flowered tips, leaves) 5 kg42Melissa officinalis L.(flowered tips, leaves) 5 kg43Oenanthe aquatica (L.) Poir.(sperigs) 10 kg44Pinus mugo Turra(sprigs) 10 kg45Psyllium afrum (L.) Mirb.(seeds) 0.5 kg46Rhamnus cathartica L.(flowered tips.) 10 kg48Solanum dulcamara L.(stems)49Tanacetum vulgare L.(flowers) 5 kg50Taraxacum officinale Weber(roots, 5 kg.)51Teucrium montanum L.(aerial parts) 2 kg52Thymus vulgaris L.(flowers) 10 kg53Tilia sp.(flowers) 10 kg54Tussilago farfara L.(flowers) 5 kg	32	Glycyrrhiza glabra L.	(roots) 10 kg
35Peucedanum ostruthium (L.) W.D.J.Koch(roots) 2 kg36Inula helenium L.(roots) 2 kg37Juniperus sabina L.(sprigs) 0 kg38Lavandula angustifolia Mill.(flowered tips) 10 kg39Lavandula latifolia Medik.(flowered tips) 10 kg40Lycopodium clavatum L.(spore) 0.5 kg41Matricaria recutita L.(flowered tips, leaves) 5 kg42Melissa officinalis L.(flowered tips, leaves) 5 kg43Oenanthe aquatica (L.) Poir.(seeds) 0.5 kg44Pinus mugo Turra(sprigs) 10 kg45Psyllium afrum (L.) Mirb.(seeds) 0.5 kg46Rhamnus cathartica L.(fruits) 0.5 kg47Saponaria officinalis L.(leaves and roots) 10 kg48Solanum dulcamara L.(stems)49Tanacetum vulgare L.(flowers) 5 kg50Taraxacum officinale Weber(roots, 5 kg.)51Teucrium montanum L.(aerial parts) 2 kg52Thymus vulgaris L.(flowers) 10 kg53Tilia sp.(flowers) 5 kg54Tussilago farfara L.(flowers) 5 kg	33	Hyoscyamus niger L.	(leaves) 0 kg
36Inula helenium L.(roots) 2 kg37Juniperus sabina L.(sprigs) 0 kg38Lavandula angustifolia Mill.(flowered tips) 10 kg39Lavandula latifolia Medik.(flowered tips) 10 kg40Lycopodium clavatum L.(spore) 0.5 kg41Matricaria recutita L.(floweres) 10 kg42Melissa officinalis L.(flowered tips, leaves) 5 kg43Oenanthe aquatica (L.) Poir.(seeds) 0.5 kg44Pinus mugo Turra(sprigs) 10 kg45Psyllium afrum (L.) Mirb.(seeds) 0.5 kg46Rhamnus cathartica L.(fruits) 0.5 kg47Saponaria officinalis L.(leaves and roots) 10 kg48Solanum dulcamara L.(stems)49Tanacetum vulgare L.(floweres) 5 kg50Taraxacum officinale Weber(roots, 5 kg.)51Teucrium montanum L.(aerial parts) 2 kg52Thymus vulgaris L.(flowers) 10 kg53Tilia sp.(flowers) 10 kg54Tussilago farfara L.(flowers) 5 kg	34	Hyssopus officinalis L.	(sprigs) 2 kg
37Juniperus sabina L.(sprigs) 0 kg38Lavandula angustifolia Mill.(flowered tips) 10 kg39Lavandula latifolia Medik.(flowered tips) 10 kg40Lycopodium clavatum L.(spore) 0.5 kg41Matricaria recutita L.(flowered tips) 10 kg42Melissa officinalis L.(flowered tips, leaves) 5 kg43Oenanthe aquatica (L.) Poir.(seeds) 0.5 kg44Pinus mugo Turra(sprigs) 10 kg45Psyllium afrum (L.) Mirb.(seeds) 0.5 kg46Rhamnus cathartica L.(fruits) 0.5 kg47Saponaria officinalis L.(leaves and roots) 10 kg48Solanum dulcamara L.(stems)49Tanacetum vulgare L.(floweres) 5 kg50Taraxacum officinale Weber(roots, 5 kg.)51Teucrium montanum L.(aerial parts) 2 kg52Thymus vulgaris L.(floweres) 10 kg53Tilia sp.(flowers) 10 kg54Tussilago farfara L.(flowers) 5 kg	35	Peucedanum ostruthium (L.) W.D.J.Koch	(roots) 2 kg
38Lavandula angustifolia Mill.(flowered tips) 10 kg39Lavandula latifolia Medik.(flowered tips) 10 kg40Lycopodium clavatum L.(spore) 0.5 kg41Matricaria recutita L.(floweres) 10 kg42Melissa officinalis L.(flowered tips, leaves) 5 kg43Oenanthe aquatica (L.) Poir.(seeds) 0.5 kg44Pinus mugo Turra(sprigs) 10 kg45Psyllium afrum (L.) Mirb.(seeds) 0.5 kg46Rhamnus cathartica L.(fruits) 0.5 kg47Saponaria officinalis L.(leaves and roots) 10 kg48Solanum dulcamara L.(stems)49Tanacetum vulgare L.(flowers) 5 kg50Taraxacum officinale Weber(roots, 5 kg.)51Teucrium montanum L.(aerial parts) 2 kg52Thymus vulgaris L.(flowers) 10 kg53Tilia sp.(flowers) 10 kg54Tussilago farfara L.(flowers) 5 kg	36	Inula helenium L.	(roots) 2 kg
39Lavandula latifolia Medik.(flowered tips) 10 kg40Lycopodium clavatum L.(spore) 0.5 kg41Matricaria recutita L.(flowers) 10 kg42Melissa officinalis L.(flowered tips, leaves) 5 kg43Oenanthe aquatica (L.) Poir.(seeds) 0.5 kg44Pinus mugo Turra(sprigs) 10 kg45Psyllium afrum (L.) Mirb.(seeds) 0.5 kg46Rhamnus cathartica L.(fruits) 0.5 kg47Saponaria officinalis L.(leaves and roots) 10 kg48Solanum dulcamara L.(stems)49Tanacetum vulgare L.(flowers) 5 kg50Taraxacum officinale Weber(roots, 5 kg.)51Teucrium montanum L.(aerial parts) 2 kg52Thymus vulgaris L.(flowered tips.) 10 kg53Tilia sp.(flowers) 10 kg54Tussilago farfara L.(flowers) 5 kg	37	Juniperus sabina L.	(sprigs) 0 kg
40Lycopodium clavatum L.(spore) 0.5 kg41Matricaria recutita L.(flowers) 10 kg42Melissa officinalis L.(flowered tips, leaves) 5 kg43Oenanthe aquatica (L.) Poir.(seeds) 0.5 kg44Pinus mugo Turra(sprigs) 10 kg45Psyllium afrum (L.) Mirb.(seeds) 0.5 kg46Rhamnus cathartica L.(fruits) 0.5 kg47Saponaria officinalis L.(leaves and roots) 10 kg48Solanum dulcamara L.(stems)49Tanacetum vulgare L.(flowers) 5 kg50Taraxacum officinale Weber(roots, 5 kg.)51Teucrium montanum L.(aerial parts) 2 kg52Thymus vulgaris L.(flowered plants) 10 kg53Tilia sp.(flowers) 5 kg54Tussilago farfara L.(flowers) 5 kg	38	Lavandula angustifolia Mill.	
41Matricaria recutita L.(flowers) 10 kg42Melissa officinalis L.(flowered tips, leaves) 5 kg43Oenanthe aquatica (L.) Poir.(seeds) 0.5 kg44Pinus mugo Turra(sprigs) 10 kg45Psyllium afrum (L.) Mirb.(seeds) 0.5 kg46Rhamnus cathartica L.(fruits) 0.5 kg47Saponaria officinalis L.(leaves and roots) 10 kg48Solanum dulcamara L.(stems)49Tanacetum vulgare L.(flowers) 5 kg50Taraxacum officinale Weber(roots, 5 kg.)51Teucrium montanum L.(aerial parts) 2 kg52Thymus vulgaris L.(flowers) 10 kg53Tilia sp.(flowers) 10 kg54Tussilago farfara L.(flowers) 5 kg	39	Lavandula latifolia Medik.	(flowered tips) 10 kg
42Melissa officinalis L.(flowered tips, leaves) 5 kg43Oenanthe aquatica (L.) Poir.(seeds) 0.5 kg44Pinus mugo Turra(sprigs) 10 kg45Psyllium afrum (L.) Mirb.(seeds) 0.5 kg46Rhamnus cathartica L.(fruits) 0.5 kg47Saponaria officinalis L.(leaves and roots) 10 kg48Solanum dulcamara L.(stems)49Tanacetum vulgare L.(flowers) 5 kg50Taraxacum officinale Weber(roots, 5 kg.)51Teucrium montanum L.(aerial parts) 2 kg52Thymus vulgaris L.(floweres) 10 kg53Tilia sp.(flowers) 10 kg54Tussilago farfara L.(flowers) 5 kg	40	Lycopodium clavatum L.	(spore) 0.5 kg
43Oenanthe aquatica (L.) Poir.(seeds) 0.5 kg44Pinus mugo Turra(sprigs) 10 kg45Psyllium afrum (L.) Mirb.(seeds) 0.5 kg46Rhamnus cathartica L.(fruits) 0.5 kg47Saponaria officinalis L.(leaves and roots) 10 kg48Solanum dulcamara L.(stems)49Tanacetum vulgare L.(flowers) 5 kg50Taraxacum officinale Weber(roots, 5 kg.)51Teucrium montanum L.(aerial parts) 2 kg52Thymus vulgaris L.(flowered plants) 10 kg53Tilia sp.(flowers) 10 kg54Tussilago farfara L.(flowers) 5 kg	41	Matricaria recutita L.	(flowers) 10 kg
44Pinus mugo Turra(sprigs) 10 kg45Psyllium afrum (L.) Mirb.(seeds) 0.5 kg46Rhamnus cathartica L.(fruits) 0.5 kg47Saponaria officinalis L.(leaves and roots) 10 kg48Solanum dulcamara L.(stems)49Tanacetum vulgare L.(flowers) 5 kg50Taraxacum officinale Weber(roots, 5 kg.)51Teucrium montanum L.(aerial parts) 2 kg52Thymus vulgaris L.(flowered plants) 10 kg53Tilia sp.(flowers) 10 kg54Tussilago farfara L.(flowers) 5 kg	42	Melissa officinalis L.	(flowered tips, leaves) 5 kg
45Psyllium afrum (L.) Mirb.(seeds) 0.5 kg46Rhamnus cathartica L.(fruits) 0.5 kg47Saponaria officinalis L.(leaves and roots) 10 kg48Solanum dulcamara L.(stems)49Tanacetum vulgare L.(flowers) 5 kg50Taraxacum officinale Weber(roots, 5 kg.)51Teucrium montanum L.(aerial parts) 2 kg52Thymus vulgaris L.(flowered plants) 10 kg53Tilia sp.(flowers) 10 kg54Tussilago farfara L.(flowers) 5 kg	43	<i>Oenanthe aquatica</i> (L.) Poir.	(seeds) 0.5 kg
46Rhamnus cathartica L.(fruits) 0.5 kg47Saponaria officinalis L.(leaves and roots) 10 kg48Solanum dulcamara L.(stems)49Tanacetum vulgare L.(flowers) 5 kg50Taraxacum officinale Weber(roots, 5 kg.)51Teucrium montanum L.(aerial parts) 2 kg52Thymus vulgaris L.(flowered plants) 10 kg53Tilia sp.(flowers) 10 kg54Tussilago farfara L.(flowers) 5 kg	44	<i>Pinus mugo</i> Turra	(sprigs) 10 kg
47Saponaria officinalis L.(leaves and roots) 10 kg48Solanum dulcamara L.(stems)49Tanacetum vulgare L.(flowers) 5 kg50Taraxacum officinale Weber(roots, 5 kg.)51Teucrium montanum L.(aerial parts) 2 kg52Thymus vulgaris L.(flowered plants) 10 kg53Tilia sp.(flowers) 5 kg54Tussilago farfara L.(flowers) 5 kg	45	<i>Psyllium afrum</i> (L.) Mirb.	(seeds) 0.5 kg
48Solanum dulcamara L.(stems)49Tanacetum vulgare L.(flowers) 5 kg50Taraxacum officinale Weber(roots, 5 kg.)51Teucrium montanum L.(aerial parts) 2 kg52Thymus vulgaris L.(flowered plants) 10 kg53Tilia sp.(flowers) 10 kg54Tussilago farfara L.(flowers) 5 kg	46	Rhamnus cathartica L.	
49Tanacetum vulgare L.(flowers) 5 kg50Taraxacum officinale Weber(roots, 5 kg.)51Teucrium montanum L.(aerial parts) 2 kg52Thymus vulgaris L.(flowered plants) 10 kg53Tilia sp.(flowers) 10 kg54Tussilago farfara L.(flowers) 5 kg			(leaves and roots) 10 kg
50Taraxacum officinale Weber(roots, 5 kg.)51Teucrium montanum L.(aerial parts) 2 kg52Thymus vulgaris L.(flowered plants) 10 kg53Tilia sp.(flowers) 10 kg54Tussilago farfara L.(flowers) 5 kg	48		(stems)
51Teucrium montanum L.(aerial parts) 2 kg52Thymus vulgaris L.(flowered plants) 10 kg53Tilia sp.(flowers) 10 kg54Tussilago farfara L.(flowers) 5 kg	49	0	
52Thymus vulgaris L.(flowered plants) 10 kg53Tilia sp.(flowers) 10 kg54Tussilago farfara L.(flowers) 5 kg			
53Tilía sp.(flowers) 10 kg54Tussilago farfara L.(flowers) 5 kg			
54 Tussilago farfara L. (flowers) 5 kg			
			(flowers) 5 kg
	55	<i>Valeriana</i> sp.	(roots) 2 kg
56 Veratrum lobelianum Bernh. (roots) 0 kg	56	Veratrum lobelianum Bernh.	(roots) 0 kg

Table 1. Italy: list of the MAPs cited in the Royal Decree n° 772 of 1932

The attempts to substitute this national law with another one, more updated and opportune, have been as numerous as unsuccessful and still some months ago the umpteenth parliamentary bill for the regulation of the MAP sector was presented.

Nevertheless since the 1970s most regions and the two autonomous provinces of Trento and Bolzano have passed bills for flora and/or natural habitat protection (www.camera.mac.ancitel.it). In these laws a list is given of species whose harvesting is forbidden or restricted, but few regional laws contain specific references to MAPs (Table 2).

Pagiana	Regional law	MAP collecting	No. of proteo whose ha		Other species		
Regions	(year/no.)	regulation	forbidden	restricted	No. of floral axes allowed <sup>(1)</sup>		
Val d'Aosta	1977/17	specific	40	22	20 (80)		
Piedmont	1982/32	R.D. no. 772	174	-	5		
Liguria	1984/07	R.D. no. 772	32	20	free harvest <sup>(4)</sup>		
Lombardy	1977/33	R.D. no. 772	-	51	free harvest <sup>(4)</sup>		
Veneto	1974/53	-	35	-	6		
Trentino	1973/17	derogations	19	-	5		
Alto Adige	1972/13	derogations	23	-	6		
Friuli V.G.	1981/34	specific	20	-	10		
Emilia Romagna	1977/02	derogations	46	-	free harvest <sup>(4)</sup>		
Tuscany	2000/56	free harvest (4)	57	9	free harvest <sup>(4)</sup>		
Marche	1985/7	free harvest <sup>(4)</sup>	15 <sup>(2)</sup>	-	free harvest. <sup>(4)</sup>		
Umbria	1987/49	derogations	48	-	free harvest <sup>(4)</sup>		
Lazio	1974/61	free harvest (4)	72	2	free harvest <sup>(4)</sup>		
Campania	1994/40	R.D. n° 772	20	39	free harvest <sup>(4)</sup>		
Abruzzo	1997/35	free harvest <sup>(4)</sup>	36	-	free harvest <sup>(4)</sup>		
Basilicata	1994/28	free harvest <sup>(4)</sup>	(3)	-	free harvest <sup>(4)</sup>		
Puglia	1997/19	free harvest <sup>(4)</sup>	-	-	free harvest <sup>(4)</sup>		
Calabria	2001/30	free harvest <sup>(4)</sup>	>30	-	free harvest <sup>(4)</sup>		
Sicily	1981/98	free harvest <sup>(4)</sup>	(3)	-	free harvest (4)		
Sardinia	1989/31	free harvest <sup>(4)</sup>	(3)	-	free harvest <sup>(4)</sup>		

Table 2. Legal protection of plant species and MAP collecting regulation in various Italian regions	Table 2. Legal protection	of plant species and MAP	collecting regulation in	various Italian regions
---	---------------------------	--------------------------	--------------------------	-------------------------

<sup>(1)</sup> Per person/day and (groups)

<sup>(2)</sup> Arborescent species

<sup>(3)</sup> Species present in the protected habitats

<sup>(4)</sup> Outside the protected habitats

Among these, most regions (Piedmont, Liguria, Lombardy and Campania) limit themselves to referring to species and quantities mentioned in the R.D., while only Friuli-Venezia Giulia and Val d'Aosta provide regional lists of MAPs and fix quantities which may be harvested. In Friuli for instance, it is allowed to collect the edible fresh parts of 26 species (maximum quantity/day = 1 kg) (Table 3), while for the species not included in the list, derogations are provided only for scientific, pharmaceutical, medicinal or educational purposes. The list of wild protected MAPs and corresponding quantities allowed in Val d'Aosta are almost the same as that of the R.D.

<b>Table 3.</b> Friuli Venezia Giulia: list of MAPs whose harvest is regulated <sup>(1)</sup>	1)
---	----

No.	Species	No.	Species
1	Allium schoenoprasum L.	14	Rosa canina L.
2	Arnica montana L.	15	Rubus fruticosus L.
3	Aruncus vulgaris Rafin	16	Rubus idaeus L.
4	Asperula odorata L.	17	Ruscus aculeatus L.
5	Cardamine pratensis L.	18	Ruta graveolens L.
6	Chenopodium sp.	19	Silene cucubalus Wibel
7	Fragaria vesca L.	20	Symphytum officinale L.
8	Galium mollugo L.	21	Taraxacum officinale Weber
9	Humulus Iupulus L.	22	Tragopogon pratensis L.
10	Melissa officinalis L.	23	Urtica dioica L.
11	Mentha sp.	24	Vaccinum myrtillus L.
12	Origanum vulgare L.	25	Vaccinum vitis-idaea L.
13	Papaver rhoeas L.	26	Valerianella olitoria L. Poll.

<sup>(1)</sup> Maximum quantity allowed =1 kg/person/day of fresh aerial parts

The regional laws to protect flora are more or less severe according to regions. In most regions the harvesting of unprotected species and of plants growing outside protected areas is unrestricted. On the contrary in other regions, in addition to a list of protected plants whose harvest is forbidden, severe limitations in the collection of other species are also provided and only a few specimens are allowed. Derogations to these restrictions are provided only for scientific, pharmaceutical, medicinal or educational purposes, but in any case harvesting needs an authorization. The regional law of Veneto does not provide derogations for "medicinal" purposes and as a consequence, in this region, MAP collecting is forbidden. The only exception is wild asparagus, of which you may harvest 1 kg/day.

In the regional lists of protected plants you may also find some "classic" MAPs (Table 4) among which Dictamus albus L., Gentiana lutea L. and two species of Ruscus (R. aculeatus L. and *R. ipoglossum* L.) are the most frequently recurring.

Genus	Species	Val d'Aosta	Piedmont	Liguria	Lombardy	Veneto	Trentino	Alto Adige	Friuli V.G.	Emilia Rom.	Tuscany	Umbria	Marche	Lazio	Campania	Abruzzo	Calabria
Achillea	erba-rotta All.																Х
Aconitum	sp.	Х	Х														
Arnica	montana L.	X <sup>(1)</sup>		Х					X <sup>(2)</sup>	Х							
Artemisia	laxa F.					Х											
Artemisia	<i>umbelliformis</i> Lam							х									
Atropa	bella-donna L.		Х											X <sup>(4)</sup>		Х	
Crocus	sp.									Х	Х			Х			
Dictamus	albus L.	Х	Х	Х		Х	Х	Х		Х					Х	Х	Х
Gentiana	sp.	X <sup>(1)</sup>	Х	Х	Х	Х		Х		Х		Х			Х	Х	Х
Glycyrrhiza	glabra L.															Х	
Hyssopus	officinalis L.		Х									Х		Х			
Iris	sp.		Х	Х	Х				Х					Х			
Juniperus	sp.		Х									Х					
Mandragora	autumnalis Bert.													Х			
Myrtus	communis L.															Х	
Paeonia	officinalis L.	Х	Х	Х	Х	Х			Х		Х	Х					Х
Pistacia	lentiscus L.											Х					
Ruscus	sp.		Х	Х	Х		Х	Х	X <sup>(2)</sup>		X <sup>(3)</sup>	Х			Х	Х	
Solidago	<i>virgaurea</i> subsp <i>. littoralis</i> (Savi) Burnat										х						
Taxus	baccata L.									Х		Х	Х	Х		Х	Х
Thymus	<i>vulgaris</i> L.													Х			
Urginea	<i>maritima</i> Bak.													X <sup>(4)</sup>			
Viscum	album L.										Х						

#### Table 4. MAPs present in the lists of protected plants in different Italian regions

<sup>(1)</sup> It is allowed to collect 6 flowering stems per day/person and 24 flowering stems per groups >3 people

(2) It is allowed to collect daily 1 kg of edible, fresh parts per person
 (3) It is allowed to collect daily 10 flowering stems/person

<sup>(4)</sup> A collecting authorization is needed

Instead of referring to "protected species", in some regions of southern Italy (Basilicata and Puglia) and in the islands (Sicily and Sardinia), the lawmakers have designated "protected areas" in which every kind of capture (animals) or collecting (plants, lichens and mosses) is forbidden. In the Basilicata region there are 9 natural protected areas, in Puglia there are 33 in total (7 in each of the Bari and Lecce provinces, 11 in the province of Taranto and 4 in each of the Brindisi and Foggia provinces); in Sardinia 9 natural parks are present, covering more than 300 000 ha.

These laws have also undoubtedly contributed to preserving MAP genetic resources; nevertheless, in the meantime the reasons for the increasing rarity and/or extinction of these plants have changed: apart from oregano (*Origanum vulgare* L. subsp. *hirtum* (Link) Ietswaart), still abundantly collected in central and southern Italy, and myrtle (*Myrtus communis* L.), collected in Sardinia to make liqueurs, wild collecting has drastically decreased because very few people still take part in this activity.

#### Conservation ex situ

It is well known that the earliest attempts to conserve MAPs *ex situ* date back to the Middle Ages when the first "*Horti sanitatis*" were established in the monasteries. Afterwards, during the Renaissance the first botanical gardens called "gardens of simples" were laid down according to similar patterns (Del Prete *et al.* 2001). The earliest botanical garden in the world was established in Pisa in 1543-1544, while a garden connected with the Medicean court, in which MAPs were grown, already existed in Florence in 1544. While no traces of either of these gardens remain, the botanical garden of Padua, founded in 1545, still exists and is tended. Furthermore numerous other universities endowed themselves with similar institutions and there are currently 38 botanical gardens in Italian universities. In addition there are 31 alpine gardens, including 16 located in the actual Alpine areas, 15 others in the Apennines (Sicily included) and 12 thematic gardens of which one is dedicated to MAPs, the "Giardino delle erbe" of Casola Valsenio. Nevertheless, this large number of institutions does not mean that MAP genetic resources are abundant and properly conserved, as in most cases these institutions have only an educational function.

#### Activities at a national level to record MAP natural resources

Because of the huge environmental variation in Italy and the restricted economic importance of MAPs in our country, it is not feasible to record MAP natural resources at the national level. In the recent past some studies have been carried out on wild populations of oregano (De Mastro 1996; Leto 1996). More recently, research on the characterization of different wild populations of *Chamomilla recutita* Rausch. collected in northern (Aiello *et al.* 2001) and central Italy (Taviani *et al.* 2002) and numerous populations of myrtle and *Rosmarinus officinalis* L. collected in Sardinia (Mulas 2001) is still underway within the National Project IPPO ("Increase of medicinal and aromatic plants production").

According to research carried out in Trentino (Prosser 2000), involving 10 years of plant mapping, 30.6% of the species (723 out of 2359) are considered as threatened, including some MAP species. For instance, according to the categories adopted by IUCN (International Union for the Conservation of Nature): *Centaurea cyanus* L. and *Marrubium vulgare* L. are considered critically endangered (CR); *Lactuca virosa* L. and *Rosa gallica* L., endangered (EN); *Gratiola officinalis* L., *Hyoscyamus niger* L. and *Hyssopus officinalis* L., vulnerable (VU); *Althaea officinalis* L., *Equisetum pratense* Ehrh., *Leonorus cardiaca* L. and *Lithospermum officinale* L., at low risk (LR). Also according to this research, the main factor threatening the conservation of plant genetic resources (PGR) seems to be the change in land use in the agricultural and pastoral sectors: land abandonment and high-input agricultural practices together account for almost 3/4 (73%) of all the threatening factors identified.

As regards the inventory of PGR *ex situ*, within the project "Cultural Assets", the group "Botanical and historical garden" has been working for about 4 years to draw up a complete list of the gardens being included in this project and of their corresponding collections (Del Prete *et al.* 2001). On a smaller scale, taking the opportunity of this meeting, the authors of this paper contacted numerous botanical gardens and recorded the list of MAPs held by 15 of these (Table 5).

Potenical gardene	
Table 5. Information recorded about the Itali	ian Botanical Gardens

Botanical gardens	No.	(%)
Total	58	• •
With a specific collection for maps	25	43
Having their own Web site	26	45
Having a general list of plants on the Web site	6 <sup>(1)</sup>	10
Having a specific list for MAPs on the Web site	3 (2)	5
Having an Index seminum on the Web site	4 <sup>(3)</sup>	7
Botanical gardens recorded	15 <sup>(4)</sup>	26
Total number of MAP species in conservation	1247	-
Spontaneous in Italy	731	59
Endemic in Italy	30	2.4
Exotic	407	33
Cultivated	467	37

<sup>(1)</sup> Casola val Senio (RA), Camerino, Majella, Lecce, Bari, Catania.

<sup>(2)</sup> Casola val Senio (RA), Camerino, Majella.

<sup>(3)</sup> Trieste, Modena, Siena, Majella.

<sup>(4)</sup> Torino, Bergamo, Brescia, Padova, Trieste, Bologna, Ferrara, Casola val Senio (RA), Firenze, Camerino, Majella, Siena, Bari, Lecce, Catania.

### Review of the acreage of MAPs under cultivation

In 1999-2000, ISAFA carried out a survey of the acreage and the characteristics of MAPs under cultivation in Italy (Vender 2001). According to this survey, the total area occupied by MAPs was 3342 ha and the number of species grown in Italy was over a hundred. However, slightly more than 30 species occupy over 90% of the total area. Beside *Citrus bergamia* Risso (bergamot), the only species with an area greater than 1000 ha, the other main species are: *Mentha* x *piperita* L. (peppermint), *Fraxinus* sp. (manna ash), *Chamomilla recutita* Rausch. (chamomile), *Glycyrrhiza glabra* L. (liquorice), *Lavandula* sp. (lavender and lavandin), *Hypericum perforatum* L. (St John's wort) and *Linum usitatissimum* L. (linseed). The main species cultivated, assembled into six groups according to the area occupied, are listed in Table 6. Compared with a similar survey carried out 10 years earlier (ISMEA 1989) the list of species has changed: tarragon, orris, roman wormwood, summer savory and jasmine have declined; peppermint, manna ash and saffron have fallen in importance, while chamomile, St John's wort, liquorice, lavenders, linseed, rosemary, fennel, sage, lemon balm and coneflower have greatly increased.

As to distribution, more than 50% of the total area cultivated in MAPs is located in Calabria where, besides bergamot, liquorice and cedar are also grown. Other regions where MAP cultivation has some importance are Piedmont, where excellent peppermint oil is obtained, and Tuscany, where numerous herbs are grown on a huge farm.

Excluding bergamot, from which we obtain the famous essence, about 70% of the total area cultivated in MAPs is used for the production of dried herbs, 20% for essential oil extraction and less than 10% for fresh consumption (Vender 2002).

As regards farm size, there are huge individual and regional differences, but in general, only a small part of the arable area (a.a.) is reserved for MAPs. Farms specialized in MAP production (>80% of the a.a. planted to MAPs) represent only 17% of the total and most of them are located in the north. Nevertheless there are some exceptions: in Piedmont numerous large farms specializing in MAP cultivation are present, and in Tuscany the Aboca farm dedicates more than 300 ha to the cultivation of many species.

Concerning field management, most farms adopt organic techniques (61%), the largest proportion of organic farms being in the centre (75%) and the lowest in the south (43%); nevertheless we may note that only bergamot, peppermint and St John's wort are handled as industrial crops, sustainable practices being used for other species.

Taking into consideration different parameters (proportion of specialized farms, postharvest machinery availability, trade association importance, etc.) we may conclude that in the last 10 years there has been no widespread development of the sector or of associated

facilities. This sector could have useful economic potential in our country, but systems and organizations aimed to match supply and demand are lacking, and besides the supply is widely scattered.

Table 6. Medicinal	and	aromatic	plants	grouped	according	to	the	cultivated	area,	1999	(source:
Vender 2002)											

First group:Surface>1000 ha(ha)		Fourth group: 50-1	10 ha		Surface (ha)
Bergamot	1500	Anise	Flea-wort	Passion flower	()
		Blue gum tree	Ginkgo	Roman chamomile	
Second group:	Surface	Burdock	Hash	Roman wormwood	
250-100 ha	(ha)				
Chamomile	171	Citron	Hawthorn	Rosemary	
Lavender and lavandin	133	Clary sage	Hyssop	Saffron	593
Liquorice	146	Coneflower	Immortelle	Sage	(in total)
Manna ash	200	Dandelion	Lemon balm	Summer savory	
Peppermint	239	Dog rose	Mauve	Sweet clover	
St John's wort	156	Fennel	Oregano	Thyme	
Total	1045			·	
		Fifth group: 10-	1 ha		Surface (ha)
Third group:	Surface	Alder	Fenugreek	Myrtle	· · · ·
100-50 ha	(ha)		C C	2	
Linseed	81	Artichocke	Genepi	Orange (flower)	
		Black currant	Grindelia	Orris (roots)	
		Californian poppy	Linden	Tarragon	108
		Caraway	Marigold	Witch hazel	(in total)
		Chives	Marjoram	Wormwood	
		Coriander	Marshmallow	Yarrow	
		Dill	Meadow- sweet	Yew	
		Sixth group: <1ha			Surface
					(ha)
		About 50 different s	pecies		1

## Use of MAPs by processing industries

About 1500 plant species are regarded as MAPs, most of which come from tropical areas and are used in different sectors. Thus it is clear that we face a global market in MAPs.

Following an increasing demand for a wide range of products of natural origin, the national manufacturing industries' demand for MAPs has increased and firms processing herbs for different outlets are numerous (Table 7). However, apart from those of a few firms, most herbs, spices and essential oils come from abroad. Such products are bought directly or by a few big wholesalers belonging to the Assoerbe organization, but some large firms draw up cultivation contracts. For instance the Italian firm Indena, a world leader in pharmaceutical plant products, to assure itself high quality standards and to limit its costs, makes cultivation contracts with growers throughout the world, apart from Italy (R. Iguera, personal communication, 2002).

Productive typology	No. of industries
Raw materials and botanical extracts (fresh and dried)	77
Dietary supplement, special nutrition and health food	62
Natural cosmetics	110
Other products of natural origin	13
Manufacturing services	45
Multi-tasks firms	248
Total	555

#### References

- Aiello, N., L. D'Andrea, F. Scartezzini and C. Vender. 2001. Valutazione bio-agronomica di popolazioni spontanee di camomilla comune (*Chamomilla recutita* (L.) Rauschert) [Bio-agronomical evaluation of spontaneous populations of common chamomile (*Chamomilla recutita* (L.) Rauschert)]. Pp. 455-462 *in* 5° Convegno Nazionale: Biodiversità e sistemi ecocompatibili [Proceedings of fifth national congress: Biodiversity and ecocompatible systems], 9-10 September 1999, Caserta, Italy. Imago Media s.r.l. Piedimonte Matese-CE.
- Anonymous. 2000. [Product suppliers]. Pp. 418-452 *in* Annuario di erboristeria [Herboristery Yearbook]. Studio Edizioni, Milano, Italy (in Italian).
- De Mastro, G. 1996. Crop domestication and variability within accessions of *Origanum* genus. Oregano. Pp. 34-48 *in* Oregano. Promoting the conservation and use of underutilized and neglected crops. 14. Proceedings of the IPGRI International Workshop on Oregano, 8-12 May 1996, CIHEAM, Valenzano (Bari), Italy (S. Padulosi, ed.). Institute of Plant Genetics and Crop Plant Research, Gatersleben/International Plant Genetic Resources Institute, Rome.
- Del Prete, C., G. Bedini, D. Dallai and M. Ansaldi. 2001. Gli orti botanici [Botanical gardens]. Notiziario Risorse Genetiche Vegetali I(0):1-7.
- ISMEA. 1989. Dalle officinali un contributo alla diversificazione colturale [Medicinal and aromatic plants to contribute to agricultural diversification]. Agricoltura 201/202:4-60.
- Leto, C. and A. Salamone. 1996. Crop domestication and variability within accessions of *Origanum* genus. Oregano. Pp. 68-73 *in* Oregano. Promoting the conservation and use of underutilized and neglected crops. 14. Proceedings of the IPGRI International Workshop on Oregano, 8-12 May 1996, CIHEAM, Valenzano (Bari), Italy (S. Padulosi, ed.). Institute of Plant Genetics and Crop Plant Research, Gatersleben/International Plant Genetic Resources Institute, Rome.
- Mulas, M. 2001. Caratteristiche dei frutti in selezione di mirto (*Myrtus communis* L.) [Fruit characteristics in selected myrtle (*Myrtus communis* L.) cultivars]. Pp. 263-270 *in* 5° Convegno Nazionale: Biodiversità e sistemi ecocompatibili [Proceedings of fifth national congress: Biodiversity and ecocompatible systems], 9-10 September 1999, Caserta, Italy. Imago Media s.r.l. Piedimonte Matese-CE.
- Mulas, M., A.H.D. Francesconi and B. Perinu. 2001. Caratteri delle foglie ed dei germogli in varietà di rosmarino (*Rosmarinus officinalis* L.) [Leave and bud characters in rosemary (*Rosmarinus officinalis* L.) cultivars]. Pp. 271-278 in 5° Convegno Nazionale: Biodiversità e sistemi ecocompatibili [Fifth national congress: Biodiversity and ecocompatible systems], 9-10 September 1999, Caserta, Italy. Imago Media s.r.l. Piedimonte Matese-CE.
- Prosser, F. 2000. Fattori di minaccia [Threat factors]. Pp. 16-45 *in* Lista Rossa della Flora del Trentino [Red List of the flora of the Trentino region]. Edizioni Osiride, LXXXIX pubblicazione del Museo Civico di Rovereto.
- Taviani P., D. Rosellini and F. Veronesi. 2002. Variation for essential oil traits among wild populations of *Chamomilla recutita* (L.) Rauschert from central Italy. Journal of Herbs, Spices and Medicinal Plants 9(4):353-358.
- Vender, C. 2001. Indagine sulla produzione di piante officinali in Italia [Survey on medicinal and aromatic plant production in Italy]. Comunicazioni di ricerca ISAFA (3):1-72.
- Vender, C. 2004. Survey on medicinal and aromatic plants in Italy. Presented at the meeting "Medicinal plants: openings for cultivation and research's demands", 21 March 2002, Sanremo, Imperia, Italy. Agricoltura Mediterranea (in press).

Web site: www.camera.mac.ancitel.it

## Medicinal and aromatic plants in Latvia

#### Ieva Zukauska

Latvia University of Agriculture, Department of Horticulture, Jelgava, Latvia

## Legal protection of medicinal and aromatic plant species and their natural habitats

The central executive institution for nature protection in Latvia is the Ministry of Environmental Protection and Regional Development. With the help of the institutions under its supervision, the Ministry is responsible for: preparing and implementing a national policy for nature protection, preservation and rational use of natural resources; drafting legal acts within its jurisdiction; harmonizing government mission statements with the requirements of the European agreements and Commission; and ensuring their implementation.

The National Environmental Policy Plan for Latvia included tasks to cooperate with international organizations for nature conservation to ensure consideration of Latvian interests and to draw financial investments into the adoption of the National Programme for Biological Diversity.

The Nature Protection Department of the Ministry of Environmental Protection and Regional Development is regulated by the laws of Latvia: *Law on Protected Territories* and *Law on Conservation of Species and Habitats* (National Programme of Biodiversity 2000). Medicinal and aromatic plants (MAPs) are included together with other species.

The Department prepares the National Programme on Biological Diversity. Its main tasks are *in situ* conservation and prevention of the decline in numbers and distribution of local wild species. The programme includes:

- Survey of medicinal plant resources;
- Development of nature reserves for the most important sites of medicinal herbs, where priority is given to resource maintenance and sustainable use;
- Development and implementation of commercial regulations for harvesting and trade in medicinal plants, including requirements for protection of herbs; and
- Popularization and promotion of herb cultivation.

#### Inventory of natural resources of MAPs

The inventory data of MAP natural resources are not suitable for today's requirements, since it was obtained and published 20-30 years ago. Since then, the status of many species has changed, and now information on many species including MAPs is quite problematic. Additionally much useful information can be found on birds and plants in the Red Book of Latvia (Aigare *et al.* 1985).

The last inventory project was the CORINE Biotopes Project<sup>14</sup> conducted in Latvia 1994-1997 (Opermanis *et al.* 1997). At the end of the project, 251 "Biotopes sites" for a total area of 598 106 ha were designated in Latvia. The total terrestrial plus inland water Biotopes sites area covers 504 000 ha, or 7.8% of the area of Latvia. About 6% of the total number of Biotopes sites contained areas free from human influence. About 174 750 ha (34.6%) of the total Biotopes sites coverage is protected by the State.

<sup>&</sup>lt;sup>14</sup> CORINE = <u>CO</u>-o<u>R</u>dination of <u>IN</u>formation on the <u>E</u>nvironment. The CORINE Biotopes inventory aims at identifying the sites of major importance for nature conservation on the European level (Biotopes sites).

## Protected territories in Latvia with medicinal and aromatic plants

- State Nature Reserves (5): Moricsalas (1912), Slitere (1921), Grini (1936), Krustkalni (1977), Teichi (1982)
- National Parks (2): Gauja National Parka and Kemeri National Park
- Nature Parks (21): the most popular are "Tervete" Nature Park and "Daugavas Loki" Nature Park
- Nature Reserves (211): these areas are natural complexes unaltered by human activity, areas where rare and endangered species can be found.

## Ex situ conservation of MAPs

The collections of medicinal and aromatic plants are held in five institutes:

- Botanical garden of Latvia at Salaspils (largest MAP collection)
- Botanical garden of the Latvian University in Rîga
- Latvia University of Agriculture in Jelgava
- State Selection Station at Skriveri
- Bulduri Horticultural College.

# Collecting of wild medicinal plants

The following medicinal plants are regularly collected from the wild only: *Filipendula ulmaria*, *Tanacetum vulgare*, *Taraxacum officinale* and *Tussilago farfara*.

Most of the marketed raw materials from the following species are collected from the wild: *Achillea millefolium* (~70%), *Bidens tripartita* (~70%), *Thymus serpyllum* (~95%) and *Hypericum perforatum* (~10%).

## MAP cultivation in Latvia

Exact data on cultivation are not officially obtainable, since growers seem to be afraid to give accurate information owing to high taxes. The Medicinal Plant Association in Latvia, "Metra", consists of 95 members. Most growers with large cultivated areas are situated in the districts of Limbazi, Valmiera, Cesis and Aizkraukle.

According to the statistical information of Metra, the area cultivated under MAPs in 2001 was about 200 ha, but according to the statistical information of the Central Statistical Bureau of Latvia, the total area cultivated with MAPs is estimated to be about 300 ha (Table 1).

Species	Total area (ha)	Note
Valeriana officinalis	50	one farm has about 20 ha
Chamomilla recutita	60	one farm has about 30 ha
Hypericum perforatum	35	
Mentha x piperita	30	one farm has about 10 ha
Calendula officinalis	20	
Carum carvi	50	
Origanum vulgare	20	
Viola arvensis and V. tricolor	3	
Artemisia absinthium	3	
Salvia officinalis	2	
Bidens tripartita	2	
Helichrysum arenarium	2	
Leonorus cardiaca	2	
Other MAP species	10	
(Hyssopus officinalis, Majorana hortensis,		
Lavandula angustifolia, Thymus serpyllum, etc.)		
Total	289	

Table 1. Estimated area of cultivated medicinal and aromatic plants in Latvia

## Use of MAPs by the processing industry

No precise data are available. About one third of the production is processed by the Riga Pharmaceutical Factory. The growers sell about one third of the production directly to drugstores (chemist shops) for teas and homeopathic drug production. The last third is exported to Russia and to other former Soviet Union republics.

## Experience with sustainable use of MAPs

The first experiences in different projects are connected with organic (ecological) agriculture and country tourism.

## References

- Aigare, V., G. Andrusaitis, J. Lipsbergs, I. Lodzina and L. Tabaka. 1985. Latvijas PSR Sarkana gramata [The Red Data Book of the Latvian SSR: Rare and endangered species of animals and plants]. Zinatne, Riga, Latvia.
- Anonymous. 1995. Wetland inventory work in Latvia. Technical Report. Latvian Fund of Nature, Riga, Latvia.

Devillers, P., J. Devillers-Terschuren and J.P. Ledant. 1991. CORINE Biotopes manual. Habitats of the European Community. EUR 12587/3, Office for Official Publications of the European Communities, Commission of the European Communities, Luxembourg.

- Ingelög, T., R. Andersson and M. Tjernberg. 1993. Red Data Book of the Baltic Region. Swedish Threatened Species Unit, Uppsala, Sweden/Institute of Biology, Riga, Latvia.
- Opermanis, O., I. Kabucis and A. Aunins. 1997. CORINE Biotopes Project in Latvia, 1994-1997. A review of methods and results (http://www.daba.lu.lv/ldf/corine/corine.html).

## Conservation of medicinal and aromatic plants in Lithuania

#### Jolita Radušienė

Institute of Botany, Vilnius, Lithuania

## Introduction

The use of wild medicinal and aromatic plants (MAPs) is widespread and has old traditions in Lithuania, especially in forested areas in the southern and southeastern parts of the country. About 100 taxa are still harvested from the wild for medicinal purposes, representing a significant part of the Lithuanian natural biodiversity which comprises 1323 vascular plant taxa. The changes in political and economic life (Lithuania regained its independence in 1991) have increased the demand for MAPs and therefore determinate the importance of germplasm conservation. Active conservation of MAPs is pursued within the context of the National State Plant Genetic Resources Programme (1998-2002).

The Nordic Gene Bank has made a substantial contribution in starting and developing plant genetic resources (PGR) conservation activity in Baltic countries. The Nordic-Baltic collaborative project on PGR for food and agriculture was initiated in 1994 and is still ongoing (Weibull 2001). The MAP working group is one of the crop-specific working groups within this project. The new project SPIMED (*Spice and medicinal plants in the Nordic and Baltic countries. Strategies for conservation of genetic resources*) started in 2002.

This paper provides a brief review of the current research and activities dealing with MAP germplasm conservation in Lithuania.

#### Material and methods

The analysis of trade figures is based on data collected by the governmental Department of Statistics and the Division of Plant Resources of the Ministry of Environment in 1996-2001.

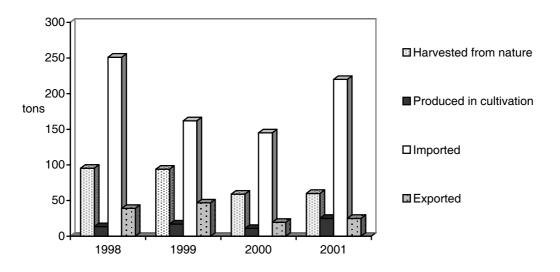
Target species for conservation were selected on the basis of their current economic value, usefulness for breeding and conservation status. The evaluation of accessions was carried out according to the morphometric analysis of the phenotype and the quality and quantity of secondary metabolites. Analytical methods were employed for chemical evaluation of the raw material of target species. Spectrophotometry was used for the determination of total flavonoids. The quantitative analysis of phenolic compounds was carried out by a modified HPLC gradient elution method (Hölzl and Ostrowski 1987). Essential oils were isolated by hydro-distillation. GC and GC–MS analyses were performed for qualitative and quantitative evaluation of the essential oils.

The species distribution maps were prepared on the basis of herbarium data from the Institute of Botany and Vilnius University and our observations on MAP sources.

## **Results and discussion**

#### • The trade in MAPs

The average annual volume of plant material coming from the wild represents about 29% of the total volume used in pharmaceutics. This means that about 85 t dry raw material is extracted from the wild populations yearly (Fig. 1). The most frequently used native species in herbal medicine are *Crataegus* sp., *Arctostaphylos uva-ursi, Menyanthes trifoliata, Hypericum perforatum, Thymus serpyllum, Tussilago farfara, Polygonum aviculare, Urtica dioica* and *Frangula alnus*.



**Fig.1.** Total volumes of raw material of medicinal and aromatic plants produced in natural habitats, cultivated, imported and exported in 1998-2001 in Lithuania.

The increased MAP trade has been greatly influenced by the liberalization of the exportimport activity. According to import-export data Lithuania can be characterized as a country mainly importing the raw material in contrast to other eastern and central European countries (Bernáth 1999) (Fig. 2). The average annual volume of imported MAP raw material is about 65% of all material used in the pharmaceutical industry. Exports make up a small part of the trade and are mainly directed to the countries of the former Soviet Union.

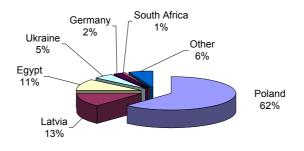


Fig. 2. Structure of MAP imports in Lithuania (1996-2001).

Cultivation is one of the solutions to the problem of over-exploitation of wild species. During recent years an ever-increasing number of the rural population became involved in medicinal plant cultivation. The cultivated production covers only 4-6% of the demand for MAP raw material. The main plants under more intensive cultivation are caraway, valerian, marigold, chamomile, peppermint, and lemon thyme.

# • Legislation

The harvest and trade of MAPs are regulated by the *Law on Protected Areas* (1993, 2001), *Law on Endangered Wildlife* (1996), *Law on Wild Vegetation* (1999) and *Law on Plant Genetic Resources Conservation* (2001). Recently, a draft law on the ratification of the *Convention on International Trade in Endangered Species of Wild Fauna and Flora* was prepared. The Ministry of Environment regulates the gathering of wild MAPs and revises the list of species whose collecting is prohibited on the basis of research carried out by specialists from the Institute of Botany. The State Register (2000) of the *Law on Wild Vegetation* lists MAP species for which gathering from the wild indicated existing or potential conservation problems and whose collecting is therefore limited. Some medicinal plants are included in the National Red Book and are subjected to national legislation (Box 1).

Box 1. List of MAP species regulated by law in Lithuania								
Threatened MAP species whose collecting from the wild is regulated by law	MAP species included in the National Red Book							
Acorus calamus Arctostaphylos uva-ursi Angelica archangelica Centhaurium erythraea Centhaurium pulchellum Cetraria islandica Chimophila umbellata Digitalis grandiflora Gentiana cruciata Hierochloe australis Hierochloe odorata Helichrysum arenarium Lycopodium clavatum Origanum vulgare Potentilla erecta Poleminium caeruleum Primula veris Plantago arenaria Sanguisorba officinalis Viscum album Viola tricolor	Arnica mntana Allium angulosum Allium vineale Allium scorodoprasum Allium ursinum Arctium nemorosum Gentiana cruciata Hedera helix Hypericum montanum Hypericum hirsutum Mentha longifolia Polemonium coeruleum Pulmonaria angustifolia Salvia pratensis							

# • Conservation methods

Different methods are used to avoid potential danger and existing threats to MAP species, i.e. *in situ* and *ex situ* conservation. The biological peculiarities of species and their sources of raw material determine the conservation method. MAP species have been divided into three groups according to the source of raw material: sufficient, limited and insufficient (Table 1):

- 1. For species with sufficient sources of raw material, the *Law on Wild Vegetation* regulates the exploitation of common species.
- 2. Widespread species characterized by a large phenotypic diversity but with low sources of raw material can be or are cultivated. Wild populations of these species are not endangered in their natural habitats; however the sampling of their diversity has been initiated to ensure the conservation of their germplasm and further use in breeding.
- 3. Species with low sources of raw material and narrow ecological adaptation, which are difficult to introduce into cultivation, are in the most critical situation. This group of species includes rare and endangered plants. The main factor causing the decrease in populations of these species is the changing environmental conditions.

Sources of raw material	Species
1. Sufficient	Achillea millefolium, Artemisia vulgare, Artemisia absinthium, Calluna vulgaris, Crataegus sp., Epilobium angustifolium, Equisetum arvense, Filipendula ulmaria, Frangula alnus, Fragaria vesca, Glechoma hederacea, Hypericum perforatum, Humulus lupulus, Ledum palustre, Menyanthes trifoliata, Pulmonaria officinalis, Rubus idaeus, Tilia cordata, Tussilago farfara, Taraxacum officinale, Urtica dioica, Vaccinium vitis-idaea, Vaccinium myrtillus
2. Limited	Arctostaphylos uva-ursi, Arctium Iapa, Arctium tomentosum, Agrimonia eupatoria, Angelica archangelica, Bidens tripartite, Chamomilla recutita, Chelidonium majus, Cichorium intybus, Convallaria majalis, Helichrysum arenarium, Inula helenium, Leonurus cardiaca, Malva sylvestris, Oenothera biennis, Origanum vulgare, Plantago arenaria, Primula veris, Plantago major, Polygonum bistorta, Potentlla erecta, Sambucus nigra, Symphytum officinale, Tanacetum vulgare, Viburnum opulus, Verbascum nigrum, Valeriana officinalis, Viola arvensis, Thymus serpyllum
3. Deficient	Acorus calamus, Arnica montana, Centhaurium erythraea, Cetraria isandica, Drosera anglica, Gentiana cruciata, Gnaphalium uliginosum, Herniaria glabra, Herniaria hirsuta, Lycopodium clavatum, Mentha longifolia, Petasites officinalis, Polygonum aviculare, Polemonium ceruleum, Viola tricolor, Viscum album

**Table 1.** Medicinal and aromatic plants of commercial interest grouped according to the sources of raw material

## *In situ* conservation

This method of conservation is used mainly for those species which are most endangered or for which conservation problems were identified. *In situ* conservation can be implemented using the existing protected areas that contain a broad range of MAP germplasm material. Changes in the distribution and survival of natural populations have been observed in recent years. The large areas of wasteland previously cultivated or owned by the military are currently used for gathering of raw material.

The monitoring of the vitality of populations, coenodiversity changes and regeneration has been carried out on *Allium* L. spp., *Arctostaphylos uva-ursi* L., *Arnica montana* L., *Centhaurium erythraea* Rafn., *Origanum vulgare* L. and *Menyanthes trifoliata* L.

• The distribution area of *Arnica montana* originates in the European mountain province and the northern border of its distribution area crosses the Lithuanian territory. In Lithuania it grows only in the southern and southeastern parts of the country (Fig. 3). It was observed that populations of *Arnica montana* growing in optimum lichen-type pine stands have not decreased and are potential sources for their exploitation (Radušienė *et al.* 1997).

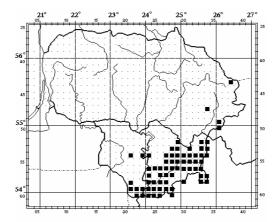


Fig. 3. Distribution of Arnica montana L. indigenous populations in Lithuania.

- The collecting of *Arctostaphylos uva-ursi* raw material increased in former military areas where populations of high vitality have been observed. In other locations the collecting of raw material seriously damages the stands of this plant.
- *Centaurium erythraea* is native to oceanic Europe and the Mediterranean, western Asia and northern Africa, and naturalized in North America. It is one of the traditional panaceas. Wild populations of centaury fluctuate greatly in size and are short-lived. They are greatly endangered by collecting and destruction of natural habitats. The fluctuations are due to the limited competitive ability of the plant and depend highly upon the environment (Radušienė 1995). Several attempts have been made to cultivate centaury, but the results were unsatisfactory.
- It was revealed recently that sources of the widespread species *Menyanthes trifoliata* have decreased significantly of late. The vitality of this plant in most stands is moderate or low. This fact indicates changes in moist habitat conditions that threaten the populations of *Menyanthes trifoliata*.
- Origanum vulgare, in spite of its economic importance, is often referred to as an underutilized taxon, in the sense that its genetic resources and variability have not yet been fully explored (Padulosi 1997). The research on germplasm conservation is very limited outside the Mediterranean region where most resources of oregano are concentrated. The whole genepool of oregano should be conserved to have a representation of the diversity of this species. The populations of oregano in Lithuania are characterized by a limited distribution and low sources of raw material. The majority of populations are concentrated in southeast and east Lithuania (Fig. 4). The initial step of conservation of oregano consisted in identification of growing sites, gathering of wild accessions, their characterization and introduction into the field, further evaluation and multiplication of the selected material.

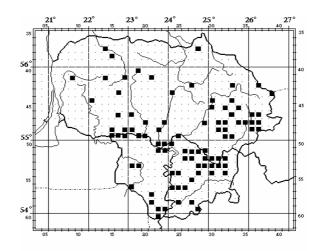


Fig. 4. Distribution of Origanum vulgare L. indigenous populations in Lithuania.

- All native species of *Allium* are subject to germplasm conservation in Europe. There are seven spontaneous species of *Allium* in Lithuania. Four of these, **A.** *angulosum* **L.**, *A. scorodoprasum* **L.**, *A. ursinum* **L. and** *A. vineale* **L**. are included in the National Red Data Book. In Lithuania *A. angulosum* stretches over the northern border of its distribution area. Only two sites of this species have been found in water meadows. *A. scorodoprasum* is under imminent threat. It is found in over 20 localities, mostly situated in protected areas in the western part of Lithuania. Only a few sites of A. vineale are known. The first three species are under imminent threat, while *A. ursinum* has been found in 50 localities all over the country. *A. ursinum* covers large areas (up to 10 ha) as pure stands in broadleaved forests or as isolated plants (Fig. 5).

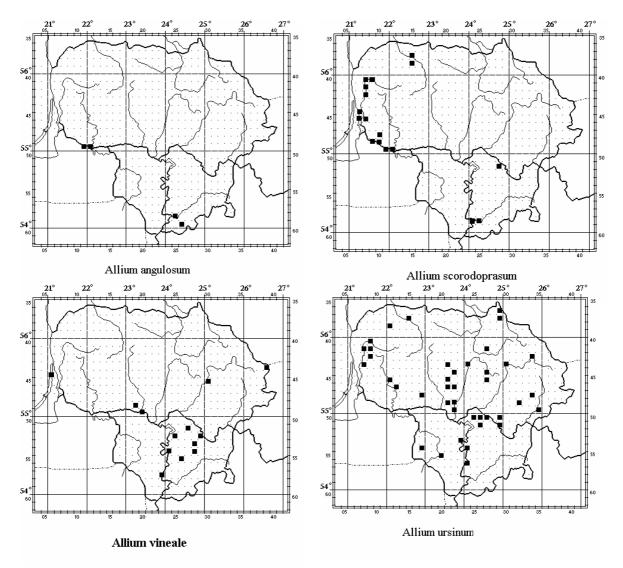


Fig. 5. Distribution of threatened Allium L. species in Lithuania.

## Ex situ conservation

Conservation of MAPs in field collections is carried out at the Institute of Botany, at the Kaunas Botanical Garden of Vytautas Magnus University, and at the University of Agriculture.

Target species for *ex situ* germplasm conservation are the following: *Achillea millefolium* L., *Allium oleraceum* L., *Carum carvi* L., *Helichrysum arenarium* L., *Hypericum perforatum* L., *H. maculatum* Cranz, *Humulus lupulus* L., *Origanum vulgare* L., *Thymus pulegioides* L., *T. serpyllum* L. and *Viola tricolor* L.

- *Helichrysum arenarium* is a perennial herbaceous plant native to Europe and West Asia. It is one of the most frequently used plants in Lithuanian pharmaceutics. As gathering from the wild has threatened the populations of this species and does not satisfy the market demand, there is a need for its conservation and cultivation *ex situ*. *H. arenarium* belongs to the species of rather easy introduction and acceptable conservation in field collections. The field collection holds 10 accessions of this species. The plants of the same population showed a wide range of variation of yield-related characters such as mass of inflorescences, number and colour of flowers and plant height (Radušienė 2002). The high phenotypic variation of *H. arenarium* may allow selection of the most valuable accessions.
- Investigations on *Hypericum perforatum* and *H. maculatum* described the variation of morphological and chemical characters in wild populations and field accessions (Bagdonaitė *et al.* 2000; Radušienė and Bagdonaitė 2001; Radušienė 2002). The expression of morphological diversity in wild populations and field accessions of *Hypericum* is influenced by both environmental and genetic factors, while chemical variability is based mainly on the genetic background. The content of flavonoids and hypericin varies greatly between species, different accessions, and parts of the plant. Significant differences were detected in the mean concentrations of quercetin, hypericin, rutin and hyperoside+isoquercetrin in flowers and leaves of both species. The flavonoid content appeared to be the most constant character in both species. The poorest growth and lowest mean concentrations of secondary metabolites were found in *H. maculatum*.
- The oregano collection was established in the MAP field collection at the Institute of Botany. It holds 15 accessions gathered from indigenous populations and 4 from local cultivation. The results of primary evaluation on *Origanum vulgare* indicated a high heterogeneity within the material studied. The accessions of oregano significantly differed in all measured morphological and yield-related characters (Radušienė *et al.* 2002). The results of essential oil analysis show a rich composition and high variation of its compounds. Furthermore, comparison showed that the values of oil yield obtained from wild populations and field accessions were not significantly different.
- The studied morphological variation of thyme resulted in the identification of 8 varieties of *Thymus pulegiodes* and 4 varieties of *T. serpyllum* in the wild (Ložienė and Vaičiunienė 1999). Introduction of 26 wild populations of thyme in the field demonstrated that the morphological differences were not stable with the change of conditions. Chemical analysis revealed a wide variability in the content and composition of essential oil of thyme. Different populations of *T. serpyllum* and *T. pulegioides* yielded from 0.25-0.11% to 0.78–1.20% of essential oil respectively (in absolute dry matter of the leaves+flowers fraction). A total of 80 constituents were identified in *T. pulegioides* and 75 in *T. serpyllum* (Ložienė *et al.* 2002). The chemical variability among thyme accessions was

characterized by a significant presence of 5 chemotypes in *T. pulegioides* (thymol, carvacrol, geraniol, linalool and  $\alpha$ -terpenyl acetate) and 4 chemotypes in *T. serpyllum* (1,8-cineole, dihydrocarvone, germacrene and (*Z*)- $\beta$ -ocimene). The chemical variability of thyme remained the same in the field and could be predetermined genetically.

- In selecting *Achillea millefolium* accessions we tried to sample a wide range of environmental factors to obtain as many different genotypes as possible. The variation in total essential oil content in *A. millefolium* field accessions was high: 0.08-0.78% of dry mass in inflorescences and 0.05-0.13% in leaves. Wide variation was found in the content of proazulenes among *A. millefolium* populations. Some of them contain no proazulenes while others vary widely in their content of these substances. Proazulene-free and proazulene-containing individuals occurred at the same site. The quantitative variation of proazulenes in natural populations of the *A. millefolium* group and its relationship with abiotic factors and phytosociological releves has been examined.
- Anthropogenic and technological factors have caused a decrease in *Carum carvi* habitats (natural meadows) and a reduction in genetic resources of this species. The field collection of caraway at the University of Agriculture holds 130 accessions, which vary in blossoming time, colour of inflorescence and amount of volatile oil. Two different forms pasture and meadow have been distinguished according to morphological characters (Petraityte *et al.* 2001).

# Conclusion

It seems obvious that many of the indigenous species will continue to be collected from the wild in the future, as their cultivation is often difficult due to their biological peculiarities. Different possibilities for avoiding potential dangers and existing threats to MAP species include legislation and conservation projects. MAP germplasm conservation ought to be carried out jointly with the research and plant breeding sectors. The material appeared to be phenotypically quite variable and therefore needs to be further studied, using more sophisticated methods. The germplasm of evaluated species may be a potential source of genetic variation to allow selecting valuable material for breeding.

## References

- Bagdonaitė, E., B. Zygmunt and J. Radušienė. 2001. Morphological and chemical evaluation of St John's Wort (*Hypericum perforatum* L.) populations in Lithuania. Herba Polonica 4:294-302.
- Bernáth, J. 1999. Biological and economical aspects of utilization and exploitation of wild growing medicinal plants in middle and south Europe. Pp. 31-41 *in* Proceedings of the Second World Congress on Medicinal and Aromatic Plants for Human Welfare (WOCMAP II). Biological resources, sustainable use, conservation and ethnobotany (N. Caffini, J. Bernáth, L. Craker, A. Jatisatienr and G. Giberti, eds). Acta Hort. 500. ISHS, Leuven, The Netherlands.
- Hölzl, J. and E. Ostrowski. 1987. Johanniskraut (*Hypericum perforatum* L.) HPLC–Analyse der wichtigsten Inhaltsstoffe und deren Variabilität in einer Population [St John's Wort (*Hypericum perforatum* L.) – HPLC analysis of essential compounds and their variability within a population] Deutsche Apotheker Zeitung 127:1227-1230.
- Ložienė, K. and J. Vaičiūnienė. 1999. Keturbriaunio čiobrelio (*Thymus pulegioides* L) vidurūšinė įvairovė ir augaviečių charakteristika [Intraspecific diversity of *Thymus pulegioides* L. and characteristics of habitats]. Botanica Lithuanica 5(1):27-40. [in Lithuanian].
- Ložienė, K., R. Venskutonis and J. Vaičiūnienė. 2002. Chemical diversity of essential oil of *Thymus pulegioides* L. and *Thymus serpyllum* L. growing in Lithuania. Biologija 1 (Suppl.):62-64.

- Petraitytė, N., A. Sliesaravičius and A. Dastikaitė. Common caraway (*Carum carvi* L.): accumulation of the genefund and study of the stability of morphobiochemical characteristics. Biologija 4 (Suppl.):69-72.
- Padulosi, S., editor. 1997. Oregano. Promoting the conservation and use of underutilized and neglected crops. 14. Proceedings of the IPGRI International Workshop on Oregano, 8-12 May 1996, CIHEAM, Valenzano (Bari), Italy. Institute of Plant Genetics and Crop Plant Research, Gatersleben/International Plant Genetic Resources Institute, Rome.
- Radušienė, J. 1995. Biological peculiarities and possibilities of introduction of *Centaurium erythraea* Rafn. Biologija 3-4 (Suppl.):55-58.
- Radušienė, J. 2002. Laukinių *Hypericum perforatum* ir *Hypericum maculatum* cenopopuliacijų augalų antriniai metabolitai [Secondary metabolites in wild populations of *Hypericum perforatum* and *Hypericum maculatum*]. Botanica Lithuanica 8(1):43-50. [in Lithuanian].
- Radušienė, J. and E. Bagdonaitė. 2001. Analysis of phenotypic variation in wild cenopopulations of *Hypericum perforatum*. Botanica Lithuanica 7(3):215-226.
- Radušienė, J., B. Karpavičienė and D. Radaitienė. 2002. Primary evaluation of *Origanum vulgare* germplasm in Lithuania. Sodininkystė ir daržininkystė 21(1):21-32.
- Radušienė, J., J. Vaičiunienė and A. Peseckienė. 1997. Estimation of distribution and phytocenologic dependence of useful indigenous plants in Lithuania. Botanica Lithuanica 1 (Suppl.):71-81.
- Weibull, J. 2001. The Nordic-Baltic plant genetic resources project 1998-2000. Biologija 4 (Suppl.):12-14.

## Status of medicinal and aromatic plants in the Republic of Macedonia F.Y.R.

## Gjoshe Stefkov and Svetlana Kulevanova

Institute of Pharmacognosy, Phytochemistry and Pharmaceutical Botany, Faculty of Pharmacy, Skopje, Republic of Macedonia F.Y.R.

The Republic of Macedonia is a small, landlocked Balkan country in southeastern Europe, bordered by Yugoslavia, Bulgaria, Greece and Albania. Largely surrounded by high mountains, much of the country is a plateau more than 1000 m above sea level. The western part of the country, with its alpine climate, and the eastern part, with its continental climate, are divided by the largest river, the Vardar, rising in the north and flowing south to Greece and into the Mediterranean Sea, drawing the influence of a sub-Mediterranean climate deep into the continental territory. This predominantly mountainous country is made up of valleys, gorges, plateaux and highlands. The territory of Macedonia includes:

-	Pastureland	25%
-	Grassland and meadows	2%
-	Arable land, vineyards, orchards	23%
-	Barren land	8%
-	Forest land	37%
-	Lakes	2%
-	Urban or industrial land	3%

Four phytogeographic regions can be distinguished, characterized by their different climates and altitudes and consequently by their different flora:

- sub-Mediterranean region (40% of the territory): Mediterranean plants dominate, growing mainly up to 600 m;
- sub-continental region (37% of the territory): it lies mainly between 600 and 1200 m and is subject to some Mediterranean influence and is thus not completely continental;
- sub-humid region (22% of the territory): between 900 and 1700 m with mainly forest vegetation;
- sub-alpine region (1% of the territory): may be characterized as a real alpine region (above 2200 m).

In spite of its small territory (25 333 km<sup>2</sup>), Macedonia is very rich in plant diversity, having approximately 3500 vascular plant species, and is at the top of the list of countries called "European hotspots". According to data from local and neighbouring countries' folk medicine there are more than 700 plants with medicinal properties, but only about 150 species are used frequently. All these approximations are due to the fact that the inventory of the flora of Macedonia is still not complete; therefore an exhaustive inventory of the medicinal and aromatic plants (MAPs) is not yet available. The Department of Pharmacognosy, Phytochemistry and Pharmaceutical Botany of the Faculty of Pharmacy in Skopje, through its scientific research and educational activities in this field, has gathered a significant amount of data.

For better consideration of the overall situation of MAPs in Macedonia, it has to be mentioned that Macedonia was the last of all the former Yugoslavian republics to acquire its independence, withdrawing from Yugoslavia in 1991. This is not a very long period for establishing relevant legislation. Some laws are still those that were in force in the former Yugoslav legislation, most of them dating from the early 1970s. There is no law for MAPs or specific regulation contained in any other law. The only regulation is found in one half-page

article (art. 42 of the *Law of the Forests*, 1997), classifying MAPs as "other forest products", regulating almost nothing. Therefore Macedonia is missing a fully comprehensive legislation regulating collecting, trade, cultivation, manufacturing, quality control, maintenance, preservation, conservation and evaluation of indigenous and introduced MAPs.

Research studies show that more than 20% of the territory is of special interest regarding natural heritage, but only 6% is protected by the *Law for protection of natural rarities*.

*In situ* conservation of medicinal and aromatic plants, not exactly specified as MAPs, but as part of the whole flora, can be found in the three national parks, with a total area of 108 000ha; they are regulated by the following laws:

- Law for National Park "Pelister" (1948)
- Law for National Park "Mavrovo" (1949)
- Law for National Park "Galichica" (1958)

These laws date from the Yugoslavian regime and are not in accordance with IUCN categories for protected areas but there are initiatives and efforts dedicated to changing this situation.

The Macedonian legislative body has ratified the following international regulations/conventions:

- Convention on Biological Diversity (CBD), Agenda 21 (Rio de Janeiro, 1992) ratified in 1998. So far, a National Coordinator (focal point) has been nominated and a National Committee for Biodiversity has been formed and is functioning;
- Convention on the Conservation of European Wildlife and Natural Habitats (CCEWNH or Bern Convention, 1982) ratified in 1999. A National Coordinator (focal point) operates and a National Committee for the Bern Convention is being formed.
- Convention on International Trade in Endangered Species of Wild Fauna and Flora (CITES) (Washington, 1973) ratified in 2000; a National Coordinator (focal point) has been designated.

As a permanent member of the CBD, Macedonia is liable to prepare a national biological and landscape diversity conservation strategy and an appropriate legislative background. These conventions being ratified, they are considered as laws in Macedonia. Beside these, no strategy has yet been prepared (the first phase, dealing with data evaluation, is currently underway), nor any legislative background.

In the Republic of Macedonia, there is no *ex situ* conservation of medicinal plants, because of the lack of a national strategy in this field. Yet there are facilities at the Institute for Southern Crops in Strumica, which could easily be adapted and used for this purpose.

The most common way of providing herbal raw materials is traditional collecting of medicinal plants from the wild. Organized collecting from natural resources has existed for a long time but the people involved do not always have the necessary skills. The collectors are mainly private individuals, especially villagers in the vicinity of collecting areas. In most cases collecting is done to meet a demand for certain species. Only a few companies in the Republic of Macedonia can be regarded as serious and important in this business. The most important and by far the largest pharmaceutical company which buys aromatic plants in Macedonia, and the only one to have a permanent list of required medicinal plants and eight buying stations throughout Macedonia, is "Alkaloid". In addition, 4-5 smaller companies are involved in business with MAPs, mainly packing tea-bags. From 90 to 95% of the total plant material used in the pharmaceutical industry is of wild origin, 80% being of native origin and 20% imported.

One of the greatest threats for wild medicinal flora is due to the large requirements for certain species from abroad, guided by very small companies with incompetent personnel. Likewise, the presence of *Gentiana* spp., of all Orchidaceae bulbs (which can be used in the production of salep), of *Sideritis scardica, Sideritis syriaca, Arctostaphylos uva-ursi* and others, on the buying list with the most tempting prices, endanger these species. Recently, the Ministry of the Environment has regulated the export of 50 plant species from Macedonia, including many medicinal plants.

Despite the very good climate and soil for cultivation, today in Macedonia the cultivation of medicinal plants on a large scale has been abandoned. Some smaller companies are trying to organize cooperative contracts with individual farmers, supplying them with raw material and seeds with an obligation to buy their herbal material. This kind of cultivation has appeared only recently; it receives no support from the government and the acreage under medicinal plants at the moment can be estimated at approximately 50 ha.

# Status of medicinal and aromatic plants in Malta

## **Everaldo** Attard

Institute of Agriculture, University of Malta, Msida, Malta

## Introduction

Although the Maltese Archipelago has a restricted environment due to its small size, the diversity in biological species is vast. The variation in biodiversity is mainly linked to the connection of the warm North Africa to the cold southern Europe. The bioclimatic conditions of Malta are also found in coastal regions of other Mediterranean countries. In fact, about 66% of the flora of Malta is common to other Mediterranean regions. Common medicinal flora of the Mediterranean region and Malta include conifers (*Pinus halepensis* and *Cupressus sempervirens*), broadleaved trees (*Laurus nobilis, Morus nigra, Tamarix gallica* and *Rhus coriaria*), fruit trees (*Ceratonia siliqua, Ficus carica, Punica granatum, Cercis siliquastrum, Nerium oleander, Citrus aurantium* and *Olea europea*) and others (*Allium sativum, Aloe ferox, Arbutus unedo, Capparis spinosa, Myrtus communis, Opuntia ficus-indica, Origanum vulgare, Papaver somniferum, Phytolacca decandra* and *Pistacia lentiscus*). The other 34% of the flora is adapted to cold European conditions (*Populus alba, Salix* spp. and *Crataegus monogyna*) and subtropical conditions (*Ceratonia siliqua, Ficus carica, Myrtus communis* and *Cynomorium coccineum*).

There are about 1264 vascular plant species, including casual or naturalized aliens. Of these, 458 species possess medicinal value and have been used in traditional medicine for several ailments (Lanfranco 1975, 1993) particularly related to the Mediterranean region. These refer to the nervous system (15%), gastrointestinal (24%), cardiovascular (14%), dermatological (13%) and antimicrobial (4%). Predominating medicinal plant families include Compositae (15%), Labiatae (7%), Leguminosae (6%), Rosaceae (4%), Umbelliferae (4%), Liliaceae (3%), Solanaceae (3%), Cruciferae (3%), Caryophyllaceae (2%), Ranunculaceae (2%) and Papaveraceae (1%). These aromatic and medicinal herbs are found in small patches throughout the country (Haslam *et al.* 1977).

## Medicinal and aromatic plant status

A considerable number of medicinal plants are under threat, mainly not due to overuse but to degradation by human activities including building and agricultural practices. Table 1 shows the status of the threatened population of medicinal plants in relation to the local threatened plant species (Lanfranco 1989).

	•		<b>`</b>		,	
	Extinct	Endangered	Vulnerable	Rare	Indeterminate	Total
Medicinal plants	9	9	5	20	1	44
Total species	109	74	44	137	34	398

 Table 1. Medicinal plants under threat in Malta (adapted from Lanfranco 1989)

## Ex situ conservation

In Malta, few *ex situ* conservation measures are undertaken for medicinal plants. However, the Institute of Agriculture, University of Malta in collaboration with the Micropropagation Centre, Department of Plant Health, has looked into conservation of medicinal plants through micropropagation. Another area of interest for medicinal plants is their yield of secondary metabolites under *in vitro* and *in situ* conditions (Cassar 1998; Attard 2001). In the near future, the threatened species will be considered on an individual basis in order to regenerate their populations. The University Botanic Gardens and the Government's nursery

at Wied Incita have propagated a large variety of plants. In fact threatened medicinal plants are found both at the Botanic Gardens and on the University Campus, and in public gardens or public areas. Amongst these are included plants such as *Ephedra fragilis*, *Paleocyanus crassifolia*, *Rosmarinus officinalis*, *Vitex agnus-castus*, *Quercus ilex*, *Coronilla emerus*, *Viola odorata*, *Aloe vera*, *Pancratium maritimum*, *Salvia triloba*, *Spartium junceum*, *Centranthus ruber*, *Laurus nobilis*, *Ruscus hyphophyllum*, *Tamarix africana* and *Orchis morio*.

# Inventory of MAP natural resources

A Medicinal and Aromatic Plant Database was initiated in 1995 with the emergence of a MAP project at the University of Malta consisting of a multidisciplinary research group. Throughout the years collection of data on the local medicinal flora has led to the creation of another more powerful and user-friendly database at the Institute of Agriculture, University of Malta. This database is multidisciplinary with the main focus on:

- plant nomenclature
- botanical description
- local and foreign ethnobotanic uses
- description of the natural habitat and cultivation requirements
- plant pests and diseases
- local, Mediterranean and worldwide distribution
- plant toxicity to humans and animals
- chemical constituents and pharmacological uses.

To complement this, a photo gallery is being compiled alongside the database.

# Review of the acreage of MAPs under cultivation and use of MAPs by processing industries

In Malta, commercial natural products, found in pharmacies, are mainly obtained from European countries. Due to the lack of space available for agricultural practices, to date no medicinal or aromatic plants are being cultivated for purposes other than for culinary uses. Considering the entry of MAP-related produce into the national marketplace for the year 2001 (Table 2), it can be noted that the local cash crop, the potato tuber, is the most cultivated crop. Besides, the most prominent export for the Maltese Islands is the potato export to the Dutch markets, with a total of 6069 tonnes for the year 2001 (PQS 2002).

The local medicinal and aromatic plant industry is still very young. Attempts have been made to set up an industry but due to marketing reasons, commercial problems outweigh the feasibility of such projects.

**Table 2.** Entry of MAP-related produce for the year 2001 into the national marketplace (Anonymous 2002)

/	
Produce	Weight (kg)
Allium cepa	1319637
Allium sativum	124941
Anethum graveolens	1916
Capparis spinosa	91
<i>Capsicum</i> spp.	36436
Ficus carica	16641
Foeniculum vulgare	838
Morus alba	39
Morus nigra	1725
Ocimum basilicum	4857
Passiflora caerulea	220
Petroselinum crispum	332
Potato tuber	2625209
Thymus vulgaris	85
Other herbs	19308

#### Conclusion

Although the Maltese Islands have a high level of biodiversity, the limited land area lowers the potential for large-scale cultivation of medicinal and aromatic plants. Therefore the main aim, as regards medicinal and aromatic plants, is to sustain and conserve the genetic stock by *in situ* and *ex situ* methods. This includes afforestation projects involving, for example, *Coronilla emerus* and *Spartium junceum*. Also efforts are made in order to promote alternative crops (MAPs) that might be the starting material for processing industries.

#### References

- Anonymous. 2002. Pitkalija Market. Statistics for the year 2001. Department of Agriculture, Ministry of Agriculture and Fisheries, Ta' Qali, Malta.
- Attard, E. 2001. *Ecballium elaterium* (L.) A. Richard in Malta: the *in vitro* growth and quality of the Maltese squirting cucumber, a source of the potential anti-cancer tetracyclic triterpenoid, Cucurbitacin E. PhD Thesis, University of Malta, Malta.
- Cassar, E. 1998. Studies on the micropropagation of the local squill: *Drimia maritima* (L.) stearn. M.Sc. Thesis, University of Malta, Malta.
- Haslam, S.M., P.D. Sell and P.A. Wolseley. 1977. A Flora of the Maltese Islands. Malta University Press, Malta.
- Lanfranco, G. 1975. Duwa u Semm il-Hxejjex Maltin [The medicinal applications of Maltese herbs]. Edizzjoni Klabb Kotba Maltin, Malta.
- Lanfranco, E. 1989. The Flora. Pp. 5-70 *in* Red Data Book for the Maltese Islands (P.J. Schembri and J. Sultana, eds). Department of Information, Malta.
- Lanfranco, G. 1993. Hxejjex medicinali u ohrajn fil-Gzejjer Maltin [Medicinal and other plants of the Maltese islands]. Media Centre Publications, Malta.
- PQS (Plant Quarantine Station). 2002. Statistics for the year 2001. Department of Plant Health, Ministry of Agriculture and Fisheries, Ta' Qali, Malta.

## Medicinal and aromatic plants in the Nordic Countries

## Katarina Wedelsbäck Bladh

Nordic Gene Bank (NGB), Alnarp, Sweden

## MAPs at the Nordic Gene Bank

Within the Nordic countries the production and the collection of herbs and medicinal plants is quite low. During recent years the interest has increased.

In 1985, a working group for spices and medicinal plants was established at the Nordic Gene Bank. Among other working group activities, the group collected information in the area of medicinal and aromatic plants (MAPs). Only a few accessions of material where collected and conserved at the Nordic Gene Bank. Unfortunately, the group was closed down in 1993 due to lack of resources. Before it was closed down, the working group produced a study on Nordic medicinal plants, covering information such as content of chemical substances in the plants, distribution, uses and recommendations for conservation. When the working group was closed down the material and the responsibility were carried over to the working group for vegetables. Table 1 lists the MAP species conserved at the Nordic Gene Bank.

Species		Denmark		Finland		Iceland		Norway		Swe	eden
		ACC	TEM	ACC	TEM	ACC	TEM	ACC	TEM	ACC	TEM
Anthriscus cereifolium	Chervil	2									1
Carum carvi	Caraway	1							3+3		
Angelica archangelica subsp. archangelica	Angelica								1		1
Levisticum officinale	Garden lovage										1
Solanum nigrum	Garden nightshade										1
Petroselinum crispum var. crispum	Parsley	11	7							2	
Anethum graveolens	Dill	4	3							5	
Humulus lupulus	Hops	19		10				31		32	-

**Table 1.** MAP material stored at the Nordic Gene Bank (ACC = accepted; TEM = temporary)

## The SPIMED project

However, during the late 1990s interest in this material increased and in 2000 the working group for vegetables initiated a project called SPIMED (SPIce and MEDicinal plants). It will run for five years (2001-2005) and is supported by the Nordic Gene Bank. The full title of the project is "*Spice and medicinal plants in the Nordic and Baltic countries. Strategies for conservation of genetic resources in minor crops*". Its aim is to develop strategies for conserving cultivated spice and medicinal plants *in situ* or *ex situ* in the Nordic and Baltic countries. The three Baltic countries (Estonia, Latvia and Lithuania) are participating in the project as well as Norway, Denmark, Finland and Sweden; in 2003, the project will expand to include Iceland.

Planned activities in the project are:

- 1. To establish a priority list of species to be included in the project; list existing *in situ* populations of these species;
- 2. Consider if these populations are safe in terms of plant genetic resources conservation;
- 3. Collect threatened species/populations for *ex situ* conservation;
- 4. Develop descriptors for characterization of the species on the priority list;
- 5. Characterize the collected material according to these descriptors;
- 6. Develop systems for documentation of *in situ* conservation;
- 7. Map genetic variation in the species;
- 8. Develop strategies for conservation, *in situ* or *ex situ*.

The project is divided into two parts, one dealing with the establishment of collections and characterization of the material, the other with conservation strategies.

Table 2 shows the species on the A-list, selected according to the results from the different country reports, with priority given to these species.

Species	Estonia	Denmark	Latvia	Finland	Lithuania	Sweden	Norway	Iceland
Acorus calamus				Х				
Arnica sp.				Х		Х		
Helichrysum arenarium	Х				Х	Х		
Hypericum sp.		Х			Х			
Origanum vulgare	Х	Х	Х		Х		Х	
Rhodiola rosea				Х	Х	Х	Х	Х
Thymus sp.		Х	Х		Х			Х
Valeriana officinalis		Х				Х		

Table 2. Species on the A-list and the different countries' selection of priority plants

The purpose of this work is to describe genetic diversity within species with value as spice and medicinal plants in our region, mainly based on morphological characterizations in the collected material.

These species cover differences in:

- 1. geographical distribution (southern/northern, montane/widely distributed)
- 2. Red List status (rare/common)
- 3. origin (indigenous wild/cultivated/subspontaneous)
- 4. use (traditional use/actual commercial production/potential for use)
- 5. purpose (medicinal/spice)
- 6. need for conservation activities

This year [2002] will be dedicated to the establishment of collections. The plants will be collected both as seeds and living plants from different regions and if possible different kinds of habitats.

The delegates from different countries will be responsible for developing descriptor lists for the species. The second part of the project is to investigate which species are threatened and consider needs for action and strategies for conserving such species.

## Status report for Denmark, Norway and Sweden

A short summary of the status reports from Denmark, Norway and Sweden is given below. The results from this year's work (2002) are not yet ready. This part only covers the abovementioned countries.<sup>15</sup>

## • Denmark

During the summer, Denmark has collected *Origanum*, *Hypericum*, *Thymus* and *Valeriana* in order to establish collections.

In Denmark there is a production of freeze-dried herbs and spices for the processing industry, e.g. *Anethum graveolens, Petroselinum crispum* var. *crispum, Thymus* sp., *Ocimum basilicum* and *Satureja montana*. There is also an increased production of small pot-plants as a fresh supply of spices and herbs. The most common are *Petroselinum crispum* var. *crispum, Anethum graveolens, Ocimum basilicum, Thymus* sp., *Origanum vulgare, Melissa officinalis, Artemisia dracunculus, Rosmarinus officinalis* and *Mentha* sp.

<sup>&</sup>lt;sup>15</sup> For Finland, see detailed report by B. Galambosi, following paper.

## • Norway

A collection of *Origanum vulgare* has been started at the Norwegian Crop Research Institute. Norway will also work further on the recently established *Rhodiola* collection, which consists of 90 clones. In 2000 material from *Chrysanthemum vulgare* from 40 different places in Norway was collected as well as 10 clones of *Mentha* x *piperita*.

# • Sweden

The production of medicinal and aromatic plants is quite small in Sweden but it has increased during recent years.

In 2000, the production of herbs grown in the field covered an area of 236 ha (154 ha of *Anethum graveolens*, 43 ha of *Petroselinum crispum*, 18 ha of *Amoracia rusticana* and 21 ha of different other kinds of herbs) (Anonymous 2000).

The greenhouse production of herbs more than doubled between 1999 and 2000, from 11 000 plants to 26 200 (Anonymous 2001).

Within the SPIMED project, material from the following species was collected during the summer: *Arnica* sp., *Helichrysum arenarium*, *Rhodiola rosea* and *Valeriana officinalis*.

## References

- Anonymous. 2000. Trädgårdsräkningen 2000. Uppgifter avseende 1999 [The 2000 Horticultural Census concerning 1999]. JO 36 SM 0001. Jordbruksverket [Swedish Board of Agriculture], Jönköping/Statistiska centralbyrån Statistics Sweden, Örebro.
- Anonymous. 2001. Statistikenheten 2001. Trädgårdsundersökningen 2000 års produktion [Statistics 2001. Horticultural production in 2000]. Jordbruksverket [Swedish Board of Agriculture], Jönköping, Sweden.

# Medicinal and aromatic plants in Finland

## Bertalan Galambosi

Agrifood Research Finland, Environmental Research, Ecological Production, Karila, Mikkeli, Finland

Despite the severity of the environmental conditions in Finland, more than 100 medicinal and culinary herbs grow wild over the entire country during the relatively short but intensive photoassimilation period (Hälvä 1988). Knowledge of the utilization of these plants varies with the species and part of the country. Quite a limited variety of natural, wild-growing herb plants have been used since the early days of Finland.

Historically, collecting and cultivation of herbs have been occasionally promoted and many new species have been introduced in Finland. During the last 15 years intensive research and education programmes have been carried out to promote the production of herbs as alternative crops (Galambosi 2000). At the same time, attention has been focused on the protective management of those threatened plant species that have some practical value as medicinal plants.

## Legal protection of medicinal and aromatic plants (MAPs)

According to the present Finnish law, the following plant species have been assigned endangered or protected status in Finland (Table 1). The practical and commercial importance of these species as medicinal plants is variable.

Category	Species		
Critically endangered plants (CR)	Pimpinella major, Rosa canina		
Endangered species (EN)	Agrimonia pilosa, Arctium nemorosum		
Vulnarable (VIII)	Arnica angustifolia, Asarum europaeum, Carlina vulgaris,		
Vulnerable (VU)	Crataegus monogyna, Galium verum, Ononis arvensis		
	Allium ursinum, Anchusa officinalis, Cinna latifolia, Galium odoratum,		
Near-threatened (NT)	Dryopteris fragrans, Drosera intermedia,		
	Allium schoenoprasum var. sibiricum		
Regionally threatened species			
<ul> <li>regionally threatened</li> </ul>	Agrimonia eupatoria, Arctium lappa, Convallaria majalis		
<ul> <li>regionally protected</li> </ul>	Angelica archangelica subsp. archangelica		
Restricted collecting	Daphne mezereum, Hepatica nobilis, Hippophae rhamnoides,		
riesulcied collectify	Juniperus communis, Primula veris		

Table 1. Endangered and protected plant species in Finland

## Inventory of MAP natural resources at national level

Medicinal plants have not been inventoried officially in Finland. According to personal communications from different experts (P. Alanko, University of Helsinki, 2001; A. Alanen, Finnish Environmental Centre, Helsinki, 2002) more attention should be paid to the following species, because their populations are decreasing in Finland: *Acorus calamus, Antennaria dioica, Artemisia abrotanum, Hierochloa odorata* subsp. *odorata, H. odorata* subsp. *baltica, Pimpinella saxifraga, Isatis tinctoria, Leonorus cardiaca* subsp. *cardiaca, L. cardiaca* subsp. *villosa.* 

## Ex situ conservation

In Finland there is no special *ex situ* conservation for medicinal herbs. During 1990-1994 the Nordic Gene Bank set up a specialist group to check the situation of MAPs in the Scandinavian countries. The group collected basic information about the most important medicinal plants used in the Nordic countries and the results have been published (Wahlin and Blixt 1994). No official activity was proposed for the protection and inventory of MAPs

at that time, but presently a project named SPIMED (SPIce and MEDicinal plants) has been started aiming to analyze more accurately the threatened status of MAPs in the Baltic and Scandinavian countries (Asdal 2001).

# Herb gardens and herb collections in Finland

Historically herb gardens have had an important role in supplying medicinal plants and medical raw materials to pharmacies and doctors (Peldan 1967). Presently the function of herb gardens has changed: they are a tool for education and research, or serve for touristic purposes and special collections. These gardens may provide good possibilities for the maintenance and conservation of threatened or endangered medicinal plant species (Väre and Siuruainen 1994). At the moment the following herb collections exist in Finland:

•	Botanical gardens	
-	Botanical garden, University of Turku	20100 Turku
-	Botanical garden, University of Helsinki	00014 Helsinki
-	Botanical garden, University of Oulu	90570 Oulu
٠	Agricultural schools and private farms	
-	Herb Garden of Lönnrot	09220 Sammatti
-	Kenkävero, Herb Garden	50600 Mikkeli
-	Tertin Kartano, Herb Garden	50600 Mikkeli
-	Lehtiniemen Kartano, Herb Garden	57600 Savonlinna
-	Luonnon Aromit, Herb farm	88670 Sotkamo
-	Rohto-ja yrttipuisto, Herb Collection and Garden	42100 Jämsä
-	Frantsila Herb Garden, Herb Collection and Garden	39100 Hämeenkyrö
-	Wetersin puutarha, Herb Farm, Collection	25700 Kemiö, Kila
-	Tuorlan koulutila, Herb Garden	1500 Piikkiö
-	Pukkilan kartano, Historical Herb Garden	21500 Piikkiö
٠	Research institutes	
-	Agrifood Research Centre, Ecological production	50600 Mikkeli

# Collection of wildflower medicinal plants

In Finland there are about 50 wildflower medicinal plants of commercial importance (Hälvä 1988). Accurate data on the quantities of collected wildflower medicinal plants is quite difficult to obtain. Many of these plants are collected for personal consumption by thousands of families. Numerous small local herb farms produce dry tea mixtures or other products. Finally, some producers of health food products are using larger quantities for further processing/extraction.

According to a recent review, only a few firms deal with commercial collection and processing of these raw materials. On the basis of a telephone interview and personal discussions, the quantity of dry wildflower medicinal plants can be estimated at about 4000-5000 kg/year (Galambosi 1996).

The most important wild medicinal plants are stinging nettle (*Urtica dioica*) and birch leaves (*Folium betulae*) with 1000-5000 kg collected each year. The quantity of dry plant material of *Calluna vulgaris, Juniperus* berries and *Achillea millefolium* flowers varies from 500 to 1000 kg/year, while 100-500 kg of dried raw material of *Solidago, Filipendula, Taraxacum, Epilobium* and *Vaccinium myrtillus* leaves are collected each year. About 15 other species are collected (less than 100 kg/year per species).

In addition to these species, there is a special product collected by the Oulu District of the Finnish 4H Association. During the last 10 years, 500-2200 kg of fresh sundew (*Drosera rotundifolia*) was collected from peatlands and marketed mainly to Switzerland, and partly domestically.

#### **Cultivated herbs**

During the last 15 years, interest in and cultivation of herbs has increased significantly. The acreage of herbs in 1985 was 100 ha and in 2001 it reached 3600 ha. At present about 30 different herbs and medicinal plants are cultivated in Finland to various extents.

The most important herb is biannual caraway (*Carum carvi*), since its cultivation can be easily mechanized. The area grown in 1994 was 1560 ha. In 2001 it had reached 3600 ha, spread over about 350 farms.

The second important spice seed is mustard (*Sinapis alba*). At its largest, in 1991, the growing area was about 400 ha, but due to price and quality problems its cultivation has now nearly ceased. Presently the area of mustard is barely 50 ha.

The third important herb is the popular leaf dill (*Anethum graveolens*). In 1999 it was cultivated on 162 ha (323 farms) outdoors and on 8.2 ha indoors. Nearly all dill is used in fresh form for direct sale or in the processed food industry. Only a few tonnes are dried in Finland.

Parsley (*Petroselinum hortense*) is the fourth important herb. It is cultivated outdoors and indoors on a total of 20-28 ha, mainly for fresh consumption.

During the last 4-5 years, the cultivation of garlic (*Allium sativum*) has increased to 24 ha. Production is widely distributed and is carried out on small-scale plots. Nearly 170 farms are engaged in garlic cultivation.

About 10 different herbs, including some medicinal plants (e.g. *Coriander, Angelica, Oreganum, Mentha* sp., *Echinacea purpurea, Urtica* and *Artemisia dracunculus*), are cultivated on an area of between 1 and 5 ha/each. These plants are produced for further processing, for the health food industry or for the growers' own products. The harvested raw materials are dried, frozen or extracted.

About 20 different herb and medicinal plant species (*Hypericum*, *Hyssopus*, *Matricaria*, *Agastache*, *Calendula*, etc.) are cultivated on less than 0.5 ha/species.

#### Use of medicinal plants by processing industries

Due to the small quantities and lack of information, only limited data are available about the industrial use of herbs and medicinal plants. The data presented here were obtained through personal contacts.

Nearly the whole caraway yield is exported from the country. Only 100-120 t of seeds are used as a spice by the domestic food industry companies yearly.

The domestic food industry uses dill mainly in fresh forms (leaf, flowering shoot) and only a few farms produce dried dill leaf packed for retail marketing (ca. 5 ha). Experimental distillation of caraway seed oil and dill plant oil has been carried out for industrial use.

Some mint species (*Mentha* x *piperita*, *M*. x *dalmatica*) are cultivated, mainly for dry leaf production and some experiments have been started for distillation of mint oils, mainly for aromatization of local herb products.

Fresh leaf production of stinging nettle has been started from both collecting in the wild and field cultivation for the production of special frozen food products.

The wild-collected sundew (*Drosera rotundifolia*) is exported in fresh form for the use of medicinal industry, mainly to Switzerland, but it is also used to some extent in Finland.

Bearberry leaves (*Arctostaphylos uva-ursi*) are collected from the wild for further industrial processing and the extract is used in the perfume industry abroad and in Finland.

Cultivation of several medicinal plants has been started by the requirements of the domestic medical industry. Alcoholic extracts, tablets and other special products are produced from *Echinacea purpurea*, *Solidago virgaurea*, *Rhodiola rosea*, *Plantago lanceolata*, etc. The quantities of these plants together are variable (ca. 15-30 t/year).

#### Experiences in sustainable use of MAPs

## Organic production

Organic production is expanding continuously in Finland. In 1998 the total organic area controlled by the local authorities was 126 000 ha. Organic herb production is increasing, but is still very small: the organic and converting area was 71 ha in 1995, 121 ha in 1997 and 228 ha in 2001.

Since the health drug stores require organically grown raw materials, all medicinal plants are grown organically. Finnish consumers prefer herbicide-free products, therefore the local producers grow herbs using organic cultivation methods. Since weed control is not mechanized in organic cultivation, the production units and quantities produced remain small.

The areas of organically grown mustard, caraway and coriander are between 3-12 ha, dill and mint about 5 ha, and those of nearly 20 other herbs about 0.5-3 ha.

#### • Sustainable collecting of herbs

In the guide for wild herb collecting (Mäkinen *et al.* 1994) general instructions are given for sustainable collecting methods. These instructions were given in more detail in some cases, e.g. *Drosera rotundifolia*, which is collected in quite large quantities regularly.

During 1993-1999 the effect of regular collecting on the regeneration of natural populations of *Drosera rotundifolia* were studied (Galambosi *et al.* 2000). The results showed that after two years of collecting, the density of the plant populations and the available fresh yields had decreased by 50%. On the basis of these results, a new environmentally sustainable collecting method was developed and applied by the collectors.

As shown by the results of the experiment, sundew populations seem to regenerate by seed. Therefore the Finnish 4H Association immediately elaborated a new, environmentally sustainable collecting programme for young collectors to minimize the harmful effects of collecting and ensure safe regeneration of natural populations. According to the new guidelines, the collector must leave 5-10 flowering plants per square metre on the peatland. In theory, this leaves about 400-900 seeds/m<sup>2</sup>. Additionally, sundew may be collected only once in the summer from each site. According to our results, 35% of the whole population flowered after the first collecting. Following the new guidelines, also later-flowering plants can produce seeds safely, disperse them and ensure the natural regeneration of sundew populations. These instructions are emphasized in collectors' training programmes.

#### Production-oriented dynamic preservation of threatened medicinal plants

According to a recent study of the commercial importance and threatened status of medicinal plants in Europe, about 150 species were reported to be threatened in at least one European country as a result of over-collecting from the wild (Lange 1998). Some of the threatened medicinal plants are cold-tolerant or belong to the original Finnish flora.

A series of 3-year cultivation experiments were carried out in Finland to study the suitability of several cold-tolerant medicinal plants for cultivation and possible raw material production (Bernáth 1988). Reasonable yields were obtained in southern Finland from the following species in organic conditions: *Achillea ptarmica, Acorus calamus, Alchemilla alpina, A. xanthochlora, Arnica montana, Gentiana lutea, Herniaria glabra, Leontopodium alpinum, Primula veris* and *Rhodiola rosea*. After 3-year growing observations, *Antennaria dioica, Asarum* 

*europaeum, Allium ursinum* and *Menyanthes trifoliata* showed a slow growth rate and insufficient yield level.

By producing raw material from controlled farming systems, we hope to decrease the economic pressure imposed on some threatened plant species and we also wish to provide additional income to the growers specialized in herb production. The results of plot experiments have to be checked in semi-large scale experimental conditions before educating the growers for production of these new medicinal plants.

#### **References and additional literature**

- Asdal, A. 2001. Spice and medicinal plants in the Nordic and Baltic countries. Strategies for conservation of genetic resources. Nordic Gene Bank Project 2001-2005. Nordic Gene Bank, Alnarp, Sweden (see also www.ngb.se/Organization/news/spimed.php)
- Bernáth, J. 1988. Problems and results in preservation and exploitation of medicinal and aromatic plants. Herba Hungarica 27(2-3):17-29.
- Galambosi, B. 1993. Consideration and experiences regarding the cultivation of medicinal wildflowers in Finland. Aquilo Ser. Bot. 31:161-166.
- Galambosi, B. 1996. Production of aromatic and medicinal plants in Finland. Pp. 155-187 *in* Towards a model of technical and economic optimisation of specialist minor crops (N. Verlet and G. Leclercq, eds). Concerted Action AIR3-CT-94-2076. Final report II. Economic data base. Commission Européenne, Direction générale de l'Agriculture D.G. VI.
- Galambosi, B. 2000. Research and herb production in Finland 1984-2000. Drogenreport 13(24):57-62.
- Galambosi, B., N. Takkunen and M. Repcak. 2000. The effect of regular collection of *Drosera rotundifolia* in natural peatlands in Finland: plant density, yield and regeneration. Suo 51(2):37-46.
- Hälvä, S. 1988. Culinary herbs and spices of Finland. Pp. 1-23 *in* Herbs, spices and medicinal plants: recent advances in botany, horticulture, and pharmacology. Vol. 3 (L.E. Craker and J.E. Simon, eds). Oryx Press, Phoenix, Arizona.
- Lange, D. 1998. Europe's medicinal and aromatic plants; their use, trade and conservation. Traffic International, Cambridge, United Kingdom. 77pp.
- Mäkinen, Y., P. Hakala, J. Vauras and R. Vauras. 1996. Kauppayrtit [Wild herbs]. Edita, Helsinki. 64pp.
- Peldan, K. 1967. Suomen farmasian historia. [History of Finnish pharmacy]. Suomen Farmaseuttinen Yhdistys, Helsinki. 758pp.
- Väre, F. and M. Siuruainen. 1994. Threatened plants and botanical gardens a field of possibilities. Aquilo Ser. Bot. 33:173-178.
- Wahlin, B. and S. Blixt, editors. 1994. Nordiska Medicinalvaxter. Nordiska Genbanken Skrifter nr 24 [Nordic Gene Bank – Publication no. 24]. Alnarp, Sweden. 100pp.

#### Web site

Finnish Ministry of Environment: http://www.environment.fi

#### The status of medicinal and aromatic plants in Poland

#### Zenon Weglarz and Anna Geszprych

Department of Vegetable and Medicinal Plants, Warsaw Agricultural University (SGGW), Poland

#### Introduction

Poland is an important producer of medicinal and aromatic plant (MAP) raw materials. About 200 MAP species are collected in larger or smaller amounts from natural sites, including 80 for commercial purposes. About 60 species are cultivated. The average annual harvest of raw materials from natural sites is estimated at 8000-10 000 t and more than half is exported. About 20 000 t of MAP raw materials originate from cultivation (Jambor 1999).

Over 10 000 people in Poland are directly or indirectly involved in herb collecting, cultivation, processing and trading.

The distribution of medicinal plants grown wild in Poland is irregular. Most of them, taking into consideration both the number of species and the area of natural sites, occur in the east of Poland. It is a special region representing the transitional area between continental and Atlantic climates. It is one of the ecologically cleanest parts of Poland, without heavy industry, large urban agglomerations or large agricultural farms.

Wild-growing MAP species are endangered by two main factors: the first, not specific to MAPs, is connected with irreversible abiotic changes of the environment (e.g. lowering of ground water level, pollution of the environment and eutrophication of natural water reservoirs); the second is specific to MAPs, i.e. uncontrolled and excessive harvesting.

#### Legal protection of MAPs

The legal protection of MAPs in Poland is based both on:

- international conventions ratified by Poland in 1995: Convention on the Conservation of European Wildlife and Natural Habitats, Bern Convention 1982; Convention on Biological Diversity, Rio de Janeiro 1992; and
- national regulations: Preservation of Nature Act (16.10.1991); Decree of the Minister of Environment Protection, Natural Resources and Forestry on the protection of plant species (06.04.1995); Decree of The Minister of Environment Protection, Natural Resources and Forestry in consultation with the Minister of Health and Social Welfare and the Minister of Agriculture and Food Management, concerning the rules of harvesting of wild-growing medicinal plants or those important for pharmaceutical industry, as well as the management of the plantations of those plants (in preparation); and the Polish Red Book of Plants.

The official control organizations involved in the preservation of MAPs in Poland are the National Conservatory of Nature (attached to the Ministry of Environment), Provincial Conservatories of Nature, and Nature Preservation League (inspectors). Other institutions are also interested in this issue such as the Ministry of Agriculture and Rural Development, the Scientific Council for the Conservation of Plant Genetic Resources affiliated to the above Ministry, universities and research institutes.

According to the law, 111 species of Polish flora are strictly protected, including 20 species of herbaceous medicinal plants (*Lycopodium* sp., *Gypsophila paniculata, Cimicifuga europaea, Aconitum* sp., *Adonis vernalis, Nymphaea alba, Nuphar luteum, Drosera* sp., *Archangelica officinalis, Polemonium coeruleum, Echium rubrum, Atropa belladonna, Digitalis purpurea, Gentiana* sp., *Arnica montana, Veratrum* sp., *Colchicum autumnale, Leucoium vernum, Galanthus nivalis* and *Hierochloe odorata*).

Sixteen other MAP species are partly protected (*Cetraria islandica, Ribes nigrum, Ononis spinosa, Frangula alnus, Ledum palustre, Arctostaphylos uva-ursi, Viburnum opulus, Polypodium vulgare, Asarum europaeum, Primula elatior* and *P. officinalis, Asperula odorata, Centaurium umbellatum, Gentiana asclepiadea, Helichrysum arenarium, Convallaria maialis, and Hierochloe australis*). Their harvesting is possible in specified amounts and time limits, with the permission of the Provincial Conservatories of Nature.

#### Wild-growing MAPs in Poland

There is no detailed documentation so far concerning the distribution of wild-growing MAP species in Poland. The investigations on natural habitats have been made only for some species (e.g. *Achillea* sp., *Centaurium umbellatum*, *Hypericum* sp., *Euphrasia* sp., *Adonis vernalis*, *Atropa belladonna*, *Arctostaphylos uva-ursi*) and for chosen areas. More thorough studies are currently underway in the Research Institute of Medicinal Plants in Poznań and in the Department of Vegetable and Medicinal Plants, Warsaw Agricultural University (SGGW) (Table 1). They concern geographic location, number of sites, population size, morphological, developmental and chemical traits. For chosen species molecular research is also carried out.

Species	No. of <i>in situ</i> sites studied	Frequency of population size (no. of sites x most frequent population size*)	No. of accessions transferred to the Polish Gene Bank	
Under strict or partial protection				
Adonis vernalis	29	2 x b, 10 x c, 14 x d, 3 x e	26	
Archangelica officinalis	1	1 x c	6	
Arctostaphylos uva-ursi	26	4 x a, 8 x b, 10 x c, 3 x d, 1 x e	12	
Arnica montana	15	7 x b, 6 x c, 2 x d	21	
Asarum europaeum	21	2 x b, 8 x c, 9 x d, 2 x e	13	
Centaurium umbellatum	13	1 x a, 4 x b, 7 x c, 1 x d	15	
Colchicum autumnale	23	2 x a, 1 x b, 6 x c, 11 x d, 3 x e	19	
Convallaria majalis	26	1 x b, 6 x c, 11 x d, 8 x e	13	
Hierochloe australis	3	1 x a, 2 x b	3	
Others				
Hypericum maculatum	4	3 x b, 1 x c	2	
Hypericum perforatum	51	6 x a, 19 x b, 11 x c, 9 x d, 6 x e	20	
Thymus pulegioides	2	1 x a, 1 x b		
Thymus serpyllum	20	8 x a, 10 x b, 2 x c	9	

Table 1. MAP species studied in .	situ
-----------------------------------	------

\* Population size:

a = one to several individuals

b = a dozen or so individuals

c = dozens of individuals

d = hundreds of individuals

e = thousands of individuals

Figures 1-4 illustrate the chemical variability within two investigated species (Osińska and Węglarz 2000; Osińska *et al.* 2002).

In the last few years more than 100 samples of seeds of investigated accessions were transferred to the Polish Gene Bank in Radzików.

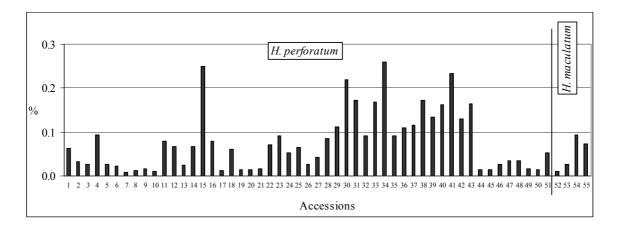


Fig. 1. Hypericin content in the herb of Hypericum sp. accessions studied in situ.

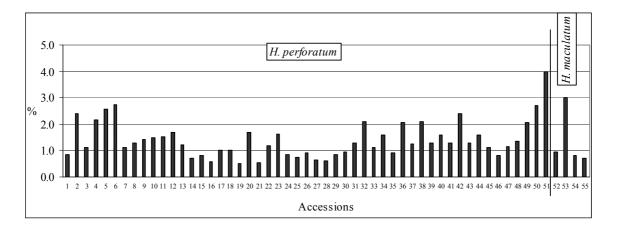


Fig. 2. Flavonoid content in the herb of Hypericum sp. accessions studied in situ.

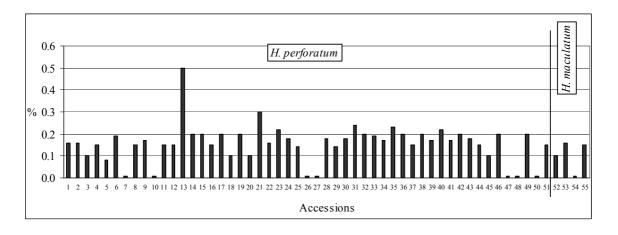


Fig. 3. Essential oil content in the herb of Hypericum sp. accessions studied in situ.

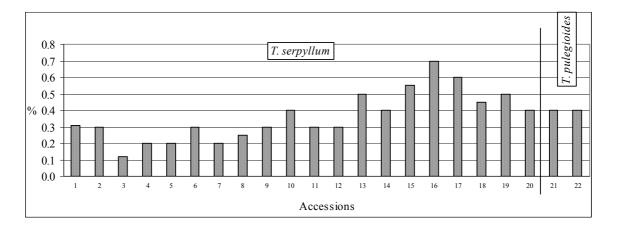


Fig. 4. Essential oil content in the herb of Thymus sp. accessions studied in situ.

# *Ex situ* MAP collections

## • Botanical gardens

Collections of both wild and cultivated MAP species are maintained in botanical gardens. Six of the numerous botanical gardens in Poland maintain large MAP collections and offer the seeds of those plants according to the *Index Seminum*. These are mainly the seeds of plants cultivated in those gardens (1765 accessions from 110 families). However some botanical gardens (e.g. Botanical Garden of Medicinal Plants, University of Medicine, Wrocław) also possess seeds of wild medicinal plants collected from natural sites (208 accessions) (Table 2).

# • Warsaw Agricultural University

The Department of Vegetable and Medicinal Plants, Warsaw Agricultural University also maintains *ex situ* collections of some MAP species (Table 3). The collected accessions differ both in quantitative and qualitative traits, e.g. content and composition of biologically active compounds (Osińska 2000; Węglarz *et al.* 2002) (Tables 3 and 4).

Family	Botanical garden (*)					
	Α	В	С	D E F		
Acanthaceae		6	2			
Aceraceae	3	2			2	
Agavaceae		4				
Alliaceae	9	2			16	3
Amaranthaceae	6	1+2	4		1	5
Amarylidaceae	2	1		1	2	
Anacardiaceae		1	1			1
Apiaceae	27	13+3	13+1	14	13	8+2
Apocynaceae	1	2	5	1		
Aquifoliaceae		1				
Araceae		1		1	1	
Araliaceae	1	1			1	
Aristolochiaceae	2			1	1	
Asclepiadaceae	5		3		1	1
Asparagaceae		2+2				
Asphodelaceae		3				
Asteraceae	78	40+40	102+3	30	37	27+3
Balsaminaceae		0+2				
Berberidaceae	5	1+1	2		3	
Bignoniaceae			1			
Betulaceae	1	0+2				
Boraginaceae	10	4+2	4	3	6	4
Brassicaceae	23	13+6	3	5	7	3
Bromeliaceae		1			1	
Buxaceae				1		
Campanulaceae	4	5+2	1		3	1
Cannabaceae	2			1	1	
Capparaceae		1				1
Caprifoliaceae	9	2+8	2+1		2	
Caryophyllaceae	23	13+2	6	4	15	5+1
Celastraceae	1	2+1	1		1	
Chenopodiaceae	6	4+1		2	3	
Cistaceae		4				
Clusiaceae	3	2+2	2	1	2	1+1
Convolvulaceae	3	0+1				
Cornaceae	1	1+1			1	
Crassulaceae	4	0+1	2	1	1	3
Cucurbitaceae	1	1+1		1		1
Cupressaceae		1	1		1	
Cuscutaceae	1					
Cyperaceae	2	5				
Dioscoreaceae		1			3	
Dipsacaceae	1	8+3	1			
Equisetaceae	1			1		
Ericaceae		0+1		2	2	
Euphorbiaceae	1	2+1	2	1	2	
Fabaceae	26	15+23	12	16		16+4
Fagaceae		0+2			10	
Gentianaceae	4		1		2	
Geraniaceae	6	1+2				
Globulariaceae		1				
Grossulariaceae		1				
Hemerocallidaceae		1				
Hippocastanaceae	2	0+1			1	
Hydrophyllaceae		1				
Iridaceae	7	2			1	
Juglandacae	2					
Lamiaceae	52	43+8	34	32	23	23+1
Liliaceae	11	2	9	10	12	2011
Linaceae	2	2	1	1	1	7
	1	1	1		1	1
l obeliaceae	1	I				
			1		1	
Loganiaceae		012	1		1	
Lobeliaceae Loganiaceae Loranthaceae Lythraceae	1	0+2	1 2		1	

**Table 2.** MAP seed collections in Polish botanical gardens (number of accessions from the garden + from *in situ*)

**Table 2 (cont.).** MAP seed collections in Polish botanical gardens (number of accessions from the garden + from *in situ*)

	Botanical garden (*)						
	Α	В	С	D	E	F	
M		0.0					
Moraceae	1	2+2	1				
Myrtaceae		1					
Nyctaginaceae		1			<u> </u>		
Oenotheraceae	2	0+4	5	1	3	3+1	
Oleaceae	1	0+1	1		1		
Osmundaceae		0+1					
Oxalidaceae	•	•		1	•		
Papaveraceae	9	6	1	5	6	12	
Passifloraceae		2					
Phytolaccaceae	1	2	3		1		
Pinaceae	4	0+1	1		2		
Plantaginaceae	5	2+3	3	3	2	2+1	
Plumbaginaceae	2	2+3	1		1		
Poaceae	12	4+9	5	3	10	7	
Polemoniaceae	1	3	1		1	1	
Polygonaceae	14	3+5		5	12	2	
Polypodiaceae	2						
Portulaccaceae			1				
Primulaceae	4	2		4	2	1	
Ranunculaceae	34	16+1	6	8	6	5	
Resedaceae	3						
Rhamnaceae	2	1+1			2		
Rosaceae	20	20+17	9	5	12	5+3	
Rubiaceae	3	1		1			
Rutaceae	3	4	3	2	2	2	
Sapindaceae		1	2		1		
Saxifragaceae	2	2+1	1	2	1	1	
Schisandraceae		1					
Scrophulariaceae	8	9+2	10	5	6	4+1	
Simarubaceae			1		1		
Solanaceae	8	6+2	8	4	7	3+1	
Staphyleaceae		1					
Taxaceae	1	1+1			1		
Thymelaeaceae		4					
Tiliaceae	1		0+1		2		
Tropaeolaceae	1	1	1	1			
Ulmaceae		1					
Urticaceae	2	2+2		1	3		
Valerianaceae	4	1	3	1	1	1+1	
Verbenaceae	1	2	3		1		
Violaceae	3	2+1		3		2	
Vitaceae		1+1					
Woodsiaceae		1					
		1					
Zingiberaceae							

(\*) Botanical gardens:

A = Research Institute of Medicinal Plants, Poznań

B = Botanical Garden of Medicinal Plants, University of Medicine, Wrocław

C = Polish Academy of Sciences, Institute of Pharmacology, Kraków

D = Garden of Medicinal Plants, Faculty of Pharmacy, Jagiellonian University, Kraków

E = Botanical Garden of the Jagiellonian University, Kraków

F = Botanical Garden of Plant Breeding and Acclimatization Institute, Bydgoszcz

**Table 3.** *Ex situ* collections of MAP species (Dept. of Vegetable and Medicinal Plants, Warsaw Agricultural University – SGGW)

	No. of -	Varia	No. of seed samples			
Species	accessions	Dry mass of herb (g/plant)	Essential oil content (%)		transferred to the Polish Gene Bank	
Hyssopus sp.	17	60.1-245.6	0.85-2	2.20	10	
Satureja sp.	11	69.2-169.2	0.75-2	2.30	4	
Thymus serpyllum	10	28.2-123.0	0.20-0.40		4	
Origanum vulgare	14	12.1-276.0	0.30-1.30		6	
			Coumarin %)			
Hierochloe australis	38	2.5-28.0	0.22-0	0.60	12	
			Hypericin content (%)	Flavonoid content (%)		
Hypericum sp.	15	61.0-333.5	0.01-0.16	0.55-2.58	5	

Table 4. Content of major constituents of essential oils of MAP species studied ex situ

Compound		% essential oil		
Compound	<i>Hyssopus</i> sp.	<i>Satureja</i> sp.	Origanum vulgare	
α-thujene	0.10-0.74	0.03-1.16	0.22-2.52	
α-pinene	0.05-0.32	0.38-2.03	0.13-1.25	
β-pinene	1.51-15.07	0.08-1.40	0.72-18.03	
sabinene	1.00-7.56	0.02-0.63	5.46-35.52	
myrcene	1.15-9.46	0.32-2.46	1.10-7.02	
limonene	0.60-2.71	0.17-4.22	0.50-4.61	
cineol	1.49-46.98	0.29-6.08	0.75-44.50	
α-terpinene	-	0.67-2.18	0.00-6.14	
γ-terpinene	0.06-4.30	1.79-16.35	0.00-17.12	
p-cymene	0.03-0.51	2.97-9.76	0.00-9.14	
menthone	0.04-0.18	0.92-1.62	-	
pinocamphone	0.21-58.85	-	-	
izopinocamphone	2.78-70.00	-	-	
linalool	0.15-3.44	0.20-13.04	0.00-15.60	
β-caryophyllene	0.70-3.48	1.04-4.28	0.39-12.28	
terpinene-4-ol	0.05-0.55	0.08-3.94	0.59-18.48	
α-terpineol	-	0.14-2.60	0.00-4.35	
borneol	0.03-5.69	0.11-1.92	-	
caryophyllene oxide	0.11-0.81	0.06-0.82	0.13-15.03	
thymol	-	0.38-8.36	0.21-7.35	
carwacrol	-	27.26-70.53	0.00-0.40	

Transfer of wild plants into cultivation may affect the chemical composition of raw materials. For example, accessions of *Hypericum perforatum* studied in *ex situ* conditions were characterized by higher content of hypericin and lower content of flavonoids and essential oil in comparison with raw materials collected from natural sites (Figs. 5-7).

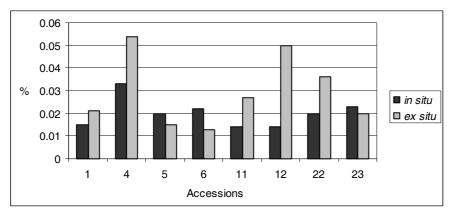


Fig. 5. Hypericin content in the herb of Hypericum perforatum in in situ and ex situ conditions.

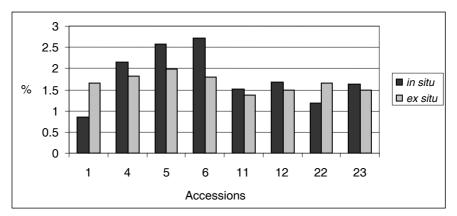


Fig. 6. Flavonoid content in the herb of Hypericum perforatum in in situ and ex situ conditions.

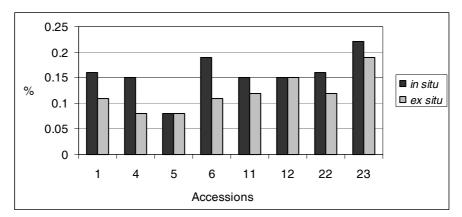


Fig. 7. Essential oil content in the herb of Hypericum perforatum in in situ and ex situ conditions.

## MAP cultivation and trade

It is difficult to present exact data on the acreage and production volume of MAPs in Poland owing to the increasing number of new Polish private enterprises involved in MAP production and the activity of many foreign firms on this market.

The most important MAP raw materials collected from natural sites are (in descending order of tonnage of purchased raw material): *Urtica dioica* (leaves) > *Hypericum perforatum* (herb) > *Tilia cordata* (inflorescences) > *Frangula alnus* (bark) > *Sambucus nigra* (fruits) > *Rosa canina* (fruits) > *Equisetum arvense* (herb) > *Betula verrucosa* (leaves) > *Solidago virgaurea* > *Quercus robur* (bark) > *Salix purpurea* (bark) > *Aesculus hippocastanum* (bark) > *Pinus sylvestris* (buds) > *Agropyron repens* (rhizomes) > *Taraxacum officinale* (roots) > *Potentilla erecta* (rhizomes) > *Juniperus communis* (fruits) > *Crataegus oxyacantha* (fruits) > *Sambucus nigra* (flowers) > *Helichrysum arenarium* (inflorescences).

Nowadays, MAPs in Poland are cultivated on an area of ca. 20000 ha. The main cultivated species are (in descending order of acreage and tonnage of purchased raw material): *Oenothera* sp. (seeds) > *Carum carvi* (fruits) > *Silybum marianum* (fruits) > *Mentha piperita* (leaves) > *Chamomilla recutita* (inflorescences) > *Origanum majorana* (herb) > *Valeriana officinalis* (roots) > *Thymus vulgaris* (herb) > *Melissa officinalis* (herb) > *Coriandrum sativum* (fruits) > *Borago officinalis* (seeds) > *Cynara scolymus* (herb) > *Althaea officinalis* (roots) > *Archangelica officinalis* (roots) > *Levisticum officinale* (roots) > *Salvia officinalis* (leaves) > *Echinacea purpurea* (herb and roots) > *Ribes nigrum* (seeds) > *Ruta graveolens* (herb) > *Plantago lanceolata* (leaves).

The main MAP raw materials exported by Poland are: *Carum carvi* (fruits) > *Oenothera* sp. (seeds) > *Valeriana officinalis* (roots) > *Mentha piperita* (leaves) > *Thymus vulgaris* (herb) > *Chamomilla recutita* (inflorescences) > *Potentilla erecta* (rhizomes) > *Hypericum perforatum* (herb) > *Borago officinalis* (seeds) > *Tilia cordata* (inflorescences).

The cultivation of MAPs in "ecological farms" (practicing organic farming) in Poland started in the beginning of the 1990s. Unlike that of agricultural and animal organic production, the increase in organic MAPs' acreage is relatively slow. Organic MAP production is currently concentrated mainly in southeastern Poland. Seven major MAP species are cultivated in 80 organic farms (Table 4) and about 15 other MAP species are cultivated on smaller areas.

Table 4. Major MAP species cultivated in organic farms in Poland

Species	Cultivated area (ha)
Oenothera sp.	25
Borago officinalis	5
Valeriana officinalis	3
Thymus vulgaris	3
Nigella sativa	3
Mentha piperita	2
Ribes nigrum (leaves)	5

In 2001, 10 t of *Rubus idaeus* leaves and 6 t of *Urtica dioica* leaves were collected from natural sites as raw materials.

In a few major Polish cities (e.g. Warsaw, Kraków, Poznań and Gdańsk) about 20 shops specialized in organic food offer MAP products originating both from Poland and from abroad. Such products are also sold in chosen grocers' shops, under the special control of the Polish Ecological Club in the town of Gliwice.

There are about 2500 herbal medicines, estimated at 200 million US\$ per year, on the Polish market. These include simple medicinal forms (e.g. dried herbs, herb mixtures, granulates), more processed forms (e.g. tablets, capsules, dragees) and half-finished products for pharmaceutical, cosmetic and food industry (extracts and essences).

For the production of extracts about 4000 t of raw materials of wild-growing plants and about 8000 t of cultivated plants are used, most frequently *Hypericum perforatum*, *Urtica dioica*, *Valeriana officinalis*, *Betula verrucosa*, *Cynara scolymus*, *Chamomilla recutita*, *Silybum marianum*, *Equisetum arvense* and *Thymus vulgaris*. Herbal medicines are used mostly against disorders of the digestive tract and as tonics and strengtheners. Among Polish plant preparations the most popular are Sylimarol, Raphacholin C and Tussipect (Lutomski 1999).

#### References

- Jambor, J. 1999. Uprawa i przetwórstwo zielarskie w Polsce [Cultivation and processing of herbs in Poland]. Herba Polonica 45(4):302-311.
- Lutomski, J. 1999. Badania nad lekiem roślinnym w Polsce [Studies on phytomedicines in Poland]. Herba Polonica 45(4):282-287.
- Osińska, E. 2000. Ocena zmienności morfologiczno-rozwojowej i chemicznej kilkunastu populacji lebiodki pospolitej (*Origanum vulgare* L.) [Developmental and chemical variability of several forms of wild marjoram (*Origanum vulgare* L.)]. Rocz. AR Pozn. Ogrodn. 31(323):391-395.
- Osińska, E. and Z. Węglarz. 2000. Morphological, developmental and chemical variability of *Hypericum* genus. Acta Hort. 523:81-87.
- Osińska, E., Z. Węglarz and M. Angielczyk. 2002. Preliminary investigation on the variability of *Thymus serpyllum* L. growing wild in Central Poland. Pp. 253-256 *in* Broad Variation and Precise Characterization – Limitation for the Future (W. Święcicki, B. Naganowska and B. Wolko, eds). Institute of Plant Genetics, Polish Academy of Sciences, Poznań.
- Węglarz, Z., E. Osińska and M. Angielczyk. 2002. The morphological, developmental and chemical variability of cultivated population of wild thyme (*Thymus serpyllum* L.). Pp. 291-293 in Broad Variation and Precise Characterization – Limitation for the Future (W. Święcicki, B. Naganowska and B. Wolko, eds). Institute of Plant Genetics, Polish Academy of Sciences, Poznań.

# Medicinal and aromatic plants in Portugal – a survey

## **Rena Martins Farias**

Banco Português de Germoplasma Vegetal (BPGV) / Direcção Regional de Agricultura de Entre Douro e Minho (DRAEDM), Instituto Nacional de Investigação Agrária (INIA), Braga, Portugal

## Introduction

A set of questions was submitted to 43 institutions about research and other activities concerning medicinal and aromatic plants (MAPs). The topics defined were: collecting, conservation, characterization, preliminary evaluation, further evaluation and utilization. Twenty-three institutions replied to the questionnaire. Some replies arrived too late to be included in this survey, but the work done at the institutions concerned will be taken into account in future publications.

## Conservation

## • In situ conservation

Since 1999 the Institute for the Conservation of Nature (ICN) that oversees one National Park, ten Natural Parks, six Natural Reserves and two Protected Landscapes, started a 5-year integrated project based on four main objectives: survey of medicinal and aromatic plant species; ethnobotany survey; environmental education programmes and public awareness; correct management and promotion of sustainable utilization of MAPs.

Table 1 lists the research activities carried out for this project in the various protected areas.

Protected areas	Species survey	Ethnobotany survey	Environmental education programme	Sustainable management
Reserva Natural da Serra da Malcata				
Reserva Natural das Dunas de S. Jacinto				
Parque Natural do Douro Internacional				
Parque Natural da Serra da Arrábida				
Parque Natural do Alvão				
Reserva Natural do Estuário do Tejo				
Parque Nacional da Peneda-Gerês				
Parque Natural da Serra da Estrela				
Área de Paisagem Protegida da Serra do Açor				
Parque Natural de Sintra Cascais				

## Table 1. List of protected areas in Portugal and their activities

## • *Ex situ* conservation

In order to conserve, evaluate and use MAP species, different Portuguese institutions such as universities, polytechnic schools, the Ministry of Agriculture, Rural Development and Fisheries and foundations all over the country have been developing research in this area.

Since 1990, the Banco Português de Germoplasma Vegetal (BPGV) – Ministry of Agriculture, Rural Development and Fisheries, has been conducting, all over Portugal, a systematic collection of *Allium sativum* L., *Allium cepa* L., *Allium spp., Petroselinum crispum* (Mill.) Nym. ex AW Hill, *Coriandrum sativum* L., *Humulus lupulus* L., *Thymus spp., Origanum vulgare* L. and *Mentha* spp. This material is conserved in long-term storage conditions at -20°C, in medium-term storage conditions (0-5°C) and as a field collection.

The Direcção Regional de Agricultura de Entre Douro e Minho (DRAEDM) has done a systematic collection of seed and propagules of the following species: *Hypericum androsaemum* L., *Ruscus aculeatus* L., *Melissa officinalis* L., *Cynara cardunculus* L. and *Centaurium erythraea* Rafn.

Several other institutions such as polytechnic schools and delegations of the Ministry of Agriculture, Rural Development and Fisheries have been collecting material in order to create small gardens as a source for environmental education. An excellent example is the Jardim Algarve located at the Direcção Regional de Agricultura do Algarve.

The Serralves Foundation has organized a medicinal and aromatic garden at Oporto

As a commercial enterprise the Cantinho das Aromáticas–Viveiros develops the production and sale of MAPs using organic farming technology.

#### **Evaluation**

The BPGV and the Escola Superior Agrária de Elvas have been evaluating morphologically and agronomically the accessions of local populations of garlic, onion, coriander, parsley and hops. Some garlic and coriander accessions are being subjected to molecular analysis (Table 2).

Action	Carried out by	Genera / Species		
Characterization and preliminary evaluation	DRAEDM	Coriander, garlic, onion, parsley, hops		
Chemical characterization - essential oils	ESAPL	Thymus mastichina, Rosmarinus officinalis		
Chemical characterization - essential oils	UC	Thymus, Juniperus, Teucrium, Origanum, Mentha		
Ethnopharmacological survey and essential oils of aromatic plants from Africa (Popular Republic of S. Tomé and Principe and Mozambique)	UC			
Technological valorization of the essential oils	UC			
Antibacterial and antifungal activity of essential oils	UC			

 Table 2. Evaluation of MAP species

DRAEDM = Direcção Regional de Agricultura de Entre Douro e Minho

ESAPL = Escola Superior Agrária de Ponte de Lima

UC = Universidade de Coimbra

## Multiplication and utilization

The sustainable use of all genetic material collected, conserved and evaluated must be promoted. Several institutions are working on propagation and multiplication, at the same time carrying on with further evaluation (Table 3).

Action	Carried out by	Genera / Species
Propagation (trials on seminal	DRAEDM	Hypericum androsaemum, Melissa officinalis,
and vegetative propagation)	DIALDIM	Cynara cardunculus, Centaurium erythrea
		Hypericum androsaemum L., H. perforatum L.,
Production trials	DRAEDM	Vaccinium myrtillus L., Melittis melissophyllum L.,
		Woodwardia radicans L.
Coloction and propagation	DRAEDM	Origanum virens, Lavandula spp., Thymus spp.
Selection and propagation	DRAEDM	and Apium graveolens
		Mentha x piperita, Origanum vulgare,
Mariatic atualic	5040	Salvia officinalis cv. "green",
Variety study	ESAC	S. officinalis cv. "purpurescens",
		Lavandula angustifolia and Lippia citriodora
Colorition and menometics		Petroselinum crispum, Coriandrum sativum,
Selection and propagation	ESAPL	Thymus vulgaris

Table 3. Multiplication and utilization of MAP species

DRAEDM = Direcção Regional de Agricultura de Entre Douro e Minho

ESAC = Escola Superior Agrária de Coimbra

ESAPL = Escola Superior Agrária de Ponte de Lima

## Ethnobotany

A major 3-year National Programme entitled "Ethnobotany, the use and management of aromatic and medicinal plants and their sustainable utilization as contribution to improvement of rural areas" involves several institutions belonging to the areas of agriculture, education, and environmental protection. During this project we will be collecting, conserving, evaluating and using the following species:

Centaurium erythraea Rafn. Coriandrum sativum L. Cynara cardunculus L. Melittis melissophyllum L. Mentha aquatica L. Mentha cervina L. Mentha pulegium L. Mentha suaveolens Elrh Origanum vulgare L. Origanum virens Hoffmanns & Link Thymus caespititius Brot. Thymus pulegioides L. Thymus zygis L. Vaccinium myrtillus L.

The Direcção Regional de Agricultura do Algarve (DRAAL) and the Escola Superior Agrária de Bragança (ESAB) are also developing two projects in this subject, circumscribed to the areas of Portel, Ponte de Sôr and Bragança.

## Status of the Romanian medicinal and aromatic plant collection

Danela Murariu<sup>1</sup>, Silvia Strajeru<sup>1</sup>, Constantin Milica<sup>2</sup> and Steluta Radu<sup>3</sup>

<sup>1</sup> Suceava Genebank, Romania

<sup>2</sup> Agricultural University Iassy, Romania

<sup>3</sup> Central Research Station for MAP Fundulea, Romania

#### Introduction

The relief of Romania is distributed harmoniously: the mountains form an arch in the central part of the country and represent 31% of the total area of the country. Hills and plateaus covering 33% of the country surround the Carpathian mountain chain, and the plains, situated to the south and to the west of the country, represent the remaining 36%.

The Romanian flora includes 3450 cormophyte species which represent 30% of the vascular European flora. Among these, 283 species have therapeutic effects and 180 species are studied, but only 52 species are cultivated (Mocanu 1999). *In situ* and *ex situ* preservation are achieved in natural reserves and on farms respectively, in the institutions and agricultural research stations that have breeding programmes and by the Suceava Genebank, a governmental institution.

#### Legal protection of MAP species and their natural habitats

The decrease of biological diversity on a global level has led to the elaboration of a Red List which includes medicinal and aromatic plants. Table 1 lists the endangered medicinal plants from the spontaneous flora which are included in the Red List.

Plant organs harvested	Species	
Flowers	Arnica montana	
	Primula officinalis	
	Tussilago farfara	
Leaves	Atropa belladonna	
	Allium ursinum	
	Althaea officinalis	
Stems, leaves	Adonis vernalis	
	Galium verum	
	Lycopodium clavatum	
Roots, bulbs, tubers	Gentiana lutea	
	Arnica montana	
	Helleborus purpurascens	
	Angelica archangelica	

Table 1. Endangered medicinal plants from the spontaneous flora of Romania

There are currently 450 reserves in Romania, including:

- 1 World Heritage Site Danube Delta (591 200 ha)
- 2 biosphere reserves: Retezat (54 400 ha) and Rodna (56 700 ha)
- 12 national parks covering 287 084 ha
- 2 natural parks (10 150 ha)
- 161 ornamental plant collections (22 000 ha)
- 52 forestry reserves of over 113 668 ha

Thus, the total protected areas cover 1 072 498 ha, i.e. 4.59% of the whole country (Anonymous 1995).

Activities dealing with the preservation of plant genetic resources present in parks and natural reserves are coordinated at national level by the Romanian Academy, Commission for the Protection of Nature Monuments.

The following laws are currently active (Anonymous 1994, 2000, 2002):

- Law of the protected areas (5/2000), which includes rules for the protection of natural areas and for the conservation of natural habitats and of the wild flora and fauna of Romania;
- Law 69/1994, referring to the international trade agreement related to species of the Romanian wild flora and fauna threatened with extinction.

At the beginning of 2002, the law regulating the use of medicinal, aromatic, toxic and drug plants was under discussion in the Romanian Parliament.

## Ex situ conservation of MAP genetic resources

This is accomplished in Romania through field conservation and medium- and long-term conservation.

Field conservation is carried out in the following institutions:

- Central Research Station for MAP Fundulea (931 samples 297 species)
- Agricultural University Iassy (80 samples 67 species)
- Agricultural University Timisoara (74 samples 66 species)

Regarding medium- and long-term conservation, two institutions hold MAP collections: the Suceava Genebank and the Agricultural University Iassy.

The Suceava Genebank holds 246 samples (174 species) in the active and base collections distributed as shown in Fig. 1.

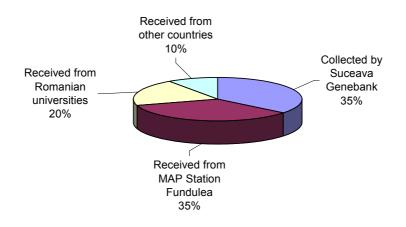


Fig. 1. Distribution of the MAP samples conserved in the Suceava Genebank.

The Agricultural University Iassy holds a collection of 1200 species kept under mediumterm conditions. In 2001 a genetic centre for medicinal, aromatic and tinctorial plants collected from 52 Asian and European countries was established.

## National inventory of MAP genetic resources

In 2000 the Suceava Genebank, with IPGRI's support, published the National Catalogue of Plant Genetic Resources. One fascicle covers medicinal and aromatic plant collections. This catalogue includes only information on passport descriptors.

# MAP cultivation areas and yields in Romania

The dynamics of areas cultivated with MAPs over a six-year period (1995-2000) depended on many factors, among which the relief and climatic conditions are decisive. Social factors and local customs, economic factors and agricultural policy also had a great influence. Whilst in 1995 the area covered with MAPs was 26 500 ha (Anonymous 2000), by 2000 it had decreased by 4000 ha (Fig. 2).

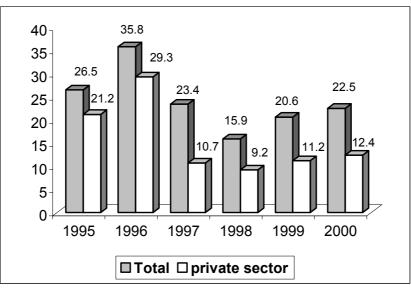


Fig. 2. MAP cultivation areas in Romania, 1995-2000 (x 1000 ha).

The same situation applies to MAP yields in Romania: Fig. 3 shows the fall in MAP yield during the same period (1995-2000).

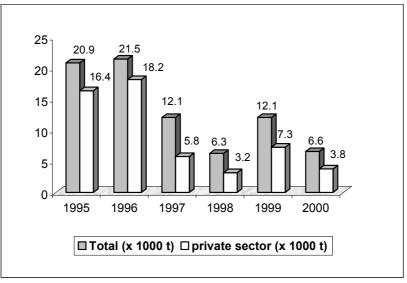


Fig. 3. Yields of cultivated MAPs in Romania, 1995-2000.

## Use of MAPs by processing industries

The MAP processing industry in Romania started in 1948 with the establishment of the National Society "Plafar" (Pharmaceutical Plants). The main objective of this institution is the sustainable exploitation of the medicinal, aromatic and drug plants from the wild flora of Romania. The National Society "Plafar" has nine inter-district branches (Botosani, Iassy, Bucarest, Cluj, Brasov, Timisoara, Constanta, Mures and Maramures). There are also five processing companies which process and produce medicine only from medicinal and aromatic plants: Vitasana, Brasov; Herborium, Cluj; Vorel, Piatra Neamt; Digitalis, Orastie; and Naturavit, Oradea.

The quantities of raw materials gathered in the wild and processed in 2001 are presented in Table 2.

Harvested organs	Quantity (tonnes)	No. of species gathered
Flowers	1680	27
Leaves	3500	36
Stems, leaves	5000	63
Roots, tubers, bulbs	1000	18
Seeds and fruits	100	10

Table 2. Quantities of raw materials gathered in the wild and processed in 2001

## Sustainable use of MAPs in Romania

This is accomplished in the following ways:

- 1. MAP breeding
- 2. Research on biology and cultivation of new MAP species
- 3. Foundation of a genetic centre of medicinal, aromatic and tinctorial plants and their use in herbal medicine.
- 1. MAP breeding is carried out in Romania out by the Central Research Station Fundulea. The species being bred include *Cynara scolymus, Digitalis lanata, Dracocephalum moldavica, Foeniculum officinale, Hyssopus officinalis, Coriandrum sativum, Lavandula angustifolia, Matricaria chamomilla, Mentha piperita, Ocinum basilicum, Papaver somniferum,* etc. The research activity during 1980-2002 resulted in 27 advanced cultivars of *Cynara scolymus, Ocimum basilicum, Thymus vulgaris, Coriandrum sativum, Digitalis lanata, Calendula officinalis, Datura innoxia, Lavandula angustifolia, Mentha piperita* and *Matricaria chamomila.* In addition, 31 local landraces were certified (*Pimpinella anisum, Capsicum annuum, Silybum marianum, Satureja hortensis, Tagetes patula, Digitalis purpurea, Foeniculum vulgare,* etc.).
- 2. Cultivation of new MAP species: during the period 1995-2000 the researchers from Central Research Station Fundulea introduced into cultivation five species (*Aconitum napellus, Artemisia abrotanum, Gentiana lutea, Leonurus cariaca* and *Lychnis coronaria*), taking into consideration their mode of use, pharmacodynamic action, chemical composition and environmental requirements (Paun 1998).
- 3. The foundation at the Agricultural University Iassy of a genetic centre for medicinal, aromatic and tinctorial plants and their use in herbal medicine was carried out through the following activities:
  - Inventory of MAPs from the wild and cultivated flora;
  - Establishment of a biological collection conserved in the Iassy Genebank;
  - Foundation of a herbal medicine library;
  - Development of some complex therapeutic prescriptions;
  - Testing of the efficacy of the elaborated products;
  - Organization of a network of collaborators interested in herbal medicine.

## **Future strategies**

The institutions specializing in breeding and processing of MAPs propose a number of measures for the near future, such as:

- Sustainable exploitation of wild medicinal plants; improvement of research through breeding and cultivation of new species;
- increase in the area cultivated with MAPs by the private sector through higher prices of dry products collected by the processing enterprises;
- use of advanced technology for raw material processing and of essential quantitative indices for the major medicinal plants cultivated in Romania.

## References

Anonymous. 1994. Monitorul oficial 25 [Official bulletin no. 25]. The Parliament of Romania – Chamber of Deputies, Bucharest.

Anonymous. 1995. Report on phytogenetic resources in Romania. Suceava Genebank, Suceava.

- Anonymous. 2000. Anuarul Statistic al Romaniei. Productii si suprafete agricole din Romania. [Statistical yearbook of Romania. Products and agricultural areas in Romania]. National Institute of Statistics, Bucharest.
- Anonymous. 2001. Monitorul oficial 46 [Official bulletin no. 46]. The Parliament of Romania Chamber of Deputies, Bucharest.
- Anonymous. 2002. Monitorul oficial 48 [Official bulletin no. 48]. The Parliament of Romania Chamber of Deputies, Bucharest.
- Mocanu, P. 1999. Situatia speciilor de interes medicinal din flora spontana. Masuri pentru protectia, conservarea si utilizarea lor durabila [Status of the medicinal spontaneous flora. Measures for their protection, conservation and sustainable utilization]. Pp. 88-90 *in* Revista Ocrotirea Naturii si a Mediului Inconjurator [Nature and Environment Protection]. Editura Academiei Romane, Bucharest.
- Paun, E. 1998. Studiul unor noi specii de plante medicinale si aromatice [Research on cropping of new species of medicinal and aromatic plants]. Herba Romanica, Bucharest 9:34-40.

# Conservation of medicinal and aromatic plant genetic resources in Slovenia

**Dea Baričevič<sup>1</sup>**, Alenka Zupančič<sup>1</sup>, Anita Železnik-Kušar<sup>1</sup> and Janko Rode<sup>2</sup> <sup>1</sup> University of Ljubljana, Biotechnical Faculty, Ljubljana, Slovenia <sup>2</sup> Institute for Hop Research and Brewing, Žalec, Slovenia

## Introduction

In 1996, the Slovenian Fund for nature conservation ratified the Resolution on conservation of biological diversity and permanent landscape development, including medicinal and aromatic plants (MAPs). In order to ensure genepools for future investigations, the genebank, a national genebank collection of medicinal and aromatic plants containing 650 indigenous or foreign/introduced MAP accessions, was established in 1994, officially recognized in 1995 and is annually supported by the Slovenian government. The programme on MAP conservation in Slovenia involves activities at different conservation levels (*ex situ*, *in situ* and on-farm) as well as morphological and chemical evaluation of MAP accessions held in the MAP genebank (*Salvia officinalis* L., *Origanum vulgare* L., *Gentiana lutea* L., *Thymus vulgaris* L., etc.) (Baričevič 1997a, 1997b; Baričevič *et al.* 1997; Rode *et al.* 1998).

# Ex situ conservation and evaluation

Maintenance of germplasm as seed, *in vitro* and *in vivo* collections and seed propagation for cultivation purposes (*Cynara scolymus* L., *Gentiana lutea* L., *Salvia officinalis* L., *Origanum vulgare* L., *Trigonella foenum-graecum* L., *Melissa officinalis* L., *Hyssopus officinalis* L., *Thymus vulgaris* L., *Satureja montana* L.) are the main activities of the Slovenian MAP genebank. Because of the high morphological and chemical variability in MAPs, *in vitro* culture techniques have been applied for practical purposes, so the screening for optimal *in vitro* conditions (considering multiplication rate, morphological uniformity and low-cost input) has been considered. The micropropagation of MAPs has been recognized as an essential tool in obtaining uniform descendants in cross-pollinating species, in species with poor or slow germination as well as in virus-infected plant material. The evaluation of MAP accessions, which regularly accompanies the routine maintenance work, can be divided into three research categories:

- Evaluation of morphological and chemotaxonomic characteristics of MAPs (*Origanum vulgare* L. subsp. *vulgare*, *Origanum* L. subsp. *vulgare hirtum, Gentiana lutea* L. subsp. *symphyandra*) (Zupančič and Baričevič 2002);
- Evaluation of MAP ecotypes for quantitative and qualitative differences in secondary metabolites with regard to growth and development and/or biological activity (Filipič and Baričevič 1997, 1998; Bolta *et al.* 2000; Baričevič *et al.* 2001a, 2001b; Zupančič *et al.* 2001; Zupančič and Baričevič 2002);
- Evaluation of susceptibility of descendants to environmental stress (drought, low temperature, depleted soils, etc.) in pot trials in a controlled environment (Baričevič 1995; Baričevič *et al.* 1999; Železnik *et al.* 2002; Železnik and Baričevič 2002).

# In situ conservation

Slovene botanists have made an inventory of the Slovenian flora (not exclusively MAPs) throughout the last decade. The inventory is intended to provide the basis for conservation of the remaining natural resources of rare and/or endangered species. The result of this intensive research was "The Red Data List of Threatened Vascular Plants in Slovenia" (Wraber and Skoberne 1989) upheld by the Institute for the Conservation of Natural and Cultural Heritage of Slovenia. This document is based on IUCN categories and results from

the classification of endangered plants according to the degree of danger. Amongst approximately 3200 plant species (400 of them MAPs) known to be indigenous or well adapted to the Slovenian climate, some 10% are considered to be endangered (34 have been harmed, 77 are vulnerable, 192 are rare). Slovenia has shown much concern in the preservation of natural resources such as medicinal plants.

In Slovenia, directives for the national programme of production, processing and quality control of MAPs have been developed. The strategy for the conservation of natural resources is perceived as of the utmost importance. The first stage of the programme consists in the monitoring and characterization of natural populations and *in situ* conservation of evaluated indigenous plant material. Data from different sources (e.g. Ljubljana Herbarium) and plant inventories are used to obtain data on wild MAP accessions in Slovenia.

Conservation of the natural heritage for future generations, followed by the importance of attractive landscapes, are among the principal aspects of the conservation strategy in the field of MAPs. This can be achieved by:

- collecting and estimation of the danger level;
- active conservation (conservation *in situ*);
- sensible/sustainable use of wild plants (for *ex situ* conservation);
- limitation of massive exploitation of wild plants by successive introduction into cultivation of known genotypes in suitable environments.

In Slovenia, *in situ* inventorying/monitoring and estimation of population density as well as quality control with the objective of defining particular/optimal market use of raw materials are planned to be carried out through the multi-user relational database MEDPLANT. Wild populations will be included in the national collection of medicinal and aromatic plants. Further activities related to future cultivation (such as propagation of plant materials and seed breeding) are planned.

#### **On-farm conservation**

Principles and techniques of on-farm conservation of local ecotypes and landraces of cultivated plants and traditional cultivation techniques have been widely introduced in less developed parts of the world. In the last few years a need for similar actions was identified for Europe, where a high degree of genepool erosion was found in field crops.

In Slovenia, there is no special institution engaged in the programme of on-farm conservation, breeding or management. Some of the institutions that maintain genetic resources of different crops have contacts with individual farmers, who maintain old varieties on farm. Some NGOs do include activities similar to on-farm conservation but there is little coordination between different parties. There is almost no cooperation between farmers and genebanks in the field of breeding or genetic improvement of local ecotypes.

Regarding MAP on-farm conservation, some valuable species are found in Slovenia. The most interesting crop that is considered as a traditional oil and medicinal plant is *Camelina sativa* (L.) Crantz, still widespread in the Koroška region. It is predominantly used as a raw material in oil processing. Some incomplete data on its cultivation were collected by the extension service offices in Dravograd and Slovenj Gradec and need further survey. Now almost 20 seed samples are under investigation at the Agricultural Faculty of the University of Maribor and partly in the fields of the Institute for Hop Research and Brewing in Žalec, where some data on cultivation technology and oil processing machinery have been collected.

The second interesting potential medicinal crop is buckwheat, *Fagopyrum esculentum* Moench. Buckwheat was very popular in the old days and some knowledge about technology and landraces is still available. But since very good cultivars were developed in

Slovenia they have been preferred by the extension service and many old varieties are no longer used. At the Biotechnical Faculty of the University of Ljubljana the buckwheat genebank maintains a number of landraces from Slovenia. Its cultivation has decreased considerably in recent decades because of crop failures. Unfortunately the records on genetic resources have been lost because the farmers were not encouraged to maintain old varieties in the past. Besides being a valuable source of healthy food, indigenous accessions need re-evaluation as MAPs.

#### Home gardens as a source of biodiversity

The idea of studying and conserving biodiversity in home gardens, proposed by the task force for on-farm conservation, developed from the on-farm practices. In many European countries much biodiversity present in the fields has been lost because of large-scale production of new crop cultivars. Home gardens could be considered as a refuge for many landraces of traditional crops. They are less susceptible to the pressure of commercial seed producers. But the diversity is rapidly decreasing, concomitantly with the ageing of the people (women) maintaining the gardens. Among species maintained in the home gardens MAPs can also be found. In Slovenia interesting species, traditionally kept in the home gardens, are: *Dracocephalum moldavicum* (south-west Slovenia), *Artemisia dracunculus* L., *Carthamus tinctorius* L. (Koroška), *Salvia officinalis* L., pelargoniums with scented leaves, *Ruta graveolens* L., *Artemisia abrotanum* L., *Artemisia absinthium* L., old landraces of tobaccco (Goričko, Premurje), *Oenothera biennis* L., *Tanacetum balsamita* L., *Tanacetum parthenium* (L.) Schultz-Bip. and others.

In Slovenia there is no special funding for MAP on-farm conservation activities. They are partly incorporated into the routine work of the MAP genebank. In 2001 the first serious attempts at cooperation with the municipality of Dravograd in the Koroška region were conducted for *Camelina sativa*, but the funds are still not available. There is a need to build awareness of on-farm conservation and MAP conservation in Slovenia among farmers, scientists, the general public, processing industry and decision-makers.

#### References

- Baričevič, D. 1995. Significance of abscissic acid (ABA) in low temperature stress in globe artichoke (*Cynara scolymus* L.) cultivars. Zb. Bioteh. Fak. Univ. Ljubl. 65:25-32.
- Baričevič, D. 1997a. Experiences with oregano (*Origanum* spp.) in Slovenia. Pp. 111-121 *in* Oregano. Promoting the conservation and use of underutilized and neglected crops. 14. Proceedings of the IPGRI International Workshop on Oregano, 8-12 May 1996, CIHEAM, Valenzano (Bari), Italy (S. Padulosi, ed.). Institute of Plant Genetics and Crop Plant Research, Gatersleben/International Plant Genetic Resources Institute, Rome.
- Baričevič, D. 1997b. Plant genetic resources of Slovenia, with special reference to neglected medicinal and aromatic plants. Pp. 108-111 *in* Neglected plant genetic resources with a landscape and cultural importance for the Mediterranean region: Proceedings of a meeting held from 7 to 9 November 1996, Naples, Italy (L. Monti, ed.). Office for Scientific and Technical Cooperation with Mediterranean Countries, Rome.
- Baričevič, D., L. Milevoj and J. Borštnik. 2001a. Insecticidal effect of oregano (*Origanum vulgare* L. ssp. *hirtum* Ietswaart) on bean weevil (*Acanthoscelides obtectus* Say). Horticultural Science 7(2):84-88.
- Baričevič, D., S. Sosa, R. Della Loggia, A. Tubaro, B. Simonovska, A. Krašna and A. Zupančič. 2001b. Topical anti-inflammatory activity of *Salvia officinalis* L. leaves: the relevance of ursolic acid. J. Ethnopharmacol. 75(2-3):125-132.
- Baričevič, D., A. Umek, S. Kreft, B. Matičič and A. Zupančič. 1999. Effect of water stress and nitrogen fertilization on the content of hyoscyamine and scopolamine in the roots of deadly nightshade (*Atropa belladonna* L.). Environ. Exp. Bot. 42:17-24.

- Baričevič, D., A. Zupančič, M. Eržen-Vodenik and A. Seliškar. 1997. *In situ* in *ex situ* ohranjanje naravnih izvorov zdravilnih in aromatičnih rastlin v Sloveniji [*In situ* and *ex situ* conservation of natural resources of medicinal and aromatic plants in Slovenia]. Sjemenarstvo (Zagreb) 14(1-2):23-29.
- Bolta, Ž., D. Baričevič, B. Bohanec and S. Andrenšek. 2000. A preliminary investigation of ursolic acid in cell suspension culture of *Salvia officinalis*. Plant Cell, Tissue and Organ Cult. 62:57-63.
- Filipič, M. and D. Baričevič. 1997. Antimutagenic activity of *Salvia officinalis* extracts against UV induced mutations in *E. coli* strains. Mutat. Res. (Suppl. 1) 379(1):182.
- Filipič, M. and D. Baričevič. 1998. Inhibitory effect of *Salvia officinalis* extracts on SOS functions induced by UV irradiation. P. 169 *in* Abstract book, Gemeinsame Jahrestagung 1998 Biochemische Gesselschaft–Gesselschaft für Genetik und Gentechnik, Faculty of Natural Sciences, University of Salzburg, 21-23 September 1998, Austria.
- Rode, J., J. Šuštar-Vozlič and D. Baričevič. 1998. Plant genetic resources of Slovenia: genebank of hop, medicinal and aromatic plants. Pp. 121-122 *in* V manifestacija Dani lekovitog bilja '98: Zbornik izvoda radova, Banja Koviljača [Proceedings of the V<sup>th</sup> Manifestation "Days of Medicinal Plants", 14-19 September 1998, Banja Koviljača, Yugoslavia. Book of abstracts]. Institut za proučavanje lekovitog bilja [Institute for Medicinal Plants Research] "Dr Josif Pančić", Belgrade, Yugoslavia.
- Wraber, T. and P. Skoberne. 1989. Rdeči seznam ogroženih praprotnic in semenk SR Slovenije [The Red Data List of Threatened Vascular Plants in Slovenia]. Varstvo narave [Nature Conservation] 14-15. Institute for the Conservation of Natural and Cultural Heritage of Slovenia, Ljubljana, Slovenia.
- Železnik, A. and D. Baričevič. 2002. Uvajanje rumenega svišča (*Gentiana lutea* L.) v pridelovanje [Introduction of yellow gentian (*Gentiana lutea* L.) into cultivation]. Pp. 327-330 *in* Novi izzivi v poljedelstvu 2002: zbornik simpozija [New challenges in field crop production: proceedings of a symposium], 5-6 December 2002, Zreče (A. Tajnšek and I. Šantavec, eds). Slovensko agronomsko društvo, [Slovenian Agronomy Society], Ljubljana, Slovenia.
- Železnik, A., D. Baričevič and D. Vodnik. 2002. Micropropagation and acclimatization of yellow gentian (*Gentiana lutea* L.). Zb. Bioteh. Fak. Univ. Ljubl. 79(1):253-259.
- Zupančič, A. and D. Baričevič. 2002. Biološka aktivnost navadne dobre misli (*Origanum vulgare* ssp. *vulgare* [Biological activity of oregano (*Origanum vulgare* ssp. *vulgare*)]. Pp. 331-335 *in* Novi izzivi v poljedelstvu 2002: zbornik simpozija [New challenges in field crop production: proceedings of a symposium], 5-6 December 2002, Zreče (A. Tajnšek and I. Šantavec, eds). Slovensko agronomsko društvo, [Slovenian Agronomy Society], Ljubljana, Slovenia.
- Zupančič, A., D. Baričevič, A. Umek and A. Kristl. 2001. The impact of fertilizing on fenugreek yield (*Trigonella foenum-graecum* L.) and diosgenin content in the plant drug. Rostl. Výroba 47(5):218-224.

# Current status of medicinal and aromatic plants in Spain

## Roser Cristóbal Cabau<sup>1</sup>, Astrid van Ginkel<sup>2</sup> and Federico Varela<sup>3</sup>

<sup>1</sup> Centre Tecnològic Forestal de Catalunya, Solsona, Spain<sup>16</sup>

<sup>2</sup> Almacén de herboristeria Amorós, SA., Barcelona, Spain<sup>17</sup>

<sup>3</sup> Instituto Nacional de Investigaciones Agrarias (INIA), Centro de Recursos Fitogenéticos, Alcala de Henares, Madrid, Spain<sup>18</sup>

## Legal protection of medicinal and aromatic plant species and their natural habitats

In Spain the legal protection of nature is under the responsibility of the Spanish Governement and of the "Autonomous Communities", each regulated by its own laws.

The general legislation at national level includes numerous laws and decrees. Reference documents include, *inter alia*:

- the catalogue of threatened species (*Catalogo de especies amenazadas*); in April 2000 the following categories were identified: threatened species (118), species sensitive to habitat alteration (5), vulnerable species (4) and species of special interest (133).
- the Red List of the Spanish vascular flora (Aizpuru *et al.* 2000).

The catalogue of threatened species provides local regulations for the communities of Catalunya, Aragón, Asturias, La Rioja, Navarra, Madrid, Euskadi, Valencia, Andalucia, Canarias, Murcia and Castilla-La Mancha.

Other by-laws exist for Catalunya, Aragón and Castilla-La Mancha.

## Ex situ conservation / Inventory of MAP natural resources at national level

Botanical gardens such as the Jardín Botánico de Córdoba, Jardí Botànic de Soller, Jardín Botánico de Madrid and some research institutes and universities are involved in the conservation of MAPs, mainly in germplasm banks. The biological material conserved in these banks usually comes from various projects carried out by these centres. There are currently four projects dealing with these subjects:

- 1. Collection, conservation and characterization of germplasm from Spanish populations of different species of the genera *Rosmarinus* and *Origanum* (Elena Gonzalez, EUETA, Dept. Biología, Ciudad Universitaria s/n, 28040 Madrid). The main aim of this project is the study of species populations (listed in Table 1) and their conservation in the germplasm bank of the Universidad Politécnica de Madrid.
- 2. Screening of MAP genetic resources in Castilla-La Mancha and Extremadura (Federico Varela, Instituto Nacional de Investigaciones Agrarias, Centro de Recursos Fitogenéticos, Apartado 1045, Alcala de Henares, Madrid). Since 2000 this team has been collecting samples as listed in Table 1.
- 3. Screening of MAP genetic resources in Aragón (Jesús Burillo, Servicio de Investigación Agroalimentaria, Apartado 727, 50071 Zaragoza). Seed samples studied in Aragón are listed in Table 1.
- 4. Screening of some MAP species in Catalunya (no list available).

<sup>&</sup>lt;sup>16</sup> Full details: Centre Tecnològic Forestal de Catalunya, Àrea de Productes Secundaris del Bosc, Pujada del Seminari s/n, 25280-Solsona Spain (email: roser.cristobal@ctfc.es).

<sup>&</sup>lt;sup>17</sup> Full details: Almacén de herboristeria Amorós, SA., Pol. Ind. Santiga, C/Flassaders, nau 16, 08130 Sta Perpetua de la Mogoda, Barcelona, Spain (email: astridvg@correu.vilaweb.com).

<sup>&</sup>lt;sup>18</sup> Full details: see list of participants.

roject Species studied		No. of populations studied
Collection concentration and shows stavingtion	Rosmarinus officinalis L.	19
Collection, conservation and characterization	R. eryocalys	2
of germplasm from Spanish populations of different species of <i>Rosmarinus</i> and	Origanum vulgare (subsp. virens and vulgare)	16
Origanum	Arctostaphylos uva-ursi	21
	Hypericum perforatum	47
	Lavandula latifolia	17
	Lavandula pedunculata	28
Screening of MAP genetic resources in	Lavandula stoechas	22
Castilla-La Mancha and Extremadura	Satureja montana	5
	Thymus mastichina	58
	Thymus vulgaris	64
	Thymus zygis	56
	Althaea officinalis	1
	Arctostaphylos uva-ursi	2
	Artemisia absinthium	2
	Evonymus europaeus	1
	Hypericum perforatum	3
	Lavandula latifolia	4
Screening of MAP genetic resources in	Melilotus officinalis	1
Aragón	Plantago major	1
	Ricinus communis	1
	Santolina chamaecyparissus	1
	Tanacetum parthenium	1
	Thymus mastichina	19
	T. vulgaris	19
	T. zygis	1

Table 1. Projects carried out in Spain on MAP species

## Review of the acreage of MAPs under cultivation

According to various information sources the main species cultivated commercially in Spain are lavandin (*Lavandula* x *intermedia*), mint (*Mentha piperita* and *M. pulegium*), sage (*Salvia officinalis* and *S. lavandulifolia*), fennel (*Foeniculum vulgare*), lemon balm (*Melissa officinalis*), chamomile (*Matricaria chamomilla*), oregano (*Origanum vulgare*, *O. virens*) and anise (*Pimpinella anisum*); there have also been recent experiences in the production of echinacea (*Echinacea purpurea*), lemon verbena (*Lippia citriodora*) and spike lavender (*Lavandula latifolia*). The main cultivation areas are Andalucia, Valencia, Murcia, Catalunya, Aragón and Mallorca, and, although there are no data for the current area cultivated, it can be estimated to be about 6000 ha in the whole of Spain. There are two kinds of farm: the small ones are more or less experimental, while the bigger ones are usually managed directly by foreign companies.

## Use of MAPs by processing industries

In Spain, 10-20% of the plant raw material used by the industry comes from Spain and 80-90% is imported, mainly (40-60%) from eastern Europe.

Every year about 100 000 ha are subjected to collecting from the wild in Spain. The main collecting areas are Granada, Almería and Murcia, all in southern Spain.

Some medicinal plants are collected in large amounts (more than 1 t/year). Most of them do not have major conservation problems (Box 1). However Blanco and Breaux (1997) reported that some wild plants collected in significant quantities in Spain have potential conservation problems and it is necessary to update the collecting regulations as soon as possible (Box 2).

Equisetum ramosissimum Desf. subsp. ramosissimum E. telmateia Ehr. Lepidium draba L. Juniperus communis L. Taraxacum officinale Weber. Arctostaphylos uva-ursi Spreng. Gentiana lutea L. Malva sylvestris L. Viscum album L. Rosmarinus officinalis L.	Lavandula spp. Paronychia spp. Jasonia glutinosa De Cand. Centaurea aspera L. Artemisia campestris L. Spiraea ulmaria L. Capsella bursa-pastoris Medik. Santolina spp. Sideritis spp. Satureja spp.
Thymus spp.	Others
Salvia spp.	

Box 2. Species with potential conservation problems (Blanco and Breaux 1997)

Arnica montana	Gentiana lutea	Petasites hybridus	
Cetraria islandica	Jasonia glutinosa	Ruscus aculeatus	
Drosera rotundifolia	Menyanthes trifoliata	Valeriana officinalis	

## Experience in sustainable use of MAPs

Various organizations have carried out local projects in order to promote the sustainable use of MAPs and their cultivation. However in most cases the marketing of the final products has been too difficult or impossible, and most of these initiatives have been abandoned.

#### References

- Aizpuru, I. *et al.* 2000. Lista Roja de la Flora Vascular Española [Red List of Spanish Vascular Flora]. Conservación Vegetal 6:11-38 [in Spanish, with English summary].
- Blanco, E. and J. Breaux. 1997. Results of the study of commercialisation, exploitation and conservation of medicinal and aromatic plants in Spain. WWF Traffic-Europe.
- Fundación Alfonso Martín Escudero. 1999. Las plantas de extractos. Bases para un plan de desarrollo del sector [Medicinal and aromatic plants. Bases for a development plan of the sector]. Mundi-Prensa, Madrid.
- Ginkel, A. van. 2002. Certified wild crafting of medicinal plants? Oral presentation at the 50<sup>th</sup> Congress of the Society for Medicinal Plant Research, 11 September 2002, Barcelona, Spain.

# Activities on medicinal and aromatic plants at the Aegean Agricultural Research Institute

#### Ali Osman Sari and Bilgin Oguz

Aegean Agricultural Research Institute (AARI), Menemen, İzmir, Turkey

The use of medicinal and aromatic plants (MAPs) has a long history in the world. According to the World Health Organization, 20 000 species are used for medicinal and aromatic purposes. Today, 4000 drugs are widely used and 10% of them are commercially exploited or produced. Around 500 plant species are used for medicinal and aromatic purposes in Turkey (Başer 1998). However, all these species are neglected or underutilized and only a few are cultivated or subjected to research. The Aegean Agricultural Research Institute (AARI) is one of the institutions working on and giving importance to MAPs to improve commercial varieties, find out new crops and assess agronomic requirements of related plant species.

Activities on MAPs at AARI were started in the 1970s. The first studies were on identification, collection and conservation of MAPs. The most economically important species were given research priorities. The MAPs studied in this institute and research results obtained are summarized below.

#### Anise (*Pimpinella anisum* L.)

Studies on anise were started in 1979. Several seed lots were collected from farmers growing anise in Turkey. After six years, a cultivar called 'Gölhisar' was registered.

Another study focused on the changes in current and real production costs of anise between 1989 and 1993. In this study, data were obtained from 67 farmers using different farming systems. Labour and weed control costs were the highest share of the total production cost (Fig. 1). Anise prices did not repay production costs during the research period.

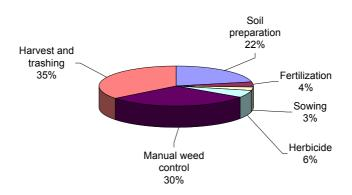


Fig. 1. Rates of production inputs in anise production.

Anise growers used to broadcast anise seed. Research on sowing methods and plant density was conducted for three years. Anise yield increased while plant density was increased from 20 plants/ $m^2$  to 90 plants/ $m^2$  (Fig. 2). After seeing the research results, farmers started to sow, harvest and thrash the anise mechanically. Production costs decreased and low rural incomes increased.

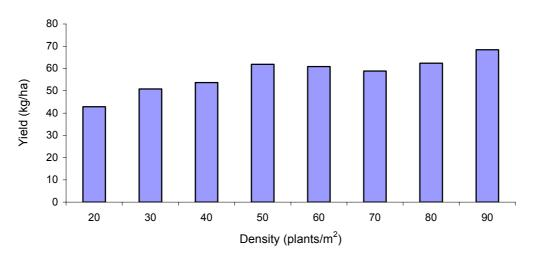


Fig. 2. Effect of plant density on anise (Pimpinella anisum L.) yield.

In another study, weed species and the effect of some herbicides were identified in anise fields in the Aegean region of Turkey. The most important species are as follows: *Chenopodium album, C. glaucum, Centaurea cyanus, Convolvulus arvensis, Chondrilla juncea, Chonringia orientalis, Coronilla scorpioides, Cynodon dactylon, Euphorbia exigua, Gallium tricorne, Geranium dissectum, Hypocum procumbens, Lathyrus aphaca, Lithospermum arvense, Polygonum aviculare, Polygonum sp., Ranunculus arvensis, Sinapis arvensis, Tragopogon sp., Vicia sp. (Otan <i>et al.* 1993). The effects of herbicides used in this study varied with years and locations; however the highest yield was obtained with mechanical weed control methods.

## Caper (Capparis spinosa L.)

Experiments were conducted on caper (*Capparis spinosa* L.) during 1991-1993. Several experiments on germination and sowing methods were conducted to find out the best method to grow caper. Direct seed sowing in the field was not suitable. Instead, sowing non-stratified seeds in raised seed beds and transplanting seedlings were the best methods (Otan and Sari 1994).

In another study made between 1997 and 1999, yield and morphological characteristics of a caper population were assessed. There were significant variations among caper plants for yield (ranging 0-87 g), number of primary branches (2-12), primary branch length (50-164 cm) and canopy width per plant (80-260 cm) (Table 1). In addition, there were significant positive correlations between the following characters: yield and number of primary branches, branch length and canopy width. The plants in the population had three growth types (prostrate, semi-erect and erect) in the proportions 51%, 29% and 20%, respectively (Sari *et al.* 2002).

Yield (g)	F (%)	No. of primary branches	F (%)	Primary branch length (cm)	F (%)	Canopy width (cm)	F (%)
0	8	5<	4	50-80	24	100<	1
11-30	71	5-10	87	80-110	40	100-150	20
31-50	11	>10	9	111-150	32	151-200	45
51-60	5			>150	4	200-250	32
61-80	4					>250	2
>80	1						

**Table 1.** Yield, number and length of primary branches and canopy width intervals and frequencies (F) of a caper (*Capparis spinosa* L.) population

The germination rate for untreated caper seeds is quite low. Some seed treatments were tested to increase germination. Freshly harvested seeds of the year 1999 germinated at 29% when immersed for 12 h in 2000 ppm GA<sub>3</sub>. In control seed lots the germination rate was only 1% (Fig. 3).

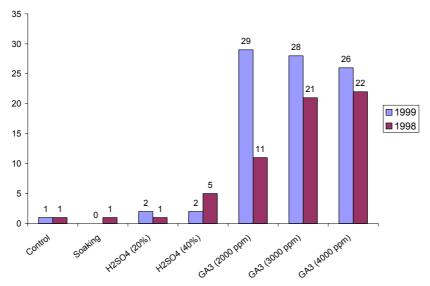


Fig. 3. Effect of different seed treatments on germination of caper (Capparis spinosa L.) seed lots.

## Oregano (Origanum onites L.)

The effects of three levels of nitrogen application (0, 60, 120 kg/ha) and four different planting patterns on *Origanum onites* L. were investigated for three years (between 1991 and 1993) in three locations. Green herb and drug leaf yield and essential oil percentage were measured. Yields and essential oil percentage were generally highest at 45 x 15 cm with an application of 60 kg/ha nitrogen (Table 2).

Table 2. The effects of four planting patterns and three nitrogen levels on green herb and drug leaf
yields and essential oil percentage of oregano (Origanum onites L.)

	Green herb yield (kg/ha)	Drug leaf yield (kg/ha)	Essential oil (%)
Planting pattern	· - ·		
45 x 15 cm	26520	5210	2.93
70 x 10 cm	23320	4580	2.96
22.5 x 30 cm	25570	5170	2.91
25 x 20 cm	25070	4880	2.89
N level			
No	24060	4800	2.93
N <sub>60</sub>	25270	4990	2.97
N <sub>120</sub>	26030	5100	2.88

In another study, a sample of 52 *Origanum* spp. were collected from 12 provinces situated in the Aegean and West Mediterranean regions of Turkey. Samples of 10 species (*O. sipyleum* L., *O. onites* L., *O. majorana* L., *O. vulgare* L., *O. saccatum* P.H.Davis, *O. syriacum* L., *O. hypericifolium* O.Schwarz & P.H.Davis, *O. laevigatum* Boiss. and *O. bilgeri* P.H.Davis) and two hybrids (*O. sipyleum* x *O. vulgare* subsp. *hirtum*, *O. onites* x *O. vulgare* subsp. *hirtum*) belonging to *Anatolican*, *Chilocalyx*, *Majarona*, *Prolaticorolla*, *Amaracus* and *Origanum* sections were investigated for 40 characters (Kıtıkı *et al.* 1997). The chromosome numbers of *O. vulgare*, *O. sipyleum* and *O. onites* were found as 2n=30. The samples could not be distinguished by their cytological characters. Principal component analysis (PCA) was applied on morphological and anatomic characters. According to PCA results, the *Anatolican* section formed a distinct group from the main group which consists of other sections and hybrids.

A breeding programme has been continued on *O. onites* L. since 1992. Initiation material was constituted by 5000 single plants originating from different locations in western and southwestern Turkey. Today, two groups of selected lines consisting of four and three lines having similar morphological and agronomic characters, high yield and quality, are grown to develop two synthetic lines. There will be two commercial synthetic varieties in a few years.

#### Sage (Salvia officinalis L.)

The effect of nitrogen application (0, 80 and 160 kg/ha) and six different cropping systems on *Salvia officinalis* L. (common sage) were investigated in three locations for three years, between 1991 and 1993. Green herb, drug herb, drug leaf, essential oil %, essential oil yield, dry matter, plant height, plant nutrient composition (Mg, N, Na, K, Ca and P) and composition of essential oil were examined. Only the results for drug leaf yield and essential oil % are presented here (Table 3).

		Row space						
		45 cm	70 cm	11.5 cm	22.5 cm	12.5 cm	25 cm	Mean
Drug leaf yield	N <sub>0</sub>	9560	7650	7510	7560	7550	7690	7920
(kg/ha)	N <sub>80</sub>	9350	7530	8860	8560	8680	8810	8630
	N <sub>160</sub>	9400	7570	7850	8130	8040	8800	8300
	Mean	9440	7580	8070	8080	8090	8430	8280
Essential oil	N <sub>0</sub>	1.89	1.90	1.88	1.91	1.85	1.83	1.88
(%)	N <sub>80</sub>	1.83	1.81	1.89	1.85	1.87	1.96	1.87
	N <sub>160</sub>	1.84	1.76	1.81	1.81	1.80	1.88	1.82
	Mean	1.85	1.82	1.86	1.86	1.84	1.89	1.85

**Table 3.** The effects of six planting patterns and three nitrogen levels on drug leaf yields and essential oil % of sage (*Salvia officinalis* L.)

## Lemon balm (Melissa officinalis L.)

Eleven lemon balm (*Melissa officinalis* L.) populations originating from different sources in Turkey and European countries were investigated for three years in two ecologically different locations, Menemen and Bozdağ, to find out the populations giving high quality and yield. There were significant variations between locations, years and populations for yield and quality characters. The ecology was highly suitable in Menemen to grow lemon balm successfully and almost all yield and quality characters at Menemen were significantly higher than those in Bozdağ (Table 4). The growth of populations in this study increased after the first year of trials in both locations; therefore all aspects of yield were significantly higher in the second and third years of trials compared with the first year. The populations

numbered 9 and 7, originating from Germany and Romania respectively, had high yield and quality and were the two most promising populations for lemon balm cultivation in these locations.

 Table 4. Yield and quality characters of lemon balm (*Melissa officinalis* L.) in two locations (Sarı and Ceylan 2002)

Location	Plant height (cm)	Green herb yield (kg/ha)	Drug leaf yield (kg/ha)	Essential oil (%)
Menemen	47.58	28690	4969	0.067
Bozdağ	20.73	4160	900	0.036

The main component of the essential oil of the lemon balm was geranial in both locations and geranial concentration averaged over years and populations was 38.13% in Menemen and 53.68% in Bozdağ. Hence, Menemen ecological conditions were quite suited to growing lemon balm with a high yield and quality and the populations originating from Romania and the Ege University Agricultural Faculty (Germany) were especially recommended to growers.

## Mint (Mentha spp.)

A sample of 232 different mint (*Mentha* spp.) populations were collected from different regions of Turkey in collaboration with the Turkish Extension Service and conserved in a field genebank at AARI. Mint populations in the conservation field were characterized using morphological and yield parameters. Results were as follows: total green herb ranged 10 160-168 240 kg/ha, drug herb yield 3760-46 760 kg/ha, drug leaf yield 1000-28 000 kg/ha, and plant height 28-116.5 cm.

#### Sideritis spp.

A sample of 68 *Sideritis* L. was collected from 12 provinces of Aegean and Mediterranean regions (Otan *et al.* 1994). Morphological, anatomical and cytological characters of 20 species belonging to *Empedoclia* and *Hesiodia* sections were examined. Chromosome numbers were found to be 2n=28 for species of the *Hesiodia* section and 2n=32 for those of the *Empedoclia* section. Submetacentric chromosomes were found on *S. leptoclada* and some samples of *S. perfoliata*. Hairy and glabrous samples of *S. perfoliata* were also different according to centromer position of their chromosomes. Chromosome 1B was observed for *S. tmolea*. There was intra- and interspecific diversity for stem, pollen and leaf characters. PCA was applied to morphological and anatomical characters. According to PCA the *Hesiodia* section.

The interest and demand for *Sideritis* species is increasing nowadays because of their antioxidant properties. Hence a new research project was initiated in 2002 to determine optimum plant density and agronomic characters of *S. perfoliata*, one of the most promising species for cultivation.

#### Dye plants

Synthetic dyes were invented in the 19<sup>th</sup> century and replaced natural dyes owing to their easy application, high fastness and vibrant colours. However, it is realized that synthetic dyes may harm the environment. Environmental concern and interest for environmental protection and conservation has increased since the 1980s. As a consequence, interest and demand for natural dyes and items coloured with them such as carpets, rugs and foods have also increased since that time. However, dye plants are not cultivated but collected from the wild, with damage to natural habitats.

A new research project was started to conserve natural habitats and obtain standard natural dye extracts. Agronomic and chemical characters and dying properties of three dye plants, woad (*Isatis tinctoria*), madder (*Rubia tinctorum*) and weld (*Reseda luteola*), providing three main colours (blue, red and yellow, respectively) will be investigated.

## Indigenous knowledge

The indigenous knowledge on usage of MAPs as folk remedies is getting lost owing to migration from rural to urban areas, industrialization and changes in life style. The Aegean region in Turkey is one of the areas most affected by industrialization. A new project was initiated to collect and record the information on MAPs used as folk remedies.

## Possible cultivation methods for orchid species

The use of salep (ground orchids bulbs) has a long history in Turkey. It is estimated that about 20 million orchid bulbs are collected annually in Turkey. This figure clearly shows that population density decreased dramatically due to annual harvesting from the wild. A new research project aims to find out cultivation methods for salep orchids.

## **Genebank activities**

Target areas and species are determined every year. Herbarium samples collected from those areas are submitted to the genebank. In addition, seed multiplication is carried out for seed lots having insufficient or weak germination rates. Characterization and evaluation studies for selected species are also conducted for the genebank.

## Seminars and training courses

Seminars and training courses on MAP cultivation for Extension Service experts and farmers are held at AARI every year. The number of trainees ranges between 10 and 50 from year to year.

## Conclusion

There are many plant species in the world with medicinal properties. However, almost all MAPs are neglected or underutilized and insufficiently documented. Cultivation of MAPs is limited and most are wild crafted, causing degradation of natural habitats. Therefore, a need for conservation is arising for many species. The number of research activities, scientists studying MAPs and species investigated should be increased to produce information and better understanding to conserve MAPs. An international network storing information on MAPs should be established for better use of MAPs and sharing related information.

## References

- Başer, K.H.C. 1998. Tıbbi ve aromatik bitkilerin endüstriyel kullanımı [Industrial use of medicinal and aromatic plants]. TAB Bülteni 13-14:19-43. Anadolu Üniversitesi, Eskişehir, Turkey.
- Kıtıkı, A., T. Kesercioğlu, A. Tan, M. Nakiboğlu, H. Otan, A.O. Sarı and B. Oğuz. 1997. Ege ve Batı Akdeniz Bölgelerinde yayılış gösteren bazı Origanum L. türlerinde biyosistematik araştırmalar [Biosystematic research on some Origanum L. species in the Aegean and western Mediterranean regions in Turkey]. Anadolu J. of AARI 7(2):26-40.
- Otan, H. and A.O. Sarı. 1994. Kapari (*Capparis spinosa* L.)'de Fide Yetistirme Teknigi Üzerinde Bir Arastirma [Research on seedling production techniques of caper (*Capparis spinosa* L.)]. Tarla Bitkileri Kongresi, 25-29 Nisan 1994 [Field Crops Congress, 25-29 April 1994], Bornova, Izmir, Turkey.

- Otan, H., A.O. Sarı, M. Nakiboğlu and H. Aydın. 1994. Türkiye'den toplanan bazı *Sideritis* L. türlerinin floristik kayıtları [Floristic records of some *Sideritis* spp. collected in Turkey]. Anadolu J. of AARI 4(2):22-36.
- Otan, H., A. Uzun, A.O. Sarı, N. Çarkaci, I. Serim and E. Bayram. 1993. Anason (*Pimpinella anisum* L.)'da Yabanci Ot Mücadelesi Üzerinde Arastirmalar [Research on weed control of anise (*Pimpinella anisum* L.)]. Türkiye 1. Herboloji Kongresi, 3-5 Subat 1993 [First Turkish Herbology Congress, 3-5 February 1993], Adana, Turkey.
- Sarı, A.O. and A. Ceylan. 2002. Yield characteristics and essential oil composition of lemon balm (*Melissa officinalis* L.) grown in the Aegean Region of Turkey. Turk. J. Agric. For. 26:217-224.
- Sarı, A.O., D. Kahraman, B. Oğuz and A. Kıtıkı. 2002. Menemen ekolojik koşullarında yetiştirilen kapari (*Capparis spinosa* L.) populasyonunun verimi ve morfolojik özellikleri [Yield and morphological characters of a caper (*Capparis spinosa* L.) population grown under Menemen ecological conditions]. Anadolu J. of AARI 12(1):27-36.

## Medicinal and aromatic plant production in the United Kingdom

#### **Rosemary** Cole

National Herb Centre (NHC), Banbury, United Kingdom

Natural solutions are increasingly being sought to agrochemical, pharmaceutical and food issues and the market for herb products is growing rapidly, putting an additional strain on resources as many herb species are wild harvested. A report by Lange (1998) claimed that 70-90% of herbal products imported into Germany are wild harvested. Current production of herbs in the UK occupies a relatively small area (ca. 4000 ha), mostly of culinary herbs. Herb companies still import large quanitites of herbs which could be grown and there is considerable potential for expansion to provide industrial raw materials. In order to realize this potential and thus meet the UK government's policy aim of encouraging the development of crops for industrial applications, a number of projects have been initiated. But evidence of the biological activity of these materials, the feasibility and economics of UK production of these crops needs to be obtained.

A number of factors have been shown to influence the yield and composition of essential oils and bioactives from herb crops. These include genetics (origin, variation), morphogenesis (leaf position and age, harvest, flowering), environment (temperature, day length and light intensity) and finally agricultural practices (nutrition, irrigation, propagation, harvesting and extraction). Selection of plant material and the optimization of agricultural practices is vital for the production of high quality herbs, essential oils and extracts. The need to know how the crop has been produced (traceability of raw materials) and concern over the quality of imports (pesticides, heavy metals) suggests there is scope to supply extracted natural products from herbs grown in the UK to provide high quality raw materials for industry. There is potential to develop the UK herb industry, which encompasses a number of small- and medium-sized companies, if they meet the stringent specifications, supply chain and quality requirements. It is possible to capitalize on this opportunity with a better knowledge of cultivar selection, how herbs can best be grown under UK conditions and by developing new techniques which may lead to safer and more efficient extraction of natural products.

Below are three projects in which the National Herb Centre is involved.

**The Rapfi project** (*Rosemary antioxidants for the pharmaceutical and food industries*) is part of the Competitive Industrial Materials from Non Food Crops (CIMNFC) programme and is a collaboration between the National Herb Centre (NHC), Department of Biology at the University of Reading, Department of Sonochemistry at the University of Coventry, J.K. Kings of Coggeshall (Seedsmen), Advanced Phytonics (Extraction), Langford Electronics (Ultrasonic equipment) and Checkmate (Audit trail). The project objectives are to select rosemary accessions for high antioxidant activity, enhance antioxidant activity through the use of elicitors, produce a predictive model relating antioxidant activity to UV radiation, to develop an affordable extraction process and produce an audit trail for the whole production process.

Accessions of *Rosmarinus officinalis* were collected from throughout Europe. In total 80 accessions have been trialed and analyzed at the National Herb Centre. Results have shown that antioxidant potential as measured by the free radical scavenging activity and chain propagation correlated with carnosic acid (r=0.82 and 0.53 respectively). Rosemary antioxidants also reduced production of "off flavours" such as hexanal. Rosemary accessions were therefore selected for antioxidant activity by screening for carnosic acid concentration. Field trials (30 accessions and 6 replicates) had been planted September 1999 in three

different areas of the UK. Analysis of samples showed that plants were reproducible at sites and between sites for carnosic acid. In addition there was a fourfold range of carnosic acid analyzed between low and high carnosic acid producers. Six high-yielding accessions were selected and propagated (1000 plants) to provide for larger scale field trails at the three sites, planting in spring 2001 for harvest in 2002.

Factors affecting the concentration of carnosic acid and antioxidant activity have been investigated using abiotic and biotic elicitors and also the effects of water stress. In addition the essential oil profiles and yields have been compared with the concentrations of antioxidants to determine whether there is a "trade off" in production.

**The Phytoderm project** (*Optimized production and extraction techniques for consistent yield and quality of skin-protecting phytochemicals*) is also part of the CIMNFC programme and is a collaboration between ADAS, NHC, Molecular Nature Ltd., University of Leeds, Express Separations, Boots PLC, Cornwall College and Hydroponic Herbs. The project is investigating the effects of root polysaccharides of *Astragalus membranaceus* and *Althaea officinalis* on cell surface markers, their skin healing and anti-ageing properties. For both plants, the identity and structure of the active compounds is largely unknown, and will greatly affect the optimal extraction protocol. UV absorbers are important to reduce UV-mediated skin ageing, photoallergenic reactions and even skin cancer. Preliminary evidence suggests that both *Althaea* and *Astragalus* roots contain unusual UV-absorbing compounds.

Hydroponic or soil-less culture techniques are being investigated to enable greater control over production, significantly increasing biomass yield per unit time and content of active compounds and with less variability in a range of plants grown for phytochemicals.

**Antimicrobial and pesticidal properties of herbs:** this project is funded by the Department of Food and Rural Affairs (DEFRA). Herbs and herb extracts have been implicated as pesticidal and antimicrobial replacements for synthetic materials. The scientific literature is overflowing with references to the pesticidal properties of plant-derived chemicals but the variety of ways in which this data has been generated makes it difficult to assess relative potencies and therefore the most promising candidate materials. In addition to their activity as insecticides, many herb oils have been implicated as potential antiobitics/preservatives, although few reports of controlled quantitative work can be found in the literature. Before any of the legislative and political issues surrounding these issues can be addressed, a good scientific basis for these claims needs to be established. This project is investigating the role of the major and minor components of essential oils of four UK-grown herbs to establish the proof of efficacy over a range of organisms, to establish the active component(s) and to allow prediction of the most promising species and chemotypes for further exploitation.

#### Reference

Lange, D. 1998. Europe's medicinal and aromatic plants; their use, trade and conservation. Traffic International, Cambridge, United Kingdom. 77pp.

# Genetic resources of medicinal and aromatic plants of Yugoslavia – current situation and further prospects

## Zora Dajić

Faculty of Agriculture, University of Belgrade, Belgrade-Zemun, F.R. Yugoslavia<sup>19</sup>

## Introduction

During the last decades the demand for medicinal plant raw material has rapidly increased, especially in developed western countries. This is due to the recent tendency of pharmaceutical companies to process the natural, often cheaper, raw material, but also to a "modern human conscience" for development of alternative healing methods, such as aromatherapy and homeopathy. The increased use of medicinal and aromatic plants (MAPs) in the last decades of the 20<sup>th</sup> century was motivated by both emotional and rational factors (Lewington 1990; Lange 1996, 1998). (The natural products of MAPs are believed to have no adverse effects, be less toxic and more appropriate for healing). According to recent data of Traffic International (Lange 1998) the import of MAPs into European countries increased by 21% in the period 1992-1996.

Significant and usually secure income generated by the sale of MAPs results in a strong decline in the natural medicinal flora caused by enormous and/or unprofessional exploitation. In ecologically suitable environments of southeastern and eastern European countries, the main exporters of cheap and good quality plant raw material, there is a trend towards the endangering or complete elimination of many important medicinal species. The great floristic richness and mapping of certain medicinal plant habitats in Serbia (Kišgeci *et al.* 1997; Dajić and Kojić 1997, 1998, 1999; Dajić *et al.* 2000; Kišgeci and Sekulović 2000; Dajić and Fabri 2001) enable their exploitation, but simultaneously draw attention to the need for protection of medicinal plant resources in the wild. Therefore this situation requires changes in the legislation of MAP protection and an increase in their production.

## Biogeographic situation of Yugoslavia and elements of biodiversity

Yugoslavia is characterized by a huge geographic and biological diversity reflected in the richness of its indigenous flora which exists as various vegetation formations of terrestrial and aquatic ecosystems.

Yugoslavia is part of the Balkan Peninsula. Its whole territory covers 102 173 km<sup>2</sup>, with five main biogeographic regions: (i) Mediterranean, (ii) central European, (iii) pontic, (iv) boreal and (v) central-south European mountainous (Meusel *et al.* 1965; Walter 1983; Stevanović 1994).

Dominant ecosystems (biomes) in Yugoslavia include deciduous forests, steppes, coniferous forests, meadows and alpine "tundra", as well as the Mediterranean and sub-Mediterranean vegetation distributed in the coastal region of Montenegro.

Yugoslavia is considered one of the 158 world biodiversity centres, based upon the total number of plant species (including mosses) (more than 4700). The main factors of such floral diversity are: historical background, geographical position, climate, relief (with three main areas: the Panonnian plain, hilly-mountainous region and coastal region of Montenegro), presence of streams, etc.

According to the most recent estimates (Stevanović *et al.* 1995) the flora of Serbia contains 3662 taxa (and an estimated additional 120 taxa), i.e. 3272 species and 390 subspecies, which

<sup>&</sup>lt;sup>19</sup> Country name changed to Serbia and Montenegro in February 2003. The denomination Yugoslavia (or F.R.Y.) is kept in the present text as it was at time of meeting and preparation of this paper.

makes Serbia a country with very high floristic diversity and density per unit area compared to other European countries. All plant species are included in 141 families and 766 genera.

In addition to its position in the Balkans, Serbia also occupies the southeastern part of the Pannonian plain in the Vojvodina region. It is thus divided into two distinct geographical and orographic entities which are, though separated by the rivers Sava and Danube, interconnected by lowland hilly peripannonian Serbia. These basic geographical and landscape entities have determined the characteristics of the Serbian flora and vegetation, as well as the differences between the plants distributed in these two micro-regions of Serbia.

Montenegro covers a territory of 13 812 km<sup>2</sup>. A total of 3136 plant taxa (2920 species with 216 subspecies) have been recorded (Stevanović *et al.* 1995) belonging to 804 genera and 151 families. The floristic richness of Montenegro can be explained by various causes, including geography (presence of coasts and mountains), historical and other factors.

According to the total plant species number per territory size (LogS/LogA), Yugoslavia ranks fifth among European countries, Serbia eighth and Montenegro first.

Considering the vegetation diversity of Yugoslavia, over 600 individual plant communities have been identified, including forests (deciduous and coniferous), steppes, Mediterranean vegetation, meadows, pastures, vegetation of sand dunes and saline soils, swamps, alpine tundra, etc.

MAP diversity is also quite high. More than 700 species are considered as medicinal (Sarić 1989), which accounts for 17.29% of the total flora. Among those, 420 plant species are officially registered (10.75% of the total flora), while 279 are to be found in Serbian markets. Medicinal plants of Yugoslavia encompass 89 families, of which the following should be quoted: Lamiaceae (41 species), Asteraceae (40), Apiaceae (20), Ranunculaceae (19), Scrophulariaceae (17), Malvaceae (15), Rosaceae (15), Brassicaceae (10), Polygonaceae (10), etc.

#### Significance of natural resources

Meadows and forests are the main resources of indigenous medicinal and aromatic plants.

A recent analysis of MAP distribution in Serbian forests (Obratov *et al.* 2002) showed that in oak communities (ass. *Quercetum frainetto-cerris,* the most common forest community of Serbia), a total of 123 plant species have been identified, including 53 medicinal plants. Some of the most important medicinal plants in oak forests are the following: *Achillea millefolium, Acer tataricum, Ajuga reptans, Campanula glomerata, Crataegus monogyna, Cornus sanguinea, Euphorbia cyparissias, Filipendula hexapetalla, Sorbus aucuparia*, etc.

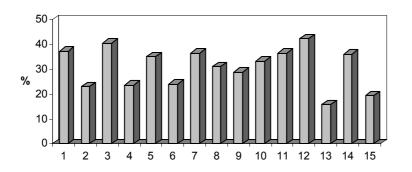
At higher altitudes, above the oak zone, beech forests (ass. *Fagetum montanum*) are well developed. This association is present on two parent rocks: limestone and silicate. Different plant species are found on different types of parent rock. On limestone 45 medicinal plants were identified, of which 4 are recommended for exploitation: *Veronica officinalis, Tamus communis, Clematis vitalba* and *Corylus avellana*. On silicate parent rock 15 different medicinal plants were identified, of which two are of greater significance: *Calamintha officinalis* and *Asarum europaeum*.

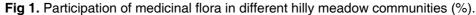
The approximate total number of medicinal plant species present in Serbia is 400, with 122 medicinal plants in beech forests (about 30%).

Meadows and pastures of Serbia have not been sufficiently utilized, although they have great potential for cattle breeding. The total area covered by grasslands in Serbia is about 1.65 million ha. They are widespread in very diverse ecological conditions, occurring at different altitudes and on various forms of relief, soil type, climate, etc. Therefore, meadow vegetation comprises many plant communities differing in floristic structure, stability and type of succession. Besides agriculture, they may serve as a main source for medicinal plant exploitation and as a natural genebank of various populations suitable for further cultivation and selection. The majority of medicinal plants grow spontaneously in meadows, sometimes forming very abundant groups. Intensive utilization of medicinal plants has led to a diminution of many plant populations and even disappearance of some species.

More than 200 MAPs growing in the meadows and pastures of Serbia were classified into 136 genera of 49 families with a predominance of hemicryptophytes (65.91%) and geophytes (10.23%) (Dajić *et al.* 2000).

The participation of MAPs in the entire floristic spectrum of the best developed meadow/pasture communities of hilly-mountainous regions in Serbia ranges from 21.7% to less than 50% (Dajić *et al.* 2000) (Fig. 1).





- 1. Agrostietum vulgaris
- 2. Asperuleto-Agrostietum vulgaris
- 3. Agrostio-Festucetum valesiaceae
- 4. Festucetum valesiaceae
- 5. Rhinantho-Festucetum valesiaceae
- 6. Festuco-Chrysopogonetum grylli
- 7. Thymo-Chrysopogonetum grylli
- 8. Chrysopogonetum grylli

- 9. Chrysopogonetum pannonicum
- 10. Danthonietum calycinae
- 11. Cynosuretum cristati
- 12. Inulo salicinae-Calamagrostietum epigeio
- 13. Artemisio-Salvietum officinalis
- 14. Brometum erecti
- 15. Koelerietum montanae

Regarding the potential of MAP utilization in Yugoslavia, it should be stressed that except hilly-mountainous region of Yugoslavia, which are rich in various types of forests and meadows, very important MAP resources are found in the northern lowland part of Serbia (Vojvodina) and the coastal region of Montenegro.

The area of Vojvodina is very suitable for MAP production because of its favourable environmental conditions (climate and soil). The commonest cultivated MAPs in this region are: chamomile, dill, mint, sweet marjoram, parsley, tarragon, marshmallow, celery, valerian, lemon balm, poppy, sage, black mustard, coriander, thyme, etc.; a significant number of wild MAPs has been also registered (Kišgeci and Sekulović 2000).

In Montenegro, collecting and processing of MAPs is a long tradition. Among wild MAPs, many of which belong to the Mediterranean and sub-Mediterranean floristic element, the following could be stressed: sage (*Salvia officinalis*), lavender (*Lavandula vera*), thyme (*Thymus* sp.), absinthe (*Artemisia absinthium*), xeranthemum (*Helichrysum arenarium*), oleander (*Nerium oleander*), rosemary (*Rosmarinus officinalis*), olive (*Olea europea*), jasmine (*Jasminum officinalis*), seaside onion (*Scilla maritima*), pyrethrum (*Chrysanthemum cinerariaefolium*) and many others (especially members of the Labiatae).

#### In situ conservation

Legislation on MAP protection and conservation in F.R.Y. is directly connected with environmental protection in general. In this sense, the work on the ratification and implementation of different IUCN, CITES and UNESCO international conventions (Agenda 21, Rio Declaration, United Nations 1992; European Community Environment Legislation 1992; Bern Convention 1982; Council Regulation No 338/97, 1996; etc.) was of great importance.

Since 1993, legislative means and laws at both federal and republic levels were implemented in the domain of MAP protection and exploitation, such as the *Resolution of policy of environmental protection* (1993), *Resolution of policy of biodiversity maintenance* (1994), *Law of environment protection* (1993), *Law of protection of organisms rare in the nature* (1993) and *Direction of control, utilization and turnover of wild plant and animal species* (1993, 1996, 1999). All rare species (including MAPs) were categorized into the IUCN groups (EX = extinct, EW = extinct in the wild, CR = critically endangered, VU = vulnerable, etc.).

Some important endangered and vulnerable MAPs of the Yugoslav flora are: *Drosera* rotundifolia L., Gentiana punctata L., Gentiana lutea L., Prunus laurocerasus L., Acer heldreichii Boiss., Pinus mugo Turr., Acorus calamus L., Adonis vernalis L., Helichrysum arenarium DC., Lycopodium clavatum L., Menyanthes trifoliata L., Orchis militaris L., Ruta graveolens L. and Veratrum album L.

The collecting of species listed in the Red Book is strictly forbidden (Box 1).

The *Direction of control, utilization and turnover of wild plant and animal species* also lists precisely the quantities of certain species whose collection is allowed (together with proposed collecting methods), as well as the list of species whose collecting is forbidden (not only species from the Red Data Book, but also other endangered and vulnerable MAPs).

After adoption of the *Direction of natural rarities protection*, 17.7% of the species of the total Yugoslavian flora is under state control.

Currently 10 big national parks of Yugoslavia cover the main zones of western Serbia and almost all zones in Montenegro, whereas eastern Serbia and the Mediterranean part of Montenegro are still not sufficiently protected.

Among various activities that have to be undertaken urgently regarding nature protection, MAPs included, the following will be stressed:

- Implementation of the international conventions and partition of responsibility
- Identification of biodiversity components (natural goods of extraordinary significance for F.R.Y.)
- Monitoring
- Information systems
- Sustainable utilization of natural resources
- Conditions of access to MAP genetic resources (export, import, trade)
- Information exchange
- Prevention of massive exploitation through cultivation of endangered MAPs.

## Box 1. MAPs from the Red Data Book of Serbia

#### **1. EXTINCT TAXA**

#### 1.1 Globally extinct taxa

- Althaea kragujevacensis Pančić
- Althaea vranjensis Diklić

#### 1.2 Extinct taxa from Serbia

- Aconitum toxicum Reichenb. subsp. toxicum
- Crocus banaticus Gaz
- Iris aphylla L.
- Salvia nutans L.

#### 2. TAXA THOUGHT TO BE EXTINCT

- Achillea ptarmica L.
- Aconitum anthora L.
- Phlomis pungens Willd.
- Stachys serbica Pančić

#### **3. CRITICALLY ENDANGERED TAXA**

#### 3.1. Globally critically endangered taxa

- Achillea alexandri-regis Bornm.& Rudski
- Artemisia pancicii (Janka) Ronniger subsp. pancicii
- Crocus rujanensis Randjelović & D.A.
- Gentiana pneumonanthe L. subsp. nopcsae T. Wraber
- Nepeta rtanjensis Diklić & Milojević

#### 3.2. Critically endangered taxa

3.2.1. Taxa with populations containing less than 50 mature individuals

- Paeonia officinalis L. subsp. banatica Soo
- Colchicum macedonicum Košanin
- Primula auricula L. subsp. serratifolia

#### 3.2.2. Taxa with populations containing between 50 and 250 mature individuals

- Stachys milanii Pančić
- Allium paczoskianum Tuzson
- Cypripedium calceolus L.
  - Scopolia carniolica Jacq.
- 3.2.3. Taxa with populations containing over 250 mature individuals
  - Allium cyrilli Ten.
  - Betula pubescens Ehrh. subsp. carpatica Willd.
  - Glycyrrhiza glandulifera Waldst. &Kit.
  - Iris humilis Georgi

-

- Sideritis scardica Griseb.
- Swertia perennis L.
- Achillea ochroleuca Ehrh.
- Allium atroviolaceum Boiss.
- Artemisia austriaca Jacq.
- Helichrysum arenarium (L) Moench. subsp. arenarium
- Primula halleri Honckeny
- Helichrysum plicatum DC subsp. plicatum

## Ex situ conservation

It is foreseen that in the near future emphasis will be put on preservation and conservation of various MAP genetic resources. Several state institutions, together with non-governmental organizations and the private sector, have already been included in attempts to maintain MAP diversity, such as the Federal Ministry of Agriculture, Federal Institute for Plant and Animal Genetic Resources which does the collecting, Federal Department for Nature Protection, Institute for Medicinal Plants Research "Josif Pančić" (Belgrade), Institute of Field and Vegetable Crops (Novi Sad) – Department for Medicinal Plants (Bački Petrovac), Faculties of Biology, Faculties of Agriculture (Universities of Belgrade, Novi Sad and Niš), etc.

*Ex situ* conservation of MAPs is a very important activity. It includes field collections, herbaria, seeds and *in vitro* cultures in various institutes and faculties and especially in the Bank of Plant Genes of Yugoslavia. So far, 459 different genotypes (cultivars and populations) of 190 MAPs have been collected (Kisgeči and Sekulović 2000).

Besides the MAP field collection already established at the Institute for Medicinal Plants Research in Pančevo, near Belgrade, some attempts are currently being undertaken in order to establish a new collection in the hilly-mountainous region of Serbia where the majority of the indigenous medicinal flora grows.

Additional activities for *ex situ* conservation of MAP genetic resources are conducted by the Biological Institute in Belgrade in terms of *in vitro* propagation of many MAP species such as *Gentiana* sp., *Centaurim umbellatum*, *Iris* sp., *Digitalis* sp., *Blackstonia perfoliata*, *Frangula alnus*, *Satureja* sp. and many others. It is expected that endangered and vulnerable medicinal plants will be more intensively included in programmes of *in vitro* propagation both by this and other scientific institutions.

During the period 2001-2002, the team of scientists at the Institute for Medicinal Plants Research "Dr Josif Pančić" has exploited a number of types of terrain in Serbia and Montenegro in order to fulfil the needs of the Bank of Plant Genes of F.R.Y. and preserve existing plant germplasm. Additional activities were focused on collecting herbarium specimens and plant samples for further reintroduction, chemical screening and creation of pharmacognostic maps.

## Activities required for MAP protection and conservation

Besides the official legislative, multidisciplinary MAP research and the establishment and development of the MAP collection by the Bank of Plant Genes, other activities should be pursued to improve the current situation on MAP protection and conservation, such as:

- Investigations on possibilities for reintroduction and breeding of the most endangered wild medicinal and aromatic plants;
- Reproduction and multiplication of vulnerable and endangered species directly in natural habitats either by sowing or by vegetative propagation;
- Protection of MAP habitats where the most endangered medicinal plants are present;
- Limited and controlled collecting;
- Substitution of MAP collecting with production on plantations and *in vitro* propagation;
- Education programmes for collectors, breeders and other interested parties;
- Supervision and inspection at all levels.

#### Production and processing of MAPs in Serbia

The big demand for medicinal and aromatic species keeps increasing as a consequence of irregular and uncontrolled gathering and exploitation. This imposes the need for cultivation, production, breeding and processing of these plants. For example, before the sanctions, Serbia was one of the biggest exporters of medicinal plants (chamomile, St John's worth, gentian, marshmallow, etc.) with a total average amount of about 1000 tonnes of raw material exported per year, and an income of up to 11 million US\$ (Dajić 2001). However, this position was lost and other countries from eastern and central Europe (Bulgaria, Hungary, Slovakia, etc.) appeared on the world market. Medicinal plants from Serbia have been exported mainly into European countries (80.26%) and USA and Canada (19.74%) (Sekulović 1999).

Although the collecting of medicinal plants from the wild is the easiest, cheapest and fastest way to obtain desirable amounts of medicinal plant raw material, this approach is not desirable.

There are no accurate data on the quantities of medicinal plants collected annually. Approximate amounts of MAPs gathered from the nature are given in Table 1.

Species collected	With permission	Without permission	%
	(A)	(B)	(B/A)
Achillea crithmifolia W.K.	420	38	9
Achillea millefolium L.	6538	300	4.5
Agrimonia eupatoria L.	7713	6573	84.4
Althaea officinalis L.	10782	1802	16.7
Angelica sylvestris L.	204	204	100
Arctostaphylos uva-ursi L.	8942	4242	47.4
Arctium lappa L.	1350	200	14.8
Artemisia absinthium L.	6112	4812	78.7
Asarum europaeum L.	1383	33	2.3
Betula pendula Roth.	3400	450	13.2
Centaurium erythraea Rafn.	1538	596	38.7
Crataegus oxyacantha L.	6600	595	9
Equisetum arvense L.	4819	1019	21
Frangula alnus Mill.	3300	200	6.6
Hypericum sp.	159570	112697	70.6
Juniperus communis L.	438180	70587	16.1
Origanum vulgare L.	6103	1083	17.7
Plantago lanceolata L.	4492	1092	24.3
Polygonum aviculare L.	941	941	100
Primula vulgaris Huds.	2374	1649	69.4
Pulmonaria officinalis L.	2940	1663	56.5
Rosa canina L.	152926	29926	19.5
Sambucus nigra L.	27732	16587	59.8
Satureja montana L.	1325	325	24.5
Satureja kitaibelli Wiercb.	8945	6545	73.1
Taraxacum officinale Webb.	4802	852	17.7
Teucrium chamaedrys L.	-	270	100
Teucrium montanum L.	692	392	56.6
<i>Thymus</i> sp.	13923	3403	24.4
Tilia tomentosa Moench.	9093	1697	18.6
Tussilago farfara L.	432	432	100
Urtica dioica L.	70799	51499	72.7
Vaccinium myrtillus L.	365736	45402	12.4

Table 1. Wild medicinal and aromatic plants collected in 1999 (source: Stević and Bjelović 2000)

Despite the significant natural resources (especially in meadows and pastures), a great number of medicinal plant populations have disappeared, while many plants are endangered or have limited distribution and therefore should be cultivated for the sake of nature conservation (Achillea sp., Aconitum sp., Acorus calamus L., Satureja sp., Orchis sp., Gentiana lutea L., Helychrisum arenarium L., Glycyrrhiza glabra L., Gypsophila paniculata L., Angelica archangelica L., Valeriana officinalis L., Ruta graveolens L., Prunus laurocerasus L., Salvia officinalis L., Castanea sativa Mill., Centaurium erythraea Rafn., Colchicum autumnale L., Crocus sativus L., Daphne alpina L., Daphne blagayana Freyer, Drosera rotundifolia L., Arctostaphylos uvaursi Sprengel, Hyssopus officinalis L., Juglans regia L., Adonis vernalis L., Veratrum album L., Menyanthes trifoliata L., Pinus mugo Turr., Primula sp., Vaccinium vitis idaea L., Lycopodium clavatum L., etc.).

Medicinal plant production, especially of species with moderate or low ecological requirements, is totally justifiable in regions where it is not possible or worthwhile to produce the standard crops (rocky, sandy, saline, poor and waterlogged soils, abandoned mountainous pastures, etc.).

MAP cultivation is more sustainable than medicinal plant gathering, which is strictly regulated by law. There are several advantages to MAP cultivation, such as the production of raw material of standard quality, use of available machinery, processing facilities and means of production, more rational use of soil resources, yield planning, financial effects, preservation of species whose collection has been prohibited, etc.). In the near future, these plants will therefore be the main enterprise of primary nurseries and small- and medium-size enterprises of the agricultural sector.

Box 2 lists MAPs with known or partially known cultivation technology and Box 3 those of unknown cultivation technology.

<b>Box 2.</b> Medicinal and aromatic plants with known or partially known cultivation technology and sold on the Serbian market					
Species with known cultivation technology	Species with partially known cultivation technology				
Species with known cultivation technology Althaea officinalis Angelica archangelica Borago officinalis Carum carvi Chamomilla recutita Coriandrum sativum Cynara scolimus Foeniculuma vulgare Glycyrrhiza glabra Hyssopus officinalis Juglans regia Lavandula sp. Levisticum officinale Mentha piperita Melissa officinalis Majorana officinalis Oenothera biennis Pyrethrum cinerariifolium Rosmarinus officinalis Salvia officinalis	Species with partially known cultivation technology Achillea crithmifolia Agrimonia eupatoria Cnicus benedictus Gypsophila paniculata Hypericum barbatum Hypericum perforatum Inula helenium Iris germanica Leonurus cardiaca Malva silvestris Marrubium vulgare Origanum vulgare Ruta graveolens Saponaria officinalis Satureja kitaibelli Satureja montana				
Silybum marianum Thymus serpyllum Valeriana officinalis					
etc.					

Box 3. Medicinal plants with unknown cultivation technology sold on the Serbian market.				
Achillea sp.	Geum urbanum			
Aconitum sp.	Helichrysum arenarium			
Acorus calamus	Hepatica nobilis			
Adonis vernalis	Herniaria glabra			
Angelica silvestris	Herniaria hirsuta			
Allium victorialis	Hyosciamus niger			
Arctostaphylos uva-ursi	Juniperus communis			
Artemisia absinthium	Lycopodium clavatum			
Aruncus dioicus	Menyanthes trifoliata			
Atropa belladonna	Ononis spinosa			
Carlina acaulis	Orchis morio			
Castanea sativa	Pinus mugo			
Centaurium erythraea subsp. erythraea	Potentila erecta			
Colchicum autumnale	Primula elatior			
Convallaria majalis	Primula veris			
Crocus sativus	Prunus laurocerasus			
Daphne alpina	Pulmonaria officinalis			
Daphne blagayana	Ruscus aculeatus			
Drosera rotundifolia	Sambucus nigra			
Digitalis laevigata	Sanicula europaea			
Digitalis ferruginea	Solidago virgaurea			
Digitalis grandiflora	Symphytum officinale			
Digitalis lanata	Teucrium montanum			
Dryopterix filix-mas	Thymus serpyllum			
Fragaria vesca	Vaccinium myrtillus			
Gentiana asclepiata	Vaccinium vitis-idaea			
Gentiana cruciata	Veratrum nigrum			
Gentiana lutea	Verbascum densiflorum			
Gentiana punctata				

The poor tradition of MAP cultivation in our country – less than 5000 ha under such crops (Table 2) – is not an excuse for low investment and insufficient attention to this agricultural sector. Besides production of medicinal plant remedies, seed production and the sale of transplants can also generate a significant income.

Table 2. Estimation of areas cultivated under MAPs in Serbia (source: personal communications from
specialists from the Institute for Medicinal Plant Research and private sector)

Species	Area (ha)	Species	Area (ha)		
Althaea officinalis L.	80-100	Majorana hortensis Moench.	20		
Anethum graveolens L.	500	Malva silvestris L.	10-30		
Angelica archangelica L.	10-20	Melissa officinalis L.	100-300		
Artemisia dracunculus L.	20	Mentha piperita L.	800-1200		
Calendula officinalis L.	50-70	Ocimum basilicum L.	50-70		
Carum carvi L.	50-150	Oenothera biennis L.	20-30		
Chamomilla recutita (L.) Rausch.	600-1000	Origanum vulgare L.	30		
Coriandrum sativum L.	50-200	Petroselinum sativum L.	150-300		
Cynara scolimus L.	400-500	Pimpinella anisum L.	220		
Foeniculum vulgare Mill.	200-250	Salvia officinalis L.	60-100		
Glycyrrhiza glabra L.	10-20	Sinapis alba L.	30-50		
Hypericum perforatum L.	15-20	Thymus vulgaris L.	50-100		
Hyssopus officinalis L.	80-100	Trigonella foenum-graecum L.	30		
Iris germanica L.	10-20	Urtica dioica L.	10-20		
Lavandula angustifolia Ehrh.	20	Valeriana officinalis L.	120-150		
Levisticum officinale Koch.	50-60				
Total: 3255-5700					

Other problems with MAP cultivation are: slow acclimatization, heterogeneous seed material, pest/disease-susceptible plant populations and low yields.

Regarding medicinal plant processing, it is known that the world's annual production of essential oils is at least 45 000 tonnes (Verlet 1993). However, Serbian producers do not operate on the world market because of variable yields and quality and lack of technical information to overcome these problems (Menković *et al.* 1997). The largest quantities of essential oils are obtained from species both indigenous and cultivated in Serbia, such as mint, juniper tree, lemon balm, thyme, chamomile, dill, parsley and valerian.

Only recently, mostly in the private sector, more attention has been paid to essential oil distillation from plants such as *Levisticum officinale, Angelica archangelica, Ocimum basilicum* and *Echinacea angustifolia* (Dajić and Stevanović 2001). Unfortunately, it is very difficult to estimate the amount of essential oils produced annually in Serbia, but it is believed to range between a few hundred kg and up to 10 000 kg.

In developed countries, agriculture produces a surplus of traditional crops and this is to be restricted. Council regulation EEC 1765/92 and its updates established a support system for producers of certain arable crops. Although cereal areas should be reduced, it is permitted to use set-aside land for "non-food" crops; medicinal plants and spices belong to this category, which is not restricted, but supported (Németh 2000).

#### Current research on MAPs and further prospects and goals

In addition to investigations on MAP biology, diversity and population mapping, significant research is conducted on breeding, selection and introduction of wild MAPs (Institute for Medicinal Plant Research, Belgrade; Department for Medicinal Plants, Bački Petrovac; Faculty of Agriculture, University of Belgrade and Novi Sad).

The main achievements in MAP breeding and selection in F.R.Y. are reflected in the number of domestic cultivars (Table 3).

	Species	No. of		Species	No. of
		cultivars			cultivars
1	Achillea millefolium L.	1	26	Majorana hortensis Moench.	4
2	Acorus calamus L.	1	27	Malva silvestris L.	3
3	Agrimonia eupatoria L.	1	28	Melissa officinalis L.	3
4	Althaea officinalis L.	1	29	Mentha x piperita L.	5
5	Anethum graveolens L.	2	30	Mentha spicata L.	1
6	Angelica archangelica L.	2	31	Ocimum basilicum L.	4
7	Artemisia absinthium L.	1	32	Oenothera biennis L.	1
8	Artemisia dracunculus L.	2	33	Origanum vulgare L.	1
9	Borago officinalis L.	2	34	Papaver somniferum L.	1
10	Calendula officinalis L.	1	35	Pimpinella anisum L.	1
11	Carum carvi L.	4	36	Ricinus communis L.	1
12	Chamomila recutita (L.) Rausch.	3	37	Ruta graveolens L.	2
13	Chrysanthemum cinerariaefolium L.	1	38	Salvia officinalis L.	1
14	Cochlearia armoracia L.	1	39	Salvia sclarea L.	2
15	Coriandrum sativum L.	5	40	Satureja hortensis L.	2
16	Cynara scolimus L.	1	41	Satureja montana L.	1
17	Datura innoxia Mill.	1	42	Sideritis scardica L.	1
18	Digitalis lanata Ehrh.	1	43	Silybum marianum (L.) Gaertn.	1
19	Foeniculum vulgare Mill.	5	44	Sinapis alba L.	1
20	Glycyrrhiza glabra L.	1	45	Thymus vulgaris L.	4
21	Gypsophila paniculata L.	1	46	Trigonella foenum-graecum L.	1
22	Hyssopus officinalis L.	2	47	Urtica dioica L.	1
23	Lavandula angustifolia Mill.	1	48	Valeriana officinalis L.	3
24	Leonurus cardiaca L.	1	49	Verbascum densiflorum Bert.	1
25	Levisticum officinale Koch.	1			
		Total no. of	cultiv	ars = 89	

**Table 3.** Domestic or improved MAP cultivars in F.R. Yugoslavia (source: Kišgeci *et al.* 1997; Adamović 2000)

Since the establishment of the Institute for Medicinal Plant Research "Dr Josif Pančić" (1948), much has been learned about the pharmacological features of MAPs. Other institutions also deal with evaluation of chemical content, active substances and qualitative composition of MAP drugs, as well as their influence on cells of bacteria, fungi and cancer (Faculty of Pharmacy, Faculty of Technology, Faculty of Chemistry, Faculty of Biology, etc.).

The special challenge for the coming decades, in our opinion, is cultivation and/or improvement of new technologies for production of endangered medicinal plants, because many of them are still not cultivated. Among them, the following species could be stressed: St John's wort, eyebright, yarrow, Lady's mantle, gentian, chicory, uva ursi, digitalis, agrimony, borage, centaury and many others. Production technologies have already been developed for some endangered or vulnerable medicinal plants and therefore it is expected that their production will increase in the future (sage, hyssop, valerian, angelica, lemon balm, marshmallow, etc.). It is important to emphasize that many species controlled by the state may be used for cheap and very efficient soil conservation, i.e. for preventing both erosion and leaching of hilly-mountainous soils (e.g. sage, hyssop, lavender, mugwort).

Breeding and further selection of MAPs in Serbia, together with the proper choice of habitat for their production, is of great importance. There are indications that more than half of all cultivated MAP areas are sown with non-registered seeds, resulting in low yields and uncertain drug quality (Dr Slobodan Drazić, personal communication).

Furthermore, the acquisition of both cultivation technologies (where more efforts should be dedicated to weed and pest control) and modern raw processing methods is necessary. It is also important to define the current capacities for MAP production (habitat properties, soil characteristics, climate, irrigation possibilities, availability of machinery and processing facilities), to supply proper seed or seedling material, to cooperate with state and private enterprises and scientific institutions and to analyze the whole financial framework and possible risks.

Application of molecular genetics technologies to MAP studies could provide further possibilities for evaluation of suitable genotypes and quality evaluation of MAP products. No serious research at the molecular level on MAPs has been conducted in F.R.Y. so far. However, the Department of Botany of the Faculty of Agriculture (University of Belgrade) in cooperation with the Royal Botanical Gardens in Kew (United Kingdom) has undertaken a new and promising project considering diversity and evolution of different species of the genus *Thymus*, mostly endemics of southeast Serbia and the Balkan Peninsula. This research will include determination of collected plant material according to cDNA sequencing. It is expected that results will serve for further cultivation and selection of certain thyme species.

At the beginning of 2002 the Ministry of Science and Technology of Serbia approved and started financing several national scientific projects that encompass all aspects of MAPs, both fundamental and applied.

There is indeed hope for future opportunities for more intensive collaboration with neighbouring countries and all other EU countries through common participation in international projects involving multidisciplinary research on MAPs, including the development of a common database.

#### References

Adamović, D. 2000. The most important results on selection of medicinal and aromatic plants. Pp. 241-251 *in* Proceedings of the First Conference on Medicinal and Aromatic Plants of Southeast European Countries, 29 May-3 June 2000, Arandjelovac, Yugoslavia. Institute for Medicinal Plant Research "Dr Josif Pančić" and Federal Institute for Plant and Animal Genetic Resources, Belgrade.

- Anonymous. 1992. European Community Environment Legislation. Volume 4. Nature, Commission of the European Communities Directorate, General XI Environment, Nuclear Safety and Civil Protection, Brussels/Luxemburg.
- Dajić, Z. 2000. Production of rare and endangered medicinal and aromatic plants the challenge for new millenium. Pp. 58 *in* Proceedings of the VI<sup>th</sup> Workshop "Vlasinski susreti [Prospects of the rural areas], 31 August–2 September 2000, Vlasotince, Yugoslavia. Zavod za sociologiju razvoja sela, Belgrade.
- Dajić, Z. 2001. The current situation and further prospects in domain of medicinal and aromatic plants in Serbia. Pp. 48-54 *in* Aktualne problémy pestovania lieččivých, tonizújucich a koreninových rastlín. Zbornik z odborného seminara s medzinarodnou účasťou [Relevant problems of production of medicinal, aromatic and spice plants. Proceedings of an international seminar], 28 November 2001. Agricultural Institute Nitra, Slovakia.
- Dajić, Z. and S. Fabri. 2001. Distribution of species of the genus Valeriana L. in Serbian plant communities. Pp. 2-3 in Proceedings of the VII<sup>th</sup> Manifestation "Days of Medicinal Plants", 17-19 October 2001, Belgrade, Yugoslavia. Institute for Medicinal Plant Research "Dr Josif Pančić", Belgrade.
- Dajić, Z., S. Fabri, S. Maksimović and S. Vrbničanin. 2000. Analysis of medicinal plants on meadows and pastures in Serbia. Pp. 139-151 *in* Proceedings of the First Conference on Medicinal and Aromatic Plants of Southeast European Countries, 29 May-3 June 2000, Arandjelovac, Yugoslavia. Institute for Medicinal Plant Research "Dr Josif Pančić" and Federal Institute for Plant and Animal Genetic Resources, Belgrade.
- Dajić, Z. and M. Kojić. 1997. Fitocenološka (sintaksonomska) pripadnost kamilice (učešce u biljnim zajednicama) [Phytocoenological (syntaxonomic) affiliation of chamomile (participation in plant communities)]. Pp. 29-33 *in* Kamilica [Chamomile] (M. Kojić, ed.). Institut za proučavanje lekovitog bilja [Institute for Medicinal Plants Research] "Dr Josif Pančić", Belgrade, Yugoslavia.
- Dajić, Z. and M. Kojić. 1998. Rasprostranjenje i zastupljenost vrsta roda *Mentha* u biljnim zajednicama Srbije. [Distribution and presence of species of the genus *Mentha* L. in plant communities of Serbia]. Pp. 61-71 in Pitoma nana (Mentha x piperita L.) i druge vrste roda Mentha L. [Mint (Mentha x piperita) and other species of the genus Mentha L.] (M. Kojić and R. Jancić, eds.). Institut za proucavanje lekovitog bilja [Institute for Medicinal Plants Research], Belgrade, Yugoslavia].
- Dajić, Z. and M. Kojić. 1999. Rasprostranjenje i rastupljenost vrsta roda Salvia u biljnim zajednicama Srbije. [Distribution and presence of species of the genus Salvia in plant communities of Serbia]. Pp. 29-41 *in* Žalfija (Salvia officinalis L.) [Sage (Salvia officinalis L.)] (D. Brkić, M. Mihajlov and S. Dražić, eds). Institut za proučavanje lekovitog bilja [Institute for Medicinal Plants Research] "Dr Josif Pančić", Belgrade, Yugoslavia.
- Dajić, Z. and T. Stevanović. 2001. Les plantes aromatiques et médicinales en Serbie [Aromatic and medicinal plants in Serbia]. Info-Essences. Bulletin sur les huiles essentielles et autres extraits végétaux 18:10-12. Université du Québec à Chicoutimi, Canada.
- Kišgeci, J., T. Marković, S. Drazić, B. Stepanović and D. Adamović. 1997. Geneticki resursi lekovitog i aromatičnog bilja Jugoslavije [Genetic resources of medicinal and aromatic plants of Yugoslavia]. Savremena poljoprivreda, Beograd [Modern agriculture, Belgrade] (1-2):129-145.
- Kišgeci, J. and D. Sekulović. 2000. Medicinal plants of Yugoslavia. Pp. 25-36 in Proceedings of the First Conference on Medicinal and Aromatic Plants of Southeast European Countries, 29 May-3 June 2000, Arandjelovac, Yugoslavia. Institute for Medicinal Plant Research "Dr Josif Pančić" and Federal Institute for Plant and Animal Genetic Resources, Belgrade.
- Lange, D. 1996. Untersuchungen zum Heilpflanzenhandel in Deutschland [Research on the market of medicinal plants in Germany]. Bundesamt für Naturschutz, Landwirtschaftsverlag GmbH, Bonn-Bad Godesberg, Germany.
- Lange, D. 1998. Europe's medicinal and aromatic plants; their use, trade and conservation. Traffic International, Cambridge, United Kingdom. 77pp.
- Lewington, A. 1990. Plants for people. Natural History Museum Publications, London, UK.

- Menković, N., S. Tasić and M. Ristić. 1997. Spontano gajeno aromaticno bilje Sarplaninskih zupa realna osnova za izgradnju pogona za destilaciju [Cultivated aromatic plants of Sarplanina mountain realistic basis for distillation]. 40/III. SANU [Serbian Academy of Science], Belgrade, Yugoslavia.
- Meusel, H., E. Jager and E. Weinert. 1965. Vergleichende Chorologie der Zentraleuropaeischen Flora [Compared chorology of central European flora]. Gustav Fisher Verlag, Iena, Germany.
- Németh, E. 2000. Needs, problems and achievements of introduction of wild growing medicinal plants into the agriculture. Pp. 1-10 *in* Proceedings of the First Conference on Medicinal and Aromatic Plants of Southeast European Countries, 29 May-3 June 2000, Arandjlovac, Yugoslavia. Institute for Medicinal Plant Research "Dr Josif Pančić" and Federal Institute for Plant and Animal Genetic Resources, Belgrade.
- Obratov-Petković, D., Z. Dajić and I. Popović. 2003. Medicinal plants in some forest ecosystems of Serbia. Pp. 133 *in* Book of abstracts of the Second Conference on Medicinal and Aromatic Plants of Southeast European Countries, 29 September-3 October 2002, Chalkidiki, Greece. University of Athens, Greece.
- Sarić, M., editor. 1989. Lekovite biljke SR Srbije [Medicinal plants of Serbia]. SANU [Serbian Academy of Science], Belgrade, Yugoslavia.
- Sekulović, D., editor. 1999. Strategija zastite lekovitog bilja u Srbiji [Strategy of medicinal plant protection in Serbia]. Ministarstvo zastite zivotne sredine Republike Srbije [Ministry of Environment Protection of the Republic of Serbia], Belgrade, Yugoslavia.
- Stevanović, V. 1994. Floristicka podela teritorije Srbije sa pregledom visih horiona i odgovarajucih flornih elemenata [Floristic division of territory of Serbia with review of higher chorions and related floral elements]. Pp. 47-65 *in* Flora Srbije [Flora of Serbia] (M. Sarić, ed.). 2<sup>nd</sup> edition. SANU [Serbian Academy of Science], Belgrade, Yugoslavia.
- Stevanović, V., editor. 1999. Red data book of Flora of Serbia. 1. Extinct and critically endangered taxa. Ministry of Environment of the Republic of Serbia, Faculty of Biology, University of Belgrade, Institution for Protection of Nature of the Republic of Serbia.
- Stevanović, V., S. Jovanović, D. Lakusić and M. Niketić. 1995. Diverzitet vaskularne flore Srbije sa preglodom vrsta od medjunarodnog znacaja [Diversity of the vascular flora of Serbia with review of species of international significance]. Pp. 183-217 *in* Biodiverzitet Jugoslavije sa pregledom vrsta od medjunarodnog znacaja [Biodiversity of Yugoslavia with review of species of international significance] (V. Stevanović and V. Vasić, eds). Ekolibri i Bioloski fakultet [Ekolibri and Faculty of Biology], Belgrade, Yugoslavia.
- Stevanović, V., M. Niketić and D. Lakusić. 1995. Checklist of Yugoslav vascular flora (Serbia and Montenegro). Faculty of Biology, University of Belgrade, Yugoslavia. (manuscript).
- Stević, S. and D. Bjelović. 2000. Administrative conservation measures of original medicinal plants and their implementation. Pp. 119-124 *in* Proceedings of the First Conference on Medicinal and Aromatic Plants of Southeast European Countries, 29 May-3 June 2000, Arandjelovac, Yugoslavia. Institute for Medicinal Plant Research "Dr Josif Pančić" and Federal Institute for Plant and Animal Genetic Resources, Belgrade.
- United Nations. 1992. Rio Declaration on Environment and Development. United Nations Doc. A/CONF/51/5/Rev.1 of 13 June 1992. A/CONF/151/26 (Vol. I). Report of the United Nations Conference on Environment and Development, Rio de Janeiro 3 -14 June 1992. United Nations Department of Economic and Social Affairs.
- Verlet, N. 1993. Essential oils: supply, demand and price determination. Acta Horticulturae 344:9-16.
- Walter, H. 1983. Vegetation of the Earth and ecological systems of the geo-biosphere. Springer Verlag, Berlin.

### **Documentation and databases**

### The Central Database of the Slovene Plant Gene Bank

Vladimir Meglič Agricultural Institute of Slovenia, Ljubljana, Slovenia

#### Introduction

In 1996 the Ministry of Agriculture, Forestry and Food started financing the **Slovene Plant Gene Bank Programme** with the goal to maintain, evaluate, regenerate and preserve Slovenian autochthonous species, ecotypes, populations and landraces of agricultural, medicinal and aromatic plants, forest trees and other woody plants from Slovenian forests. They include Slovenian cultivars, old cultivars, landraces, various populations, clones and lines bred from autochthonous plants and ecotypes from the natural habitat important for food, agriculture and forestry (Černe *et al.* 1998).

In the Slovene Plant Gene Bank Programme working with agricultural, medicinal and aromatic plants (SPGB-AMAP) three institutions are involved:

- the Agronomy Department at the Biotechnical Faculty of the University of Ljubljana is responsible for the *Fagopyrum*, *Zea mays*, fruit trees (*Malus, Pyrus, Juglans, Prunus*), forage crops and medicinal and aromatic plant (MAP) collections;
- the Institute for Hops and Brewery in Žalec is responsible for *Humulus* and medicinal and aromatic plant collections;
- the Agricultural Institute of Slovenia houses collections of grain legumes, *Allium, Solanum tuberosum, Triticum, Brassica, Lactuca* accessions, forage crops, *Rubus* and *Vitis*.

The Programme for conservation of forest genetic resources (Slovenian Forest Gene Bank) is led by the Slovenian Forestry Institute, Ljubljana.

### Multiplication, storage and evaluation

Each year limited numbers of accessions are planted in the field for seed multiplication, characterization and evaluation. During the growth period morphological characteristics and disease susceptibility are recorded (Černe 1999).

When mature, seeds are collected, cleaned and dried. Between 500 and 1000 seeds per accession are stored at +4°C in working collections. In addition samples are prepared for the base collection (long-term storage at –20°C) located at the Agricultural Institute of Slovenia. Genetic resources are also kept in *in vitro* conditions and *in vivo* in permanent plantations for hops, fruit, grapevine and some MAP species.

### **Collecting missions**

Seed samples and passport data were obtained with the help of local elementary and agricultural schools, the Agricultural Advisory Service, newspaper ads and farmers. Most of the people who sent us samples filled out a questionnaire which provided necessary data and some additional information on local names and growing practices. Collecting efforts are being continued through collecting missions throughout Slovenia. An important part of the collecting missions are joint missions with the Czech Republic and Croatia.

### **Documentation**

The Agronomy Department of the Biotechnical Faculty, University of Ljubljana, the Agricultural Institute of Slovenia, the Institute of Hop Research and Brewing and the Slovenian Forestry Institute form the Slovenian Plant Gene Bank (SPGB) and work with species used in agriculture, forestry and for food. These institutions are responsible for *ex situ* germplasm collections stored in the form of seeds, *in vitro* and *in vivo* collections. Each institution holds a database for its working collection. With a need for a uniform and centralized documentation and information system, a computer program was used (Žitnik *et al.* 2000) to unite the four separate databases. This will enable easier and faster access to the complete information for all users, better management of germplasm resources in the Central Plant Gene Bank and exchange of information with other ECP/GR and EUFORGEN genebank databases.

Each local database of the Slovenian Plant Gene Bank holds only data of the particular institution. These local databases are incorporated into the central database.

The contents of the Central Plant Gene Bank (CPGB) are divided into 5 categories:

- multicrop passport descriptors,
- additional passport descriptors,
- characterization data,
- evaluation data, and
- central seed bank holdings.

The multicrop passport descriptors are the same for all plant species. The other four categories are specific for one species or group of species. Therefore, we have one database for the multicrop passport descriptors and several databases for the four other categories.

The central database is constructed using the computer program MS Access 2000. It consists of one Access database containing five separate databases corresponding to the five categories above. The central database has been built using three different ways of entering data:

- data existing in other computer formats (Dbase, Excel, etc.) are transformed directly into the central working database by the database manager;
- new data are entered into the local Access databases at each institute and a copy of the local database is sent by email to the database manager;
- at present the preferred way of entering data is via a computer program written specifically for this purpose, which enables members of the Slovenian Plant Gene Bank to enter data automatically into the central database via the Internet.

The protocol for data entry has been written. Data are entered using a password assigned to each institution involved and a unique SRGB<sup>20</sup> accession number is assigned to the data set automatically.

Other users will be able to browse through the read-only, publicly available, version of the central database (http://www.kis.si/srgb/) (Žitnik *et al.* 2000).

At present multicrop passport descriptor information is available for 3099 accessions in the Central Plant Gene Bank Database (agricultural and forest plants combined). We are planning to add to the CPGB database a specialized database on medicinal and aromatic plants. This database, called MEDPLANT, is being developed at the Biotechnical Faculty at the University of Ljubljana, but unfortunately it is not a public database and its use will have to remain restricted.

<sup>&</sup>lt;sup>20</sup> SRGB = Slovenska Rastlinska Genska Banka (Slovenian Plant Gene Bank)

### References

- Černe, M., V. Meglič, Z. Luthar, B. Bohanec, J. Šuštar-Vozlič, D. Baričevič and J. Rode. 1998. Ohranjanje genskih virov kmetijskih rastlin [Conservation of crop genetic resources]. Pp. 249-252 *in* Novi izzivi v poljedelstvu '98: zbornik simpozija [New challenges in crop production: proceedings of a symposium], 3-4 Dec. 1998, Dobrna (A. Tanjšek and I. Šantavec, eds.). Slovensko agronomsko društvo [Slovenian Agronomy Society], Ljubljana.
- Žitnik, S., V. Meglič and H. Kraigher. 2000. Computer database of the Slovenian plant gene bank for agriculture, food and forestry. Pp. 328-329 *in* 2<sup>nd</sup> Congress of Genetic Society of Slovenia with international participation: proceedings of the symposium, 13-17 Sept. 2000, Bled, Slovenia. (D. Glavač and M. Ravnik-Glavač, eds). Slovensko genetsko društvo [Genetic Society of Slovenia], Ljubljana.

### Research

### Molecular tools for determining genetic variability 21

#### Branka Javornik

Centre for Plant Biotechnology and Breeding, Biotechnical Faculty, Ljubljana

This presentation deals with modern approaches in determining genetic variability, in which three categories of genetic markers are applied – morphological, biochemical and molecular. Morphological markers (such as plant height, leaf shape, colour, etc.) are among the oldest markers used in the evaluation of genetic variability. However, they are not sufficiently specific and informative because different gene expression in different environments causes wide variability of phenotypic characters in individuals. Similarly, biochemical markers (such as albumin content, isoenzymes or essential oil contents in an individual organism) can be considered to be non-specific due to the wide variability of biochemical characters, which are strongly influenced by an individual's environment.

The development of recombinant DNA in the 1980s enabled the development and use of molecular markers, thus providing a modern tool for determining genetic variability.

Molecular markers show variability among individuals on the DNA level, which is not influenced by the environment.

Different genetic markers (e.g. RFLP, AFLP, RAPD, SSR, SCAR) have different properties, (dominant and co-dominant markers, different coverage of the genome) and different advantages and disadvantages (e.g. specificity, cost, ease of analytical interpretation of the resulting data). However, they are highly informative about genetic variability among individuals, populations and cultivars. Their use is universal for all organisms. Molecular markers can be considered to be essential tools in cultivar identification (DNA typing), assessment of genetic variability and relationships, management of genetic resources and biodiversity, studies of phylogenetic relationships and in genome mapping.

The main aim of the management of genetic resources is to ensure that as much as possible of the existing genetic diversity of species is conserved. The effectiveness of this depends to a large extent on the genetic information available on the germplasm under study.

Molecular markers provide genetic information of direct value for *ex situ* and *in situ* conservation. For *ex situ* conservation, the acquisition of data on the diversity of collections is important. Molecular markers can be used (i) to identify valuable genetic variation that is under-represented in a collection sample; (ii) to identify duplicate accessions and to monitor changes in genetic structure as accessions are generated; (iii) to assess the available genetic diversity for each species; (iv) to provide more accurate and detailed information than is available using classical phenotypic data; (v) to identify traits and types quickly.

On a more fundamental level, molecular marker information may lead to the further identification of useful genes contained in a collection. Molecular data on diversity may provide essential information to develop core collections that accurately represent the entire collection. For *ex situ* conservation, molecular markers may be used in: the determination of identity and similarity of accessions or individuals; the measurement of the structure of diversity among individuals, accessions, populations and species; and the detection of particular allele or nucleotide sequences in a taxon, genebank accession or *in situ* population.

<sup>&</sup>lt;sup>21</sup> Summary of the presentation made at the meeting.

### Genetic variability of native populations of oregano in Slovenia

#### Jelka Šuštar-Vozlič

Agricultural Institute of Slovenia, Ljubljana, Slovenia

### Introduction

Many species belonging to the *Origanum* genus, rich in essential oils, phenolic compounds and flavonoids, have been used for thousands of years as spices and in traditional medicine. Nowadays, a number of other properties are reported as well (e.g. antifungal, antibacterial, antioxidant, antiviral, nematicidal). The taxonomy of the genus *Origanum* is rather complicated and is still a current issue of debate. The genus is characterized by large differences in morphological and chemical properties resulting in the distinction of 49 taxa and 43 species as well as 18 hybrids (Kintzios 2002). The most comprehensive revision of the genus was done by Ietswaart (1980), who divided the taxa in ten sections, the monospecific section *Origanum* being the most widely distributed.

In Slovenia, *O. vulgare* subsp. *vulgare* occurs wild in nature and autochthonous populations differ largely in their morphological as well as biochemical characteristics (Baričevič 1997). They are characterized by a low content of essential oils (up to 0.5%); nevertheless they show a considerable antioxidant activity. Large variability in the morphological as well as in the biochemical properties could be a reflection of either environmental differences, a product of microclimatic variations found in Slovenia, or of genetic differences between the populations and clones, or a combination of both factors.

Classical methods of estimating genetic diversity among groups of plants have relied upon morphological or chemical characters, but these characters can be influenced by environmental factors. By looking directly at the genetic material itself, molecular markers represent a powerful and potentially rapid method for the characterization of diversity per se within the in situ and ex situ conservation (Ford-Lloyd 2001). However, molecular studies dealing with medicinal and aromatic plants (MAPs) are rare in comparison with other cultivated plants. This is probably due to the presence of large amounts of secondary metabolites and essential oils in MAP tissues, which inhibit DNA amplification in PCR reaction (Khanuja et al. 1999; Mizukami and Okabe 1999). There have been only two molecular studies on the genus Origanum reported until now. A molecular systematic study of the family Lamiaceae using *rbcL* gene sequences was made by Kaufamnn and Wink (1994) with two Origanum species (O. vulgare and O. laevigatum) and Majorana hortensis, among others. Some authors have treated *M. hortensis* as a member of the *Origanum* genus, but the results of this study show that it differs significantly from the two Origanum species and was therefore suggested to be a separate species. A study using RAPD markers for the comparison of essential oils and genetic relationship of Origanum x intercedens with its parental taxa in the island of Crete was performed (Gounaris *et al.* 2002).

The aim of the present study was to develop a protocol for DNA isolation and to optimize the PCR reactions for further evaluation of genetic diversity of wild oregano in Slovenia using RAPD markers.

#### Materials and methods

Nine populations of *O. vulgare* subsp. *vulgare* from Slovenia conserved in the Slovene national genebank for medicinal and aromatic plants were included in the study. One population of *O. vulgare* subsp. *hirtum* and one population of *O. vulgare* subsp. *vulgare* obtained from the genebank in Georgia were selected as outgroups. The number of plants tested per population varied from two to five. The list of accessions included in the study is presented in Table 1.

Population	No. of plants	Subtaxa	Origin
9	2	<i>O. vulgare</i> L. subsp. <i>vulgare</i>	ORI 15/91, Georgia
9/1	2	O. vulgare L. subsp. hirtum (Link) letswaart	Greece
9/3	4	<i>O. vulgare</i> L. subsp. <i>vulgare</i>	Jesenice
9/4	5	O. vulgare L. subsp. vulgare	Žirovniška planina
9/6	4	<i>O. vulgare</i> L. subsp. <i>vulgare</i>	Stari vrh nad Škofjo Loko
9/7	4	<i>O. vulgare</i> L. subsp. <i>vulgare</i>	Završnica
9/8	5	O. vulgare L. subsp. vulgare	Mežakla
9/9	5	<i>O. vulgare</i> L. subsp. <i>vulgare</i>	Nanos, Lijak
9/11	3	<i>O. vulgare</i> L. subsp. <i>vulgare</i>	Slovenske Konjice
9/12	5	<i>O. vulgare</i> L. subsp. <i>vulgare</i>	Blato
9/14	5	<i>O. vulgare</i> L. subsp. <i>vulgare</i>	Štampetov most, Vrhnika

Table 1. Accessions of O. vulgare L. included in the study

For the isolation of DNA, different types of plant material (fresh, frozen, young, old, lyophilized leaves, leaves dried at 40°C, plants grown *in vitro*) were taken and different protocols were tested: two modified CTAB protocols (Šuštar-Vozlič and Javornik 1999; Z. Liber, personal communication 2000), SDS protocol (Beye and Raeder 1993) and a commercial kit (Dneasy Plant Mini Kit, Qiagen).

PCR amplifications were carried out in  $25 \,\mu$ l mixture with DNA content and Mg<sup>2+</sup> concentrations being optimized. Different types of *Taq* DNA polymerases were also tested. Twenty-five arbitrary 10-mer primers (Operon Technologies) were applied.

A preliminary study of genetic variability using RAPD molecular markers was made. For data analysis and the construction of a dendrogram, NTSYS-pc software was used (Rohlf 1993). UPGMA cluster was performed using the RAPD data.

#### **Results and discussion**

Various types of plant material and a number of different protocols for the isolation of DNA were tested in order to obtain good quality DNA for PCR reactions. When fresh or frozen leaves of *O. vulgare* subsp. *vulgare* collected in autumn were used for the isolation of DNA, no positive result in PCR reaction was obtained regardless of the isolation protocol being used. This was probably due to the accumulation of large amounts of secondary metabolites in old plant material, as previously reported (Khanuja *et al.* 1999). DNA purified with DNeasy Plant Mini Kit (Qiagen) from plants grown *in vitro* gave the best results in PCR reactions. A positive PCR reaction was also obtained when DNA was isolated from leaves taken from the greenhouse or dried at 40°C. It was found out that the age and quality of plant material were of major importance for a successful PCR amplification. The results of PCR reactions with different types of plant material used and different isolation protocols applied are presented in Table 2.

Because of a limited number of samples from individual populations and a small number of polymorphic RAPD profiles generated after electrophoresis of PCR products, the results of statistical analysis showed that samples belonging to the same populations, as well as outgroups on the dendrogram, did not usually cluster together.

In the present study a protocol for DNA isolation was developed and PCR reactions were optimized. In further investigations, genetic analysis will be performed on a larger number of samples from each population of *O. vulgare* subsp. *vulgare*, and possible correlations between genetic variability, morphological and biochemical properties will be assessed.

Plant material         Fresh (frozen) leaves, collected in autumn         Fresh leaves, collected in May		al	Isolation protocol	PCR reaction (-)
		n) leaves, collected in autumn	Protocol Liber with modifications, CTAB method	
		, collected in May	Dneasy Plant Mini Kit (Qiagen)	(-)
Leaves from greenhouse			Protocol Liber	(-)
		greenhouse	SDS buffer	(-)
			Qiagen Kit	(+)
	-	fresh	Qiagen Kit, SDS buffer	(+)
<i>In vitro</i> grown plants	-	frozen		(-)
	-	lyophilized	Qiagen Kit	(0)
	-	dried at 40°C	Qiayen Ki	(+)
	-	treated with hexan and methanol		(0)

**Table 2.** Plant material, isolation protocols and resulting PCR reaction: (+) = successful amplification, (o) = partly successful amplification, (-) = unsuccessful amplification

### References

- Baričevič, D. 1997. Experiences with oregano (*Origanum* spp.) in Slovenia. Pp. 111-121 *in* Oregano. Promoting the conservation and use of underutilized and neglected crops. 14. Proceedings of the IPGRI International Workshop on Oregano, 8-12 May 1996, CIHEAM, Valenzano (Bari), Italy (S. Padulosi, ed.). Institute of Plant Genetics and Crop Plant Research, Gatersleben/International Plant Genetic Resources Institute, Rome.
- Beye, M. and U. Raeder. 1993. Rapid DNA preparation from bees and GC% fractionation. BioTechniques 14:372-374.
- Ford-Lloyd, B.V. 2001. Genotyping in plant genetic resources. Pp. 59-81 *in* Plant genotyping, the DNA fingerprinting of plants (R.J. Henry, ed.). CABI Publishing, CAB International, Wallingford, UK/New York, USA.
- Gounaris, Y., M. Skoula, C. Fournaraki, G. Drakakaki and A. Makris. 2002. Comparison of essential oils and genetic relationship of *Origanum* x *intercedens* to its parental taxa in the island of Crete. Biochemical Systematics and Ecology 30:249-258.
- Ietswaart, J.H. 1980. A taxonomic revision of the genus *Origanum* (Labiatae). PhD Thesis. Leiden Botanical Series 4. Leiden University Press, The Hague, The Netherlands. 153pp.
- Kaufmann, M. and M. Wink. 1994. Molecular systematics of the *Nepetoideae* (Family Labiatae): Phylogenetic implications from rbcl gene sequences. Verlag der Zeitschrift für Naturforschung 49c:635-645.
- Khanuja, S.P.S., A.K. Shasany, M.P. Darokar and S. Kumar. 1999. Rapid isolation of DNA from dry and fresh samples of plants producing large amounts of secondary metabolites and essential oils. Plant Molecular Biology Reporter 17:1-7.
- Kintzios, S.E. 2002. Profile of the multifaceted prince of the herbs. Pp. 4-8 in Oregano: the genera Origanum and Lippia. Medicinal and aromatic plants Series – Industrial profiles (S.E. Kintzios, ed.). Taylor & Francis, London/New York.
- Mizukami, H. and Y. Okabe. 1999. A simple and rapid protocol for preparation of crude drug DNA suitable for PCR. Biol. Ohar. Bull. 22(7):765-766.
- Rohlf, F.J. 1993. NTSYS-pc, Numerical taxonomy and multivariate analysis system, version 1.80. Exeter Publ., New York.
- Šuštar-Vozlič, J. and B. Javornik. 1999. Genetic relationships in cultivars of hop, *Humulus lupulus* L., determined by RAPD analysis. Plant Breeding 118:175-181.

## APPENDICES

### Appendix I. List of priority species/genera

The Vice-Chair compiled the proposals from the Working Group members and made a priority list of 10 model species/genera, taking into consideration the following criteria:

- The species must be important from the point of view of both biological and chemical diversity;
- The species must be important from the point of view of medicinal plant production (either from cultivation and/or collection);
- There must be some common interest in the genebank conservation of the chosen species for different European regions (at least 1/3 of countries for each);
- The conservation and characterization/evaluation results achieved could be used as a model for the conservation of other MAP species.

Species/Genus	Number of proposals	Countries interested in the study
Achillea spp.	10	Bulgaria, Estonia, Finland, Hungary, Israel, Italy, Lithuania, Romania, Serbia and Montenegro, Slovenia
Artemisia spp.	8	Bulgaria, Estonia, Hungary, Israel, Italy, Nordic Countries, Romania, Serbia and Montenegro
Carum carvi	8	Estonia, Finland, Hungary, Lithuania, Nordic Countries, Romania, Serbia and Montenegro, Slovenia
<i>Gentiana</i> spp.	6	Italy, Lithuania, Macedonia, Poland, Serbia and Montenegro, Slovenia
Hypericum spp.	9	Bulgaria, Estonia, Hungary, Italy, Lithuania, Macedonia, Nordic Countries, Romania, Serbia and Montenegro
Melissa officinalis	8	Bulgaria, Cyprus, Hungary, Israel, Nordic Countries, Romania, Serbia and Montenegro, Turkey
Mentha spp.	9	Bulgaria, Cyprus, Finland, Hungary, Israel, Nordic Countries, Romania, Serbia and Montenegro, Turkey
<i>Origanum</i> spp.	14	Bulgaria, Cyprus, Estonia, Finland, Hungary, Israel, Italy, Lithuania, Macedonia, Nordic Countries, Romania, Serbia and Montenegro, Slovenia, Turkey
<i>Salvia</i> spp.	11	Bulgaria, Cyprus, Hungary, Israel, Italy, Lithuania, Macedonia, Romania, Serbia and Montenegro, Slovenia, Turkey
<i>Thymus</i> spp.	12	Bulgaria, Cyprus, Estonia, Hungary, Israel, Italy, Lithuania, Macedonia, Nordic Countries, Romania, Serbia and Montenegro, Slovenia

### Final 10 species/genera proposed for modelling

# Appendix II. Abbreviations and acronyms

AARI	Aegean Agricultural Research Institute, Menemen, İzmir, Turkey
AFLP	amplified fragment length polymorphism
ARI	
	Agricultural Research Institute, Nicosia, Cyprus
ARO	Agricultural Research Organization, Bet-Dagan, Israel
BPGV	Banco Português de Germoplasma Vegetal, Portugal
BSBCP	Bulgarian/Swiss Biodiversity Conservation Programme
CBD	Convention on Biological Diversity
CCEWNH	Convention on the Conservation of European Wildlife and Natural
	Habitats (Bern Convention)
CGIAR	Consultative Group on International Agricultural Research
CHM	Clearing House Mechanism
CITES	Convention on International Trade in Endangered Species of Wild Fauna
	and Flora (Washington Convention)
CMS	Convention on the Conservation of Migratory Species of Wild Animals
	(Bonn Convention)
CPGB	Central Plant Gene Bank of Slovenia
CWANA	Central and West and North Africa region
DEFRA	Department of Food and Rural Affairs, United Kingdom
DRAAL	Direcção Regional de Agricultura do Algarve, Portugal
DRAEDM	Direcção Regional de Agricultura de Entre Douro e Minho, Portugal
ECCDB	European Central Crop Database
ECP/GR	European Cooperative Programme for Crop Genetic Resources Networks
EPGRIS	Establishment of a Plant Genetic Resources Infra-Structure
ESAB	Escola Superior Agrária de Bragança, Portugal
ESAC	Escola Superior Agrária de Coimbra, Portugal
ESAPL	Escola Superior Agrária de Ponte de Lima, Portugal
EU	European Union
EUFORGEN	European Forest Genetic Resources Network
EURISCO	European Internet Search Catalogue
FAO	Food and Agriculture Organization of the United Nations
GC	gas chromatography
GC-MS	gas chromatography-mass spectroscopy
GPA	Global Plan of Action for the Conservation and Sustainable Utilization of
GIT	Plant Genetic Resources for Food and Agriculture
HPLC	High Performance Liquid Chromatography
ICMAP	International Council of Medicinal and Aromatic Plants
IFAD	International Fund for Agricultural Development, Rome, Italy
IGB	Israeli Gene Bank, Bet-Dagan, Israel
INIA	
INIA INIA	Instituto Nacional de Investigação Agrária, Portugal
	Instituto Nacional de Investigaciones Agrarias, Spain
IPGR	Institute of Plant Genetic Resources, Sadovo, Bulgaria
ISAFA	Istituto Sperimentale per l'Assestamento Forestale e per l'Alpicoltura
	(Forest and Range Management Research Institute), Villazzano, Italy
ISF	International Seed Federation, Nyon, Switzerland
IUCN	International Union for the Conservation of Nature
MAFF	Ministry of Agriculture, Forestry and Food of Slovenia
MAO	Ministry of Agriculture of Israel

MAPs	medicinal and aromatic plants
MOS	Ministry of Science of Israel
NGB	Nordic Gene Bank, Alnarp, Sweden
NGO	non-governmental organization
NHC	National Herb Centre, Banbury, United Kingdom
PCA	principal component analysis
PCR	polymerase chain reaction
RAPD	random Amplified Polymorphic DNA
RFLP	restriction fragment length polymorphism
RICP	Research Institute of Crop Production, Prague-Ruzyne, Czech Republic
SCAR	sequence characterized amplified region
SGGW	Warsaw Agricultural University, Poland
SPGB	Slovenian Plant Gene Bank
SSR	simple sequence repeats
UC	Universidade de Coimbra, Portugal
UNCED	United Nations Conference on Environment and Development
UNEP	United Nations Environment Programme
UNESCO	United Nations Educational, Scientific and Cultural Organization, Paris,
	France
WHO	World Health Organization, Geneva, Switzerland
WRI	World Resources Institute, Washington DC, USA
WWF	World Wide Fund for Nature

### Appendix III. Agenda

### First meeting of the ECP/GR Working Group on Medicinal and Aromatic Plants 12-14 September 2002, Gozd Martuljek, Slovenia

### Wednesday 11 September

Arrival of participants Welcome reception

### **Thursday 12 September**

Conservation o	f medicinal and aromatic plants (MAPs) – needs and strategy		
09:00 - 09:15	Introduction		
	<b>Opening of the meeting / Welcome addresses</b> (M. Černe, National Coordinator for ECP/GR, D. Baričevič, University of Ljubljana, and J. Glavač, Ministry for Food, Agriculture and Forestry of Slovenia)		
09.30 - 09:50	<b>The role of ECP/GR and IPGRI in MAP conservation</b> ( <i>E. Lipman, IPGRI</i> )		
09.50 - 10.10	<b>MAP conservation strategies</b> (P. Skoberne, Ministry of the Environment of Slovenia)		
10:10 - 10:30	<b>Sustainable use of MAPs and the European Plant Conservation Strategy</b> ( <i>S. Honnef and S. Schmitt, WWF/TRAFFIC</i> )		
10:30 - 11.00	Coffee Break		
11.00 – 11.30	<b>Origin of medicinal plants in Central Europe – an ecological approach</b> ( <i>E. Schneider, PhytoConsulting</i> )		
11.30 -12.30	Country reports / short presentations		
	(Reports from Austria, Bulgaria, Croatia, Cyprus, Estonia, Germany, Hungary, Israel, Italy, Lithuania, Macedonia F.Y.R., Nordic countries, Poland, Romania, Slovenia, Turkey, United Kingdom, F.R. Yugoslavia)		
12:30 - 14:00	Lunch		
14.00 - 15.30	Country reports – continued		
15:30 - 16:00	Coffee break		
16.00 - 18.00	Country reports – continued		

### Friday 13 September

### MAP conservation and evaluation databases

09:00 – 09:30	<b>The European Internet Search Catalogue, EURISCO and the EPGRIS</b> <b>project</b> ( <i>E. Lipman, IPGRI</i> )
09:30 - 09:45	<b>The Slovenian Gene Bank database and the National Inventory</b> ( <i>V. Meglič, Agricultural Institute of Slovenia</i> )
09:45 - 10:15	Presentation of the MEDPLANT database (D. Baričevič, Slovenia)

10:15 - 10:45	Coffee break
10:45 - 12:30	Discussion and workplan

12:30 – 14:00 Lunch

### Methodological approaches in MAP conservation and evaluation

- 14:00 14:30Molecular tools for determining genetic variability of natural<br/>populations the example of Origanum<br/>(B. Javornik, Biotechnical Faculty of University of Ljubljana, Slovenia)
- 14:30 14:50Genetic variability of native populations of oregano in Slovenia(J. Šuštar-Vozlič, Agricultural Institute of Slovenia)
- 14:50 15:30 *Discussion*
- 15:30 16:00 Coffee break
- 16:30 18:00 Discussion and workplan

### Saturday 14 September

8:30 - 15:00	<b>Excursion</b> (visit of the Central Slovene Genebank for Plant Genetic Resources, Agricultural Institute, Ljubljana)
9:00 - 15:00	<b>Drafting of the report</b> (only delegates involved in the drafting)
15:00 – 16:00	Lunch
16:00 – 18:00	Presentation of the draft report and adoption of recommendations
	Election of the Chair and Vice-Chair
	Closing remarks
20:00	Social dinner

### Sunday 15 September

Departure of participants

### Appendix IV. List of participants

### First meeting of the ECP/GR Working Group on Medicinal and Aromatic Plants 12-14 September 2002, Gozd Martuljek, Slovenia

### Chairperson

Dea Baričevič Agronomy Department Biotechnical Faculty, University of Ljubljana Jamnikarjeva 101 1000 Ljubljana **Slovenia** Tel: (386-1) 4231161 Fax: (386-1) 4231088 Email: dea.baricevic@bf.uni-lj.si

### **Working Group Members**

Wolfgang Kainz Austrian Agency for Health and Food Safety Ltd. - AGES Linz Wieningerstrasse 8 4021 Linz **Austria** Tel: (43-732) 381261/271 Fax: (43-732) 385482 Email: wolfgang.kainz@ages.at

Kana Varbanova Ornamental and Medicinal Plants Institute of Plant Genetic Resources (IPGR) 4122 Sadovo, Plovdiv **Bulgaria** 

Tel: (359-32) 629026 Fax: (359-32) 270270 Email: kanavarbanova@hotmail.com

Zlatko Šatović Department of Seed Science and Technology Faculty of Agriculture, University of Zagreb Svetošimunska 25 11000 Zagreb **Croatia** Tel: (385-1) 2393935 Fax: (385-1) 2393930 Email: zsatovic@agr.hr Demetrios N. Droushiotis Agricultural Research Institute (ARI) PO Box 22016 1516 Nicosia **Cyprus** Tel: (357-22) 403124 Fax: (357-22) 316770 Email: droushia@arinet.ari.gov.cy

Ulve Pihlik Institute of Pharmacy Tartu University Raja 32 50417 Tartu **Estonia** Tel: (372) 7380278 Fax: (372) 7375289 Email: ulve.pihlik@ut.ee

Jenő Bernáth Department of Medicinal and Aromatic Plants Szent István University (SZI) Villányi str. 29/45 1118 Budapest Hungary Tel: (36-1) 3726251 Fax: (36-1) 3726330 Email: drog@omega.kee.hu

Eli Putievsky Division of Medicinal and Aromatic Plants Agricultural Research Organization (ARO) The Volcani Center PO Box 6 50250 Bet Dagan **Israel** Tel: (972-3) 9683226 Fax: (972-3) 9665327 Email: elip@volcani.agri.gov.il Carla Vender Forest and Range Management Research Institute (ISAFA) Piazza Nicolini 6 38050 Villazzano (Trento) **Italy** Tel: (39) 0461 381120 Fax: (39) 0461 381131 Email: vender@isafa.it

Jolita Radušienė Institute of Botany Zaliuju ezeru 49 2021 Vilnius **Lithuania** Tel: (370-2) 729930 Fax: (370-2) 729950 Email: jolita.r@ botanika.lt

Gjoshe Stefkov Department of Pharmacognosy Faculty of Pharmacy Vodnjanska 17 1000 Skopje **Macedonia, F.Y.R.** Tel: (38-92) 126032/126024 Fax: (38-92) 123054 Email: gstefkov@yahoo.com

Bertalan Galambosi *Representing the Nordic Countries* Agrifood Research Finland Ecological Production Karila Karilantie 2A 50600 Mikkeli Finland Tel: (358-15) 3212222 Fax: (358-15) 3212210 Email: bertalan.galambosi@mtt.fi

Katarina Wedelsbäck Bladh *Representing the Nordic Countries* Nordic Gene Bank (NGB) PO Box 41 230 53 Alnarp Sweden Tel: (46-40) 536659 Fax: (46-40) 536650 Email: katarina@ngb.se Zenon Węglarz Department of Vegetable and Medicinal Plants Warsaw Agricultural University Nowoursynowska 166 92-787 Warsaw **Poland** Tel: (48-22) 8437523 Fax: (48-22) 8437523 Email: weglarz@alpha.sggw.waw.pl

Danela Murariu (on behalf of Steluta Radu) Suceava Genebank B.dul 1 Decembrie 1918 nr. 17 5800 Suceava **Romania** Tel: (40-230) 524189 Fax: (40-230) 520116 Email1: dmurariu@assist.ro Email2: genebank@assist.ro

Zora Dajić Department of Botany Faculty of Agriculture Nemanjina 6 11080 Belgrade-Zemun **Serbia and Montenegro** Tel: (381-11) 615315 ext. 192 Fax: (381-11) 193659 Email1: zorad@eunet.yu Email2: botany@eunet.yu

Ali Osman Sari Aegean Agricultural Research Institute (AARI) PO Box 9 35661 Menemen, Izmir **Turkey** Tel: (90-232) 8461331 Fax: (90-232) 8461107 Email1: aari@egenet.com.tr Email2: a\_o\_sari@hotmail.com

Rosemary Cole The National Herb Centre Banbury Road Warmington, Warwickshire OX17 1DF **United Kingdom** Tel: (44-1295) 5690999 Fax: (44-1295) 690034 Email: rcole@herbcentre.co.uk

### Observers

Ernst Schneider PhytoConsulting Seeblick 11 Freinberg 84163 Marklkofen **Germany** Tel: (49-8734) 938214 Fax: (49-8734) 938215 Email: schneider.e@phyto-consulting.de

Mihaela Černe PGR National Coordinator Španova pot 5 1000 Ljubljana **Slovenia** Tel: (386-1) 2563433 Fax: (386-1) 2563433 Email: mihaela.cerne@siol.net

Janez Glavač Ministry of Agriculture, Forestry and Food Dunajska 56 1000 Ljubljana **Slovenia** Email: janez.glavac@gov.si

Branka Javornik Biotechnical Faculty University of Ljubljana Jamnikarjeva 101 1000 Ljubljana **Slovenia** Email: branka.javornik@bf.uni-lj.si

Vladimir Meglič Crop and Seed Production Department Agricultural Institute of Slovenia Hacquetova 17 1000 Ljubljana **Slovenia** Tel: (386-1) 2805262 Fax: (386-1) 2805255 Email: vladimir.meglic@kis.si Janko Rode Institute of Hop Research and Brewing Medicinal and Aromatic Plant Collection Garden 3310 Žalec **Slovenia** Tel: (386-63) 715 214 Fax: (386-63) 712 163 Email: janko.rode@guest.arnes.si

Peter Skoberne<sup>22</sup> Ministry of the Environment, Spatial Planning and Energy Environmental Agency of the Republic of Slovenia Vojkova 1 1000 Ljubljana **Slovenia** Email: peter.skoberne@gov.si

Jelka Šuštar-Vozlič Agricultural Institute of Slovenia Hacquetova 17 1001 Ljubljana **Slovenia** Tel: (386-1) 280 51 88 Fax: (386-1) 280 52 55 Email: jelka.vozlic @kis.si

Anita Železnik-Kušar Biotechnical Faculty University of Ljubljana Jamnikarjeva 101 1000 Ljubljana **Slovenia** Email: anita.kusar@bf.uni-lj.si

Alenka Zupančič Biotechnical Faculty University of Ljubljana Jamnikarjeva 101 1000 Ljubljana **Slovenia** Email: alenka.zupancic@bf.uni-lj.si

Address at time of publication: Ministry of the Environment, Spatial Planning and Energy Dunajska 47 1000 Ljubljana Tel: (386) 1478 7157 Fax: (386) 1478 7424

Susanne F. Schmitt **WWF-UK** Panda House, Weyside Park Godalming, Surrey GU7 1XR United Kingdom Tel: (44-1483) 412553 Fax: (44-1483) 861360 Email: Sschmitt@wwf.org.uk

Susanne Honnef Species Conservation Section **WWF/TRAFFIC-Germany** Rebstoecker Strasse 55 60326 Frankfurt Germany Tel: (49-69) 79 144 212 Fax: (49-69) 617221 Email: honnef@wwf.de

### **ECP/GR Secretariat**

Elinor Lipman Le Golf 2 421, rue Croix de las Cazes 34000 Montpellier France Tel: (33) (0) 467041303 Fax: (33) (0) 467610334 Email: e.lipman@cgiar.org

### Unable to attend

Milos Nozinić Agricultural Institute Banjaluka **Bosnia and Herzegovina** Tel: (387) 65624458 Fax: (387) 51214672 Email: mmarkovic@blic.net

Karel Dušek Research Institute of Crop Production (RICP) Genebank Olomouc Šlechtitelů 11 783 71 Olomouc-Holice **Czech Republic** Tel: (420) 585 209963 Fax: (420) 585 209969 Email: dusek@genobanka.cz Bernard Pasquier Conservatoire national des plantes médicinales, aromatiques et industrielles (CNPMAI) Route de Nemours 91490 Millly-la-Forêt **France** Tel: (33) (0) 164988377 Fax: (33) (0) 164988863 Email: cnpmai@wanadoo.fr

Karl Hammer Fachbereich 11, Fachgebiet Agrarbiodiv. Universität Gesamthochschule Kassel Steinstrasse 11 37213 Witzenhausen **Germany** Tel: (49-5542) 981214 Fax: (49-5542) 981213 Email: khammer@wiz.uni-kassel.de

Apostolos Goliaris Agricultural Research Centre of Makedonia and Thraki Department of Aromatic and Medicinal Plants 570 01 Thermi, Thessaloniki **Greece** Tel: (30-31) 471544 Fax: (30-31) 471209 Email: kgeggb@otenet.gr

Everaldo Attard Institute of Agriculture University of Malta Msida MSD 06 **Malta** Tel: (356) 23402323 Email: everaldo.attard@um.edu.mt

Rena Martins Farias Banco Português de Germoplasma Vegetal (BPGV) DRAEDM Quinta de S. José - S. Pedro de Merelim 4700 Braga **Portugal** Tel: (351-253) 621711 Fax: (351-253) 625101 Email: bpgv@draedm.min-agricultura.pt Federico Varela Centro de Recursos Fitogenéticos, INIA Apdo. 1045 28800 Alcalá de Henares **Spain** Tel: (34-91) 8819286 Fax: (34-91) 8819287 Email: varela@inia.es

Steluta Radu Research Station for Medicinal and Aromatic Plants Bul-dul 22 Decembrie nr.1 8264 Fundulea **Romania** Tel: (40-21) 3153551 Fax: (40-21) 3153551

Lorenzo Maggioni ECP/GR Coordinator Regional Office for Europe **International Plant Genetic Resources Institute (IPGRI)** Via dei Tre Denari 472/a 00057 Maccarese (Fiumicino) Italy Tel: (39) 06 6118231 Faw (20) 06 61070661

Fax: (39) 06 61979661 Email: l.maggioni@cgiar.org Melpo Skoula

MEDUSA Network Department of Natural Products Mediterranean Agronomic Institute of Chania Alsyllion Agrokepion PO Box 85 73100 Chania Greece Tel: (30-8210) 81151 ext. 552 Fax: (30-8210) 81154 Email: melpo@maich.gr

# WG Members nominated after the meeting

Lufter Xhuveli Republic of Albania Council of Ministers Blvd. Deshmoyet e Rambit Tirana **Albania** Tel: (355-42) 28423 Fax: (355-4) 270628 Email: lxhuveli@europe.com

Ashot Charchoglyan Institute of Botany National Academy of Sciences Str. Avan 63 375063 Yerevan, Avan **Armenia** Email: tamsar@sci.am

Email: tamsar@sci.am Tel: (374-1) 614440/621781

# **INDEX OF AUTHORS**

	_
Attard, E	
Baričevič, D114	
Bernáth, J46	
Cole, R	
Cristóbal Cabau, R118	3
Dajić, Z130	)
Della, A	)
Droushiotis, D	)
Dušek, K42	2
Farias, R.M106	
Fusani, P63	3
Galambosi, B91	L
Geszprych, A96	
Ginkel, A. van	
Honnef, S	
Javornik, B	
Kainz, W	
Kulevanova, S	
Meglič, V143	
Milica, C	
Murariu, D	
Németh, E	
Oguz, B121	
Pihlik, U	
Radu, S	
Radušienė, J	
Rode, J	
Sari, A.O	
Šatović, Z	
Schmitt, S	
Schneider, E21	
Skoberne, P14	
Stefkov, G82	
Strajeru, S109	)
Šuštar-Vozlič, J147	
Varbanova, K27	7
Varela, F	3
Vender, C63	
Wedelsbäck Bladh, K88	3
Węglarz, Z96	5
Železnik-Kušar, A114	
Zukauska, I70	
Zupančič, A	
· · · · · · · · · · · · · · · · · · ·	-