





# Table of contents

Electronics Connected locks	
Home automation	
Schlage Connect™	4
Electronic locks	
Schlage Touch™	
deadbolts & locks	5
Keypad locks	
FE285 handlesets	6-7
Mechanical locks	
Schlage deadbolts	
& handlesets	8-9
Schlage knobs & levers	10
Schlage decorative collections	11
Schlage J Series	12-13
Multi-family	
Schlage programmable	
electronic deadblt	14
Schlage electronic	
interconnected lock	15
Multi-family readers	
and credentials	16
Mechanical interconnected	
locks	17
Mechanical deadbolts	18-19
Builders hardware	20-21



## Residential electronic deadbolts and locksets

#### **Connected deadbolts & levers**









Century(CEN)



BE369NX

Camelot (CAM)





FE599NX Camelot x Accent Lever

BE469NX Camelot (CAM) BE469NX Century(CEN)

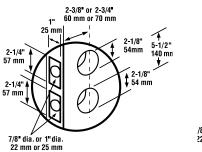
BE468NX Camelot (CAM)

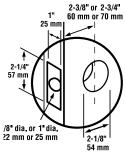
## Standard features / configurations

	Connect™ deadbolt	Connected keypad	Connected keypad
	BE469NX	deadbolt BE369NX	lever FE599NX
Certification:	ANSI A156.36-2010	ANSI A156.36-2010	ANSI A156.2-2003
	Grade 1	Grade 2	Grade 2
Backset:	2 <sup>3</sup> / <sub>8</sub> " or 2 <sup>3</sup> / <sub>4</sub> "	2 <sup>3</sup> / <sub>8</sub> " or 2 <sup>3</sup> / <sub>4</sub> "	2 <sup>3</sup> / <sub>8</sub> " or 2 <sup>3</sup> / <sub>4</sub> "
Strike:	1 <sup>1</sup> / <sub>8</sub> " x 2 <sup>3</sup> / <sub>4</sub> "	1 <sup>1</sup> /8" x 2 <sup>3</sup> /4"	1⁵⁄8" x 2¹⁄4"
	round corners,	round corners, strike	radius corner,
	strike reinforcer	reinforcer	full lip, latch strike
Key & cylinder:	1 key, 5-pin,	2 keys, 5-pin,	2 keys, 5-pin,
	C keyway	C keyway	C keyway
Door thickness:	$1^{3}/_{8}$ " to $1^{3}/_{4}$ "; thick door kit extends $1^{7}/_{8}$ " to $2^{1}/_{2}$ "	]³/8" to ]³/4"	1³/8" to 1³/4"
Product dimensions: (wxhxd)	ext: 3" x 4³/₄" x 1" int: 3" x 8" x 2"	ext: $3^{1}/_{8}$ " x $5^{1}/_{2}$ " x $2^{1}/_{8}$ " int: $3^{1}/_{4}$ " x $7^{1}/_{2}$ " x $2^{1}/_{4}$ "	ext: 6 <sup>7</sup> /8" x 3" x 2 <sup>3</sup> /4" int: 3 <sup>1</sup> /4" x 8 <sup>1</sup> /4" x 2 <sup>3</sup> /4"
Communications:	900 MHz	900 MHz	900 MHz
	(Z-Wave® RF)**	(Z-Wave® RF)**	(Z-Wave <sup>®</sup> RF)**
Operating temps:	Ext: -35C to 66C	Ext: -30C to 66C	Ext: -30C to 66C
	Int: -10C to 49C	Int: -10C to 49C	Int: -10C to 49C
Battery:	4 A A	9V, 3AA	9V, 4AA
Codes:	Pre-set, unique 6-digit programming code, 2 pre-set unique 4-digit user codes, 30 user code capacity (4-8 digits)	Pre-set, unique 6-digit programming code, 2 pre-set unique 4-digit user codes, 19 code capacity	Pre-set, unique 6-digit programming code, 2 pre-set unique 4-digit user codes, 19 code capacity

\*\* Z-Wave is a registered trademark of Zensys Inc, and/or its subsidiaries. Warranty: 3 year electronics, limited lifetime mechanical and finish

#### Door preparation







Schlage connected locks use Z-Wave®, a wireless technology that makes your house smarter, safer, and far more convenient. When these locks are paired with a compatible Z-Wave® home automation system, homeowners can remotely control, manage, and monitor access to their home\*.

#### ANSI A156.36-2010 (deadbolt only)

#### BE469NX - Connect<sup>™</sup> deadbolt with alarm

- Grade 1
- Autothrow deadbolt is activated from outside by pressing the . Schlage button
- Deadbolt automatically retracted from outside by entering valid . user code
- Key can be used to unlock as backup .
- Built-in Alarm Technology alerts home owners to potential security threats

#### BE468NX - Connect<sup>™</sup> deadbolt

- Grade 2
- Autothrow deadbolt is activated from outside by pressing the . Schlage button
- Key can be used to unlock as backup .

#### ANSI A156.2-2003

- FE599NX Connected keypad lever
- Grade 2
- Locks manually operated from outside after entering valid user code .

#### ANSI A156.36-2010

#### BE369NX - Connected keypad deadbolt

- Grade 2 .
- Locks manually operated from outside after entering valid user code

\*Home automation features are dependent upon the system provider Z-Wave is a registered trademark of Zensys Inc, and/or its subsidiaries

#### Finishes

Function	605	608	609	613	618	619	620	622	625	626	716
BE469 Camelot	•					•			•		•
BE469 Century								-			
BE468 Camelot											•
BE468 Century											•
BE369 Camelot											•
FE599 Camelot x Accent	•					•					•



## Residential electronic deadbolts and locksets

### BE Series Schlage Touch™ non-connected deadbolts





BE375 Series Camelot BE375 Series Century

<b>BE-Series</b> S	chlage Touch™ deadbolts	Finishes available												
Function	Style/Design	605	608	609	618	619	625	626	505	716	613	620	621	622
BE375	Camelot	-												•
BE375	Century					•	•			•				•

#### FE Series Schlage Touch™ non-connected levers



FE695 Series Camelot x Accent



FE695 Series Camelot x Flair



FE695 Series Century x Broadway



FE695 Series Century x Latitude



FE695 Series Century x Merano

FE-Series Se	chlage Touch™ lever locks	Finishes available												
Function	Style/Design	605	608	609	618	619	625	626	505	716	613	620	621	622
(CAM) Camelo	ot x													
FE695	Camelot x Accent					•								
FE695	Camelot x Flair	•												
(CEN) Century	/x													
FE695	Century x Broadway							•						
FE695	Century x Elan													
FE695	Century x Latitude					•	•	•						
FE695	Century x Merano													

## With Schlage Touch<sup>™</sup>, no key means there's nothing to lose, nothing to fiddle with, and—for intruders—nothing to pick. All in a slim profile that's every bit as sleek as it is strong

#### ANSI/BHMA Grade 2 Schlage Touch<sup>™</sup> Locks

#### BE375 - Touchscreen deadbolt

- Deadbolt retracted by entering valid user code then rotating outside thumbturn, or by inside thumb turn
- Deadbolt thrown by using outside thumbturn after pressing Schlage button, or by inside thumbturn

#### FE695 - Touchscreen lever

- Unlocked by valid user code from outside
- Inside knob or lever always unlocked
- Flex Lock: adjust inside thumb turn to keep door locked or unlocked

#### Latches and strikes

FE Keyp	ad levers
Latches	
16-086	Dual option (round, drive in) STANDARD
16-207	Square corner
16-211	Triple option (round, square, drive In)
16-203	UL Listed square corner with firecup
16-204	UL Listed round corner with firecup
Strikes	
10-027	Round corner full lip - STANDARD
10-001	Square corner T Strike
10-026	Square corner full lip
10-058	Circular adjustable
10-063	Dual strikes (round & square full lip)
10-025	ANSI square corner

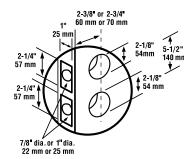
Standard fea	atures / configurations	
	Schlage Touch™ electronic deadbolt BE375	Schlage Touch™ electronic lever FE695
Certification	ANSI/BHMA Grade 2	ANSI/BHMA Grade 2
Product dimensions (inches) (w x h x d	3 x 5.4 x 5.2 )	3 x 5.4 x 7.9
Weight	3.4 lbs	4.5 lbs
Warranty	3 year electronics, limited lifetime mechanical and finsh	3 year electronics, limited lifetime mechanical and finsh
Battery	9V battery (1)	9V battery (1)
Latch throw	יי	1/2"throw, 7/8" housing diameter
Cylinder	None	None
Door thickness	1 3/8" to 1 3/4" thick door kit extends 1 7/8" to 2 1/2"	13/8" to 13/4" no thick door kit
Cross bore	21/8"	2 1/8"
Latch faceplate size	1" x 2 1/4" Dual Option - Round Corner + Drive-in	1" x 2 1/4" Dual Option - Round Corner + Drive-in
Latch/backset	2 3/8" OR 2 3/4" adjustable	2 3/8" OR 2 3/4" adjustable
Latch faceplate options	Deadbolt latch, round, square & drive-in	Dead latch, round, square & drive-in
Strike	11/8" x 2 3/4" round corners, strike reinforce	1 5/8" x 2 1/4", round corner, full lip latch strikes
Keys	None	None
Codes	2 pre-set unique 4-digit user codes, storage of up to 19 user codes	2 pre-set unique 4-digit user codes, storage of up to 19 user codes
Operating temperatures	Outside lock body (exterior mounted): -35C to 66C Inside lock body (interior mounted) -10C to 50C	Outside lock body (exterior mounted): -35C to 66C : Inside lock body (interior mounted): -10C to 50C

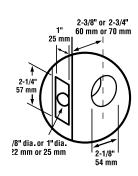
#### **BE Keypad deadbolts**

Latches	
12-321	Dual option (round, drive in) STANDARD
12-288	Square corner
12-287	Triple option (round, square, drive in)
12-294	UL Listed square corner with firecup
12-397	UL Listed round corner with firecup
Strikes	
10-116	Round corner strike with reinforcer - STANDARD
10-092	Round corner full lip strike
10-094	Square corner strike with reinforcer

#### Door preparation

BE375





FE695





## Residential electronic deadbolts and locksets

#### **BE and FE Series Keypad deadbolt**









BE365 Series Plymouth



BE365 Series Plymouth



BE365 Series Camelot



BE365 Series Camelot





BE365 Series Plymouth



FE285 Series Camelot

Use any F series knob or lever based on finish availability.

#### Convenient. Secure. Stylish.

Experience keyless freedom with Schlage keypad locks, revolutionary products that bring security to a new level. Our keypad locks combine the convenience of keyless entry with the superior quality you expect from Schlage.

#### Security and quality

- Grade 2 ANSI/BHMA certified
- Patented commercial-grade clutching motor drive; tested to one million cycles
- Vandal-resistant, free-spinning deadbolt turn and clutching knob/lever design
- Code control; 6-digit programming code required to add and delete user codes
- Warning sounds after four incorrect codes entered; keypad disabled for 30 seconds
- Mechanical key override; patent pending

#### Convenience

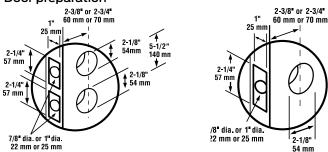
- Convenient keyless access; no keys to hide, lose or forget •
- Fits standard door prep; no additional mounting holes required Pre-set with random 6-digit programming code and two random
- 4-digit user codes; no programming required
- 19-user code capacity; 10,000 user code combinations
- Easily programmed right at the keypad; no need to remove inside escutcheon
- Blue LEDs illuminate the keypad on demand for evening use
- Locks can be re-keyed to match existing locks
- 9-volt alkaline battery included, low battery warning and average 3-vear life
- Easy access to replace battery
- FE595 model with Flex-lock feature easily switches between lock and passage modes
- FE575 model with Auto-lock feature locks automatically

#### Specifications

Specification	15
Applications:	Residential single- and multi-family doors
Keying:	5-pin tumbler with two keys per lock; stock locks are keyed 5-pin
Door range:	1³/8" to 1³/4" thick (35mm - 44mm) standard; thick door kit available on BE365
Backset:	Universal latches and deadbolts fit $2^{3}/_{8}$ " (60 mm) or $2^{3}/_{4}$ " (70 mm) backsets

Warranty: 3 year electronics, limited lifetime mechanical and finish

#### Door preparation



#### Finishes

Function	605	608	609	613	618	619	620	622	625	626	716
BE365 Camelot	•		•	•			•		•	•	•
BE365 Plymouth	•			•		•					•
FE285 Camelot	•			•		•					•
FE285 Plymouth				•							•

FE285 available in standard handleset and knob and lever finish options, see page 9 & 10.

## BE Series and FE Series residential keypad deadbolts and locksets

#### **Keypad entry lock**



FE595 Series Camelot x Accent lever



Plymouth x Flair lever

FE575 Series

Plymouth x Elan lever



FE595 Series Plymouth x Plymouth knob



FE595 Series Camelot x Georgian knob



FE575 Series Camelot x Accent lever

#### FE595 - Keypad Entry with Flex-Lock

- Flex-locking, switch between unlocked or automatic re-locking
- Unlocked by valid user code from outside
- Inside knob or lever always unlocked
- Key can be used to unlock as back-up

#### FE575 - Keypad Entry with Auto-Lock

- Auto-locking, automatically re-locks after 5 seconds
- Unlocked by valid user code from outside
- Inside knob or lever always unlocked
- Key can be used to unlock as back-up

#### Standard features / configurations

Warranty	Limited lifetime mechanical and finish warranty, 3 year electronics warranty						
Keypad lock latch	1" x 2 1/4" (25mm x 57mm) latch with radius corner faceplate, 7/8" (22mm) housing diameter, 1/2" (13mm) throw spring latch with square corner and circular drive-in faceplates						
Keypad deadbolt latch	1" x 2 1/4" (25mm x 57mm) radius corner faceplate 1" (25mm) housing diameter, requires 1" (25mm) edge bore, 1" (25mm) throw with square corner and circular drive-in faceplates						
Latch strikes	1 5/8" x 2 1/4" (41mm x 57mm), square and radius corner, full lip						
Deadbolt strike	2 3/4" (70mm), round corner, latch strike, metal strike reinforcer						
Cylinder	5-pin solid brass, keyed 5-pin, C keyway, keyed different (KD)						



FE575 Series Plymouth x Plymouth Knob

#### General:

- Minimum 5<sup>1</sup>/<sub>2</sub>" (140mm) center-to-center distance between cross bore holes
- 9-volt battery included with average three-year battery life
- Silicone rubber, wear-resistant buttons with LED backlight
- ANSI A 156.5-2001 Grade 2 auxiliary locks, ANSI A 156.2-2003 bored locks and latches
- FCC Part 15
- CE mark
- BE365 and FE285 available UL Listed (box pack only)

#### Finishes

<b>BE and FE Series</b>	605	608 609	613	618	619	620	622	625	626	716
BE365 Camelot	-	•				-		-		-
BE365 Plymouth	•		•		•				•	•
FE595 Camelot x Accent	•	•	•		•				•	•
FE595 Camelot x Georgian	•	•			•					
FE595 Plymouth x Flair	•	•	•		•	•			•	•
FE595 Plymouth x Plymouth										
FE575 Camelot x Accent	•	•	•		•		-			•
FE575 Plymouth x Flair	•	•	•		•	•		•	•	•
FE575 Plymouth x Elan									•	
FE575 Plymouth x Jazz									•	
FE575 Plymouth x Plymouth	•									



7



## B Series mechanical deadbolts



#### B60, B62R Series

Grade 1 for high-traffic residential or commercial use. Shown: B60 single cylinder



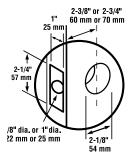
#### Standard features

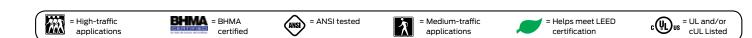
- Extra security with a full 1" (25mm) throw deadbolt with a concealed hardened steel roller to prevent cutting or sawing the bolt
- 5-minute, 3-step installation
- Anti-pick shield protects against hammer and crow bar attacks
- Available in single and double cylinder
- Available with full-sized interchangeable core (B60R, B62R)
- Limited lifetime mechanical and finish

Specifications							
Certifications	Exceeds ANSI/BHMA certified A156.5 - 2001, Grade 1, UL Listed for 3-hour fire door (Grade 2 with FSIC)						
Applications	Medium-traffic deadbolt, Grade 1 residential or commercial, exterior, new construction and retrofit applications						
Deadbolt	1" x 2 <sup>1</sup> /4" (25mm x 57mm), square and round corner faceplate included, 1" (25mm) housing diameter, 1" (25mm) throw						


#### Finishes

Series	505	605 US3	<b>606</b> US4	608	609 US5	<b>612</b> US10	613 US10B	618	<b>619</b> US15	<b>620</b> US15A	<b>621</b> US17A	<b>622</b> US19	<b>625</b> US26	<b>626</b> US26D	643/716 US11
B60	•	•		•	•		•	•	•	•	•	•	•	•	716
B62R	•	•		•				•	•					•	716





## Residential F Series handlesets



#### Standard features

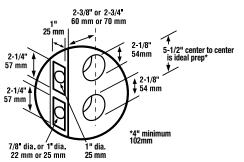
- Grade 1 highest residesntial security rating .
- Limited lifetime mechanical and finish warrany .
- Finishes on latches, strikes, and screws match finish . on grip handleset
- . Adjustable throughbolt can move up and down 1-1/2" to fit a variety of pre-existing holes

#### Finishes

Handlesets	605	608	609	613	618	619	620	621	622	625	626	716
Addison	•					•	•	•				•
Brookshire	•		•			•						•
Camelot	•	•		•		•			•			•
Century	•					•						•
Greenwich						•						
Plymouth						•						
Wakefield				•					•			

#### Door preparation

Two piece handleset



#### **Residential lock finishes**



Bright brass

608 Satin brass

621





609



Antique brass



613

625



Oil rubbed bronze Polished nickel

618



Satin nickel

619

620 Antique pewter

622 Distressed nickel Matte black

Bright chrome

626 Satin chrome

716 Aged bronze

ALLEGION







## Residential F Series knobs & levers



#### Standard features

- Limited lifetime mechanical and finish warranty
- Field-reversible levers on privacy, passage and keyed functions
- Key-removable outside knobs or levers for easy cylinder replacement
- Meets 400,000 cycle ANSI Grade 2 requirements
- Concealed screws on Andover and Greyson style roses

#### Latches and strikes

**Latches:** 1" x 2<sup>1</sup>/<sub>4</sub>" (25mm x 57mm), <sup>1</sup>/<sub>2</sub>" (13mm) throw standard. Dual option faceplates, including 1<sup>1</sup>/<sub>8</sub>" (29mm) round corner and circular drive-in, are standard for passage and privacy functions. Square corner faceplates available.

 $\label{eq:strikes: Full lip, 1/4" (6mm) radius corner, 15/8" x 2^{1}/4" (41mm x 57mm), 11/8" (29mm) lip, #10-027, standard. Optional strikes: full lip; square corner; circular drive-in, ANSI 11/4" x 4^7/8" (32mm x 124mm), 13/16" (30mm) lip. UL Listed locks are furnished with #10-001 T strike, 11/8" x 2^3/4" (29mm x 70mm), 11/8" (29mm) lip (also available with standard product).$ 



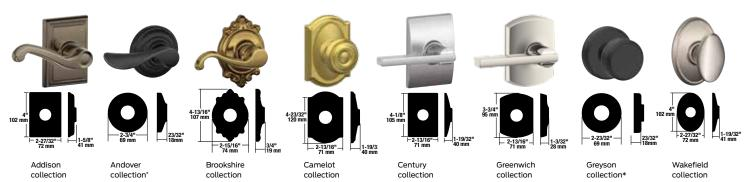
Specifications								
Applications	Residential single-family and multi-family use							
Certifications	ANSI A156.2, 1996, Series 4000 Grade 2. UL Listed locks for 3-hour fire doors are furnished with #10-001 T strike, 1 <sup>1</sup> / <sub>8</sub> " x 2 <sup>3</sup> / <sub>4</sub> " (29mm x 70mm), 1 <sup>1</sup> / <sub>8</sub> (29mm) lip (also available with standard product). Assembled to order when specified with "F" suffix. Example: F5IF							
Exposed trim	Levers are plated to match finishes indicated.							
Keying	5-pin tumbler C keyway with two keys. All F51A functions offer interior emergency exit feature.							
Door range	1 <sup>3</sup> /8" to 1 <sup>3</sup> /4" (35mm to 44mm) standard.							
Backset	Fits either 2 <sup>3</sup> /8" (60mm) or 2 <sup>3</sup> /4" (70mm) backset.							

## Residential decorative trim

#### **Decorative Collections**

Our exceptional collections are just the beginning of the expanded choices available both now and in the future — paired with lever and knob designs and finishes in a generous number of combinations to meet the style and security needs of this demanding market:

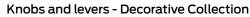
- Inspired design collections ranging from traditional to contemporary
- Numerous distinctive finishes to choose from
- Pair with your choice of complementing Schlage handlesets
- Solid die-cast construction for durability



\*Features concealed screws

#### Finishes

Knobs	605	608	609	613	618	619	620	621	622	625	626	716
Andover			•	-							-	•
Bell			•								•	
Bowery										-		
Georgian			•					•				
Orbit				•						-	-	
Plymouth											-	
Siena			•	•							•	•
Levers												
Accent						•						
Avanti			•	•								•
Avila			•								•	
Birmingham						•						
Broadway											•	
Callington			•	•							•	•
Champagne						•						
Elan			•								•	
Flair			•	•							•	•
Jazz	-					-						
Latitude											•	•
Manhattan						•					•	
Merano											•	
Sacramento											•	
St. Annes				•								

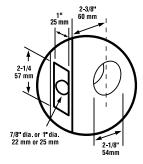


|--|

Addison								-
Andover	•			•	•	•	•	•
Brookshire								
Camelot					•	•	•	-
Century	•			•		•	•	
Greenwich								
Greyson				•		•	•	-
Wakefield								

#### **Deadbolts - Decorative Collection**

	505	605	608	609	613	618	619	620	621	622	625	626	716
Addison											-		-
Brookshire				•			•						•
Camelot													
Century											-	-	•
Greenwich													-
Wakefield													

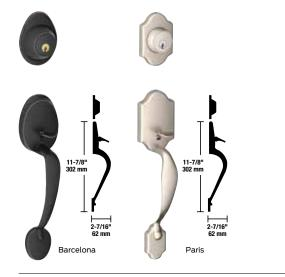






## **Residential J Series**

#### Grade 3 Handleset/deadbolt designs



#### Handleset specifications

Applications	Residential single-family and multi-family use
Certifications	ANSI A156.5, 2001, Grade 3.
Exposed trim	Handlesets are zinc-based; plated to match finishes indicated.
Keying	Schlage C keyway with two brass keys. Locks are keyed 5-pin.
Door Range	$1^{3}/_{8}$ " to $1^{3}/_{4}$ " (35mm to 44mm) standard.
Backset	Universal latch standard, fits either 2³/8" (60mm) or 2³/4" (70mm) backsets.
Warranty	Limited lifetime mechanical warranty, five-year finish warranty.
UL Listing	Single cylinder deadbolt/handleset available with UL Listing - box pack only.

#### Latches and strikes

**Latches:** 1" x 2<sup>1</sup>/<sub>4</sub>" (25 mm x 57 mm), <sup>1</sup>/<sub>2</sub>" (13 mm) throw standard. Dual option faceplates including 1<sup>1</sup>/<sub>8</sub>" (29 mm) round corner and circular drive-in are standard for passage and privacy functions. Keyed functions also come with 1<sup>1</sup>/<sub>8</sub>" (29 mm) square corner faceplates standard, in addition to round corner and circular drive-in. 1<sup>1</sup>/<sub>18</sub>" (29 mm) faceplate adaptors available.

**Strikes:** Full lip,  $1^5/_8$ " x  $2^{1}/_4$ " (41mm x 57mm),  $1^1/_8$ " (29mm) lip, #10-026, standard. Optional strikes: full lip,  $1^4$ " (6mm) radius round corner; circular drive-in, ANSI  $1^1/_4$ " x  $4^7/_8$ " (32mm x 124mm),  $1^3/_{16}$ " (30mm) lip. UL Listed locks are furnished with #10-001 T strike,  $1^1/_8$ " x  $2^3/_4$ " (29mm x 70mm),  $1^1/_8$ " (29mm) lip (also available with standard product).





JD60 JD Series single cylinder



JD Series one-sided deadbolt w/ exterior plate

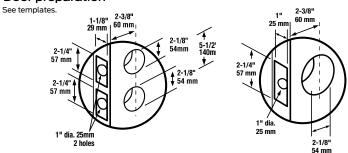
#### **Deadbolt specifications**

Applications	Residential single-family and multi-family use
Certification	ANSI A156.5, 2001 Grade 3.
Exposed trim	Wrought brass or bronze.
Keying	Schlage C keyway with two brass keys. Locks are keyed 5-pin.
Door range	$1^{3}/_{8}$ " to $1^{3}/_{4}$ " (35mm to 44mm) standard.
Backset	Universal latch standard, fits either 2³/8" (60mm) or 2³/4" (70mm) backsets.
Warranty	Limited lifetime mechanical warranty, five-year finish warranty.
UL Listing	Single cylinder deadbolt product available with UL Listing - box pack only.

#### Finishes

Handlesets	605	608	609	618	619	620	622	625	630	716
Barcelona	•		•		-	-		•	•	-
Paris										
Deadbolts										
JD60			•		•	•		•	•	•
JD80			•		•				•	
JD81	•		•		•				•	

\*Discontinued; available while supplies last

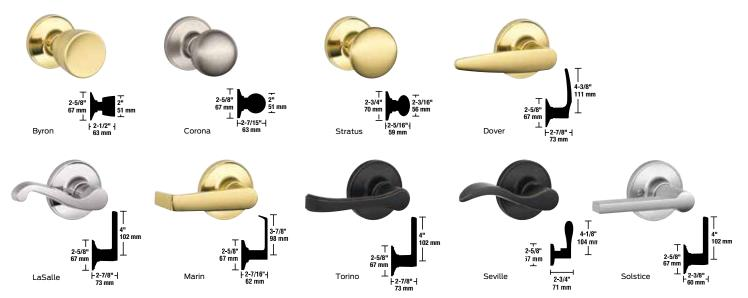




JD Series one-sided deadbolt

## **Residential J Series**

#### Grade 3 Knob/lever designs



Dover, Marin and Torino lever designs are non-handed. LaSalle and Seville are reversible.

#### Specifications

opeemeatio	
Applications	Residential single-family and multi-family use
Certifications	ANSI A156.2, 1996, Series 4000 Grade 3.
Exposed trim	Levers are zinc-based; plated to match finishes indicated. Knobs are brass or stainless steel; plated to match finishes indicated.
Keying	5-pin tumbler Schlage C keyway with two brass keys.
Door range	1 <sup>3</sup> /8" to 1 <sup>3</sup> /4" (35mm to 44mm) standard.
Backset	Universal latch standard, fits either $2^{3}/_{8}$ " (60mm) or $2^{3}/_{4}$ " (70mm) backsets.
UL listing	Knobs/levers available with UL listing. Box pack only.

#### Standard features

- Limited lifetime mechanical warranty, five-year finish warranty
- Schlage C keyways can be keyed to Schlage locks for one-key convenience

#### Latches and strikes

**Latches:** 1" x 2<sup>1</sup>/<sub>4</sub>" (25 mm x 57 mm), <sup>1</sup>/<sub>2</sub>" (13 mm) throw standard. Dual option faceplates, including 1<sup>1</sup>/<sub>8</sub>" (29 mm) round corner and circular drive-in, are standard for passage and privacy functions. Keyed functions also come with 1<sup>1</sup>/<sub>8</sub>" (29 mm) square corner faceplates standard, in addition to round corner and circular drive-in. 1<sup>1</sup>/<sub>8</sub>" (29 mm) faceplate adaptors available.

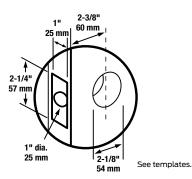
**Strikes:** Full lip,  $1^5/8^{"} \times 2^{1/4"}$  (41mm x 57mm),  $1^1/8^{"}$  (29mm) lip, #10-026, standard. Optional strikes: full lip,  $1^1/4^{"}$  (6mm) radius round corner; circular drive-in, ANSI  $1^{1/4"} \times 4^{7}/8^{"}$  (32mm x 124mm),  $1^3/16^{"}$  (30mm) lip. UL Listed locks are furnished with #10-001 T strike,  $1^1/8^{"} \times 2^3/4^{"}$  (29mm x 70mm),  $1^1/8^{"}$  (29mm) lip (also available with standard product).



Finishes

Knobs	605	609	619	620	625	626	630	716
Byron		•					•	
Corona	•	•	•	•	•		•	•
Stratus			•					
Dover		•					•	
Levers								
LaSalle		•	•					
Marin			•				•	
Torino			•	•	•		•	•
Seville								•
Solstice								

• Discontinued; available while supplies last







## Multi-family programmable electronic deadbolt





BE367 Series Plymouth

BE367 Series Camelot

#### **Benefits**

- Eliminates deadbolt replacement and re-keying costs .
- Reduces key management costs .
- Prevents unauthorized key duplication
- Improves building security .
- Increases property value
- Potential new revenue streams .

#### Standard features

- . Time and date controlled access
- Easy to install fits on standard residential door preps
- Vandal resistant free-spinning deadbolt turn .
- Up to 500 users .
- Audit trail reports up to 1,000 events .
- Battery powered no wiring required .
- Average 3-year battery life
- Low battery warning
- iButton credential required (sold separately) .
- Hidden back-up mechanical key override

#### Finishes





609



Bright brass









619

620 Antique pewter

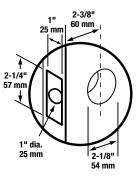
626 Bright chrome

Satin chrome

716 Aged bronze

Specification	ns
Latch	1" x 2 <sup>1</sup> /₄" (25mm x 57mm) radius corner faceplate; 1" (25mm) housing diameter requires 1" (25mm) edge bore; 1" (25mm) throw with Triple Option <sup>™</sup> square corner, radius corner and circular drive-in faceplates
Strikes	$1^{1}/_{8}$ " x $2^{3}/_{4}$ " (29mm x 70mm), square corner, strike reinforcer
Backset	Adjustable backset, fits $2^{3}/_{8}$ " to $2^{3}/_{4}$ " (60mm - 70mm) backsets
Cylinder	5-pin, keyed 5-pin, C keyway, keyed different (KD)
Door range	$1^{3}/_{8}$ " to $1^{3}/_{4}$ " (35mm - 44mm), thick door kit available for up to $2^{1}/_{2}$ " (64mm)
Keys	5-pin, C-section
Hole distance	Minimum $5^{1}/_{2}$ " (140mm) center-to-center distance between cross bore holes
Battery	9-volt battery included
Construction	All-metal chassis and escutcheons
Button	Silicone rubber, wear-resistant with LED backlight
Certifications	Available 3 hr. and 20 min. UL Listed; A 156.5-2001 Grade 2 auxiliary locks or Grade 2 ANSI/BHMA certified; FCC Part 15; CE mark

#### Door preparation



625

## Multi-family electronic interconnect lock



**Benefits** 

- Eliminates deadbolt replacement and re-keying costs .
- Reduces key management costs
- Prevents unauthorized key duplication
- Improves building security .
- Increases property value
- Potential new revenue streams

#### Standard features

- Interconnect mechanism is adjustable
- Lever trim is non-handed and field reversible
- Grade 2
- UL 3-hour rating available .
- Time and date controlled access
- Easy to install fits on standard residential door preps
- Vandal resistant free-spinning deadbolt turn
- Up to 500 users
- Audit trail reports up to 1,000 events
- Battery powered no wiring required
- Average 3-year battery life .
- Low battery warning
- iButton credential required (sold separately) .
- Hidden back-up mechanical key override

609

626

#### Finishes





505/605 Bright brass

619 Antique brass Satin nickel



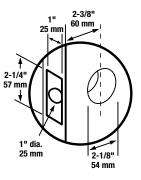
625



Bright chrome

716 Satin chrome Aged bronze

Specification	s
ANSI/BHMA	Grade 2 certified
UL rating	UL 3-hour rating available
Latch	UL latch comes with 1" x 2 <sup>1</sup> / <sub>4</sub> " square and round corner face plans (square corner standard, round corner included in package. 1" edge bore required
Strikes	1 <sup>1</sup> /8" x 2 <sup>3</sup> /4" square corner deadbolt strikes and 2 <sup>1</sup> /4" x 1 <sup>5</sup> /8" square corner full lip latch strikes reinforcer. Dust box not included.
Backset	Adjustable backset, fits $2^{3}/_{8}$ " or $2^{3}/_{4}$ " backsets
Levers	All lever trim is non-handed and field reversible
Stile width	Minimum $4^{1}/_{2}$ " for $2^{3}/_{8}$ " backset, minimum 5" stile for $2^{3}/_{4}$ "
Return to door	Saturn (SAT) and Neptune (NEP) are return to door code compliant
Cylinder	5-pin solid brass, layered 5-pin, C keyway, keyed different (KD)
Keys	5-pin, C section
Door range	$1^{3}/_{8}$ " to $1^{3}/_{4}$ " standard. $1^{3}/_{4}$ " to 2 optional. Must be specified.
Center to center	Fits 4" or $5^{1}/_{2}$ " center to center door preps
Battery	9V battery included
Credential	Deadbolt is operated using iButton credential (sold separately)







## Multi-family readers and credentials

#### All the tools you need to manage every opening in your building.



#### **Credential readers**

- Accommodates interior, exterior, metal and metal installation environments
- Recognizes most proximity credentials, magnetic stripe, proximity, and smart credentials including aptiQ MIFARE Classic and MIFARE DESFire EV1 credentials
- FIPS 201-1 compliant
- NFC compatible
- Quick-connect wiring harness for easy installation
- Simple wiring color scheme is identical to most readers
- Easy-to-install mounting bracket
- Tri-state LED
- Wiegand output
- Multiple reader cover color options
- Limited lifetime warranty



#### Credentials

- User/resident credentials
  - $\cdot$  Over three billion code combinations
  - Cannot be duplicated
- Programming credentials
  - Required for lock programming
- Construction credentials
  - Used during construction; operates all electronic locks that haven't been programmed
- Vendor credentials
  - Used to allow temporary access to employees and vendors in conjunction with the Schlage vendor access management system software with Schlage access software

#### IBF-110

- Proximity Keyfob
  - 125 KHz proximity technology
- iButton
  - Durable stainless-steel packaging
  - Unique factory programmed 64-bit registration number
  - Momentary contact initiates identification
  - Data transfer rate of up to 16.3kbps

#### IBF-120

- Proximity Keyfob
  - 125 KHz proximity technology
- iButton
  - The iButton credential is a read-write credential
  - When used with a preferred third-party software provider, the Schlage Programmable Electronic Deadbolt (BE367) and Schlage Electronic Interconnect Lock (FE210) are non-touring capable with the iButton credential
  - Durable stainless-steel packaging
  - Unique factory programmed 64-bit registration number
  - Momentary contact initiates identification
  - Data transfer rate of up to 16.3kbps

## Mechanical interconnected locks



The CS210F mechanical interconnected locks provide panic-free, single motion egress and comply with the requirements of the National Fire Protection Association (NFPA) codes and local building codes.

To meet the demands of residents, the mechanical interconnect is available with several new features:

- Both the CS210F accept a variety of commercial and all residential levers, to provide never before available suiting options for our Schlage interconnected product line
- Available in split lever designs and finishes
- Select levers are code-compliant with return to door requirements and meet ADA requirements
- The interconnect mechanism is adjustable to 4 and 51/2 door preparations
- Available with removable core and restricted keyways
- I/C core availability
- Limited lifetime mechanical warranty .

#### **Benefits**

- Single motion egress meets life and safety code requirements
- Ideal for both new constuction and renovation/aftermarket projects
- Easy to install, fits standard door preparations .

#### Markets

- Apartment communities
- Assisted living communities

600

626

- Student housing
- Light commercial
- Single family condominiums and town homes

#### Finishes





505/605 Bright brass

619 Antique brass Satin nickel

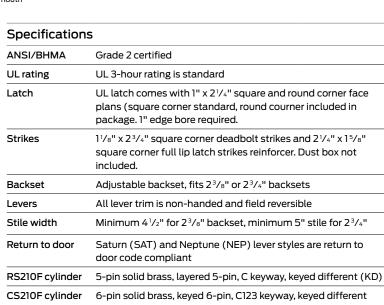




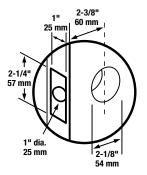


625 Bright chrome

Satin chrome



CS210F cylinder	6-pin solid brass, keyed 6-pin, C123 keyway, keyed different (KD), Keys are 6-pin, Everest S123 section.
Keys	5-pin, C section
Door range	$1^3/_8$ " to $1^3/_4$ " standard. $1^3/_4$ " to 2 optional. Must be specified
Center to center	Fits 4" or $5^{1}/_{2}$ " center to center door preps







## B Series mechanical deadbolts

#### **B60 Series**

徽

Grade 1 for high-traffic residential or commercial use. Shown: B60 single cylinder



#### Standard features

- Extra security with a full 1" (25mm) throw deadbolt with a concealed hardened steel roller to prevent cutting or sawing the bolt
- 5-minute, 3-step installation

- Anti-pick shield protects against hammer and crow bar attacks
- Available in single and double cylinder
- Available with full-sized interchangeable core (B60R, B62R)
- Limited lifetime mechanical and finish

#### Specifications

Certifications	Exceeds ANSI/BHMA certified A156.5 - 2001, Grade 1, UL Listed for 3-hour fire door (Grade 2 with FSIC)
Applications	Medium-traffic deadbolt, Grade 1 residential or commercial, exterior, new construction and retrofit applications
Deadbolt	1" x 2 <sup>1</sup> /4" (25mm x 57mm), square and round corner faceplate included, 1" (25mm) housing diameter, 1" (25mm) throw

#### **B60R6** Series

*Ж*Х

Grade 2 for medium-traffic commercial and residential use. (ANSI)



#### Standard features

BHMA

Interchangeable core allows for quicker rekeying in multi-family applications

:(VL)<sub>US</sub>

- ANSI/BHMA Grade 2 Product Performance
- Increased latch/bolt size offers maximum kick-in resistance
- 3 piece assembly
- Temporary construction cores may be ordered with full size interchangeable core locks, mortise cylinders and rim cylinders

#### Specifications

Certifications	ANSI/BHMA A156.36, 2010, Grade 2
Applications	Multi-family doors
Deadbolt	1" x 2 1/4" (25mm x 57mm), square and round corner faceplate included, 1" (25mm) housing diameter, 1" (25mm) throw

#### **B250 Series**

A

Grade 2 for medium-traffic commercial and residential use. Shown: B250PD deadlatch



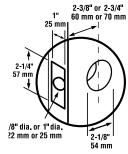


#### Standard features

- Ideally suited for pool, condominium gates and utility panels
- Concealed wood frame reinforcer protects from kick-in attacks
- Holdback feature keeps the deadlatch in a retracted position
- Available in single and double cylinder
- Limited lifetime mechanical and finish

#### Specifications

Applications	High-traffic deadlatch, Grade 2 commercial exterior, new construction and retrofit applications
Deadbolt	1 <sup>1</sup> / <sub>8</sub> " x 2 <sup>1</sup> / <sub>4</sub> " (29mm x 57mm), square corner faceplate, 1" (25mm) housing diameter, <sup>9</sup> / <sub>16</sub> " (14mm) throw
Standard strike	1 <sup>1</sup> / <sub>8</sub> " x 2 <sup>3</sup> / <sub>4</sub> "(29mm x 70mm), square corner, box



Series	505	605	606	608	609	612	613	618	619	620	621	622	625	626	643/716
		US3	US4		US5	US10	US10B	US14	US15	US15A	US17A	US19	US26	US26D	US11
B60	•	•		•	•		•	•	•	•	•	•	•	•	716
B250		•	•		•	•	•						•	•	
B60R6	•								•					•	716

## B Series mechanical deadbolts

#### **B500 Series**

(1)

Grade 2 for medium-traffic commercial and residential use. Shown: B560P single cylinder

BHMA



#### Standard features

- Higher security 10 percent larger diameter deadbolt
- Tougher performance seamless steel construction from beginning of latch to back of bolt
- Installation versatility adjustable backset with lock-in-place helix design
- Available in single and double cylinder<sup>†</sup>
- Limited lifetime mechanical and finish

#### Specifications

Applications	High-traffic deadlatch, Grade 2 commercial exterior, new construction and retrofit applications
Deadlatch	1 <sup>1</sup> /8" x 2 <sup>1</sup> /4" (29mm x 57mm), square corner faceplate, 1" (25mm) housing diameter, <sup>9</sup> /16" (14mm) throw

Standard strike 1<sup>1</sup>/<sub>8</sub>" x 2<sup>3</sup>/<sub>4</sub>" (29mm x 70mm), square corner, box <sup>1</sup>Patented Primus<sup>®</sup> XP high security cylinders available.

#### B600, B700, B800 Series

Grade 1 for high-traffic commercial use. Shown: B660P single cylinder





#### Standard features

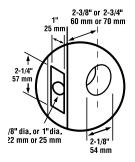
(1)


- Solid brass or bronze rotating trim rings
- Hardened steel balls protect mounting bolts from drill attack
- Available in single and double cylinder<sup>†</sup>
- Limited lifetime mechanical and finish

Specifications						
Applications	High traffic deadbolt, Grade 1 commercial exterior, new construction and retrofit applications					
Deadbolt	1 <sup>1</sup> / <sub>8</sub> " x 2 <sup>1</sup> / <sub>4</sub> " (29mm x 57mm), square corner faceplate, 1" (25mm) housing diameter, 1" (25mm) throw					
Standard strike	1 <sup>1</sup> / <sup>8</sup> " x 2 <sup>3</sup> / <sub>4</sub> " (29mm x 70mm), square corner, box					

#### Finishes

Series	505	<b>605</b> US3	<b>606</b> US4	608	<b>609</b> US5	<b>612</b> US10	613 US10B	<b>618</b> US14	<b>619</b> US15	<b>620</b> US15A	<b>621</b> US17A	<b>622</b> US19	<b>625</b> US26	<b>626</b> US26D	643/716 US11
B500		•	•		•	•	•		•				•	•	643
B600															643









## Builders hardware

#### Interior hardware



#### 61 Solid door stop

- Made from aluminum or brass
- Projection: 3<sup>3</sup>/<sub>16</sub>" on aluminum units
- Finishes: A3, A5, A15, A14, A26D, A716, A-W, US3, US5, US15, US26, US26D, US716



#### 63 Flex door stop

- Made from steel
- Projection: 3"
- Finishes: F3, F5, F15, F26D, F716, US3, US5, US15, US26D, US716



#### 221 Flush pull

- Made from wrought brass
- Inside cup diameter: 2<sup>1</sup>/<sub>8</sub>"; overall diameter: 2<sup>7</sup>/<sub>16</sub>" depth: <sup>7</sup>/<sub>16</sub>"
- Finishes: B3, B716, B5, B14, B15, US3, US716 US5, US14, US15



#### 262 and 265 manual flush bolt

- Made from solid brass
- Dimension: 6" x <sup>3</sup>/<sub>4</sub>"
- Finishes: B3, B5, B26, B26D, B716, US3, US5, US26, US26D, US716

#### **Exterior hardware**



#### U700 Eye viewer

- 120° angle of view
- For doors 1<sup>3</sup>/<sub>8</sub>" to 2<sup>1</sup>/<sub>16</sub>" thick
- UL Listed for use on fire door assemblies rated at 90 minutes
- Finishes: B4, B26D, B10B, US4, US26D, US10B



#### U698 Eye viewer

- 190° angle of view
- For doors 1<sup>3</sup>/<sub>8</sub>" to 2<sup>1</sup>/<sub>8</sub>" thick
- U698 is UL Listed for use on fire door assemblies rated at 90 minutes
- Finishes: B3, B26, B10B, US3, US26, US10B

#### 8400 - Residential grade kick plates

.037 gauge

Finishes	Sizes
PA3	6" x 30", 6" x 34", 8" x 34"
PA619	6" x 30", 6" x 34", 8" x 34"
PA28	6" x 30", 6" x 34", 8" x 34"
PA716	6" x 30", 6" x 34", 8" x 34"

#### 601/620 Mail slots

- 11" x 2" opening
- Finishes: B3, B5, 626, B15, B26, B716, PA28, US3, US5, US26D, US15, US26, US716, US28

## Builders hardware



#### 059 Hand rail bracket

- Made from aluminum
- Base: 21/4" x 13/8"
- Finishes: A3, A5, A14, A15, A26D, A716, US3, US5, US15, US26, US26D, US716



#### 59 Hand rail bracket

- Made from aluminum
- Brass base: 215/16" x 11/2"
  - Finishes: A3, A5, A14, A15, A26D, A716, US3, US5, US15, US26, US26D, US716



#### 436 Floor door stop

- Made from brass or aluminum
- Oval 13/4" x 2"
- Finishes: B3, B5, B15, B26, B26D, B716, PA3, PA5, PA14, PA15, PA92, PA716, US3, US5, US15, US26, US26D, US716



#### 70 Hinge pin door stop

- Made from aluminum
- Removable bushings accommodate 1/4" to 5/16" diameter hinge pins
- Finishes: A3, A5, A15, A26, A26D, A716, AW, US3, US5, US15, US26, US26D, US716



#### 07 Window lock

- Made from solid brass or aluminum
- Base: 15/16" x 29/16"
- Strike: 5/8" x 29/16"
- Finishes: aluminum-A3, A5, A14, A15, A92, AW, US3, US5, US15, US26, US26D, US716



#### 580 Ceiling hook

- Made from aluminum
- Base: 7/8" x 115/16, 21/4" projection
- Finishes: A3, A5, A14, A15, A26, A26D, A716, US3, US5, US15, US26, US26D, US716



#### 347 Ball catch

- Made from wrought brass
- Face plate: 21/8" x 1"
- Strike: 21/8" x 11/16"
- Finishes: B3, B5, B15, B26, B26D, B716, US3, US5, US15, US26, US26D, US716



#### 581 Single wardrobe hook

- Made from aluminum
- Base: 11/4" x 1/8", 15/8" projection
- Finishes: A3, A5, A14, A15, A26, A26D, A716, US3, US5, US15, US26, US26D, US716



#### 349 Ball catch

- Made from wrought brass
- Face plate: 21/8" x 1"
- Strike: 21/8" x 13/8"
  - Finishes: B3, B5, B15, B26, B26D, B716, US3, US5, US15, US26, US26D, US716



#### 481 Door guard chain

- Made from brass or steel
- Meets design requirements of ANSI/BHMA A156.16
- Finishes: brass F26, F26D, F716, US3, US5, US15, US26, US26D. US716



#### 582 Double wardrobe hook

- Made from aluminum
- Base: 11/16" x 11/4, 13/32"
- projection Finishes: A3, A5, A14, A15, A26, A26D, A716, US3, US5,



#### WS407CVX Wall guard

- Made from wrought brass
- Convex rubber bumper





### Size 13/4" x 21/4"

Finishes: A3, A5, A15, A14, A92, A-716, F3, F5, F14, F92, F-716, US3, US5, US15, US26, US26D, US716



#### 991 Sliding door lock

- Made from aluminum or steel
- Doors: 13/8" to 11/2"
- Size: 13/4" x 21/4"
- Strike: 1" x 21/4"
- Finishes: A3, A5, A15, A14, A92, A-716, F3, F5, F14, F92, F-716, , US3, US5, US15, US26, US26D, US716




#### WS407CCV Wall guard

- Made from wrought brass
- Concave rubber bumper
- Finishes: US3, US4, US5, US10, US10B, US14, US15, US26, US26D, US28, US32D

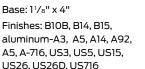


## US15, US26, US26D, US716















#### 026 Bar window lift


## Key to finishes

VES finish	ANSI/BHM		Finish description	Base material
3	666	US3	Bright brass, clear coat	Aluminum
45		US5	Satin brass, blackened, satin relieved	Aluminum
10	668	US10	Satin bronze, clear coat	Aluminum
A10B	703	US10B	Dark bronze, oil rubbed	Aluminum
A14	669	US14	Bright nickel, clear coat	Aluminum
15	670	US15	Satin nickel, clear coat	Aluminum
19	671	US19	Flat black coated	Aluminum
26	672	US26	Bright chrome	Aluminum
26D	702	US26D	Satin chrome	Aluminum
716			Aged bronze	Aluminum
92	673		Aluminum clear coat	Aluminum
-Almond			Almond	Aluminum
-BLK			Black	Aluminum
-W			White	Aluminum
A28	628	US28	Satin aluminum, clear anodized	Aluminum
3	605	US3	Bright brass, clear coat	Brass/bronze
4	606	US4	Satin brass, clear coat	Brass/bronze
5	609	US5	Satin brass, blackened, satin relieved	Brass/bronze
9	611	US9	Bright bronze, clear coat	Brass/bronze
10	612	US10	Satin bronze, clear coat	Brass/bronze
10B	613	US10B	Dark bronze, oil rubbed	Brass/bronze
	614	US10A	Satin bronze, relieved, clear coated	Brass/bronze
	616	US11	Satin bronze, blackened, clear coated	Brass/bronze
14	618	US14	Bright nickel, clear coat	
15	619	US15	Satin nickel, clear coat	Brass/bronze
15A	620	US15A	Satin nickel, blackened, satin relieved	Brass/bronze
26	625	US26	Bright chrome	Brass/bronze
26D	626	US26D	Satin chrome	Brass/bronze
716			Aged bronze	Brass/bronze
2C	603	US2C	Zink plated	Steel
3	632	US3	Bright brass, clear coat	Steel
4	633	US4	Satin brass, clear coat	Steel
5	638	US5	Satin brass, blackened, satin relieved	Steel
10	639	US10	Satin bronze, clear coat	Steel
10B	640	US10B	Dark bronze, oil rubbed	Steel
	641	USIOA	Oxidized satin bronze, relieved, clear coated	Steel
	643	US11	Satin bronze, blackened, relieved, clear coated	Steel
14	645	US14	Bright nickel, clear coat	Steel
-15	646	US15	Satin nickel, clear coated	Steel
26	651	US26	Bright chrome	Steel
26D	652	US26D	Satin chrome	Steel
200	664	US27	Satin aluminum, clear anodized aluminum	Aluminum
716	001	002,	Aged bronze	Steel
-W			White	Steel
iP4			Dull brass painted	All
P10	691		Dull bronze painted	All
P28	689		Aluminum painted	All
P313	695		Dark bronze painted	All
PBLK	622		Flat black	All
ISP	600	USP	Primed for paint	All
S32	629	US32	Bright stainless steel	Stainless steel
IS32D	630	US32D	Satin stainless steel	Stainless steel
IS32D	654	00020	Satin stainless steel	Stainless steel
605	554	US26	Bright chrome	Zinc
609		0320 0320	Satin brass, blackened, satin relieved	Zinc
613		US10B	Dark bronze, oil rubbed	Zinc
619		US15	Bright brass, clear coated	Zinc
625		US26		
		0520	Bright chrome	Zinc
716			Aged bronze	Zinc
-W			White	Zinc
			Black	Rubber or plastic
VHT			White	Rubber or plastic
BRY			Grey	Rubber
AN			Tan	Rubber
BRN			Brown	Rubber



Schlage<sup>®</sup> makes **distinctive** door hardware designed not just to match your personal style, but to welcome you home.







#### **About Allegion**

Allegion (NYSE: ALLE) creates peace of mind by pioneering safety and security. As a \$2 billion provider of security solutions for homes and businesses, Allegion employs more than 8,000 people and sells products in more than 120 countries across the world. Allegion comprises 27 global brands, including strategic brands CISA®, Interflex®, LCN®, Schlage® and Von Duprin®. For more, visit **www.allegion.com** 

aptiQ = LCN = STEELCRAFT = VON DUPRIN

