

RIGGING and DESIGN

Full Line Product Catalog • 2016



Our purpose is to purpose-build for you!

Thank you for your interest in VER's RIGGING and DESIGN Service Experience. We have created this feature of our unique product / service mix around our customers. We provide service from the *user point of view* and that is a real departure from what others have done. Our Rigging Team Managers alone clock in at more than 100 combined years of entertainment rigging experience! Plus, while most companies very loosely adhere to Manufacturer and Safety standards, VER makes all safety standards fundamental in the daily injections and evaluations of all of our equipment.



We pride ourselves in being the safest rental company in the Rigging Industry. We are able to combine this experience with an ever-growing inventory to successfully complete our intricate and often complicated client needs. There is truly no company out there that offers the depth and breadth that we are able to routinely provide - day after day, $24 \cdot 7 \cdot 365$.

Thanks again for the opportunity to show you a little bit more about what we do!

Respectfully,

Tony Galuppi

tgaluppi@ver.com

- +1 (818) 502-8900 main
- +1 (818) 912-7953 mobile

757 West California Street | Building 4 | Glendale | CA | 91203 | USA











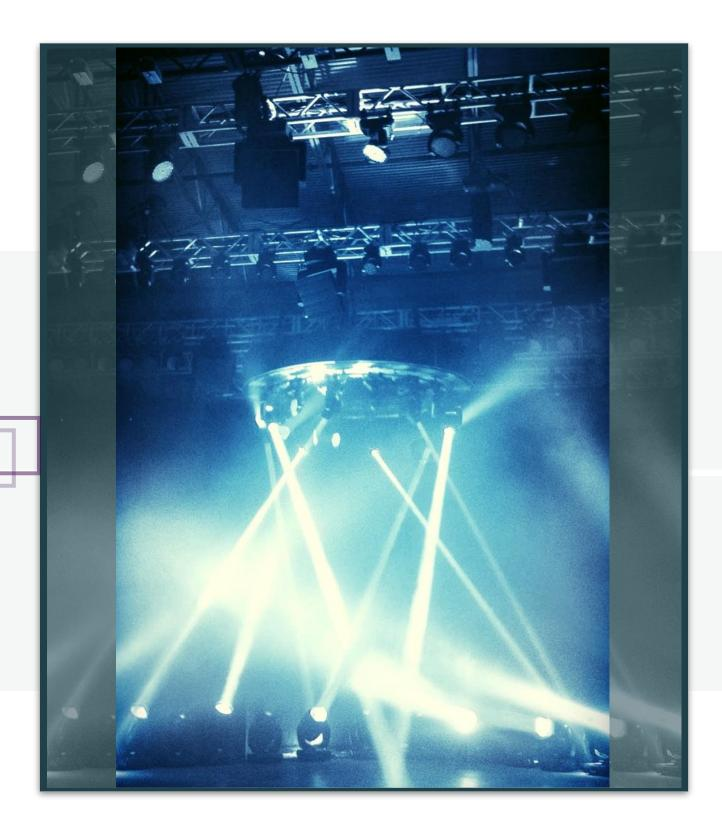















Tony Galuppi

Tony is a great guy and he has huge muscles ...

He can hang with the best of them! Lorem ipsum dolor sit amet, consectetur adipiscing elit, sed do eiusmod tempor incididunt ut labore et dolore magna aliqua. Ut enim ad minim veniam, quis nostrud exercitation ullamco laboris nisi ut aliquip ex ea commodo consequat. Duis aute irure dolor in reprehenderit in voluptate velit esse cillum dolore eu fugiat nulla pariatur.

Excepteur sint occaecat cupidatat non proident, sunt in culpa qui officia deserunt mollit anim id est laborum.

Lorem ipsum dolor sit amet, consectetur adipiscing elit, sed do eiusmod tempor incididunt ut labore et dolore magna aliqua. Ut enim ad minim veniam, quis nostrud exercitation ullamco laboris nisi ut aliquip ex ea commodo consequat. Duis aute irure dolor in reprehenderit in voluptate velit esse cillum dolore eu fugiat nulla pariatur. Excepteur sint occaecat cupidatat non proident, sunt in culpa qui officia deserunt.







Product Catalogue • 2016

INDEX

TRUSSING

• Xtreme Structures and Fabrication (XSF)

12" x 12" bolted 12" x 12" spigot diamond truss 20.5" x 20.5 bolted medium duty 20.5"x 20.5" spigot truss 24" x 30" spigot pre-rigged truss Specialty

- Corner Blocks
- Circles
- Battons
- Ladders

• Tyler GT Truss

14"x 24" GT Tyler truss spigot

Truss Accessories

Base Plates Grapples 12" • 20" • 24" Hoist pickup bars Rig Points Angle specific widgets Hinge Blocks Custom bracket designs Articulating Blocks

CHAIN HOISTS

LodeStar

1/2 Ton single reeved - 65' or 75' 1 Ton single reeved - 50', 75', or 125' 2 Ton double reeved - 75' *** 2 Ton single reeved - 75'

Prostar

1/4 Ton single reeved - 40' or 60' 1/2 Ton double reeved - 40'

Automated Chain Hoist

HOIST CONTROL and POWER SYSTEM

Distribution

8-Way conventional and truss mountable 12-Way - Specialty Pack - Tour Audio 24-Way with or without L21-30 output 32-Way with CAM in/OUT

• Handheld Control

8 / 12 /24 / 32 channel units Single motor pickles





Product Catalogue • 2016

CABLES • Power Cable CAM - 4AWG - Red, Green, Blue, White and Black L21-30 - 5wire 1 Ton Single Reeved - 50', 75', or Motor Fly 10'-150' - in 25' increments Pendant Motor pendant - 25' increments Data 6pin XLR CAT 5e jacketed LOAD MONITORING Load Cells 2 ton cell mate load cell 5 ton wireless load cells 10 ton digital load cell - individual units Systems Cell mate 16-way monitoring Cell mate 24-way monitoring WarDen load monitoring and Control System **POWER DISTRIBUTION** Units MaxPac - 6 L21-30 output Rigging power distro



RIGGING HARDWARE

Round Slings

Soft 3' / 4' / 6' and 9' lengths Gac-Flex 3' / 4' / 6' and 9' lengths

Wire Rope Slings

3/8" - 2' / 5" / 10' / 20' / 30' /and 50' lengths 1/2" - 2' / 5" / 10' / 20' / 30' /and 50' lengths

• STAC (deck) Chain

13' and 6' lengths

Shackles

1/4", 5/16", 3/8", 1/2", 5/8", 3/4" and 1" - various finishes

Pear Rings

1/2", 5/8", 3/4" and 1" - various finishes

Rope

Worklines Haul lines Climbing ropes Tie line

• Wire Rope Ladders

10' - 25' - 60' lengths

Tools

for various applications

SAFETY GEAR

• Limpet Safety System

• PPE

Harness Lanyards Hard Hats Safety Notification

Horizontal Life Lines

FallTech 50' DBI Sala 50' and 75' lengths

Self Retracting Life Lines

6', 9', 35', 50', 60' and our **NEW** 85' lengths





TRUSSING









Our high quality truss is available with three connection options: Fork Ended, Plated and Aluminum Fork Ended in a large selection of straight and circular trussing. Our book-end and center-pivot hinges all include heavy duty stainless steel shafts and high quality oil-impregnated bronze bushings.

MAIN CHORDS 2.0" OD x 1/8"

DIAGONALS 1.0" OD x 1/8"

BOLT PLATE CONNECTION 5/8"

THREE CONNECTION OPTIONS





Xtreme Structures and Fabrication (XSF) • 12" x 12" Bolted Utility Truss



2'x12" XSF Truss Bolted	Silver	XS1212-024BS
2.5'x12" XSF Truss Bolted	Silver	XS1212-030BS
3'x12" XSF Truss Bolted	Silver	XS1212-036BS
4'x12" XSF Truss Bolted	Silver	XS1212-048BS
5'x12" XSF Truss Bolted	Black	XS1212-060BB
5'x12" XSF Truss Bolted	Silver	XS1212-060BS
6'x12 XSF Truss Bolted	Black	XS1212-072BB
8'x12" XSF Truss Bolted	Black	XS1212-096BB
8'x12" XSF Truss Bolted	n Sülperir	XS1212-096BS
10'x12" XSF Truss Bolted	Black	XS1212-120BB

IDE ads

								_			A	A			A	_					
			Uni	formily Di	stributed			C	enter Poir	nt Loads		1	hird Poi	nt Loads		Qu	uarter Poi	nt Load		TOTAL UN	IIT WEIGHT
Sp	oan	U	DL	Total	Load	Max.	Defl.	Lo	oad	Max.	Defl.	Lo	ad	Max.	Defl.	Lo	ad	Max.	Defl.	LBS	KG
338		RECT				1300		XSF	12"	Bolt	ed	Utilii	ty Tr	uss		WAT				N/S	
ft	m	lbs/f	kg/m	lbs	kgs	in	mm	lbs	kgs	in	mm	lbs	kgs	in	mm	lbs	kgs	in	mm	LBS	KG
5	1.52	2033	3165	10165	4811	0.04	1	6960	3157	0.04	1	4176	1894	0.04	1	3093	1403	0.04	1		1
10	3.05	553	823	5530	2510	0.17	4	2766	1255	0.13	3	2075	941	0.17	4	1383	628	0.16	4		
15	4.57	277	412	4155	1885	0.43	11	1935	878	0.32	8	1354	614	0.38	10	934	424	0.37	9		
20	6.1	134	199	2680	1216	0.66	1.7	1342	609	0.54	14	1007	457	0.68	17	671	305	0.63	16		
25	7.62	88	131	2200	998	1.11	28	1066	484	0.88	22	767	348	1.06	27	522	237	1.01	26		
30	9.14	56	83	1680	762	1.48	38	850	386	1.22	31	637	289	1.53	39	425	193	1.43	36		
35	10.67	40	60	1400	635	2.12	54	686	311	1.74	44	500	227	2.07	53	338	154	1.97	50		
40	12.19	29	43	1160	526	2.62	67	582	264	2.19	56	434	197	2.67	68	291	132	2.52	64		

Contact **Tony Galuppi** for available sizes tgaluppi@ver.com

PRODUCT HIGHLIGHTS

- Main Chords are 2.0" OD x 1/8" wall aluminum
- Diagonals are 1.0" OD x 1/8" wall aluminum
- Bolt plate connection for use with 5/8" bolts

VER is your global resource for Production Equipment, Support and Creative Solutions USA | Canada | Europe

USA and Canada: 800.794.1407

Europe: +44 (0) 20 8445 0267



XSF 12"x12" Spigot Diamond Truss

- Main Chords are 2.0" OD x 3/16" wall aluminum
- Diagonals are 1.0" OD x 3/16" wall aluminum
- Easy 3/4" clevis pin and R-clip installation for fast setup
- Designed to be hung on the diamond
- Can be used for tower setups with our custom anchor block
- Perfect for hanging massive / heavy LED walls

HEAVY DUTY DIAMO	DNC	TRU	JSS
-------------------------	-----	-----	-----

DIAGONALS 1.0" OD x 3/16"

MAIN CHORDS 2.0" OD x 3/16"

PERFECT FOR LED WALLS

12" SPIGOTED TRUSS	10'x12" XSF Diamond Truss Spigoted	Black	XS12VARIABLE-120SPB
also available	5'x12" XSF Diamond Truss Spigoted	Black	XS12VARIABLE-060SPB
contact Tony Galuppi for available sizes	8'x12' XSF Diamond Truss Spigoted	Black	XS12VARIABLE-096SPB
tgaluppi@ver.com	10'x12' XSF Diamond Truss Spigoted	Black	XS12VARIABLE-CB2SPB



REFERENCE GUIDE

Rigging and Truss: Maximum Superimposed Gravity Loads

								_			A	A			A	_					T STATE OF
			Uni	formily Di	stributed			C	enter Poin	t Loads			Third Poi	nt Loads		Qu	arter Poi	nt Loads		TOTAL UN	IT WEIGHT
s	pan	UI	DL	Total	Load	Max.	Defl.	Lo	ad	Max.	Defl.	Lo	ad	Max.	Defl.	lo	ad	Max.	Defl.	LBS	KG
						Name and	Х	(SF 1	2" Sp	igot	ed [Diam	ond	Tru	ss	T F					
ft	m	lbs/f	kg/m	lbs	kgs	in	mm	lbs	kgs	In	mm	lbs	kgs	in	mm	lbs	kgs	in	mm	LBS	KG
10	3.05	1011	1508	10110	4586	0.21	5	6330	2871	0.21	5	4748	2154	0.21	5	3165	1436	0.21	5		
20	6.1	375	559	6180	2803	1.04	26	3098	1405	1.04	26	2323	1054	1.04	26	1549	703	1.04	26		
30	9.14	41	61	3330	1510	2	51	1990	903	2	51	1225	556	2	51	878	398	2	51		
40	10.67	21	31	821	372	2.63	67	821	372	2.63	67	613	278	2.63	67	411	186	2.63	67		
50	12.19	11	16	288	131	2,63	67	288	131	2.63	67	216	98	2.63	67	144	65	2.63	67		
								>	SF 12	2" S	oigo	ted	Trus	S							
ft	m	lbs/f	kg/m	lbs	kgs	in	mm	lbs	kgs	in	mm	lbs	kgs	in	mm	lbs	kgs	in	mm	LBS	KG
10	3.05	1011	1508	10110	4596	0.21	5	6330	2871	0.21	5	4748	2153	0.27	7	3165	1435	0.25	6		
20	6.1	309	461	6180	2803	1.04	26	3098	1405	0.84	21	2323	1053	1.07	27	1549	702	1	25		
30	9.14	111	166	3330	1510	2	51	1990	902	1.91	49	1225	555	2	51	878	398	2	51		
40	12.19	41	61	1640	744	2.63	67	821	372	2.2	56	613	278	2.66	68	411	186	2.52	64		
50	15.24	11	16	550	249	2.63	67	288	130	2.33	59	216	97	2.66	68	144	65	2.56	65		

XSF 12"x12" Spigot Diamond Truss



- Main Chords are 2.0" OD x 3/16" wall aluminum
- Diagonals are 1.0" OD x 3/16" wall aluminum
- Easy 3/4" clevis pin and R-clip installation for fast setup
- Designed to be hung on the diamond
- Can be used for tower setups with our custom anchor block
- Perfect for hanging massive / heavy LED walls


12" SPIGOTED TRUSS

AV | BROADCAST | CAMERA | LED | VIDEO | LIGHTING | RIGGING also available

contact **Tony Galuppi** for available sizes tgaluppi@ver.com

NEW PHOTO HERE





- Main Chords are 2.0" OD x 1/8" wall aluminum
- Diagonals are 1.0" OD x 1/8" wall aluminum
- Bolt plate connection for use with 5/8" bolts

4'x20.5" XSF Truss Bolted	Black	XS2020-048BB
4'x20.5" XSF Truss Bolted	Silver	XS2020-048BS
5'x20.5" XSF Truss Bolted	Black	XS2020-060BB
5'x20.5" XSF Truss Bolted	Silver	XS2020-060BS
8'x20.5" XSF Truss Bolted	Black	XS2020-096BB
8'x20.5" XSF Truss Bolted	Silver	XS2020-096BS
10'x20.5" XSF Truss Bolted	Black	XS2020-120BB
10'x20.5" XSF Truss Bolted	Silver	XS2020-120BS

XFS 'EXTREME' QUALITY

MEDIUM DUTY

BOLT PLATE CONNECTION 5/8"

contact **Tony Galuppi** for available sizes tgaluppi@ver.com



REFERENCE GUIDE

Rigging and Truss: Maximum Superimposed Gravity Loads

	\$130							_				_			A	_					
			Unif	ormily Di	stributed			C	enter Poin	t Loads		1	hird Poir	nt Loads		Qu	arter Pol	nt Loads		TOTAL UNI	T WEIGHT
Sp	ian	UD	DL.	Total	Load	Max. [Defl.	Lo	ad	Max. [Defl.	Lo	ad	Max.	Defl.	Los	ad	Max.	Defl.	LBS	KG
						N.	M)	(SF 2	0.5"	Bol	ted	Trus	s		1	9				MAN
ft	m	lbs/f	kg/m	lbs	kgs	in	mm	lbs	kgs	in	mm	lbs	kgs	in	mm	lbs	kgs	in	mm	LBS	KG
5	1.52	1957	2920	9785	4438	0.01	0	9787	4439	0.02	1	4894	2219	0.01	0	3262	1479	0.01	0		
10	3.05	976	1456	9760	4427	0.09	2	5863	2659	0.08	2	4398	1994	0.11	3	2932	1329	0.1	3		
15	4.57	593	885	8895	4035	0.27	7	4135	1875	0.2	5	2895	1313	0.24	6	1996	905	0.23	6		
20	6.1	287	428	5740	2604	0.41	10	2876	1304	0.33	8	2157	978	0.42	11	1438	652	0.4	10		
25	7.62	194	289	4850	2200	0.7	18	2330	1056	0.55	14	1677	760	0.66	17	1141	517	0.63	16		
30	9.14	123	184	3690	1674	0.93	24	1855	841	0.76	19	1391	630	0.95	24	927	420	0.89	23		
35	10.67	91	136	3185	1445	1.33	34	1557	706	1.07	27	1134	514	1.3	33	767	347	1.23	31		
10	12.19	66	98	2640	1198	1.65	42	1326	601	1.36	35	994	450	1.69	43	663	300	1.59	40		
45	13.72	53 -	79	2385	1082	2.17	55	1176	533	1.77	45	862	391	2.14	54	581	263	2.03	52		
50	15.24	39	58	1950	885	2.55	65	993	450	2.16	55	745	337	2.64	67	497	225	2.49	63		

XSF 20.5" Bolted Medium Duty



NEW PHOTO HERE

ver.com

contact **Tony Galuppi** for available sizes tgaluppi@ver.com

AUDIO | AV | BROADCAST | CAMERA | LED | VIDEO | LIGHTING | RIGGING

ver.com

ver.com



XSF 20.5"x20.5" Spigot Truss

All VER Rigging products and custom solutions are designed and manufactured with the needs of the end customer in mind. All safety issues are identified and addressed for all levels of operation, including handling, transportation and usage.

MAIN CHORDS 2.0" OD x 3/16"

DIAGONALS 1.0" OD x 1/8"

FORK-ENDED CONNECTION

VER Rigging maximizes the safety elements of products and how they are used in designs from the very beginning of the design process.

contact **Tony Galuppi** for available sizes

tgaluppi@ver.com

8'x20.5" XFS Truss Spigoted	Black	XS2020-096SPB
8'x20.5" XFS Tower Truss Spigoted	Black	XS2020-096TSPB
5'x20.5" XSF Truss Spigoted	Black	XS2020-060SPB
4'x20.5" XSF Truss Spigoted	Black	XS2020-048SPB
3'x20.5" XSF Truss Spigoted	Black	XS2020-036SPB
10'x20.5" XSF Truss Spigoted	Black	XS2020-120SPB





Rigging and Truss: Maximum Superimposed Gravity Loads


v	v	V		v	V		V	V	V		V			V	1/2

								A				A			A	_					
			Unif	ormily Di	stributed			O	enter Poin	t Loads		1	hird Poi	nt Loads		Qu	arter Pol	nt Loads		TOTAL UN	IT WEIGHT
Sp	an	U	DL	Total	Load	Max.	Defl.	Lo	ad	Max. I	Defl.	Lo	ad	Max.	Defl.	Lo	ad	Max.	Defl.	LBS	KG
	-A- A	*						X	SF 20	.5" S	pig	otec	Tru	SS					- 007		
ft	m	lbs/f	kg/m	lbs	kgs	in	mm	lbs	kgs	in	mm	lbs	kgs	in	mm	lbs	kgs	in	mm	LBS	KG
10	3.05	920	1373	9200	4173	0.06	2	9200	4173	0.09	2	4600	2087	0.08	2	3067	1391	0.07	2		
20	6.1	454	677	9080	4119	0.45	11	5968	2707	0.47	12	4476	2030	0.6	15	2984	1354	0.56	14		
30	9.14	259	386	7770	3524	1.32	34	3893	1766	1.07	27	2920	1324	1.35	34	1946	883	1.26	32		
40	12.19	141	210	5640	2558	2.36	60	2830	1284	1.92	49	2122	963	2.41	61	1415	642	2.25	57		
50	15.24	77	115	3850	1746	3.33	85	2172	985	3.02	77	1424	646	3.33	85	1021	463	3.33	85		





VER Rigging maximizes the safety elements of products and how they are used in designs from the very beginning of the design process.



contact **Tony Galuppi** for available sizes tgaluppi@ver.com



XSF 24"x30" Spigot Pre-Rigged

- Main Chords are 2.0" OD x 3/16" wall aluminum
- Diagonals are 1.0" OD x 1/8" wall aluminum
- Fork-ended connection for use with 3/4" clevis pins
- Lower Chords have attachments designed inn for chain baskets for shipping motors pre-hung on the truss for quick load-in application
- Consistent placement of the lower members for uniform lighting spacing
- Increased load capacity for those BIG SHOWS!
- Factory installed wheels make it a roll-and-go situation in every application

MAIN CHORDS 2.0" OD x 3/16"

DIAGONALS 1.0" OD x 1/8"

FORK-ENDED CONNECTION

INCREASED LOAD CAPACITY

FACTORY INSTALLED WHEELS

contact **Tony Galuppi** for available sizes tgaluppi@ver.com





								_			A	A			A	_					
			Unif	ormily Dis	tributed			Ce	nter Poin	t Loads		7	hird Poir	nt Loads		Qu	arter Pol	nt Loads		TOTAL UN	IT WEIGHT
Sp	an	UD)L	Total I	Load	Max.	Defl.	Lo	ad	Max. I	Defl.	Lo	ad	Max.	Defl.	Lo	ad	Max.	Defl.	LBS	KG
								"x30	2. Electric 6			-								LBS	KG
ft	m	lbs/f	kg/m	lbs	kgs	in	mm	lbs	kgs	in	mm	lbs	kgs	In	mm	lbs	kgs	in	mm	FR2	KG
10	3.05	1956	2918	19560	8872	0.05	1	17783	8066	0.08	2	9780	4436	0.07	2	6520	2957	0.07	2		
20	6.1	879	1312	17580	7974	0.38	10	8791	3988	0.32	8	6594	2991	0.39	10	4396	1994	0.36	9		
30	9.14	383	571	11490	5212	0.85	22	5750	2608	0.69	18	4312	1956	0.87	22	2875	1304	0.81	21		
40	12.19	209	312	8360	3792	1.51	38	4165	1889	1.23	31	3147	1427	1.55	39	2098	952	1.45	37		
50	15.24	129	192	6450	2926	2.36	60	3236	1468	1.94	49	2427	1101	2.42	61	1618	734	2.26	57		
60	18.29	80	119	4800	2177	3.21	82	2409	1093	2.67	68	1807	820	3.29	84	1205	547	3.09	78		

XSF 24"x30" Spigot Pre-Rigged



	Silver	
	Silver	
	Silver	
	Silver	
	Black	
	Silver	
	Black	
_	Black	
	Silver	
	Black	



SPECIALTY
XSF Trussing Components

Our Lorem ipsum dolor sit amet, consectetur adipiscing elit, sed do eiusmod tempor incididunt ut labore et dolore magna aliqua. Ut enim ad minim veniam, quis nostrud exercitation ullamco laboris nisi ut aliquip ex ea commodo consequat. Duis aute irure dolor in reprehenderit in voluptate velit esse cillum dolore eu fugiat nulla pariatur.

CORNER BLOCKS

CIRCLES

BATTONS

LADDERS

contact **Tony Galuppi** for all specialty truss details tgaluppi@ver.com





XSF Hinge Block 12" Bolted		XS1212-HBBS
XSF Hinge Block 12" Bolted	Black	XS1212-HBBB
CB 6w 12" XSF Truss Bolted	Black	XS1212-CB6BB
CB 6w 12" XSF Truss Bolted	Silver	XS1212-CB6BS
CB 5w 20.5" XSF Truss Bolted	Black	XS2020-CB5BB
CB 5w 20.5" XSF Truss Bolted	Silver	XS2020-CB5BS
CB 6w 20.5" XSF Truss Bolted	Black	XS2020-CB6BB
XSF Hinge Block 20.5" Bolted	Black	XS2020-HBBB
30"x24" XSF 2way Gate	Black	XS3024-2WGATESPB
30"x24" XSF 3way Gate	Black	XS3024-3WGATESPB

LOAD RATED HINGE PLATES

BOLTED OR PINNED CONNECTION AVAILABLE

contact **Tony Galuppi**For available sizes
tgaluppi@ver.com





Lorem ipsum dolor sit amet, consectetur adipiscing elit, sed do eiusmod tempor incididunt ut labore et dolore magna aliqua. Ut enim ad minim veniam, quis nostrud exercitation ullamco laboris nisi ut aliquip ex ea commodo consequat. Duis aute irure dolor in reprehenderit in voluptate velit esse cillum dolore eu fugiat nulla pariatur.

	_
WORDS	
WORDS	_
WORDS	-

	Black	
	Black	
contact Tony Galuppi for available sizes	Black	
tgaluppi@ver.com	Black	








Lorem ipsum dolor sit amet, consectetur adipiscing elit, sed do eiusmod tempor incididunt ut labore et dolore magna aliqua. Ut enim ad minim veniam, quis nostrud exercitation ullamco laboris nisi ut aliquip ex ea commodo consequat. Duis aute irure dolor in reprehenderit in voluptate velit esse cillum dolore eu fugiat nulla pariatur.

	_
WORDS	
WORDS	_
WORDS	_

	Black	
	Black	
contact Tony Galuppi for available sizes tgaluppi@ver.com	Black	
	Black	





Lorem ipsum dolor sit amet, consectetur adipiscing elit, sed do eiusmod tempor incididunt ut labore et dolore magna aliqua. Ut enim ad minim veniam, quis nostrud exercitation ullamco laboris nisi ut aliquip ex ea commodo consequat. Duis aute irure dolor in reprehenderit in voluptate velit esse cillum dolore eu fugiat nulla pariatur.

	_
WORDS	
WORDS	_
WORDS	_

	Black	
	Black	
contact Tony Galuppi for available sizes	Black	
tgaluppi@ver.com	Black	



Tyler GT Spigot Truss



Now and then, a new idea comes along that revolutionizes an entire industry. Tyler Truss Systems did just that when they launched their line of GT lighting truss. The Rigging / Staging industry demanded it and so, we've added it to our inventory to meet the needs of the client.

MAIN CHORDS 2.0" OD x 1/8"

DIAGONALS 1.0" OD x 1/8"

BOLT PLATE CONNECTION 5/8"

THREE CONNECTION OPTIONS

contact **Tony Galuppi**for available sizes
tgaluppi@ver.com





Rigging and Truss: Maximum Superimposed Gravity Loads

							_			A	A				_						
-			Unifor	mily Distrib	outed			Center F	oint Loads		1	hird Poir	nt Loads		Qua	rter Poir	t Loads	1900	TOTAL L	INIT WEI	GHT
Sp	an	UDL		Total Loa	d M	ax. Defl.		Load	Max	. Defl.	Lo	ad	Max. D	efl.	Load	d	Max. Defl		LBS		KG
							5'	Tyle	r GT	Trus	s Sr	oigo	tv2								
ft	m	lbs/f	kg/m	lbs	kgs	in	mm	lbs	kgs	in	mm	Ibs	kgs	in	mm	lbs	kgs	in	mm	lbs	kgs
5	1.52	1185	1768	5925	2688	0.125	3	1870	848	0.06	2	2000	907	0.12	3	1400	635	0.12	3	104	47
10	3.05	1085	1617	10850	4921	0.301	8	4800	2177	0.265	7	2550	1157	0.23	6	1830	830	0.2	5	208	94
15	4.57	685	1021	10275	4561	0.659	17	1800	816	0.225	6	4050	1837	0.697	18	1720	780	0.59	15	312	142
20	6.1	494	736	9880	4481	1.332	34	4030	1828	0.951	24	2545	1154	0.96	24	2350	1066	1.24	31	416	189
25	7.62	264	393	6600	2994	1.666	42	1730	785	0.77	20	2395	1086	1.66	42	1575	714	1.56	40	520	236
30	9.14	154	229	4620	2096	2	51	2800	1270	2.003	51	1700	771	2	51	1205	547	2	51	624	283
							8'	Tyle	r GT	Trus	s Sp	oigo	t v2								
ft	m	lbs/f	kg/m	lbs	kgs	in	mm	lbs	kgs	in	mm	lbs	kgs	in	mm	lbs	kgs	in	mm	lbs	kgs
8	2.43	665	992	5320	4438	0.187	5	2065	937	0.14	4	1690	767	0.17	4	1335	606	0.18	5	128	58
16	4.87	555	828	8880	4427	0.677	17	4345	1971	0.6	15	1490	676	0.33	8	2070	939	0.63	16	256	116
24	7.31	295	440	7080	4035	1.584	40	2085	946	0.86	22	2550	1157	1.55	39	1440	653	1.24	31	384	174
32	9.75	125	187	4000	2604	2.08	53	2490	1129	2.13	54	1335	606	1.95	50	1070	485	2.13	54	512	232
40	12.19	63	94	2520	2200	2.65	68	1520	689	2.66	68	935	424	2.66	68	635	288	2.66	68	640	290
48	14.63	33	49	1584	1574	3.18	81	980	445	3.19	81	580	263	3.18	81	425	193	3.24	82	768	348
							10	' Tyle	er GT	Tru	ss S	pigo	t v2								
ft	m	lbs/f	kg/m	lbs	kgs	in	mm	lbs	kgs	in	mm	lbs	kgs	in	mm	lbs	kgs	in	mm	lbs	kgs
10	3.05	690	1030	6900	3130	0.3	8	1630	739	0.12	3	2125	964	0.26	7	1745	792	0.29	7	144	65
20	6.1	400	597	8000	3529	1.18	30	3740	1696	0.97	25	2235	1014	0.9	23	1455	660	0.84	21	288	131
30	9.14	150	224	4500	2041	2	51	1445	655	1.12	28	1665	755	2	51	1175	533	2	51	432	196
40	12.19	62.5	93	2500	1082	2.68	55	1520	533	2.7	45	920	391	2.68	54	650	263	2.66	52	576	261
50	15.24	28	42	1400	635	3.3	84	880	399	3.34	85	520	236	3.32	84	375	170	3.34	85	720	327
60	18.29	13	19	780	354	4	102	485	220	4	102	285	129	4	102	205	93	4	102	864	392

• Reduced load-in time and fuel consumption

VER is your global resource for

Prod**Etimimates**erfix**ture**rtcases by prepping the instruments on and Creative Solutions

the truss and leaving the cases behind

tts com

Copyright © 2016 VER | All rights reserved

VER RIGGING AND DESIGN •	TYLER TRUSS PR	ODUCT LINE
4' Tyler GT Truss Spigot 90 Degree v2	Black	4TYLERB90DV2
4' Tyler GT Truss Adjustable Leg v2	Black	4TYLERLBV2
4' Tyler GT Truss Spigot 90 Degree	Black	4TYLERTSBR90

ver.com



4' Tyler GT Truss Adjustable Leg	Black	4TYLERTLB
5' Tyler GT Truss Spigot v2	Black	5TYLERBV2
5' Tyler GT Truss Adjustable Leg v2	Black	5TYLERLBV2
5' Tyler GT Truss v2 (Removable/Rotatable Spigots)	Black	5TYLERTSBRSV2
5' Tyler GT Truss Adjustable Leg v2	Black	5TYLERTLBV2
5' Tyler GT Truss Spigot	Black	5TYLERTSB
5' Tyler GT Truss Adjustable Leg	Black	5TYLERTLB
8' Tyler GT Truss v2 (Removable/ Rotatable Spigots)	Black	8TYLERTSBRSV2
8' Tyler GT Truss Adjustable Leg v2	Black	8TYLERTLBV2
8' Tyler GT Truss v2	Black	8TYLERTSBV2

TYLER GT Series Spigot Truss

8' Tyler GT Truss Spigot 90 Degree v2	Black	8TYLERB90DV2
8' Tyler GT Truss Spigot Rotate 90 Degree	Black	8TYLERTSBR90
8' Tyler GT Truss Spigot	Black	8TYLERTSBB
8' Tyler GT Truss Adjustable Leg	Black	8TYLERTLB
10' Tyler GT Truss Spigot	Black	10TYLERTSBL
10' Tyler GT Truss v2	Black	10TYLERTSBV2
10' Tyler GT Truss Adjustable Leg v2	Black	10TYLERTLBV2
10' Tyler GT Truss v2 (Removable / Rotatable Spigots)	Black	10TYLERTSBRSV2
10' Tyler GT Truss (Removable / Rotatable Spigots)	Black	10TYLERTSBRS
10' Tyler GT Truss Spigot	Black	10TYLERTSB
10' Tyler GT Truss Adjustable Leg	Black	10TYLERTLB
10' Tyler GT Truss Spigot Rotate 90 Degree	Black	10TYLERTSBR90
10' Tyler GT Truss	Black	10TYLERT
I .		



contact **Tony Galuppi**for available sizes
tgaluppi@ver.com





Our Lorem ipsum dolor sit amet, consectetur adipiscing elit, sed do eiusmod tempor incididunt ut labore et dolore magna aliqua. Ut enim ad minim veniam, quis nostrud exercitation ullamco laboris nisi ut aliquip ex ea commodo consequat. Duis aute irure dolor in reprehenderit in voluptate velit esse cillum dolore eu fugiat nulla pariatur.






High-end Trussing Accessories and More




XSF 36" Uni-Base Plate

available with three connection options: Fork Ended, Plated and Aluminum Fork Ended in a large selection of straight and circular trussing. Our book-end and center-pivot hinges all include heavy duty stainless steel shafts and high



Grapples 12" • 20" • 24"

high quality truss is available with three connection options: Fork Ended,
Plated and Aluminum Fork Ended in a large selection of straight and
circular trussing. Our book-end and center-pivot hinges all include heavy
duty stainless steel shafts and high



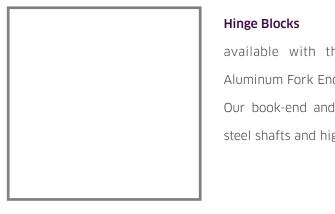
Rig Points

Our high quality truss is available with three connection options: Fork Ended, Plated and Aluminum Fork Ended in a large selection of straight and circular trussing. Our book-end and center-pivot hinges all include heavy duty stainless steel shafts and high






High-end Trussing Accessories and More




available with three connection options: Fork Ended, Plated and Aluminum Fork Ended in a large selection of straight and circular trussing. Our book-end and center-pivot hinges all include heavy duty stainless steel shafts and high



Articulating Blocks

high quality truss is available with three connection options: Fork Ended, Plated and Aluminum Fork Ended in a large selection of straight and circular trussing. Our book-end and center-pivot hinges all include heavy duty stainless steel shafts and high



???

Our high quality truss is available with three connection options: Fork Ended, Plated and Aluminum Fork Ended in a large selection of straight and circular trussing. Our book-end and center-pivot hinges all include heavy duty stainless steel shafts and high






CHAIN HOISTS







Need a Lift? VER Rigging has invested in the new, latest and greatest electric hoist from CM Entertainment Technology. Legendary in performance, professional riggers around the world have come to rely on the CM Lodestar® for the most demanding and challenging applications. Now, this iconic hoist is available as an economical 2-ton single-reeved unit that is ideal for an untold variety of lifting applications. And, because it's a single reeved unit, overall weight is decreased making it safer and easier to transport and rig compared to a double-reeved unit.

Contact Tony Galuppi for details tgaluppi@ver.com

CAPACITIES: 1/8 TO 2 TONS

SPEED: 8-16-VARIBLE FPM

VOLTAGES: 1 AND 3-PHASE

STANDARD LIFT: 16 FEET/MIN

FIVE POCKET LIFT WHEEL

REDESIGNED CONTROL PANEL





CM Lodestar • Electric Chain Motor

