



# Safari Serengeti







### Serengeti .. An oasis of luxury and value ...

Discover the coach that is the industry standard for Class A motorhome luxury and value. *Serengeti*... a perfect union of innovation and tradition has created the ultimate motor home experience.

Safari Motor Coaches invites you to explore this oasis of luxury and value. Serengeti features gorgeous luxury hardwood cabinetry. The premium high gloss finish invites you to


enjoy its warmth and beau, ty.. You'll see new details that are expressed in the cabinetry designs, Fountainhead<sup>TM</sup> counter,


tops and sculpted carpet. Relax and appreciate the premium quality of Bose® engineered surround sound through the finest home theater system available today. Enjoy the efficiency of the Hurricane<sup>TM</sup> diesel hydronic heat system, it creates a non-drying radiant heat, and also SUP' plies continuous hot water for your personal use.


Bask in the elegance of Ultraleather  $^{\text{TM}}$  cab chairs or relax in the comfortable


UltraLeather<sup>TM</sup> recliner. You deserve it. Treat yourself to the finest...Serengeti.





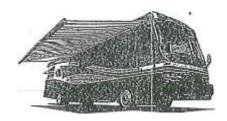






Look at all this space! Serengeti's 16" deep full galley slide-out room creates a wide open living area when fully extended. When retracted, the 16" unit is hardly noticeable! All Serengeti floor plans are built with the best slide-out available.

Only the finest quality designer fabrics are used in Serengeti's decor packages. UtraLeather Cab seats are a standard feature, and the UltraLeather<sup>TM</sup> recliner is pan of the optional Gold Coast package. Every Serengeti features beautiful Fountainhead<sup>TM</sup> countertops with trim and back splash. You Will appreciate the distinctive hand sculpted carpet in the living area.



## 2000 Serengeti standard features and optional packages



Chassis

Four Wheel Hydraulic Disc Brakes PacBraketm Engine Retarder 3-point Hydraulic Leveling System Chassis Service Center 5000 lb. Tow Hitch 255/70R22.5 Radial Tires

Power Systems
(2) 12 Volt Chassis Batteries
15 Amp Chassis Battery Charger
(4) 12 Volt House Batteries
Heart Freedom 20n1 ZOOO Watt Inverter
100 Amp Charger
ED&A Coach Monitor Panel
75 Watt Solar Panel
6.31<.w Onan Emerald LPG Generator
50 Amp Service w/35 Amp Adapter
130 Amp. Alternator
40,000 BTU LPG Furnace

Driving Comforts SoftCruise1:1'1 Cruise Control Six-Way Power Driver Seat Rear View Camera & Monitor Dash Air Conditioning/Heat Heated Remote-Control Rear View Mirrors w/ Turn Signals VMS200ELTM Engine Monitor Scissors Style Sun Visors Dash Convenience Center (Side Entry Models) Automatic Step-Cover (Front Entry Models) Entertainment 20" Color Television in Living Area B" Color Television in Bedroom © Engineered Surround Sound Home Theater System E® Wave Radio IA Bedroom

Stereo Cable TV and Phone Hookup Amplified Television Antenna Delco® AM/FM Radio with

Cassette Deck and six-disc CD Player Four Delco® Ceiling Speakers

Galley Features

Microwave/Convection Oven
Twe Bt1rncr LPG Seaward

.J4-iFteessTM ← →

Dometic® U-Line 8 cu. ft. refrigerator
Icemaker

20V Fluorescent Lighting
Fantastic Fan™ in Galley
FountainheadThl Countertops
Stainless Steel Doabte Sink
with FountainheadTM Covers
Expandable Dinette

Interior & Bath Features
Raised Panel Natural White Oak
Hardwood Cabinetry w/High Gloss finish
Fountainhead IA Sink and countertop
120 Volt Residential Lighting
Day/Night Shades in bedroom
Micro Mini-Blinds in living room
Full Wraparound Privacy
Windshield Drape
Large Shower with Skylight
Sculpted Carpet in Living Room
Ceramic Tile Floor in Galley and Bath
6 Ga)... LPG Water Heater 10
Dual NC Units

Exterior
Aircraft Grade Aluminum Frame
Laminated Aluminum Side Walls
Molded Fiberglass Front & Rear Caps
1Piece Fiberglass Kemliten. 1 Roof
Full Polystyrene Insulation


In Roof, Walls and Floors
Patio Awning
Black Tank Spray System
Plumbing Manifold
Consolidated Electrical Panel
Basement Outlet Center

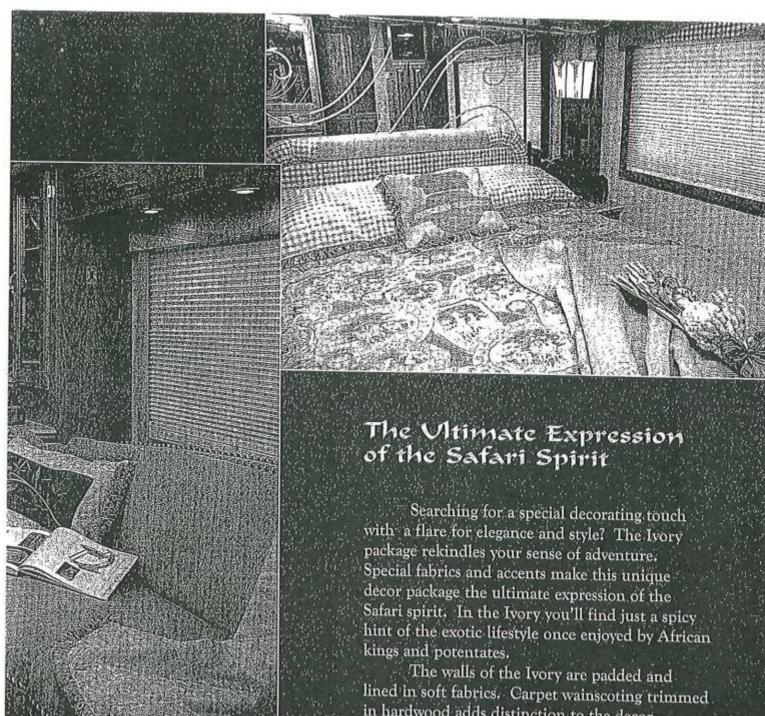
Gold Coast Package
UltraLeather Recliner
Fountainhead IA Galley Sink
Euro Style Galley Faucet
Extended Tile Floor
2-Bumer Cook Top w/ covers
Flip-up Galley Countertop
Day/Night Pleated Shades in Living Area

Options & Upgrades


Upgrade to Self-Purging & Priming Fuel Filter Upgrade to Hurricane Hydronic Heat with Continuous Hot Water Upgrade to Black Walnut Cabinetry Exchange to Norcold 12 Cu. Ft. 4-Door Refrigerator (n/a 3726) Exchange to Dometic® 10 Cu. Ft. Refrigerator (3726 Only) Add Washer/Dryer Combination Add CB Radio Add Digital Satellite Entertainment System Upgrade to Automatic Armless Patio Awning W/wind sensor Exchange to Curved "L" Sofa (Replaces

Recliner & Bar Cabinet)
Exchange Garden Tub
Exchange to King Bed (Most Plans)
Upgrade to Alloy Wheels
Add mural on rear of coach







The walls of the Ivory are padded and lined in soft fabrics. Carpet wainscoting trimmed in hardwood adds distinction to the decor. Details throughout the coach suggest adventure in the land of gold and ivory . . . the spirit of Africa, captured in a motorhome of distinctive taste.



Magnum Air ru B-Series Chassis now available on Serengeti






The Serengeti offers different performance choices for the discriminating RVer. The patented Magnum Air'' B-Series Air-Ride chassis is an option on the 2000 Serengeti. Magnum's patented air suspension system has been mathematically optimized to achieve maximum stability through a careful analysis of suspension geometry. The air bags are properly

sized and air pressure is then set to maintain a Hi-Volume, Low-Pressure (HVLP) system that provides the most comfortable ride you'll find in any motorhome.

And for the Safari traditionalist, the Blue Max Chassis with B.F. Goodrich Velvet-Ride" suspension remains the standard. The Velvet-Ride suspension system utilizes B.F. Goodrich's exclusive Torsilastic® rubber torsion springs to literally cradle the chassis in rubber. The result is a smooth, quiet maintenance-free ride that Safari owners have enjoyed for years.

Both the Magnum Velvet-Ride and Magnum-Air.... are powered with the most reliable electronic diesel engine available on the market today, the Caterpillar 3126B<sub>1M</sub> turbo diesel The 300HP engine develops 860 ft. lbs. of torque at 2200 rpm, for handling both the hills and highways with ease. You also can choose the 330HP engine upgrade for additional power. Caterpillar's design improvements include quieter engine, greater fuel efficiency and more electronic capability.

Magnum's raised rail design allows for efficient use !If space beneath the floor of your coach while providing a rigid foundation.. From the built in slide-out mechanism to the front mounted generator and bountiful storage, the Magnum chassis has it all.

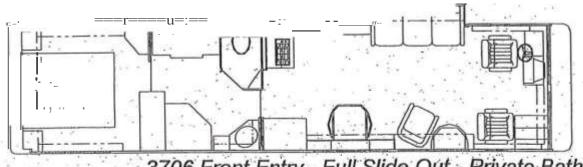




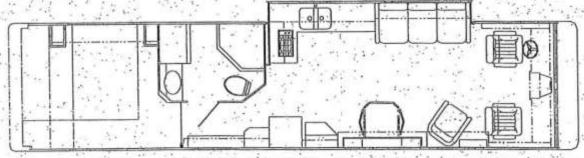




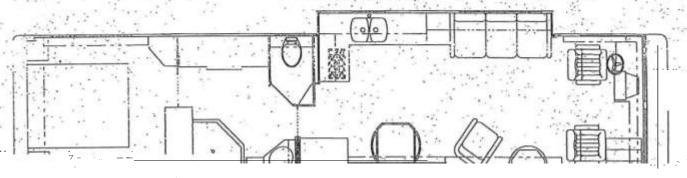
### 2000 Serengeti Floorplans,

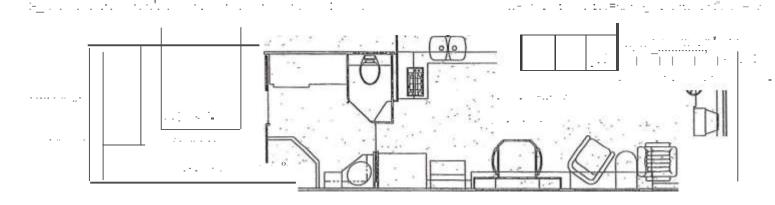


3706 Front Entry - Full Slide Out - Private Bath
Side Entry not available



3726 Side Entry - Full Slide-out - Side Aisle Front Entry not available





2000 Specification G-quide

-	30	000000	
Chassis	·Magnum™Blue Max	Magnum B-Series	
Suspension	B.F. Goodrich Velvet-Hde®	Patented HVLP 8-bag-Air-Ride Engine	
	Caterpillar_126BTM Electronic-Diesel Engine		
Horse Power	Standard: 300HP @ 2200 RPM Torque, 860 ft-b. @ 1440 RPM		
Torque	Optional: 330HP @ 2200	RPM Torque, 860 ft-lb. @ 1440 RPM	
Transmission	Allison MD3060 WorldTM Transmission w/ 6 Speeds and 2 Overdrives		
Tires	Toyo 255/70R22.5 Radial Tires		
GVWR		30,000 lbs.	
GCWR	35,000 lbs.		
Wheebase -	·252"(37' Velvet-Ride), 231"(37' Air-	Ride}, 276"(40' Velvet-Ride},_ 266"(40' Air-Ride}	
Exterior Length	38'11'	41' 4•	
(Bumper to Bumper)			
Cargo Storage	93 cu. ft. (	37') 127 CU. fl (40')	
Height -	Exterior	r 11'9" Interior"6'6" ——————————————————————————————————	
Holding Tanks	100 Gallon Fresh,	55 Gallon - Black, 55 Gallon - Gray	
L <del>P Gas</del>	-	50 Gallons —	
Fuel	105 Gallons		
Fumace -	40.000aTU LPG Suburban® Furnace		
Air Conditioner	2-DuoTherm™ 13,500 BTU Ducted Roof Air		
Hot Water Heater	6 Gallon "LPG w/Shower, 10 Gallon LPG w/Garden Tub		

#### Chassis

3-point Hydraulc Leveling System 15Amp Chassis Battery Charger f30 Amp Alternator 5000 lb. Hitch Receiver Chassis Service Center Four Wheel Hydraulic ABS Brakes Engine Brake" Pac Retarder Stainless Steel Wheel Liners TRW Steering Gear

#### Power Systems

- (2) 12Volt, 7.50 CC Chassis **Batteries**
- (4) 12 Volt Deep Cycle House **Batteries**
- 6.3 Onan Emerald LPG Gel 1erator

P Hardwired Power Cord Electronic Coach Monitor Panel Heart Freedom 20"™ 2000 Watt. Inverter w/100 Amp Charger Solar Charging System (75 Watt Panel)

#### **Driving Comforts**

2-Speed Defrost Fans &-Way Power UltraLeather Cab 120 Volt Receptacle; Phone Hookup & 12 Volt Power Port at Passenger. Cab Chair Automatic Step-Cover (Front Entry Models) Aut9matic Transmission Dash Air Conditioning and Heat Heated Remote-Control Side View Mirrors w/ Tum Signals Rear View Camera & Minitor -Scissors Style Sun Visors

SoftCruiseni Cruise Control Tilt & Telescopic Steering Wheel VMS200EL TM Engine Monitors

#### Entertainment

- 13" Quasar® Color Television in Bedroom
- 20 · Panasonic® Color Television InLiving Area

Bose® Engineered Surround Sound Home Theater System & Bose® Wave Radio in Bedroom

Cable TV and Phone Hookup Delco® A MIFM R9dio &

Cassette Player

Delco® 6--Disk CD Changer Player Panasonic® Stereo VCR Winegard TV Antenna and Booster

#### :Galley Features

8 cu.ft. Dometic® Refrigerator 120\'. Fluorescent Lighing Fantastic Fan" Fountainhead® Countertops Full Power GE® Micro-Convection Oven Stand Alone U-Line® icemaker Stainless Steel Double Sink With Fountainhead® Covers Two Burner LPG Seaward Princess Glass Cook-Top

#### Interior/Bath Features

120 Volt Residential Lighting Ceramic-Tile Floor in Galley and Bath Day/Night Shades in bedroom · · Expandable Dinette Jensen Fan" "in Bath

FullWraparound Privacy Windshield Drape Large Shower with skylight • Micro Mini-Blinds in Living Room Plush Carpet with Inlaid Sculpted Design in Living Room Porcelain Vanity Sink Raised Panel Natural Oak Hardwood Cabinetry with High Gloss Finish

#### **Exterior Features**

F Piece Fiberglass (Kemlite®) Roof Aircraft Grade Aluminum Frame basement Outlet Center Black Tank Spray System Consolidated Eectrical Panel Dual High Power Air Homs Double Pane Windows with GL-20 Solar Privacy Glass Electric Power Step Full Fiberglass Front & Rear Cps with Integrated Bumpers Full Polystyrene Block Insulation InRoof, Walls and Floors

Heated Cargo Storage Laminated Aluminum Side Walls Dometic® Manual Patio Awning Plumbing Manifold Urethane Paint, Base, Clear Coat in Choice of Three Color Decor

Plans

#### <u>Ivory Decor Package</u>

Unique Exterior Paint\_Scheme, Interior Appointments & Sculpted Carpet Design in Living Room

#### Adowa Package.

Complete hterconnected Coach Audio System, Includes Addition n of Bose CD-20 Music Center

#### Gold Coast Package

Serengeti

Day/Night Pleated Shades in Living Room and Diette Euro Style Galley Faucet Extended Tile Floor Flip-up Galley Countertop Fountainhead® Galley Sink Recessed Gaggenau 2-Bumer Cook-Top with Covers UltraLeather Recliner

#### Options & Upgrades Upgrade to Alloy-Wheels

Upgrade to Automatic Armless Patio Awning/Wind Sensor Add to Bedr90m Slide-Out (4Q' plan only) Add cs-Radio

Add Digital Satellite Entertainment System.

Exchange to Dometic® 10 Cu. Ft. Refrigerator (3726) Exchange to Garden Tub Upgrade to Hurricane Hydronic

Heating with Continuous Hot Water System

Exchange to King Bed (N/A in 37iE or bedroom slide-out plans)

Exchange to "L" Sofa (Replaces Reliner & Bar Cabinet)

Exchange to Norcold 12 Cu. FI 4-1door Refrigerator (n/a 3726)- Exchange to 7.5 Onan Quet

Di !™Generator Upgrade to Raised Panel Black Walnut • Hardwood Cabinetry Upgrade to Self-Purging & Priming Fuel Filter

Add Splendide® Vent less Washer/Dryer Combo Add Mural on Rear of Coach