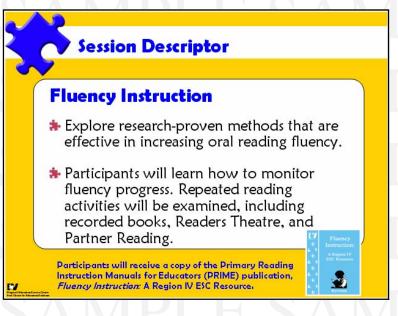


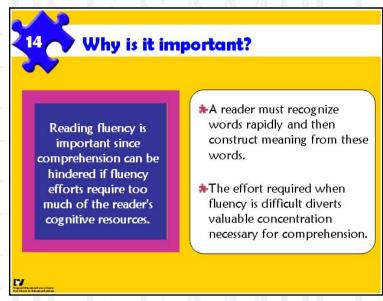
Primary Reading Instruction Manuals for Educators

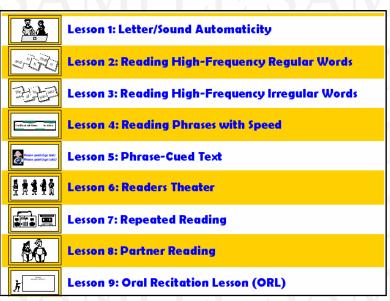
Fluency Instruction

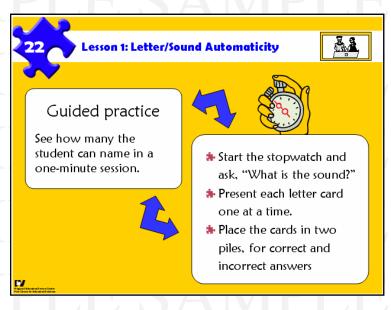


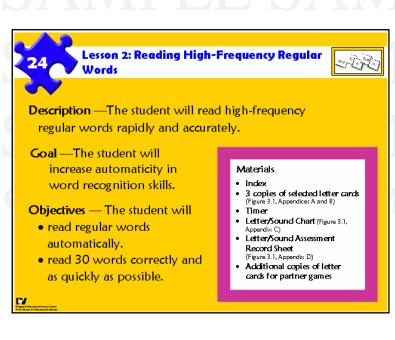
Examples of Slides from Professional Development Training Session on Fluency Instruction











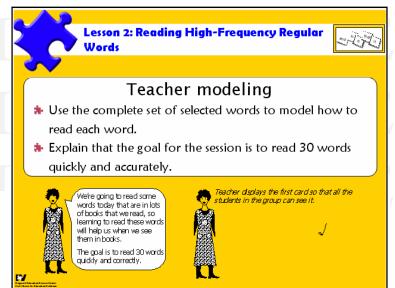


TABLE OF CONTENTS

Se	ection I: Introduction	3
•	Curriculum, Instruction, and Assessment Overview	5
Sc	action II: Desearch on Fluency Instruction	11
36	ection II: Research on Fluency Instruction	12
•	Research Findings and Implications for Practice	. 13
Se	ection III: Lessons and Activities	. 19
•	Lesson 1: Letter/Sound Automaticity	. 21
•	Lesson 2: Reading High-Frequency Regular Words	. 24
•	Lesson 3: Reading High-Frequency Irregular Words	
	Lesson 4: Reading Phrases with Speed	
•	Lesson 5: Phrase-Cued Text	
•	Lesson 6: Readers Theater	. 37
•	Lesson 7: Repeated Reading	. 40
•	Lesson 8: Partner Reading	
•	Lesson 9: Oral Recitation Lesson (ORL)	
Se	ection IV: Appendices and References	. 49
•	Appendix A: Uppercase Letter Cards	
•	Appendix B: Lowercase Letter Cards	. 53
1	Appendix C: Letter/Sound Chart	
•	Appendix D: Letter/Sound Assessment Record Sheet	. 56
•	Appendix E: Regular Words	. 57
•	Appendix F: Regular-Words Checklist	. 59
•	Appendix G: Word Families	. 62
•	Appendix H: Irregular Words	. 63
•	Appendix I: Irregular-Words Checklist	. 64
•	Appendix J: Spell-Out Strategy Chart	. 65
•	Appendix K: Readers Theater Directions	. 66
•	Appendix L: Readers Theater Web Sites	. 67
\	Appendix M: Timed-Reading Chart	
•	Appendix N: Repeated-Reading Record	
•	Appendix O: Story Map	
	Appendix P: Comparison of Fluency Standards	
•	Appendix Q: Resources for Reading Instruction	
•	References	

SECTION II: RESEARCH ON FLUENCY INSTRUCTION RESEARCH FINDINGS AND IMPLICATIONS FOR PRACTICE



"Reading fluency can be developed by having students engage in repeated oral reading" (NIFL, 2001, P. 31).

IMPLICATION FOR PRACTICE

The good news is that many teachers have had success implementing programs designed to increase their students' reading fluency. Studies have shown that these programs can be manageable for teachers and that students enjoy the activities.



"Repeated readings and other procedures that have students reading passages orally multiple times while receiving guidance and feedback from peers, parents, or teachers are effective in improving a variety of reading skills" (NICHD, 2000, p. 3-20).

IMPLICATION FOR PRACTICE

Teachers can successfully implement these procedures with minimal training, and the impact is significant. Parents or guardians, classroom volunteers, and peer tutors can also be effective in providing supplementary instruction. Procedures are easy to use and require no special equipment or materials other than a tape recorder, independent level text, and a graph for recording students' progress.



4

"Monitoring your students' progress in reading fluency will help you determine the effectiveness of your instruction and set instructional goals. Also, seeing their fluency growth reflected in the graphs you keep can motivate students" (NIFL, 2001, P. 30).


IMPLICATION FOR PRACTICE

Teachers who listen to students read and who chart their students' progress can measure the effects of their instruction. Students also can learn to chart their own fluency progress, which in turn can affect motivation. Synthesizing research on effective interventions to build reading fluency for elementary students with learning disabilities, the authors conclude, "Fluency appears to develop more quickly if deliberate attention is given to setting criteria and adjusting the difficulty level of text as students progress" (Chard, Vaughn, & Tyler, 2002).

Fluency Instruction Region IV ESC

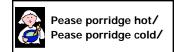


SECTION III: LESSONS AND ACTIVITIES





Lesson 5: Phrase-Cued Text



Description—To promote fluent reading, the student will read a short passage marked to indicate appropriate phrasing.

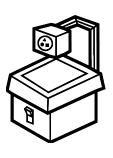
Goal—The student will increase oral reading fluency by grouping words together into meaningful units.

Objective—The student will

• read a passage using natural pauses within and between sentences.

Materials

- Overhead projector and transparency
- Marked nursery rhyme
- Marked passage





Background Information for the Teacher

Fluent readers read words quickly and accurately (automaticity) and they read with appropriate expression and phrasing (prosody). These two characteristics of fluent reading, automaticity and prosody, seem to play complementary roles in fluency development (RASINSKI & HOFFMAN, 2003).

Timothy Rasinski has written extensively on instructional practices designed to increase oral reading fluency. In an article titled "Speed Does Matter In Reading," he discusses the importance of finding appropriate text for the reader. "It is important that we find texts that are well within the reader's independent-instructional range in order to promote fluency. Short, highly predictable selections that are meant to be read aloud and with expression, such as rhyming poetry, are ideal for reading fluency instruction" (RASINSKI, 2000, P. 148).

"Students with good word-recognition skills may have poor fluency because they have difficulty grouping words that go together. As a result, their oral reading is slow, word by word, and expressionless....By physically marking boundaries, teachers can help students recognize the syntactic chunks that are formed by prepositional phrases, verbal phrases, and other clauses" (HONIG ET AL., 2000, PP. 11.6-11.7).

Region IV ESC Fluency Instruction 5



SECTION III: LESSONS AND ACTIVITIES

LESSON 5: PHRASE-CUED TEXT

Guided Practice

Students read aloud the phrase-cued passage two times with the teacher.

Ask students to compare their first reading with their second reading. What was different? What did they do better?

To help students understand why their reading improves with practice, draw on their background knowledge about how they have improved when learning other new skills (tying shoelaces, playing baseball, riding a bike, or folding clothes, for example). Talk about how reading improves with practice, too, especially when a familiar passage is read.

Incorporate many opportunities to draw on students' background knowledge and experiences with phrasing in speech and music by writing and reading poetry, songs, and familiar text. These experiences will "help students develop and maintain a mature sense of phrasing" (RASINSKI, 1998).

Independent Practice

Pair students and give them a second short passage.

Student pairs decide where the natural pauses between the phrases occur, and mark the pauses with a slash.

Have students work together to assess each other's phrasing and oral expression.



Monitoring Progress

6

Teachers may take anecdotal notes on the students' oral reading of independent-level text. The teacher should look at students' smoothness and pace. Are there frequent extended pauses or hesitations that are disruptive? Is the pace consistently conversational? Does the student read at an automatic level with expression, intonation, and rhythm?

Encourage students to evaluate themselves on how fluently they read a prepared passage.

When students read and interpret texts regularly and evaluate others' performances, they make progress in all aspects of reading (NICHD, 2000).

Fluency Instruction Region IV ESC

SECTION IV: APPENDIX C LETTER/SOUND CHART

Letter	Sound	Key Word
VIT	/ĭ/	igloo
t	/t/	table
р	/p/	pig
n	/n/	nest
S	/s/	sock
а	/ă/	apple
N/I	- /I/	leaf
d	/d/	dog
f	/f/	fish
h_	/h/_	house
g	/g/	goat
ng	/ng/	king
0	/ŏ/	octopus
k	/k/	kite
C	/k/	cup
ck	/k/	truck
m	/m/	mitten

Letter	Sound	Key Word
pr I	/r/ <u> </u>	rabbit
b	/b/	bat
е	/ĕ/	elephant
Бу Т	/y/	yarn
j	/j/	jam
Pu	/ŭ/ A	umbrella
W	/w/	wagon
ir	/er/	bird
Pur	/er/	turtle
sh	/sh/	ship
v	/v/	valentine
Dx J	/ks/	box
ai	/ā/	sail
ay	/ā/ ^	tray
D Z	/z/ <u></u>	zipper
qu	/kw/	queen
PLt	1 5 A	

Region IV ESC Fluency Instruction 7

SECTION IV: APPENDIX D
LETTER/SOUND ASSESSMENT RECORD SHEET

Use the letter sets from Appendices A and B to assess students individually. Ask the student to name the letter and the sound the letter represents. Then ask the student to name a word that begins with that letter or sound. Record student responses on this form.

Student Nam	e:	-		7												Da	te:			Δ			4			
Teacher:																										
Uppercase Letters	С	Ĺ	R	Ú	S	E	Q	X	A	K	Р	W	M	F	Y	0	J	Н	I	Z	N	V	В	G	T	D
Identified letter name		1.		j		5	F	3		V		F			/_	3										
Identified letter Sound				7		S	1									7		S		A			4			
Said word that begins with the letter-sound	T								ì						1					٨			<u></u>			
Incorrect Response									1	V.	Į.													J		
Lowercase Letters	С	I	r	u	S	е	q	x	а	k	р	w	m	f	у	0	j	h	i	z	n	V	b	g	t	d
Identified letter name		-				5	A					F				3		S					1)	
Identified letter sound																				_						
Said word that begins with the letter-sound		1.				5	F			V.		ľ				5								J		
Incorrect Response			F				1									7							4			
Total number of u	ippe fied	erca cor	se le rect	ette :ly	rs s	tude	ent					f let in 1				7			inte	rver	ntio	n St	rate	gies	5	T
Total number of lidenti					rs s	tude	ent																			

Adapted from Clay, M. M. (1993). An observation survey of literacy achievement. Hong Kong: Heinemann.

Fluency Instruction Region IV ESC

SECTION IV: APPENDIX K READERS THEATER DIRECTIONS

- 1. One student reads the script aloud to the group while the others follow along.
- 2. All students read the script aloud together.
- 3. Students pair up and read the script aloud together, supporting each other by providing feedback.
- 4. Students each select a part or are assigned a part by the teacher.
- 5. Students practice their parts independently.
- 6. Students practice their parts by reading the script together.
- 7. The group reads the script to the entire class.



Region IV ESC Fluency Instruction

SECTION IV: APPENDIX P
COMPARISON OF FLUENCY STANDARDS

This table shows a comparison of different fluency standards.

MPI	GRADE	PERCENTILE	FALL	WINTER	SPRING					
Hasbrouck & Tindal (1992)	ES	75th 50th 25th	82 53 23	106 78 46	124 94 65					
MPI	ES	75th 50th 25th	107 79 65	123 93 70	142 114 87					
QRI III	PrePrimer	13-35 SA								
MPI	Primer	-68 - S A	MP							
N / IDI	1	31-87								
	2	AlV	75-	100	XIVIT					

Independent-level reading can be defined as a text in which no more than 1 in 20 words is difficult for the reader and the accuracy level is 95% or above.

Instructional-level reading can be defined as a text in which no more than 1 in 10 words is difficult and the accuracy level is 90-94%.

Frustrational-level reading is defined as a text in which more than 1 in 10 words is difficult and the accuracy level is below 90%.

Fluency Instruction Region IV ESC

10