
SAP Commercial Project Management

Dr. Martin Effenberger, Solution Manager, Commercial Project Management Jonathan Rhodes, Solution Manager, Industry Business Unit Professional Services



SAP Commercial Project Management: Business Priorities



General Manager

- Increase profitability
- Ensure consistent processes
- Scale the business

Project Director

- Detect project risks early
- Transparent and accurate status on projects

Project Manager

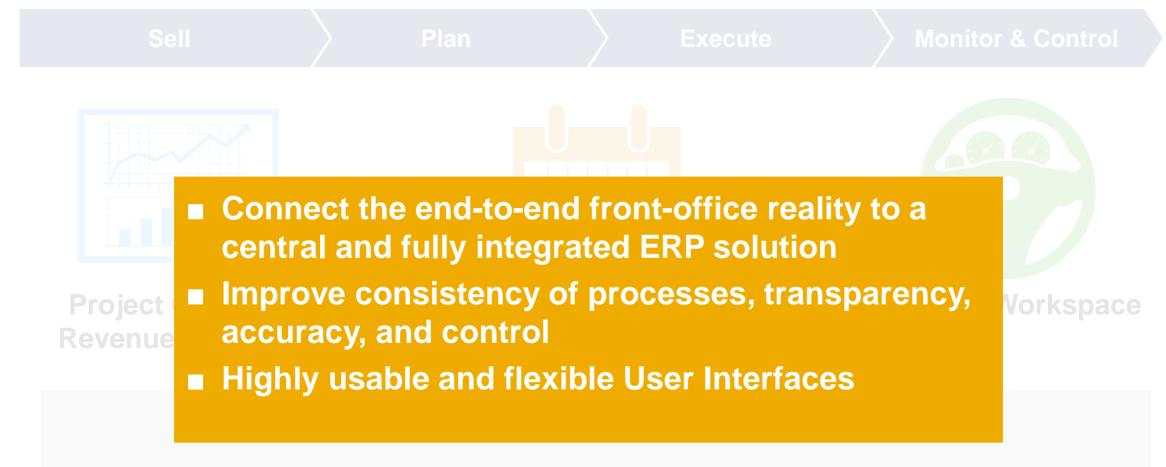
- Up-to-date and real-time information on project financials and project progress
- Reduce effort to manually consolidate data

SAP Commercial Project Management: Our Solution

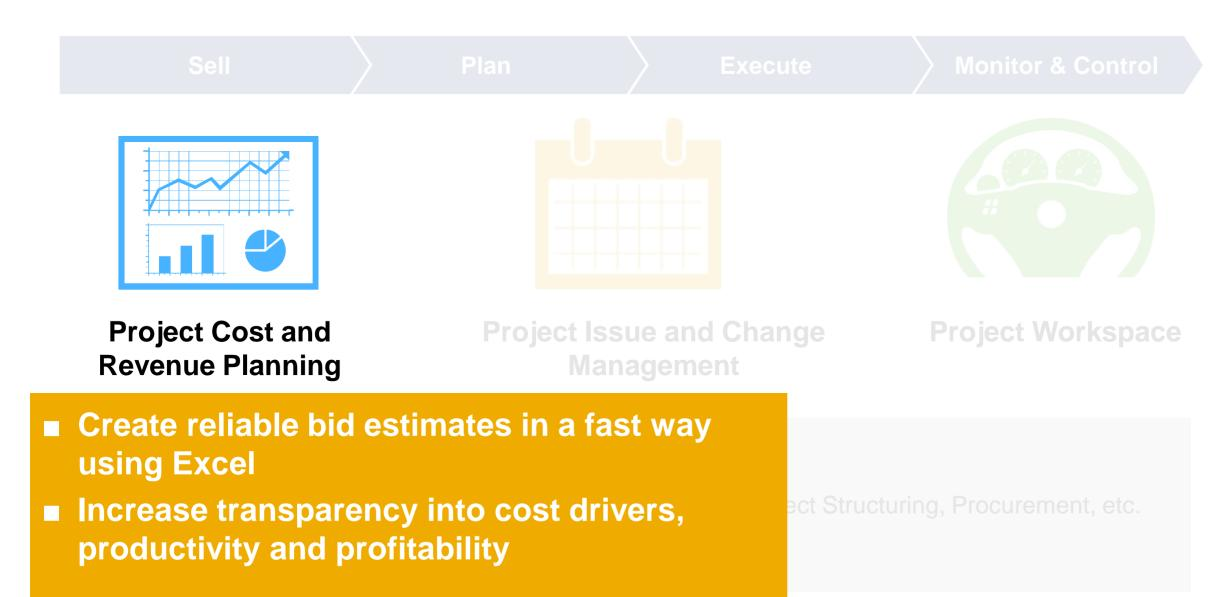


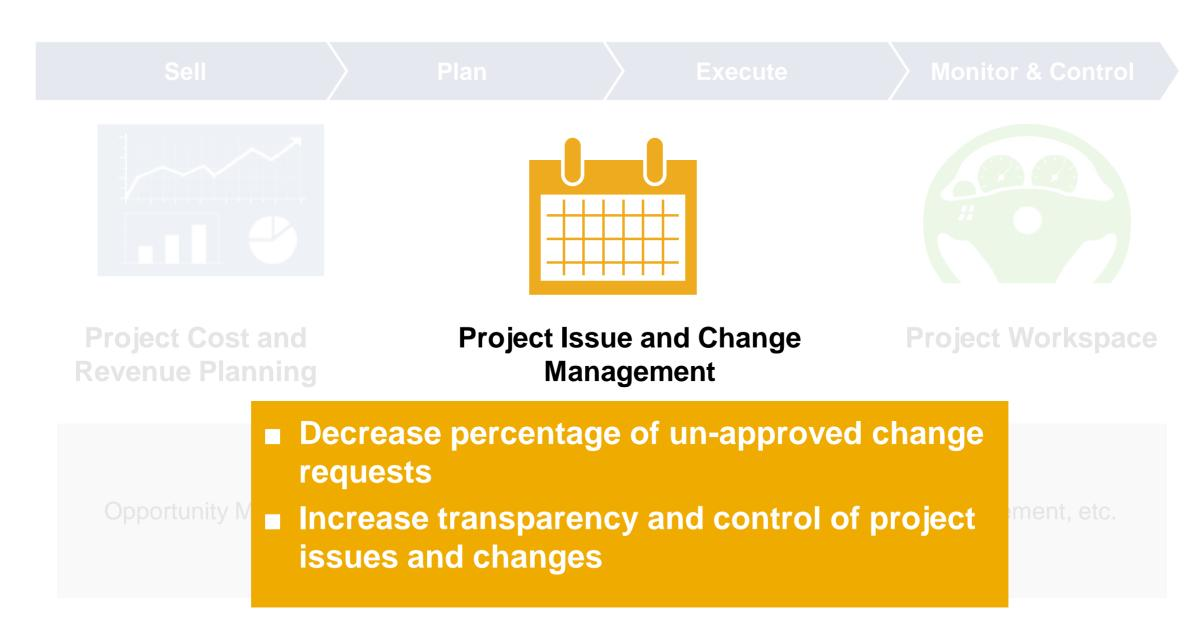
SAP Business Suite

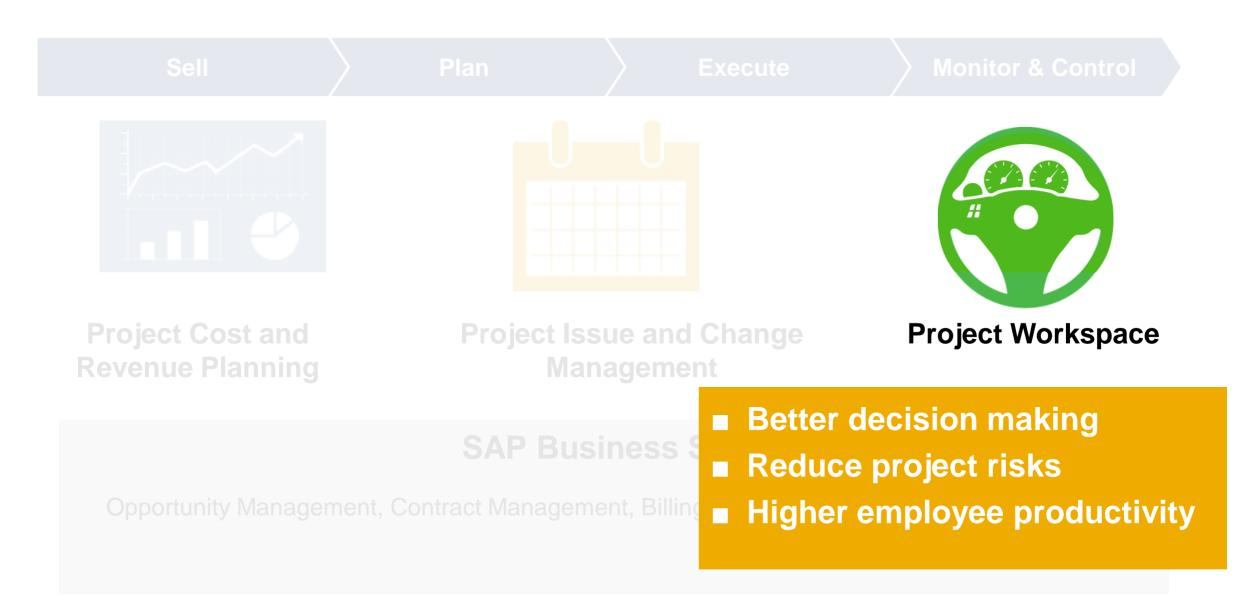
Opportunity Management, Contract Management, Billing, Project Structuring, Procurement, etc.



Opportunity Management, Contract Management, Billing, Project Structuring, Procurement, etc.







SAP for Commercial Project Management







Project Financial Planning Project Issue and Change Management

Project Workspace

Demonstration

SAP Commercial Project Management: Summary Maximize Profit Throughout The Project Lifecycle



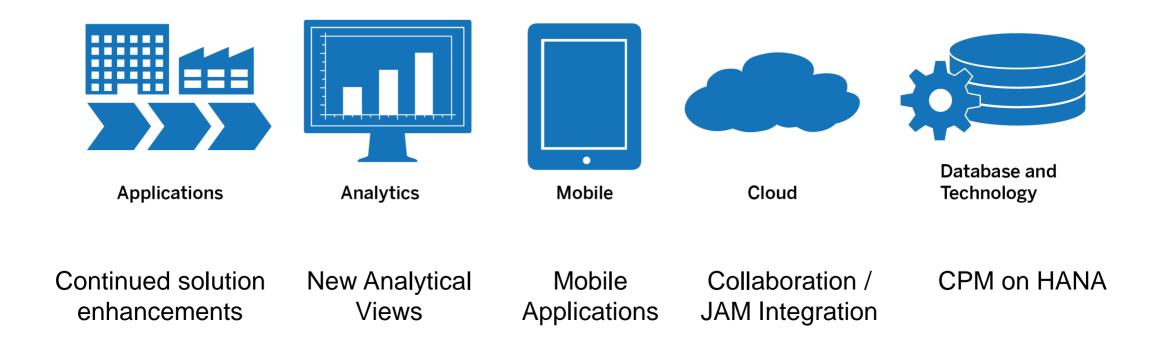
Increase reliability of bids, track plan against actuals and forecast effectively Increase transparency and control of project issues and changes

Increase visibility of cost drivers, productivity and profitability of projects

Improve Decision Making

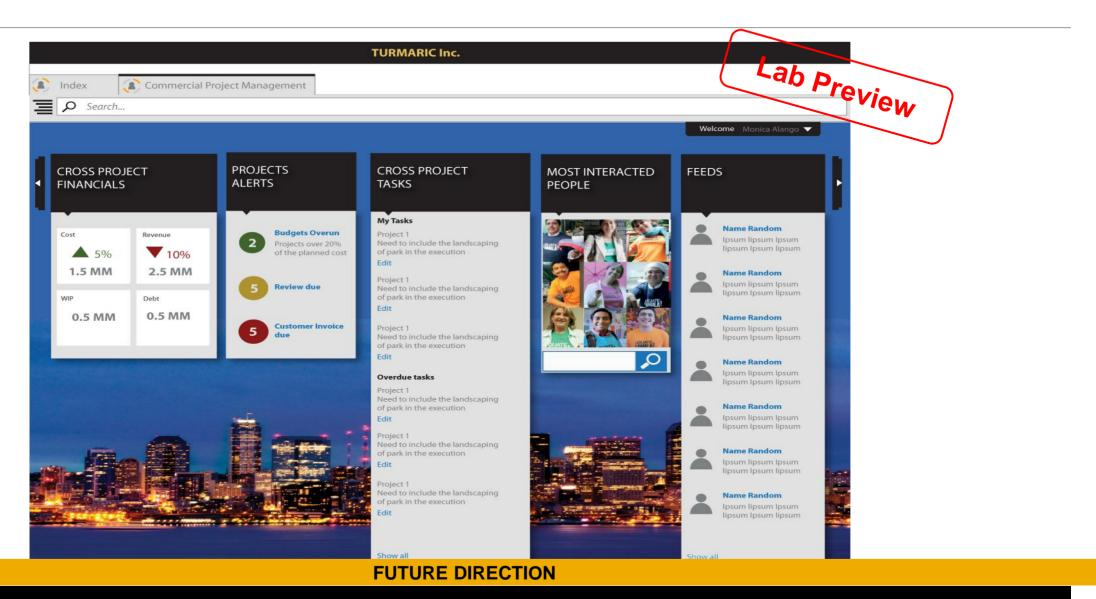
Reduce Cost Over-runs and Lost Revenues Maximize Project Profitability

SAP Commercial Project Management: Outlook



FUTURE DIRECTION

SAP Commercial Project Management: Outlook



Mobile Project Dashboard by Mindtree Based on SAP Commercial Project Management 1.0

Availability

- Preview May 2013
- SAP Store July 2013

iPad 🤤				11:20 AM				្ទ	2%
Ghaose-	dashboard John Last Sync: 39 Ho					John Smith ync: 36 Hours Ago	=		
Automatic Enrollment	400	Automatic Enroll Murber, India 14. Dec2012 - 5 May		text litting 29 Apr' 13	Last mislood 12 Mar 13	Next Review 21 Apr'13	Next Milestone 26 Apr'13	Completion 5 May 13	
Cost 453.2K Revenue 155K Charge 47 Margin	*3.9m	KPI's		6	A	erts	(11)		_
Requests	*9.7K	Туре	Actual	Planned		New Alerts	Total	Alerts	20
		Cost	\$53.2 k	155k		2	11		
Catch Antivirus	4.5	Change Request	*17	-					
Cost P53.2K Revenue P55K	*3.9m	Revenue	\$3.9m	*4m		Overdue Bill DD-MM-YY	ing Events	2	~
Change 7 Margin Requests	49.7K	Margin	\$9.7k		_	DD-MM-T T			
	12.76	Aged Debit	\$2.7k		-	Overdue Bill	ing Requests	5	
Nuclear and VSAT BIRO	45 B	Progress	80%		_	OD-MIN-TT			▲
Cost 453.2K Revenue	*3.9m	WP	12.1k			Number of Ct	nange Requests	3	
Change 7 Margin	*9.7K	Trends	16.10						
	F12.7K	Overal Stat	us 👩	Plan & Execution		Number of CI DD-MM-YY	nange Requests	6	hall
Nagar Bank Audit	400			\rightarrow	_	DD-MM+T T			
Cost 153.2K Revenue	*3.9m			-		Number of Cl	nange Requests	2	
P55K Charge r7 Margin	54m	Budget and	Staffing	Quality		DD-MM-YY			
Requests	P12.7K	\rightarrow		Z		Number of C	hance Request		
eprojoitte veweble	hidden								
13 9	4								1

Mobile Project Dashboard by Mindtree Based on SAP Commercial Project Management 1.0

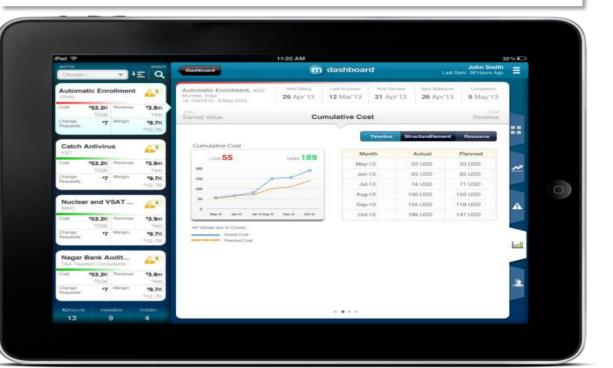
Business Value

- Provides Project managers and Execs real time data of key project parameters
- Draws manager attention to any critical project related event providing alerts and trends and take actions on them.
- Access pre-built analytics for costs & revenue, Work in Progress, Earned Value etc

ad 🜩	wareh.								2%
Choose- 🔻 🕂	m) dasht				hboard Last Sync. 36 Hour			Ago =	
Automatic Enrollment		Automatic Enrollment, 4000 Mumbel, India 14. Dec2012 - 5 May 2013		text tilling 29 Apr'13	Last Weblood 12 Mar' 13	Next Ferview 21 Apr/13	Next Milestone 26 Apr'13	Consetton 5 May 13	
Cost 453.2K Revenue 155K Charge 47 Margin	*3.9m	KPI's			A	erts			-
Requests	*12.7K	Туре	Actual	Planned		New Alerts	Total	Alerts	00
		Cost	453.2k	155k		2	1	1	
Catch Antivirus	4 .5	Change Request	*17	-		-		·	
Cost *53.2K Revenue *55K	*3.9m	Revenue	\$3.9m	*4m		Overdue Billi DD-MM-YY	ing Events	2	~
Change 7 Margin Requests	*9.7K	Margin	\$9.7k	* 12.7 k					
Nuclear and VSAT	(10)	Aged Debit	\$ 2.7 k	~	-	DD-MM-YY	ing Requests	5	
BIRD		Progress	80%	-					A
F53.2K Revenue	*3.9m	WP	12.1k	-	4	DD-MM-YY	ange Requests	3	
Change 7 Margin Requests	*9.7K	Trends						_	
	-	Overall State	15	Plan & Execution		DD-MM-YY	ange Requests	6	
Nagar Bank Audit T&A Taxation Consultants	45 B			\rightarrow	_				
Cost *53.2K Revenue *55K	*3.9m	Budget and	Staffing	Quality	- 4	Number of Ch DD-MM-YY	ange Requests	2	
Charge 7 Margin Requests	*9.7K *12.7K	\rightarrow		R					
aprojectis viewable	hidden					Number of C	hange Requests	6	
13 9									10

• Use Cases

- Browse all management related information of multiple projects
- Get KPI values, alerts & trends of your projects
- Act on alerts & trends
- Deep dive into project analytics



Availability

- Preview May 2013
- SAP Store July 2013



Learn more at the Services Industries Demo Pod and Demo Theatre

Thank You!

Contact information:

Dr. Martin Effenberger Solution Manager Commercial Project Management <u>Martin.Effenberger@sap.com</u> Jonathan Rhodes Solution Manager IBU Professional Services Jonathan.Rhodes@sap.com

© 2013 SAP AG. All rights reserved.

No part of this publication may be reproduced or transmitted in any form or for any purpose without the express permission of SAP AG. The information contained herein may be changed without prior notice.

Some software products marketed by SAP AG and its distributors contain proprietary software components of other software vendors.

National product specifications may vary.

These materials are provided by SAP AG and its affiliated companies ("SAP Group") for informational purposes only, without representation or warranty of any kind, and SAP Group shall not be liable for errors or omissions with respect to the materials. The only warranties for SAP Group products and services are those that are set forth in the express warranty statements accompanying such products and services, if any. Nothing herein should be construed as constituting an additional warranty.

SAP and other SAP products and services mentioned herein as well as their respective logos are trademarks or registered trademarks of SAP AG in Germany and other countries.

Please see http://www.sap.com/corporate-en/legal/copyright/index.epx#trademark for additional trademark information and notices.