SAP Fiori – Installation overview



Agenda

- Check current system landscape
- NetWeaver Gateway deployment option
- Install NetWeaver Gateway
- Install NetWeaver UI Add-on
- Install Fiori Apps
- Apply SAP Notes

Implementation flow

Check Prerequisites

- SAP NW ABAP 7.0
- SAPERP Business
 Suite 6.0
- SAP NW Gateway 2.0
- SAP UI5 1.10

Install

- Gateway SRA Add-On Components
- Install UI SRA Add-On Components
- Apply Notes

Configure

- Gateway & SICF Services
- Register Alias and Gateway Services
- Application Specific Configuration (if needed)

Check current system landscape

Download the Installation Guide from help.sap.com.

http://help.sap.com/Fiori

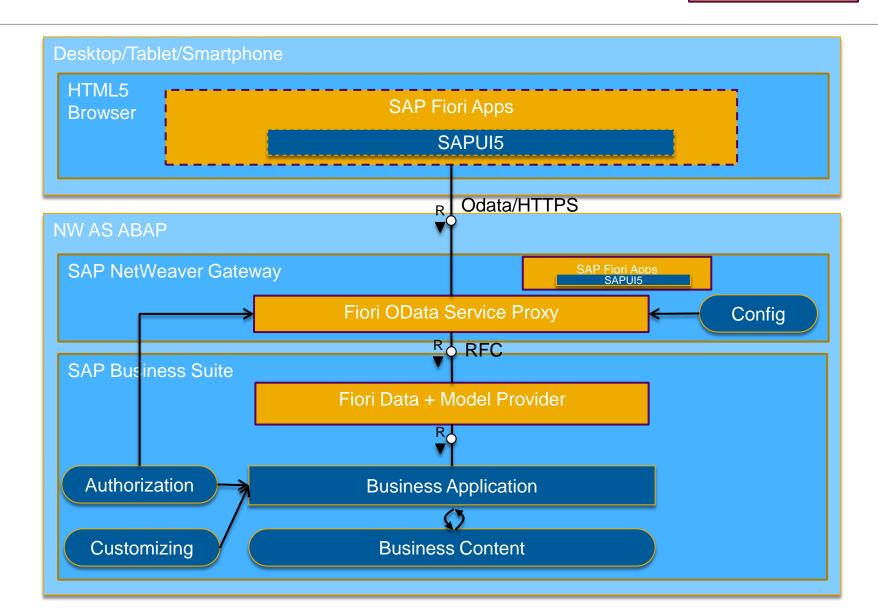
Components	Your system	To Be version
ERP 6.0 EhP*	SAP_BASIS SAP_APP EA_HR IW_BEP	* * SP03
SRM 7.0 EhP* (For Shopping Cart)	SRM_SERVER	*
NetWeaver Gateway 2.0	GW_CORE IW_FND IW_PGW	SP06 SP06 SP03
UI add-on on Gateway	SAPUI5 UI_INFRA UI2_7XX UI2_FND	SP04 SP04 SP04 SP04

^{*} It depends on EhP and NetWeaver version. Check the Installation Guide.

Prerequisites: Minimal stack definition

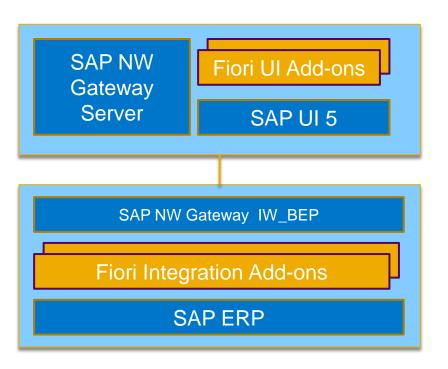
For details, look at the Installation Guide.

Component	Version	Comments
NW	SAP_BASIS 7.00 SPS21 and above	Prerequisites Notes 1774246, 1799549, 1805986, 1754533, 1809628
ERP	6.0 SPS 15 and above	6.0 SPS 15 and above 6.0 EnhP2 SPS 06 and above 6.0 EnhP3 SPS 05 and above 6.0 EnhP4 SPS 05 and above 6.0 EnhP5 SPS 03 and above 6.0 EnhP6 SPS 01 and above
GW Server GW BEP	GW_CORE 200 SP06 IW_FND 250 SP06 IW_PGW 1.00 SP03 IW_BEP 2.0 SP06	Notes 1799722 + 1805831 JSON - IWFND 2.50 (NW 7.02) SP 04 with SAP Note 1648418 JSON - IWFND 2.40** (NW 7.00 on 7.20 Kernel with SAP Note 1648418
SAPUI5 – Runtime Design time	UISAPUI5 100 SP04 UI_INFRA 100 SP04 UI2_7XX 100 SP04 UI2_FND 100 SP04	SAP UI5 Library v 1.10

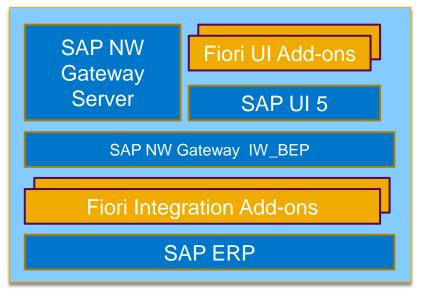


NetWeaver Gateway deployment options

1) **Central Hub** Deployment of SAP NetWeaver Gateway



2) **Embedded** Deployment of SAP NetWeaver Gateway



Please look at help.sap.com. **Embedded Versus Hub Deployment**

Stack.xml generation in Solution Manager

To install NetWeaver UI add-on components, you should generate stack.xml in the SAP Solution Manager.

Install NetWeaver Gateway

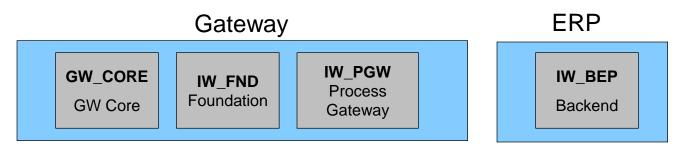
Software Download:

http://service.sap.com/swdc

Installation and Upgrades -> A-Z Index -> N -> NetWeaver Gateway -> SAP NetWeaver Gateway 2.0

Installation Guide:

http://help.sap.com/nwgateway



Please look at help.sap.com. **Deployment Option**

Components are different in each NetWeaver version.

Install NetWeaver UI Add-on on Gateway server

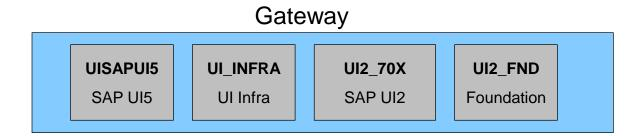
Software Download:

http://service.sap.com/swdc

Installation and Upgrades -> A-Z Index -> N -> UI Add-on for SAP NetWeaver -> UI Add-on 1.0 for NW 7.##

Installation Guide:

http://help.sap.com/nw-uiaddon



Install SAP Fiori apps

Software Download:

http://service.sap.com/swdc

Installation and Upgrades -> A-Z Index -> M -> SAP Mobile Solution -> SAP Fiori

Installation Guide:

http://help.sap.com/Fiori

- 1. UISRA### 100 Fiori apps (UI Add-on) on Gateway
- 2. SRA### 100 oData integration components (integration Add-on) on Business Suite



Apply SAP Notes

If you apply SAP Notes before configuration step, it saves your troubleshooting time.

Please take full 1 day and check all Notes. Just 1 day activity saves your 2-3 weeks troubleshooting time.

Note:

The default packages are delivered as non-modifiable setting. If it is non-modifiable, you can not download the Notes in the transaction SNOTE.

You should change the "System Change Option" in the transaction SE03.

- SAP Community Network (SCN) Public
 - SAP Community Network (SCN) SAP Fiori

Info Pages: SAP Fiori - Public

- SAP Fiori SAP User Experience Community
- Marketplace Apps SAP Fiori
- help.sap.com/Fiori Technical docs
- SAP Community Network (SCN) SAP Fiori QA

© 2013 SAP AG or an SAP affiliate company. All rights reserved.

No part of this publication may be reproduced or transmitted in any form or for any purpose without the express permission of SAP AG. The information contained herein may be changed without prior notice.

Some software products marketed by SAP AG and its distributors contain proprietary software components of other software vendors.

National product specifications may vary.

These materials are provided by SAP AG and its affiliated companies ("SAP Group") for informational purposes only, without representation or warranty of any kind, and SAP Group shall not be liable for errors or omissions with respect to the materials. The only warranties for SAP Group products and services are those that are set forth in the express warranty statements accompanying such products and services, if any. Nothing herein should be construed as constituting an additional warranty.

SAP and other SAP products and services mentioned herein as well as their respective logos are trademarks or registered trademarks of SAP AG in Germany and other countries.

Please see http://www.sap.com/corporate-en/legal/copyright/index.epx#trademark for additional trademark information and notices.