

/2

Basketball Scoresheet

Manual

For Use in Basketball England, Basketball Wales and British Wheelchair Basketball Competitions

Including updates from: FIBA Official Basketball Rules 2017 FIBA Table Officials Manual 2017+ Version 5.0

Martin Green 1st September 2017

Acknowledgements

This manual would not have been possible without the hard work and dedication of the Basketball England Table Officiating Review Group, who have supported and assisted in the production and proof-reading of this document. I would sincerely like to thank everyone who has contributed.

National Governing Bodies

This document has been endorsed by the National Governing Bodies of Basketball England, Basketball Wales and British Wheelchair Basketball, should you wish to contact any of these organisations, please use the details below:



Basketball England NSC, Gate 13, Rowsley Street, Manchester, M11 3FF



Basketball Wales 5 Cwrt Rebecca, Pontarddulais, Swansea, SA4 8JL



British Wheelchair Basketball SportsPark, 3 Oakwood Drive, Loughborough, LE11 3QF

Please note that these addresses may differ from any other address shown in this document (on scoresheets for example). The addresses above are correct at the time of distribution.

Contents

	Page #
Introduction & Prenotes	3
General Principles	4
The Four Types of Scoresheet	5
Which Scoresheet Will I Be Using?	6
Example Scoresheet 1 Table Officials V Technical Delegates	7
Example Scoresheets 2A, B, C & D Commissioners V Statisticians	16
Example Scoresheet 3 Tournament Directors V Members of the Jury	<mark>31</mark>
Example Scoresheet <mark>4</mark> Classifiers V Referee Supervisors	34
Example Scoresheet <mark>5</mark> Referees V Umpires	41
Fighting Situations	<mark>51</mark>
Scoresheet Errors	<mark>52</mark>
Complex Game Scenarios: Default, Forfeiture and Abandonment of Games	55
Captain Signature Under Protest Procedure	<mark>58</mark>
Amendments **New FIBA Rules**, Changes, Amendments and Additions	<mark>59</mark>
Index	63

Appendix

64-86

Introduction

The aim of this document is to improve and standardise the mechanics of table officials at all levels with regards to completing the Basketball England Traditional Scoresheet, Basketball England Running Scoresheet, and the International Scoresheets used by FIBA and IWBF.

This document also aims to give table officials a thorough understanding of the scoresheet through both simple and more complex scenarios which will prepare a scorer for any situation that may occur during a game.

Prenotes

Section B of the FIBA and IWBF Rule Books outline the regulations for completing the international scoresheets; the FIBA Table Officials Manual 2017+ Version 5.0 gives additional instructions for completing the scoresheet and the wider role of the Table Officials; finally, the Basketball Table Official Mechanics Manual outlines additional information relating to the role of the Scorer, this manual should be read in conjunction with these documents.

There are a number of different example games contained in this manual. Each example contains a play-by-play record of the game, a completed Basketball England Traditional Scoresheet, a completed Basketball England Running Scoresheet and an additional notes section which explains the process behind completing specific scenarios within each scoresheet.

There is also an example of a completed FIBA International Scoresheet and an example of a completed IWBF International Scoresheet. A FIBA Digital Scoresheet version is also included for each example.

Each example assumes the knowledge from all of the previous examples, so example Scoresheet 2 assumes the knowledge from Example 1 etc.


Definitions & Abbreviation

Match Officials/ <mark>Officials</mark>	The match officials (or officials) are the Crew Chief and 1 or 2 umpires.
Table Officials	The table officials are a Scorer, Assistant Scorer (if present), Timer and Shot Clock Operator.
Dark Colour	The Dark Colour is either Black or Blue ink, which remains the same throughout the game, in which the header, footer and other sections of the scoresheet are completed.
BE	Basketball England
BW	Basketball Wales
BWB	British Wheelchair Basketball
BBL	British Basketball League
WBBL	Women's British Basketball League
FIBA	Federation Internationale de Basketball- International Basketball Federation
IWBF	International Wheelchair Basketball Federation
FIBA DSS/ DSS	FIBA Digital Scoresheet Software
FIBA OBR/ OBR	FIBA Official Basketball Rules 2017
FIBA TO Manual/ TOM	FIBA Table Officials Manual 2017+ Version 5.0

	Gener	al Principles The match numl entered here. T
iting on the scoresheet is	These general principle	es apply to all versions of the scoresheet. League's Webs
oleted in BLOCK CAPITAL	Time is recorded in 24hr cl	Date & Time lock. This is the actual tip-off time, not the advertised tip
LETTERS.		number, then a time.
	BASKETBALL	ate is in the format dd.mm.yyyy
EADER 🌫	etition OFFICIALS' CUP	2016 Time 14:15 Date 10.09.2016 Match No 05
BASKETBALL ENGLAND	COMMISSIONERS	STATISTICIANS .
Vania		ee EUROPE, W. Umpire 1 AFRICA, X. Umpire 2 ASIA, Y.
		FIRST HALF SCORE Officials' Namesur score overtwe score
Team A: COMMI	SSIONERS	M Officials' names written in form SURNAME, I.
Colour: WHITE	P.	If only 2 officials are appointed put a '-'in the Umpire 2 space.
		For international games, the three letter International Olympic Committee country code shall be added to indicate the official's nationality.
Team Fouls	Period 1 2	
61 S	Period 3 4	Team & Player Names The Team name is entered here in full.
Time-outs		Players' names are entered in numerical order in the form SURNAME, I.
	3 & 4 Extra	The full licence number is also recorded.
	Fouls	'Exceptions*- For FIBA International games only the last 3 digits of the licence number is required. On the IWBF scoresheet, the licence number column is
		substituted for the player's classification (See Example Scoresheet 3).
304 CHINA, A. 319 INDIA, B.	. 5	r BBL games, if no licence card is provided a '-' should be entered to ensure this
306 INDONESI	4, C. 6	cannot be added after the game.
323 BRAZIL, L 309 NIGERIA, B		Starting 5s and Captains
C36 RUSSIA, F	9	At least 10 minutes before tip, the scorer shall ask both coaches for
374 JAPAN, C 366 MEXICO,		their starting 5 players. This is recorded by inscribing an 'X' in the player-in column.
381 GERMANY		
344 TURKEY S 345 PORTUGAL		The coach shall also inform the scorer of the captain. This is
	AUA, K KAustralia	recorded by inscribing '(CAP)' after the player's name.
TTE HUS /K	Austalia	
		147 EVANS, H. (CAP) 15 X
TEAM ETAILS STATIS		At this time the Coach shall check the information has been
		At this time the Coach shall check the information has been entered onto the scoresheet correctly. Once satisfied he shall sign
TAILS STATIS	Ticians	At this time the Coach shall check the information has been entered onto the scoresheet correctly. Once satisfied he shall sign the scoresheet next to his name.
TAILS STATIS		At this time the Coach shall check the information has been entered onto the scoresheet correctly. Once satisfied he shall sign the scoresheet next to his name. 642 Coach: WRIGHT, M. 118 AMMUNTCOM: HEART, N.
TEAM TAILS STATIS Colour: <u>BLUE</u> Team Fouls F	Ticians	At this time the Coach shall check the information has been entered onto the scoresheet correctly. Once satisfied he shall sign the scoresheet next to his name.
TEAM TAILS STATIS Colour: <u>BLUE</u> Team Fouls F Time-outs	TICIANS Period 1 2 2 1 2 1 2 1 2 1	At this time the Coach shall check the information has been entered onto the scoresheet correctly. Once satisfied he shall sign the scoresheet next to his name. 642 Coach: WRIGHT, M. 1318 ResentCoach: HEART, N. Coach A shall provide this information first followed by Coach B. If there is no coach the captain shall act as Coach and shall be
TEAM TAILS STATIS Colour: <u>BLUE</u> Team Fouls F Time-outs		At this time the Coach shall check the information has been entered onto the scoresheet correctly. Once satisfied he shall sign the scoresheet next to his name. 642 Coach: WRIGHT, M. 318 ResultCoach: HEART, N. Coach A shall provide this information first followed by Coach B.
TAILS STATIS	TICIANS Period 1 2 2 3 & 4 3 & 4 Solvers	At this time the Coach shall check the information has been entered onto the scoresheet correctly. Once satisfied he shall sign the scoresheet next to his name. 642 Coach: WRIGHT, M. 1328 ResentCoach: HEART, N. Coach A shall provide this information first followed by Coach B. If there is no coach the captain shall act as Coach and shall be entered with (CAP) after his name in the coach section.
EAM ETAILS STATIS Colour: BLUE Team Fouls F Time-outs F Periods & 2 Licence No P	TICIANS Period 1 2 period 3 4 3 & 4 Extra ayers No No Fouls 1 2 3 4	At this time the Coach shall check the information has been entered onto the scoresheet correctly. Once satisfied he shall sign the scoresheet next to his name. 4 5 Coach A shall provide this information first followed by Coach B. If there is no coach the captain shall act as Coach and shall be entered with (CAP) after his name in the coach section.
TAILS STATIS Colour: BLUE Team Fouls Time-outs Periods & 2 Licence No N PI 862 FRANCE, L 844 ITALY, M	Ticiands Period 1 2 Period 3 4 3 & 4 Extra ayers Ns Ns - 3	At this time the Coach shall check the information has been entered onto the scoresheet correctly. Once satisfied he shall sign the scoresheet next to his name. 642 Coach: WRIGHT, M. 1328 ResentCoach: HEART, N. Coach A shall provide this information first followed by Coach B. If there is no coach the captain shall act as Coach and shall be entered with (CAP) after his name in the coach section.
Licence No V PI 864 ITALLS STATIS Solour: BLUE Time-outs F Periods & 2 Licence No PI 862 FRANCE, L 844 ITALY, M 806 SPAIN, N. 811 KENYA, O	TICIANS Period 1 2 2 2 2 2 2 2 3 & 4 4 3 & 4 Extra ayers No No Fouls . .	At this time the Coach shall check the information has been entered onto the scoresheet correctly. Once satisfied he shall sign the scoresheet next to his name. 4 2 Coach A shall provide this information first followed by Coach B. If there is no coach the captain shall act as Coach and shall be entered with (CAP) after his name in the coach section. 4 5 e scorer shall use 2 different coloured pens, the Dark Colour (Black or Blue) and The header, footer and team details should all be completed in the Dark Colour
TAILS STATIS Colour: BLUE Team Fouls Tirme-outs Periods & 2 Licence NO 862 FRANCE, L 844 ITALY, M 806 SPAIN, N. 811 KENYA, O 822 ARGENTIN	Ticiands Period 1 2 Period 3 4 3&4 Extra ayers Ns - 3 - 3 - 4 - 5 - 4 - 5 - 4 - 5 - 4 - 5 - 4 - 5 - 6 - 7 - 7	At this time the Coach shall check the information has been entered onto the scoresheet correctly. Once satisfied he shall sign the scoresheet next to his name. 4 2 Coach: WRIGHT, M. Coach A shall provide this information first followed by Coach B. If there is no coach the captain shall act as Coach and shall be entered with (CAP) after his name in the coach section. Pen Colours e scorer shall use 2 different coloured pens, the Dark Colour (Black or Blue) and The header, footer and team details should all be completed in the Dark Colou 1 st and 3 rd periods are completed in Red . The 2 nd and 4 th periods are completed
TAILS TAILS TAILS TATIS Colour: Colour: BLUE Team Fouls F Time-outs Periods & 2 Licence No R B62 FRANCE, L 844 ITALY, M 806 SPAIN, N. 811 KENYA, O 822 ARGENTIN 877 POLAND, C	Ticiands Period 1 2 Period 3 4 3 & 4 Extra ayers No new 1 2 3 1 2	At this time the Coach shall check the information has been entered onto the scoresheet correctly. Once satisfied he shall sign the scoresheet next to his name. 4 2 Coach WRIGHT, M. 212 Coach WRIGHT, M. 213 Annual Coach HEART, N. Coach A shall provide this information first followed by Coach B. If there is no coach the captain shall act as Coach and shall be entered with (CAP) after his name in the coach section. 4 5 Pen Colours e scorer shall use 2 different coloured pens, the Dark Colour (Black or Blue) and The header, footer and team details should all be completed in the Dark Colou 1 st and 3 rd periods are completed in Red . The 2 nd and 4 th periods are completed Dark Colour.
TAILS TAILS TAILS TATIS Colour: Colour: BLUE Team Fouls F Time-outs Periods 82 Licence NO REAL	TICIANS Period 1 2 Period 3 4 3 & 4 Extra ayers No new 1 2 3 1 2 <td>At this time the Coach shall check the information has been entered onto the scoresheet correctly. Once satisfied he shall sign the scoresheet next to his name. 4 2 Coach: WRIGHT, M. Coach A shall provide this information first followed by Coach B. If there is no coach the captain shall act as Coach and shall be entered with (CAP) after his name in the coach section. Pen Colours e scorer shall use 2 different coloured pens, the Dark Colour (Black or Blue) and The header, footer and team details should all be completed in the Dark Colou 1st and 3rd periods are completed in Red. The 2nd and 4th periods are completed</td>	At this time the Coach shall check the information has been entered onto the scoresheet correctly. Once satisfied he shall sign the scoresheet next to his name. 4 2 Coach: WRIGHT, M. Coach A shall provide this information first followed by Coach B. If there is no coach the captain shall act as Coach and shall be entered with (CAP) after his name in the coach section. Pen Colours e scorer shall use 2 different coloured pens, the Dark Colour (Black or Blue) and The header, footer and team details should all be completed in the Dark Colou 1 st and 3 rd periods are completed in Red . The 2 nd and 4 th periods are completed
TAILS STATIS Colour: BLUE Team Fouls F Time-outs Periods & 2 Licence NO PI 862 FRANCE, L 844 ITALY, M 806 SPAIN, N. 811 KENYA, O 822 ARGENTIN 877 POLAND, C 833 CANADA, I	TICIANS Period 1 2 Period 3 4 3 & 4 Extra ayers No new 1 2 3 1 2 <td>At this time the Coach shall check the information has been entered onto the scoresheet correctly. Once satisfied he shall sign the scoresheet next to his name. 4 2 Coach: WRIGHT, M. 338 Teametcast HEART, N. Coach A shall provide this information first followed by Coach B. If there is no coach the captain shall act as Coach and shall be entered with (CAP) after his name in the coach section. 4 5 Pen Colours e scorer shall use 2 different coloured pens, the Dark Colour (Black or Blue) and The header, footer and team details should all be completed in the Dark Colou 1st and 3rd periods are completed in Red. The 2nd and 4th periods are completed Dark Colour. build overtime be required, all periods of overtime shall be completed using the Colour as extra periods are considered a continuation of the fourth period.</td>	At this time the Coach shall check the information has been entered onto the scoresheet correctly. Once satisfied he shall sign the scoresheet next to his name. 4 2 Coach: WRIGHT, M. 338 Teametcast HEART, N. Coach A shall provide this information first followed by Coach B. If there is no coach the captain shall act as Coach and shall be entered with (CAP) after his name in the coach section. 4 5 Pen Colours e scorer shall use 2 different coloured pens, the Dark Colour (Black or Blue) and The header, footer and team details should all be completed in the Dark Colou 1 st and 3 rd periods are completed in Red . The 2 nd and 4 th periods are completed Dark Colour. build overtime be required, all periods of overtime shall be completed using the Colour as extra periods are considered a continuation of the fourth period.
TAILS TAILS TAILS TATIS Colour: Colour: BLUE Team Fouls F Time-outs Periods 82 Licence NO REAL	TICIANS Period 1 2 Period 3 4 3 & 4 Extra ayers No new 1 2 3 1 2 <td>At this time the Coach shall check the information has been entered onto the scoresheet correctly. Once satisfied he shall sign the scoresheet next to his name. 4 2 Coach: WRIGHT, M. 5 Coach A shall provide this information first followed by Coach B. 16 there is no coach the captain shall act as Coach and shall be entered with (CAP) after his name in the coach section. 4 5 Pen Colours e scorer shall use 2 different coloured pens, the Dark Colour (Black or Blue) and The header, footer and team details should all be completed in the Dark Colou 1st and 3rd periods are completed in Red. The 2nd and 4th periods are completed Dark Colour. 5000000000000000000000000000000000000</td>	At this time the Coach shall check the information has been entered onto the scoresheet correctly. Once satisfied he shall sign the scoresheet next to his name. 4 2 Coach: WRIGHT, M. 5 Coach A shall provide this information first followed by Coach B. 16 there is no coach the captain shall act as Coach and shall be entered with (CAP) after his name in the coach section. 4 5 Pen Colours e scorer shall use 2 different coloured pens, the Dark Colour (Black or Blue) and The header, footer and team details should all be completed in the Dark Colou 1 st and 3 rd periods are completed in Red . The 2 nd and 4 th periods are completed Dark Colour. 5000000000000000000000000000000000000
TAILS TAILS TAILS TATIS Colour: Colour: BLUE Team Fouls F Time-outs Periods 82 Licence NO REAL	TICIANS Period 1 2 Period 3 4 3 & 4 Extra ayers No No Fouls - 3 - 3 - 3 - 4 - 3 - 4 - 3 - 4 - 4 - 4 - 4 - 5 - 4 - 5 - 4 - 5 - 6 - 7 - 4 - 5 - 7 - 4 - 5 - 7 - 14	At this time the Coach shall check the information has been entered onto the scoresheet correctly. Once satisfied he shall sign the scoresheet next to his name. 4 2 Coach: WRIGHT, M. 4 2 Coach A shall provide this information first followed by Coach B. 16 there is no coach the captain shall act as Coach and shall be entered with (CAP) after his name in the coach section. 4 5 4 5 4 5 4 5 4 6 5 7 6 scorer shall use 2 different coloured pens, the Dark Colour (Black or Blue) and The header, footer and team details should all be completed in the Dark Colou 1 st and 3 rd periods are completed in Red . The 2 nd and 4 th periods are completed 1 st and 3 rd periods are considered a continuation of the fourth period. 5 Scores 7 Ed 1 A 8 B 9 Period 2 A 8 B 9 Period 4 A 9 B 9 Period 9 Period 9 9 P
TAILS STATIS Colour: BLUE Team Fouls Time-outs Periods & 2 Licence No N PI 862 FRANCE, L 844 ITALY, M 806 SPAIN, N. 811 KENYA, O 822 ARGENTIN 877 POLAND, I 833 CANADA, I 832 PERU, S. 839 MALAYSIA	TICIANS Period 1 2 period 3 4 3 & 4 Extra avers No new 1 2 & 4 Fouls avers No new 1 4 The 6 The 6 The 7 7 1 7 1 2 3 5 . 4 . 5 . 4 . 5 . 8 . 8 	At this time the Coach shall check the information has been entered onto the scoresheet correctly. Once satisfied he shall sign the scoresheet next to his name. 4 2 Coach: WRIGHT, M. 4 2 Coach A shall provide this information first followed by Coach B. 16 there is no coach the captain shall act as Coach and shall be entered with (CAP) after his name in the coach section. 4 5 4 5 4 5 4 5 4 6 5 7 6 scorer shall use 2 different coloured pens, the Dark Colour (Black or Blue) and The header, footer and team details should all be completed in the Dark Colou 1 st and 3 rd periods are completed in Red . The 2 nd and 4 th periods are completed 1 st and 3 rd periods are considered a continuation of the fourth period. 5 Scores 7 Ed 1 A 8 B 9 Period 2 A 8 B 9 Period 4 A 9 B 9 Period 9 Period 9 9 P
TAILS STATIS Colour: BLUE Team Fouls Time-outs Periods & 2 Licence No N PI 862 FRANCE, L 844 ITALY, M 806 SPAIN, N. 811 KENYA, O 822 ARGENTIN 877 POLAND, C 833 CANADA, I 839 MALAYSIA 1 1 1 1 1 1 1 1 1 1 1 1 1	TICIANS Period 1 2 1 Period 3 4 1 avers No main Fouls avers No main Fouls avers No main Fouls 1 2 3 4 2 1 1 2 1 1 1 1 2 1 1 1 1 1 2 1 1 1 1 1 1 1 1 1 1 1 1 1 1 1 1 1 1 1	At this time the Coach shall check the information has been entered onto the scoresheet correctly. Once satisfied he shall sign the scoresheet next to his name. 4.232 Coach: WRIGHT, M. Coach A shall provide this information first followed by Coach B. If there is no coach the captain shall act as Coach and shall be entered with (CAP) after his name in the coach section. 4.5 Pen Colours e scorer shall use 2 different coloured pens, the Dark Colour (Black or Blue) and The header, footer and team details should all be completed in the Dark Colou 1 st and 3 rd periods are completed in Red . The 2 ^{hd} and 4 th periods are completed periods are completed in Red . The 2 ^{hd} and 4 th periods are completed Dark Colour. Scores Priod 3 A B Period 4 A B Name of wires team: Name of wires team:
TAILS STATIS Colour: BLUE Team Fouls BLUE Time-outs Periods & 2 Licence No PI 862 FRANCE, L 844 ITALY, M 806 SPAIN, N. 811 KENYA, O 822 ARGENTIN 877 POLAND, C 833 CANADA, I 832 PERU, S. 839 MALAYSIA 7 7 7 7 7 7 7 7 7 7 7 7 7	TICIANS Period 1 2 Period 3 4 3&4 Extra ayers No ayers No - 3 - 4 - 5 - 4 - 5 - 4 - 5 - 4 - 5 - 4 - 5 - 4 - 5 - 6 - 7 - 7 - 7 - 7 - 7 - 7 - 7 - 7 - 7 - 7 - 7 - 7 - 7 - 7 - 7 - 7 - 7 - 7	At this time the Coach shall check the information has been entered onto the scoresheet correctly. Once satisfied he shall sign the scoresheet next to his name. 4. 5 Coach A shall provide this information first followed by Coach B. If there is no coach the captain shall act as Coach and shall be entered with (CAP) after his name in the coach section. 4. 5 E scorer shall use 2 different coloured pens, the Dark Colour (Black or Blue) and The header, footer and team details should all be completed in the Dark Colour 1 st and 3 rd periods are completed in Red . The 2 nd and 4 th periods are completed build overtime be required, all periods of overtime shall be completed using the Colour as extra periods are considered a continuation of the fourth period. Scores 7 ^{rdd 1} A B Period 2 A B Period 3 A B Period 4 A B Overtime A B TER Final Fore: Team A Team B Name of winner team: LIC. NO NAME SCINATURE
TAILS STATIS Colour: BLUE Team Fouls BLUE Time-outs Periods 8.2 Licence No N PI 862 FRANCE, L 844 ITALY, M 806 SPAIN, N. 811 KENYA, O 822 ARGENTIN 877 POLAND, C 833 CANADA, I 832 PERU, S. 839 MALAYSIA 1 1 1 1 1 1 1 1 1 1 1 1 1	TICIANS Period 1 2 1 Period 3 4 1 3&4 Extra 4 1 3&4 Extra 4 1 3&4 Fouls 1 3&4 The 5 The 5 A, P. 7 The 5 A, P. 7 The 5 A, P. 7 Sho A, P. 7 Sho A, P. 7 The 5 A, P. 7 The 5 A + 5 The 5 The 5 The 5 A + 5 The 5 T	At this time the Coach shall check the information has been entered onto the scoresheet correctly. Once satisfied he shall sign the scoresheet next to his name. 642 Coach: WRIGHT, M. 642 Coach: WRIGHT, M. 642 Coach WRIGHT, M. 644 Coach A shall provide this information first followed by Coach B. 645 Coach A shall provide this information first followed by Coach B. 64 If there is no coach the captain shall act as Coach and shall be 645 entered with (CAP) after his name in the coach section. 64 S 65 Pen Colours 65 Pen Colours 76 Pen Colours 77 Pen Colours 76 Pen Colours 77

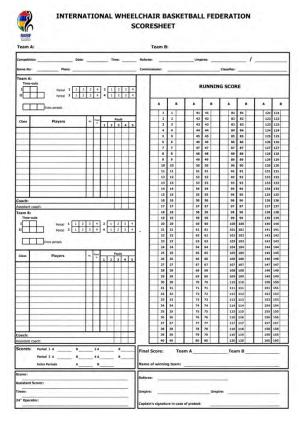
The Four Types of Scoresheet

Basketball England Traditional Scoresheet



ngland, ES-Sheffield, Coleridge Road, Sheffield, 59 SDA. Tel: 0114 284 1060 Fax: 0114 284 1061 www.basketbalk

IWBF Scoresheet



Basketball England Running Scoresheet

BASKE	AND C	ompetition		_				-	Timev			Date	-		Matc	h No	_
-	Ve	nue		_								pire 1			Jmpire 2		
Team A	\:				-	_	-		Ιſ			RU	NNIN	G SCO	DRE		
Team Fou	s	Period 1 1 2	2 4	2	1	2	3	4		A	в	A	в	A	в	A	в
		Period 3 1 2	1.1.1		1	1	1		-	11	1	41	41	81	81		121
Time-outs		Period 5	191-0		-	- 1	-	-		2	2	42	42	82	82	122	122
Periods	182	384		Extra						3	3	43	43	83	83	123	123
101-065						_		1		4	4	44	44	84	84	124	124
Licence N		Players		No m	1		ouls			5	5	45	45	85	85	125	125
	-	. myere	_	1	1	2	3	4 5		6	6	46	46	38	86	126	126
	-		-	+			-	+		7	7	47	47	87	87	127	127
_	-		-	+		-	+	+		8	8	48	48	88	88	128	128
	+		-	+		-	+	+		10	10	49	49	90	80	129	129
-	-		-	+			+	+		10	30	51	51	91	90	130	131
	-		-	+			+	+		12	12	52	52	92	62	132	
-				-			+	+		13	13	53	53	93	83		133
-				-			1	+		14	14	54	54	94	94	134	134
										15	15	55	55	95	95	135	
-	-						T			16	16	56	56	96	96	136	136
-				1			1	1		17	17	57	57	97	97	137	137
	-				1		-	-		18	18	58	58	98	98	138	138
	Coach:				_	-	-	-		19	19	59	59	99	99	139	139
	Coastr			_		_	1	1		20	20	60	60	100	100	140	140
Team E	s;									21	21	61	61	101	101	141	141
Team Fou		Period 1 1		2	1	2	a L	1		23	23	63	63	102	102	143	
eam rou		. enou . [.] .	12121	-	-	- 1	-1	1		24	24	64	64	104	104	144	144
		Period 3 7 3	1 4	4	1	z	2	4		25	25	65	65	105	105	145	145
Time-outs					-	-				26	26	66	66	105	105	146	146
Periods	182	384		Extra						27	27	67	67	107	107	147	147
		i inte		-	-	_		_		28	28	65	68	108	108	148	148
Licence N		Players		No	-		ouls			29	29	69	69	109		149	149
		. ingene	_	-	1	2	3	4 5		30	30	70	70	110	110	150	150
-	-			-	+		-	-	4	31	31	71	71	111		151	151
-	-		-	+	1		-	+		32	32	72	72	112	112	162	
	+		-	+	+	\vdash	+	+		33	33	73	73	113	113	153	153
-				-	+	+	+	-		34	35	75	75	115	115	155	155
	1		-	+	1	H	+	+	1	36	38	76	76	118		156	
11			-	-			+	+	1 1	37	37	77	11	117	317	157	157
	1		-	1	1		1	1		38	58	78	78	118	118	158	150
										39	39	79	79	119		150	
										40	40	80	80	120	1.100	150	1.000
				1			1	1		Period 1	A	8		Period 2		0	
	-		-			4	-	+		Period 3				Period 4	A		
-	Coach:			_		-	-	+		Periods		B		-			_
-	Canady .			-	-		-	-	Final Sco	re: Te	am A		-	Team E	-		-
									Name of				_				_
Captain in r	ase of Protest	10000															
	LIC. NO	NAME	-	s	IGN/	TUP	RE			1	IC. NO	-	NAME		3	SIGNATUR	Æ
Captain in Referee Umpire 1		NAME		s	IGN/	TUP	₹E		Scorer		IC. NO	-	NAME		3	SIGNATUR	Æ

Basketball England, EIS-Sheffield, Colendge Road, Sheffield, S9 5DA. Tel: 0114 284 1060 Fax: 0114 284 1061 www.basketballengland.co.uk

FIBA Scoresheet

	Sametail .		IN	EDINA				HEET		RATION			
Team A	mA						1		_				_
Competition	Date	Tir	ne				chiel	<u> </u>			_		
Game No.	Place	-			U	mpi	ire 1_	_	_	Umpir	e 2	_	_
Team A			_	1				RUN	NING	SCORE			-
Time-outs	Period ① 1 2 3	Team fo	uls	TAL		1	8	A	8	A	B	A	6
	Period (3) 1 2 3					1	1	41		81	81	121	121
		141 (4)	114 3	14	-	2	2	42		82	82 83	122	122
- Annotation of the local division of the lo	Extra periods	Ly by I	Fou	de .		3	4	44		83	84	123	123
*	Players	No. n.	1 2 3	4.5		5	5	45		85	85	125	125
-			++			6	Ð	46		\$8	86	125	126
-			++			7	7	47		87	()7 80	127	127
					H	8	9	48		88	88	128	128
					H	10	10	50		90	90	130	120
-		+ + +	-			13	11	51	51	91	.91	131	131
-			++	++-		12	12	52	52	92	92	132	132
			++		H	13	13	53	53 54	93	93	133	133
					H	14	15	55	55	95	95	135	134
-			1			16	15	56		96	96.	135	136
Coach			-			17	17	57	57	97	97	137	137
Assistant Coach			-		H	18	18	58	58	98	38	138	138
Team B					H	19	20	59		100		140	139
Time-outs		Team fo				21	21	61	61	101	101	141	141
	Period 1123					72	22	62	62	102	102	142	142
	Period 3 1 2 3	4 4	1 2 3	3 4	H	Z3 24	23	63	63	103	103	143	143
	Extra periods			2		24	24	65	65	104	104	144	144
liewige m.	Players	No.	Fou 1 2 3	4 5	H	26	26	68		106	105	146	145
- C-1			TT			27	27	67	67	107	107	147	147
					H	28	28	68 69		108	105	148	148
-		+++	++	++-	H	29	29	70		109	109	149	149
1			++		H	31	31	11	71	111	111	150	151
						32	32	72	72	112	112	152	152
-			-		H	33	33	73	73	113	113	153	153
-		+++	++	++1	H	34	34	74		114	114	154	154
					H	36	36	76		116	116	156	156
						37	37	17	77	117	117	157	157
			1			38	38	78	78	118	118	158	158
Coach Assistant Coach		_	-	+++	H	39 40	39	79			119	159	159 160
Scorer				to be	Scor	1.5.	Peri		A	1 1120	B		1.001
	_			-	5001	50	Peri		Â	-	B		
Assistant score				-				iod @	A		в		
			_		11.			iod @	A		В		
Timer	ator			-		E	xtra pi		A		В		
Timer Shot clock oper					-							-	-
Shot clock oper					Final	Sc	ore	1e	am A		feam B		
	Umpir	e 2	_	_				ing tea		-	icam B	_	

Which Scoresheet Will I Be Using?

All four formats of the scoresheet are used in Britain. The table below shows which format is used at different levels of the game.

Level of Game	Scoresheet(s) Used
FIBA International Games &	FIBA Scoresheet or
Tournaments	FIBA Digital Scoresheet (DSS)*
IWBF International Games &	IWBF Scoresheet
Tournaments	
British Basketball League (BBL)	BE Running Scoresheet
Women's British Basketball League (WBBL), Basketball England Senior National League (Men's Divisions 1-4 & Women's Divisions) & Basketball Wales Regional Leagues	BE Running Scoresheet or BE Traditional Scoresheet. Often if there is statistics provision at the game the BE Running Scoresheet is used, if this isn't the case then the BE Traditional Scoresheet is generally used. This is at the discretion of the Home Club.
Basketball England Junior National Leagues	BE Traditional Scoresheet. The BE Running Scoresheet can be used. This is rarely the case. This is, however, at the discretion of the Home Club.
British Wheelchair Basketball Senior National Leagues & Women's Leagues	BE Running Scoresheet or BE Traditional Scoresheet. This is at the discretion of the Home Club.
British Wheelchair Basketball Junior League	IWBF Scoresheet or BE Traditional Scoresheet
Local Leagues	BE Traditional Scoresheet. The BE Running Scoresheet can be used. This is rarely the case. This is, however, at the discretion of the local league organisers.
	used in all FIBA Europe international games and tournaments. This is
	ch produces an onscreen scoresheet which is then printed. This
	will not be discussed further in this manual however this software can pe.mangospring.com/sf/iytFKVEk4Gz1, and the accompanying User
Manual, supplied by FIBA, can be four	
https://fibaeurope.mangospring.com,	
In order to obtain a permanent licence or your National Governing Body.	e key for the FIBA Digital Scoresheet, contact your National Instructor

<mark>or your National Governing Body.</mark>

EXAMPLE SCORESHEET 1

Table Officials V Technical Delegates

This example introduces the basic processes of the Basketball England Traditional and Running Scoresheets. It includes recording baskets, free-throws, fouls and substitutions in addition to showing the general layouts and principles of the scoresheet.

	S	CORESHEET FORMAT	S	
Basketball England Traditional Scoresheet	Basketball England Running Scoresheet	FIBA Scoresheet	IWBF Scoresheet	FIBA Digital Scoresheet
		\mathbf{x}	\mathbf{X}	

	MATCH INFORMATIO	N					
Team A	Table Officials	Vest Colour: White					
Team B	Technical Delegates	Vest Colour: Black					
Competition	Officials' Cup 201 <mark>6</mark>						
Date	0 th September 2016						
Tip-off Time	12:00						
Game No.	01						
Venue	EIS, Sheffield						
Commissioner	Control, I.N. (GBR)						
<mark>Crew Chief</mark>	North, M. (FRA)						
Umpire 1	Midland, D. (GER)						
Umpire 2	South, G. (NED)						
Scorer	Precise, A.						
Assistant Scorer	Assist, D.						
<mark>Timer</mark>	Accurate, B.						
Shot Clock Op.	Control, C.						

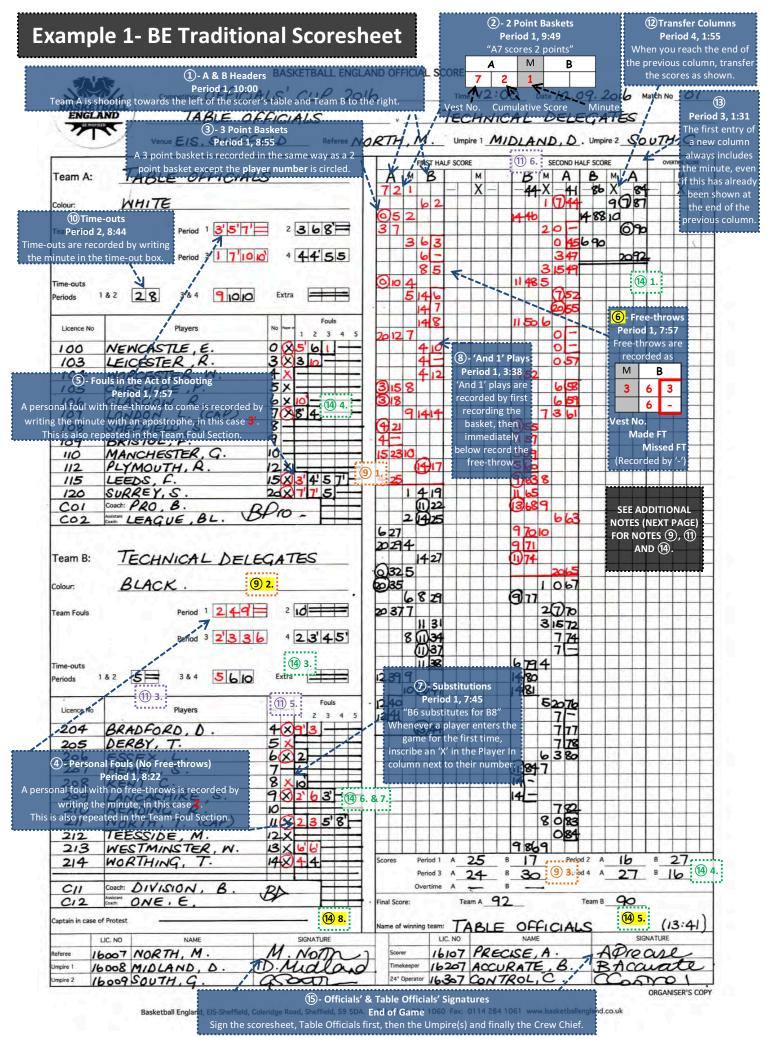
	TEAM LISTS						
Licence No.	Player's Name	No.	Licence No.	Player's Name	No.		
	TABLE OFFICIALS			TECHNICAL DELEGATES			
100	Newcastle, E.	0	204	Bradford, D.	4		
103	Leicester, R.	3	205	Derby, T.	5		
104	Worcester, W.	4	206	Essex, L.	6		
105	Cheshire, P.	5	207	Hemel, S.	7		
106	Glasgow, R.	6	208	Kent, C.	8		
107	London, L.	7	209	Lancashire, S.	9		
108	Sheffield, S.	8	210	Reading, R.	10		
109	Bristol, F.	9	211	North, T.	11		
110	Manchester, G.	10	212	Teesside, M.	12		
112	Plymouth, R.	12	213	Westminster, W.	13		
115	Leeds, F.	15	214	Worthing, T.	14		
120	Surrey, S.	20					
C01	Pro, B.	Coach	C11	Division, B.	Coach		
C02	League, BL.	A.Coach	C12	One, E.	A.Coach		

	PLAY-BY-PLAY GAME SCRIPT	
Game Time	Action	Note No.
<mark>-40:00</mark>	Both coaches present their team lists to the Scorer	
-10:00	The scorer receives the following information:	
	Captains: Team A- 7; Team B- 11	See General
	Starting 5: Team A- 0, 3, 7, 15, 20; Team B- 4, 6, 9, 11, 14	Principles
	Both coaches sign the scoresheet	
	Period 1	
10:00	The Teams line up for the tip-off in the directions Team A shooting towards the left of the scorer's	1
	table and Team B shooting to the right.	
	Game tips off, possession is controlled by Team A	
9:49	A7 scores 2 points	2
9:30	B6 scores 2 points	
8:55	A0 scores 3 points	3
8:22	A3 is fouled by B11	4
8:10	A3 scores 2 points	
7:57	B6 is fouled by A15 in the act of shooting a 2 point shot, the shot does not enter the basket	5
	B6 scores the 1 st free-throw	(5) (6)
	B6 misses the 2 nd free-throw	-
7:45	B6 leaves the game and is substituted by B8 (Current players on court B4, 8, 9, 11, 14)	7
7:09	B8 scores 2 points	
6:20	A0 is fouled by B14	
6:03	A0 scores 3 points	
5:55	B14 is fouled by A0 in the act of shooting a 3 point shot, the shot does not enter the basket	
	B14 scores all 3 free-throws	
5:04	A0 leaves the game and is substituted by A4 (Current players on court A3, 4, 7, 15, 20)	
3:53	A20 scores 2 points	
3:38	B4 is fouled by A20 in the act of shooting a 2 point shot, the basket is successful	8
	B4 misses the free-throw	*Traditional only*
3:06	B4 scores 2 points	
2:28	A3 scores 3 points	
2:14	A3 scores 3 points	
1:28	B14 scores 2 points	
1:00	A4 is fouled by B4 in the act of shooting a 3 point shot, the basket is successful	
	A4 misses the free-throw	
0:42	A15 scores 2 points	
0:20	B14 scores 3 points	
0:02	A4 scores 2 points	

Score: Team A- 25; Team B- 17 Period 2	9
A3, 6, 7, 15, 20 and B4, 8, 9, 11, 14 enter the court to begin Period 2	
Period 2 begins	
B4 scores 2 points	
B11 scores 3 points	
B14 scores 3 points	
Team A is granted a time-out	10
A6 scores 2 points	
B14 is fouled by A3	
A20 scores 2 points	
· · · · · · · · · · · · · · · · · · ·	
•	
A20 scores 2 points	
•	
•	
•	
•	
A12 scores both free throws	
B13 scores 3 points on the half time buzzer	
Period 2 Ends	
Score: Team A- 41; Team B- 44	
Half Time Interval	(1)
	*Traditional on
B11 is fouled by A0	
B14 scores 2 points	
A0 is fouled by B9 in the act of shooting a 2 point shot, the shot does not enter the basket	
A0 is fouled by B9 in the act of shooting a 2 point shot, the shot does not enter the basket A0 misses the 1 st free-throw	
A0 is fouled by B9 in the act of shooting a 2 point shot, the shot does not enter the basket A0 misses the 1 st free-throw A0 scores the 2 nd free throw	
A0 is fouled by B9 in the act of shooting a 2 point shot, the shot does not enter the basket A0 misses the 1 st free-throw A0 scores the 2 nd free throw A3 scores 2 points	
A0 is fouled by B9 in the act of shooting a 2 point shot, the shot does not enter the basket A0 misses the 1 st free-throw A0 scores the 2 nd free throw A3 scores 2 points A20 is fouled by B11	
A0 is fouled by B9 in the act of shooting a 2 point shot, the shot does not enter the basket A0 misses the 1 st free-throw A0 scores the 2 nd free throw A3 scores 2 points A20 is fouled by B11 A7 is fouled by B4	
A0 is fouled by B9 in the act of shooting a 2 point shot, the shot does not enter the basket A0 misses the 1 st free-throw A0 scores the 2 nd free throw A3 scores 2 points A20 is fouled by B11 A7 is fouled by B4 A15 scores 2 points	
A0 is fouled by B9 in the act of shooting a 2 point shot, the shot does not enter the basketA0 misses the 1st free-throwA0 scores the 2nd free throwA3 scores 2 pointsA20 is fouled by B11A7 is fouled by B4A15 scores 2 pointsB11 scores 2 points	
A0 is fouled by B9 in the act of shooting a 2 point shot, the shot does not enter the basketA0 misses the 1 st free-throwA0 scores the 2 nd free throwA3 scores 2 pointsA20 is fouled by B11A7 is fouled by B4A15 scores 2 pointsB11 scores 2 pointsA7 scores 3 points	
A0 is fouled by B9 in the act of shooting a 2 point shot, the shot does not enter the basketA0 misses the 1 st free-throwA0 scores the 2 nd free throwA3 scores 2 pointsA20 is fouled by B11A7 is fouled by B4A15 scores 2 pointsB11 scores 2 pointsA7 scores 3 pointsTeam B is granted a time-out	
A0 is fouled by B9 in the act of shooting a 2 point shot, the shot does not enter the basketA0 misses the 1 st free-throwA0 scores the 2 nd free throwA3 scores 2 pointsA20 is fouled by B11A7 is fouled by B4A15 scores 2 pointsB11 scores 2 pointsA7 scores 3 pointsA7 scores 3 pointsTeam B is granted a time-outThe following players enter the court after the time-out A0, 3, 5, 6 and 20 and	
A0 is fouled by B9 in the act of shooting a 2 point shot, the shot does not enter the basketA0 misses the 1 st free-throwA0 scores the 2 nd free throwA3 scores 2 pointsA20 is fouled by B11A7 is fouled by B4A15 scores 2 pointsB11 scores 2 pointsA7 scores 3 pointsTeam B is granted a time-outThe following players enter the court after the time-out A0, 3, 5, 6 and 20 andB4, 5, 9, 11 and 13	
A0 is fouled by B9 in the act of shooting a 2 point shot, the shot does not enter the basket A0 misses the 1 st free-throw A0 scores the 2 nd free throw A3 scores 2 points A20 is fouled by B11 A7 is fouled by B4 A15 scores 2 points B11 scores 2 points A7 scores 3 points Team B is granted a time-out The following players enter the court after the time-out A0, 3, 5, 6 and 20 and B4, 5, 9, 11 and 13 A20 scores 3 points	
A0 is fouled by B9 in the act of shooting a 2 point shot, the shot does not enter the basketA0 misses the 1 st free-throwA0 scores the 2 nd free throwA3 scores 2 pointsA20 is fouled by B11A7 is fouled by B4A15 scores 2 pointsB11 scores 2 pointsA7 scores 3 pointsTeam B is granted a time-outThe following players enter the court after the time-out A0, 3, 5, 6 and 20 andB4, 5, 9, 11 and 13A20 scores 3 pointsB11 scores 2 points	
A0 is fouled by B9 in the act of shooting a 2 point shot, the shot does not enter the basket A0 misses the 1 st free-throw A0 scores the 2 nd free throw A3 scores 2 points A20 is fouled by B11 A7 is fouled by B4 A15 scores 2 points B11 scores 2 points A7 scores 3 points Team B is granted a time-out The following players enter the court after the time-out A0, 3, 5, 6 and 20 and B4, 5, 9, 11 and 13 A20 scores 3 points	
	Team A is granted a time-outA6 scores 2 pointsB14 is fouled by A3A20 scores 2 pointsB14 scores 2 pointsA15 leaves the game and is substituted by A0 (Current players on court A0, 3, 6, 7, 20)A0 scores 3 pointsA20 scores 3 pointsA20 scores 3 pointsA20 scores 2 pointsB11 is fouled by A0A20 scores 2 pointsB11 is fouled by A0A20 scores 2 pointsB11 is fouled by A0A20 scores 3 pointsB11 scores 2 pointsB11 scores 2 pointsB11 scores 3 pointsB11 scores 3 pointsB11 scores 3 pointsB11 scores 4 pointsB11 scores 4 pointsB11 scores 5 pointsB11 scores 5 pointsB11 scores 6 pointsB11 scores 7 pointsB11 scores 8 pointsB11 scores 8 pointsB11 scores 9 pointsB11 scores 9 pointsB11 scores 8 pointsB11 scores 9 pointsB11 scores 9 pointsB11 scores 9 pointsB11 scores 9 pointsB12 scores 9 pointsB13 scores 9 pointsB13 scores 9 pointsB13 scores 9 pointsB13 scores 9 points 0 the half time buzzerPeriod 2 Ends

4:26	A0 scores 2 points	
4:09	B9 scores 2 points	
4:01	A6 is fouled by B13. A6 shoots 2 free-throws as a result of team fouls.	
4.01	A6 scores both free-throws	
3:49	A3 scores 2 points	
3:30	B11 scores 3 points	
3:22	B11 scores 2 points	
3:00	BIT scores 2 points B5 is fouled by A20 in the act of shooting a 2 point shot, the basket is successful	
5.00	B5 is routed by A20 in the act of shooting a 2 point shot, the basket is successful B5 scores the free-throw	
2:22	By scores 3 points	
2:09	B1 scores 2 points	
1:44	B13 scores 3 points Team A is granted a time-out	
1:22	A6 scores 2 points	
0:55	B13 is fouled by A3	
0:35	BIS is fouled by AS B9 is fouled by A6 in the act of shooting a 2 point shot (4 th team foul), the basket is successful	
0:44	By scores the free-throw	
0:12	B1 scores 3 points	
0:03	A20 scores 2 points	
0:00	Period 3 Ends Score: Team A- 65; Team B- 74	
	Score: Team A- 65; Team B- 74	
	Period 4	
	The starting 5s of both teams return to the court to begin Period 4	
10.00		
10:00	Period 4 Begins	
9:22	A0 scores 2 points	
9:02	B9 scores 3 points	
8:44	A15 is fouled by B6	
8:27	A7 scores 3 points	
7:57	A15 scores 2 points	
7:20	A7 is fouled by B9 in the act of shooting a 2 point shot, the basket is successful	
	A7 misses the free-throw	
6:51	B6 scores 2 points	
6:33	B6 is fouled by A7	
6:21	B14 is fouled by A15 in the act of shooting a 2 point shot, the shot does not enter the basket	
	B14 scores both free-throws	
6:09	A15 is fouled by B14	
5:55	A20 scores 2 points	
5:33	A7 is fouled by B11 in the act of shooting a 3 point shot, the shot does not enter the basket (4 th	
	Team Foul to Team B)	
	A7 misses the 1 st free-throw	
	A7 scores the 2 nd and 3 rd free-throws	
5:12	B4 is fouled by A20	
5:03	B11 is fouled by A15 (4 th Team Foul to Team A)	
4:22	A3 scores 2 points	
	Team B is granted a time-out	
3:55	B11 scores 3 points	
3:39	B14 is fouled by A15. B14 shoots 2 free-throws as a result of team fouls.	
	B14 misses both free-throws	
3:19	A7 scores 2 points	
2:21	A0 is fouled by B11. A0 shoots 2 free-throws as a result of team fouls.	
	A0 scores both free-throws	
1:55	B9 scores 2 points	(12)
1.21	A7 scores 2 points	*Traditional on
1:31	A7 scores 3 points	13 *Traditional on
	B14 scores 2 points	
0:55		1
0:55	Team A is granted a time-out	

	Team B is granted a time-out	
0:11	B6 scores 2 points	
	Team A is granted a time-out	
0:01	A20 scores 2 points	
0:00	Game Ends	14)
	Score: Team A- 92; Team B- 90	
	Time: 13:41	
	Post-Game	
+2:00	The Table Officials sign the scoresheet	
+2:30	The Umpires sign the scoresheet	(15)
+3:00	The Crew Chief signs the scoresheet officially ending the officials' involvement in the game	



1	2
т	2

Procedures During Intervals and End of Game - Traditional Scoresheet

Pregame

- 1. Using DARK ink, complete the header, team lists and officials' and table officials' details in the footer of the scoresheet
- Using DARK ink, at the first opportunity after the game has started, rule through any unused player and coach spaces as described in General Principles.

End of Period 1 and 3

Note (9)

- 1. Using **RED** ink, draw a **single** heavy line under the last entry
- 2. Using **RED** ink, draw an '=' in any unused team foul boxes
- 3. Using **DARK** ink, write the number of points scored in that period by each team in the footer.
- Note: It is no longer required to draw around player and coach fouls at the end of periods 1 and 3.

End of Period 2

Note (11)

- 1. Using **DARK** ink, draw a **single** heavy line under the last entry
- 2. Using **DARK** ink, draw an '=' in any unused team foul boxes
- 3. Using **DARK** ink, draw an '=' in any unused time-out boxes
- 4. Using DARK ink, write the number of points scored in that period by each team in the footer.
- 5. Using **DARK** ink, draw a thick line between player and coach foul spaces that have been used and those that have not. This line should continue to the last player entry, for example:

Licence No.	Players	-			,	1.0	- Alice		
Licence No	Pulyers			11	2	1	-4	4	
334	SHITH, A.	4	(\mathbf{x})	٠					
18.0	JONES, #	4	×	3					
\$17	WILLIAMS, C.	7	(\mathbf{x})	1	7	11			
33.4	BADWN, D.								
3.25	TAYLOR, E.	30							
12.0	DAVOES, P.	43	(×	67	3				
155	WILSON, G.	5.2	x		-				
247	EVANS, H. (CAR)	1.5	×	2					
5.8.9	THOMAS, L	14	ж						
		_							
								Г	
								5	
443	Coach: GOLD, V. V. V.		_	_		7			
_		<u> </u>	_	-	_	-			

6. Using **DARK** ink, reverse the A and B headings for each team. In this example, Team B now occupies the left two columns and Team A the right two columns as shown on the scoresheet.

End of Game

Notes (14) and (15)

- 1. Using **DARK** ink, draw a **double** heavy line under the last entry
- 2. Using DARK ink, draw an '=' in any unused team foul boxes in Period 4/ extra periods
- 3. Using DARK ink, draw an '=' in any unused time-out boxes from the second half, including extra periods
- 4. Using **DARK** ink, write the number of points scored in that period by each team in the footer. Dash ('-') the overtime score if no overtime is played. Complete the final scores. Write the name of the Winning Team.
- Using DARK ink, record in brackets after the name of the winning team, the time (to the nearest minute) in which the game ended
- 6. Using **DARK** ink, draw a thick line between player and coach foul spaces that have been used and those that have not. This line should continue to the last player entry.
- 7. Using DARK ink, rule through any unused player and coach foul boxes and any unused 'Player In' spaces

Licence No.	Players	160		17	1	foul			
Disarde red	Fisyers	~		1	2	3	4	5	
334	SMITH, A.	4	\odot	•	6	3	x	-	
135	-KONVES, 8	6	×	3	10		-	-	
722	WILLIAMS, C.	7	\otimes	4	7	1	62	-	
334	BROWN, D.		-	3	F	F	F	F.	
\$25	TAYLOR, E	10	-		-			-	
125	DAVRES, F.	3.5	\odot	**	3	zľ	æ		
135	WILSON, G.	12	×	F	-		-	-	
347	EVANS, H. (CAP)	\$5	х	ż		4	15	4	di:
3.84	THOMAS, L	14	×	F	-				
		-							
									Sco
									12
642	Coach: GOLD, V. V.P					Ť	22		·
_			_	_	_				Fine
_					-			-	
	Using DARK inl	1 1	٠.	a	14		Э		ind

Using **DARK** ink, draw a line in the Captain's Signature Under Protest box if this is not used.

9. Using DARK ink, table officials sign the scoresheet (Scorer last), followed by the umpires and finally the Crew Chief.

Exan	nple 1	- BE Ru	nning	Scor	eshe	et									Ŭ	Peri	od 1	, 9:4	kets 9 ints"			
		(1)- A 8	B Headers						TE.						~	A		<u> </u>	B			
. TY	S	Period	l 1, 10:00	ENGLA					SHE	ET	- RL	JNN	IING	SS		1		1				
n A always o	ccupies the lef	t two columns a	nd Team B the oting.	e right, reg	ardless of	the dire	ctior	n of	00		ch (P	or)	10	0	7		2	2		6) show	n. Ins
ENGLA	ND			0 4 4	-				TE	tł	he pla	ayer	nun	nbei	r in t	he b	lank	spac	ce ad	ljacer	nt to t	the sco
7	c / -	TABL	E OLLI 3.	3 Point Ba						H			6	0			<u>P</u> A	10	5			
	Ver	ue EIS, SH						Μ.	U	Impi	re 1	MI	DL	AN	D,		- Hereit			US UT	TH,	G.
Team Ar		and the second sec	oint basket is r t basket excep				-	H	X		A	suc	cessi	ful f	ree t				7:57 rded		scrib	ing a h
Team A:	ime-outs BLE	S OFFIC				1		1	Λ		R										showr	
Team FBerio		Period 1			X =			V:	È		Δ	NC						<u> </u>			SF Sco corde	reshee d.
	ecorded by wr the time-out b		A.A.A.			$ \rangle$	-	-4		-	-			6		81	-	_		121		-
		Period 8			XM		7	1	2	6	12	42	42	12	7	82	82	14		121		-
Time-outs Periods 1	82 28	38,4 9	1010 E	xtra 듣			1	3		6		43	43		Ó		83	1.2		123	123	
chicad							V	4	4		D.	44	Ø	B	0		×	\odot		124	124	
Licence No		Players	No	Player	Fouls		0	8	8	8	0	45	45	_	-	85	85	-			125	_
	NEWCAS	1	0		3 4 5		3	6	•	14	3	46	48	14	6	86	87	9	\vdash		126	-
100	LEICEST		3	QPP			3	8		14	-	48	48	11	P	88	80	4			128	
104	WORCER	TER W.	4	X				9	9		15	48	49		0	89	89			129	129	
105 5	CHENRUL	Act of Shooting 1.7:57	5	X			0	10	10	4			58	II.	0	8	Ø	6			130	_
personal for	CIASCOL	rows to come is	recorded by	XP			2	11	11	4	6	51	51	a,	2	911	91 92		14) :	1 & 2	2	1
riting a P wi	th the number	of free-throws	to come as a		14 7.8	8.	40	13	13	T	-	-+	53	-		93	93			133	133	
109	subscript. In	-	9		-]		14	14	14	-	-	54		1	94	94			¹ SEE	ADD	ITION
110	MANCHE	eam fouls by cro available space	10		-	9 1&2	3	15	15		e		56			95	95	1.2.			ES (NE	
112	PLYMOU	TH, R.	12	X	P P2	102		16	16	D	-	-	56		+	96 97	96	-		FOR	NOTE AND	
115	LEEDS, I	-	15	×P2P2	0		(2)	18	18	æ	~ /	+	58	"		98	98	-		138	138	
COI	Coach: PRC	D. B.	00					19	18	4	6		58	5	1	99	99			139	139	
C02	Assistant LEA	GUE, BL	. BH	e .			-	20	20		-	60	-	5	+	100	100	1.11			140	_
feam B:	TECH	NICAL D	ELEGA	TES .		2.0	Ð	22	21		<u> </u>		61 62	-	+	101	101	-			141	-
eam Fouls		Period 1				9) 1&2.	15	28	23	D	-	-	65	9	1	103	103				143	
can'i ouis		T		<i>s</i>) <i>s</i> .		102.		24	24		-	64	64		1	104	104			144	144	
		Period 3	\times		XX	1	4	Ø	20	14			65	11	-		105				145	-
ime-outs	(1) 4.							26	26	-	~	66	66	-	-	100	195.	7.		146 147	146	-11
eriods 1	& 2 5 5	384 5	610 E	14 4. 🗖			6	7)-	Subs	titut	tions	68	200	13)		108	See		r	148		
		Discourse	6	1) 6. F	ouls		20	Pe				69	69	9		109	109			149	149	
Licence No	1	Players	24	1 2	3 4 5			86 sul never					78	9			110	$\left \right $		150		47
	BRADFO		4	Ø P, P				ime fo					72	9	-	111		+		151 152	151	
205	DERBY,	7.	6	QP-		-		be ar	33			13	10			113		+		153	-	
		(No Free-throw	s) 7			0	olun	nn ne	xt to	the	ir nui	mbe	A	\bigcirc		14	114		1	154		
208 A nersonal f	Period 1 oul with no fre	. , 8:22 ee-throws is reco	orded by				20		35	-	-	-	75			-+-	115	-11		155	155	-
209	writing	HIRE	7	QP2P	P.		2	36	36		-		76	อ		116	-	+			156	-
	ntered in the te	am fouls by cro	ssing ('X') 11	2 P P	P3P2	1	20	38	-	*	7		78	עב		118		1		158	-	
	ough the next a	available space.	12	×			12	38	*39		1	79	V	6		119	119		2	159	100	
213	WESTMI	NSTER, V		XP2P2		-	12	(9) 4	1	1	3	~		14	_	120	120	_		-	160	-
214	WORTHI	NG, 7.	14	8 P P		Scores	Per	iod 3	A	25		B	17	-		od 2	A	10			27	
CII	Coach: DIV	ISION, E	3 0			Ext		riods		24		в	30	-				-	-) 5.
012	Assistant Coash: ONE	, Ε.	s. B	-		Final So	-				4	72	23		Tea	m B		4	90	4 D		
aptain in cas					14 9.					4	-				~			_				
	104440 in	NAME		SIGNATU	in mark	Name o	fwin	-	eam: C. NC		A	BL	NAN		+1	CI	46		IGNA	(13	1:41	Ц.
and the second sec	NOR	TH M	M	SIGNATU		Scorer			10	-	PP	FC	100		A .		1				N) 6.
				·Midd		Timekeep	ber								,B		R				ite	
	0008 MID	LAND. D		· Maria	LAND			10	120										-	-		

Basketball England, EIS

eld, Coleridge Road, Sheffield, S9 5DA. Tel End of Game⁵⁰ Fax: 0114 284 1061 www.baskett Sign the scoresheet, Table Officials first, then the Umpire(s) and finally the <mark>Crew Chief</mark>

Procedures During Intervals and End of Game - Running Scoresheet

Pregame

- 1. Using DARK ink, complete the header, team lists and officials' and table officials' details in the footer of the scoresheet
- Using DARK ink, at the first opportunity after the game has started, rule through any unused player and coach spaces as described in General Principles.

End of Period 1 and 3

Note (9)

- 1. Using **RED** ink, draw a **single** heavy line under the last entry for each team
- 2. Using **RED** ink, circle the score for each team
- 3. Using **RED** ink, draw an '=' in any unused team foul boxes
- 4. Using DARK ink, write the number of points scored in that period by each team in the footer.
- Note: It is no longer required to draw around player and coach fouls at the end of periods 1 and 3.

End of Period 2

Note (11)

- 1. Using DARK ink, draw a single heavy line under the last entry for each team
- 2. Using **DARK** ink, circle the score for each team
- 3. Using **DARK** ink, draw an '=' in any unused team foul boxes
- 4. Using **DARK** ink, draw an '=' in any unused time-out boxes
- 5. Using **DARK** ink, write the number of points scored in that period by each team in the footer.
- 6. Using **DARK** ink, draw a thick line between player and coach foul spaces that have been used and those that have not. This line should continue to the last player entry, for example:

Licence No	Players	10	-	,	2	faul	١.	i
334	SMITH, A.		\odot	P.;	P	Г		
5.55	JONES, B	6	×	Ρ,				
\$3.7	WILLIAMS, C.	7	(\circ)	Th.	P	₽,		Г
334	BROWN, D.		m					Г
3,2,8	TAYLOR, E	1-0						
141	DAVIES, F.	11	\odot	ц,	Ρ	1		Г
\$53	WILSON, G.	1.1	×					
3.47	EVANS, H. (CAP)	1.5	×	-		-		-
5.51	THOMAS. J.	24	х					
			-		-	F		
	And Chill II.					Ē		5
443	create scrip. v. Vgral					4	ľ	

End of Game Notes (14) and (15)

- 1. Using DARK ink, draw a double heavy line under the last entry for each team
- 2. Using **DARK** ink, circle the score for each team
- 3. Using **DARK** ink, draw an '=' in any unused team foul boxes
- 4. Using **DARK** ink, draw an '=' in any unused time-out boxes, including extra periods
- 5. Using **DARK** ink, write the number of points scored in that period by each team in the footer. Dash ('-') the overtime score if no overtime is played. Complete the final scores. Write the name of the Winning Team.
- Using DARK ink, record in brackets after the name of the winning team, the time (to the nearest minute) in which the game ended
- 7. Using **DARK** ink, draw a thick line between player and coach foul spaces that have been used and those that have not. This line should continue to the last player entry.
- 8. Using DARK ink, rule through any unused player and coach foul boxes and any unused 'Player In' spaces

Licence No.	Players	-				Foul			1
Financia Mo	Players	140		1	2	3	. 4	6	
35.6	SMUTTH, A.	+	C	1	P	P	P		
155	JONES, B	6	×	P_{1}	ç				
557	WELLIAMS, C.	7	\mathbf{c}	τ_i	P.	P.	D,		
154	BROWN, D.		F	F	F	Ē	F	E.	1
3.85	TAYLOR, E.	30		-	-	-	-	-	
125	DAVIES, P.	33	8	U,	P	T ₁	GD		
2.83	WESON, C.	12	×	F	-	-	-		
347	EVANS, H. (CAP)	1.5	ж	P	Pi.	P.	U.	μ,	4
234	THOMAS, J.	54	ж		-				
		-							
									50
843	Coast GOLD, V. STR 4		-	-		e.	8.		1

- 9. Using **DARK** ink, draw a line in the Captain's Signature Under Protest box if this is not used.
- 10. Using DARK ink, table officials sign the scoresheet (Scorer last), followed by the umpires and finally the Crew Chief.
- 11. Draw a diagonal line from under the last entry fro each team to the bottom of the current column occupied by each team.

EXAMPLE SCORESHEET 2A, B, C and D

Commissioners V Statisticians

The 4 versions of this scoresheet explore 3 different situations regarding a tied score at the end of Period 4. Example 2A is tied at the end of Period 4 and requires 1 period of overtime.

Example 2B is tied at the end of Period 4 and at the end of the first period of overtime and therefore requires a second overtime period.

Example 2C is tied at the end of Period 4, at the end of the first and second periods of overtime and therefore requires a third overtime period. This example also shows the process for a game which uses all available space on the BE Traditional Scoresheet and requires the scorer to go back into a previous column.

Example 2D is the first-leg of a two-legged (aggregate score) match, as a result no Overtime is played. Player Technical Fouls are also introduced in these examples.

	S	CORESHEET FORMAT	S	
Basketball England Traditional	Basketball England Running	FIBA Scoresheet	IWBF Scoresheet	FIBA Digital
Scoresheet	Scoresheet			Scoresheet
			\mathbf{X}	

	MATCH INFORMATIO	N
Team A	Commissioners	Vest Colour: White
Team B	Statisticians	Vest Colour: Blue
Competition	Officials' Cup 201 <mark>6</mark>	
Date	10 th September 2016	
Tip-off Time	14:15	
Game No.	02	
Venue	EIS, Sheffield	
Commissioner	Control, I.N. (GBR)	
Crew Chief	Europe, W. (GRE)	
Umpire 1	Africa, X. (RSA)	
Umpire 2	Asia, Y. (CHN)	
Scorer	North, M.	
Assistant Scorer	East, S.	
Timer	South, B.	
Shot Clock Op.	West, J.	

		TEAN	<u> I LISTS</u>		
Licence No.	Player's Name	No.	Licence No.	Player's Name	No.
	COMMISSIONERS			STATISTICIANS	
304	China, A.	4	862	France, L.	3
319	India, B.	5	844	Italy, M.	4
306	Indonesia, C.	6	806	Spain, N.	5
323	Brazil, D.	7	811	Kenya, O.	6
309	Nigeria, E.	8	822	Argentina, P.	7
336	Russia, F.	9	877	Poland, Q.	8
374	Japan, G.	10	833	Canada, R.	9
366	Mexico, H.	11	832	Peru, S	11
381	Germany, I.	12	839	Malaysia, T.	14
344	Turkey, J.	15			
942	Australia, K.	Coach	933	Holland, U.	Coach
			977	Greece, V.	A.Coach

	PLAY-BY-PLAY GAME SCRIPT	
Game Time	Action	Note No.
<mark>-40:00</mark>	Both coaches present their team lists to the Scorer	
-10:00	The scorer receives the following information:	
	Captains: Team A- 4; Team B- 9	
	Starting 5: Team A- 4, 7, 9, 12, 15; Team B- 3, 6, 8, 9, 14	
	Both coaches sign the scoresheet	
	Period 1	
10:00	The Teams line up for the tip-off in the directions Team B shooting towards the left of the scorer's	
	table and Team A shooting to the right.	
	Game tips off, possession is controlled by Team A	
9:20	A7 scores 2 points	
9:02	B3 scores 2 points	
8:30	A9 scores 3 points	
7:59	B6 scores 2 points	
7:50	A4 leaves the game and is substituted by A11 (Current players on court A7, 9, 11, 12, 15)	
7:31	A11 scores 2 points	
7:03	B6 scores 2 points	
6:39	A12 scores 2 points	
5:22	B6 is fouled by A9	
	B6 leaves the game and is substituted by B4 (Current players on court B3, 4, 8, 9, 14)	
5:09	B4 scores 2 points	
4:44	A7 is fouled by B3 in the act of shooting a 2 point shot, the shot does not enter the basket	
	A7 scores the 1 st free-throw	
	A7 misses the 2 nd free-throw	
4:22	B9 scores 3 points	
4:18	B3 leaves the game and is substituted by B11 (Current players on court B4, 8, 9, 11, 14)	
4:13	B8 is fouled by A15 in the act of shooting a 2 point shot, the shot does not enter the basket	
	B8 scores both free-throws	
	A7 and A9 are substituted for A5 and A10 (Current players on court A5, 10, 11, 12, 15)	
3:50	A10 scores 2 points	
3:39	B9 scores 3 points	
2:57	B11 scores 2 points	
2:39	B11 scores 2 points	
	Team A is granted a time-out	
1:40	A15 leaves the game and is substituted by A7 (Current players on court A5, 7, 10, 11, 12)	

1:30	A5 scores 2 points	
1:02	A5 scores 3 points	
0:28	B9 is fouled by A7 in the act of shooting a 2 point shot, the shot does not enter the basket	
	B9 misses the 1 st free-throw	
	B9 scores the 2 nd free-throw	
0:00	Period 1 Ends	
	Score: Team A- 17; Team B- 21 Period 2	
10.00	A4, 6, 7, 10, 11 and B6, 7, 10, 11, 15 enter the court to begin Period 2	
10:00	Period 2 begins	
9:19	A4 scores 2 points	
8:44	B6 scores 2 points	
8:13	A7 scores 3 points	
7:42	B6 scores 3 points	
7:27	A10 is fouled by B6 in the act of shooting a 2 point shot, the shot does not enter the basket	
	A10 scores both free-throws	
	B6 leaves the game and is substituted by B4 and A6 leaves the game and is substituted by A9	
6:55	(Current players on court A4, 7, 9, 10, 11 and B4, 7, 10, 11, 15) B4 is fouled by A9 in the act of shooting a 2 point shot, the shot does not enter the basket	
0.55	B4 is fouled by A9 in the act of shooting a 2 point shot, the shot does not enter the basket B4 misses both free-throws	
6:24	A4 scores 2 points	
5:45	A4 scores 2 points A7 leaves the game and is substituted by A15 and B10 leaves the game and is substituted by B9	
5.45	(Current players on court A4, 9, 10, 11, 15 and B4, 7, 9, 11, 15)	
4:55	B11 scores 2 points	
4:55	A11 is fouled by B9 in the act of shooting a 2 point shot, the shot does not enter the basket	
4.40	All is fouled by B9 in the act of shooting a 2 point shot, the shot does not enter the basket All scores both free-throws	
4:11	B11 is fouled by A15	
3:30	BT is fouled by ATS B7 scores 3 points	
3:00	A10 scores 2 points	
2:51	B9 scores 2 points	
2:51	A15 scores 2 points	
2:25	B11 leaves the game and is substituted by B6 (Current players on court B4, 6, 7, 9, 15)	
1:31	A11 is fouled by B6	
1:18	B9 scores 3 points	
1:18	A11 scores 3 points	
0:00	Period 2 Ends	
0.00	Score: Team A- 35; Team B- 36	
	Half Time Interval	
	Period 3	
	A4, 5, 7, 9, 11 and B3, 6, 8, 9, 14 enter the court to begin the second half	
10:00	Period 3 begins	
9:20	A4 scores 2 points	
	A11 scores 2 points	
9:02		
9:02 8:30		
8:30	B3 score 3 points	
8:30	B3 score 3 points B8 is fouled by A5 in the act of shooting a 2 point shot, the shot does not enter the basket	
8:30	B3 score 3 pointsB8 is fouled by A5 in the act of shooting a 2 point shot, the shot does not enter the basketB8 scores both free-throws	
8:30	B3 score 3 pointsB8 is fouled by A5 in the act of shooting a 2 point shot, the shot does not enter the basketB8 scores both free-throwsA5 leaves the game and is substituted by A6 and B9 leaves the game and is substituted by B4	
8:30 8:17	B3 score 3 pointsB8 is fouled by A5 in the act of shooting a 2 point shot, the shot does not enter the basketB8 scores both free-throwsA5 leaves the game and is substituted by A6 and B9 leaves the game and is substituted by B4(Current players on court A4, 6, 7, 9, 11 and B3, 4, 6, 8, 14)	
8:30	B3 score 3 pointsB8 is fouled by A5 in the act of shooting a 2 point shot, the shot does not enter the basketB8 scores both free-throwsA5 leaves the game and is substituted by A6 and B9 leaves the game and is substituted by B4	
8:30 8:17	B3 score 3 pointsB8 is fouled by A5 in the act of shooting a 2 point shot, the shot does not enter the basketB8 scores both free-throwsA5 leaves the game and is substituted by A6 and B9 leaves the game and is substituted by B4(Current players on court A4, 6, 7, 9, 11 and B3, 4, 6, 8, 14)A6 is fouled by B4 in the act of shooting a 2 point shot, the basket is successfulA6 scores the free-throw	
8:30 8:17 7:40 6:20	B3 score 3 pointsB8 is fouled by A5 in the act of shooting a 2 point shot, the shot does not enter the basketB8 scores both free-throwsA5 leaves the game and is substituted by A6 and B9 leaves the game and is substituted by B4(Current players on court A4, 6, 7, 9, 11 and B3, 4, 6, 8, 14)A6 is fouled by B4 in the act of shooting a 2 point shot, the basket is successfulA6 scores the free-throwB14 is fouled by A4	
8:30 8:17 7:40	B3 score 3 points B8 is fouled by A5 in the act of shooting a 2 point shot, the shot does not enter the basket B8 scores both free-throws A5 leaves the game and is substituted by A6 and B9 leaves the game and is substituted by B4 (Current players on court A4, 6, 7, 9, 11 and B3, 4, 6, 8, 14) A6 is fouled by B4 in the act of shooting a 2 point shot, the basket is successful A6 scores the free-throw B14 is fouled by A4 A9 is fouled by B4	
8:30 8:17 7:40 6:20 5:51	B3 score 3 pointsB8 is fouled by A5 in the act of shooting a 2 point shot, the shot does not enter the basketB8 scores both free-throwsA5 leaves the game and is substituted by A6 and B9 leaves the game and is substituted by B4(Current players on court A4, 6, 7, 9, 11 and B3, 4, 6, 8, 14)A6 is fouled by B4 in the act of shooting a 2 point shot, the basket is successfulA6 scores the free-throwB14 is fouled by A4A9 is fouled by B4B4 leaves the game and is substituted by B9 (Current players on court B3, 6, 8, 9, 14)	
8:30 8:17 7:40 6:20 5:51 5:25	B3 score 3 pointsB8 is fouled by A5 in the act of shooting a 2 point shot, the shot does not enter the basketB8 scores both free-throwsA5 leaves the game and is substituted by A6 and B9 leaves the game and is substituted by B4(Current players on court A4, 6, 7, 9, 11 and B3, 4, 6, 8, 14)A6 is fouled by B4 in the act of shooting a 2 point shot, the basket is successfulA6 scores the free-throwB14 is fouled by A4A9 is fouled by B4B4 leaves the game and is substituted by B9 (Current players on court B3, 6, 8, 9, 14)B6 scores 2 points	
8:30 8:17 7:40 6:20 5:51 5:25 5:09	B3 score 3 pointsB8 is fouled by A5 in the act of shooting a 2 point shot, the shot does not enter the basketB8 scores both free-throwsA5 leaves the game and is substituted by A6 and B9 leaves the game and is substituted by B4(Current players on court A4, 6, 7, 9, 11 and B3, 4, 6, 8, 14)A6 is fouled by B4 in the act of shooting a 2 point shot, the basket is successfulA6 scores the free-throwB14 is fouled by A4A9 is fouled by B4B4 leaves the game and is substituted by B9 (Current players on court B3, 6, 8, 9, 14)B6 scores 2 pointsA7 scores 3 points	
8:30 8:17 7:40 6:20 5:51 5:25 5:09 4:46	B3 score 3 pointsB8 is fouled by A5 in the act of shooting a 2 point shot, the shot does not enter the basketB8 scores both free-throwsA5 leaves the game and is substituted by A6 and B9 leaves the game and is substituted by B4(Current players on court A4, 6, 7, 9, 11 and B3, 4, 6, 8, 14)A6 is fouled by B4 in the act of shooting a 2 point shot, the basket is successfulA6 scores the free-throwB14 is fouled by A4A9 is fouled by B4B4 leaves the game and is substituted by B9 (Current players on court B3, 6, 8, 9, 14)B6 scores 2 pointsA7 scores 3 pointsB6 score 2 points	
8:30 8:17 7:40 6:20 5:51 5:25	B3 score 3 pointsB8 is fouled by A5 in the act of shooting a 2 point shot, the shot does not enter the basketB8 scores both free-throwsA5 leaves the game and is substituted by A6 and B9 leaves the game and is substituted by B4(Current players on court A4, 6, 7, 9, 11 and B3, 4, 6, 8, 14)A6 is fouled by B4 in the act of shooting a 2 point shot, the basket is successfulA6 scores the free-throwB14 is fouled by A4A9 is fouled by B4B4 leaves the game and is substituted by B9 (Current players on court B3, 6, 8, 9, 14)B6 scores 2 pointsA7 scores 3 points	

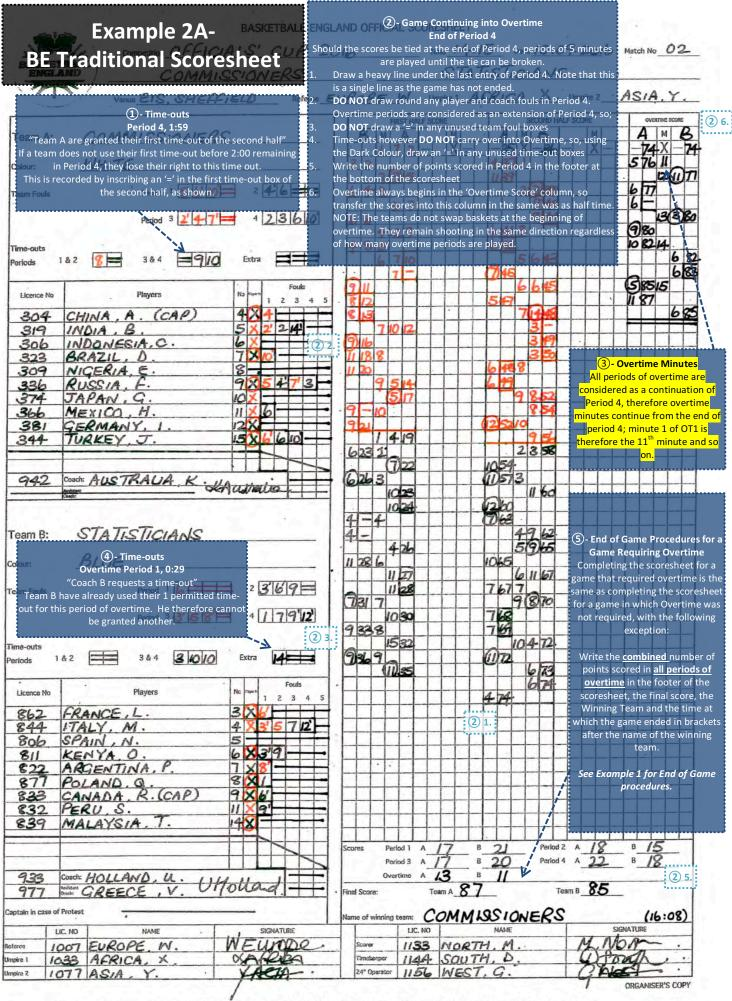
3:50	B14 scores 3 points	
3:16	B3 is fouled by A9 in the act of shooting a 3 point shot, the shot does not enter the basket	
0.20	B3 misses the 1 st free-throw	
	B3 scores the 2 nd free-throw	
	B3 scores the 3 rd free-throw	
	B3 leaves the game and is substituted by B7 (Current players on court B6, 7, 8, 9, 14)	
2:58	A6 is fouled by B7 in the act of shooting a 2 point shot, the shot does not enter the basket	
2.50	A6 scores both free-throws	
	A5 leaves the game and is substituted by A12 (Current players on court A6, 7, 8, 9, 12)	
1:47	B8 scores 2 points	
1:39	B8 scores 2 points	
0:51		
	A12 scores 3 points	
0:28	B9 scores 2 points	
0:00	Period 3 Ends	
	Score: Team A- 52; Team B- 56	
	Period 4	
	No substitutions are made during the interval between Periods 3 and 4	
10:00	Period 4 begins	
9:27	A6 is fouled by B8	
	A6, A7 and A8 leave the game and are substituted by A5, A10 and 11 and B7 leaves the game and is	
	substituted by B3 (Current players on court A5, 9, 10, 11, 12 and B3, 6, 8, 9, 14)	
8:42	B3 scores 2 points	
8:31	B14 is fouled by A5	
	B8 leaves the game and is substituted by B11 (Current players on court B3, 6, 9, 11, 14)	
8:10	A10 scores 2 points	
7:53	A11 scores 3 points	
7:44	B11 scores 2 points	
7:30	B6 is fouled by A9	
	A9 leaves the game and is substituted by A7 (Current players on court A5, 7, 10, 11, 12)	
7:22	A12 scores 3 points	
7:01	A7 scores 3 points	
7.01	Team B is granted a time-out	
	B3 leaves the game and is substituted by B8 (Current players on court B6, 8, 9, 11, 14)	
6:20	B9 scores 2 points	
5:53	B9 scores 3 points	
5:22	A10 scores 2 points	
4:36	B11 scores 2 points	
4:11	B9 is fouled by A11	
	B9 leaves the game and is substituted by B4 (Current players on court B4, 6, 8, 11, 14)	
3:42	A7 scores 2 points	
3:27	A10 is fouled by B4	
1:59	B8 scores 3 points	~
	Team A are granted their first time-out of the second half	1
1:35	A7 is fouled by B11 in the act of shooting a 2 point shot, the shot does not enter the basket	
	A7 scores both free-throws	
0:46	B4 scores 2 points	
0:23	A11 scores 3 points	
	Team B is granted a time-out	
	A12 leaves the game and is substituted by A15 (Current players on court A5, 7, 10, 11, 15)	
0:03	B6 is fouled by A15 in the act of shooting a 2 point shot, the shot does not enter the basket (4 th	
	Team Foul to Team A)	
	Team B is granted a time-out	
	B6 scores both free-throws	
	Team A is granted their second time-out of the second half and A5 leaves the game and is	
	substituted by A4 (Current players on court A4, 7, 10, 11, 15)	

	Example 2A, B & C The game continues into Overtim	e	-	aggregate played			
			0:00	Game Ends Score: Team A- 74; Team B- 74 <mark>Time: 15:40</mark>	9		
			Post-game				
0:00	End of Period 4 Score: Team A- 74; Team B- 74	2	+2:00	The Table Officials sign the scoresheet			
			+2:30	The Umpires sign the scoresheet			
			+3:00	The <mark>Crew Chief</mark> signs the			
				scoresheet officially ending the			
				officials' involvement in the game			

		Overtime			
5:00	A5, 6, 9, 10, 11 and B3, 4, 6, 11, 14 Overtime Period 1 Begins	enter the court	t to begin Ove	rume	
4:20	A5 scores 2 points				(3)
3:38	B11 scores 3 points				
3:12	A6 is fouled by B4 in the act of shoc	oting a 2 point s	shot, the ball o	loes not enter the basket (4 th team	
	foul)	0	·	· ·	
	A6 scores the 1 st free-throw				
	A6 misses the 2 nd free throw				
2:25	B3 scores 3 points				
2:03	A9 scores 3 points				
1:48	A10 scores 2 points				
1:27	B6 is fouled by A5 in the act of shoc	oting a 2 point s	shot, the bask	et is successful	
	B6 scores the free-throw				
1:10	Team B is granted a time-out				
0:44	A5 scores 3 points				
0:29	A11 scores 2 points				
0.00	Coach B requests a time-out				4
0:22	B6 scores 2 points			de a de ser a la secta de secta de secta de la secta	
0:00	B6 releases a shot on the buzzer, th time. The Crew Chief refer to the Ir				
	Example 2B & C			Example 2A	
			0:00	The Instant Replay System shows	
				that the basket was released	
				after the buzzer to end the	
	The Instant Deploy System shows			period. The Crew Chief rules that	0
	The Instant Replay System shows that the basket was released			the basked does not count.	5
	before the buzzer to end the				
	period. The Crew Chief grants			Game Ends	
0:00	the basket.	(6)		Score: Team A- 87; Team B- 85 Time: 16:08	
		0		Post-game	
	End of Overtime Period 1		+2:00	The Table Officials sign the	
	Score: Team A- 87; Team B- 87		12.00	scoresheet	
			+2:30	The Umpires sign the scoresheet	
			+3:00	The Crew Chief signs the	
				scoresheet officially ending the	
				officials' involvement in the game	

		Overtime	Period 2								
	A5, 7, 9, 10, 11 and B3, 4, 6, 11, 14 e	enter the court	to begin Over	time Period 2							
5:00	Overtime Period 2 Begins										
4:31	A7 scores 2 points										
4:19	B6 scores 3 points										
4:00	A11 scores 3 points										
3:40	A7 is fouled by B4 in the act of shoo	ting a 2 point s	shot, the shot o	loes not enter the basket							
	B4 leaves the game and is substitute	ed by B9 (Curre	ent players on o	court B3, 6, 9, 11, 14)							
	A7 scores the 1 st free-throw										
	A7 misses the 2 nd free-throw										
2:55	B14 is fouled by A5. B14 shoots 2 fr	ee-throws as a	a result of team	n fouls.							
	B14 scores both free-throws										
	A7 leaves the game and is substitute	ed by A4 (Curro	ent players on	court A4, 5, 9, 10, 11)							
2:26	A4 scores 3 points										
2:01	A9 charges into B9. Team in contro				(7)						
1:40		A11 is heard swearing at the official and is charged with a technical foul									
	B3 scores the free-throw										
	B6 and B14 are substituted for B7 are substituted for B7 and B14 are substituted for B7										
1:31	B9 is fouled by A11. B9 shoots 2 fre	e-throws as a	result of team	touls.							
	B9 scores both free-throws										
1.00	A9 leaves the game and is substitute										
1:09	A10 is fouled by B8 in the act of sho A10 scores both free-throws	oting a 2 point	t shot, the shot	does not enter the basket							
1:00		ting a 2 paint (shot the backs	t is successful							
1.00	B7 is fouled by A7 in the act of shooting a 3 point shot, the basket is successful B7 scores the free-throw										
	A11 leaves the game and is substitu	tod by A12 (Cu	irrant playars a	$x_{1} = x_{1} = x_{1$							
0:51	All leaves the game and is substitu A5 scores 2 points	teu by A12 (Ct	inent players c	JI COULT A4, 5, 7, 10, 12)							
0:31	B3 scores 3 points										
0:42	A7 scores 3 points										
0.50	Team B is granted a time-out										
	B7 leaves the game and is substitute	ed by B6 (Curre	ent players on (court B3 6 8 9 11)							
0:27	A4 is fouled by B6 in the act of shoo										
0.27	A4 scores the 1 st free-throw										
	A4 misses the 2 nd free-throw										
0:20	B9 scores 3 points										
	Team A is granted a time-out										
0:15	A7 is fouled by B11. A7 shoots 2 fre	e-throws as a	result of team	fouls.							
	A7 scores both free throws										
0:10	B3 is fouled by A4. B3 shoots 2 free	-throws as a re	esult of team fo	ouls.							
	B3 scores both free-throws										
0:01	A7 is fouled by B6. A7 shoots 2 free	-throws as a re	esult of team fo	ouls.							
	A7 scores the 1 st free-throw										
	Example 2C			Example 2B							
0:01			0:01								
(cont.)	A7 <u>misses</u> the 2 nd free throw		(cont.)	A7 <u>scores</u> the 2 nd free throw							
(conc.)			0:00	Game Ends							
			0.00	Score: Team A- 108; Team B- 107							
				Time: 16:32							
				Post-game							
	End of Overtime Period 2		+2:00	The Table Officials sign the							
0:00	Score: Team A- 107; Team B- 107		12.00	scoresheet							
			+2:30	The Umpires sign the scoresheet							
			+3:00	The Crew Chief signs the							
				scoresheet officially ending the							
				officials' involvement in the game							
L			1								

	Overtime Period 3	
	A4, 6, 7, 9, 10 and B3, 6, 8, 11, 14 enter the court to begin Overtime Period 3	
5:00	Overtime Period 3 Begins	
4:50	A9 scores 2 points	
4:24	B3 scores 3 points	
4:02	B14 scores 2 points	
3:38	A7 is fouled by B8. A7 shoots 2 free-throws as a result of team fouls	
	A7 misses both free-throws	
3:10	B6 is fouled by A7 in the act of shooting a 2 point shot, the shot does not enter the basket	
	B6 scores the 1 st free-throw	
	B6 misses the 2 nd free-throw	
2:50	A10 scores 2 points	
2:41	B3 is fouled by A4 in the act of shooting a 2 point shot, the shot does not enter the basket	
	B3 scores the 1 st free-throw	8
	B3 misses the 2 nd free-throw	*Traditiona
2.27	B8 leaves the game and is substituted by B9 (Current players on court B3, 6, 9, 11, 14)	Only*
2:37		
2.20	A10 leaves the game and is substituted by A12 (Current players on court A4, 6, 7, 9, 12)	
2:29	A4 scores 2 points	
2:20	B6 is fouled by A7. B6 shoots 2 free-throws as a result of team fouls. B6 misses both free-throws	
2.11		
2:11	B9 is fouled by A12 in the act of shooting a 3 point shot, the shot does not enter the basket. B9 scores the 1 st free-throw	
	B9 misses the 2 nd free-throw	
	B9 misses the 2 rd free-throw	
2:00	A7 is fouled by B3 in the act of shooting a 3 point shot, the shot does not enter the basket	
2.00	A7 is folled by B5 in the act of shooting a 5 point shot, the shot does not enter the basket	
	A7 leaves the game and is substituted by A5 (Current players on court A4, 5, 6, 9, 12)	
1:40	B6 scores 3 points	
1:22	B11 is fouled by A5. B11 shoots 2 free-throws as a result of team fouls.	
1.22	A5 leaves the game and is substituted by A15 (Current players on court A4, 6, 9, 12, 15)	
	B11 scores both free-throws	
	Team A is granted a time-out	
0:50	A6 scores 3 points	
0:20	A9 scores 3 points	
0.20	Team B is granted a time-out	
0:03	B11 scores 3 points	
0:00	Game Ends	
0.00	Score: Team A- 122; Team B- 124	
	Time: 16:49	
	Post-Game	
+2:00	The Table Officials sign the scoresheet	
+2:30	The Umpires sign the scoresheet	
+3:00	The Crew Chief signs the scoresheet officially ending the officials' involvement in the game	—



Basketball England, EIS-Shoffield, Coloridge Road, Shoffield, S9 5DA. Tel: 0114 284 1060 Fax: 0114 284 1061 www.basketballengland.co.uk

BE R	Exa Runr	ample 2A- _{BAS} aing Scoresh	1. Draw a he	avy line unde	the last e	5 entrie	broken. s of Period 4	0.0 1. Not	920 e that t	his is a si	tch No	02
If a team remaining in	does not Period 4 ed by inso	their first time-out of the se use their first time-out befo , they lose their right to this ribing an '=' in the first time	2. Circle the 3. DO NOT d overtime ore 2:00 4. DO NOT d time out. 5. Time-outs e-out box of any unuse	score at the e raw round an periods are co raw a '=' in ar however DO d time-out bo	nd of Perio y player an onsidered y unused NOT carry xes	od 4 nd co as an team v over	ach fouls in extension o foul boxes r into Overtin	Period f Perio me, so	l 4. For od 4, so , using	the purp ; the Dark	Colour, dra	aw an '=' in
							6 4		8	1 81	121	121
Time-outs					22	3	6 • 4	2	100	120	6 122	122
Periods	1&2	8 384	710 Extra		3 3	6		0				
Licence N		Players	No Pager Fouls	9	5 5	1		-	6	0		
1.024.2			1 2 3 4	5	6 8	16		-	8	- 10		
					8 8	4	YY -	10	8	8 88	128	
306	INI	DONESIA, C.	6×) 3	9 9		6 . 4	3			-	
				<u> </u>		0		3			-	
			9 XP BBP	- 10	2 10	8	00	10				
374	JA	PAN, G.	10×		13 18	8		10	9	3 93	133	133
			11 × P	5	1 ····	-			9			
			15 X B PB-		16 16	(9)		-	9			
				6	17 17		New 1		9	Period 4	4, therefore	e overtime
012	Const	(4)- Time-outs			18 18	11		2				
172	Assistant	Overtime Period 1, 0:29	KAUD alo	=	20 20	11	1200	11				
Te Team						9	61 61		10	1 101	on. 41	141
this pe	eriod of o	vertime. He therefore cann		Ģ		1			-		-	
Jeam Fou	IS	anotner.			2 24	0	VK -	-	100			
1. 55		Period 3 🔀		2 4.	25 25	-	10 50 4	9	_ 0	E 10E	145	145
	102		Die Exten Valte	4	28 28	6	66 66					and the second s
Periods	142	344 310			. 28	11	7 . 68	11				
Licence N		Players	No Pager Fouls	7 Ľ	29 29		7 . 69					
			1 2 3 4	5 10		A	70 70		1	lot requir	exceptions	e tonowing
						W	m z z	4				
806	-		5		33 38	9	73	6				
811			6 × B P-		3 2 1	. & 2	- CKA					
			880		36 36	9	- /	-	Wir	nning Tea	m and the	time at whic
				- 4	37 37	-	6 - 7	10				
832	PE	RU, S.	11 × P2-		38 38			-	11	8 118	158	ning team.
839	MA	LAYSIA, T.	14X	- //	38 38	्रु	-	1-	13			
				Scores Pe		17	В	21	Period			THE OWNER AND ADDRESS
				-		17		20	Period	4 A		18
Printed 4, 159 (S) SHE F / 10 (S) SHE												
	-		,	- inal Score	i eam A		201				00	- [
Captain in c	case of Pr		and the second	Name of wi					NE			
	15 Y 1 1 1 1 1 1		SIGNATURE						<u></u>	-	SIGNATUR	
			NACORA .							5	Frai	
		ASIA, Y.	YASIA .	24" Operator	1156		WEST,			G	ALC)	
			1111		1		1000		1	OP	GANISER'	SCOPY

	Example 2B-	BASKETBALL ENG				19 2016 mar	. 02
BETI	raditional Score	sheet and a sheet	016	- Hind	STATISTICIANS	1.2010 Match 1	NO 02
27	Venue EIS, SHEN				ire 1 AFRICA X.		A.Y.
******	Venue CIS, OFFER	PIECO Neletes C		HALF SCOR			VERTIME SCORE
eam A:	COMMISSIONE	25	B M A	HALF SLOK	MANB	M A	MB
	1			2	X BCX BS		4X-7
olour:	WHITE		29:)-Enter 5	ing Multiple Overtime Perio	Das S	12(1)7
am Fouls	Period 1 561	246			are still tied at the end of a	terror transmitter and street - a summer of the local division of	
	Period 3 2' 4-	123610	period, a	further	Overtime period of 5 minute played.	es must be 6	13(3)B
		2000	In order	In the second second	rd this, complete the scores		0
me-outs	182 8 384 91	Extra	435		der the last entry with a sin he Dark Colour, inscribe an		68
riods			Do N		ed time-out box, if this is no		68
Licence No	Players	No number 1 2 3 4 5			rough any unused team fou	l spaces	515
304	CHINA . A. (CAP)	4 1 2 3 4 5			round any player and coach	fouls in	68
319	INDIA, B.	5×22418-	7 10 1	that pe (Since (riod Overtime is considered a col	ntinuation	68
306	INDONESIA, C. BRAZIL, D.	6 ×	200	of Perio	od 4) 3 99	- 78	916
323	NIGERIA, E.	8			he number of points scored in the footer	(11)7	2
336	RUSSIA, F.	985473-	954		619	77-	317
374	JAPAN, G. MEXICO, H.	10× 11× 17/91/91	9-10	1-	254		18 14 9
381	GERMANY, 1.	128	921		1252/0		1492
344	TURKEY, J.	15 X6 610	623 1	1	2358		932
			(7)2	2	1054		99
942	Coach: AUSTRAUA, K.	KAasmaine 1	6263	2	1160	109	99
	(7)- Player Technical Fouls		102		1260	107	3
1	Overtime Period 2, 1:40		4-4		063	+++++	79
	hnical foul is recorded by writing the the thin an superscript 'T', in this case 4 ^T .		4- 42		596	510	20
	repeated in the Team Fouls Section,	if space	11286		1065	Dia	310
am Fouls	allows.	2369	11 2		7677	4.0	
			<u>Gal 7</u>		9870	4	0
	Period 3 315 8	· → / 7 9 / 2	9338	9	768	70	9 a
ne-outs			153	2	10472	70	6
iods	182 384 310/1	Extra 14.20	9369		072		30
	1	Fouls			673	710	7
Licence No	Players	No mar 1 2 3 4 5			474	710	8
862 844	FRANCE, L. ITALY, M.	3×6 4×3571217		+++			
806	SPAIN, N.	5					
811	KENYA. O.	683920-				┼┼┼┽┨┤╧	
6 <u>22</u> 877	ARGENTINA, P. POLAND, Q.	8 1 19					
833 832	POLAND. Q. CANADA, R. (CAP) PERU. S.	986				+	
32	MALAYSIA, T.	11 × 9'20		+++		+++++	
			Scores Period Period			2 A 18 B A	15
<u>133</u> 177	Coach: HOLLAND, U.	Holland		A 3	4 8 33	cam B 107	*
ain in case o							4.00)
	LIC. NO NAME .	, SIGNATURE	Name of winning team	ILIC. NO	MMISSIONERS	SIGNATURE	6:32)
1 0	OOT EUROPE, W.	WEURDe.	Scorer /	133	NORTH, M.	MNOM	
	033 AFRICA, X.	XAPPER			SOUTH, D.	1 1 Dath	

	Example 2B ^{KETE}	ALL ENGLAND OFFI	ICIAL S	COR	ESHEET	6 - Entering N	Aultiple Ov	VERSIO ertime Per	iods	
	E Running Scoresh	eet <u>cup 2016</u>	Time		For matc					od,
	COMMIS		v .			order to record th	is, complet	e the score	esheet by:	
	Venue EIS, SHEFF	IELD Referee E	UROP	E,	<mark>W</mark> . Umj	Inscribe an '=' in not taken.	the alloca	ted time-ou	ut box, if this	is
Team A:	COMMISSIONERS				Do I •	NOT: Circle the score	at the end	of the peri	od	
Team Fouls	Period 1	2	and a	A	B					3
	Period 3				1	period (Since Overtime	is conside	ed a contir	nuation of 21	
Time-outs	82 2 384 910	Extra		1	2 2 3	Period 4) Write the numb	er of point	s scored in	122 122 that period in	n
Fenous 1			11	0	16	the footer	84	84	124 124	
' Licence No	Players	No have been fould	ľ	g)		46 46	86	86	126 126	
304	CHINA, A. (CAP)	4 XPB		11-	7 7	5 97 47	11 87	836	12/ 12/	-
		6×				6	3 7 0	89	129 129	
323	BRAZIL, D.	7×BB		7		50 50	3 90	26	130 130	-
		9 XPBBP-		-	XV	12 52 52	m	• 4	132 132	
374	JAPAN, G.	10×		-	1 10	53 53	7.	• 3	133 133	
		128		24		55 55	94	= 9	134 134	
344	TURKEY, J.	158BPB-		-		56 56 4	10 %	96	136 136	
					4			97 98 (7)	137 137	-
942	Coach: AUSTRALIA, K.	VAULARI	1	4	19 19	59 59	99	• 7	139 139	
Toom B.	Costs	Sugar neg		-	101	(12) 50 50 1 61 61			140 140	
Team D.	STATISTICIANS.			6)	22 22	62 92 9		10	142 142	
Team Fouls	(7)- Player Technical Fouls Overtime Period 2, 1:40			10	10		4			
	Period 3 A X A			10			7 1	100	145 145	
Time This is a	Ilso recorded in the Team Foul Section.			4	× × 6	66 66	7 *	16 3	146 146	-
				11	28 11	7 68	70	108	148 148	
		No Pour		-		7 • 69		1	149 149	-
there are circu	umstances when a player technical foul ha			ivy					151 151	
8 Wheeld		7×PPPBB		NY	-	OF 7 4			152 152	
	ption to this is during the cancelling of eau	a B B B B B		-	11			- 11 - 1	153 153	-
penaltie	s, in which there will be no free-throws.	7×12		-		75 75	115		155 155	
				-				+ ++ ++	156 156	-
832	PERU, S.	11×BB		1	38 38	78 78			158 158	
839	MALAYSIA, T.	148		"		79 79			_	-
1.553			Scores	_	1-10	7 B 21			B 15	
BE RUITING SCOTESTIC: All PLACE All PLACE										
	Assetunt GREECE V.	Molland						_/	07	
	BE Running Scoresheet DP 2016 Tme P4 Character make van her									
1	JC. NO NAME	SIGNATURE	Ivanie of	winnin				SI		~
		WELLOPE						MA	Vola	-
	033 AFRICA, X. 077 ASIA, Y.	VASIA .		-	1156	WEST.G		Ca	-	-
		111-11		_						_

ORGANISER'S COPY

			BASKETBALL ENG	SLAND OFFICIA	L SCORES	HECI .		1.00	
20	Mola Evolo		CIALS' CUP 2	016	Time	14:15	ate 10.09.	2016 Match N	02
BASK	SLAND	npie 2C-	ISSIONERS			STATISTIC			
B		hal Score	sheet Referee			11 S 2 S 2 S 4 S 6	NC 222 2 V	pire 2 ASI	4.Y.
eam A	COMM	ISSIONER	25	B M	A A	M B A	SECOND HALF SC	MA	M C
lour:	WHITE			32	2-116	X - 1A - 35 A 11 120 - 37	X -36 -	X7-	
am Fouls	s	Period 1 5 6 10	246	643	5 ()14	11 01 11 39 75	238	657	
		Period 3 2' 4-7	423610	66	1902	0 8-Return	ning to a Previo	us Column	33
		1 1 1 1 1 1 1 1 1 1 1 1 1 1 1 1 1 1 1		485		ely a situation occ	urs when there	is no more availal rs the procedure i	
ne-outs riods	182	384 910	Extra 2024		🚺 🕥 lf du			olumns are full, co	
Licence N	No .	Players	No rearris Fouls	<u> <u> </u></u>			alf, the third ar	d fourth columns	are full
304	CHINA , A	. (CAP)	4X 4 20 23	813			7.0 7760	n the first two col	
319	INDIA, B		5×224182	710	12			ter the Overtime ce in the first two	b K
306			6×	916			the Overtime o	700	16
323			7 2019 22 23	11 18 8		10		umn is completed	
309			985473		terms terminal framework in			as far as possible ting in the oppos	
<u>336</u> 374	JAPAN,		10×			server income income in successive in succes	and the state in the state of the state	write, using the D	
			11×61919'-	9-10		ur, the column he			R H
366 381			12X	901		12521	0		14
344			1586610	6231				remaining space of <u>e started</u> . In this of	
	2. 1			1 1 1		esheet	oints in the first	column of the sec	cond 9 a
942	Coach: AUSTA	RAUA, K .	Autorio	6263				et (this may need	to be
	Coacht				and second second in	e after the game h plete the officials		ooter 1098	
102	OTATO	Tank		4-4	• Cont	inue to record all of the game:			<u>O</u> g
eam Ŗ:	<u>674715</u>	STICIANS		4- 4	• Com	pete the first sco		any other scoresh	ieet, also
our:	BLUE			11 28 6	Com	re the officials sig plete the scores s		heets ng the winning tea	(3) // m, on
	OLUC					<u>H</u> scoresheets.			
im Fouls		Period 1	2369=				ets are attache	d together.	
m Fouls				73/7		re both scoreshe	1810	4-	6
im Fouls		Period 1 6		(7)3/7	If the gam	re both scoreshe e requires more t	:han 3 overtime	periods, continue	- Dec
				(7)3/ 7 /0 9 33 8 /	If the gam recording	re both scoreshe e requires more t	:han 3 overtime	4-	e-out
m Fouls e-outs ods			¹ + <u>1</u> 79 ¹ /2	(731 7 9338 1 934 9	If the gam recording boxes.	re both scoreshe e requires more t	han 3 overtime heath the existin	periods, continue ng 3 Overtime tim	e-out
e-outs ods	1&2	Períod 3 3 58	¹ + <u>1</u> 79 ¹ /2	(]]3 7 0 9 33 8 5 36 9 1 1	If the gam recording boxes.	re both scoreshe e requires more t	:han 3 overtime	periods, continue ng 3 Overtime tim 7 ko 7 –	e-out
e-outs ods	1&2	Períod 3 3 5 8 3 & 4 3 10 10 Players	Extra 14-2025	(]]3 7 0 9 33 8 5 36 9 1 1	Gif the gam recording boxes.	re both scoreshe e requires more t time-outs underr	han 3 overtime heath the existin	periods, continue ng 3 Overtime tim	e-out
cence N	1&2 FRANCE, ITALY, M	Period 3 3'58' 3 & 4 3 10 10 Players L -	4 1 7 9 12 Extra 4 20 25 No row Fouls 3 X 6 23 4 X 3 5 7 12 17	(]]3 7 0 9 33 8 ! 5 36 9 ! 1 1 1 1 × - 1 × - 1 × - 4 + +323	B for the gam recording boxes. B boxes.	re both scoreshe e requires more t time-outs underr	han 3 overtime heath the existin	periods, continue ng 3 Overtime tim 7 ko 7 –	e-out
e-outs ods icence N 362 344 306	1&2 FRANCE, ITALY, M SPAIN, N	Period 3 3' 5 8' 3 & 4 3 10 10 Players L . 1 .	4 1 7 9 12 Extra 4 20 25 No rev Fouls 3 X 6 23 4 5 4 X 3 5 7 12 17 5 4 7 12 17	(]31 7 9 33 8 1 9 33 8 1 9 33 8 1 9	B boxes.	re both scoreshe e requires more t time-outs underr	han 3 overtime heath the existin	e periods, continue ng 3 Overtime tim 7 - 7 - 9 6	e-out 3 // 3 // 7 2/ 3 // 4-1/
-outs ods cence N 62 62 64 80 811	182 FRANCE, FRANCE, ITALY, M SPAIN, N KENYA C	Period 3 3/5 8' 3 & 4 3 10/0 Players L . 1 .	4 1 7 9 12 Extra 4 20 25 No row Fouls 3 X 6 23 4 X 3 5 7 12 17	(]3 7 0 9 33 8 ! 5 5	S if the gam recording boxes.	re both scoreshe e requires more t time-outs underr	han 3 overtime heath the existin	e periods, continue ng 3 Overtime tim 7 - 7 - 9 - 9 -	e-out
-outs ods 362 362 305 305 311 322	182 FRANCE, ITALY, M SPAIN, N KENYA, C ARGENTIN	Period 3 3' 5 8' 3 & 4 3 10 10 Players L . 1 .	4 1 7 9 12 Extra 4 20 25 No rev Fouls 3 X 6 23 4 X 2 5 7 12 17 5 4 3 9 23 6 X 9 2 5 7 12 17 5 4 3 9 2 3 4 5	(]3 7 0 9 33 8 ! 36 9 ! 1 1	S if the gam recording boxes. S U U U U U U U U U U U U U U U U U U	re both scoreshe e requires more t time-outs underr	han 3 overtime heath the existin	e periods, continue ng 3 Overtime tim 7 - 7 - 9 6	e-out 3 // 2/ 3 // 2/ 3 // 22
cence N 362 344 306 311 322 377	182 FRANCE, ITALY, M SPAIN, N KENYA, C ARGENTIN POLAND	Period 3 3'58' 3&4 3 10/0 Players L. 1.	4 1 7 9 12 Extra 4 20 25 No ver 1 2 3 4 5 3 X 6 23 4 X 3 5 7 12 17 5 5 7 12 17 5 7 2 17 5 7 7 2 17 5 7 12 17 5 7	(]]3 7 0 9 33 8 1 5 5 15 15 15 15 15 15 15 15	S if the gam recording boxes.	re both scoreshe e requires more t time-outs underr	han 3 overtime heath the existin	e periods, continue ng 3 Overtime tim 7 - 7 - 9 - 9 -	e-out 3 // 3 // 7 2/ 3 // 4-1/
-outs ods 62 62 64 862 811 822 877 833	182 FRANCE, ITALY, M SPAIN, N KENYA, C ARGENTIN POLAND, CANADA,	Period 3 3'58' 3&4 3 10/0 Players L. 1.	4 1 7 9 12 Extra 4 20 25 No rest Fouls 1 2 3 4 5 3 X 6 23 4 X 3 5 7 12 17 5 5 7 12 17 5 7 2 17 5 7 12 17 7 7 7 12 17 7 7 7 12 17 7 7 7 7 7 7 7 7 7 7 7 7 7 7 7 7 7 7 7	(]3 7 0 9 33 8 ! 36 9 ! 1 1	S if the gam recording boxes. S U U U U U U U U U U U U U U U U U U	re both scoreshe e requires more t time-outs underr	han 3 overtime heath the existin	e periods, continue ng 3 Overtime tim 7 6 7 7 7 - 9 6 7 7 7 -	e-out
cence N 362 362 362 306 311 322 377 333 332	182 FRANCE, ITALY, M SPAIN, N KENYA, C ARGENTIN POLAND, CANADA, PERU, S.	Period $33'58'$ 3&4 $34010PlayersL.1........$	4 1 7 9 12 Extra 4 20 25 No rest Fouls 1 2 3 4 5 3 X 6 23 4 X 3 5 7 12 17 5 6 X 3 9 2 7 X 8 9 X 6 9 X 6	(]3 7 0 9 33 8 1 5 5 15 15 15 15 15 15 15 15	S if the gam recording boxes. S U U U U U U U U U U U U U U U U U U	re both scoreshe e requires more t time-outs underr	han 3 overtime heath the existin	e periods, continue ng 3 Overtime tim 7 - 7 - 9 - 9 -	e-out
cence N 362 344 306 311 322 377 333 332	FRANCE, FRANCE, ITALY, M SPAIN, N KENYA, C ARGENTIN POLAND, CANADA, PERU, S.	Period $33'58'$ 3&4 $34010PlayersL.1........$	4 1 7 9 12 Extra 4 20 25 No rest Fouls 1 2 3 4 5 3 X 6 23 4 X 3 5 7 12 17 5 5 7 12 17 5 7 2 17 5 7 12 17 7 7 7 12 17 7 7 7 12 17 7 7 7 7 7 7 7 7 7 7 7 7 7 7 7 7 7 7 7	(]3 7 0 9 33 8 1 5 5 15 15 15 15 15 15 15 15	S if the gam recording boxes. S U U U U U U U U U U U U U U U U U U	re both scoreshe e requires more t time-outs underr	han 3 overtime heath the existin	e periods, continue ng 3 Overtime tim 7 6 7 7 7 - 9 6 7 7 7 -	e-out
-outs ods 362 344 306 811 322 377 333 332	182 FRANCE, ITALY, M SPAIN, N KENYA, C ARGENTIN POLAND, CANADA, PERU, S.	Period $33'58'$ 3&4 $34010PlayersL.1........$	4 1 7 9 12 Extra 4 20 25 No rest Fouls 1 2 3 4 5 3 X 6 23 4 X 3 5 7 12 17 5 6 X 3 9 2 7 X 8 9 X 6 9 X 6	(131 7 10 9 33 8 1 9 33 8 1 15 15 15 15 15 15 15 15 15 1	S if the gam recording boxes. S U U U U U U U U U U U U U U U U U U	re both scoreshe e requires more t time-outs underr 4.74	Period 2	periods, continue ng 3 Overtime tim 7 6 7 - 9 6 7 - 7 - 7 - 7 -	
-outs ods cence N 562 544 506 811 522 377 333 332 339	182 FRANCE, ITALY, M SPAIN, N KENYA, C ARGENTIN POLANDA, CANADA, PERU, S. MALAYSIN	Period $33/58'$ 3&4 $3/0/0PlayersL.1.NA, P.Q.R.(CAP)4. T.$	4 1 7 9 12 Extra 4 20 25 No rest Fouls 1 2 3 4 5 3 X 6 23 4 X 3 5 7 12 17 5 6 X 3 9 2 7 X 8 9 X 6 9 X 6	131 7 9 338 9 338 9 10 9 338 9 15 9 11 -	Sif the gam recording boxes. Society of the second society of the	re both scoreshe e requires more t time-outs underr 4 74	chan 3 overtime heath the existin 674	periods, continue ng 3 Overtime tim 7 6 7 - 9 6 7 - 7 - 7 - 7 -	e-out
-outs ods cence N 562 544 506 811 522 377 333 332 339	182 FRANCE, ITALY, M SPAIN, N KENYA, C ARGENTIN POLANDA, CANADA, PERU, S. MALAYSIN	Period $33/58'$ 3&4 $3/0/0PlayersL.1.NA, P.Q.R.(CAP)4. T.$	4 1 7 9 12 Extra 4 20 25 No rev Fouls 1 2 3 4 5 3 X 6 23 4 X 3 5 7 12 17 5 3 7 2 17 5 3 7 2 17 5 4 3 5 7 12 17 5 4 3 5 7 12 17 5 4 3 5 7 12 17 5 5 6 2 5 7 12 17 5 5 6 2 5 7 12 17 5 6 2 5 7 12 17 5 7 2 6 1 1 1 × 9 2 6 1 1 1 × 9 2 6 1 1 4 × 3 1 5 7 12 17 5 7 12 17 5 7 12 17 5 7 12 17 6 × 3 1 7 2 5 7 12 17 6 × 3 1 7 2 5 7 12 17 6 × 3 1 7 2 5 7 12 17 6 × 3 1 7 2 5 7 12 17 6 × 3 1 7 2 5 7 12 17 6 × 3 1 7 2 5 7 12 17 7 × 8 1 7 7 2 5 7 12 17 7 × 8 1 7 7 2 5 7 12 17 7 × 8 1 7 7 2 5 7 12 17 7 × 8 1 7 7 7 7 2 5 7 12 17 7 × 8 1 7 7 7 7 2 5 7 12 17 7 × 8 1 7 7 7 7 2 5 7 12 17 7 × 8 1 7 7 7 7 2 5 7 12 17 7 × 8 1 7 7 7 7 2 5 7 12 17 7 × 8 1 7 7 7 7 7 7 7 7 7 7 7 7 7 7 7 7 7 7	731 7 9338 10 9389 15 9389 15 9389 15 9389 15 9389 15 9389 15 9389 15 9389 15 9389 15 9389 15 111 23 4 1323 4 1323 4 1323 6 9 7 14 7 14 7 14 7 14 5 24 6 24 9 9	G 1 A	re both scoreshe e requires more t time-outs underr 4.74	Period 2	periods, continue ng 3 Overtime tim 7 6 7 - 9 6 7 - 7 - 7 - 7 -	20 21 21 21 23 4-11 23 4-11 23 3-11 3-
cence N 62 62 62 62 62 62 62 62 62 62	182 FRANCE, ITALY, M SPAIN, N KENYA, C ARGENTIN POLANDA, CANADA, PERU, S. MALAYSIN	Period $33/58'$ 3&4 $3/0/0PlayersL.1.NA, P.Q.R.(CAP)4. T.$	4 1 7 9 12 Extra 4 20 25 No rest Fouls 1 2 3 4 5 3 X 6 23 4 X 3 5 7 12 17 5 6 X 3 9 2 7 X 8 9 X 6 9 X 6	731 7 9338 10 9389 15 9389 15 9389 15 9389 15 9389 15 9389 15 9389 15 9389 15 9389 15 9389 15 111 23 4 1323 4 1323 4 1323 6 9 7 14 7 14 7 14 7 14 5 24 6 24 9 9	Gif the gam recording boxes. B U H U H U H C H C H C H C H C H C H C H	re both scoreshe e requires more t time-outs underr 4 74 4 74 8 20 8 8 20 8 20 8 20	Period 2	periods, continue ng 3 Overtime tim 7 6 7 - 7 - 7 - 7 - 7 - 7 - 7 - 7 - 7 - 7 -	20 21 21 21 23 4-11 23 4-11 23 3-11 3-
e-outs ods 362 344 306 811 822 877 833 877 877	182 FRANCE, ITALY, M SPAIN, N KENYA, C ARGENTIN POLANDA, CANADA, PERU, S. MALAYSIN	Period $33/58'$ 3&4 $3/0/0PlayersL.1.NA, P.Q.R.(CAP)4. T.$	4 1 7 9 12 Extra 4 20 25 No rev Fouls 1 2 3 4 5 3 X 6 23 4 X 3 5 7 12 17 5 3 7 2 17 5 3 7 2 17 5 4 3 5 7 12 17 5 4 3 5 7 12 17 5 4 3 5 7 12 17 5 5 6 2 5 7 12 17 5 5 6 2 5 7 12 17 5 6 2 5 7 12 17 5 7 2 6 1 1 1 × 9 2 6 1 1 1 × 9 2 6 1 1 4 × 3 1 5 7 12 17 5 7 12 17 5 7 12 17 5 7 12 17 6 × 3 1 7 2 5 7 12 17 6 × 3 1 7 2 5 7 12 17 6 × 3 1 7 2 5 7 12 17 6 × 3 1 7 2 5 7 12 17 6 × 3 1 7 2 5 7 12 17 6 × 3 1 7 2 5 7 12 17 7 × 8 1 7 7 2 5 7 12 17 7 × 8 1 7 7 2 5 7 12 17 7 × 8 1 7 7 2 5 7 12 17 7 × 8 1 7 7 7 7 2 5 7 12 17 7 × 8 1 7 7 7 7 2 5 7 12 17 7 × 8 1 7 7 7 7 2 5 7 12 17 7 × 8 1 7 7 7 7 2 5 7 12 17 7 × 8 1 7 7 7 7 2 5 7 12 17 7 × 8 1 7 7 7 7 7 7 7 7 7 7 7 7 7 7 7 7 7 7	131 7 9 33 9 33 9 33 9 15 9 10 9 15 9 10 10 10 11 10 11 10 11 11 11 11 11 11 11 11 11 11 11 11 11 11 11 11 11 12 11 13 11 14 11 14 11 14 11 14 11 14 11 14 12 14 14 14 15 14 14 14 15 14 14 14 15 14 16 14 17 14 14 14 <t< td=""><td>S if the gam recording Doxes.</td><td>re both scoreshe e requires more t time-outs underr 4 74 4 74 8 20 8 8 20 8 20 8 20</td><td>chan 3 overtime heath the existin 674 674 Period 2 4 Period 2 4 Team B</td><td>periods, continue ng 3 Overtime tim 7 10 7 - 7 - 9 10 7 - 7 - 7 - 7 - 7 - 7 - 7 - 7 - 7 - 7 -</td><td></td></t<>	S if the gam recording Doxes.	re both scoreshe e requires more t time-outs underr 4 74 4 74 8 20 8 8 20 8 20 8 20	chan 3 overtime heath the existin 674 674 Period 2 4 Period 2 4 Team B	periods, continue ng 3 Overtime tim 7 10 7 - 7 - 9 10 7 - 7 - 7 - 7 - 7 - 7 - 7 - 7 - 7 - 7 -	
e-outs ods icence N 362 344 806 811 822 877 833 877 833 877 833 877 833 877 833 877 833 877 833 877 833 877	182 FRANCE, I ITALY, M SPAIN, N KENYA, C ARGENTIN POLAND, CANADA, PERU, S. MALAYSIN CORCE: HOLLAN MALAYSIN CORCE: HOLLAN MALAYSIN	Period $33/58'$ 3&4 $3/0/0PlayersL.1.NA, P.Q.R.(CAP)4. T.$	4 1 7 9 12 Extra 4 20 25 No 1 2 3 4 5 3 × 6 3 5 7 12 17 5 5 7 12 17 5 7	131 7 9 33 9 33 9 33 9 15 9 10 9 15 9 10 10 10 11 10 11 10 11 11 11 11 11 11 11 11 11 11 11 11 11 11 11 11 11 12 11 13 11 14 11 14 11 14 11 14 11 14 11 14 12 14 14 14 15 14 14 14 15 14 14 14 15 14 16 14 17 14 14 14 <t< td=""><td>S if the gam recording boxes. B U U U U U U U U U U U U U U U U U U</td><td>re both scoreshe e requires more t time-outs underr 474 474 8 20 8 8 50 A 122 NAME</td><td>han 3 overtime heath the existin 674 674 9 9 9 9 9 9 9 9 9 9 9 9 9 9 9 9 9 9 9</td><td>periods, continue ng 3 Overtime tim 7 10 7 - 7 - 9 10 7 - 7 - 7 - 7 - 7 - 7 - 7 - 7 - 7 - 7 -</td><td>20 21 21 21 23 4 4 4 4 4 4 4 4 4 4 4 4 4</td></t<>	S if the gam recording boxes. B U U U U U U U U U U U U U U U U U U	re both scoreshe e requires more t time-outs underr 474 474 8 20 8 8 50 A 122 NAME	han 3 overtime heath the existin 674 674 9 9 9 9 9 9 9 9 9 9 9 9 9 9 9 9 9 9 9	periods, continue ng 3 Overtime tim 7 10 7 - 7 - 9 10 7 - 7 - 7 - 7 - 7 - 7 - 7 - 7 - 7 - 7 -	20 21 21 21 23 4 4 4 4 4 4 4 4 4 4 4 4 4
e-outs ods 362 344 806 811 622 877 833 832 837 833 832 832 833 833 833 833 833 833 833	182 FRANCE, ITALY, M SPAIN, N KENYA, C ARGENTIN POLAND, CANADA, PERU, S. MALAYSIN COUCH HOLLAN COUCH HOLLAN See of Protest U.C. NO 1007 EUROP	Period 3358 3&4 $3000PlayersL.1.A$. A. A. A. CAP. CAP	$\begin{array}{c c} & 4 & 1 & 7 & 9 & 12 \\ & & & & & & & \\ & & & & & & & \\ & & & &$	131 7 9 33 9 33 9 33 9 15 9 10 9 15 9 10 10 10 11 10 11 10 11 11 11 11 11 11 11 11 11 11 11 11 11 11 11 11 11 12 11 13 11 14 11 14 11 14 11 14 11 14 11 14 12 14 14 14 15 14 14 14 15 14 14 14 15 14 16 14 17 14 14 14 <t< td=""><td>S if the gam recording boxes. B U U U U U U U U U U U U U U U U U U</td><td>re both scoreshe e requires more t time-outs underr 474 474 8 20 8 8 20 8 8 50 A 122 NAME NORTH, M</td><td>han 3 overtime heath the existin 6 74 6 74 9 9 10 10 9 10 9</td><td>periods, continue ng 3 Overtime tim 7 6 7 - 7 - 7 - 7 - 7 - 7 - 7 - 7 - 7 - 7 -</td><td>20 21 21 21 23 4 4 4 4 4 4 4 4 4 4 4 4 4</td></t<>	S if the gam recording boxes. B U U U U U U U U U U U U U U U U U U	re both scoreshe e requires more t time-outs underr 474 474 8 20 8 8 20 8 8 50 A 122 NAME NORTH, M	han 3 overtime heath the existin 6 74 6 74 9 9 10 10 9 10 9	periods, continue ng 3 Overtime tim 7 6 7 - 7 - 7 - 7 - 7 - 7 - 7 - 7 - 7 - 7 -	20 21 21 21 23 4 4 4 4 4 4 4 4 4 4 4 4 4
e-outs ods icence N 862 806 811 822 877 833 837 833 837 833 839 839 839 839 839 839 839 839 839	182 FRANCE, ITALY, M SPAIN, N KENYA, C ARGENTIN POLAND, CANADA, PERU, S. MALAYSIN CORCE: HOLLAN MALAYSIN CORCE: CREEC Se of Protest	Period $33/58'$ 3&4 $3/0/0PlayersL.1.(A, P, O)(A, P, O)A, CAPA, T.(CAP)A, T.(CAP)A, T.(CAP)A, ME(CAP)$	4 1 7 9 12 Extra 4 20 25 No 1 2 3 4 5 3 × 6 3 5 7 12 17 5 5 7 12 17 5 7	1031 7 9 338 9 15 936 9 - 11 -	Sift he gam recording boxes. B U H H H H H H H H H H H H H H H H H H	re both scoreshe e requires more t time-outs underr 474 474 8 20 8 8 50 A 122 NAME	han 3 overtime heath the existin 6 74 6 74 9 9 10 10 9 10 9	periods, continue ng 3 Overtime tim 7 6 7 - 7 - 7 - 7 - 7 - 7 - 7 - 7 - 7 - 7 -	20 21 21 21 23 4 4 4 4 4 4 4 4 4 4 4 4 4

	e Rui	nning Scoresl	ne <u>ets c</u>	UP 2016	Time	14:1	5					6 Mate	h No_	0.
-77			In SSLOW			Very rarely	a tean	- 1 / I I	ore 16	0 point	s in th	e game		
	/	Venue EIS, SHE			URO		iue rec					<u>rted</u> . In on the s		se: S/A
Team	A:	OMMISSIONER	C		1			e headei ie game				this may	/ need t	o be
Team Foi		Period 1				Compl	ete the	e official	s detai	ls in the	e foote			T
					A	t the end o	of the g	ame:	-		~	-		
Time-out		Period 3					_	first sco fficials si		2		other s	coreshe	et, a
Periods		8 384 9	10 Extra	20 24		Compl	ete the	0		17.0		ne winni	ng tean	n, on
Licence 1	No	Players	No Payer	Fouls		9 Ensure	e both :	scoreshe	eets are	e attacl	hed to	gether.	1	25 1
200	-	and the second	1 (5)			the game								26 1
304		NA. A. (CAP) NA. B.	4 X	0000		ecording ti oxes.	me-ou	ts under	neath	the exis	sting 3	Overtin	ne time	out
306		ONESIA, C.	6×	×1 1) 121	-	12 0	T	6 .	49	2 7	8	89		29
323		AZIL, D.	70	BBBB	- F	7 . 1	0	50		3	90	26	11,	30
309		ERIA, E.	8		1 1	11 2	19	51			91	. 14	111	31 1
336		SSIA, F.	98	PBBP		10 2 1	-	120	82	811	2	• 14	- 1	32 1
374		PAN, G.	10×		1 [13 1		53	53	7		* 3	1	33 1
366		ICO, H.	11 × 1	TIP	-	5 1 1	4	10%	54	8	94	= 9	1	34 13
381		RMANY, 1.	128		1 [15 1	10	55	-	-	95	• 9		35 13
344	TUR	KEY, J.	158	2 PB2		16 1 5 m 1	V	56 0 5	56	94		96 97	1 11	36 13 37 13
					1 1	18 1	11	58	50	3 10		\$ (7	1	38 13
942	Coach: Assistant	AUSTRALIA, K	KAUST	tio] [4 19 1	1	59 12 50	59		99	• 7 100		39 13 40 14
Team	D.	A Contract of the Party of the			9 F	20	1	61	1	11 5		100		41 14
cum	. <u>s</u>	TATISTICIANS.				7) 22 2	1	62	-	9	102	10		42 14
Team Fou	uls	Period 1	2		I F	0 2	0		63 64	Q	× +	103	1	43 14 44 14
		NA.		MM		0 2 2	-	64		74	-	104	1	-4116
		Derind 3 X V			1 6		5	10 68	1 000	a) 7	165	10/0		-
Time-outs	(a. 6.)	Period 3		m	1 8	25 25 A 28 2	In	10 58 66		97	105	10 3	4 11	45 14
	s 1&2	Period 3 XX	10 Extra	14 20 25		25 21 4 28 2 11 • 21	6	66 7 /	66	9 7 7 11 7		1• <u>3</u>		45 14 46 14 47 14
Periods	1&2	384 310		14 20 25 Fouls		25 25 4 28 2		1 1 1 1 1 1 C 1	66	7	108	1• <u>3</u>		45 14 46 14
Periods Licence N	1&2		No Payer			25 21 4 28 7 11 = 21 11 = 21	6 	66 7 × 7 •	66 68 69	7 11 7 8	108 108 110 110	16 3 3 108		45 14 46 14 47 14 48 14 49 14 50 15
Periods Licence M	1&2	Players	No Page 3 X	Fouls 1 2 3 4 5 3 /3		25 21 4 28 2 11 = 21 11 = 21 11 = 21 29 21 10 38 30 31 3		66 7 / 7 = 7 =	66 68 69 70	7 11 7 8	108 108 110 110	108 109 140 3 111	1	45 14 46 14 47 14 48 14 49 14 50 15 11 15
Periods Licence N 862 844	1&2	Players NCE, L. LY, M.	No Page 3 X/ 4 X/	Fouls		25 21 4 28 21 11 22 11 29 22 10 38 30 31 3 15 32 32		66 7 × 7 • 7 • 70 71	66 68 69 70 71 72	7 11 7 8	108 108 110 110	108 108 109 109 109 109 109 109 109 109 109 109		45 14 46 14 47 14 48 14 49 14 50 15 11 15 2 15
Licence N 862 844 806	1&2 No FRA ITA SPA	Players NCE, L. LY, M. N, N.	No Pare 3 8/ 4 × /	Fouls 1 2 3 4 5 3 3 7 7 7 8 8 7 7 7 7		25 22 4 28 2 11 2 22 11 2 22 11 2 22 10 38 30 31 2 33 34		66 7 • 7 • 7 • 70 70 71 71 71 73	66 68 69 70 71 72	7 11 7 8 10 4 6 4	108 108 110 110	108 109 109 140 3 111 111 111 111 111 111 111 111 111		45 14 46 14 47 14 48 14 49 14 50 15 51 15 52 15 53 15
Licence N 862 844 806 811	182 FRA ITA SPA KEN	Players NCE, L. LY, M. NYA, O.	No Page 3 X/ 4 X/	Fouls 1 2 3 4 5 3 3 7 7 7 8 8 7 7 7 7		25 22 4 28 2 11 = 22 11 = 29 29 24 10 38 30 31 2 33 34 34 3		66 7 5 7 • 7 • 70 70 71 70 71 71 71 71 71 71 71 71 71	66 68 69 70 71 71	7 11 7 8 10 4 6 4	108 108 110 110	103 108 109 111 111 111 111 111 111 111 111 111		45 14 46 14 47 14 48 14 49 14 50 15 51 15 53 15
Eriods Licence N 862 844 806 811 822	182 FRA ITA SPA KEN	Players NCE, L. LY, M. NYA, O. CENTINA, P.	No Pape 3 × / 4 × / 5 × / 7 × /	Fouls 1 2 3 4 5 3 3 4 2 9 9 8 8 2 9 8 2 9 8 8 2 9 8 2		25 22 4 28 2 11 = 22 11 = 29 29 24 10 38 30 31 2 33 34 34		66 7 1 7 1 7 1 7 1 70 71 70 71 71 71 71 71 71 71 71 71 71 71 71 71	66 68 69 70 71 71 72 75	7 11 7 8 10 4 6 4	108 108 110 110	103 108 109 109 109 109 109 109 109 109 109 109		45 14 46 14 47 14 48 14 49 14 50 15 51 15 53 15 55 15
Periods Licence N 862 844 806 811 822 877	182 FRA ITA SPA KEN ARC POL	Players NCE, L. LY, M. NYA, O. CENTINA, P. AND, Q.	× [№] 3 × / 4 × / 5 6 × / 7 × / 8 × /	Fouls 1 2 3 4 5 3		25 22 4 28 7 11 22 11 29 22 10 38 30 31 3 15 32 33 33 34 34 30 34 30 34 30 36 6		66 7 7 7 7 7 7 7 7 7 7 7 7 7 7 7 7 7 7	66 68 69 70 71 72 75 75 76	7 11 7 8 10 4 4 6 4 7 7	108 108 109 110 110 112 112 143 18 16 16	103 108 109 109 109 109 109 109 109 109 109 109		45 14 46 14 47 14 48 14 49 14 50 15 51 15 53 15 55 15
Periods Licence N 862 844 806 811 822 877 833	182 FRA ITA SPA KEN ARC POL	Players NCE, L. LY, M. NYA, O. CENTINA, P. AND, Q. IADA, R. (CAP)	No Pape 3 × / 4 × / 5 × / 7 × /	Fouls 1 2 3 4 5 3		25 22 4 28 1 11 2 2 11 2 29 22 10 38 30 31 3 15 32 33 34 33 35 33 36 5 37 33 38 33 38 33 39 33 39 33 30 34 30 3	9 9	66 7 9 7 • 7 • 70 70 71 70 71 70 71 70 71 71 73 4 6 5 10 8 6 8	66 68 69 70 71 72 75 76 76	7 11 7 8 10 4 6 4	108 108 110 110 112 112 112 112 115 166 117	108 108 109 109 109 109 30 111 111 111 111 111 111 111		45 14 46 14 47 14 48 14 49 14 50 15 51 15 52 15 55 15 56 15 57 12
2eriods Licence N 862 844 806 8/1 822 877 833 832	182 FRA ITA SPA KEN ARC POL CAN	Players NCE, L. LY, M. NYA, O. CENTINA, P. AND, Q. IADA. R. (CAP) RU, S.	No ^{Page} 3 × / 4 × / 5 6 × / 7 × / 9 × / 1/ × /	Fouls 1 2 3 4 5 3		25 22 4 28 7 11 22 11 29 22 10 38 30 31 3 15 32 33 33 34 34 30 34 30 34 30 36 6		66 7 7 7 7 7 7 7 7 7 7 7 7 7 7 7 7 7 7	66 68 69 70 71 72 75 76 78	77 11 7 8 10 4 4 4 4 7 7 10 10	108 108 108 110 110 110 110 1112 143 16 16 117 118	103 108 109 109 109 109 109 109 109 109		45 14 46 14 47 14 48 14 49 14 50 15 51 15 53 15 55 15
Periods Licence M 862 844 806 811 822 877 833	182 FRA ITA SPA KEN ARC POL CAN	Players NCE, L. LY, M. NYA, O. CENTINA, P. AND, Q. IADA, R. (CAP)	× [№] 3 × / 4 × / 5 6 × / 7 × / 8 × /	Fouls 1 2 3 4 5 3		25 21 4 28 29 11 29 21 29 29 21 10 36 31 31 36 33 35 32 33 34 34 34 36 38 33 36 37 31 38 38 31 11 38 34 38 31 34 40 40 40		66 7 7 7 7 7 7 7 7 7 7 7 7 7 7 7 7 7 7	66 68 69 71 71 75 76 78 79 80	777 8 10 4 4 77 10 3	108 108 110 110 1112 112 113 112 116 117 118 120	103 108 109 109 109 109 109 109 109 109		45 14 46 14 47 14 48 14 49 14 50 12 51 15 52 15 53 15 56 15 56 15 57 15 58 15 59 15 50 15 58 15 59 15 50 16
Elicence N 862 844 806 811 822 877 833 832	182 FRA ITA SPA KEN ARC POL CAN PEA MAI	Players NCE, L. LY, M. IN, N. NYA, O. CENTINA, P. AND, Q. IADA, R. (CAP) RU, S. LAYSIA, T.	No ^{Page} 3 ⊗/ 4 × 1 5 6 ⊗/ 7 × 1 8 ⊗/ 9 ⊗/ 11 × 1 14 ⊗	Fouls 1 2 3 4 5 3	Scores	25 22 4 28 29 11 29 21 29 29 21 10 38 31 31 32 33 35 32 33 34 34 34 36 38 38 4 37 38 38 38 34 40 40 40 Period 1 1 1		66 7 % 7 • 7 • 7 • 70 71 70 71 70 71 70 71 70 71 70 71 70 71 70 70 71 70 70 71 70 70 70 70 70 70 70 70 70 70 70 70 70	66 68 69 70 71 71 72 75 76 76 78 79 80 21	7 11 7 8 10 4 4 4 4 4 7 7 10 3 Pe	108 108 110 110 112 112 112 112 112 115 116 117 118	103 108 109 109 109 109 109 109 109 109		45 14 46 14 47 14 48 14 49 14 50 12 51 15 52 12 53 12 54 12 55 16 56 12 57 12 58 15 58 15 59 15
Periods Licence N 862 844 806 811 822 877 833 832 837 832 839 933	182 FRA ITA SPA KEN ARC CAN POL CAN PEA MAI	Players NCE, L. LY, M. IN, N. NYA, O. CENTINA, P. AND, Q. NADA, R. (CAP) RU, S. LAYSIA, T. HOLLAND, U.	No ^{Page} 3 ⊗/ 4 × 1 5 6 ⊗/ 7 × 1 8 ⊗/ 9 ⊗/ 11 × 1 14 ⊗	Fouls 1 2 3 4 5 2 3 4 5 2 3 4 5 2 3 4 5 2 9 9 8 8 2 9	Scores	25 22 4 28 4 11 22 11 22 29 22 10 38 30 31 3 35 32 33 36 33 36 33 36 33 38 30 11 38 30 11 39 30 11 30		66 7 7 7 7 7 7 7 7 7 7 7 7 7 7 7 7 7 7	66 68 69 70 71 71 72 75 76 77 78 79 20 21 20 5		108 108 109 110 110 110 110 110 110 110 110 110	103 108 109 109 109 109 109 109 109 109		45 14 46 14 47 14 48 14 49 14 50 12 11 15 22 15 53 15 54 15 55 16 56 12 57 15 58 12 59 15 59 15 50 16 59 15 50 16
Periods Licence N 862 844 806 811 822 877 833 832 839 933 977	182 FRA ITA SPA KEN ARC CAN POL CAN PEA MAI	Players NCE, L. LY, M. NYA, O. CENTINA, P. AND, Q. NADA, R. (CAP) RU, S. LAYSIA, T. HOLLAND, U. GREECE, V.	No ^{Page} 3 × / 4 × / 5 6 × / 7 × / 9 × / 11 × / 14 ×	Fouls 1 2 3 4 5 2 3 4 5 2 3 4 5 2 3 4 5 2 9 9 8 8 2 9	Scores Extra Final Sco	25 21 4 28 11 21 12 29 13 34 33 34 34 34 36 34 37 33 38 34 4 37 38 34 40 40 Period 3 Periods re: Team		66 7 7 7 7 7 7 7 7 7 7 7 7 7 7 7 7 7 7	66 69 70 71 72 75 76 77 78 79 20 21 20 20 20 20	7 11 7 7 7 7 7 7 7 10 3 10 10 10 10 10 10 10 10 10 10	108 108 108 109 110 110 110 110 110 110 110	108 108 109 109 109 109 109 109 109 109	1 1 1 1 1 1 1 1 1 1 1 1 1 1 1 1 1 1 1	45 14 46 14 47 14 48 14 49 14 50 12 11 12 12 15 13 12 14 14 50 12 51 15 53 15 56 12 57 15 59 15 50 16 B 1
Periods Licence N 862 844 806 811 822 877 833 832 839 933 977	1 & 2 No FRA ITA SPA KEN ARC POL CAN POL CAN PEA MAI Coach: Coach: Coach: Coach:	Players NCE, L. LY, M. NYA, O. CENTINA, P. AND, Q. IADA, R. (CAP) RU, S. LAYSIA, T. HOLLAND, U. GREECE, V. Mest	No [№] 3 × 1 4 × 1 5 6 × 1 7 × 1 8 × 1 9 × 1 11 × 1 14 × UMolla	Fouls 1 2 3 4 5 3 3 9 9 8 8 2 9 8 8 2 9 8 8 2 8 2	Scores Extra Final Sco	25 21 4 28 11 21 12 29 13 31 29 21 10 38 34 34 35 33 36 34 37 38 38 34 40 40 Period 3 Periods re: Team winning team		66 7 7 7 7 7 7 7 7 7 7 7 7 7 7 7 7 7 7	66 68 69 71 71 75 76 76 78 79 90 20 50 20 75 75 76 78 79 90 20 20 75 75 76 75 76 76 75 76 77 75 76 76 77 76 77 75 76 77 70 77 70 77 70 77 70 70 70 70 70 70	7 7 7 7 7 7 7 7 7 7 7 7 7 7	108 108 108 109 110 110 110 110 110 110 110	108 108 109 109 109 109 109 109 109 109	11 11 11 11 11 11 11 11 11 11 11 11 11	45 146 144 46 144 47 14 48 14 49 14 50 15 51 15 53 15 55 15 55 15 56 15 56 15 56 15 56 15 56 15 56 15 56 15 57 15 58 15 59 159
Periods Licence N 862 844 806 811 822 877 833 832 832 839 933 977 Captain in	1 & 2 No FRA ITA SPA KEN ARC POL CAN POL CAN POL CAN Coach: Assistant Coach: Coach: Coach: Case of Pro	Players Players NCE, L. LY, M. NYA, O. CENTINA, P. AND, Q. IADA, R. (CAP) RU, S. LAYSIA, T. HOLLAND, U. GREECE, V. Metest NAME	No mm 3 × 1 4 × 1 5 6 × 1 7 × 1 9 × 1 11 × 1 14 × UHolla	Fouls 1 2 3 4 5 3 3 9 9 8 8 2 8 2 8 2 8 2 8 2 8 2 8 2 8	Scores Extra Final Sco	25 22 4 28 11 21 12 29 13 30 31 31 35 32 33 34 34 34 35 32 36 34 36 34 38 34 40 40 Period 1 Periods Periods re: re: Team winning tea LIC.		66 7 7 7 7 7 7 7 7 7 7 7 7 7 7 7 7 7 7	66 68 69 71 71 75 76 76 78 79 80 75 76 78 79 80 75 76 78 79 80 75 76 76 75 76 76 75 76 76 77 76 76 77 76 76 70 70 70 70 70 70 70 70 70 70 70 70 70	7 7 7 7 7 7 7 7 7 7 7 7 7 7	108 108 108 109 110 110 110 110 110 110 110	108 108 109 109 109 109 109 109 109 109	1 1 1 1 1 1 1 1 1 1 1 1 1 1 1 1 1 1 1	45 146 144 46 144 47 14 48 14 49 14 50 15 51 15 53 15 55 15 55 15 56 15 56 15 56 15 56 15 56 15 56 15 56 15 57 15 58 15 59 159
862 844 806 811 822 877 833 832 832 839 933 977	1 & 2 No FRA ITA SPA KEN ARC POL CAN PEA MAI Coach:	Players NCE, L. LY, M. NYA, O. CENTINA, P. AND, Q. IADA, R. (CAP) RU, S. LAYSIA, T. HOLLAND, U. GREECE, V. Mest	No [№] 3 8/ 4 × 1 5 6 8/ 7 × 1 8 8/ 9 8/ 11 × 1 148 UMolla SIG WE	Fouls 1 2 3 4 5 3 3 9 9 8 8 2 9 8 8 2 9 8 8 2 8 2	Scores Extra Final Sco Name of v	25 22 4 28 11 21 29 22 10 38 31 34 35 32 36 34 37 38 38 38 11 38 38 38 11 38 38 38 11 38 38 38 11 38 29 21 138 34 38 38 11 38 40 40 Period 3 Periods re: Team winning tea LIC. 11/3 38		66 7 7 7 7 7 7 7 7 7 7 7 7 7 7 7 7 7 7	66 68 69 71 71 75 76 77 76 78 79 70 75 76 78 79 70 75 76 70 75 76 70 75 76 70 75 76 77 75 76 70 75 76 70 71 77 75 76 70 70 70 70 70 70 70 70 70 70 70 70 70	77 77 77 7 7 7 7 7 7 7 7 7 7	108 108 108 109 110 110 110 110 110 110 110	108 108 109 109 109 109 109 109 109 109	11 11 11 11 11 11 11 11 11 11 11 11 11	45 146 144 46 144 47 14 48 14 49 14 50 15 51 15 53 15 55 15 55 15 56 15 56 15 56 15 56 15 56 15 56 15 56 15 57 15 58 15 59 159

ORGANISER'S COPY

ETBALL ENGLAND OFFICIAL SCORESHEET

BE Traditional Scoresheet

Time 14-:15 Date 10.09.2016 Match No 02

STATISTICIANS .

Referee EUROPE, W. Umpire 1 AFRICA, X. Umpire 2 ASIA, Y.

				TT		FIRST	HALF SCO	DRE	T	-	SE	COND	ALF S	CORE		T	OVER	FIME SC	CONF
Team	Ą:	COMMISSIONE	RS	1	3 1	1 .	1	M		A	M	B	F	M	4		_	M	
		WHITE		2	21	7	2-	X-		35	X	36		X	-		-	X	-
Colour:	3 4		A PARTY COLOR	2	12	9:			li	R	-	-		+					
Team Fou	ls	Period 1 56	246	6	43		11		-		2	1		-	П	-			
1		2 314			-	11	4-	+++	+	$\left \right $	-			+	$\left \right $	+	+	-	5
		Period 3 24	7 4 23610	6	6	129			6	4	3	T	++	+	+	+	+	-	
Time-outs				4	8 5	5	11		6	12		+	H	1	††	1			
Periods	1&2	8 384 39	10 Extra		6	710					56	HE							
1.	100				-	7-			17	46	-	-		-				-	
Licence	No	Players	No reamber 1 2 3 4 5	1	1	+	++	+++			61	2 E		+		+	$\left \right $	+	_
304	2 04	Inth A (CAD)	4 X 4	e	2		++	1.1	2	-	76	10		+	H	+	$\left \right $	+	
319	IN	DIA, B. (CAP)	5×22		7	10 12	1		+			-		1	11	1			
306	NIN	DONESIA, C.	6×	2	b						3	19							
323	BR	AZIL, D.	780	<u>II</u>	88				-		1	50				_		_	
309		GERIA, E.	8	· #	6		1-1-		6	1	8	-		+-	\vdash	-	\vdash	-	_
336	RU	ISSIA, F.	985473		9	514		+++	6	1		-		+-		+	$\left \right $	+	-
374		PAN. G.		. 01	-	217	++	+++			1 1			+-		+-		+	
36		pleting the Scoresheet for tw match	o-legged (aggregate score)	9			++		12	5	0	P		1	+	+		+	-
		ng to FIBA Rules, for matches	played over two legs, no		1	419			T		9	E		T	-				
0\	vertime is	played should the score be ti	ed at the end of the first leg.	6	31							18							
		tuations the scoresheet is con		6	-	()Z	2		10	575	-		-	1				_	_
94	way as ar	ny other game however the na entered as ' <mark>-</mark> ' in the footer o	110	6	63			+++-	W	57.		1		-				+	-
	Crack		the scoresneet.	H	+	102		+++	62	20	-11	60		+	-	+	+	+	-
	Comple	ting the scoresheet for the se	cond leg of a two-legged	4	=4	TUE		+++	物		-	-	-	-		1-		+	-
eam B		match. oresheet is a record for each i		44	T		++-		1		19	62			+		-	-	1
		lity of the organising body to (11		426						165							1
		each team. Therefore, regard		NA	86				10		F								
	the nam	e of the team that won the <u>se</u>		14	-	11 27					0 11	67	-		-		-+-	-	+
eam Fouls		footer of the score Example	sheet. 2369	A	- 1	11 28			-7	67	10	70			-	+		+	-
		1 st Leg: Commissioners 80-	75 Statisticians	Je		1030			17	18	19	10		+	+	+	+	+	+
		2 nd Leg: Statisticians 94-92		92	38	105			7	B	1		-		+		+	+	1
ime-ours		regate Score: Commissioners			T	1532					04	72							1
a si a si a	161	h Commissioners won on aggi ed as the name of the winnin		93	69	0			(1)	72	1								
15	sun enter	the second le	~		11	11.35				-	6	73	-				-	-	+
Licence N	0	Players	No net	.++	+				1	-	6	24	-		-		-	+	+
81.7		Entering Overtime when the	score is NOT tied	++	+		\vdash		4	1	+	++		\vdash	+	+		+	+
862	strength balance-	Example 1 st Leg: Commissioners 73-	80 Statisticians	H	1				11	+	+	\square	1		1	11	+	1	†
806	SP	2 nd Leg: Statisticians 77-84		H		1			11	T	T			\square	1		T		T
81		regate Score: Commissioners									1								
\$22		second-leg will enter overtim tion, continue the scoresheet			·					-	+-		_		-		-	-	+
D 4	this situa	score was tied at the end			-	1			++	-	-		-	$\left \right $	+	++	+	+	+
83	till record	I the name of the winning tea		++		-4			+		+	\vdash	+	$\left \right $		+	+		+
837	MA	second leg.	40	+	-	+			++	+	+	+	+	\vdash		+	+	+	t
021	1474		1101	-		-	1		1.1	1	1	11	1	11	1		T	T	T
				Scores		Period 1	1 1	17 1	B_2	1	27	Period	IZ A	1	8	6	15	5	
				410		Period 3	1	7	· 2	0	47	Period	14 A	2	2	B	18	2	2
9.33		HOLLAND, U. ,	Hollad	-		Overtime	A -		3 -	-				7				1.00	-
777	Assistant Reach:	AREECE , V. U	10000001	· Final St	core:		V	m A 74	-				Team B	-1	T	÷.			
ptain in cas	e of Protest	-		Name	of winni	ing team:			-	_	_			_		(15:	40))
-	LIC. NO	NAME .	SIGNATURE	TT			C. NO		N	AME			T		SI	GNATU		10	1
fores	1007	EUROPE, W.	NEURODE	Sco	over	11	33	NORT	Η,	M.				M	N	ON	~	-	
		AFRICA, X.	oraflera	Tie	nakeepe			SOUT						(1)	Po	al	h	1	
npire 1	1033	and a second sec						WEST						-	-	-			

ENG B	E Runni	mple 2 ing Sco	reshe	et et	P 2016 RS	Tim v	• <u> </u>	4:	<u>15</u> ح		10.0 Ticu	1.15		ch No 🤇	02
	Ven	ue <u>E/S, S/</u>	HEFFIE	20	Referee [EURO	PE,	W	Um	pire 1 <u>A</u>	FRICA	<u>×</u> .	Umpire 3	2_AS	A,
'eam A:	COMN	ISSION	ERS			Fig.			2.93	RU	NNING	s sco	ORE		2
eam Fouls		Period 1		2			1	4	В	A	в	A	В	A	B
		Period 3	XX=	4			-	1	1	64	• 8	81	81	121	
me-outs				Future			1	2	3	43	42	82	82	122	
riods 1	&2	384	1710	Extra			-	4	1	44	44	84	84	123	
	1		-		Fouls	-	6	5	5	7 45	46 10	85	85	125	
icence No		Players		No Parer in 1	2 3 4 5	5	P	6	86	46	46	86	86	126	
304	CHINA .	A. (CAP))	480	H		11	1	7	5 1	47	87	87	127	+ +
319	1.	B.	1	5 8	P	-	14	8	84	6 -	18 04	88	88	128	128
306	INDONE			6×-		-	12	8	9	6 .	• 3	89	89	129	129
323	BRAZIL,			7XP		•	7		10	50		90	90	130	130
309	NIGERIA			8-				11	19	51	51	91	91	131	131
336	RUSSIA,			9 XP	BBP		10	32	10 8	12 2	\$2 8	92	92	132	132
374	JAPAN,			10×				13	18 8	53	53	93	93	133	133
366	MEXICO.	Н.		IIXP			5	14	14	10%	51 8	94	94	134	134
381	GERMAN	1Y.1.		28		1		15	15	55		95	95	135	135
344 ⁽⁹)- Completing t	he Scoresheet fo mat		ed (aggre	gate score)	- ·		16	16 (9	56	56 9	96	96	136	136
	According to FIE	BA Rules, for mat		d over two	legs. no	1	5)	61	17	(I) F	57	97	97	137	
	rtime is played s	should the score	be tied at t	the end of	the first leg.	-		18	18 11	58	\$3	98	98	138	
		the scoresheet i				1	4	18	19	59	59	99	99	139	
w		game however t				4		20	20 11	(2)	11	100		140	
eam B:	STATI	l as ' <mark>-</mark> ' in the foo		coresneet.			0	21	09	61		101	101	141	
	Completing the	scoresheet for t		leg of a tw	o-legged	Y	Q	2	22	62	\$9	102	102	142	
am Fouls			ch.	2	XXE	A	10	2		De	63	103		143	
		is a record for e				IA	10	2	24	64	64	104	104	144	144
200 A		e organising boo				$ \rangle$		25	25	10 58	19	105		145	
10-00 S		m. Therefore, re team that won t	-			1	4	20	26	66	66	106	106	146	
riods 1	ine name of the	footer of the		- Au u	eu in the		1	-	21		68	107	108	147	
		<u>Exam</u>	ple		Fouls	-	111	29	29	4	69		109	140	
icence No		g: Commissioner			rouis		1	29	30	70	208		110	140	
2/0		g: Statisticians 9			2 3 4		p	31	36		71		111	150	
862 844 Ever	n though Comm	core: Commissic issioners won or	aggregate	scorer (ST	ATISTICIANS'		15	32	32	101	21	-	112	152	
e of is st	ill entered as th	e name of the w	inning tean	n on the sc	oresheet for		ho.	33	38 9	73	17		113	153	
	VENIXA	the seco	nd leg.	LAR	0			34	34	46	6		114	154	
811 822	RENYA,	TALA P		7 2 6			In	G	35	75	75	-	115	155	
871		Overtime when		is NOT tie	d		Per l	36	009		N ₁₆		116	156	
833	Lat - And A Land	<u>Exam</u> g: Commissioner		tisticians			4	37	37	1.17	7		117	157	157
832		g: Statisticians 7				-	1	38	38	78	78	118	118	158	158
839		core: Commissic			cians)		11	38	38		79	119	119	159	159
	the second se	leg will enter ov					"	40		80	80	120	120	160	160
In th		ntinue the scores			s though the	Scores	Per	iod 1	AY	7 1	21	Period 2	A /	8 B	15
Sti	the second se	re was tied at th ne of the winnin			hat won the			iod 3	A	7		Period 4			18
933	International Advancements		Contraction of the local division of the loc	1 11	7	Ex	tra Pe	riods	A -	T E			1070		
977	Coach: GRE	ECE, V.	. 07	101124	a	Final S	core:	Tea	m A	7	4	Team B		74	
ptain in cas	e of Protest				-	Name o	of win	ning	team:		-				:40)
	IC. NO	NAME		SIGN	ATURE			-	IC. NO	12.00	NAME	1.1	1	SIGNATUR	E
feree / (007 EURO	PE, W.		WEL	pe	Scorer			33		TH. M		M	Not	1
	33 AFRI			AAA	2rca ·	Timekee	per	11	44	Sou	TH . D		800	out	_
											T.G.				

ORGANISER'S COPY

EXAMPLE SCORESHEET 3

Tournament Directors V Members of the Jury

This example is an example of a Complex Game Scenario.

In this example a team does not present five players ready to play 15 minutes after the scheduled start time.

SCORESHEET FORMATS								
Basketball England	Basketball England			<mark>FIBA</mark>				
Traditional	Running	FIBA Scoresheet	IWBF Scoresheet	<mark>Digital</mark>				
Scoresheet	Scoresheet			<mark>Scoresheet</mark>				
×		×	×	×				

	MATCH INFORMATIO	N				
Team A	Tournament Directors	Vest Colour: White				
Team B	Members of the Jury	Vest Colour: Brown				
Competition	Officials' Cup 201 <mark>6</mark>					
Date	10 th September 2016					
Tip-off Time	19:45					
Game No.	03					
Venue	EIS, Sheffield					
Commissioner	Ireland, D. <mark>(IRE)</mark>					
Crew Chief	England, L. <mark>(GBR)</mark>					
Umpire 1	Scotland, E. <mark>(GBR)</mark>					
Umpire 2	Wales, C. <mark>(GBR)</mark>					
Scorer	North, M.					
Assistant Scorer	East, S.					
<mark>Timer</mark>	South, B.					
Shot Clock Op.	West, J.					

		TEAN	1 LISTS		
Licence No.	Player's Name	No.	Licence No.	Player's Name	No.
	TOURNAMENT DIRECTORS	5		MEMBERS OF THE JURY	
950	Blue, A.	2			
951	Red, B.	7			
952	Green, C.	11			
953	Yellow, D.	13			
954	Purple, E.	17			
955	Brown, F.	26			
956	Black, G,	42			
957	White, H.	96			
996	Gold, I.	Coach			Coach
		A.Coach			A.Coach

	PLAY-BY-PLAY GAME SCRIPT	
Game Time	Action	Note No.
<mark>-40:00</mark>	Team A present their team list to the Scorer	
-10:00	The scorer receives the following information:	
	Captains: Team A- 11 (Court Captain: No. 2)	
	Starting 5: Team A- 2, 13, 26, 42, 96.	
	Coach A signs the scoresheet	
19:45	SCHEDULED TIP-OFF TIME	
+15:00	At 20:00, 15 minutes after the scheduled tip-off time, and after receiving no	
	communication from Team B, the Crew Chief awards the game to Team A due to Team B	
	being unable to field five players ready to play 15 minutes after the scheduled tip-off time.	
	Game Ends	
	Score: Team A- 20; Team B- 0	
	Time: 20:00	
	Post-Game	
+2:00	The Table Officials sign the scoresheet	
+2:30	The Umpires sign the scoresheet	
+3:00	The Crew Chief signs the scoresheet officially ending the officials' involvement in the game	

NOTE:

For this example, only the Basketball England Scoresheet is shown. Completing the other scoresheet versions are completed identically to the one shown on the next page.

BASKE		Competition OFFI	CIALS'	CU	P	2016	6	Time_	20	:0	0 Dat	10.		6 Mat	ch No	
			1. 1. 1							243.0	A 6	A. Y. Y.	4			
'eam A	: To	URNAMENT	DIRE	CTO	ok	25		1	3.35		RU	NNI	NG SCO	ORE	·	
eam Fou	Is	Period 1 1 2'	3 4 2	1	2	3 4			A	В	A	B	A	B	A	B
	1.8	Period 3 1 2	3 4 4	1	2	3 4		· [1	1	41		- 81	81	121	121
ime-outs		÷			_		· .		2	2	, 42	1 -	82	82	122	122
eriods	182	3&4	Extr	a			1	ŀ	3	3	43		83	83	123	123
	1		11	1	F	ouls	-		5	5	45		85	85	124	124
Licence N	0	Players	No	1		3 4	5	t	6	6	46	46	86	86	126	126
950		, A.	20	Q					7	7	47	+ +	. 87	87	127	127
951	RED.	8.	7			-	_	-	8	8	48		88	88	128	128
952	GREE	EN, C. (CAP) OW, D.	11		-	-	-	1.	9	9	49	49	. 89	89 90	129	129
953	Dug	DW, D.	13 ×	4	\vdash	-	-	F	10	10	50	50	90	90	130	130
954 955		NN. F.	260	0				ŀ	12	12	52		92	92	132	132
956	BLAC	K. C.	420					F	13	13	53		93	93	133	133
957	WHIT	E, H.	960					t	14	14	54	54	94	94	134	134
1.01				1				E	15	15	55		95	95	135	135
					N			E	16	16	56		96	96	136	136
						X	_		17	17	57	57	97	97	137	137
001			10 dry	1.	4	+	N	ŀ	18	18	58	58	98	98	138	138
996	Assistant	FOLD, 1.	God	-		-		ŀ	19	20	60		100	99	139	139
eam E	Ceach		-		2.			1	20	21	61	61	100	101	140	141
Juint	ME	MBERS OF	THE J	UK	r			t	22	22	62	62	102	102	142	142
am Foul	s	Period 1 1 2	3 4 2	1	2	3 4		t	23	23	63	_	103	103	143	143
				_		_		Ľ	24	24	64	64	104	104	144	144
		Period 3 1 2	3 4 4	1	2	3 4		ŀ	25	25	65	65	105	105	145	145
me-outs eriods	100 [3&4	Extra			-		H	26	26	66	66	106	106	146	146
eriods	iaz L	304	Extra	•				ŀ	28	28	68		107	107	147	148
	1			I	Fo	ouls	-	ŀ	29	29	69	69	109	109	149	149
Licence N	•	Players	No	1		3 4	5	t	30	30	70	70	110	110	150	150
		1							31	31	71	71	111	111	151	151
							_	F	32	32	72	72	112	112	152	152
	-	-/`\-		+	-	-	-	- -	33	33	73	73	113	113 114	153	153
		7			-	-	-	ŀ	34	34	74	74	114	114	154	104
	-	St		+	+	-	-	ŀ	36	36	76	1.4	116	116	156	156
	1	1						F	37	37	77	77	117	117	157	157
		5						T	38	38	78	78	118	118	158	158
		า้						Ľ	39	39	79	79	119	119	159	159
	A						-		40	40	80	_	120	120	160	160
	1			-	-		S		Period 1 Period 3	A			Period 2 Period 4		B	
	Coach:			1	-	+	-		Period 3	A	i		-enod 4	~	B	
-	Assistant Coach:				+	1	F		re: Tea			0	Team B	-	0	
ptain In c	ase of Protes	st											MENT	_	ECTO	RS
	LIC. NO	NAME		IGNA			1		L	C. NO	- vors	NAM	E	-	SIGNATUR	E
	1246 0	NGLAND, L.	N	E/	al	ano	s	corer		342				E	h	
feree	1290 E														-	-
		COTLAND, E.		Ŧ	X	_	TI	mekeepe	13	361			RGH.S W.	8		•

- 1

AT 20:00, 15 MINUTES AFTER THE SCHEDULED TIP-OFF TIME OF 19:45, AND AFTER RECEIVING NO COMMUNICATION FROM TEAM B (MENBERS OF THE JURY), THE MATCH, 03, WAS AWARDED TO TEAM A (TOURNAMENT DIRECTORS) DUE TO TEAM B BEING UNABLE TO FIELD 5 PLAYERS READY TO PLAY 15 MINUTES AFTER THE SCHEDULED TIP-OFF TIME

THE RESULT WAS ENTERED AS 20-0 TO TEAM A IN ACCORDANCE WITH FIBA RULES ARTICLE 20.

LEngland

REFEREE

Reverse of Scoresheet

EXAMPLE SCORESHEET 4

Classifiers V Referee Supervisors

This example is based on an international wheelchair basketball game.

It explains a couple of slight differences when completing the scoresheet for a wheelchair basketball game. A number of new principals are introduced in this slightly more complicated scoresheet. These include: unsportsmanlike fouls, technical fouls on Team Bench Personnel, technical fouls during intervals of play, cancelling of equal penalties and game disqualifications.

	S	CORESHEET FORMAT	S	
British Wheelchair Basketball Traditional Scoresheet	Basketball England Running Scoresheet	FIBA Scoresheet	IWBF Scoresheet	FIBA Digital Scoresheet
	\mathbf{X}	\mathbf{X}		

	MATCH INFORMATIO	N					
Team A	Classifiers	Vest Colour: Yellow					
Team B	eferee Supervisors Vest Colour: Purple						
Competition)fficials' Cup 201 <mark>6</mark>						
Date	10 th September 2016						
Tip-off Time	15:30						
Game No.	O4						
Venue	EIS, Sheffield						
Commissioner	Commissioner, Z. <mark>(GBR)</mark>						
<mark>Crew Chief</mark>	Referee, A. <mark>(AUS)</mark>						
Umpire 1	Referee, B. <mark>(USA)</mark>						
Umpire 2	Referee, C. <mark>(FRA)</mark>						
Classifier	Classifier, Y. (ESP)						
Scorer	North, M.						
Assistant Scorer	East, S.						
Timer	South, B.						
Shot Clock Op.	West, J.						

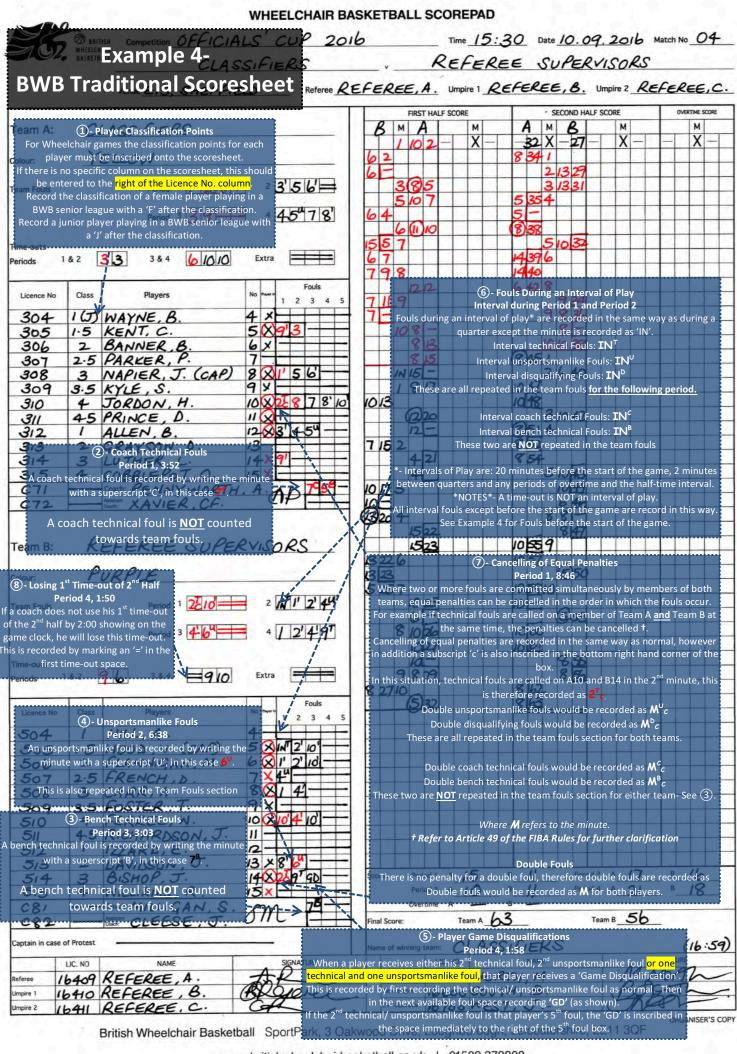
		TEAN	1 LISTS		
Licence No.	Player's Name	No.	Licence No.	Player's Name	No.
	CLASSIFIERS			REFEREE SUPERVISORS	
304	Wayne, B. (1- Junior Player)	4	504	Hill, A. (1)	4
305	Kent, C. (1.5)	5	505	Wood, V. (1.5)	5
306	Banner, B. (2)	6	506	Flannigan, M. (2)	6
307	Parker, P. (2.5)	7	507	French, D. (2.5)	7
308	Napier, J. (3)	8	508	Carr, A. (3)	8
309	Kyle, S. (3.5)	9	509	Foster, T. (3.5)	9
310	Jordan, H. (4)	10	510	Ferrel, W. (4)	10
311	Prince, D. (4.5)	11	511	Richardson, J. (4.5)	11
312	Allen, B. (1)	12	512	Izzard, E. (1)	12
313	Grayson, D. (2)	13	513	Davidson, J. (2)	13
314	Luther, L. (3)	14	514	Bishop, J. (3)	14
315	Cobblepot, O. (4)	15	515	Williams, R. (4)	15
C71	Pennyworth, A.	Coach	C81	Milligan, S.	Coach
C72	Xavier, CF.	A.Coach	C82	Cleese, J.	A.Coach
	Player	's Classificatio	n is shown in	brackets	

	PLAY-BY-PLAY GAME SCRIPT	
Game Time	Action	Note No.
<mark>-40:00</mark>	Both coaches present their team lists to the Scorer	1
-10:00	The scorer receives the following information:	
	Captains: Team A- 8; Team B- 5	
	Starting 5: Team A- 5, 8, 10, 11, 12; Team B- 5, 6, 8, 10, 14.	
	Both coaches sign the scoresheet	
	Period 1	
10:00	The Teams line up for the tip-off in the directions Team B shooting towards the left of	
	the scorer's table and Team A shooting to the right.	
	Game tips off, possession is controlled by Team A	
9:51	A10 scores 2 points	
9:34	B6 is fouled by A8 in the act of shooting a 2 point shot, the basket is successful	
	B6 misses the free throw	
8:46	Technical fouls are called on A10 and B14 for verbally abusing each other	$\overline{\mathcal{O}}$
7:59	Team A is granted a time-out	
7:44	A8 scores 3 points	
5:26	A10 scores 2 points	
5:02	B6 scores 2 points	
4:42	B8 leaves the game and is substituted by B7 and B14 leaves the game and is substituted by	
	B15	
	(Current players on court B5, 6, 7, 10, 15)	
4:11	A11 scores 3 points	
3:52	Coach A is charged with a technical foul for swearing at the official	2
	B15 scores the resulting free-throw	
3:22	B6 scores 2 points	
2:53	B12 is fouled by A10	
2:31	B7 scores 2 points	
2:12	A10 leaves the game and is substituted by A15 (Current players on court A5, 8, 11, 12, 15)	
2:00	A12 scores 2 points	
1:52	Team B is granted a time-out	
1:20	B7 is fouled by A5 in the act of shooting a 2 point shot, the basket is successful (4 th team	
	foul)	
	B7 misses the free-throw	
0:47	A8 is fouled by B10 in the act of shooting a 2 point shot, the shot does not enter the basket	

	A8 misses the 1 st free-throw	
	A8 scores the 2 nd free-throw	
0:20	A8 scores 2 points	
0:00	Period 1 Ends	
	Score: Team A- 15; Team B- 11	
	Interval between Period 1 and Period 2	
	Frustrated with his team's performance during Period 1, B5 damages an advertising board and is	(6)
	charged with a technical foul	
	Period 2	
10:00	There are no substitutions during the interval between Period 1 and Period 2 A15 misses the free-throw as a result of the technical foul on B5	
10:00	Period 2 begins with Team A possession at the centre line as a result of the technical foul on B5	
9:50	A8 scores 2 points	
9:22	B10 scores 2 points	
9:01	A12 is fouled by B6 in the act of shooting a 3 point shot, the basket is successful	
	A12 misses the free throw	
8:54	A5 leaves the game and is substituted by A4 (Current players on court A4, 8, 11, 12, 15)	
8:39	B7 scores 2 points	
8:11	A4 is fouled by B6 in the act of shooting a 2 point shot, the shot does not enter the basket	
	A4 scores the 1 st free throw	
7.40	A4 misses the 2 nd free-throw	
7:48	Team A is granted a time-out	
7:22	B10 is fouled by A12 in the act of shooting a 2 point shot, the basket is successful B10 misses the free-throw	
7:02	B6 leaves the game and is substituted by B13 (Current players on court B5, 7, 10, 13, 15)	
6:55	B13 scores 3 points	
6:38	A15 is fouled by B7 whilst making no attempt for the ball, an unsportsmanlike foul is called (4 th	(4)
0.50	team foul)	9
	A15 makes both free-throws	
	A4, 11, 12 and 15 are substituted for A5, 6, 9 and 10 (Current players on court A5, 6, 8, 9, 10)	
5:22	B10 is fouled by A8	
4:22	Team B is granted a time-out	
4:09	B13 is fouled by A8 in the act of shooting a 2 point shot, the basket is successful	
	B13 scores the free-throw	
3:30	B5 scores 2 points	
3:20	A10 scores 2 points	
3:03	A technical foul is charged to the Team B bench for persistently questioning officiating decisions A6 misses the free throw	3
2:27	At misses the free throw A10 is fouled by B13 in the act of shooting a 3 point shot, the shot does not enter the basket	
2.27	A10 makes the 1 st free-throw	
	A10 makes the 2 nd free-throw	
	A10 misses the 3 rd free-throw	
1:55	B5 and B15 leave the game and are substituted by B8 and B9 (Current players on court B7, 8, 9, 10,	
	13)	
1:20	A8 scores 2 points	
0:51	B8 scores 2 points	
0:01	A5 scores 3 points	
0:00	Period 2 Ends	
	Score: Team A- 32; Team B- 27 Half Time Interval	
	Period 3	
	A5, 6, 8, 9 and 10 and B7, 8, 9, 10 and 13 enter the court to begin the second half	
10:00	Period 3 Begins	
9:30	A8 scores 2 points	
5.50		
8:44	B13 scores 2 points	

7:19	B10 is fouled by A5	
6:20	A5 is fouled by B10 in the act of shooting a 2 point shot, the shot does not enter the basket	
	A5 scores the 1 st free-throw	
	A5 misses the 2 nd free-throw	
6:06	A8 scores 3 points	
5:50	A technical foul is charged to the Team A bench for persistently questioning officiating decisions	
	B10 scores the free throw	
5:22	A8 leaves the game and is substituted by A14 (Current players on court A5, 6, 9, 10, 14)	
4:44	A14 is fouled by B13 in an unsportsmanlike manner	
	A14 scores both free-throws	
	Coach A is granted a time-out During the time-out B13 leaves the game and is substituted by B6 (Current players on court B6, 7, 8,	
	9 and 10)	
2:58	A6 scores 2 points	
2:22	B9 scores 2 points	
1:40	B8 is fouled by A14 in the act of shooting a 2 point shot, the basket is successful	
1.40	B8 misses the free-throw	
0:50	B10 scores 2 points	
0:00	Period 3 Ends	
0.00	Score: Team A- 42; Team B- 38	
	Period 4	
	The starting 5s of both teams return to the court to begin Period 4	
10:00	Period 4 Begins	
9:20	A8 scores 3 points	
9:09	B8 charges into A5. Team in control (Offensive) foul is called.	
8:26	B6 scores 2 points	
8:04	A10 is fouled by B5 in the act of shooting a 2 point shot, the basket is successful	
0.01	A10 scores the free-throw	
7:33	B10 scores 2 points	
6:26	A8 is fouled by B8 in the act of shooting a 3 point shot, the basket is successful	
	A8 scores the free-throw	
6:10	A8 scores 2 points	
6:00	B5 is fouled by A12	
5:25	B10 is fouled by A12 on a fast break with no other player in advance of the ball. An	
	unsportsmanlike foul is called.	
	B10 scores both free-throws	
5:16	B6 scores 2 points	
4:40	B5 leaves the game and is substituted by B13 (Current players on court B6, 8, 10, 13, 14)	
3:35	B13 is fouled by A10	
2:40	B8 is fouled by A10 in the act of shooting a 2 points shot, the shot does not enter the basket (4 th	
	team foul)	
	B8 misses the 1 st free-throw	
	B8 scores the 2 nd free-throw	
1:58	B14 falls out of his chair. Whilst on the floor he swears and gesticulates that he was fouled to the	(5)
	Official. A technical foul is called on B14 (4 th team foul) B13 and B14 leave the game and are substituted by B5 and B9 (Current players on court (B5, 6, 8, 9,	
	10)	
	A10 scores the free-throw as a result of the technical foul	
1:50	Team B is granted their first time-out of the second half	(8)
1:22	A10 scores 2 points	9
1:01	B5 scores 3 points	
0:50	A10 is fouled by B6 in the act of shooting a 2 point shot, the basket is successful	
0.00	A10 misses the free-throw	
0:38	B5 scores 3 points	
	Team A is granted a time-out	
0:34	A10 is fouled by B10 to stop the game clock. A10 shoots 2 free-throws as a result of team fouls	
	A10 scores both free-throws	

	Team B is granted his final time-out	
0:18	B8 is fouled by A10 in the act of shooting a 2 point shot, the basket is successful.	
	This is A10's 5 th personal foul, he is replaced by A15. (Current players on court A5, 8, 11, 12, 15)	
	B8 scores the free-throw	
	Team A is granted his final time-out	
0:06	A8 is fouled by B5. A8 shoots 2 free-throws as a result of team fouls	
	A8 scores both free-throws	
0:00	Games Ends	
	Score: Team A- 63; Team B- 56	
	Time: 16:59	
	Post-Game	
+2:00	The Table Officials sign/ inscribe their name on the scoresheet	
+2:30	The Umpires sign the scoresheet	
+3:00	The Crew Chief signs the scoresheet officially ending the officials' involvement in the game	



www.britishwheelchairbasketball.co.uk | 01509 279900

Example		SCOR	ESHE	ET						
IWBF Score	sheet		Team B	RE	FERE	E SUF	ERVI	SORS	5	
DEFICIALS	e: 10.09.2016 Time: 15:3	O Refer		REE,	A. (AUS)ump	pires: REA	EREE.E	s. (usi)	REFERE	E.C.(A
e No: 04 Place: SH	EFFIELD (GBR)	Comm	issioner: C	OMM	SSIONE	2. Z. (GBP)	Classifier:	CLASS	FIER, Y	,(ESP
①- Player Classificat For Wheelchair games the classif player must be inscribed ont n the IWBF International Scoresh	ication points for each o the scoresheet.				13	RUNNIN	G SCOF	RE		
are entered, this column is inste player's classifica		1	A	в	A	в	A	в	A	в
	111		1	1	/ Interval d	s During an uring Perio	d 1 and Pe	eriod 2	121	121
s Players	No. Player Fouls	5			inning Score es for record		0.7	0.2	422	4.7.7
WAYNE, B.	4 X		4 P	lay* are	recorded in	the same v			er, i.e.: ¹²⁴	124
Period 1. 3:52			6	6	- 19/2	unsportsma			126	126
A coach technical foul recorded by writing 'C', foll	owed		10 1 The	se are a	/ Interva	al disqualify			127	127
by the number of free-thro	ws, in X		9		7 49	49	89	89	129	129
A coach technical for	Il is OTCPPB	P,	(1) 20 11	10	10 30	coach tech bench tech	50	50	130	130
NOT counted towar		Ξ	12 22	12	nese two are	31	51	21		132
team fouls.	13	Ξ/			ay are: 20 m					
COBBLEPOT. O.			betwee		ers and any p NOTE*- A tim					/al.**
: PENNYWORTH,	A. AD. C. B.	ЗX –	16	16	56	10 8	96	96	136	136
B: RE 8-Losing 1* Tim	ne-out of 2 nd Half	$\exists $	8 1	18	0 10 57	57	97	97 98	137	137 138
ne-outs Period	4, 1:50		.19	.19	10 50	59		.99	139	
out of the 2 nd half k		¥	(2) 20	28	3100	- Cancelling Peric	of Equal d 1, 8:46	Penalties	140	140
the game clock, he ou		٩.			r more fouls penalties ca	02	1 102	102	142	1474
E This is recorded by the first time	r marking an '=' in		200		ftechnical fo	uls are calle	ed on a me	ember of T	eam A <mark>and</mark>	1/12
	Player Fouls	7	Cancel	ling of e	the same t qual penalti	ime, the pe es are recor				commit
Players	^{NO.} in 1 2 3 4	5			by a subscrij n, technical f					
HILL, A. WOOD, V. (CAP)	4 5 8 Ti P. B	3	28	28		s therefore			148	148
4 - Unsportsmanlike Fouls	$6 \otimes P_1 P_2 P_1$	Ξ	8 7		ouble unspor Double disqu	0.0				149
Period 2, 6:38 smanlike foul is recorded by writ		E	30		are all repea					150 NS.51
by the number of free-throws, i	n this	=	6 0	32 1	O ouble coach	72 technical f		112 he record	152 Indias Car	152
case <mark>U</mark> 2. To recorded in the Team Foul Sec	tion.	E	33	33 34	ouble bench	technical f	ouls would	d be record	led as B c	153 154
17ZARD E	12 .	-	5 These	two are	NOT repeat	ed in the te	am fouls s	section for	either tear	n- See(
3 - Bench Technical Fouls	3 × /3 //2	-	36	+ Ref	er to Article	49 of the Fl	BA Rules	for further	clarificatio	156 n 157
Period 3, 3:03 echnical foul is recorded by writ		=	(8) 38	38	0 78	78 Doul	ble Fouls ⁸	118	158	158
ed by the number of free-throw		=	Ther		enalty for a ouble fouls					
ant coa this case B SE			14 *	20	ouble rouis	would be re	corueu as		rpiayers.o	160
nted towards team fouls.	//_2A_/7_B_/6	N	I Score:		eam A	63		am B	56	
Extra Periods A	• <u></u> •6	Nam	e of winni	(5)- Pl	ayer Game D Period 4	Disqualificat	tions RS	S		(16:59
	1111 -				Period 4 r his 2 nd tech	, 1.50		tsmanlike		
NORTH, M.	M.NoTh.				portsmanlik Disqualific	<mark>e foul,</mark> that				
EAST, S.	Sat .				ding the tech	nical/ unsp			normal.	31
SOUTH, B.	Book	If the 2 nd	technical/	unspor	lable foul spa tsmanlike fo	ul is that pla	ayer's 5 th f	foul, the 'G	D' is	
WEST, J.	west.				immediately					

EXAMPLE SCORESHEET 5

Referees V Umpires

This example is the most complicated of the examples in this manual. It introduces a number of more complicated game situations, these include: technical fouls before the start of Period 1, disqualifying fouls and fighting situations.

	S	CORESHEET FORMAT	S	
Basketball England	Basketball England			<mark>FIBA</mark>
Traditional	Running	FIBA Scoresheet	IWBF Scoresheet	<mark>Digital</mark>
Scoresheet	Scoresheet			Scoresheet
			\mathbf{X}	

	MATCH INFORMATIO	N
Team A	Referees	Vest Colour: Grey
Team B	Umpires	Vest Colour: Black
Competition	Officials' Cup 201 <mark>6</mark>	
Date	10 th September 2016	
Tip-off Time	17:45	
Game No.	05	
Venue	EIS, Sheffield	
Commissioner	Charge, IN. (POL)	
Crew Chief	Great, D. (ITA)	
Umpire 1	Call, R. (CHN)	
Umpire 2	Ref, L. (RSA)	
Scorer	Baxter, S.	
Assistant Scorer	Cash, W.	
Timer	Moore, T.	
Shot Clock Op.	Young, O.	

		TEAN	/I LISTS		
Licence No.	Player's Name	No.	Licence No.	Player's Name	No.
	REFEREES			UMPIRES	
114	Smith, A.	4	467	Robinson, N.	0
135	Jones, B.	6	479	Thompson, O.	2
117	Williams, C.	7	433	White, P.	5
119	Brown, D.	8	415	Hughes, Q.	6
121	Taylor, E.	10	411	Edwards, R.	7
125	Davies, F.	11	477	Hall, S.	8
133	Wilson, G.	12	406	Wood, T.	9
147	Evans, H.	15	494	Lewis, U.	10
139	Thomas, I.	16	444	Jackson, V.	14
106	Johnson, J.	21	416	Hill, W.	21
103	Roberts, K.	37	422	Ward, X.	33
111	Walker, L.	99			
642	Wright, M.	Coach	774	Baker, Y.	Coach
			717	Lee, Z.	A.Coach

	PLAY-BY-PLAY GAME SCRIPT	
Game Time	Action	Note No.
<mark>-40:00</mark>	Both coaches present their team lists to the Scorer	
-10:00	The scorer receives the following information:	
	Captains: Team A- 15; Team B- 5	
	Starting 5: Team A- 4, 8, 15, 21, 37; Team B- 0, 2, 8, 9, 10	
	Both coaches sign the scoresheet	
-7:45	During the pre-game warm-up, B2 is charged with a technical foul for excessively swinging	(1)
	on the ring	
	Period 1	
10:00	A4 scores the free-throw as a result of the technical foul called on B2 during the pre-game	
	warm-up	
10:00	The Teams line up for the tip-off in the directions Team A shooting towards the left of	
	the scorer's table and Team B shooting to the right.	
	Game tips off, possession is controlled by Team B	
9:20	A15 scores 2 points	
9:03	B10 scores 2 points	
8:51	B0 is fouled by A8	
8:34	A8 scores 3 points	
8:26	A15 leaves the game and is substituted by A11 (Current players on court A4, 8, 11, 21, 37)	
8:18	B9 scores 2 points	
8:00	A11 scores 2 points	
7:48	B0 scores 2 point	
7:45	B8 and B10 leave the game and are substituted by B5 and B21 (Current players on court	
	B0, 2, 5, 9, 21)	
7:34	B5 scores 3 points	
7:29	B0 is fouled by A4	
7:17	B9 scores 2 points	
6:48	A8 scores 3 points	
6:10	A4 leaves the game and is substituted by A99 and B2, B5 and B9 leave the game and are	
	substituted by B6, 7 and B33 (Current players on court A8, 11, 21, 37, 99 and B0, 6, 7, 21,	
	33)	
5:34	A21 leaves the game and is substituted by A10 (Current players on court A8, 10, 21, 37, 99)	
4:59	A37 scores 2 points	

4:41	B0 scores 3 points	
	Play is interrupted by the official because B6 catches the ball after it has passed through	
	the net.	
	B33 leaves the game and is substituted by B8 (Current players on court B0, 6, 7, 8, 21)	
4:33	A8 is fouled by B8 in the act of shooting a 2 point shot, the shot does not enter the basket	
	A37 leaves the game and is substituted by A4 (Current players on court A4, 8, 11, 21, 99)	
	A8 misses the 1 st free-throw	
	A8 scores the 2 nd free-throw	
4:17	A4 scores 2 points	
3:48	B21 scores 2 points	
3:21	A11 is fouled by B7 in the act of shooting a 2 point shot, the basket is successful	
5.21	A11 misses the free-throw	
3:09	A11 scores 3 points	
2:43	A99 scores 3 points	
2.45	Team B is granted a time-out	
2:19	A4 leaves the game and is substituted by A37 (Current players on court A8, 11, 21, 37, 99)	
1:43 1:41	B6 scores 2 pointsBelieving he was fouled whilst shooting his previous shot, B6 argues with and disrespects	
1.41	the official. As a result, B6 is charged with a technical foul	
	B6 leaves the game and is substituted by B5 (Current players on court B0, 5, 7, 8, 21)	
1.14	A11 scores the resulting free-throw	
1:14	B0 scores 2 points	
0:43.2	B5 scores 3 points	
0:19.9	B7 is fouled by A21 in the act of shooting a 2 point shot, the shot does not enter the basket	
	B7 misses the 1 st free-throw	
	B7 scores the 2 nd free-throw	
0:00	Period 1 Ends	
	Score: Team Λ_2 25: Team R_2 2/	
	Score: Team A- 25; Team B- 24 Period 2	
	Period 2	
10:00	Period 2 A7, 11, 21, 37, 99 and B0, 5, 7, 10, 33 enter the court to begin Period 2	
10:00 9:36	Period 2 A7, 11, 21, 37, 99 and B0, 5, 7, 10, 33 enter the court to begin Period 2 Period 2 Begins	
9:36	Period 2A7, 11, 21, 37, 99 and B0, 5, 7, 10, 33 enter the court to begin Period 2Period 2 BeginsA7 scores 2 points	
	Period 2A7, 11, 21, 37, 99 and B0, 5, 7, 10, 33 enter the court to begin Period 2Period 2 BeginsA7 scores 2 pointsWhilst attempting a lay-up A11 is pushed in the back by B10. This is not seen by the official	
9:36	Period 2A7, 11, 21, 37, 99 and B0, 5, 7, 10, 33 enter the court to begin Period 2Period 2 BeginsA7 scores 2 pointsWhilst attempting a lay-up A11 is pushed in the back by B10. This is not seen by the official and no foul is called.	
9:36	Period 2A7, 11, 21, 37, 99 and B0, 5, 7, 10, 33 enter the court to begin Period 2Period 2 BeginsA7 scores 2 pointsWhilst attempting a lay-up A11 is pushed in the back by B10. This is not seen by the official and no foul is called.In reaction to B10's push in the back, A11 and B10 square up to each other.	
9:36	Period 2A7, 11, 21, 37, 99 and B0, 5, 7, 10, 33 enter the court to begin Period 2Period 2 BeginsA7 scores 2 pointsWhilst attempting a lay-up A11 is pushed in the back by B10. This is not seen by the official and no foul is called.In reaction to B10's push in the back, A11 and B10 square up to each other.A11 swears at B10 and in retaliation B10 pushes A11 in the chest.	
9:36	Period 2A7, 11, 21, 37, 99 and B0, 5, 7, 10, 33 enter the court to begin Period 2Period 2 BeginsA7 scores 2 pointsWhilst attempting a lay-up A11 is pushed in the back by B10. This is not seen by the official and no foul is called. In reaction to B10's push in the back, A11 and B10 square up to each other. A11 swears at B10 and in retaliation B10 pushes A11 in the chest. A11 and B10 are both charged with technical fouls	
9:36	Period 2A7, 11, 21, 37, 99 and B0, 5, 7, 10, 33 enter the court to begin Period 2Period 2 BeginsA7 scores 2 pointsWhilst attempting a lay-up A11 is pushed in the back by B10. This is not seen by the official and no foul is called. In reaction to B10's push in the back, A11 and B10 square up to each other. A11 swears at B10 and in retaliation B10 pushes A11 in the chest. A11 and B10 are both charged with technical fouls Team A is granted a time-out	
9:36	Period 2A7, 11, 21, 37, 99 and B0, 5, 7, 10, 33 enter the court to begin Period 2Period 2 BeginsA7 scores 2 pointsWhilst attempting a lay-up A11 is pushed in the back by B10. This is not seen by the official and no foul is called.In reaction to B10's push in the back, A11 and B10 square up to each other.A11 swears at B10 and in retaliation B10 pushes A11 in the chest.A11 and B10 are both charged with technical foulsTeam A is granted a time-outA11 leaves the game and is substituted by A6 and B10 leave the game and are substituted	
9:36	Period 2A7, 11, 21, 37, 99 and B0, 5, 7, 10, 33 enter the court to begin Period 2Period 2 BeginsA7 scores 2 pointsWhilst attempting a lay-up A11 is pushed in the back by B10. This is not seen by the official and no foul is called. In reaction to B10's push in the back, A11 and B10 square up to each other.A11 swears at B10 and in retaliation B10 pushes A11 in the chest. A11 and B10 are both charged with technical fouls Team A is granted a time-out A11 leaves the game and is substituted by A6 and B10 leave the game and are substituted by B2	
9:36 9:13	Period 2A7, 11, 21, 37, 99 and B0, 5, 7, 10, 33 enter the court to begin Period 2Period 2 BeginsA7 scores 2 pointsWhilst attempting a lay-up A11 is pushed in the back by B10. This is not seen by the official and no foul is called. In reaction to B10's push in the back, A11 and B10 square up to each other.A11 swears at B10 and in retaliation B10 pushes A11 in the chest.A11 and B10 are both charged with technical fouls Team A is granted a time-out 	
9:36 9:13 9:00	Period 2A7, 11, 21, 37, 99 and B0, 5, 7, 10, 33 enter the court to begin Period 2Period 2 BeginsA7 scores 2 pointsWhilst attempting a lay-up A11 is pushed in the back by B10. This is not seen by the official and no foul is called. In reaction to B10's push in the back, A11 and B10 square up to each other. A11 swears at B10 and in retaliation B10 pushes A11 in the chest. A11 and B10 are both charged with technical fouls Team A is granted a time-out A11 leaves the game and is substituted by A6 and B10 leave the game and are substituted 	
9:36 9:13	Period 2A7, 11, 21, 37, 99 and B0, 5, 7, 10, 33 enter the court to begin Period 2Period 2 BeginsA7 scores 2 pointsWhilst attempting a lay-up A11 is pushed in the back by B10. This is not seen by the official and no foul is called.In reaction to B10's push in the back, A11 and B10 square up to each other.A11 swears at B10 and in retaliation B10 pushes A11 in the chest.A11 and B10 are both charged with technical fouls Team A is granted a time-out A11 leaves the game and is substituted by A6 and B10 leave the game and are substituted 	
9:36 9:13 9:00	Period 2A7, 11, 21, 37, 99 and B0, 5, 7, 10, 33 enter the court to begin Period 2Period 2 BeginsA7 scores 2 pointsWhilst attempting a lay-up A11 is pushed in the back by B10. This is not seen by the official and no foul is called.In reaction to B10's push in the back, A11 and B10 square up to each other.A11 swears at B10 and in retaliation B10 pushes A11 in the chest.A11 and B10 are both charged with technical foulsTeam A is granted a time-out A11 leaves the game and is substituted by A6 and B10 leave the game and are substituted by B2 (Current players on court A6, 7, 21, 37, 99 and B0, 2, 5, 7, 33)B0 scores 2 pointsB2 scores 3 points Play is stopped as B0 is on the floor injured.	
9:36 9:13 9:00	Period 2A7, 11, 21, 37, 99 and B0, 5, 7, 10, 33 enter the court to begin Period 2Period 2 BeginsA7 scores 2 pointsWhilst attempting a lay-up A11 is pushed in the back by B10. This is not seen by the official and no foul is called. In reaction to B10's push in the back, A11 and B10 square up to each other. A11 swears at B10 and in retaliation B10 pushes A11 in the chest. A11 and B10 are both charged with technical fouls Team A is granted a time-out A11 leaves the game and is substituted by A6 and B10 leave the game and are substituted 	
9:36 9:13 9:00 8:22	Period 2A7, 11, 21, 37, 99 and B0, 5, 7, 10, 33 enter the court to begin Period 2Period 2 BeginsA7 scores 2 pointsWhilst attempting a lay-up A11 is pushed in the back by B10. This is not seen by the official and no foul is called. In reaction to B10's push in the back, A11 and B10 square up to each other. A11 swears at B10 and in retaliation B10 pushes A11 in the chest. A11 and B10 are both charged with technical fouls Team A is granted a time-out A11 leaves the game and is substituted by A6 and B10 leave the game and are substituted by B2 (Current players on court A6, 7, 21, 37, 99 and B0, 2, 5, 7, 33)B0 scores 2 pointsB2 scores 3 points Play is stopped as B0 is on the floor injured. 	
9:36 9:13 9:00 8:22 8:04	Period 2A7, 11, 21, 37, 99 and B0, 5, 7, 10, 33 enter the court to begin Period 2Period 2 BeginsA7 scores 2 pointsWhilst attempting a lay-up A11 is pushed in the back by B10. This is not seen by the official and no foul is called. In reaction to B10's push in the back, A11 and B10 square up to each other. A11 swears at B10 and in retaliation B10 pushes A11 in the chest. A11 and B10 are both charged with technical fouls Team A is granted a time-out A11 leaves the game and is substituted by A6 and B10 leave the game and are substituted by B2 (Current players on court A6, 7, 21, 37, 99 and B0, 2, 5, 7, 33)B0 scores 2 pointsB2 scores 3 points Play is stopped as B0 is on the floor injured. B0 leaves the game and is substituted by B14 and A21 leaves the court and is substituted by A8 (Current players on court A6, 7, 8, 37, 99 and B2, 5, 7, 14, 33) A6 scores 2 points	
9:36 9:13 9:00 8:22	Period 2A7, 11, 21, 37, 99 and B0, 5, 7, 10, 33 enter the court to begin Period 2Period 2 BeginsA7 scores 2 pointsWhilst attempting a lay-up A11 is pushed in the back by B10. This is not seen by the official and no foul is called.In reaction to B10's push in the back, A11 and B10 square up to each other.A11 swears at B10 and in retaliation B10 pushes A11 in the chest.A11 and B10 are both charged with technical foulsTeam A is granted a time-outA11 leaves the game and is substituted by A6 and B10 leave the game and are substituted by B2(Current players on court A6, 7, 21, 37, 99 and B0, 2, 5, 7, 33)B0 scores 2 pointsB2 scores 3 pointsPlay is stopped as B0 is on the floor injured. B0 leaves the game and is substituted by B14 and A21 leaves the court and is substituted by A8 (Current players on court A6, 7, 8, 37, 99 and B2, 5, 7, 14, 33)A6 scores 2 pointsWhilst A8 attempts a lay-up B14 grabs A8 by the shoulders in a dangerous manner and A8	
9:36 9:13 9:00 8:22 8:04	Period 2A7, 11, 21, 37, 99 and B0, 5, 7, 10, 33 enter the court to begin Period 2Period 2 BeginsA7 scores 2 pointsWhilst attempting a lay-up A11 is pushed in the back by B10. This is not seen by the official and no foul is called. In reaction to B10's push in the back, A11 and B10 square up to each other. A11 swears at B10 and in retaliation B10 pushes A11 in the chest. A11 and B10 are both charged with technical fouls Team A is granted a time-out A11 leaves the game and is substituted by A6 and B10 leave the game and are substituted by B2 (Current players on court A6, 7, 21, 37, 99 and B0, 2, 5, 7, 33)B0 scores 2 pointsB2 scores 3 points Play is stopped as B0 is on the floor injured. B0 leaves the game and is substituted by B14 and A21 leaves the court and is substituted by A8 (Current players on court A6, 7, 8, 37, 99 and B2, 5, 7, 14, 33)A6 scores 2 pointsWhilst A8 attempts a lay-up B14 grabs A8 by the shoulders in a dangerous manner and A8 falls to the floor.	
9:36 9:13 9:00 8:22 8:04	Period 2A7, 11, 21, 37, 99 and B0, 5, 7, 10, 33 enter the court to begin Period 2Period 2 BeginsA7 scores 2 pointsWhilst attempting a lay-up A11 is pushed in the back by B10. This is not seen by the officialand no foul is called.In reaction to B10's push in the back, A11 and B10 square up to each other.A11 swears at B10 and in retaliation B10 pushes A11 in the chest.A11 and B10 are both charged with technical foulsTeam A is granted a time-outA11 leaves the game and is substituted by A6 and B10 leave the game and are substitutedby B2(Current players on court A6, 7, 21, 37, 99 and B0, 2, 5, 7, 33)B0 scores 2 pointsB2 scores 3 pointsPlay is stopped as B0 is on the floor injured.B0 leaves the game and is substituted by B14 and A21 leaves the court and is substitutedby A8 (Current players on court A6, 7, 8, 37, 99 and B2, 5, 7, 14, 33)A6 scores 2 pointsWhilst A8 attempts a lay-up B14 grabs A8 by the shoulders in a dangerous manner and A8falls to the floor.The officials discuss B14's actions and decided that his actions are severe enough to	
9:36 9:13 9:00 8:22 8:04	Period 2A7, 11, 21, 37, 99 and B0, 5, 7, 10, 33 enter the court to begin Period 2Period 2 BeginsA7 scores 2 pointsWhilst attempting a lay-up A11 is pushed in the back by B10. This is not seen by the officialand no foul is called.In reaction to B10's push in the back, A11 and B10 square up to each other.A11 swears at B10 and in retaliation B10 pushes A11 in the chest.A11 and B10 are both charged with technical foulsTeam A is granted a time-outA11 leaves the game and is substituted by A6 and B10 leave the game and are substitutedby B2(Current players on court A6, 7, 21, 37, 99 and B0, 2, 5, 7, 33)B0 scores 2 pointsB2 scores 3 pointsPlay is stopped as B0 is on the floor injured.B0 leaves the game and is substituted by B14 and A21 leaves the court and is substitutedby A8 (Current players on court A6, 7, 8, 37, 99 and B2, 5, 7, 14, 33)A6 scores 2 pointsWhilst A8 attempts a lay-up B14 grabs A8 by the shoulders in a dangerous manner and A8falls to the floor.The officials discuss B14's actions and decided that his actions are severe enough todisqualify B14 from the game.	2
9:36 9:13 9:00 8:22 8:04	Period 2A7, 11, 21, 37, 99 and B0, 5, 7, 10, 33 enter the court to begin Period 2Period 2 BeginsA7 scores 2 pointsWhilst attempting a lay-up A11 is pushed in the back by B10. This is not seen by the officialand no foul is called.In reaction to B10's push in the back, A11 and B10 square up to each other.A11 swears at B10 and in retaliation B10 pushes A11 in the chest.A11 and B10 are both charged with technical foulsTeam A is granted a time-outA11 leaves the game and is substituted by A6 and B10 leave the game and are substitutedby B2(Current players on court A6, 7, 21, 37, 99 and B0, 2, 5, 7, 33)B0 scores 2 pointsB2 scores 3 pointsPlay is stopped as B0 is on the floor injured.B0 leaves the game and is substituted by B14 and A21 leaves the court and is substitutedby A8 (Current players on court A6, 7, 8, 37, 99 and B2, 5, 7, 14, 33)A6 scores 2 pointsWhilst A8 attempts a lay-up B14 grabs A8 by the shoulders in a dangerous manner and A8falls to the floor.The officials discuss B14's actions and decided that his actions are severe enough to	(2)

0.00	Score: Team A- 47; Team B- 50	
0:00	Period 2 Ends	
0:02.3	B9 is fouled by A7 in the act of shooting a 2 point shot, the basket is successful B9 scores the free-throw	
0:13.8	A7 scores 3 points	
0:21.2	B8 scores 3 points	
0:49.6	B8 scores 2 points	
1:00	A6 scores 2 points	
1:08	A6 scores 2 points	
1:22	B2 scores 3 points	
	Team B is granted a time-out	
	A4 misses the 2 nd free-throw	
	A4 scores the 1 st free-throw	
	Current players on court A4, 6, 7, 8, 21 and B2, 8, 9, 21, 33	
	and Team A shall shoot 2 free throws [*] as a result of B10 entering the playing court.	
	They decided that the penalties for A99 and B0's disqualifications cancel each other out	2
		Chang
	area during a fighting situation.	Rule
	After consulting with each other and the table officials, the officials decide: A99 is disqualified, B0 is disqualified and B10 is disqualified for leaving the team bench	<mark>* 201</mark>
	After consulting with each other and the table officials, the officials decide:	3
	B0 then head-butts A99 in reaction to being punched in the face.	6
	PO then head butter ADD in reaction to being numbed in the face	
	participate in the fight.	
	Reacting to A99's actions B10 leaves the team bench area and enters the court in order to	
	B0 reacts by violently pushing A99. As a result, A99 punches B0 in the face.	
1:50	Whilst rebounding a shot, A99 elbows B0 in the ribs. This is not spotted by the official.	
	A11 scores both free-throws	
	basket	
2:25	A11 is fouled by B21 in the act of shooting a 2 point shot, the shot does not enter the	
2:46	B21 scores 3 points	
3:13	B8 is fouled by A11	
	5, 7, 8, 21)	
	B2 and B33 leave the game and are substituted by B0 and B8 (Current players on court B0,	
	A4 scores the 3 rd free-throw	
	A4 misses the 2 nd free-throw	
	A4 scores the 1 st free-throw	
3:29	A4 is fouled by B5 in the act of shooting a 3 point shot, the shot does not enter the basket	
3:40	B2 is fouled by A15	
	A6 leaves the game and is replaced by A15 (Current players on court A4, 8, 11, 15, 99)	
	B7 scores the free-throw	
3:52	A technical foul is charged to the Bench of Team A	
4:56	B5 scores 2 points	
	A37 leaves the game and is substituted by A4 (Current players on court A4, 6, 8, 11, 99)	
	A11 scores the resulting free-throw	
	foul.	
5:39	Following constant questioning of officiating decisions, Coach B is charged with a technical	
	B7 scores both free throws	
	A11 enters the game to replace A7 (Current players on court A6, 8, 11, 37, 99)	
6:20	called on A7	
6:20	During a fast-break attempt B7 is fouled by A7 from behind and an unsportsmanlike foul is	

	Half Time Interval	
	Period 3	
	A4, 6, 7, 10, 11 and B5, 6, 7, 9, 33 enter the court to begin the second half	
10:00	Period 3 Begins	
9:32	A4 scores 2 points	
9:11	A7 is fouled by B5	
8:55	B5 scores 3 points	
8:29	A6 scores 2 points	
8:03	A6 scores 2 points	
7:40	B33 is fouled by A6 in the act of shooting a 2 point shot, the shot does not enter the basket	
	B33 scores the 1 st free-throw	
	B33 misses the 2 nd free-throw	
7:22	B6 scores 2 points	
6:49	A11 scores 2 points	
6:10	B33 is fouled by A8	
6:02	B9 scores 3 points	
5:35	B7 is charged with a technical foul for excessively swinging on the ring following an	
	unsuccessful dunk attempt	
	A6 misses the free-throw	
5:00	A10 scores 2 points	
4:51	B5 scores 2 points	
4:21	B7 is fouled by A10 in the act of shooting a 2 point shot, the shot does not enter the basket	
	B7 scores both free throws	
3:57	B9 scores 3 points	
	Team A is granted a time-out	
	B9 leaves the game and is substituted by B2 (Current players on court B2, 5, 6, 7, 33)	
3:35	A7 scores 3 points	
3:00	B2 is charged with a technical foul for arguing with the official	
	B2 leaves the game and is substituted by B9 (Current players on court B5, 6, 7, 9, 33)	
	A11 scores the free-throw	
2:22	B33 scores 3 points	
1:54	Coach A is charged with a technical foul after swearing at a table official	
	B5 scores the free throw	
	A6 and A7 leave the game and are substituted by A15 and A21 (Current players on court	
	A4, 10, 11, 15, 21)	
1:40	A4 scores 3 points	
1:22	A4 scores 3 points	
1:14	A10 is fouled by B7 in the act of shooting a 2 point shot, the shot does not enter the basket	
	A10 scores the 1 st free-throw	
	A10 misses the 2 nd free-throw	
1:01	B33 scores 3 points	
0:48.9	B5 scores 3 points	
0:30.9	A15 is fouled by B9 in the act of shooting a 3 point shot, the shot does not enter the basket	
	A15 scores all three free-throws	
0:22.0	A11 scores 3 points	
0:15.2	B7 scores 2 points	
0:02.5	A21 is fouled by B9 in the act of shooting a 3 point shot, the shot does not enter the basket	
	In frustration and disagreement with the official's decision B9 swears loudly and is charged	
	with a technical foul.	
	B9 leaves the game and is substituted by B21 (Current players on court B5, 6, 7, 21, 33)	
	A21 scores the 1 st free-throw for the act of shooting	
	A21 misses the 2 nd free-throw	
	A21 scores the 3 rd free-throw	
	A21 scores the free-throw as a result of the technical foul	

0:00	Period 3 Ends	
	Score: Team A- 77; Team B- 78	
	Interval between Period 3 and Period 4	
	During the interval between Period 3 and Period 4, A8 approaches the scorer to ask how many fouls he had committed. Believing A8 had only committed one foul instead of two	
	he swears at scorer. This is heard by the official and A8 is charged with a technical foul	
	Period 4	
	A4, 6, 10, 21, 37 and B5, 6, 8, 21, 33 enter the court to begin Period 4	
10:00	B8 scores the free-throw as a result of the technical foul on A8	
_0.00	Period 4 Begins	
9:41	B33 scores 2 points	
9:14	A10 is fouled by B6 in the act of shooting a 2 point shot, the basket is successful	
	A10 misses the free-throw	
9:01	A10 scores 3 points	
8:33	B21 scores 2 points	
8:20	A4 leaves the game and is substituted by A7 (Current players on court A6, 7, 10, 21, 37)	
8:15	A37 scores 2 points	
7:57	B5 scores 2 points	
7:44	A21 scores 2 points	
7:32	A21 scores 3 points	
7:20	B8 scores 2 points	
7:10	During a fast-break attempt B6 is fouled by A7 from behind and an unsportsmanlike foul is	
	called on A7	
	A7 leaves the game and is substituted by A11 and B33 leaves the game and is substituted	
	by B7 (Current players on court A6, 10, 11, 21, 37 and B5, 6, 7, 8, 21)	
	B6 scores both free-throws	
7:00	B7 scores 2 points	
	Team A is granted a time-out	
	A11 leaves the game and is substituted by A4 and B21 leave the game and is substituted by	
6:43	B9 (Current players on court A4, 6, 10, 21, 37 and B5, 6, 7, 8, 9)A4 is fouled by B9 in the act of shooting a 2 point shot, the shot does not enter the basket	
0.45	A4 is routed by B9 in the act of shooting a 2 point shot, the shot does not enter the basket	
6:10	A6 is fouled by B9 in the act of shooting a 2 point shot, the basket is successful	
0.10	B9 leaves the game and is substituted by B21 (Current players on court B5, 6, 7, 8, 21)	
	A6 misses the free-throw	
5:25	B6 is fouled by A10 in the act of shooting a 3 point shot, the basket is successful	
	B6 scores the free-throw	
4:51	During a very physical box out, A4 and B5 square up to each other. A4 then pushes B5 and	(4)
	is charged with a technical foul	-
	B5 retaliated and pushes A4 in the chest and is also assessed with a technical foul	
	In the meantime, A12 leaves the team bench area in order to support his team mate and	
	participates in the fighting situation	
	B9, who has already committed his 5 th personal foul, also leaves the team bench area and	
	participates in the fight	
	The Assistant Coach for also leaves his team bench area however he assists the officials in	
	retaining order Order is then restored at that point.	
	The officials consult each other and decide:	
	Technical fouls on A4 and B5 have equal penalties and therefore cancel each other out	
	A12 and B9 are disqualified for leaving their team benches during a fighting situation	
	Both coaches are charged with a bench technical foul and these technical fouls cancel each	
	other	

	Since these technical fouls are both coaches' 3 rd bench/ coach technical fouls they are charged with a game disqualification Since the assistant coach of Team B entered the court in order to re-establish order, he shall not be disqualified	
	Both coaches must leave the arena as a result of receiving game disqualifications and A15 will now assume the role of Team A coach and Team B's assistant coach will now become Team B's coach.	
	There are no further penalties to be administered	
	The following players then enter the court to continue the game: A6, 10, 11, 15, 37 and B5, 6, 7, 8, 33	
3:12	A10 scores 2 points	
3:00	B7 scores 2 points	
1:44	A11 scores 2 points Team B are granted their first time-out of the 2 nd half	
1:12	B6 is fouled by A15 in the act of shooting a 2 point shot, the shot does not enter the basket B6 misses the 1 st free-throw B6 scores the 2 nd free-throw	
0:56.4	A15 is fouled by B5 in the act of shooting a 2 point shot, the shot does not enter the basket A15 scores both free-throws	
0:22.3	B7 is fouled by A10 in the act of shooting a 2 point shot, the shot does not enter the basket B7 misses the 1 st free-throw B7 scores the 2 nd free-throw Team A is granted their final time-out	
0:08.6	A15 is fouled by B33 in the act of shooting a 2 point shot, the shot does not enter the basket A15 scores both free-throws Team B is granted their final time-out	
0:00.3	B8 scores 3 points	
0:00	Games Ends Score: Team A- 101; Team B- 102 Time: 19:43 Post-Game	
+2:00	The Table Officials sign/ inscribe their name on the scoresheet	(5)
+2:30	The Umpires sign the scoresheet	
+3:00	The Crew Chief signs the scoresheet officially ending the officials' involvement in the game	

BASKETBALL ENGLAND OFFICIAL SCORESHEET

S

Example 5-BE Traditional Scoresheet

Venue EIS, SHEFFIELD

CUP 2016 Time 17:45 Date 10.09.2016 Match No 05

UMPIRES

1-1

,

135 J 117 M 119 E 121 T 125 D 133 M	Players MITH, A. TONES, B. NILLIAMS, C. BROWN, D.	\$ <mark>;</mark> ≓ 4 m⁷3"5'6 5	410	cancel each A12 is disq Since B9 ha recorded ir foul box.	Fighting Scen Period 4, 4:5: s technical fouls are record other, this is repeated in ualified for fighting and this is already received 5 person the space immediately to	nario 1 ded as 6 ^T c since t the team fouls se is is recorded as s onal fouls, the figh	ection. shown in (hting foul i
blour: sam Fouls eriods 1 & 3 Licence No II4 S I35 J II7 M IJ9 E J21 7 J33 M	CREY Period 1 23 C Period 3 3 4 6 2 1 3 & 4 7 3 C Players MITH, A. ONES, B. VILLIAMS, C. BROWN, D.	4 (N^T 3⁴ 5' 66 Extra No Numer Fouls 1 2 (4) 1.	(a) 1. 1. 1. 2.6 3. 6 6 1.	A4 and B5' cancel each A12 is disq Since B9 ha recorded ir foul box.	Period 4, 4:5 s technical fouls are record o other, this is repeated in ualified for fighting and thi is already received 5 perso in the space immediately to	1 ded as 6 ^T _C since t the team fouls se is is recorded as s onal fouls, the figh	ection. shown in (hting foul i
eam Fouls me-outs eriods 1 & i Licence No 114 S 135 J 117 M 119 E 125 D 133 M	Period 1 23 C Period 3 3 4 6 2 I 3 & 4 7 3 C Players MITH, A. TONES, B. VILLIAMS, C. BROWN, D.	4 (N^T 3⁴ 5' 66 Extra No Numer Fouls 1 2 (4) 1.	(a) 1. 1. 1. 2.6 3. 6 6 1.	A4 and B5' cancel each A12 is disq Since B9 ha recorded ir foul box.	Period 4, 4:5 s technical fouls are record o other, this is repeated in ualified for fighting and thi is already received 5 perso in the space immediately to	1 ded as 6 ^T _C since t the team fouls se is is recorded as s onal fouls, the figh	ection. shown in (hting foul i
eam Fouls me-outs eriods 1 & i Licence No 114 S 135 J 117 M 119 E 125 D 133 M	Period 1 23 C Period 3 3 4 6 2 I 3 & 4 7 3 C Players MITH, A. TONES, B. VILLIAMS, C. BROWN, D.	4 (N^T 3⁴ 5' 66 Extra No were Fouls 1 2 (4) 1.	(a) 1. 1. 1. 2.6 3. 6 6 1.	A4 and B5' cancel each A12 is disq Since B9 ha recorded ir foul box.	Period 4, 4:5 s technical fouls are record o other, this is repeated in ualified for fighting and thi is already received 5 perso in the space immediately to	1 ded as 6 ^T _C since t the team fouls se is is recorded as s onal fouls, the figh	ection. shown in (hting foul i
me-outs eriods 1 & i Licence No 114 S 135 J 117 M 119 E 121 7 125 D 133 M	Period 3 34 6 2 1 3 & 4 7 3 10 Players MITH, A. ONES, B. VILLIAMS, C. BROWN, D.	4 (N^T 3⁴ 5' 66 Extra No were Fouls 1 2 (4) 1.	(a) 1. 1. 1. 2.6 3. 6 6 1.	A4 and B5' cancel each A12 is disq Since B9 ha recorded ir foul box.	Period 4, 4:5 s technical fouls are record o other, this is repeated in ualified for fighting and thi is already received 5 perso in the space immediately to	1 ded as 6 ^T _C since t the team fouls se is is recorded as s onal fouls, the figh	ection. shown in (hting foul i
me-outs eriods 1 & i Licence No 114 S 135 J 117 M 119 E 121 7 125 D 133 M	Period 3 34 6 2 1 3 & 4 7 3 10 Players MITH, A. ONES, B. VILLIAMS, C. BROWN, D.	4 (N^T 3⁴ 5' 66 Extra No were Fouls 1 2 (4) 1.	(a) 1. 1. 1. 2.6 3. 6 6 1.	cancel each A12 is disq Since B9 ha recorded ir foul box.	s technical fouls are record n other, this is repeated in ualified for fighting and thi is already received 5 perso n the space immediately to	ded as 6^Tc since t the team fouls se is is recorded as s onal fouls, the figh	ection. shown in (hting foul i
me-outs eriods 1 & i Licence No 114 S 135 J 117 M 119 E 121 7 125 D 133 M	Period 3 34 6 2 1 3 & 4 7 3 10 Players MITH, A. ONES, B. VILLIAMS, C. BROWN, D.	4 W 3⁴5 66 2 Extra Fouls No were 1 2 (4) 1.	[∥] 8 2.€ 3. • <mark>6</mark> ∥ 4	cancel each A12 is disq Since B9 ha recorded ir foul box.	n other, this is repeated in ualified for fighting and thi is already received 5 perso in the space immediately to	the team fouls se is is recorded as s onal fouls, the figh	ection. shown in (hting foul i
Image: Priods 1 & 3 Licence No III4 S I35 J IJ7 In IJ9 E I21 7 I25 D I33 In	Players MITH, A. TONES, B. VILLIAMS, C. BROWN, D.	Extra No were Fouls 1 2 (4) 1.	3. • <mark>6</mark> 11 4	A12 is disq Since B9 ha recorded ir foul box.	ualified for fighting and thi is already received 5 perso in the space immediately to	is is recorded as s onal fouls, the figh	shown in (hting foul i
Image: Priods 1 & 3 Licence No III4 S I35 J IJ7 In IJ9 E I21 7 I25 D I33 In	Players MITH, A. TONES, B. VILLIAMS, C. BROWN, D.	Extra No were Fouls 1 2 (4) 1.	3. • <mark>6</mark> 11 4	A12 is disq Since B9 ha recorded ir foul box.	ualified for fighting and thi is already received 5 perso in the space immediately to	is is recorded as s onal fouls, the figh	shown in (hting foul i
Image: Priods 1 & 3 Licence No III4 S I35 J IJ7 In IJ9 E I21 7 I25 D I33 In	Players MITH, A. TONES, B. NILLIAMS, C. BROWN, D.	No muero Fouls 1 2 4 2 6 1	3. • <mark>6</mark> 11 4	Since B9 ha recorded ir foul box.	s already received 5 perso the space immediately to	onal fouls, the figh	hting foul i
Image: Priods 1 & 3 Licence No III4 S I35 J IJ7 In IJ9 E I21 7 I25 D I33 In	Players MITH, A. TONES, B. NILLIAMS, C. BROWN, D.	No muero Fouls 1 2 4 2 6 1	3 4	recorded ir foul box.	the space immediately to		
Licence No 114 S 135 J 117 M 119 E 121 7 125 D 133 M	Players MITH, A. TONES, B. NILLIAMS, C. BROWN, D.	No muero Fouls 1 2 4 2 6 1		foul box.	959 6	the right of the s	5 " persona
114 S 135 J 117 M 119 E 121 T 125 D 133 M	MITH, A. TONES, B. VILLIAMS, C. BROWN, D.	No mere 1 2 4 1.			959 6	98	
114 S 135 J 117 M 119 E 121 T 125 D 133 M	MITH, A. TONES, B. VILLIAMS, C. BROWN, D.	No mere 1 2 4 1.	5	Bench tech			
114 S 135 J 117 M 119 E 121 T 125 D 133 M	MITH, A. TONES, B. VILLIAMS, C. BROWN, D.	No mere 1 2 4 1.	5	Denien teen	nical fouls are charged aga	ainst both coache	s Since
135 J 117 M 119 E 121 T 125 D 133 M	TONES, B. VILLIAMS, C. BROWN, D.	4 × 3 60 4 1.		bothcoach	es receive a bench technic		
135 J 117 M 119 E 121 T 125 D 133 M	TONES, B. VILLIAMS, C. BROWN, D.	6 X 3'					latties carr
117 M 119 E 121 7 125 D 133 M	SROWN, D.	6 X 3		each other	. These are therefore reco	rded as 6° _C .	
119 E 121 7 125 D 133 m	BROWN, D.		815.	These bend	h technical also mean bot	h coaches <u>have</u> c	ommitted.
119 E 121 7 125 D 133 m	BROWN, D.	7 ×4 10'3 9D-	- 4 16		d number of coach and be	IE las	
121 7 125 D 133 M		882411	-	7 01 11	19V1 7		
125 D 133 M	AVIONE	10 × 6 5'10	11 18		qualification. This is recor	deu as a GD In t	ine space
133 M	TAYLOR, E.	4	2.		ly to the right (as shown).		
133 M	AVIES, F.		A 4 6.	*NOTE*- T	he coach and/or assistant o	coach are permit	ted to leav
117 6	ILSON, G.	12-6FFFF		the team b	ench area during a fight to	assist the officia	ls to resto
141 6	VANS, H. (CAP)	15 2791	12 24-8		refore, the assistant coach		
	HOMAS. 1.	17			4444		not
	TOHNSON, J.	21 (210)-	- // 25	disqualified	467		
	ROBERTS, K.	27 4-		0 20	Idia		
		99×92 4	4. & 5. :	19-2			
	VALKER, L.		Acal				
642 Co	ach: WRIGHT, M. M.	M. Uright P94	2040		(33)/3	g o Fight on America	
Assis	start. Ac				g the Team Bench Area Durin		uation whi
			7271		May Lead to a		
				026	Period 2, 1		
eam B:	UMPIRES				excluded players or team foll		
cam D.	UMPIKES			🗧 area during	a fight or during any situation	which may lead to	a fight shal
	0		62	1	disqualified for 'i	fighting'.	
blour:	BLACK		8303	5 This is reco	orded by writing the minute w		', in this cas
			831		9 ^F and Fs in all remaining fo		
am Fouls	Period 1 0767	2 /23°7'8'	834-4	/	ve of the number of people th		
				2 31	single bench technical i		
	Period 3 1 577	9 41446		*NOTE*_T	his is not recorded as a team		Ity is a bon
	Period 3 1 8 1	1 +++ 60			nis is <u>not</u> recorded as a team echnical, which are not counte		
				183 1	children are not counte	eu towards team fo	uis.
me-outs		_	11 35 5	>	1 18 22		
eriods 1 & 2	2 89 3&4 =910	Extra	1/1/4	0 5.35	10.79		ساساسا
				7 30	①- Fouls Before the St	art of the Come	
		Fouls	1 - 4 2h				
Licence No	2)- Disqualifying Fouls	No memore 1 2 3 4	4-12-1		e the start of the game are rea		
	Period 2, 7:32		100		a quarter except the minute is		e0.
	ing foul is recorded by writing the		437	07	Technical Fou		
minute with	h a superscript 'D', in this case 3^{D} .	2 X 07 7 GN-		3 2)39	Unsportsmanlike	Fouls: 0 ^U	
	VHITE, P. (CAP)	5 × 7' 1 6E 101	11 38		Disqualifying Fo		
	1 2 2 2 2	1 YOT IL	1/39				d 1
This is also r	epeated in the Team Fouls sectior	7 8 7/5701-	440	9	hese are all repeated in the te	eam rouis for Pério	<u>a 1.</u>
	OWAROS		TITY	-	6 60		
	IALL,S.	8 × 6 9 × 10 10 10 4'	1.64-	0	Coach technical		
406 h	VOOD, T.	9 (210'10'10'4'4	46	242	Bench technical		
	EWIS, U.	10 XIETFFI	642		These two are NOT repeate		s
	TACKSON, V.	14 130	6 44 10	0	4490	ours team ours	
			- 1011	8 44	491		
	HILL, W.	2/× 8 /	-			2 A 72 B	26
422 h	VARD, X.	33 × 10 1	Scores				
				Period 3 A	30 B 28 Period	4 A 24 B	24
774 00	ach: BAKER, Y. Y	Do 10 5° 981	GD	Overtime A	— в —		
707 Assir	LEE.Z.	Bale . 5 Th	· Final Score	т	am A 101 T	Team B 102	
/// Case						IUL	
ptain in case of Pro	otest	(4) 4	. & 5.	(1	MPIRES		10.12
			Name of w				(19:43)
	NO NAME	SIGNATURE		LIC. NO	NAME	SIGNATU	JRE
LIC.		100 10					
	42 GREAT D	Dineat	Scorer	10.36	BAXTER, S.	S.Basa	er.
feree 104	AZ GREAT, D. 3 CALL, G.	gyneat	Scorer	the second s	BAXTER, S. MOORE, T.	S.Basq	er.

Basketball England, EIS-Sheffield, Coleridge Road, Sheffield, S9 SDA. Tel: 0114 284 1060 Fax: 0114 284 1061 www.basketballengland.co.uk

HASKEI	Example 5-	HALS' CIP 2016				
BE	Running Scores	heet	v		UMPIRES	
	Venue <u>EIS, SHEF</u>	FIELD . Referee	GREAT.	<u>D.</u> Ump		rtionpire 2 <u>REF, L</u> .
Team A:	Winne ELS, SHEFFIELD Refere Period Description Period Period					
Example 5- BE Running Scoresheet P 2016 Time 17:45 Date /0.09.20/L Venue EIS, CHEFFIELD. Referee GR Umm 1 Fighting Scenar Period 3 Team A: REFEREES 1 And BSS technol flow servers/ period 3 1 Ad and BSS technol flow servers/ period 3 Time-outs Period 1 1 2 1 Ad and BSS technol flow servers/ period 3 1	DAD					
	Period 3		4	3 1	41 41 81	BT 33 121 121
enco graniji	82 1 384 73	10 Extra	1. 	recorded in ersonal foul	the space immediately t box.	to the right of the 5 th
Licence No	Players	No Payer			43 43 03	
114	SMITH A.	4 × P Tc - (4) 1.	-		() (97) 97 (X) 8/	127 121
		6 X /2	- 11	8 8	48 48 88	128 128
711			_	9 9 5	49 49 9 (2) 89	
119	BROWN, D.	8 XPPTI-		10 10		00 130 130
121		10× P2 P1 P2		16 16 0	5 51 4	0 7 131 131
		11 × TC P		10 10	50 50 00	00 400 400
		12-FFFFF				
		15XPB			54 33 94	2 6 134 134
					1 58 55 10 98	5 6 135 135
		2186	4	10 10 - 21	56. 56 6	.96 136 136
			3 H	(3)- Leaving	the Team Bench Area Duri	ng a Fight or Any Situation
				1 1.		
		1		10 10		
642	Assistant	M. Wright Divid		20 20 0		
Team B:	UMDIRES			21 21	fight shall be disqualified	for 'fighting'.
	the second of the second second		1	This is recorde		n all remaining foul boxes (as
Team Fouls	Period 1			Irrespective of		leave the team bench area a
				601	single bench technical is a	also charged.
	Period 3					140 140 140
Time-outs			1.	26 techn	ical, which are not counted	towards team fouls.
Periods 1	82 89 384 79	/O Extra	T/ /7			
Liconco No.	Playors		1-16	20 20 2	1 - Fouls Before the Start	of the Game 149 149
Licence No	Flayers	1234				
467	ROBINSON N.	0 8 Dc	8 / 8			
479		2 × TI I GD	- / E	32 3 7	Interval technical Fo	uls:17 152 152
433		5 × P3 P Tc P1		33 8 7	Interval unsportsmanlik	e Fouls: U ₂ 153 153
			- / (8	34 34	Interval disqualifying I	ouls: D2 154 154
4-11			7/ 11	These	are all repeated in the tear	n fouls for Period 1. 155
4 This is		n RRA		7	21 78 76 5 11	6 116 156 156
4.06			FI A	3 37	2 Interval coach technica	Fouls: C1 157 157
491						100 100
444		14 10	1	3 21/2h	ese two are <u>NOT</u> repeated i	in the team fouls
All	The second s			4 40	80 80 12	120 160 160
			Scores Pe			
44	MAKO. A.					
	Coach: RAK-O V					<u></u> -
						B 102
		4	4. & 5.	Team A	661 N 1879 M	
			Name of wi	1		
		SIGNATURE	Charles Street			SIGNATURE
		O Great	Scorer	1036		udaste.
Umpire 1	063 CALL, G.	gran.	Timekeeper	1011	MOORE, T.	TMOOR
	099 REF, L.	LRef.	24" Operator	1053	YOUNG. O.	oyoun.
						ORGANISER'S COPY

Basketball England, EIS-Sheffield, Coleridge Road, Sheffield, S9 5DA. Tel: 0114 284 1060 Fax: 0114 284 1061 www.basketballengland.co.uk

FEDERATION INTERNATIONALE DE BASKETBALL INTERNATIONAL BASKETBALL FEDERATION.

FIBA Scoresheet

Example 5-

FIBA Scoresheet	SCORESHEET (4)- Fighting Scenario Period 4, 4:51
Team A REFEREES	1. A4 and B5's technical fouls are recorded as T_c since the penalties cancel each other, this is also recorded in the team
Competition OFFICIALS Date 10.09.2016 Time 17:45 Game No. 05 Place SHEFFIELD (GBR)	fouls section. 2. A12 is disqualified for fighting and this is recorded as shown in ③
Team A REFEREES Time-outs Team fouls 7 Period 1 73/0 Period 1 Extra periods Extra periods	 Since B9 has already received 5 personal fouls, the fighting foul is recorded in the space immediately to the right of the 5th personal foul box. Bench technical fouls are charged against both coaches. Since both coaches receive a bench technical foul, these penalties cancel each other. These are therefore recorded as Bc. These bench technical also mean both coaches have
Licence Players No. Player Former 1 2 : (4) 11. 5	committed the required number of coach and bench technical
114-SMITH, A. 4 OP C 435 TONES, B. 117 WILLIAMS C. 7 X UP 40	fouls to receive a Game Disqualification. This is recorded as a 'GD' in the space immediately to the right (as shown). 6. *NOTE*- The coach and/or assistant coach are permitted to leave the team bench area during a fight to assist the officials
Coaching Licence Numbers $\bigotimes (P, P, T, T)$ The FIBA Scoresheet does not have a space for the licence number of either the Coach or Assistant $\bigotimes (P, P, T, T)$ II $\bigotimes (P, P, T, T)$	to restore order. Therefore, the assistant coach from Team B is <u>not</u> disqualified.
To record this on the scoresheet, enter this in brackets before the coach's To record this on the scoresheet, enter this in brackets before the coach's TO record this on the scoresheet, enter this in the scoresheet of the scoresheet of the score	12 12 52 52 92 92 132 132 3 - Leaving the Team Bench Area During a Fight or Any Situation Which
106 JOHNSON, J. 21 & A. 103 ROBERTS, K. 37 X 111 MALKER, L. 99 X Do	May Lead to a Fight Period 2, 1:50 Substitutes, excluded players or team followers who leave the team bench area during a fight or during any situation which may lead to a fight shall be
Coach (642) WRIGHT, M. M. Wught BIC. Belg.	This is recorded as an 'F' and Fs in all remaining foul boxes (as shown).
Team B UMPIRES Time-outs Team fouls 89 Period XXXXX 90 Period XXXXX 90 Extra periods 910	 Irrespective of the number of people that leave the team bench area <u>a</u> single bench technical is also charged. *NOTE*- This is <u>not</u> recorded as a team foul since the penalty is a bench technical, which are not counted towards team fouls. Control 103 103 103 103 103 103 103 103 103 103
ticence Players No. Player Fouls	not use minutes for recording fouls, fouls committed before the start of the game are recorded in the same way as during a quarter, i.e.:
$\begin{array}{c c} & 0 & 0 & 0 \\ \hline & 0 &$	Interval technical Fouls: T1 Interval unsportsmanlike Fouls: U2 Interval disqualifying Fouls: D2 These are all repeated in the team fouls for Period 1. Interval
This is also recorded in the Team Foul Section.) 3. Interval coach technical Fouls: C ₁ Interval bench technical Fouls: B ₁
406 WOOD, T. 9 8 3 3 T. B. P. F 494 LEWIS, U. 10 8 TC F F F 444 JACKSON, V. 14 × D2	These two are <u>NOT</u> repeated in the team fouls 7 75 115 155 155 11 38 5 21 36 75 115 115 155 155
$\begin{array}{c ccccccccccccccccccccccccccccccccccc$	4 3 7 21 76 5 116 116 156 4 3 37 21 76 5 110 117 157 4 3 37 21 77 117 117 157 157 11 38 78 78 77 118 118 158 158
Coach (774) BAKER, Y. TRate C. B2B04	
Assistant Coach (717) LEE, Z. (Dar - (a) 4. 8 Scorer BAXTER, S. (Bask)	Scores Period (1) A 25 B 24
Assistant scorer CASH, W. Wan-	(5)- Table Officials' Names the FIBA and IWBF International Scoresheets only, the table ials <u>NOW DO</u> sign the scoresheet. Like all other formats of the 24-
Shot clock operator YOUNG. O. Orperf.	scoresheet, table officials' names are written in the form:
	Final Score Team A <u>101</u> Team B <u>102</u> Name of winning team <u>UMPIRES</u>
	Game ended at (hh:mm)19:43
capitanti a signature in case of protest	

Fighting Situations

Below clarifies the rule regarding fighting situations and how to record these on the scoresheet.

For clarification, a 'fighting situation' is a situation in which in the judgement of the officials, any of: coaching staff, substitutes, excluded players or team followers leave the team bench area during a fight, or a during any situation which may lead to a fight.

Should any of the above mentioned personnel leave the team bench area they shay be disqualified.

Only the coach and/or assistant coach are permitted to leave the team bench area during a fighting situation providing they intend to restore order. Should this be the case, they shall not be disqualified.

The penalty for a fighting situation is a single **bench** technical foul with <u>2 free-throws</u>, regardless of the number of personnel that leave the bench area. Since this is a bench technical foul, this is **not** counted as a team foul.

Below outlines a number of scenarios and how these should be recorded.

1. Only substitute A7 (who currently has committed 2 personal fouls) leaves the team bench area Traditional: Running:

138	BRONZE, T.	7 (X) 3' 8 ^F F	F
642	Coach: GOLD, V.	88	
643	Assistant Coach: SILVA, F.		

138	BRONZE, T.	7 X	P2	FF	F	F
642	Coach: GOLD, V.	_		B	2	
643	Assistant Coach SILVA, F.					

2. Only substitute A7 (who currently has committed 5 personal fouls) leaves the team bench area

	Traditional:								
138	BRONZE, T.	7	X	1'	2'	6	4	7	9
642	Coach: GOLD, V.					9 ⁸			1
643	Assistant Coach: SILVA, F.								

	Running:					
138	BRONZE, T.	7 X P2 P3	TL	P	P	F
642	Coach: GOLD, V.	C 12 20 7	82			
643	Assistant Gooder SILVA, F.					

3. One substitute from each team (A7 and B2) leaves the team bench area NOTE THE CANCELLED PENALITES USING 'c'.

Traditional:

TEAM A			
138	BRONZE, T.	7 X 3 8 F F F	F
642	Coach: GOLD, V.	88,	
643	Assistant Coach: SILVA, F.	2	
TEAM B		Later and the second	
569	PEREZ, A.	2 X 6 1' 9F F	F
820	Coach: FERNANDEZ, J. JF	9 ⁸ c	
881	Assistant Coach: ROCHA, C.		

138	BRONZE, T.	7 X P2	FF	F	F
642	Coach: GOLD, V.	A	Bc		
643	Assistant Coach: SILVA, F.				
EAM B		in the second			
EAM B 569	PEREZ, A.	2 (X) P	Ps F	F	F
	PEREZ, A. Cosch: FERNANDEZ, J. JF	2 (X) P	P3 F Bc	F	F

Pupping.

4. Coach A only leaves the team bench area (no players leave the team bench)

	Traditional:			
642	Coach: GOLD, V.	8 ^D	F	F
643	Assistant Coach: SILVA, F.	1.1	19	

	Running:			
642	Coach: GOLD, V.	Dz	F	8
643	Assistant Color: SILVA, F.			

5. Assistant Coach A only leaves the team bench area (no players leave the team bench)

	Traditional:					Running:	
642	Coach: GOLD, V. Verd	88			642	Coach: GOLD, V. Verold	B2
643	Assistant Coach SILVA, F.	8 ^F	F	F	643	Assistant Coach SILVA, F.	FFF

6. Coach A and Assistant Coach A only leave the team bench area (no players leave the team bench)

I raditional:			Running:			
642	Coach: GOLD, V. VEst	8 ^p F F	642	Coach: GOLD, V. Vert	D ₂ F F	
643	Assistant Coeche SILVA, F.	8 ^F F F	643	Assistant Cosch: SILVA, F.	FFF	

Scoresheet Errors

All officials make mistakes from time to time; it is important that any mistakes are corrected as soon as possible and in the appropriate way.

A mistake on the scoresheet can be corrected <u>up until the Crew Chief signs the scoresheet</u> at the end of the game, even if this affects the overall result of the game.

It is also important that when a mistake is made, the Crew Chief is made aware and **acknowledges the mistake** by **signing or initialling** the scoresheet adjacent to the mistake.

Case	Example	Method of Correction- Traditional Scoresheet	Method of Correction- Running Scoresheet
Case 1:	3-point basket	If the entry can be easily and	Draw a single horizontal line
Less points	recorded as a 2-	clearly corrected, then this can	through the incorrect score and
recorded than	point basket.	be completed as below:	record the score correctly.
required		7 0 17	17 21 0
		6 18	6 18 18
		7 20	19 19 17
		8 17 19	7 20 20 00
			15 0 2 24
		15 - 9	22 22 (24)
		15 21	23 23
		10 24 22 M	(12) 24 (24) 1
		1 25	25 25
		If this is not possible, draw a	26 26 69
		single horizontal line through	
		the incorrect score and record	
		the score correctly on the next	
		line.	
		6 3 34	
		7 46	
		13 18 7	
		13 49 7 M	
		Ruling through all 5 columns	
		prevents additional entries being	
		added	

Below explains the process of correcting errors made on each type of scoresheet.

Case	Example	Method of Correction- Traditional Scoresheet	Method of Correction- Running Scoresheet
Case 2: More points recorded than required	2-point basket recorded as a 3- point basket.	If the entry can be easily and clearly corrected, then this can be completed. If this is not possible, draw a single horizontal line through the incorrect score and record the score correctly.	The scorer shall record immediately the correct score, but not draw a horizontal line through the incorrect score, instead he should draw a small dot (•) to indicate this is where an error has occurred and wait to see what happens next. Should a free throw be scored next (meaning the scorer must overwrite the error), the free throw shall be recorded by drawing the successful free throw dot (•) over the existing /. Should the scorer of the free throw be the same number as the error, no further number is required to be written: $\frac{1}{1406666}$ If the scorer is not the same, the correct number should be added in an appropriate place to the left or right of the incorrect number. The correct number must be clearly visible: $\frac{1}{1406666}$

Case	Example	Method of Correction- Traditional Scoresheet	Method of Correction- Running Scoresheet
Case 3:	A7 is credited	Draw a single horizontal line	The scorer shall record
Recording Points	with 2 points	through the incorrect score and	immediately the correct score,
for the Incorrect	instead of B7	record the score correctly on the	but not draw a horizontal line
Team		next line.	through the incorrect score,
		8 12 91	instead he should draw a small
		9 85 9	dot (•) to indicate this is where
		9 85 9	an error has occurred and wait
		7 87 10	to see what happens next.
		MA 7 93	9 85 86 86 94 87
			88 88
			89 89
			90 90 91 91 12
			92 92 93 93 7
			Should the next score for the
			affected team (Team A here) not be affected by the error, scoring
			should continue as normal:
			9 85 85
			MA 86 86
			10 88 88
			89 89
			90 90 91 91 91 12
			92 92
			93 83 7
			Should the next score for the
			affected team be affected by the
			error, this should be recorded in
			the same way as Case 2:
			9 85 85
			7 1 87 87
			88 88
			89 89 90 90
			91 81 12
			92 92
			93 93 7

Case	Example	Method of Corre Score	ection-Trac esheet	ditional		nod of Corre ining Scores	
Case 4:	Team A scores	Scores Period 1	A 22	B 31	Period 2	A 2628 M	B 30
Incorrectly	26 points in	Period 3	Α	В	Period 4	A	В
recording the	period 2 as	Extra Periods	A	В			(
number of	opposed to 28.						
points scored							
in a period							

Complex Game Scenarios:

Default, Forfeiture and Abandonment of Games

Below is guidance on how to complete a scoresheet when a game is lost by default, forfeiture or a game is abandoned.

General Notes

- Remember that the scoresheet is an accurate record of the game played.
- If the game is played, complete the scoresheet ensuring that no further scores, fouls, team list or summary points can be added after the event.
- Any event which results in disqualifications, forfeit or default wins will also be reported within 48 hours to the Competitions Department, in addition, the Crew Chief is required to write a brief summary on the back of the scoresheet, Article 46.10-FIBA Rules.

Examples

1) Game does not start due to team only having 4 players 15 minutes after the scheduled tip-off time.

Following Article 20 of the FIBA Rules, the game has been lost by **forfeit** and the score is recorded as **20-0**.

Procedure:

- Complete the scoresheet header and team list for the team which is present.
- A team is permitted to arrive 15 minutes after the advertised tip-off time. At least 10 minutes prior to this time, the scorer shall obtain the starting 5 players and the captain of the team that is present. The coach of this team must then sign the scoresheet.
- If there are more than 4 players from the offending team entered onto the scoresheet, rule through any players who are not present at the game.
- 15 minutes after the original tip-off time, the time at which the game is awarded, the scorer shall:
 - o Using the dark colour, rule through any unused spaces in the team list for the team that is present
 - Using the dark colour, write "ABSENT" in the players' names section of the team list of the team that is not present
 - Record the final score as 20 0 (or 0 20) and record the name of the winning team in the footer and complete the footer information.
 - Sign the scoresheet, Table Officials first followed by the Umpire(s) and finally the Crew Chief.
 - The Crew Chief must then write a brief report, **which is signed**, **dated and the time of writing included**, on the back of the scoresheet, followed by a detailed report sent to the organising body.

This is shown below:





			Scores s	ection:		
Scores	Period 1	A	В	Period 2	Α	в
	Period 3	A	В	Period 4	A	в
Ex	tra Periods	A	в		1.0	
Final Sc	ore: Tea	m A	20	Team B		0
Name of winning team:		TABLE OFFICIALS			(12:15)	

Note, the scorer is not required <u>not</u> rule through the unused fouls, timeout etc. as the game was not played. See Example Scoresheet 3, for an example of this Complex Scenario.

2) Team refuses to re-enter the court to continue the game after been instructed to do so by the Crew Chief.

Following Article 20 of the FIBA Rules, the game has been lost by **forfeit** and the score is recorded as **20-0**.

Procedure:

- As the game has started rule through any unused foul, time out and any unused team list boxes.
- Regardless of the point in the game, using the dark colour, double underline the final score, and if using the Running Scoresheet, circle the final score at the point the game was stopped.
- Complete the footer of the scoresheet. If any periods have not been played, put a "/" in the relevant spaces in the Scores section. If periods have been partially completed, write the number of points scored up until the game was stopped in the Scores section.
- Record the final score as 20 0 (or 0 20) and record the name of the winning team in the footer and complete the footer information.
- Sign the scoresheet, Table Officials first followed by the Umpire(s) and finally the Crew Chief.
- The Crew Chief must then write a brief report, which is signed, dated and the time of writing included, on the back of the scoresheet, followed by a detailed report sent to the organising body.

3) Team has fewer than 2 players on the playing court ready to play and...

a) The team reduced to fewer than 2 players are <u>ahead (or the game is tied)</u> at the point the game is stopped.

Following Article 21 of the FIBA Rules, the game is lost by default.

Procedure:

- As the game has started, always using the **dark** colour, rule through any unused personal foul, team foul and time out boxes.
- Regardless of the point in the game, using the dark colour, double underline the final score, and if using the Running Scoresheet, circle the final score at the point the game was stopped.
- Complete the footer of the scoresheet. If any periods have not been played, put a "/" in the relevant spaces in the Scores section. If periods have been partially completed, write the number of points scored up until the game was stopped in the Scores section.
- Record the final score as <u>2-0</u> in favour of the team who the game is awarded to.
- Sign the scoresheet, Table Officials first followed by the Umpire(s) and finally the Crew Chief.
- The Crew Chief must then write a brief report, **which is signed**, **dated and the time of writing included**, on the back of the scoresheet, followed by a detailed report sent to the organising body.

b) The team reduced to fewer than 2 players are <u>behind</u> at the point the game is stopped.

Following Article 21 of the FIBA Rules, the game is lost by default.

Procedure:

- As the game has started, always using the **dark** colour, rule through any unused personal foul, team foul and time out boxes.
- Regardless of the point in the game, using the dark colour, double underline the final score, and if using the Running Scoresheet, circle the final score at the point the game was stopped.
- Complete the footer of the scoresheet. If any periods have not been played, put a "/" in the relevant spaces in the Scores section. If periods have been partially completed, write the number of points scored up until the game was stopped in the Scores section.
- Record the final score as the score <u>at the point where the game was stopped</u>.
- Sign the scoresheet, Table Officials first followed by the Umpire(s) and finally the Crew Chief.
- The Crew Chief must then write a brief report, which is signed, dated and the time of writing included, on the back of the scoresheet, followed by a detailed report sent to the organising body.

4) Game abandonment

This covers a game which is stopped prior to the game being completed and includes:

- injuries to players
- 🔅 venue issue
- for Basketball England Junior National League games, a junior team being unsupervised by a DBS checked adult due to disqualifications

Procedure:

- As the game has started, always using the dark colour, rule through any unused personal foul, team foul and time out boxes.
- Regardless of the point in the game, using the dark colour, double underline the final score, and if using the Running Scoresheet, circle the final score at the point the game was stopped.
- Complete the footer of the scoresheet. If any periods have not been played, put a "/" in the relevant spaces in the Scores section. If periods have been partially completed, write the number of points scored up until the game was stopped in the Scores section.
- Record the final score as the score <u>at the point where the game was stopped</u>.
- Record the winning team as the team leading at the point the game is stopped, regardless of any injuries which have led to the game being stopped.
- Sign the scoresheet, Table Officials first followed by the Umpire(s) and finally the Crew Chief.
- The Crew Chief must then write a brief report, which is signed, dated and the time of writing included, on the back of the scoresheet, followed by a detailed report sent to the organising body.

The organising body will decide on the final outcome of the game or if the shall be replayed.

Captain Signature Under Protest Procedure

If a team believes that its interests have been adversely affected by a decision of an official or by any event that took place during the game, they are able to sign the scoresheet under protest.

FIBA Rules Section C outlines the procedure in which this is completed and states:

- The captain of the team protesting shall, within 15 minutes of the end of the game, inform the Crew Chief
 that his team is protesting the result of the game and signs the scoresheet in the correct section of the
 scoresheet. For Basketball England Competitions, the Captain must inform the Crew Chief immediately at
 the end of the game that he wishes to sign the scoresheet under protest. He must then physically sign the
 scoresheet within 15 minutes.
- In order to make this protest valid, the official representative of the team (of national federation in the event of international competitions) must give confirmation of this protest in writing to the organising body (FIBA in the case of an international competition). It is sufficient to write:

[Name of team protesting] wishes to protest against the result of the game [include match number, if applicable] between [Home team] and [Away team] held on [date].

- In the event the protest is rejected, the protesting team must deposit the required amount to the organising body or FIBA representative/ President of the Technical Committee during international games
- Within 1 hour following the end of the game the team must submit its protest to the organising body.

Notes for Officials

It is important that officials are fully aware of the procedures outlined above in the event this occurs at a game they are officiating. Below is some further important additional information for officials to be aware of.

- Only the playing <u>captain</u> (who must not have been disqualified during the game), is eligible to sign the scoresheet under protest. In the event of the captain nominated by the coach prior to the game being disqualified, the new captain as nominated by the coach may sign the scoresheet under protest.
- The Crew Chief must submit a detailed report to the organising committee within 1 hour of the end of the game.
- It is important that the officials make a note of the time at which:
 - 1. The game ends, which will be included after the name of the Winning Team
 - 2. The captain signs the scoresheet under protest
 - 3. The Crew Chief submits his report
 - as all of the above may affect the validity of the protest.

Officials are **not** required to make a note of the protest on the scoresheet. It will be apparent that a team has protested due to the captain's signature under protest and the reports and correspondence to the organising body.

<mark>Amendments</mark>

Occasionally it is necessary to make changes to the way table officials carry out their roles, including completing the scoresheet. These changes occur for a number of reasons including: amendments and additions to the FIBA Rules; changes made by the FIBA Table Officials Development Group; or changes to mechanics.

New FIBA Rules

Below summarises changes to completing the scoresheet as a result of changes to the FIBA Rules or mechanics.

Date Introduced	No.	Subject	Description of New Rule	Method of Recording
October 2017	1	Game Disqualifications	A player will receive a Game Disqualification if he receives one technical foul <i>and</i> one unsportsmanlike foul.	Basketball England Traditional Scoresheet 11 X 7 ^U 3 2 ^T GD Basketball England Running Scoresheet and FIBA and IWBF Scoresheets 11 X U ₂ P T ₁ GD
October 2017	2	Officials' Names and Nationalities	For international games only the International Olympic Committee country code should be entered after the official's name in the header of the scoresheet.	International Games: Crew Chief <u>NORTH, M. (FRA)</u> Umpire 1 <u>MIDLANDS, D. (GER)</u> Umpire 2 <u>SOUTH, G. (NED)</u> Non-international Games: Referee <u>NORTH, M.</u> Umpire 1 <u>MIDLANDS, D.</u> Umpire 2 <u>SOUTH, G.</u>
October 2017	3	Team Lists	If a team presents less than 12 players, draw a single horizontal line through the one blank entry if 11 players are entered. If 10 players or less are entered, draw a horizontal line to the start of the first foul box and continue diagonally to the last foul box (as shown).	A team presents 11 players Fouls 134 SMITH, A. 135 JONES, B. 137 WILLIAMS, C. 138 WILSON, G. 139 BYOWN, D. 132 DANES, F. 133 WILSON, G. 134 EVANS, H. (CAP) 135 JOHES, S. 126 JOHNSON, J. 1206 JOHNSON, J. 1207 ROBERTS, K. 1208 ROBERTS, K. 1206 JOHNSON, J. 1207 ROBERTS, K. 1208 ROBERTS, K. 1209 ROBERTS, K. 1204 JOHNSON, J. 1205 ROBERTS, K. 1206 JOHNSON, J. 1207 ROBERTS, K. 1208 ROBERTS, K. 1214 SMITH, A. 4412 Coasch: WRIGHT, M. 1238 JOHNES, B. 6412 JOHNES, B. 641 JOHNES, B. 642 DAMES, F. 1233 WILLIAMS, C.

October 2017	4	Recording Baskets	The scorer may use either a '/' or a '∖' to indicate the new running score for that team. This however should be consistent for both teams.	Right-handed1717 0 61818191917720115212122222323232312241252526262727	Left-handed 17 17 0 6 18 18 19 10 17 7 20 20 15 21 22 20 23 23 12 25 25 26 26 69 27 27 27
October 2017	5	Team Fouls	Unused team foul boxes are ruled through with a double line using the quarter colour for that period.	Basketball England Tra Period 1 2'2' 8 9 Period 3 3 9' Basketball England Running Sco Scoresh Period 1 XXXX Period 3 XX	2 3' 5 6' 4 4 5' 7 8' Dresheet and FIBA and IWBF
October 2017	6	Player and Coach Fouls	At the end of Period 2 and at the End of the Game, the scorer shall draw a thick line between the foul spaces that have been used and those that have not, this shall be completed in the dark colour.	End of Period 2 No we Pouls 1 2 3 4 5 4 3 4 6 6 X 3 7 X 6 7 7 1 8 10 11 X 6 ⁰ 3 12 X 4 15 X 2 16 X 4 7 7 7 8 10 12 3 4 5 10 11 X 6 ⁰ 3 12 X 4 15 X 2 16 X 4 16 X 4 17 X 6 17 X 7 17 X 6 17 X 7 17 X 6 17 X 7 17 X 7 X 7 X 7 X 7 X 7 X 7 X 7 X 7 X 7 X	End of Game
October 2017	7	Disqualification of Substitutes and Disqualifying Fouls (Fighting)	The penalty for a disqualified substitute (player on bench) and disqualifying of player(s) as a result of leaving the bench area to participate in a fight is 2 free throws.	Disqualification (Substitute) Trad \$\$6(X) 4^p\$ \$\$86(X) 4^p\$ \$\$86(X) 0 \$\$86(X) 0 \$\$86(X) 0 \$\$86(X) 0	Disqualification (Fighting) 24 \times 7 ^F F F F F 7 ^B 24 \times F F F F B ₂ 3
October 2017	8	Ruling-off	At the end of the game, rule through the 'Player In' box if a player does not enter the game.	Licence No Players 114 SMITH, A. 135 JONES, B. 117 WILLIAMS, C. 119 BROWN, D. 121 TAYLOR, E. 125 DAVIES, F. 133 WILSON, G. 147 EVANS, H. (CAP) 139 THOMAS, I. 642 Coach: GOLD, V. Accorder, Gold, V. Y	$\begin{array}{c c c c c c c c c c c c c c c c c c c $

October 2017	9	Overtime Colours		time are completed in the same colour as Periods 2 and 4 our) as it is considered a continuation of Period 4.
October 2017	9	Overtime Minutes	All periods of overtime are considered as a continuation of Period 4; the first minute of the first period of overtime is recorded as minute 11 and so on.	Fouls:AMBAMB 84 81 86 86 7 86 20 88 11 14 83 3 88 14 84 6 90 18 86 14 90 12 22 22 14 84 6 12 22 22 14 84 6 12 22 22 12 22 12 22 12 32 12 22 12 32 12 22 12 32 12 32 12 32 12 32 12 32 12 32 12 32 12 32 12 32 12 32 12 22 12 32 12 32 12 22 12 32 12 32 12 32 12 32 12 32 12 12 12 14 12 </td
October 2017	10	Name of Winning Team	In the event of the fi	irst leg of a two-leg (aggregate score) match ending in a tie, the winning team is recorded as '-'.
October 2017		End of Game Time	At the end of the game the scorer shall record the time (in brackets and to the nearest minute) at which the game ended in the bottom right corner of the Name of Winning Team box.	Scores Period 1 A 25 B 17 Period 2 A 16 B 27 Period 3 A 24 B 30 Period 4 A 27 B 16 Extra Periods A - B - - - - - Final Score: Team A - 92 Team B 90 - Name of winning team: TABLE OFFICIALS (13:41) - - - Game ended at 13:41 - - - - - -
October 2017	11	Captain Signature Under Protest	Rule through the Captain Signature Under Protest box with a single horizontal line at the end of the game.	Captain in case of Protest
October 2017	12	Losing a Game by Forfeit	If a team is unable to field 5 players 15 minutes after the scheduled tip-off time, the scorer shall write "ABSENT' in the player spaces of the team which is not present.	Licence No Players No No No 11 2 3 4 5
October 2017	13	Table Officials' Names and Signatures	On the FIBA and IWBF International Scoresheets, table officials' names are entered as SURNAME, I. and sign the scoresheet to the right of their name at the end of the game.	Scorer: BAXTER, S. Assistant Scorer: CASH, W. Timer: MOORE, T. 24" Operator: YOUNG, O.

Changes

Below is a summary of the changes that have been made since the publication of the previous version of the Scoresheet Manual, along with the reason for the change.

No.	Subject	New Method/ Mechanic	Previous Method/ Mechanic	Reason for Change
1	Free- throws	On the Traditional Scoresheet, box round each <u>set</u> of free-throws, i.e.: M B 3 6 3 6 -	Box round each <u>individual</u> free- throw, i.e.: M B 3 6 3 6 -	This was changed in order to distinguish between sets of free-throws when checking the scoresheet.

Clarifications

We try and make the information within this manual as clear and unambiguous as possible, however occasionally questions and scenarios arise which are not covered and require clarification. Below is a list of scenarios that we have been asked to clarify.

No.	Subject	Question	Answer
1	Free- throws	Suppose three free- throws are awarded with only two lines of the current column remaining. Should the last two lines be ruled through and both free-throws be recorded together in the next column?	Yes, if there are insufficient rows remaining for all free-throws, rule through each unused row with a single line A B B A B B A B B A B B A B A B A B A B
2	Ruling Off	I have finished the end of a period at the last line of a column, am I required to transfer the scores and rule off at the top of the next column?	There is a general principle that we should always rule under the last thing written. Basketball England Traditional Scoresheet • If you finish at the bottom of the column and, you have transferred the scores to the next column, rule off at the top of the next: • 194 9 • 194 9 • 194 9 • 194 9 • 194 9 • 194 9 • 196 x - 90 • 194 9 • 196 x - 90 • 194 9 • 196 x - 90 • 194 9 • 194 9 • 194 9 • 194 9 • 194 9 • 194 9 • 194 9 • 194 9 • 194 9 • 194 9 • 194 9 • 194 9 • 194 9 • 194 9 • 194 9 • 194 9 • 195 90 Basketball England Running Scoresheet, FIBA and IWBF Scoresheets On the running and international scoresheets, always rule off at the bottom of the column. There is, therefore, no need to draw a diagonal line to rule through any remaining rows if this occurs at the end of the game.

Index

	Description	Scoresheet	Note Number	Quarter & Time	Traditional Scoresheet	Running Scoresheet
1	Filling in Header (Competition, Time, Date, Match No., Team Names, Venue & Match Officials' Names)	General Principles	-	-		
2	Filling in Team Details	General Principles	-	-	\checkmark	\checkmark
3	Filling in Footer (Officials' and Table Officials' names and licence numbers)	General Principles	-	-	×	V
4	Starting 5s and Captains	General Principles	-	-	\checkmark	\checkmark
5	Pen Colours	General Principles	-	-	\checkmark	\checkmark
	Run	ning Score				
6	A & B Headers	1	1	1 st - 10:00	\checkmark	×
7	2 Point Baskets	1	2	1 st - 9:49		
8	3 Point Baskets	1	3	1 st - 8:55		\checkmark
9	Recording Free-Throws	1	6	1 st - 7:57	\checkmark	\checkmark
10	'And 1' Plays	1	8	1 st - 3:38	\checkmark	\checkmark
		Fouls				
11	Personal Fouls (No Free-Throws)	1	(4)	1 st - 8:22	\checkmark	\checkmark
12	Fouls in the Act of Shooting	1	5	1 st - 7:57	\checkmark	\checkmark
13	Player Technical Fouls	2B	7	OT2- 1:40	\checkmark	\checkmark
14	Unsportsmanlike Fouls	3	5	2 nd - 6:38	\checkmark	\checkmark
15	Disqualifying Fouls	4	2	2 nd - 7:32	\checkmark	\checkmark
16	Fighting Fouls	4	3	2 nd - 1:50	\checkmark	\checkmark
17	Coach Technical Fouls	3	3	1 st - 3:52	\checkmark	\checkmark
18	Bench Technical Fouls	3	4	2 nd - 3:03	\checkmark	\checkmark
19	Game Disqualifications	3	7	4 th - 1:58	\checkmark	\checkmark
20	Technical Fouls Before the Start of the Game	4	1	Pre-game	\checkmark	\checkmark
21	Fouls During Intervals of Play	3	4	Interval 1 st & 2 nd	\checkmark	\checkmark
22	Cancelling of Equal Penalties	3	2	1 st - 8:46	\checkmark	\checkmark
23	Team Fouls	1	2 (4) (5)	1 st - 8:22 1 st - 7:57	\checkmark	\checkmark
	Substitutio	ns and Time-	outs			
24	Substitutions	1	$\overline{7}$	1 st - 7:45	\checkmark	\checkmark
25	Recording Time-outs	1	10	2 nd - 8:44	\checkmark	\checkmark
26	Coach Losing 1 st Time-Out of Second Half	3	8	4 th - 1:50		\checkmark
	Scoreshe	eet Procedure	es			
27	Transferring Columns	1	(12)	4 th - 1:55	\checkmark	×
28	End of Period Procedures	1	9	End 1 st	\checkmark	\checkmark
29	Half-Time Procedures	1	(1)	End 2 nd	\checkmark	\checkmark
30	Overtime Procedures	2A	2	4 th - 0:00	\checkmark	\checkmark
31	Entering Multiple Overtime Periods	2B	<mark>6</mark>	OT1- 0:00	\checkmark	\checkmark
32	End of Game Procedures	1	(14)	4 th - 0:00		\checkmark

Appendix Final Scoresheets

Example Scoresheet 1 BE Traditional Scoresheet

BE DUSP	AND TABLE OF	FICIALS	V /EC/	INICAL DELEG.	ATES .	
7				MIDLAND, D. Um		
	T		FIRST HALF SCORE	SECOND HALF SC		OVERTIME SCORE
eam A:	TABLE OFFICIALS	5		M <u>B</u> M A B X − 444 X − 441 − 84	M A	м Х —
lour:	WHITE		62	1044	9(7)87	
am Fouls	Period 1 3'5'7'=	2368	<u>052</u> 37	20-	690	
in rous			363	0 4569		1
	Period 3 1 7 10 10	4 44 55	6-	347	2092	
e-outs			S 5	11485		
	1&2 28 3&4 900	Extra	5146	752		
2			14 7	2055		
Licence No	Players	No new Fouls	20127	11506		
00	NEWCASTLE, E.		410	0-		
103	LEICESTER, R.	0 × 5 61	4-	0.57		
104	WORCESTER, W.	4×	412	952		
105	CHESHIRE , P.	5×	3158	653		++
106	GLASGOW, R. LONDON, L. (CAP)	6 × 10	318	65		
107		7 8 4	9 1414	7361		
108	SHEFFIELD, S. BRISTOL, F.	9	4	11,57		
109		10	152310	559		
112	PLYMOUTH, R.	12×	(4)17	560		
115	LEEDS, F.	15×3'4'57'-	425	9638		
120	SURREY, S.	20 87 7 5	1419	11 65		
COI	Coach: PRO, B. B.	Pro -	(1)22	13689		
C02	Cont LEAGUE, BL. DI		2 425	663		
			627	97010		
eam B:	TECHNICAL DELE	CATEC	20294	971		+++
eam b.	TECHNICAL DELE	YATES	0325	(U)7 1 2065		+++
lour:	BLACK .		2035	1067		
iour.	5410/0	1 4 10	6829	977		
	Period 1 2 4 9	2 10	20 377	200		
am Fouls				31572		1.1.1.1.1.1.1
am Fouls			11 31		+ + + + + +	
am Fouls	Period 3 2'3 36	4 2 3 4 5	8 00 34	774		
am Fouls		4 23 45	8 (1)34 (1)37	774		
ne-outs	Period 3 2336		8 (1)34 (1)37 (1)38	774 7- 6794		
ne-outs		4 2 3 4 5 S	8 (1)34 (1)37 11 38 1239 9	774 7		
ne-outs	Period 3 2336	Extra	8 (1)34 (1)37 11 38 12 39 9 10 (2)41	774 71		
ne-outs riods	Period 3 2336		8 (1)34 (1)37 11 38 12 39 9 10 (2)41 12 40	774 7		
ne-outs iods Licence No	Period 3 2336	Extra Fouls	8 (1)34 (1)37 11 38 12 39 9 10 (2)41	774 71		
ne-outs riods Licence No 204 205	Period 3 2 3 3 6 1 & 2 5 3 & 4 5 6 0 Players	Extra No nere 1 2 3 4 5 4 2 3 4 5 5 2 5	8 (1)34 (1)37 11 38 12 39 9 10 (2)41 12 40 12 41	7 74 7		
ne-outs riods Licence No 204 205 206	Period 3 2 3 3 6 1 & 2 5 3 & 4 5 6 0 Players BRADFORD, D. DERBY, T. ESSEX, L.	Extra Fouls No nem 1 2 3 4 5 4 3 3	8 (1)34 (1)37 11 38 12 39 9 10 (2)41 12 40 12 41	774 71 6714 1480 1481 52076 71- 717 717 7175 6380		
ne-outs riods Licence No 204 205 206 207	Period 3 2336 182 5 384 560 Players BRADFORD, D. DERBY, T. ESSEX, L. HEMEL, S.	Extra Fouls No nem 1 2 3 4 5 4 8 9 3 6 6 8 2 7	8 (1)34 (1)37 11 38 12 39 9 10 (2)41 12 40 12 41	774 71 6714 1480 1481 52076 71- 7177 7177 7175 6380		
ne-outs riods Licence No 204 205 206 207 208	Period 3 2336 182 5 384 560 Players BRADFORD, D. DERBY, T. ESSEX, L. HEMEL, S. KENT, C.	Extra Fouls Fo	8 (1)34 (1)37 11 38 12 39 9 10 (2)41 12 40 12 41	774 71 6714 1480 1481 52076 71- 717 717 7175 6380		
ne-outs iods Licence No 204 205 206 207 208 209	Period 3 2336 182 5 384 560 Players BRADFORD, D. DERBY, T. ESSEX, L. HEMEL, S. KENT, C. LANCASHIRE, S.	Extra No nerre 1 2 3 4 5 4 8 9 3 5 4 5 6 8 2 7 8 × 10 9 8 2 6 3 1 6 3 1 2 3 4 5 1 2 5	8 (1)34 (1)37 11 38 12 39 9 10 (2)41 12 40 12 41	7 74 7		
ne-outs riods Licence No 204 205 206 207 208 209 210	Period 3 2336 182 5 384 560 Players BRADFORD, D. DERBY, T. ESSEX, L. HEMEL, S. KENT, C. LANCACHIRE, S. READING, R.	Extra Fouls 1 2 3 4 5 4 8 1 2 5 8 5 8 6 2 7 8 8 8 0 7 8 2 6 3 7 8 2 6 3 7 8 2 6 3 7 8 2 6 3 7 8 2 7 8 2 7 8 3 7 8 3 7 8 3 7 8 8 7 8 7	8 (1)34 (1)37 11 38 12 39 9 10 (2)41 12 40 12 41	7 74 7		
Licence No 204 205 205 206 205 206 206 207 208 209 210 211	Period 3 2336 Players BRADFORD, D. DERBY, T. ESSEX, L. HEMEL, S. KENT, C. LANCASHIRE, S. READING, R. NORTH, T. (CAP)	Extra Fouls 1 2 3 4 5 4 8 9'3 5 8 6 8 7 7 8 8 0 7 8 2 6 3 1 8 1 1 2 3 4 5 6 8 1 1 2 3 4 5 6 8 1 1 2 3 4 5 6 6 8 1 1 2 3 4 5 6 6 8 1 2 3 4 5 6 8 1 2 3 4 5 6 8 1 2 3 4 5 6 8 1 2 3 4 5 6 8 1 2 3 4 5 6 8 1 2 1 2 1 4 5 6 8 1 2 1 2 1 4 5 6 8 1 2 1 1 1 1 1 1 1 1 1 1 1 1 1	8 (1)34 (1)37 11 38 12 39 9 10 (2)41 12 40 12 41	7 74 7		
iods Licence No 204 205 205 205 207 208 207 208 207 208 209 210 211 212	Period 3 2336 Players BRADFORD, D. DERBY, T. ESSEX, L. HEMEL, S. KENT, C. LANCASHIRE, S. READING, R. NORTH, T. (CAP) TEESSIDE, M.	Extra Fouls $1 \ 2 \ 3 \ 4 \ 5$ $4 \ 2 \ 5$ $5 \ 2 \ 5$ $6 \ 2 \ 5$ $8 \ 1 \ 2 \ 3 \ 4 \ 5$ $6 \ 2 \ 5$ $7 \ 2 \ 6 \ 3$ $1 \ 2 \ 3 \ 4 \ 5$ $6 \ 2 \ 5$ $7 \ 2 \ 5$ $7 \ 2 \ 5$ $8 \ 2 \ 5 \ 5 \ 5 \ 5 \ 5 \ 5 \ 5 \ 5 \ 5$	8 (1)34 (1)37 11 38 12 39 9 10 (2)41 12 40 12 41	7 74 7		
ne-outs iods 204 205 205 205 207 208 209 210 211 212 213	Period 3 2336 Players BRADFORD, D. DERBY, T. ESSEX, L. HEMEL, S. KENT, C. LANCACHIRE, S. READING, R. NORTH, T. (CAP) TEESSIDE, M. WESTMINSTER, W.	Extra Fouls $1 \ 2 \ 3 \ 4 \ 5$ $4 \ 2 \ 5$ $5 \ 2 \ 5$ $7 \ 2 \ 6 \ 3$ $7 \ 2 \ 6 \ 3$ $9 \ 2 \ 6 \ 3$ $1 \ 2 \ 3 \ 4 \ 5$ $5 \ 4 \ 5 \ 5$ $5 \ 4 \ 5 \ 5$ $6 \ 2 \ 5 \ 5 \ 5 \ 5 \ 5 \ 5 \ 5 \ 5 \ 5$	8 (1)34 (1)37 11 38 12 39 9 10 (2)41 12 40 12 41 12 40 12 41 12 40 12 41	774 7- 7- 674 1480 1480 52076 7- 717 717 717 5380 11847 14- 14- 752 8083 084	A_ 1b _B	27
ne-outs iods 204 205 205 205 207 208 207 208 209 210 211 212	Period 3 2336 Players BRADFORD, D. DERBY, T. ESSEX, L. HEMEL, S. KENT, C. LANCASHIRE, S. READING, R. NORTH, T. (CAP) TEESSIDE, M. WESTMINSTER, N. WORTHING, T.	Extra Fouls $1 \ 2 \ 3 \ 4 \ 5$ $4 \ 2 \ 7$ $8 \ 10^{\circ}$ $2 \ 6 \ 3^{\circ}$ $1 \ 2 \ 3 \ 4 \ 5$ $4 \ 5 \ 4 \ 5$ $5 \ 2 \ 6 \ 3^{\circ}$ $1 \ 2 \ 3 \ 4 \ 5$ $5 \ 2 \ 6 \ 3^{\circ}$ $1 \ 2 \ 3 \ 4 \ 5$ $5 \ 2 \ 6 \ 3^{\circ}$ $1 \ 2 \ 3 \ 4 \ 5$ $5 \ 2 \ 6 \ 3^{\circ}$ $1 \ 2 \ 3 \ 5 \ 5 \ 5 \ 5 \ 5 \ 5 \ 5 \ 5 \ 5$	8 (1)34 (1)37 11 38 12 39 9 10 (2)41 12 40 12 41 12 40 12 41 12 40 12 41	7 74 7 7 14 80 14 80 14 80 7 7 77 7 77 7 77 7 77 7 77 6 3 80 11 84 7 14 14 14 14 14 19 86 9 5 8 17 Period 2		27
e-outs iods Licence No 204 205 206 207 208 207 208 207 210 212 212 213 214 C/I	Period 3 2336 Players BRADFORD, D. DERBY, T. ESSEX, L. HEMEL, S. KENT, C. LANCASHIRE, S. READING, R. NORTH, T. (CAP) TEESSIDE, M. WESTMINSTER, W. WORTHING, T. Coach: DIVISION. B.	Extra Fouls $1 \ 2 \ 3 \ 4 \ 5$ $4 \ 2 \ 7$ $8 \ 10^{\circ}$ $2 \ 6 \ 3^{\circ}$ $1 \ 2 \ 3 \ 4 \ 5$ $4 \ 5 \ 4 \ 5$ $5 \ 2 \ 6 \ 3^{\circ}$ $1 \ 2 \ 3 \ 4 \ 5$ $5 \ 2 \ 6 \ 3^{\circ}$ $1 \ 2 \ 3 \ 4 \ 5$ $5 \ 2 \ 6 \ 3^{\circ}$ $1 \ 2 \ 3 \ 4 \ 5$ $5 \ 2 \ 6 \ 3^{\circ}$ $1 \ 2 \ 3 \ 5 \ 5 \ 5 \ 5 \ 5 \ 5 \ 5 \ 5 \ 5$	8 (1) 34 (1) 37 11 38 12 37 9 10 (2) 41 12 40 12 40 10 40 10 10 10 40 10 40 10 10 10 10 10 10 10 10 10 10 10 10 10	774 774 774 774 1480 774 1480 774 774 774 774 774 774 774 774 774 774 774 774 774 774 774 777 777 777 777 777 6380 147 147 147 147 8084 9869 9869 9869	а <mark>_27</mark> _в_	
ne-outs iods Licence No 204 205 206 207 208 207 208 209 210 211 212 213 214	Period 3 2336 Players BRADFORD, D. DERBY, T. ESSEX, L. HEMEL, S. KENT, C. LANCASHIRE, S. READING, R. NORTH, T. (CAP) TEESSIDE, M. WESTMINSTER, N. WORTHING, T.	Extra Fouls $1 \ 2 \ 3 \ 4 \ 5$ $4 \ 2 \ 7$ $8 \ 10^{\circ}$ $2 \ 6 \ 3^{\circ}$ $1 \ 2 \ 3 \ 4 \ 5$ $4 \ 5 \ 4 \ 5$ $5 \ 2 \ 6 \ 3^{\circ}$ $1 \ 2 \ 3 \ 4 \ 5$ $5 \ 2 \ 6 \ 3^{\circ}$ $1 \ 2 \ 3 \ 4 \ 5$ $5 \ 2 \ 6 \ 3^{\circ}$ $1 \ 2 \ 3 \ 4 \ 5$ $5 \ 2 \ 6 \ 3^{\circ}$ $1 \ 2 \ 3 \ 5 \ 5 \ 5 \ 5 \ 5 \ 5 \ 5 \ 5 \ 5$	8 (1) 34 (1) 37 11 38 12 37 9 10 (2) 41 12 40 12 40 10 40 10 10 10 40 10 40 10 10 10 10 10 10 10 10 10 10 10 10 10	774 774 774 774 1480 774 1480 774 774 774 774 774 774 774 774 774 774 774 774 774 774 774 777 777 777 777 777 6380 147 147 147 147 8084 9869 9869 9869		
e-outs iods Licence No 204 205 206 206 207 208 207 208 209 210 211 212 213 214 C/1 C/12	Period 3 2 3 3 6 Players BRADFORD, D. DERBY, T. ESSEX, L. HEMEL, S. KENT, C. LANCACHIRE, S. READING, R. NORTH, T. (CAP) TEESSIDE, M. WESTMINSTER, W. WORTHING, T. CORC: DIVISION, B. Autom ONE, E.	Extra Fouls $1 \ 2 \ 3 \ 4 \ 5$ $4 \ 2 \ 7$ $8 \ 10^{\circ}$ $2 \ 6 \ 3^{\circ}$ $1 \ 2 \ 3 \ 4 \ 5$ $4 \ 5 \ 4 \ 5$ $5 \ 2 \ 6 \ 3^{\circ}$ $1 \ 2 \ 3 \ 4 \ 5$ $5 \ 2 \ 6 \ 3^{\circ}$ $1 \ 2 \ 3 \ 4 \ 5$ $5 \ 2 \ 6 \ 3^{\circ}$ $1 \ 2 \ 3 \ 4 \ 5$ $5 \ 2 \ 6 \ 3^{\circ}$ $1 \ 2 \ 3 \ 5 \ 5 \ 5 \ 5 \ 5 \ 5 \ 5 \ 5 \ 5$	8 (1) 34 (1) 37 11 38 12 37 9 10 (2) 41 12 40 12 40 12 41 (3) 44 (4) 5 (5) 6 (6) 7 (7) 7 (8) 7 (9) 7 (9) 7 (9) 7 (9) 7 (9) 7 (9) 7 (9) 7 (9) 7 (9) 7 </td <td>7 74 7 - 7 - 6 7 4 14 80 14 80 7 - 7 - 7 7 7 7 7 7 7 7 7 7 6 3 80 1 8 7 14 - 7 52 8 0 83 0 84 9 86 9 9 86 9 9 86 9 9 Period 2 8 - Period 2 8 - 7 - 7 - 7 - 7 - 7 - 7 - 7 - 7 - 7 - 7</td> <td>^_27 ⁵_ ₅_90</td> <td>16</td>	7 74 7 - 7 - 6 7 4 14 80 14 80 7 - 7 - 7 7 7 7 7 7 7 7 7 7 6 3 80 1 8 7 14 - 7 52 8 0 83 0 84 9 86 9 9 86 9 9 86 9 9 Period 2 8 - Period 2 8 - 7	^_27 ⁵_ ₅_90	16
Licence No 204 205 205 206 207 208 207 208 207 208 207 208 207 208 209 210 211 212 213 214 C/11 C/12	Period 3 2 3 3 6 Players BRADFORD, D. DERBY, T. ESSEX, L. HEMEL, S. KENT, C. LANCASHIRE, S. READING, R. NORTH, T. (CAP) TEESSIDE, M. WESTMINSTER, W. WORTHING, T. COACH: DIVISION, B. ABOUTHING, C.	Extra No nere 1 2 3 4 5 4 8 1 3 5 × 1 5 × 1 6 × 2 7 8 × 10 7 × 2 3 5' 8 12 × 4 12 × 4 12 × 4 14 × 14 × 14 14 × 14 14 × 14 14 × 14 14 × 14 14 × 14 14 × 14	8 (1) 34 (1) 37 11 38 12 37 9 10 (2) 41 12 40 12 40 12 41 (3) 44 (4) 5 (5) 6 (6) 7 (7) 7 (8) 7 (9) 7 (9) 7 (10) 7 (11) 7 (12) 7 (13) 7 (14) 7 (14) 7 (15) 7	774 77- 674 77- 1480 1480 77- 777 777 777 777 777 777 777 777 77	^_27 ⁵_ ₅_90	(13:41
ne-outs iods Licence No 204 205 206 206 207 208 209 210 211 212 213 214 C/1 C/1 C/12 train in case	Period 3 2 3 3 6 Players BRADFORD, D. DERBY, T. ESSEX, L. HEMEL, S. KENT, C. LANCASHIRE, S. READING, R. NORTH, T. (CAP) TEESSIDE, M. WESTMINSTER, W. WORTHING, T. COACH: DIVISION, B. Addition ONE, E. OF Protest LC.NO NAME	Extra Fouls $1 \ 2 \ 3 \ 4 \ 5$ $4 \ 2 \ 7$ $8 \ 10^{\circ}$ $2 \ 6 \ 3^{\circ}$ $1 \ 2 \ 3 \ 4 \ 5$ $4 \ 5 \ 4 \ 5$ $5 \ 2 \ 6 \ 3^{\circ}$ $1 \ 2 \ 3 \ 4 \ 5$ $5 \ 2 \ 6 \ 3^{\circ}$ $1 \ 2 \ 3 \ 4 \ 5$ $5 \ 2 \ 6 \ 3^{\circ}$ $1 \ 2 \ 3 \ 4 \ 5$ $5 \ 2 \ 6 \ 3^{\circ}$ $1 \ 2 \ 3 \ 5 \ 5 \ 5 \ 5 \ 5 \ 5 \ 5 \ 5 \ 5$	8 11 34 11 38 1 12 37 7 12 37 7 12 37 7 12 37 7 12 37 7 12 37 7 12 37 7 12 37 7 12 37 7 12 37 7 12 37 7 12 344 1 33 44 1 344 1 1 9 12 1 9 12 1 9 12 1 12 12 1 12 12 1 12 1 1 12 1 1 12 1 1 12 1 1 12 1 1 13	774 674 775 674 1480 1480 775 777 777 777 777 777 777 772 772 772 772 772 9869 9869 9869 9869 9869 9869 782 8 9869 782 8 9869 782 8 9869 782 8 9869 782 8 9869 782 8 9869 782 8 98 97 8 92 76102 8 92 76102 8 92 76102 8 92 76102 76102 76102 76102 76102 76102 7703	A 27 B B 90 SIGNATUR	16 (13:41
ree uts iods Licence No 204 205 206 206 207 208 209 210 211 212 213 214 C/1 C/1 C/1 C/1 C/1 C/1 C/1 C/1 C/1 C/1	Period 3 2 3 3 6 Players BRADFORD, D. DERBY, T. ESSEX, L. HEMEL, S. KENT, C. LANCASHIRE, S. READING, R. NORTH, T. (CAP) TEESSIDE, M. WESTMINSTER, W. WORTHING, T. COACH: DIVISION, B. ABOUTHING, C.	Extra No nere 1 2 3 4 5 4 8 1 3 5 × 1 5 × 1 6 × 2 7 8 × 10 7 × 2 3 5' 8 12 × 4 12 × 4 12 × 4 14 × 14 × 14 14 × 14 14 × 14 14 × 14 14 × 14 14 × 14 14 × 14	8 (1) 34 (1) 37 11 38 12 37 9 10 (2) 41 12 40 12 40 12 40 12 40 12 40 12 41 9 12 40 12 41 12 41 12 41 12 41 12 41 12 41 12 41 12 41 12 41 12 41 12 41 12 41 12 41 12 41 12 41 13 41 13 41 14 10 12 41 12 41 12 41 12 41 13 41 14 10 14 10 15 10 16 10 7 16 10 7	774 674 774 1480 1480 1480 1480 1480 777 777 777 777 777 777 772 8083 9869 92 Team 8 Team 8 Team 8 Team 8 Team 9 8 9 8 9 8 9 8 9 8 9 8	A 27 B	16 (13:41 RE

Example Scoresheet 1 BE Running Scoresheet

BASKETBALL ENGLAND OFFICIAL SCORESHEET - RUNNING SCORE VERSION

		TABLE	= OFF	CIA	45	v	-	7	TE	CH	NI	CA	L	D	EЦ	EC	7A'	TE	S	_	
~	~	Venue <u>EIS, SHE</u>	FFIELD	>	Refere	NORT	н.	м.	u	Jmpi	re 1	MI	DL	AN	D,L	0.1	Ump	ire 2	Sou	Тн	1, (
Feam /	A: 7	ABLE OFFICI	ALS	1.11							F	NUS	INI	NC	SS	cc	DRI	E			Î
eam Fou	ıls	Period 1 🔀		2		3	1	4	E	3	A	1	В		A	1	E	3	Α	1	в
		Period 3	\times	4	∞	1		1	1		12	\odot	20	2	_	81	-	14		121	+
ime-outs							7	1	2	6		42	42	-	7	Z	82	-	122	122	-
eriods	1&2	28 384 91	IO IO E	xtra		₹	-	3	•	6	G	43	43	3	0	*	1	6		123	+
			-	11	Faula	-	0	4	4	0	<u>u</u>	46	45	9	0	85	85	E		124	-
Licence N	10	Players	N	Player b 1	Fouls	5	9	6		8	0	46	48	1		86	86	9		126	+
100	115	NOACTICE	0	2P	PP	J	2	-	-	14	3	47	47	-	(I)	21	87	-		127	-
100		CESTER, R.	3				3	8		14	-	48	48		y	88	88	4	-	128	+
103		RCESTER, W.	4					9	9	-	15	48	49	-		89	89	11	129	129	1
105		SHIRE P.	5	x-			0	10	18	4	-	50	58		0	×	Ø	6	130	130	
106		SGOW, R.	6				-	11	11	-		51	51			91	91		131	131	
107		DON, L. (CAP)		Q Pi		Ħ	20	22	12	4	$\overline{\mathbf{n}}$	52	52.	14	20	Ø	92		132	132	
108	-	FAIELD .S.	8			Ħ		13	13		-	53	53	1	1	93	93		133	133	
109		STOL, F.	9				1	14	14	14		54	54			94	94		134	134	
110		NCHESTER, G.	10	_			3	15	15		20	55	50	II)		95	95	17	135	135	
112		MOUTH, R.	12	-X-		E ·		16	16			56	56			96	96		136	136	
115		DS.F.	15	8P2	P2PP3	F	0	17	Ø	H)	0	51	5	1		97	97		137	137	
120		REY, S.	20	SPI	P P	-	3	18	18		6	58	58			98	98		138	138	
COI	Coach:	PRO, B.	DC)		-	-	19	18	4	6		50	5		99	99		139	139	
C02	Assistant Coach:	LEAGUE, BL.	BF	no	-		-		20	-		60		5	++	100	100	1	140		-
eam I	3: T	ECHNICAL DE	FIECA	TPC			4	21	21	-	3		61	-	-++	101	101			141	-
						2.5						62	62			102	102				
	1.						1	22	2	D	-		1		-11			-	142		-
		Period 1			[- - -		15	22	23	D	6	65	55	อ	1	103	103		143	143	
		Period 1					1	22 28 24	23 24		-	64	64	อ	1	103 104	103 104		143 144	143 144	
eam Fou	Is					1	1	22 28 24 25	23 24 26		-	65 65	64 65	D 11	1	103 104 105	103 104 105		143 144 145	143 144 145	
eam Fou ime-outs	ls	Period 1		2 🗙 4 🗙			15	22 28 24 25 26	23 24 26	4	20	65 65	64 65 66	D 11	1	103 104 105 106	103 104 105 106		143 144 145 146	143 144 145 146	
eam Fou ime-outs	ls	Period 1				1 1	1	22 28 24 25 26 27	23 24 26 26		20	64 66 66	64 65 66 67	11		103 104 105 106 107	103 104 105 106 107		143 144 145 146 147	143 144 145 146 147	
eam Fou ime-outs	ls	Period 1		2 🗙 4 🗙			4 9	22 28 24 25 26 27	23 24 26 26 28	4	20	64 65 66 68 68	64 65 66 67 86	11		103 104 105 106 107 108	103 104 105 106 107 108		143 144 145 146 147 148	143 144 145 146 147 148	
eam Fou ime-outs eriods	ls 1&2	Period 1		2 🗙 4 🗙	Fouls		15	22 28 24 26 27 28 28	23 24 26 26 28	(1) 14 8	20	64 65 66 68 68 69	64 65 66 67	11		103 104 105 106 107 108 109	103 104 105 106 107		143 144 145 146 147 148 149	143 144 145 146 147	
eam Fou me-outs eriods Licence N	ls 1&2 lo	Period 1 Period 3 5 3 & 4 5 Players		2 × 4 × 1	Fouls		4 9	22 28 24 26 27 28 28	23 24 26 27 28 28	(1) 14 8	20	64 64 66 66 68 68 69	64 66 67 86 69 78	11		103 104 105 106 107 108 109	103 104 105 106 107 108 109		143 144 145 146 147 148 149	143 144 145 146 147 148 149	
eam Fou me-outs eriods Licence N	1 & 2 1 & 2 BRA	Period 1 Period 3 5 3 & 4 5 Players DFORD, D.		2 × 4 × 4 × 4 × 4 × 4 × 4 × 4 × 4 × 4 ×	Fouls		15 4 20	22 28 24 26 26 28 28 30 31	23 24 26 27 28 28	(1) 14 8 11	20 0, 7	64 65 66 68 69 71	64 66 67 86 69 78	3) 1		103 104 105 106 107 108 109 110	103 104 105 106 107 108 109 110		143 144 145 146 147 148 149 150 151	143 144 145 146 147 148 149 150	
me-outs eriods Licence N 204 205	1&2 0 BRA DER	Period 1 Period 3 5 5 3 & 4 5 Players DFORD, D. BY, T.		2 × 4 × 1	Fouls		4 9	22 28 24 26 26 28 28 30 31 31 22	23 24 26 26 28 28 30	(1) 14 8 11	20 0	64 64 66 68 68 69 71 71	64 66 67 69 78	3) 1		103 104 105 106 107 108 109 110 111	103 104 105 106 107 108 109 110 111		143 144 145 146 147 148 149 150 151 152	143 144 145 146 147 148 149 150 151	
eam Fou ime-outs eriods Licence N 204 205 206	1&2 BRA DER ESS	Period 1 Period 3 5 3 & 4 5 9 5 9 5 9 5 5 65 65 76 75 775 775 775 775 775 77777777		2 × 4 × 1	Fouls		15 4 20	22 28 24 26 28 30 31 31 33	23 24 26 27 28 30 30 32 33	(1) 14 8 11	20 0 7	64 66 66 68 69 71 71 73	64 66 67 69 78 72	1 3) 1 1		103 104 105 106 107 108 109 10 111 112	103 104 105 106 107 108 109 110 111 112		143 144 145 146 147 148 149 150 151 152 153 154	143 144 145 146 147 148 149 150 151 152 153 154	
me-outs eriods Licence N 204 205 206 207	1&2 BRA DER ESS HEN	Period 1 Period 3 Period 3 5 3 & 4 5 5 5 5 5 5 5 5		2 × 4 × 4 × 4 × 4 × 4 × 4 × 4 × 4 × 4 ×	Fouls 2 3 4) (Q) (S) (C) (A) (C)	22 28 24 26 26 28 30 31 30 31 22 33 34	23 24 26 26 28 28 30 30 32	(1) 14 8 11	20 0 7	64 65 66 68 69 70 71 73	64 66 67 69 78 72 73	1 3) 1 1	-	103 104 105 106 107 108 109 10 111 112 113 114	103 104 105 106 107 108 109 110 111 112 113		143 144 145 146 147 148 149 150 151 152 153 154	143 144 145 146 147 148 149 150 151 152 153	
me-outs eriods Licence N 204 205 206 207 208	182 BRA DER ESS HEN KEN	Period 1 Period 3 Period 3 5 = 3 & 4 5 & 6 Players DFORD, D. BY, T. EX, L. MEL, S. NT, C.		2 × 4 × 4 × 4 × 4 × 4 × 4 × 4 × 4 × 4 ×	Fouls 2 3 4		15 4 20	22 28 24 26 26 28 30 31 30 31 22 33 34	23 24 26 26 28 30 32 33 35		20 0, 7, 15, 7	64 65 66 68 69 70 71 73	64 66 67 69 78 72 73 72 73	1 3) 1 1		103 104 105 106 107 108 109 10 110 111 112 113 114 115	103 104 105 106 107 108 109 110 111 112 113 114		143 144 145 146 147 148 149 150 151 152 153 154 155	143 144 145 146 147 148 149 150 151 152 153 154	
me-outs eriods Licence N 204 205 206 207	1&2 BRA DER ESS HEN KEN	Period 1 Period 3 Period 3 5 = 3 & 4 5 & 6 Players DFORD, D. BY, T. EX, L. MEL, S. VT, C. CASHIRE, S.		2 × 4 × xtra	Fouls 2 3 4) (Q) (S) (C) (A) (C)	22 24 24 25 26 27 28 28 30 31 33 34 36 36	23 24 26 26 28 30 30 32 33 33 35 36		20 0, 7, 15, 7, 20,	66 66 68 69 71 73 73 75 75 78	64 66 67 69 78 72 73 72 73			103 104 105 106 107 108 109 10 109 10 111 112 113 114 115 116	103 104 105 106 107 108 109 110 111 112 113 114 115		143 144 145 146 147 148 149 150 151 152 153 154 155 156 157	143 144 145 146 147 148 149 150 151 152 153 154 155 156 157	
me-outs eriods Licence N 204 205 206 205 206 207 208 209	1&2 BRA DER ESS HEN KEN LAN REA	Period 1 Period 3 Period 3 5 = 384 Players DFORD, D. BY, T. EX, L. MEL, S. MEL, S.		2 × 4 × 1 × 1 × 1 × 2 × 2 × 1 × 2 × 1 × 2 × 2	Fouls 2 3 4		15 4 2 2 (0) (2)	22 24 24 25 26 27 28 28 30 31 31 33 34 36 36 37	23 24 26 26 28 30 30 32 33 33 35 36		20 0, 7 15, 7 7 7 7	64 66 66 68 69 71 73 73 75 75 78	64 66 66 67 86 69 78 72 73 75 76 78			103 104 105 106 107 108 109 10 10 111 112 113 114 115 116 116	103 104 105 106 107 108 109 110 111 112 113 114 115 116		143 144 145 146 147 148 149 150 151 152 153 154 155 156 157 158	143 144 145 146 147 148 149 150 151 152 153 154 155 156 157 158	
me-outs eriods Licence N 204 205	1&2 BRA DER ESS HEN KEN LAN REA NOR	Period 1 Period 3 Period 3 5 = 3 & 4 5 & 6 Players DFORD, D. BY, T. EX, L. MEL, S. VT, C. CASHIRE, S.		2 × 4 × 1 × 1 × 1 × 1 × 1 × 1 × 1 × 1 × 1	Fouls 2 3 4 P P B P B		15 4 2 2 (0) (2)	22 24 24 25 26 27 28 28 30 31 33 34 36 36 37	23 24 26 28 28 30 32 33 32 33 35 36 37		20 0, 15, 7 7 7	64 66 66 68 69 71 73 73 75 75 78	64 66 67 69 78 72 73 75 76			103 104 105 106 107 108 109 10 111 112 113 114 115 116 111 112 113 114 115 111 111	103 104 105 106 107 108 109 110 111 112 113 114 115 116 117 118 119		143 144 145 146 147 148 149 150 151 152 153 154 155 156 157 158 159	143 144 145 146 147 148 149 150 151 152 153 154 155 156 157 158 159	
me-outs eriods Licence N 204 205 210 210 210 210 210 210	1&2 1&2 BRA DER ESS HEA KEA KEA NOA TEE	Period 1 Period 3 Period 3 Period 3 Players DFORD, D. BY, T. EX, L. MEL, S. MEL, S.		2 × 4 × 1 × 1 × 1 × 1 × 1 × 1 × 1 × 1 × 1	Fouls 2 3 4 P P P R B		15 4 2 2 (0) (2)	22 24 24 24 26 27 28 28 28 30 31 28 30 31 28 33 34 36 36 38 38 38	23 24 26 26 28 30 32 33 35 36 35 36 37 39 40		20 0 15 7 7 7 7 3	64 66 66 68 69 71 73 75 75 78	64 66 66 67 86 69 78 72 73 75 76 78			103 104 105 106 107 108 109 10 111 112 113 114 115 116 117 118 119 120	103 104 105 106 107 108 109 110 111 112 113 114 115 116 117 118 119 120		143 144 145 146 147 148 149 150 151 152 153 154 155 156 157 158 159 160	143 144 145 146 147 148 149 150 151 152 153 154 155 156 157 158 159 160	
eam Fou me-outs eriods Licence N 204 205 206 207 208 209 210 211 212	182 BRA DER ESS HEA KEA LAN REA NOA	Period 1 Period 3 Period 3 Period 3 Players DFORD, D. Players DFORD, D. Players DFORD, D. PLAY, T. EX, L. MEL, S. MEL, S. M		2 × 4 × 1 × 1 × 1 × 1 × 1 × 1 × 1 × 1 × 1	Fouls 2 3 4 P P P R B		5 4 2 0 (A) A 12 Per	22 28 24 20 28 28 28 28 28 28 30 31 27 33 34 36 36 36 36 36 36 36 36 36 36	23 24 26 26 27 30 32 33 35 36 37 39 40 40 A		20 20 0 15 15 7 7 7 3 5	64 66 66 66 68 69 71 73 75 75 75 79 80 80 80 79 80 80 80 80 80 80 80 80 80 80 80 80 80	64 66 66 67 66 69 72 73 75 76 77 76 78 78 78 78 78 78		Perio	103 104 105 106 107 108 109 10 10 10 10 10 10 10 10 10 10 10 10 10	103 104 105 106 107 108 109 110 111 112 113 114 115 116 117 118 119 120 A		143 144 145 146 147 148 149 150 151 152 153 154 155 156 157 158 159 160 8	143 144 145 146 147 148 149 150 151 152 153 154 155 156 157 158 159 160 2	7
me-outs eriods Licence N 204 205 206 207 208 209 210 211 2/2 213	182 BRA DER ESS HEN KEN KEN KEN WES	Period 1 Period 3 Period 3 Players DFORD, D. Players DFORD, D. Players DFORD, D. PLAY PLAYERS DFORD, C. CASHIRE, S. NT, C. CASHIRE, S. DING; R. CTHING; T.		2 × 4 × 1 × 1 × 1 × 1 × 1 × 1 × 1 × 1 × 1	Fouls 2 3 4 P P P R B	5 5 Scores	5 4 9 2 0 2 Per Per	22 28 24 26 28 28 28 28 30 31 28 30 31 28 30 31 28 30 31 28 30 31 28 30 31 28 30 31 28 30 31 33 34 36 36 37 38 30 31 33 34 36 36 37 38 38 38 38 38 38 38 38 38 38	23 24 26 28 30 32 33 35 36 37 39 40 A		20 0 15 1 20 7 7 7 7 3 5 	64 66 66 66 69 71 77 73 75 75 79 86 8 8 8 8 8 8 8	64 66 67 66 69 72 73 75 75 76 77 78 78 78 78 77 78 77 78 77 76 77 76 77 76 77 76 77 76 77 77		Perio	103 104 105 106 107 108 109 10 10 10 10 10 10 10 10 10 10 10 10 10	103 104 105 106 107 108 109 110 111 112 113 114 115 116 117 118 119 120		143 144 145 146 147 148 149 150 151 152 153 154 155 156 157 158 159 160 8	143 144 145 146 147 148 149 150 151 152 153 154 155 156 157 158 159 160	7
me-outs eriods Licence N 204 205 206 207 208 209 210 211 2/2 213	182 BRA DER ESS HEA KEA KEA NOA TEE WOA	Period 1 Period 3 Period 3 Players DFORD, D. Players DFORD, D. PLAYERS DFORD, D. PLAYERS DFORD, C. PLAYERS DFORD, C. PLAYERS DFORD, C. PLAYERS DFORD, C. PLAYERS DFORD, C. DFORD, C		2 × 4 × 4 × 4 × 4 × 4 × 4 × 4 × 4 × 4 ×	Fouls 2 3 4 P P P R B	5 5 Scores Ex	4 9 2 0 2 Per	22 24 24 26 26 28 28 30 31 32 33 34 36 38 38 38 38 38 38 38 38 38 38	23 24 26 28 30 32 33 35 36 39 40 A A		20 0, 7 15, 7 7 7 7 7 7 7 7 7 7	64 64 66 66 68 69 71 73 75 75 78 8 8 8 8 8 8 8 8 8 8 8 8 8 8 8	64 66 67 66 69 72 73 75 75 76 77 78 78 78 78 77 78 77 78 77 76 77 76 77 76 77 76 77 76 77 77		Peric	103 104 105 106 107 108 109 10 110 111 112 113 114 115 116 111 118 119 120 od 2 od 4	103 104 105 106 107 108 109 110 111 112 113 114 115 116 117 118 119 120 A A	2	143 144 145 146 147 148 149 150 151 152 155 156 155 156 157 158 159 160 B B	143 144 145 146 147 148 149 150 151 152 153 154 155 156 157 158 159 160 2	7
me-outs eriods Licence N 204 205 205 205 207 208 207 208 207 208 207 208 207 208 207 210 211 212	182 BRA DER ESS HEA KEA KEA NOA TEE WOA	Period 1 Period 3 Period 3 Players DFORD, D. Players DFORD, D. Players DFORD, D. PLAY PLAYERS DFORD, C. CASHIRE, S. NT, C. CASHIRE, S. DING; R. CTHING; T.		2 × 4 × 4 × 4 × 4 × 4 × 4 × 4 × 4 × 4 ×	Fouls 2 3 4 P P P R B	5 5 Scores	4 9 2 0 2 Per	22 24 24 26 26 28 28 30 31 32 33 34 36 38 38 38 38 38 38 38 38 38 38	23 24 26 28 30 32 33 35 36 39 40 A A		20 0, 7 15, 7 7 7 7 7 7 7 7 7 7	64 66 66 66 69 71 77 73 75 75 79 86 8 8 8 8 8 8 8	64 66 67 66 69 72 73 75 75 76 77 78 78 78 78 77 78 77 78 77 76 77 76 77 76 77 76 77 76 77 77		Perio	103 104 105 106 107 108 109 10 110 111 112 113 114 115 116 111 118 119 120 od 2 od 4	103 104 105 106 107 108 109 110 111 112 113 114 115 116 117 118 119 120 A A	2	143 144 145 146 147 148 149 150 151 152 153 154 155 156 157 158 159 160 8	143 144 145 146 147 148 149 150 151 152 153 154 155 156 157 158 159 160 2	7
me-outs eriods Licence N 204 205 206 207 208 209 2/0 2/1 2/2 2/3 2/4 C/1 0/2	182 BRA DER ESS HEA KEA KEA NOA TEE WOA	Period 1 Period 3 Period 3 Period 3 Players DFORD, D. BY, T. EX, L. MEL, S. MEL, S. MT, C. CASHIRE, S. DING; R. CTH, T. (CAP) SSIDE, M. CTHING; T. DIVISION, B ONE, E.		2 × 4 × 4 × 4 × 4 × 4 × 4 × 4 × 4 × 4 ×	Fouls 2 3 4 P P P R B	5 5 Scores Ex	15 4 20 0 20 0 20 20 20 20 20 20 20 20 20 20	22 24 24 26 28 30 31 33 34 36 36 38 38 36 36 36 37 38 38 38 38 38 38 38 38 38 38 38 38 38	23 24 26 26 30 32 33 35 36 37 40 A A A A A		20 0 15 7 7 7 3 5	64 64 66 68 69 71 73 77 75 78 8 8 8 8 8 8 8 8 8 8 8 9 70 71 75 75 79 8 8 8 8 8 8 8 8 8 9 70 71 75 75 79 8 8 8 8 8 70 70 70 70 70 70 70 70 70 70 70 70 70	64 66 66 67 72 73 75 76 77 78 78 17 78		Peric	103 104 105 106 107 108 109 10 110 110 111 112 113 114 116 116 116 116 116 116 117 118 119 120 od 2 od 4 m B	103 104 105 106 107 108 109 110 111 112 113 114 115 116 117 118 119 120 A A	2	143 144 145 146 147 148 149 150 151 152 155 156 157 158 159 160 B B	143 144 145 146 147 148 149 150 151 152 153 154 155 156 157 158 159 160 2 <i>1</i> <i>1</i>	7
me-outs eriods 204 205 206 207 208 207 208 207 208 207 208 207 208 209 210 211 212 213 214 C11 012	182 BRA DER ESS HEN KEN LAN REA NOA TEE WES WOA	Period 1 Period 3 Period 3 Period 3 Players DFORD, D. BY, T. EX, L. MEL, S. MEL, S. MI, C. CASHIRE, S. DING, R. CTH, T. (CAP) SSIDE, M. CTHING, T. DIVISION, B ONE, E.			Fouls 2 3 4 P P P R B	5 5 Scores Ex Final S	15 4 20 0 20 0 20 20 20 20 20 20 20 20 20 20	22 24 24 28 28 30 31 33 34 36 36 38 38 36 36 36 37 38 38 38 38 38 38 38 38 38 38 38 38 38	23 24 26 26 30 32 33 35 36 37 40 A A A A A		20 0 15 7 7 7 3 5	64 64 66 68 69 71 73 77 75 78 8 8 8 8 8 8 8 8 8 8 8 9 70 71 75 75 79 8 8 8 8 8 8 8 8 8 9 70 71 75 75 79 8 8 8 8 8 70 70 70 70 70 70 70 70 70 70 70 70 70	64 66 67 66 69 72 73 75 75 76 77 78 78 78 78 77 78 77 78 77 76 77 76 77 76 77 76 77 77		Peric	103 104 105 106 107 108 109 10 110 110 111 112 113 114 116 116 116 116 116 116 117 118 119 120 od 2 od 4 m B	103 104 105 106 107 108 109 110 111 112 113 114 115 116 117 118 119 120 A A	2	143 144 145 146 147 148 149 150 151 152 155 156 157 158 159 160 B B	143 144 145 146 147 148 149 150 151 152 153 154 155 156 157 158 159 160 2 <i>1</i> <i>1</i> <i>1</i> <i>1</i> <i>1</i> <i>1</i> <i>1</i> <i>1</i> <i>1</i> <i>1</i>	7
me-outs eriods Licence N 204 205 205 205 205 205 205 208 209 210 211 212 213 214 C11 012 aptain in	1 & 2 1 & 2 BRA DER ESS HEN KEN KEN Coach: Co	Period 1 Period 3 Period 3 Period 3 Players DFORD, D. Players DFORD, D. Players DFORD, D. Players DFORD, D. Players DFORD, D. Players DFORD, D. Players DFORD, D. DIV, TC. C.			Fouls 2 3 4 P P P P P P P	5 5 Scores Ex Final S	15 4 20 0 20 0 20 20 20 20 20 20 20 20 20 20	22 28 24 26 26 28 28 28 28 28 28 28 28 28 28	23 24 26 28 30 32 33 35 36 39 40 A A A A A C. NC		20 0 15 7 7 7 7 7 7 7 7 7 7 7 7 7	64 64 66 66 66 71 77 77 77 77 77 77 77 77 77 77 77 77	64 66 67 78 72 73 75 76 77 78 79 17 30 17 30 17 17 17 17 17 17 17 17 17 17		Peric	103 104 105 106 107 108 109 10 10 10 10 10 10 10 10 10 10 10 10 10	103 104 105 106 107 108 109 110 111 112 113 114 115 116 117 118 119 120 A A	2- 6 5	143 144 145 146 147 148 149 150 151 152 153 154 155 156 157 158 159 160 B B B B B C B B C	143 144 145 146 147 148 149 150 151 152 153 154 155 156 157 158 159 160 2 - //	7 0 H)
eam Fou ime-outs eriods 204 205 206 207 208 209 2/0 2/1 2/2 2/3 2/4 C/11 0/2	1 & 2 1 & 2 BRA DER ESS HEA KEA NOA TEE WOA Coach: Assume Coach: Coach	Period 1 Period 3 Period 3 Period 3 Players DFORD, D. DFORD, D. DFORD, D. DFORD, D. DFORD, D. DFORD, D. DFORD, C. DFORD,			Fouls 2 3 4 P P P P P P P	5 5 Scores Ex Final S Name of	15 4 20 20 20 20 20 20 20 20 20 20 20 20 20	22 28 24 26 28 28 28 28 28 28 28 28 28 28	23 24 26 26 28 30 32 33 35 36 39 40 A A A A A A C. NC		20 0 15 7 7 7 7 7 7 7 7 7 7 7 7 7	64 66 66 66 71 77 77 77 77 77 77 77 77 77 77 77 77	64 66 66 67 72 73 75 76 77 77 77 77 77 77 77 77 77 77 77 77		Peric Peric Tear	103 104 105 106 107 108 109 10 10 10 10 10 10 10 10 10 10 10 10 10	103 104 105 106 107 108 109 110 111 1112 113 114 115 116 117 118 119 120 A A	27 5 5 1 4	143 144 145 146 147 148 149 150 151 152 153 154 155 156 157 158 159 160 B B B B C C C	143 144 145 146 147 148 149 150 151 152 153 154 155 156 157 158 159 160 2 - //	7 0 H)

Basketball England, EIS-Sheffield, Coleridge Road, Sheffield, S9 5DA. Tel: 0114 284 1060 Fax: 0114 284 1061 www.basketballengland.co.uk

Example Scoresheet 1 FIBA Digital Scoresheet

OFFICIAL SCORESHEET

FIBA

	A: TABLE OFFICIALS										DELE										
Compo	tition OFFICIALS' CUP 2016	Date	10/09/20	016	Tie	ne _1	2:00				De	fore	. 1	IOR	TH. I	И.					
	no. 01 Place EIS, SHEF				_ 11		(1) MI	DLAND,	D	-	_ne	leie	e _		(2)	SOL	TH	G	_		-
			_	_		ipire	(1)	11		-	-	_	Um	pire	(2)		,	0.	-	_	-
Feam	A: TABLE OFFICIALS							- 11					RU	NN	IIN	GS	CO	RE			
Time-ou	ts Team fouls									1	-	-		-		-	-		-		
1st half	2 8 Period 1	$\times \times \times$	4 P	eriod 2	2 🔀		X-4	귀비는	A	-	B		A		B	-		-	B	A	B
2nd half	9 10 10 Period 3		$\overline{\nabla}$	loried				ΞIL.	1	-	-	12	٢		12	-	81		14		121
2110 11011	<u> </u>			enou ·				9 L-	1/2	-	-		42	42	-	7	82	82			122
	Extra periods								3		-	0		43	(13)	0	8		0		123
Licence		No	Player	1	-	Fouls				-				45	(13)	0	85	84 85	U	1.1.1	124
no.	Players	No.	in	1	2	3	4	5		-	-	0	46	-	14	-	86	80	9	_	125
00	NEWCASTLE, E.	0	Ø	P		P			3 7	-	-	3	-	47	14	1		87	-		120
03	LEICESTER, R.	3	8	P	P	-		-11-		-		P .	<u> </u>	47	44	Ψ	-	88	14	1.12	127
04	WORCESTER, W.	4	X	-	-	-		=11-	9			15		<u> </u>	-		89	89	14	120	
05	CHESHIRE, P.	5	X	-	-	-			אמ	1	-	13			11	6			6	-	123
06 07	GLASGOW, R. LONDON, L. (CAP)	7	X	P ₁ P ₁					1	-	-			51		9	91		-		131
08	SHEFFIELD, S.	8	~	Pi	P			2		-		(7)	-	82	9	20	92)	92			132
09	BRISTOL, F.	9			1				1	-	-	P	53	53		-	93	92 93		_	132
10	MANCHESTER, G.	10		-	1				1	-	-		54	-	-		94	33 34			134
12	PLYMOUTH, R.	12	X	-	1	1		- c	3)	1		60	50		61		95	15		-	134
15	LEEDS, F.	15	\otimes	P2	P2	P	P2 -		1	-	-		56	56	9		96	6			136
20	SURREY, S.	20	\otimes	P	Pt	P	-		1		014	0	-		11	H	97	97		-	137
	Coach: PRO, B.					-			3)	-		6		58		H	98	98			138
1.1	Assistant Coach: LEAGUE, B.L.				1	-		-112	1	-	-	6		89	5	H	99	9			139
											-	0		03			33	3		100	133
Team	B: TECHNICAL DELEGATES								-	-			0.0	-	5	H	100	100		140	140
				-	-	_			2	20	-	1	60	61	5	Ŧ	100	100			140
Time-ou	ts Team fouls			ariad S		1.1			2	20		3	61	61	5		101	10		141	141
Time-ou	ts Team fouls		4 P	eriod 2		2	3 4		2	21	1		61 62	61 62			101 102	10 102		141	141 142
Time-ou 1st half	ts Team fouls			eriod 2 eriod 4	-	2	⇒ 4 ×		2 2 2 5 2	2 20 2 21 2 22 3 23	1		61 62 63	61 62 83			101 102 103	10 102 103		141 142 143	141 142 143
Time-ou 1st half	ts Team fouls 5 Period 1 5 6 10 Period 3				-	<u>2</u> X	3 4 X X		2 2 2 5 2 2	2 20 2 21 2 22 3 23 4 24	1	6	62 63 64	61 62 83 64	9		101 102 103 104	10 102 103 104		141 142 143 144	141 142 143 143
Time-ou 1st half 2nd half	ts Team fouls		× P		-	X	3 4 X X		2 2 2 5 2 4	0 20 21 2 21 3 23 4 24 2 25	1	6	62 63 64	61 62 83 64 85	9		101 102 103 104 105	10 102 103 104 105		141 142 143 144 144	141 142 143 143 144 145
Time-ou 1st half 2nd half Licence	ts Team fouls		Player	eriod 4	X	Fouls			2 2 5 2 4 2 2 4 2 2 4 2 2 2 2 2 2 2 2 2 2 2 2 2	0 20 2 21 2 22 3 23 4 24 5 26	1	6 20	62 63 64 66	61 62 83 64 85 66	9		101 102 103 104 105 106	10 102 103 104 105 106		141 142 143 144 145 146	141 142 143 144 144 145 146
Time-ou 1st half 2nd half Licence no.	ts Team fouls 5 Period 1 5 6 10 Period 3 Extra periods Players	No.	Player in	eriod 4	2	X	3 4 × ×		2 2 5 2 5 2 4 2 5 2 4 2 5 5 2 5 5 5 5 5 5 5 5 5 5 5 5 5	0 20 21 2 22 3 23 4 24 5 25 6 25 7	14	6 20	62 63 64 66 87	61 62 83 64 85 66 67	9		101 102 103 104 105 106 107	10 102 103 104 105 106 107		141 142 143 144 144 145 146 147	141 142 143 144 144 145 146 146
Time-ou 1st half 2nd half Licence no. 04	ts Team fouls 5 Period 1 5 6 10 Extra period 3 Players BRADFORD, D.	No.	Player in	eriod 4	2	Fouls		5	2 2 5 2 4 2 2 4 2 2 5 2 2 4 2 2 5 2 2 2 2	0 20 2 21 2 21 3 23 4 24 5 26 6 26 7 21 8 28		6 20	62 63 64 66 87 68	61 62 83 64 85 66 67 88	9		101 102 103 104 105 106 107 108	10 103 104 105 106 107 108		141 142 143 144 144 145 146 147 148	141 142 143 144 145 145 146 147 148
Time-ou 1st half 2nd half Licence no. 04 05	ts Team fouls 5 Period 1 5 6 10 Period 3 5 6 10 Extra periods Players BRADFORD, D. DERBY, T.	No. 4	Player in X	leriod 4	2	Fouls		5	2 2 5 2 4 2 4 2 5 2 4 2 2 5 2 2 4 2 2 5 2 2 4 2 2 5 2 2 5 2 2 2 5 2 2 5 2 2 5 2 2 5 2 2 5 2 2 5 2 2 5 2 2 5 2 5 2 5 2 5 2 5 5 5 5 2 5 5 5 5 2 5 2 5 5 2 5 5 2 5 5 2 5 2 5 5 2 5 5 2 5 2 5 5 2 5 2 5 5 5 5 5 2 5 5 2 5 5 2 5 5 2 5 5 2 5 5 2 5 2 2 5 2 5 2 5 2 5 2 5 2 5 2 5 2 5 2 5 2 5 2 5 2 5 2 5 2 5 2 5 2 5 2 5 2 5 2 5 2 2 5 2 5 2 5 2 5 2 5 2 5 2 5 2 5 5 2 5 2 5 2 5 5 2 5	0 20 1 21 2 22 3 23 4 24 5 26 6 26 7 21 8 28 9 29	(1) (14) (14) (8)	6 20 0	62 64 66 66 68 68 69	61 62 83 64 85 66 67 88 69	9 11		101 102 103 104 105 106 107 108 09	10 102 103 104 105 106 107 108 109		141 142 143 144 145 146 145 146 147 148	141 142 143 144 145 145 146 147 148 149
Time-ou 1st half 2nd half Licence no. 04	ts Team fouls 5 Period 1 5 6 10 Extra period 3 Players BRADFORD, D.	No.	Player in	eriod 4	2	Fouls		5	22 22 5 5 2 2 2 2 2 2 2 2 2 2 2 2 2 2 2	20 20 21 21 22 22 23 23 24 24 24 24 25 25 26 25 27 25 28 25 29 25 20 25 21 25 22 25 23 25 24 25 25 25 26 25 27 25 28 25 29 25 20 30	(1) (14) (14) (8)	6 20	62 64 64 66 87 68 69 70	61 62 83 64 85 66 67 88 69 70	9 9		101 102 103 104 105 106 107 108 09 10	10 102 103 104 105 106 107 108 109 110		141 142 143 144 145 146 147 148 148 148 150	141 142 143 144 145 145 146 147 148 149 150
Time-ou 1st half 2nd half Licence no. 04 05 06 07	ts Team fouls 5 Period 1 5 6 10 Period 3 5 6 10 Period 3 Extra periods Players BRADFORD, D. DERBY, T. ESSEX, L.	No. 4 5 6	Player in X	leriod 4	2 P	Fouls		5	22 22 5 22 5 22 22 22 22 22 22 22 22 22	2 21 2 22 3 23 4 24 5 26 6 26 7 21 7 23 8 26 9 25 9 25 1 25	(1) (14) (14) (8) (11)	6 20 0	62 64 66 81 68 69 70 71	61 62 83 64 85 66 67 88 69 70	9 11		101 102 103 104 105 106 107 108 09 10 111	10 102 103 104 105 106 107 108 109 110 111		141 142 143 144 145 146 147 148 147 148 149 150	141 142 143 144 145 145 146 147 148 149 150 151
Time-ou 1st half 2nd half Licence no. 04 05 06 07 08	ts Team fouls 5 Period 1 5 6 10 Period 3 5 6 10 Period 3 Extra periods Players BRADFORD, D. DERBY, T. ESSEX, L. HEMEL, S.	No. 4 5 6 7	Player in X X	1 Pr	2 P	Fouls		5	22 22 5 5 2 2 2 2 2 2 2 2 2 2 2 2 2 2 2	20 20 21 21 22 22 33 23 4 24 5 26 7 26 7 27 30 28 9 29 9 29 1 21		6 20 0	62 64 66 81 68 69 70 71 72	61 62 83 64 85 66 67 88 69 70 72	9 9		101 102 103 104 105 106 107 108 109 10 101 111 112	10 102 103 104 105 106 107 108 109 110 111 112		141 142 143 144 145 146 147 148 148 148 150 151	141 142 143 144 145 145 146 147 148 149 150 151 152
Time-ou 1st half 2nd half Licence no. 04 05 06 07 08 09	ts Team fouls 5 Period 1 5 6 10 Period 3 5 6 10 Period 3 Extra periods Players BRADFORD, D. DERBY, T. ESSEX, L. HEMEL, S. KENT, C.	No. 4 5 6 7 8	Player in X X X X	1 P P2	2 P	Fouls		5	22 22 5 5 22 22 22 22 22 22 22 22 22 22	20 20 21 21 2 22 3 23 4 24 5 26 6 26 7 27 8 28 9 25 9 25 9 25 9 25 9 25 9 25 9 30 1 31 3 33		6 20 0 (7) 15	62 64 65 66 81 68 69 70 71 72 73	61 62 83 64 85 66 67 88 69 70 72 73	 (9) 11 (13) 9 9 9 		101 102 103 104 105 106 107 108 109 10 109 10 111 112 13	10 102 103 104 105 106 107 108 109 110 111 112 113		141 142 143 144 145 146 147 148 148 148 148 150 151 152 153	141 142 143 144 145 146 145 146 147 148 149 150 151 152 152
Time-ou 1st half 2nd half 2nd half 2nd half 04 05 06 07 08 09 10	ts Team fouls 5 Period 1 5 6 10 Period 3 5 6 10 Period 3 Extra periods Players BRADFORD, D. DERBY, T. ESSEX, L. HEMEL, S. KENT, C. LANCASHIRE, S.	No. 4 5 6 7 8 9 10 11	Player in X X X X X X X	1 P P2	2 P	Fouls			22 22 5 5 22 22 22 22 22 22 22 20 22 20 22 3 3 3 3	20 20 2 21 2 22 3 23 4 24 5 26 6 26 7 27 8 28 9 29 9 29 1 31 3 33 3 33 4 24		6 20 0 (7) 15	62 64 66 66 68 69 70 71 72 73 74	61 62 83 64 85 66 67 88 69 70 72 72 73	9 9		101 102 103 104 105 106 107 108 09 10 10 111 112 1 3 1 4	10 102 103 104 105 106 107 108 109 110 111 112 113 114		141 142 143 144 145 146 147 148 146 147 148 149 150 151 152 153 154	141 142 143 144 145 146 147 148 149 150 151 150 151 152 153 154
Time-ou 1st half 2nd half 2nd half Licence no. 04 05 06 07 08 09 10 11 12	ts Team fouls 5 Period 1 5 6 10 Period 3 5 6 10 Period 3 Extra periods Players BRADFORD, D. DERBY, T. ESSEX, L. HEMEL, S. KENT, C. LANCASHIRE, S. READING, R. NORTH, T. (CAP) TEESSIDE, M.	No. 4 5 6 7 8 9 10 111 12	Player in X X X X X X X X X X X	1 Pr P2 P2 P	2 P P	Fouls 3 P1	4		22 22 5 22 5 22 22 22 22 20 22 20 22 3 3 3 3 3 2 2 2 2	0 20 2 21 2 22 3 23 4 24 5 25 6 25 7 26 8 25 9 25 9 25 1 31 1 32 3 33 4 32 5 35		6 20 0 (7) 15 7	62 64 66 81 68 69 71 71 73 73 74 75	61 62 83 64 85 66 67 88 69 70 72 73 72 73	 (9) 11 (13) 9 9 9 		101 102 103 104 105 106 107 108 109 10 111 112 13 14 115	10 102 103 104 105 106 107 108 109 110 111 112 113 114 115		141 142 143 144 145 146 147 148 149 149 150 151 152 153 154 158	141 142 143 144 145 146 145 146 147 148 149 150 151 151 152 153 154 155
Time-ou 1 st half 2nd half 2nd half 2nd half 2nd half 2nd half 2nd half 2nd half 2nd half 2nd half 2nd 2nd 2nd 2nd 2nd 2nd 2nd 2nd	ts Team fouls 5 Period 1 5 6 10 Period 3 5 6 10 Period 3 Extra periods Players BRADFORD, D. DERBY, T. ESSEX, L. HEMEL, S. KENT, C. LANCASHIRE, S. READING, R. NORTH, T. (CAP) TEESSIDE, M. WESTMINSTER, W.	No. 4 5 6 7 8 9 9 10 111 112 13	Player in X X X X X X X X X X	1 P P P P P P P P P	2 P P P P P	Fouls 3 P1	4		22 22 25 22 22 22 22 22 22 22 22 22 22 2	0 20 2 21 2 22 3 23 4 24 5 26 6 26 7 32 3 33 3 35 5 36 5 35 6 36		6 20 0 (7) 15 7 20	62 64 66 81 68 69 70 71 73 74 75 76	61 62 83 64 85 66 67 88 69 70 72 73 75 76	(9) 11 (13) 9 9 9		101 102 103 104 105 106 107 108 09 10 107 108 09 10 111 112 1 3 114 115 116	10 102 103 104 105 106 107 108 109 110 111 112 113 114 115 116		141 142 143 144 145 146 147 148 149 149 150 151 152 153 154 158 156	141 142 143 144 145 146 145 146 147 148 149 150 151 150 151 152 153 154 155 156
Time-ou 1 st half 2nd half 2nd half Licence no. 04 05 06 07 08 09 10 11 12	ts Team fouls 5 Period 1 5 6 10 Period 3 5 6 10 Period 3 Extra periods Players BRADFORD, D. DERBY, T. ESSEX, L. HEMEL, S. KENT, C. LANCASHIRE, S. READING, R. NORTH, T. (CAP) TEESSIDE, M.	No. 4 5 6 7 8 9 10 111 12	Player in X X X X X X X X X X X	1 Pr P2 P2 P	2 P P	Fouls 3 P1	4		22 22 23 24 22 24 22 24 22 20 22 20 23 33 33 33 33 33 33 33 33 33 33 33 33	0 20 2 22 2 22 4 24 5 26 6 26 7 27 8 26 9 25 9 26 9 27 10 30 11 26 23 33 33 33 4 26 5 36 6 36 6 36 7 27		6 20 0 7 15 7 20 7	62 64 66 81 68 68 70 71 73 74 75 76	61 62 83 64 85 66 67 88 89 70 72 73 75 76	(9) 11 (13) 9 9 9		101 102 103 104 105 106 107 108 09 10 101 111 112 1 3 1 4 116 116 116	10 102 103 104 105 106 107 108 109 110 111 112 113 114 115 116 117		141 142 143 144 145 146 147 148 149 150 151 152 155 155 155 155 155 155	141 142 143 144 145 146 145 146 147 148 149 150 151 152 153 154 155 156 157
Time-ou 1 st half 2nd half 2nd half 2nd half 2nd half 2nd half 2nd half 2nd half 2nd half 2nd half 2nd 2nd 2nd 2nd 2nd 2nd 2nd 2nd	ts Team fouls 5 Period 1 5 6 10 Period 3 5 6 10 Period 3 Extra periods Players BRADFORD, D. DERBY, T. ESSEX, L. HEMEL, S. KENT, C. LANCASHIRE, S. READING, R. NORTH, T. (CAP) TEESSIDE, M. WESTMINSTER, W. WORTHING, T.	No. 4 5 6 7 8 9 9 10 111 112 13	Player in X X X X X X X X X X	1 P P P P P P P P P	2 P P P P P	Fouls 3 P1	4		22 22 5 22 5 22 2 2 2 2 2 2 2 2 2 2 2 2	D 20 2 21 2 22 3 23 4 24 5 26 6 26 7 21 7 32 3 33 4 24 7 32 3 33 4 24 5 36 6 36 6 36 6 36 7 21 8 3		6 20 0 7 15 7 20 7	62 64 66 80 68 68 68 70 71 72 73 74 75 76	61 62 83 64 85 66 67 88 69 70 72 73 72 73 75 76 77 78	 (9) (11) (9) (9) (11) (12) (12) (13) (14) (15) (1		101 102 103 104 105 106 107 108 109 10 107 108 109 10 101 111 112 113 114 115 116 116 117 118	10 102 103 104 105 106 107 108 109 110 111 112 113 114 115 116 117 118		14'1' 14'2' 14'2' 14'2' 14'2' 14'2' 14'2' 14'2' 14'2' 14'2' 15'2' 15'2' 15'2' 15'2' 15'2' 15'2' 15'2' 15'2' 15'2' 15'2'	141 142 143 144 145 146 145 146 147 148 149 150 151 152 153 154 155 156 157 158
Fime-ou Ist half 2nd half 2nd half 2nd half 2nd half 2nd 2nd 2nd 2nd 2nd 2nd 2nd 2nd 2nd 2nd	ts Team fouls 5 Period 1 5 6 10 Period 3 5 6 10 Period 3 Extra periods Players BRADFORD, D. DERBY, T. ESSEX, L. HEMEL, S. KENT, C. LANCASHIRE, S. READING, R. NORTH, T. (CAP) TEESSIDE, M. WESTMINSTER, W. WORTHING, T. Coach: DIVISION, B.	No. 4 5 6 7 8 9 9 10 111 112 13	Player in X X X X X X X X X X	1 P P P P P P P P P	2 P P P P P	Fouls 3 P1	4		22 22 5 22 5 22 7 22 2 2 2 2 2 2 2 2 2 3 3 3 3 3 3 3	0 20 2 21 2 21 3 23 4 24 6 25 7 25 7 25 8 25 9 25 9 25 9 25 9 25 9 25 9 25 9 25 9 25 9 25 9 25 9 25 9 25 9 25 9 25 9 25 9 25 26 35 9 35 9 35		6 20 0 (7) 15 7 20 7 7	62 64 66 81 68 69 71 71 73 74 75 76	61 62 83 64 86 66 67 88 69 70 72 73 75 76 71 78 79	 (1) (1)		101 102 103 104 105 106 107 108 09 10 101 111 112 113 114 116 116 111 111 111 111 111	10 103 104 105 106 107 108 109 110 111 112 113 114 115 116 117 118 119		14'1 14'2 14'2 14'2 14'2 14'2 14'2 14'2	141 142 143 144 145 146 145 146 147 148 149 150 151 155 156 155 156 157 158 159
Time-ou st half 2nd half 2nd half 25 26 26 27 28 29 29 20 20 21 21 22 33 24 22 23 24 24	ts Team fouls 5 6 10 Period 1 5 6 10 Period 3 5 6 10 Period 3 Extra periods Players BRADFORD, D. DERBY, T. ESSEX, L. HEMEL, S. KENT, C. LANCASHIRE, S. READING, R. NORTH, T. (CAP) TEESSIDE, M. WESTMINSTER, W. WORTHING, T. Coach: DIVISION, B. Assistant Coach: ONE, E.	No. 4 5 6 7 8 9 9 10 111 112 13	Player in X X X X X X X X X X	1 P P P P P P P P P	2 P P P P P	Fouls 3 P1	4		2 2 2 2 2 2 2 2 2 2 2 2 2 2	20 20 21 21 22 22 23 23 24 24 24 24 25 25 26 26 27 27 28 28 29 29 20 30 30 30 31 31 32 32 33 33 33 33 34 34 35 36 36 36 37 38 38 39 39 39 39 39		6 20 0 (7) 15 7 20 7 7 7 3	62 83 64 86 66 81 68 69 70 71 72 73 74 75 76 79 80	61 62 83 64 85 66 67 88 89 70 72 73 75 76 78 78 78 78	 (1) (1)		101 102 103 104 105 106 107 108 109 10 107 108 109 10 101 111 112 113 114 115 116 116 117 118	10 103 104 105 106 107 108 109 110 111 112 113 114 115 116 117 118 119		14'1 14'1 14'2 14'2 14'2 14'2 14'2 14'2	141 142 143 144 145 146 145 146 147 148 149 150 151 152 153 154 155 156 157 158
Time-ou st half 2nd half 2nd half 25 26 26 27 28 29 29 20 20 21 21 22 33 24 22 23 24 24	ts Team fouls 5 6 10 Period 1 5 6 10 Period 3 5 6 10 Period 3 Extra periods Players BRADFORD, D. DERBY, T. ESSEX, L. HEMEL, S. KENT, C. LANCASHIRE, S. READING, R. NORTH, T. (CAP) TEESSIDE, M. WESTMINSTER, W. WORTHING, T. Coach: DIVISION, B. Assistant Coach: ONE, E. C. (C. PRECISE)	No. 4 5 6 7 8 9 9 10 111 112 13	Player in X X X X X X X X X X	1 P P P P P P P P P	2 P P P P P	Fouls 3 P1	4		22 22 5 22 5 22 7 22 2 2 2 2 2 2 2 2 2 3 3 3 3 3 3 3	2 21 2 21 2 23 3 24 2 24 3 26 3 26 3 26 3 33 3 33 3 33 3 33 3 33 3 34 3 35 3 35 3 35 3 35 3 35 3 35 3 35 3 35 3 35 3 35	(1) (1) (1) (1) (1) (1) (1) (1) (1) (1)	6 20 0 (7) 15 7 20 7 7 7 3 3	62 64 66 87 68 89 70 71 72 73 74 75 76 80 79 80	61 62 83 64 85 66 67 88 69 70 72 73 75 76 77 78 78 79	 (9) 11 (13) 9 9 (14) (1	25	101 102 103 104 105 106 107 108 09 10 101 111 112 113 114 116 116 111 111 111 111 111	10 103 104 105 106 107 108 109 110 111 112 113 114 115 116 117 118 119		14'1 14'1 14'2 14'2 14'2 14'2 14'2 14'2	141 142 143 144 145 146 145 146 147 148 149 150 151 155 156 155 156 157 158 159
Time-ou ist half Licence no. 04 05 06 07 08 09 09 00 11 12 13 14 4 Scoret	ts Team fouls 5 6 10 Period 1 5 6 10 Period 3 5 6 10 Period 3 Extra periods Players BRADFORD, D. DERBY, T. ESSEX, L. HEMEL, S. KENT, C. LANCASHIRE, S. READING, R. NORTH, T. (CAP) TEESSIDE, M. WESTMINSTER, W. WORTHING, T. Coach: DIVISION, B. Assistant Coach: ONE, E.	No. 4 5 6 7 8 9 9 10 111 112 13	Player in X X X X X X X X X X	1 P P P P P P P P P	2 P P P P P	Fouls 3 P1	4		2 2 2 2 2 2 2 2 2 2 2 2 2 2	2 21 2 21 2 23 3 25 4 24 5 26 7 32 3 33 4 24 5 36 6 36 6 36 6 36 7 323 3 33 4 24 5 36 6 36 7 32 8 3 9 35 9 35 9 35 9 35 9 35 9 35 9 35	(1) (14) (14) (14) (14) (14) (14) (14) (6 20 0 7 15 7 20 7 7 7 3 od	62 65 66 68 68 68 77 73 74 75 76 1 79 80 1 2	61 62 83 64 86 66 67 88 69 70 72 73 75 76 77 78 79	(9) 111 (13) 9 9 9 9 (11) (1) (1) (1) (1) (1) (1) (1) (1) (1	16	101 102 103 104 105 106 107 108 09 10 107 108 107 108 107 10 111 112 113 114 116 116 111 118 119	10 103 104 105 106 107 108 109 110 111 112 113 114 115 116 117 118 119		14'1 14'2 14'2 14'2 14'2 14'2 14'2 14'2	141 142 143 144 145 146 145 146 147 148 149 150 151 155 156 155 156 157 158 159
Time-ou I st half I st half 2nd half Licence no. 75 76 77 78 79 70 70 70 70 70 70 70 70 70 70	ts Team fouls	No. 4 5 6 7 8 9 9 10 111 112 13	Player in X X X X X X X X X X	1 P P P P P P P P P	2 P P P P P	Fouls 3 P1	4		2 2 2 2 2 2 2 2 2 2 2 2 2 2	0 22 2 21 2 23 3 26 4 26 5 36 6 32 7 32 3 33 4 24 5 36 6 35 6 35 6 35 7 32 3 33 4 24 7 32 8 35 9 35 9 35 9 35 9 35 9 35 9 35 9 35 9 35 9 35 9 35 9 35 9 35 9 35 9 35 9 35 9 35 9 35	(1) 14 14 14 14 14 14 14 14 14 14	6 20 0 7 15 7 20 7 7 3 0 d 0 d	62 52 66 51 68 68 70 71 72 73 74 75 76 1 79 50 (1 (2 (3))	61 62 83 64 86 66 67 88 69 70 72 73 75 76 77 78 79	(9) 11 (13) 9 9 9 9 (11) (9) 6 14 14 A A A	16 24	101 102 103 104 105 106 107 108 09 10 107 108 107 108 107 10 111 112 113 114 116 116 111 118 119	10 103 104 105 106 107 108 109 110 111 112 113 114 115 116 117 118 119		14'1 14'2 14'2 14'2 14'2 14'2 14'2 14'2	141 142 143 144 145 146 145 146 147 148 149 150 151 155 156 155 156 157 158 159
Time-ou Ist half Ist half Ist half Ist half Ist Ist Ist Ist Ist Ist Ist Ist Ist Ist	ts Team fouls 5 6 10 Period 1 5 6 10 Period 3 Extra periods Players BRADFORD, D. DERBY, T. ESSEX, L. HEMEL, S. KENT, C. LANCASHIRE, S. READING, R. NORTH, T. (CAP) TEESSIDE, M. WESTMINSTER, W. WORTHING, T. Coach: DIVISION, B. Assistant Coach: ONE, E. Coach: DIVISION, B. Assistant Coach: ONE, E. Coach: DIVISION, B. Assistant Coach: ONE, E. C. Coach: DIVISION, B. Assistant Coach: ONE, E. C. Coach: DIVISION, B. Assistant Coach: ONE, E. C. D. ASSIST B. ACCURATE	No. 4 5 6 7 8 9 9 10 111 112 13	Player in X X X X X X X X X X	1 P P P P P P P P P	2 P P P P P	Fouls 3 P1	4		2 2 2 2 2 2 2 2 2 2 2 2 2 2	0 22 2 23 3 23 4 24 5 26 6 26 7 31 8 26 9 25 9 25 9 25 9 25 9 25 9 25 9 25 9 35 9 35 9 35 9 35 9 35 9 35 9 35 9 35 9 35	(1) 14 14 8 11 11 11 11 11 11 11 Perio Perio Perio	6 20 0 15 7 20 7 7 20 7 7 3 0 d 0 d 0 d	2 2 2 2 64 2 66 2 68 88 2 71 72 73 4 75 76 2 79 2 1 2 3 4	61 62 83 64 85 66 67 88 69 70 72 73 75 75 76 77 78 79	(9) 11 (13) 9 9 9 9 (11) (9) 6 14 14 A A A	16	101 102 103 104 105 106 107 108 09 10 107 108 107 108 107 10 111 112 113 114 116 116 111 118 119	10 103 104 105 106 107 108 109 110 111 112 113 114 115 116 117 118 119		14'1 14'2 14'2 14'2 14'2 14'2 14'2 14'2	141 142 143 144 145 146 145 146 147 148 149 150 151 155 156 155 156 157 158 159
Time-ou ist half Licence no. 04 05 06 07 08 09 09 10 11 11 12 13 14 Scoret	ts Team fouls 5 6 10 Period 1 5 6 10 Period 3 Extra periods Players BRADFORD, D. DERBY, T. ESSEX, L. HEMEL, S. KENT, C. LANCASHIRE, S. READING, R. NORTH, T. (CAP) TEESSIDE, M. WESTMINSTER, W. WORTHING, T. Coach: DIVISION, B. Assistant Coach: ONE, E. Coach: DIVISION, B. Assistant Coach: ONE, E. Coach: DIVISION, B. Assistant Coach: ONE, E. C. Coach: DIVISION, B. Assistant Coach: ONE, E. C. Coach: DIVISION, B. Assistant Coach: ONE, E. C. D. ASSIST B. ACCURATE	No. 4 5 6 7 8 9 9 10 111 112 13	Player in X X X X X X X X X X	1 P P P P P P P P P	2 P P P P P	Fouls 3 P1	4		2 2 2 2 2 2 2 2 2 2 2 2 2 2	0 22 2 23 3 23 4 24 5 26 6 26 7 31 8 26 9 25 9 25 9 25 9 25 9 25 9 25 9 25 9 35 9 35 9 35 9 35 9 35 9 35 9 35 9 35 9 35	(1) 14 14 14 14 14 14 14 14 14 14	6 20 0 15 7 20 7 7 20 7 7 3 0 d 0 d 0 d	2 2 2 2 64 2 66 2 68 88 2 71 72 73 4 75 76 2 79 2 1 2 3 4	61 62 83 64 85 66 67 88 69 70 72 73 75 75 76 77 78 79	(9) 11 (13) 9 9 9 (11) 6 14 14 A A A A A	16 24 27	101 102 103 104 105 106 107 108 09 10 107 108 107 108 107 10 111 112 113 114 116 116 111 118 119	10 103 104 105 106 107 108 109 110 111 112 113 114 115 116 117 118 119		14'1 14'1 14'1 14'1 14'1 14'1 14'1 14'1	141 142 143 144 145 146 145 146 147 148 149 150 151 155 156 155 156 157 158 159
Time-ou 1 st half 2nd half 2nd half 2nd half 2nd 2nd 2nd 2nd 2nd 2nd 2nd 2nd	ts Team fouls 5 6 10 Period 1 5 6 10 Period 3 Extra periods Players BRADFORD, D. DERBY, T. ESSEX, L. HEMEL, S. KENT, C. LANCASHIRE, S. READING, R. NORTH, T. (CAP) TEESSIDE, M. WESTMINSTER, W. WORTHING, T. Coach: DIVISION, B. Assistant Coach: ONE, E. C. G. PRECISE ant scorer: B. ACCURATE C. CONTROL	No. 4 5 6 7 8 9 9 10 111 112 13	Player in X X X X X X X X X X	1 P P P P P P P P P	2 P P P P P	Fouls 3 P1	4		2 2 2 2 2 2 2 4 2 2 2 4 2 2 4 2 2 4 2 2 3 3 3 3 3 2 3 3 3 3 3 3 3 3 3 3 3 3 3	0 22 2 23 3 23 4 24 5 26 6 26 7 31 8 26 9 25 9 25 9 25 9 25 9 25 9 25 9 25 9 35 9 35 9 35 9 35 9 35 9 35 9 35 9 35 9 35	(1) (14) (14) (14) (14) (14) (14) (14) (6 20 0 15 7 20 7 7 20 7 7 3 0 d 0 d 0 d	62 12 64 168 66 17 17 17 73 74 75 16 1 19 10 10 10 10 10 10 10 10 10 10 10 10 10	61 62 83 64 85 66 67 88 69 70 72 73 75 75 76 77 78 79	(9) 11 (1) 9 9 9 (1) 6 14 A A A A A	16 24	101 102 103 104 105 106 107 108 09 10 101 111 112 113 114 116 116 111 111 111 111 111	10 102 103 104 105 106 107 108 109 110 111 112 113 114 115 116 117 118 119 120		14'1 14'2 14'2 14'2 14'2 14'2 14'2 14'2	141 142 143 144 145 146 145 146 147 148 149 150 151 155 156 155 156 157 158 159
Time-ou st half icicence no. 14 15 16 17 18 19 19 10 11 12 23 14 14 Scorer 14 Scorer Timer: 24 ^o ope	ts Team fouls	No. 4 5 6 7 8 9 9 10 111 112 13	Player in X X X X X X X X X X X X X X X X X X	1 P P P P P P P P P	2 P P P P P	Fouls 3 P1	4		2 2 2 2 2 2 2 4 2 2 2 4 2 2 4 2 2 4 2 2 3 3 3 3 3 2 3 3 3 3 3 3 3 3 3 3 3 3 3	0 22 2 2 3 23 4 24 5 26 6 26 7 3 3 28 3 33 3 33 3 33 3 33 3 33 3 35 3 35 3 35 3 35 3 35 3 35 3 35 40 35	(1) (14) (14) (14) (14) (14) (14) (14) (6 20 0 15 7 20 7 7 20 7 7 3 0 d 0 d 0 d	62 12 64 168 66 17 17 17 73 74 75 16 1 19 10 10 10 10 10 10 10 10 10 10 10 10 10	61 62 83 64 85 66 67 78 88 69 70 72 73 75 76 77 78 78 79	(9) 11 (1) 9 9 9 (1) 6 14 A A A A A	16 24 27	101 102 103 104 105 106 107 108 09 10 101 111 112 113 114 116 116 111 111 111 111 111	10 102 103 104 105 106 107 108 109 110 111 112 113 114 115 116 117 118 119 120	8 8 8 8 8	14'1 14'1 14'1 14'1 14'1 14'1 14'1 14'1	141 142 143 144 145 146 145 146 147 148 149 150 151 155 156 155 156 157 158 159

For FIBA Europe

Example Scoresheet 2A BE Traditional Scoresheet

	CHE CHE I	MISSIONERS															
		EAFIELD Referee															
			TT			HALF SC		1		SECOND				T	OVERTRE	E SCORE	<u></u>
eam A:	COMMISSION	ERS	E	3 1	1 1	1	M	1		B		M	-	14	M	1	3
	i			1	7	2-	X=		5)	(-3	6-	X	-	-	74 X	1-	H
lour:	WHITE		12	2	9	5		T	8	+				P	10 1	6	Π
am Fouls	Period 1 5	246	6	43					2	3	1			6	17	-	
				-	11	7			-	84	9			6	-	3	0
	Period 3	423610	6	4	-12	9	+++	6	43		-			9	30		DU.
ne-outs			4	8 E				6	12					10	24		
riods	1&2 8 3&4	710 Extra	14	6	7	0			5	6		_		++	-	6	82
	1	Fouls	10		1			10	6	he				3	515	0	00
Licence No		No royern 1 2 3 4 5		2	T			5	R					M	7		7
	CHINA, A. (CAP)	484	81	3	1		1.1	++	17	1				H		6	Ø
319		5 × 2' 24	a.	17	10	4	+++	++	-	36				+	-	+	
323	BRAZIL, D.	780	11	88		11		T	-	35				T			
309	NICERIA. E.	8	1/ 2	b	-	1		6	188		-		-	++		$\left \right $	
336	RUSSIA, F. JAPAN, G.	985473		9	2		+++	6	9	25	2			++	+	$\left \right $	
374-366	MEXICO, H.	11×16	.91	-10		1		T	-	85			1	$^{++}$	-		
381	GERMANY, 1.	128	94					25	2/0		H	_		11	_	1	_
344	TURKEY, J.	15 86 610	1 100	31	41	7-	+++	++	12	35	2			++	+	H	-
					(7):	2		105			11					H	
942	Coach: AUSTRAUA, K	Autorin	62	63				(U)S	73		1		_		-		_
	Coad:	- Inan muser		-	10		+++	De	1	11 60	1+			++	+	+	-
	Constant of the		4.	=4		1	++++	3	20	tt	1	1	1		1		-
am B:	STATISTICIANS		4.	-					4	76	2	11			-		_
	BLUE		112	1	40	6		106	5	94	-	++		+	-		-
OUT:			· 12	00	115	7		T	6	116			1		1		-
m Fouls	Period 1	2369=			111			76	77			11	-	-	-	-	
		8 4 1 7 9 12	D a	7	103			70	9	870		+	+	++	-	\vdash	-
	Period 3 15 15		93	38	100			7	8		11		1	H	1		-
e-outs				T	153	2		LF	10	4-72	4	T					1
ods	142 344 310	10 Extra	93			-	+++-	07	2	1.50		++	+	\vdash	+	-+	-
-	1.	Fouis		+	(1)3			++	1-	67		++	+				-
icence No	Players	Nc 1 2 3 4 5		1		1		47									
362	FRANCE, L.	326		-		++	+++-	++	+		$\left \right $	++	+		+	-	-
344 806	SPAIN, N.	4 3 5 7 2		+					+			+	1				
811	KENYA, O.	6839														4	
\$22	ARGENTINA, P.	7 X 8'		+.	-		++-		-		-	++	-	+	+	-	-
871	CANADA, R. (CAP)	8 X /		-		++		++	+		++	++	+	H	+		-
\$32	PERU, S.	11 × 9'															
339	MALAYSIA, T.	148		+		++			+			++				+	-
			Scores		Period	1 A	17 8	1.1	1	Peri	iod 2	A /S	2	В	15	_	-
					Period		17 0	20			iod 4			В	18		
133	Cosch: HOLLAND, U.	UHolland ==			Overtin		13 87	, 1			-	в 8	5	-		-	-
977			 Final So 						~	-0		8_04	<u> </u>			~~	
ain in case o		. SIGNATURE	Name o	of winn	ing tea	ILIC. NO	OMM	NA		EK	5		SIG	NATUR	(16:	08	4
		- 11 - 1 al			-	133	NORT		M .	1	-	M	NA	A	-		1
		WEUNDE	Sco	orer		133						1.00	1 9 8		-	-	_
re /		NEUROPE.	Tar	nckeopo * Opera	1	144	SOUT WEST	H,			-	0	fo	g	C	, .	

Example Scoresheet 2A BE Running Scoresheet

1	<u> </u>	CO.				Deferre C	·	100					1.2			~		Impi	ire 2	Ac		
	<u> </u>	ue <u>E/S, C</u>	SHEFFI	ELD	- '	Kelelee C	UKOI	PE,	W	: U	mpin	1/	AF	21	CA.	<u>^</u> .				ne	SIA	4,7
Feam A:	COMN	ISSION										R	UN	N	NG	so	:0	R	E			
eam Fouls		Period 1	XXX	2	XX		15	1	4	E	5	A		E	3	A		E	3	A		B
		Period 3	XXX=	4	XX	XX			1	1	-	6	4	4	8	. 8	31	81	-	1	21	121
ime-outs	1. 5.2							7	2	2	3	6.		42		103		×	6	1:	22	122
eriods 1	82 8=	3&4	=910	Extra	E		16.7	4	3	3		4	13	48	6	E	33		6	1	23	123
									4	1	6		-	44		-	34	84	_		-	124
Licence No		Players		No Pager		Fouls		9)	5	5	(D/	6	10	6	5)	8	න	6	1	-	125
994.02			-1		1 2	3 4 5	11		6	8	6	-	-	46		1.11	36	86	_	-	-	126
304	CHINA .	A. (CAP)	48	P -		1	11	1	7	1		-	47	-	110	Ż	87		-	2	127
319		в.	1	5 🗙	P2P	Pi-			8	8	4		- 1	48	14		88	88		-	-	128
306	INDONE			6×	-		1	12	8	9		-	-	49	3		39	89		-	-	129
323	BRAZIL,			78	P2 -		1	7		10		-	-	50	3		0	90		-	-	130
309	NIGERIA			8-					11	2	Ð.	-	_	51			1	1			-	131
336	RUSSIA,			98	PB	P3P-		10	32	18	84	2)	2	82	8	9	12	\$2		13	32	132
374	JAPAN,	G.		10×					13	18	8	5	3	53		9	13	93		13	33	133
366	MEXICO.	H.		11 ×	P-			5	14	14	1	di		54	8	9	14	94		13	34	134
381	GERMAN	IY. 1.		12X					15	15	-	5	5	55		9	5	95		13	35 1	135
344	TURKEY	. J.	Sec. Sec.	150	BP	B	•		16	10	9	5	6	56	9	9	6	96		13	36 1	136
								6)	(π)	17	4	1)		57		9	17	97		13	37 1	137
							1.0		18	18	1	-	-	50	3		8	98		13	-	138
942	Coach: AUS	TRALIA	, K . J	Arrit	ai			4	18	19		-	9 9	59		9	9	99		13	39 1	139
16.03	Assistant Concil	a la constante de la constante		nuar	ma	t	1		20	20	11 (2)	0	2	11	10	00	100		14	10 1	140
eam B:	STAT	STICIAN	1								- 1							_				
			IC					-	21		9	_	-	51		10	01	101		14	11 1	141
	STAIL	Contraction in the						0	_	22	2	6	2	1	9	-	22	102		14	-	141 142
am Fouls		Contraction in the	ks. X∏===	2				0	¥	22	9	6	2		9	10	22	-		-	12 1	-
am Fouls		Period 1	XH	2				0000	7	22 28 24			2	53 54	-	10	02 03 04	102 103 104		14 14 14	12 1 13 1 14 1	142 143 144
eam Fouls		Contraction in the	XH	2	XX XX				7	22 22 24 25				53 54	9 9	10 10 10	02 03 04 05	102 103 104 105		14 14 14 14	12 1 13 1 14 1 15 1	142 143 144 145
me-outs		Period 1] 2] 4]					22 20 20	22 23 24 25 26				53 54	-	10 10 10 10	02 03 04 05 06	102 103 104 105 106		14 14 14 14 14	42 1 13 1 14 1 15 1 16 1	142 143 144 145 146
me-outs		Period 1	XH	2] 2] 4] Extra					22 20 20	22 22 24 25				53 54 56	-	10 10 10 10 10 10	02 03 04 05 06 07	102 103 104 105 106 107		14 14 14 14 14 14	12 1 13 1 14 1 15 1 16 1 17 1	142 143 144 145 146 147
		Period 1		4]					27 20 25 26	22 23 24 25 25 27 27 28	6			53 54 56 58	-	10 10 10 10 10 10	02 03 04 05 06 07 08	102 103 104 105 106 107 108		14 14 14 14 14 14 14 14	12 1 13 1 14 1 15 1 16 1 17 1 18 1	142 143 144 145 146 147 148
me-outs		Period 1		4]				10 4 11 11	22 25 26 29 29	22 24 25 26 27 28 29	6			53 54 56 58 59	9 11	10 10 10 10 10 10 10 10	02 03 04 05 06 07 08 09	102 103 104 105 106 107 108 109		14 14 14 14 14 14 14 14 14	12 1 13 1 14 1 15 1 16 1 17 1 18 1 19 1	142 143 144 145 146 147 148 149
me-outs rriods 1 .icence No	82	Period 1 Period 3 3 & 4 Players		4 Extra	XX I4			10 4 11 11	22 25 26 29 38	22 24 25 27 27 28 29 30	6			53 54 56 58 59	9 11		02 03 04 05 06 07 08 09 10	102 103 104 105 106 107 108 109 110		14 14 14 14 14 14 14 14 14 14 15	12 1 13 1 14 1 15 1 15 1 16 1 17 1 18 1 19 1 19 1	142 143 144 145 146 147 148 149 150
me-outs priods 1 licence No	82 E	Period 1 Period 3 3&4		4 Extra		Fouls		10 4 11 11 10	25 25 26 29 39 31	22 24 25 27 28 29 30 30	6			33 34 36 38 39 71	9 11 8		02 03 04 05 06 07 08 09 10 11	102 103 104 105 106 107 108 109 110 111		14 14 14 14 14 14 14 14 14 15	12 1 13 1 13 1 14 1 15 1 16 1 17 1 18 1 19 1 150 1 151 1	142 143 144 145 146 147 148 149 150
ne-outs riods 1 icence No 862 844-	82 FRANCE	Period 1 Period 3 3&4 Players , L. M.		4 Extra				10 4 11 11	25 26 29 38 31 32	22 24 25 27 27 28 29 30 30 34 32	6 11 D			2 33 34 36 36 38 39 71 32	9 11 8 4		02 03 04 05 06 07 08 09 10 11 12	102 103 104 105 106 107 108 109 110 111 112		14 14 14 14 14 14 14 14 14 14 15 15	12 1 13 1 14 1 15 1 15 1 16 1 17 1 18 1 19 1 151 1 152 1	142 143 144 145 146 147 148 149 150 151 152
me-outs riods 1 icence No 862 844 806	82 FRANCE ITALY. SPAW.	Period 1 Period 3 3&4 Players , L. M.		4 Extra No Page 3 3 4 4 5		Fouls		10 4 11 11 10	22 25 25 29 30 31 32 33	22 24 25 27 28 29 30 32 32 38				33 34 36 36 38 39 71	9 11 8 4 6		02 03 04 05 06 07 08 09 10 11 2 3	102 103 104 105 106 107 108 109 110 111 112 113		14 14 14 14 14 14 14 14 14 15 15 15	12 1 13 1 13 1 14 1 15 1 16 1 17 1 18 1 19 1 160 1 171 1 162 1 163 1	142 143 144 145 146 147 148 149 150 151 152 153
me-outs priods 1 licence No 862 844 806 8/1	82 FRANCE ITALY. SPAIN. (KENYA.	Period 1 Period 3 3&4 Players , L . M . V .		4] Extra No ⁿ m ² 3 X 4 × 5 − 6 X		Fouls		10 4 11 11 10, 15,	25 25 29 30 31 33 33 34	22 24 25 27 28 29 30 34 32 34				33 34 36 36 38 39 40 71	9 11 8 4 6		02 03 04 05 06 07 08 09 10 11 12 3 3 4	102 103 104 105 106 107 108 109 110 111 112 113 114		14 14 14 14 14 14 14 14 14 14 15 15 15 15	42 1 13 1 14 1 15 1 16 1 17 1 18 1 19 1 151 1 152 1 153 1 154 1	142 143 144 145 146 147 148 149 150 151 152 153 154
ne-outs riods 1 icence No 862 844 806 8/1	82 FRANCE ITALY. SPAIN. (KENYA. ARGENT	Period 1 Period 3 3&4 Players ,L. M. V. O.		4) Extra No ^{nyu} 3 X 4 X 5 T 6 X 7 X		Fouls		10 4 11 11 10	27 25 25 29 39 31 33 33 34 35	22 24 25 27 28 29 30 32 38 34 35				33 34 36 38 39 71 75	9 11 8 4 6	10 10 10 10 10 10 10 10 10 10 10 10 10 1	02 03 04 05 06 07 08 09 10 11 2 3 4 4 6	102 103 104 105 106 107 108 109 110 111 112 113 114 115		14 14 14 14 14 14 14 14 14 15 15 15 15 15 15	42 1 13 1 14 1 15 1 15 1 16 1 19 1 151 1 160 1 171 1 182 1 153 1 154 1 155 1	142 143 144 145 146 147 148 149 150 151 152 153 155
me-outs ariods 1 Jeence No 862 844 806 811 822 877	82 FRANCE ITALY. SPAIN. (KENYA. ARGENT POLAND	Period 1 Period 3 3&4 Players , L. M. V. O. TNA, P.		4) Extra No ^{nyu} 3 X 4 X 5 7 4 X 7 X 8 X		Fouls		10 4 11 11 10, 15,	25 25 29 39 31 33 33 34 36	22 24 25 29 30 32 38 34 35	6 11 7 9			33 34 36 36 38 39 40 71	9 11 8 4 6		02 03 04 05 06 07 08 09 10 11 2 3 3 4 4 6 6	102 103 104 105 106 107 108 109 110 111 112 113 114 115 116		14 14 14 14 14 14 14 14 14 15 15 15 15 15 15 15	42 1 43 1 44 1 45 1 46 1 47 1 48 1 49 1 51 1 52 1 53 1 54 1 55 1 56 1	142 143 144 145 146 147 148 149 150 151 152 153 155 156
me-outs ariods 1 icence No 862 844 806 811 822 877 833	82 FRANCE ITALY. SPAN. C KENYA. ARGENTI POLAND CANADA	Period 1 Period 3 3 & 4 Players , L . M . V . O. NA, P. , R . (CA		4) Extra 3 × 5 5 × 5 6 × 7 8 × 7 8 8 × 7 8 × 7 8 8 8 8 × 7 8 8 8 8 8 8 8 8 8 8		Fouls		10 4 11 11 10, 15,	25 25 29 38 31 32 33 33 34 35 36 37	22 22 24 25 26 27 28 29 30 32 34 35 35 37	6 11 7 9			33 34 56 58 58 59 50 71	9 11 8 4 6 6	100 100 100 100 100 100 100 100 100 100	02 03 04 05 06 07 08 09 10 11 12 3 3 4 4 16 17	102 103 104 105 106 107 108 109 110 111 112 113 114 115 116 117		144 144 144 144 144 144 144 155 155 155	42 1 43 1 44 1 15 1 46 1 47 1 48 1 49 1 19 1 50 1 51 1 52 1 55 1 56 1 56 1 57 1	142 143 144 145 146 147 148 149 150 151 152 153 155 156 157
me-outs riods 1 icence No 862 844 806 811 822 877 833 832	82 FRANCE ITALY. SPAIN, I KENYA. ARGENTI POLAND CANADA PERU,	Period 1 Period 3 3 & 4 Players , L . M . V . O. INA, P. , Q . , R . (CA		4) Extra No Pr 3 X 4 X 5 K 7 X 8 X 7 X 8 X 7 X 8 X 7 X 8 X 7 X 8 X 7 X		Fouls		10 4 11 11 10, 15,	25 25 29 38 31 32 33 33 34 35 36 37	22 24 25 29 30 32 38 34 35	6 11 7 9			33 34 36 38 39 71 75 76 76 78	9 11 8 4 6 6	100 100 100 100 100 100 100 100 100 100	02 03 04 05 06 07 08 09 10 11 12 3 4 16 17 18	102 103 104 105 106 107 108 109 110 111 112 113 114 115 116 117 118		144 144 144 144 144 144 144 144 145 155 15	42 1 43 1 44 1 45 1 46 1 47 1 48 1 49 1 50 1 51 1 52 1 53 1 54 1 55 1 56 1 57 1 58 1	142 143 144 145 146 147 148 149 150 151 152 153 155 156 157 158
ne-outs riods 1 icence No 562 844- 806 811 822 877 833 832	82 FRANCE ITALY. SPAN. C KENYA. ARGENTI POLAND CANADA	Period 1 Period 3 3 & 4 Players , L . M . V . O. INA, P. , Q . , R . (CA		4) Extra 3 × 5 5 × 5 6 × 7 8 × 7 8 8 × 7 8 × 7 8 8 8 8 × 7 8 8 8 8 8 8 8 8 8 8		Fouls		10 4 11 11 10, 15,	27 25 26 31 32 33 34 36 37 38 38 38	22 22 24 25 26 27 28 29 30 32 34 35 35 37	6 11 7 7 9			33 34 56 58 58 59 50 71	9 11 8 4 6 6	100 100 100 100 100 100 100 100 100 100	02 03 04 05 06 07 08 09 10 11 12 3 09 10 11 12 3 4 4 16 17 18 18	102 103 104 105 106 107 108 109 110 111 112 113 114 115 116 117 118 119		144 144 144 144 144 144 144 144 145 155 15	42 1 13 1 13 1 14 1 15 1 146 1 147 1 148 1 149 1 150 1 151 1 152 1 153 1 156 1 155 1 156 1 157 1 168 1 169 1	142 143 144 145 146 147 148 149 150 151 152 153 155 156 157 158 159
ne-outs riods 1 icence No 562 844- 806 811 822 877 833 832	82 FRANCE ITALY. SPAIN, I KENYA. ARGENTI POLAND CANADA PERU,	Period 1 Period 3 3 & 4 Players , L . M . V . O. INA, P. , Q . , R . (CA		4) Extra No Pr 3 X 4 X 5 K 7 X 8 X 7 X 8 X 7 X 8 X 7 X 8 X 7 X 8 X 7 X		Fouls			22 25 25 29 38 31 32 33 34 35 36 37 38 38 38 38 40	22 22 24 25 26 27 28 29 30 34 32 38 34 35 37 38	6 11 7 9			233 34 56 75 75 76 78 79	9 11 8 4 6 6 11 11 8 4 6 6 11 11 11 11 11 11 11 11 11 11 11 11	100 100 100 100 100 100 100 100 100 100	02 03 04 05 06 07 08 09 10 11 12 3 4 16 17 18 19 12 13 14 15 16 17 18 19	102 103 104 105 106 107 108 109 110 111 112 113 114 115 116 117 118		144 144 144 144 144 144 144 145 155 155	42 1 42 1 43 1 44 1 45 1 46 1 47 1 48 1 49 1 50 1 51 1 52 1 53 1 55 1 56 1 57 1 58 1 59 1 50 1	142 143 144 145 146 147 148 149 150 151 152 153 155 156 157 158 159 160
ne-outs riods 1 icence No 562 844- 806 811 822 877 833	82 FRANCE ITALY. SPAIN, I KENYA. ARGENTI POLAND CANADA PERU,	Period 1 Period 3 3 & 4 Players , L . M . V . O. INA, P. , Q . , R . (CA		4) Extra No Pr 3 X 4 X 5 K 7 X 8 X 7 X 8 X 7 X 8 X 7 X 8 X 7 X 8 X 7 X		Fouls	Scores	10 4 11 11 10 15 15 4 11 11 Period	29 29 30 31 33 33 34 36 36 37 38 38 38 38 38 40 0d 1	22 22 24 25 27 28 29 30 32 30 32 30 32 30 32 30 32 30 32 30 32 30 32 30 32 30 32 30 32 30 32 30 32 30 32 32 30 32 32 30 32 32 30 32 32 32 32 32 32 32 32 32 32 32 32 32			2 4 6 6 6 6 7 7 7 8 7 7 7 8 7 7 7 8 7 7 7 8 7 7 7 7 8 7	233 34 36 38 39 39 71 75 76 78 79 79 79	9 11 8 4 4 4 4 4 4 4 4 4 4 4 4 4 4 4 4 4	100 100 100 100 100 100 100 100 100 100	02 03 04 05 06 07 08 09 10 11 12 3 4 16 17 18 19 20 2	102 103 104 105 106 107 108 109 110 111 112 113 114 115 116 117 118 119 120 A		144 144 144 144 144 144 145 155 155 155	12 1 13 1 14 1 15 1 15 1 16 1 17 1 18 1 19 1 160 1 17 1 18 1 19 1 100 1 100 1 100 1	142 143 144 145 146 147 148 149 150 151 155 155 156 157 158 159 160
ne-outs riods 1 icence No 862 844 806 811 822 877 833 832 339	82 FRANCE ITALY. SPAIN, I KENYA. ARGENTI POLAND CANADA PERU, S MALAYS	Period 1 Period 3 3 & 4 Players , L . M . V. O. INA, P. , Q. , R. (CA S. (A, T.		4) Extra No Pr 3 X 4 X 5 K 7 X 8 X 7 X 8 X 7 X 8 X 7 X 8 X 7 X 8 X 7 X		Fouls		10 4 11 11 10 15, 15, 11 11 Perior Perior	29 29 30 31 33 33 34 36 36 37 38 38 38 38 38 38 38 38 38 38 38 38 38	22 24 25 27 28 29 30 32 38 34 35 37 38 37 38 37 38 4 35 37 38 4 35 37 38 38 34 35 37 38 38 38 38 38 39 30 30 30 30 30 30 30 30 30 30 30 30 30			2 4 6 0 1 1 3 1 7 5 7 7 8 B B B B B	233 34 56 75 75 76 78 79	9 11 8 4 4 4 4 4 4 4 4 4 4 4 4 4 4 4 4 4	100 100 100 100 100 100 100 100 100 100	02 03 04 05 06 07 08 09 10 11 12 3 4 16 17 18 19 20 2	102 103 104 105 106 107 108 109 110 111 112 113 114 115 116 117 118 119 120 A	18222	144 144 144 144 144 144 145 155 155 155	12 1 13 1 14 1 15 1 15 1 16 1 17 1 18 1 19 1 160 1 17 1 18 1 19 1 100 1 100 1 100 1	142 143 144 145 146 147 148 149 150 151 152 153 155 156 157 158 159 160
ne-outs riods 1 icence No 562 844 806 811 822 833 832 333 337 733	8.2 FRANCE ITALY. SPAIN, I KENYA, ARGENTI POLAND CANADA PERU, MALAYS Coach: HOL	Period 1 Period 3 3 & 4 Players , L. M. V. O. INA, P. . R. (CA S. (A, T. LAND, 1		4) Extra № ¹ / ₂ 3456 7××××××××××××××××××××××××××××××××××××		Fouls		10 4 11 11 10 15 15 4 11 11 Period	29 29 30 31 33 33 34 36 36 37 38 38 38 38 38 38 38 38 38 38 38 38 38	22 22 24 25 27 28 29 30 32 30 32 30 32 30 32 30 32 30 32 30 32 30 32 30 32 30 32 30 32 30 32 30 32 30 32 32 30 32 32 30 32 32 30 32 32 32 32 32 32 32 32 32 32 32 32 32			2 4 8 6 0 1 1 3 7 7 7 8 8 B B B B B	233 34 36 38 39 39 71 75 76 78 79 79 79		111 111 111 111 111 111 111 111 111 11	02 03 04 05 06 07 08 09 10 11 12 3 4 16 17 18 19 2 4	102 103 104 105 106 107 108 109 110 111 112 113 114 115 116 117 118 119 120 A	22	14 14 14 14 14 14 14 14 14 14	12 1 13 1 14 1 15 1 15 1 16 1 17 1 18 1 19 1 160 1 17 1 18 1 19 1 100 1 100 1 100 1	142 143 144 145 146 147 148 149 150 151 155 156 157 158 159 160
ne-outs riods 1 cence No 562 844 806 811 822 833 832 339 733	82 FRANCE ITALY. SPAIN, I KENYA. ARGENTI POLAND CANADA PERU, S MALAYS	Period 1 Period 3 3 & 4 Players , L. M. V. O. INA, P. . R. (CA S. (A, T. LAND, 1		4) Extra No Pr 3 X 4 X 5 K 7 X 8 X 7 X 8 X 7 X 8 X 7 X 8 X 7 X 8 X 7 X		Fouls		10 4 11 11 10 15 15 4 11 10 15 10 10 10 10 10 10 10 10 10 10 10 10 10	22 25 25 29 38 31 33 33 34 35 36 37 38 38 38 38 38 38 38 38 38 38 38 38 38	22 24 25 27 28 29 30 32 38 34 35 37 38 34 35 37 38 34 35 4 35 4 35 4 36 4 4 4 4 4 4 4 4 4 4 4 4 4 4 4 4 4			2 4 6 0 1 1 3 1 7 5 7 7 8 B B B B B	233 34 36 38 39 39 71 75 76 78 79 79 79 70 70 70 70 70 70 70 70 70 70 70 70 70		100 100 100 100 100 100 100 100 100 100	02 03 04 05 06 07 08 09 10 11 12 3 4 16 17 18 19 2 4	102 103 104 105 106 107 108 109 110 111 112 113 114 115 116 117 118 119 120 A	22	144 144 144 144 144 144 145 155 155 155	12 1 13 1 14 1 15 1 15 1 16 1 17 1 18 1 19 1 160 1 17 1 18 1 19 1 100 1 100 1 100 1	142 143 144 145 146 147 148 149 150 151 155 156 157 158 159 160
ne-outs riods 1 icence No 362 844- 806 811 822 877 833 832 832 8339 973	8.2 FRANCE ITALY. SPAIN. (KENYA. ARGENTI POLAND CANADA PERU. MALAYS Coach: HOL Coach: GRE	Period 1 Period 3 3 & 4 Players , L. M. V. O. INA, P. . R. (CA S. (A, T. LAND, 1		4) Extra № ¹ / ₂ 3456 7××××××××××××××××××××××××××××××××××××		Fouls	Extr Final Sc	10 4 11 11 10 15 15 11 11 10 15 10 4 11 11 Perior a Perior ore:	25 25 25 29 30 31 32 33 33 34 36 37 38 38 38 38 38 38 38 38 38 38 38 38 38	22 24 25 27 28 29 30 32 38 34 35 37 38 38 34 35 37 38 38 38 4 35 4 35 4 35 4 35 4 35 4 35			2 4 6 6 0 0 1 1 3 1 1 1 1 1 1 1 1 1 1 1 1 1 1 1	2 33 34 36 38 39 71 75 76 76 77 77 76 78 79 70 71 75 76 76 79 70 71 71 75 76 79 70 70 71		100 100 100 100 100 100 100 100 100 100	02 03 04 05 06 07 08 09 10 11 12 3 4 16 17 18 19 2 4 18 19 2 4 B	102 103 104 105 106 107 108 109 110 111 112 113 114 115 116 117 118 119 120 A A	22	144 144 144 144 144 144 145 155 155 155	42 1 13 1 13 1 14 1 15 1 16 1 17 1 18 1 19 1 100 1 155 1 166 1 167 1 168 1 169 1 168 1 199 1 199 1 199 1 199 1 199 1 199 1 199 1 199 1 199 1 199 1 199 1 199 1 199 1 199 1 199 1 199 1 199 1 100 1 11 1 11 1 12 1	142 143 144 144 144 145 146 147 148 149 150 155 155 155 155 155 155 155 155 155
ne-outs riods 1 cence No 562 844- 806 811 822 8377 833 832 8339 733 9737	8.2 FRANCE ITALY. SPAIN, I KENYA, ARGENTI POLAND CANADA PERU, MALAYS Coach: HOL	Period 1 Period 3 3 & 4 Players , L. M. V. O. INA, P. . R. (CA S. (A, T. LAND, 1			1 2 P P P P P P P P P P P P P P P P P P		Extr	10 4 11 11 10 15 15 11 11 10 15 10 4 11 11 Perior a Perior ore:	25 25 29 31 33 33 34 35 36 40 od 1 od 3 oods Tear ing to	222 24 25 27 29 30 32 34 35 37 38 34 35 37 38 34 35 37 38 34 35 37 38 34 35 37 38 34 35 37 38 38 34 35 37 38 38 38 38 38 39 39 30 39 30 39 30 39 30 39 30 39 30 39 30 39 30 39 30 39 30 39 30 30 30 30 30 30 30 30 30 30 30 30 30			2 3 4 6 6 6 6 7 1 3 7 5 6 7 7 8 B B B B B B B B B B B B B B B B B	2 33 34 36 38 39 30 75 75 76 76 77 75 76 77 75 76 79 79 79 79 70 79 70 79 70 70 70 70 70 70 70 70 70 70		111 111 111 111 111 111 111 111 111 11	02 03 04 05 06 07 08 09 10 11 12 3 4 16 17 18 19 2 4 18 19 2 4 B	102 103 104 105 106 107 108 109 110 111 112 113 114 115 116 117 118 119 120 A A	22	14 14 14 14 14 14 14 14 14 14	42 1 43 1 44 1 45 1 46 1 47 1 48 1 49 1 47 1 48 1 49 1 50 1 51 1 52 1 56 1 57 1 56 1 57 1 58 1 59 1 58 1 59 1 58 1 59 1 59 1 50 1 58 1 59 1 50 1 50 1 51 1 52 1 53 1 54 1 55 1 56 1 57 1 58 <td< td=""><td>142 143 144 145 146 147 148 149 150 151 152 153 156 155 156 157 158 159 160 1/5 180 180 180 180 180 180 180 180 180 180 180 180 180 180 180 180 181 182 183 184 185 185 185 185 185 185 185 185 185 185 185</td></td<>	142 143 144 145 146 147 148 149 150 151 152 153 156 155 156 157 158 159 160 1/5 180 180 180 180 180 180 180 180 180 180 180 180 180 180 180 180 181 182 183 184 185 185 185 185 185 185 185 185 185 185 185
ne-outs riods 1 icence No <u>362</u> 844- 806 811 822 833 832 832 833 832 833 9777 otain in cas	8.2 FRANCE ITALY. SPAIN. KENYA. ARGENTI POLAND CANADA PERU. MALAYS Coach: HOL Coach: HOL Coach: GRE se of Protest IC. NO	Period 1 Period 3 3 & 4 Players , L. M. V. O. NA, P. , Q. , R. (CA S. (A, T. LAND, (CA ECE, V NAME		4) Extra	1 2 2 2 P P P P P P P P P P P P P P P P		Extr Final Sc	10 4 11 11 10 15 15 11 11 10 15 10 4 11 11 Perior a Perior ore:	25 25 29 31 33 33 34 35 36 40 od 1 od 3 odds Tear ing to Llo	222 24 25 27 28 29 30 32 38 34 35 37 38 34 35 37 38 34 35 37 38 34 35 37 38 34 35 37 38 38 34 35 37 38 38 38 34 35 37 38 38 38 38 38 38 38 38 38 38 38 38 38	6 11 11 11 11 11 11 11 12 17 17 13 C(2 3 4 6 6 6 6 7 7 8 8 B B B B B B B B B B B B B B B B	233 34 56 71 38 39 70 11 2 1 1 1 2 1 1 1 1 1 1 1 1 1 1 1 1 1		10000000000000000000000000000000000000	02 03 04 05 06 07 08 09 10 11 12 3 4 16 17 18 19 2 4 18 19 2 4 B	102 103 104 105 106 107 108 109 110 111 112 113 114 115 116 117 118 119 120 A A	22	144 144 144 144 144 144 145 155 155 155	42 1 43 1 44 1 45 1 46 1 47 1 48 1 49 1 47 1 48 1 49 1 50 1 51 1 52 1 56 1 57 1 56 1 57 1 58 1 59 1 58 1 59 1 58 1 59 1 59 1 50 1 58 1 59 1 50 1 50 1 51 1 52 1 53 1 54 1 55 1 56 1 57 1 58 <td< td=""><td>142 143 144 145 146 147 148 149 150 151 152 153 156 157 158 159 160 1/5 1/5 1/5 1/5 1/5 1/5</td></td<>	142 143 144 145 146 147 148 149 150 151 152 153 156 157 158 159 160 1/5 1/5 1/5 1/5 1/5 1/5
ne-outs riods 1 icence No 362 844 806 811 822 877 833 832 832 832 832 832 833 933 9777 otain in cas	8.2 FRANCE ITALY. SPAIN. (KENYA. ARGENTI POLAND CANADA PERU. MALAYS Coach: HOL Coach: HOL Coach: GRE se of Protest IC. NO 007 EURC	Period 1 Period 3 3 & 4 Players , L. M. V. O. M. V. O. M. V. O. M. V. O. M. V. O. M. V. O. M. V. O. M. V. O. M. V. O. M. V. O. M. V. O. M. V. O. M. V. O. NA, P. (CA) S. (CA) (CA) S. (CA) S. (CA) (CA		4) Extra	1 2 P P P P P P P P P P P P P P P P P P		Extr Final Sc	10 4 11 11 10 15 15 11 11 10 15 10 4 11 11 Perior a Perior ore:	25 25 29 31 33 33 34 35 36 40 od 1 od 3 odds Tear ing to Llo	222 24 25 27 29 30 32 34 35 37 38 34 35 37 38 34 35 37 38 34 35 37 38 34 35 37 38 34 35 37 38 38 34 35 37 38 38 38 38 38 39 39 30 39 30 39 30 39 30 39 30 39 30 39 30 39 30 39 30 39 30 39 30 30 30 30 30 30 30 30 30 30 30 30 30	6 11 11 11 11 11 11 11 11 11 1			233 34 56 71 38 39 9 71 75 76 76 78 9 9 72 211	9 11 8 4 4 6 6 1 3 1 7 10 10 10 10 10 10 10	10 10 10 10 10 10 10 10 10 10 10 10 10 1	02 03 04 05 06 07 08 09 10 11 12 3 4 16 17 18 19 2 4 18 19 2 4 B	102 103 104 105 106 107 108 109 110 111 112 113 114 115 116 117 118 119 120 A A	22	14 14 14 14 14 14 14 14 14 14	42 1 43 1 44 1 45 1 46 1 47 1 48 1 49 1 47 1 48 1 49 1 50 1 51 1 52 1 56 1 57 1 56 1 57 1 58 1 59 1 58 1 59 1 58 1 59 1 59 1 50 1 58 1 59 1 50 1 50 1 51 1 52 1 53 1 54 1 55 1 56 1 57 1 58 <td< td=""><td>142 143 144 145 146 147 148 149 150 151 152 153 156 157 158 159 160 1/5 1/5 1/5 1/5 1/5 1/5</td></td<>	142 143 144 145 146 147 148 149 150 151 152 153 156 157 158 159 160 1/5 1/5 1/5 1/5 1/5 1/5
ree-outs iods 1 cence No 562 844 806 811 822 877 833 832 339 733 733 777 tain in cas L ree 1	8.2 FRANCE ITALY. SPAIN. KENYA. ARGENTI POLAND CANADA PERU. MALAYS Coach: HOL Coach: HOL Coach: GRE se of Protest IC. NO	Period 1 Period 3 3 & 4 Players , L. M. V. O. M. V. O. M. V. O. M. V. O. M. V. O. M. V. O. M. V. O. M. V. O. M. V. O. M. V. O. M. V. O. M. V. O. M. V. O. NA, P. (CA) S. (CA) (CA) S. (CA) S. (CA) (CA		4) Extra	1 2 2 2 P P P P P P P P P P P P P P P P		Extr Final Sc Name of	IQ 4 II ID ID IS IS Perior Per	25 26 29 30 31 32 33 33 34 40 29 30 31 32 33 33 34 40 29 30 31 32 33 34 40 29 30 31 32 33 34 40 20 10 29 30 31 32 33 34 40 20 5 20 5 30 31 32 5 5 5 5 5 5 5 5 5 5 5 5 5 5 5 5 5 5	222 24 25 27 28 29 30 32 38 34 35 37 38 34 35 37 38 34 35 37 38 34 35 37 38 34 35 37 38 38 34 35 37 38 38 38 34 35 37 38 38 38 38 38 38 38 38 38 38 38 38 38				2 2 2 1 1 2 2 2 1 1 2 2 2 1 1 2 2 2 1 1 2 2 2 1 1 2 2 2 1 1 2 2 2 2 1 1 2 2 2 2 1 1 2 2 2 2 1 1 2 2 2 2 1 1 2 2 2 2 1 1 2 2 2 2 1 1 2 2 2 2 1 1 2 2 2 2 1 1 2 2 2 2 1 1 2 2 2 2 1 1 2 2 2 2 2 1 1 2 2 2 2 2 1 1 2 2 2 2 2 1 1 2 2 2 2 2 1 1 2 2 2 2 2 2 1 1 2 2 2 2 2 2 1 1 2		10 10 10 10 10 10 10 10 10 10 10 10 10 1	02 03 04 05 06 07 08 09 10 11 12 3 4 16 17 18 19 2 4 18 19 2 4 B	102 103 104 105 106 107 108 109 110 111 112 113 114 115 116 117 118 119 120 A A	22	14 14 14 14 14 14 14 14 14 14	42 1 43 1 44 1 45 1 46 1 47 1 48 1 49 1 47 1 48 1 49 1 50 1 51 1 52 1 56 1 57 1 56 1 57 1 58 1 59 1 58 1 59 1 58 1 59 1 59 1 50 1 58 1 59 1 50 1 50 1 51 1 52 1 53 1 54 1 55 1 56 1 57 1 58 <td< td=""><td>142 143 144 144 144 145 146 147 148 155 155 155 155 155 155 155 155 155 15</td></td<>	142 143 144 144 144 145 146 147 148 155 155 155 155 155 155 155 155 155 15

Basketball England, EIS-Sheffield, Coleridge Road, Sheffield, S9 5DA. Tel: 0114 284 1060 Fax: 0114 284 1061 www.basketballengland.co.uk

Example Scoresheet 2A FIBA Digital Scoresheet



OFFICIAL SCORESHEET

	A: COMMISSIONERS					100				10	AN	S	-	_				_				_
Compe	tition OFFICIALS' CUP 2016	Date	09/10/20	16	Tin	ne 1	4:15					Rof	ore	E	URO	OPE,	W.					
	no. 02 Place EIS, SHEF		27.5		Un	nnire	(1) A	AFRICA	, X.			nei						A, Y.				
	A: COMMISSIONERS				_ 011	ipire	111-	- 1	T			-	-						1.11	-		
								- 1	11					RU	NN	IN	GS	CO	RE			
Time-ou	ts Team fouls		_		_			_	F		E		1		E	2		A	E	2	A	B
1st half	8 Period 1	\times	- 4 P	eriod 2		M	3	4	1	1	1	-	6	4		8	-	81	81			1 121
2nd half	9 10 Period 3		4 P	eriod 4	X		X		7	2	1	3	6		42	0	10	82	82	6	-	2 122
		V				-	~		1	3	3	-	0	43	AS AS	6		83	8	6	-	3 123
-	Extra periods				-					4	4	6		44	44	-		84	84	-		4 124
Licence	01	No.	Player	1.		Fouls			9	8	5		(7)		-	6	(5)	-	Ø	6		5 125
no. 04	Players CHINA, A. (CAP)	4	in	P	2	3	4	5		6	8	6	~	46	46			86	٥b		12	6 126
04 19	INDIA, B.	5	×	P2	P	P			11	1	7		5	or	47		11	0	87		12	7 127
06	INDONESIA, C.	6	x	F2	F	F 1				8	8	4	6		#8	(14)	-	88	88		12	8 128
23	BRAZIL, D.	7	Ô	P2					12	8	9		6	-		3		89	89		12	9 129
09	NIGERIA, E.	8							7		10		1	50		3		90	90		13	0 130
36	RUSSIA, F.	9	\otimes	P	P2	P3	P			11	X	9		51	51			91	1		13	1 131
74	JAPAN, G.	10	X	-	1				10	12		8	(12)	Ø	82	8		92	92		13	2 132
66	MEXICO, H.	11	X	P	-			-		13	۲	8		53	53		T	93	93		13	3 133
81	GERMANY, I.	12	8	-					5	14	14		10	54	84	8	T	94	91		13	4 134
44	TURKEY, J.	15	\otimes	P2	P	P2	-			15	15			55	55			95	95		13	5 135
				-	-					16	16	9		56	3	9	H	96	9		13	6 136
_	Coach: AUSTRALIA, K.		-	-		-	-		(5)	Ø	17		11	51	57			97	97		13	7 137
-			_	-	_		-			18	18	11		58	58	3		98	98		13	8 138
-	Assistant Coach:	-	_	-	-	_	-	-	4	19	19		6.0	59	59			99	99		13	9 139
Team	B: STATISTICIANS									20	20	44	(1)	RA	0	11		100	100		14	0 140
								- 1		20	20		V4	00				100	IUU		14	
			-			_			-		õ		6	61			Η	101	101			1 141
		× 2 3	4 P	eriod 2	X		×1-	-	7	21				61					-			1 141
Time-ou 1st half	ts Team fouls Period 1	× 2 3		eriod 2				+	7	21 22	\bigcirc	9		61 62	61 82			101	101		14 14	1 141
Time-ou	ts Team fouls	× 2 3		eriod 2 eriod 4				+ ×		21 22	22	9		61 62 63	61 82			101 102 103	101 102		14 14 14	1 141 2 142
Time-ou 1st half	ts Team fouls Period 1	× 2 3							10	21 22	22 23	9	7	61 62 63	61 82 63 64	9		101 102 103	101 102 103		14 14 14	1 141 2 142 3 143 4 144
Time-ou 1st half 2nd half	ts Team fouls Period 1 3 10 Period 3		4 P					ŦX	10 10	21 22	22 23 24 25	9	7	61 62 63 64 85	61 82 63 64	9		101 102 103 104 105	101 102 103 104		14 14 14 14	1 141 2 142 3 143 4 144 5 145
Time-ou 1st half	ts Team fouls Period 1 3 10 4 5 Extra periods	× 2 3				Fouls 3		+ ×	10 10	21 22 3 25 26	22 23 24 25	9	(7) 10	61 62 63 64 85	61 82 63 64 85 66	9		101 102 103 104 105 106	101 102 103 104 105		14 14 14 14 14 14	1 141 2 142 3 143 4 144 5 145
Time-ou 1st half 2nd half Licence no.	ts Team fouls Period 1 3 10 Period 3		Player		2				10 10 4	21 22 3 3 25 26 3	22 23 24 25 26	9 6	(7) 10	61 62 63 64 65 66	61 82 63 64 85 66	9		101 102 103 104 105 106 07	101 102 103 104 105 106		14 14 14 14 14 14	1 141 2 142 3 143 4 144 5 145 6 146 7 147
Time-ou 1st half 2nd half Licence no.	ts Team fouls Period 1 3 10 Period 3 4 5 Extra periods Players	2 3 No.	Player	eriod 4	2			+ X 5	10 10 4 11	21 22 3 3 25 26 3	22 23 24 25 26 27	9 6	(7) 10 7	61 62 63 64 65 66 87	61 82 63 64 85 66 87 68	9		101 102 103 104 105 106 07 08	101 102 103 104 105 106 107		14 14 14 14 14 14 14 14 14	1 141 2 142 3 143 4 144 5 145 6 146 7 147
Time-ou 1st half 2nd half Licence no. 162 144	ts Team fouls Period 1 Period 1 Period 3 Period 3 Period 3 Period 5 Extra periods Players FRANCE, L. ITALY, M. SPAIN, N.	No. 3 4 5	Player in X	1 P2 P1	2 P	3	4	+ X 5	10 10 4 11	21 22 25 26 29	22 23 24 25 26 27 28	9 6	(7) 10 7 7	61 62 63 64 85 66 87 81	61 82 63 64 85 66 87 68	9 9 11		101 102 103 104 105 106 07 08 09	101 102 103 104 105 106 107 108		14 14 14 14 14 14 14 14 14 14	1 141 2 142 3 143 4 144 5 145 6 145 6 146 7 147 8 148
Time-ou 1st half 2nd half Licence no. 362 364 306 311	ts Team fouls Period 1 Period 3 Period	No. 3 4 5 6	Player in X	1 P2 P1 P2	2 P	3	4		10 10 4 11 11	21 22 25 26 29 30	22 23 24 25 26 27 28 29	9 6 11	(7) 10 7 7	61 62 63 64 85 66 87 81	61 82 63 64 85 66 85 68 69 70	9 9 11		101 102 103 104 105 106 07 08 09 109	101 102 103 104 105 106 107 108 109		14 14 14 14 14 14 14 14 14 14 14 14 15	1 141 2 142 3 143 4 144 5 145 6 146 7 147 8 148 9 149
Time-ou 1st half 2nd half Licence no. 62 44 06 11 22	ts Team fouls Period 1 Period 3 Period	No. 3 4 5 6 7	Player in X X X	1 P2 P1 P2 P2 P2	2 P	3	4	5 J	10 10 4 11 11	21 22 25 26 29 30 31	22 23 24 25 26 27 28 29 30	9 6 11	(7) 10 7 7 7 7	61 62 64 64 66 87 66 87 0	61 82 63 64 85 66 87 68 68 69 70 71	9 9 11		101 102 103 104 105 106 07 08 109 110 111	101 102 103 104 105 106 107 108 109 110		14 14 14 14 14 14 14 14 14 14 14 15 15	1 141 2 142 3 143 4 144 5 145 6 146 7 147 8 148 9 149 0 150
Time-ou 1st half 2nd half Licence no. 662 644 606 611 122 277	ts Team fouls Period 1 Period 1 Period 3 Period	Na. 3 4 5 6 7 8	Player in X X X	1 P2 P1 P2 P2 P2	2 P P	3	4	5	10 10 4 11 11	21 22 25 26 30 31 32	22 23 24 25 26 27 28 29 30 8	9 6 11	(7) 10 7 7 7 7	61 62 64 64 66 81 70 71 72	61 82 63 64 85 66 87 68 68 69 70 71	9 9 11		101 102 103 104 105 106 07 08 109 109 110 1 1 1 2	101 102 103 104 105 106 107 108 109 110 111		14 14 14 14 14 14 14 14 14 14 14 15 15 15	1 141 2 142 3 143 4 144 5 145 6 146 7 147 8 148 9 149 0 150 1 151
Time-ou 1st half 2nd half Licence no. 62 44 62 64 62 64 62 64 62 62 77 77 133	ts Team fouls Period 1 Period 1 Period 3 Period	2 3 Na. 3 4 5 6 7 8 9	Player in X X X X X	1 P2 P1 P2 P2 P2 P2 P2 P2	2 P P	3	4		10 10 4 11 11	21 22 25 26 30 31 31 33 33	22 23 24 25 26 27 28 29 30 30 31 32	9 6 11	(7) 10 7 7 7 7	61 62 64 64 66 81 70 71 72	61 82 63 64 85 66 85 68 68 69 70 71	9 9 11 8 4 6		101 102 103 104 105 106 107 08 109 110 111 12 113	101 102 103 104 105 106 107 108 109 110 111 112		14 14 14 14 14 14 14 14 14 14 14 15 15 15 15	1 141 2 142 3 143 4 144 5 145 6 146 7 147 8 148 9 149 0 150 1 151 2 152
Time-ou 1st half 2nd half Licence no. 62 44 06 11 22 77 33 32	ts Team fouls Period 1 Period 1 Period 3 Period	No. 3 4 5 6 7 8 9 11	Player in X X X X X X X X X X	1 P2 P1 P2 P2 P2	2 P P	3	4		10 10 4 11 11 10 15	21 22 25 26 29 30 31 32 33 34	22 23 24 25 26 27 28 29 30 30 30 31 32 33 34	9 6 11	(7) 10 7 7 7 7	61 62 63 64 85 66 87 70 71 72 73 73	61 82 63 64 85 66 85 68 68 69 70 71	9 9 11 8 4 6		101 102 103 104 105 106 07 08 109 110 1 1 1 2 1 3 114	101 102 103 104 105 106 107 108 109 110 111 112 113 114		14 14 14 14 14 14 14 14 14 14 15 15 15 15 15	1 141 2 142 3 143 4 144 5 145 6 146 7 147 8 148 9 149 0 150 1 151 2 152 3 153
Time-ou 1st half 2nd half Licence no. 62 44 06 11 22 77 33 32	ts Team fouls Period 1 Period 1 Period 3 Period	2 3 Na. 3 4 5 6 7 8 9	Player in X X X X X	1 P2 P1 P2 P2 P2 P2 P2 P2	2 P P	3	4		10 10 4 11 11	21 22 25 26 29 20 31 32 33 34 25	22 23 24 25 26 27 28 29 30 8 30 31 32 33 34 35	9 6 6 11 7 9	(7) 10 7 7 7 7 (1) 4	61 62 63 64 85 66 87 70 71 72 73 73	61 82 63 64 85 66 87 68 69 70 71 72 75	9 9 11 8 4 6		101 102 103 104 105 106 07 08 109 110 1 1 1 2 1 3 114 115	101 102 103 104 105 106 107 108 109 110 111 112 113 114		14 14 14 14 14 14 14 14 14 14 14 15 15 15 15 15 15	1 141 2 142 3 143 4 144 5 145 6 146 7 147 8 148 9 149 0 150 1 151 2 152 3 153 4 154
Time-ou 1st half 2nd half Licence no. 62 44 06 11 22 77 33	ts Team fouls Period 1 Period 1 Period 3 Period	No. 3 4 5 6 7 8 9 11	Player in X X X X X X X X X X	1 P2 P1 P2 P2 P2 P2 P2 P2	2 P P	3	4		10 10 4 11 11 10 15	21 22 25 26 29 30 31 32 33 34 35 36	22 23 24 25 26 27 28 29 30 30 30 31 32 33 34	9 6 6 11 7 9	(7) 10 7 7 7 7 7 7 7 10 4 5	61 62 83 64 85 66 81 70 71 72 73 74 75 76	61 82 63 64 85 66 87 68 69 70 71 72 75 76	9 9 11 8 4 6 6		101 102 103 104 105 106 07 08 109 110 111 12 113 114 115	101 102 103 104 105 106 107 108 109 110 111 112 113 114 115		144 144 144 144 144 144 144 155 155 155	1 141 2 142 2 143 3 143 4 144 4 145 5 145 6 146 6 147 7 147 7 147 10 150 150 150 151 151 152 152 3 153 4 154
Time-ou 1st half 2nd half Licence no. 62 44 06 11 22 77 33 32	ts Team fouls Period 1 Period 1 Period 3 Period	No. 3 4 5 6 7 8 9 11	Player in X X X X X X X X X X	1 P2 P1 P2 P2 P2 P2 P2 P2	2 P P	3	4		10 10 4 11 11 10 15	21 22 25 26 29 20 31 32 33 34 25 36 36 37	22 23 24 25 26 27 28 29 30 27 28 29 30 27 28 30 30 27 30 31 32 33 34 35 26	9 6 6 11 7 9	(7) 10 7 7 7 7 7 7 7 10 4 5	61 62 83 64 66 81 70 71 72 73 74 75 76	61 82 63 64 85 66 87 68 69 70 71 72 75 76	9 9 11 8 4 6 6		101 102 103 104 105 106 07 08 109 110 111 12 113 114 115 116 116 111	101 102 103 104 105 106 107 108 109 110 111 112 113 114 115 116		144 144 144 144 144 144 144 155 155 155	1 141 2 142 2 143 3 143 4 144 4 144 5 145 6 146 6 146 7 147 7 147 1 151 1 151 1 152 3 153 3 153 4 154 5 155 5 155
Time-ou 1st half 2nd half Licence no. 62 44 06 11 22 77 33 32	ts Team fouls Period 1 Period 1 Period 3 Period	No. 3 4 5 6 7 8 9 11	Player in X X X X X X X X X X	1 P2 P1 P2 P2 P2 P2 P2 P2	2 P P	3	4		10 10 4 11 11 10 15 (1) 4	21 22 25 26 30 31 31 32 33 34 25 36 37 38	22 23 24 25 26 27 28 29 30 81 32 30 81 32 33 34 35 35 35 37 38	9 6 11 7 9	(7) 10 7 7 7 7 7 7 7 10 4 5	61 62 83 64 86 66 87 70 71 72 73 75 76 78	61 82 63 64 85 66 87 68 69 70 71 72 75 76 78	9 9 11 8 4 6 6		101 102 103 104 105 106 07 08 109 110 111 12 13 114 115 116 116 117	101 102 103 104 105 106 107 108 109 110 111 112 113 114 115 116 117 118		144 144 144 144 144 144 144 144 155 155	1 141 2 142 3 143 3 143 3 144 4 144 5 145 6 146 6 145 6 148 9 149 0 150 0 150 1 151 1 151 1 151 1 151 1 151 1 151 1 151 1 151 1 151 1 151 1 151 1 152 1 152 1 152 1 154 1 155 1 156 1 157 1 157 1 158
Time-ou 1st half 2nd half Licence no. 62 62 64 62 11 22 77 33 33 32	ts Team fouls Period 1 Period 1 Period 3 Period	No. 3 4 5 6 7 8 9 11	Player in X X X X X X X X X X	1 P2 P1 P2 P2 P2 P2 P2 P2	2 P P	3	4		10 10 4 11 11 10 15 (1) 4	21 22 25 26 29 20 31 32 33 34 25 36 36 37	22 23 24 25 26 27 28 29 30 81 32 30 81 32 33 34 35 35 35 37 38	9 6 11 7 9	(7) 10 7 7 7 7 7 7 7 10 4 5	61 62 63 64 85 66 87 70 71 72 73 75 76 78 79	61 82 63 64 85 68 69 70 71 75 76 78 79	9 9 11 8 4 6 6		101 102 103 104 105 106 107 08 109 110 111 12 113 114 115 115 111 118 119	101 102 103 104 105 106 107 108 109 110 111 112 113 114 115 116 117 118 119		144 144 144 144 144 144 144 144 155 155	1 141 1 142 142 142 3 143 3 143 4 144 5 145 5 145 6 146 7 147 7 147 8 148 9 149 0 150 1 151 1 151 1 151 5 155 5 155 6 156 6 156 7 157 7 157 7 158 158 158
Time-ou 1st half 2nd half 2nd half 62 44 06 11 22 77 33 33 32 39	ts Team fouls Period 1 Period 1 Period 3 Period 4 Period 3 Period 4 Period	No. 3 4 5 6 7 8 9 11	Player in X X X X X X X X X X	1 P2 P1 P2 P2 P2 P2 P2 P2	2 P P	3	4		10 10 4 11 11 10 15 (1) 4 11	21 22 25 26 29 20 31 32 33 34 25 36 37 38 38 29 40	22 23 24 25 26 27 28 29 30 8 30 8 31 32 33 34 35 36 37 38 8 9 9 30 8 30 8 31 32 34 35 36 30 30 31 32 30 30 30 30 30 30 30 30 30 30	9 6 11 7 9 9 9 3 8		61 62 64 66 87 70 71 72 73 75 76 78 79 80	61 82 63 64 85 66 87 68 68 68 70 71 72 75 76 78 79 80	9 9 11 8 4 6 6 1 1 3	17	101 102 103 104 105 106 107 08 109 110 111 12 113 114 115 115 111 118 119	101 102 103 104 105 106 107 108 109 110 111 112 113 114 115 116 117 118		144 144 144 144 144 144 144 144 155 155	1 141 2 142 3 143 3 143 3 144 4 144 5 145 6 146 6 145 6 148 9 149 0 150 0 150 1 151 1 151 1 151 1 151 1 151 1 151 1 151 1 151 1 151 1 151 1 151 1 152 1 152 1 152 1 154 1 155 1 156 1 157 1 157 1 158
Time-ou 1st half 2nd half Licence 62 44 66 11 22 22 77 33 32 39 39 Scorel	ts Team fouls Period 1 Period 1 Period 3 Period	No. 3 4 5 6 7 8 9 11	Player in X X X X X X X X X X	1 P2 P1 P2 P2 P2 P2 P2 P2	2 P P	3	4		10 10 4 11 11 10 15 (1) 4	21 22 25 26 29 20 31 32 33 34 25 36 37 38 38 29 40	22 23 24 25 26 27 28 29 30 30 30 31 32 33 34 35 35 37 38 38 37 38 38	9 6 11 9 9 9 3	(7) 10 7 7 7 7 7 7 7 7 7 7 7 7 7 7 7 7 7 7	61 62 64 66 87 70 71 73 75 76 78 79 80	61 82 63 64 85 66 87 68 68 68 70 71 72 80 75 76 78 79 80	9 11 8 4 6 6 1 1 3 4	17	101 102 103 104 105 106 107 08 109 110 111 12 113 114 115 115 111 118 119	101 102 103 104 105 106 107 108 109 110 111 112 113 114 115 116 117 118 119		144 144 144 144 144 144 144 144 155 155	1 141 1 142 142 142 3 143 3 143 4 144 5 145 5 145 6 146 7 147 7 147 8 148 9 149 0 150 1 151 1 151 1 151 5 155 5 155 6 156 6 156 7 157 7 157 7 158 158 158
Time-ou 1st half 2nd half Licence 62 44 66 11 22 77 33 32 39 39 Scorel Assist	ts Team fouls Period 1 Period 1 Period 3 Period	No. 3 4 5 6 7 8 9 11	Player in X X X X X X X X X	1 P2 P1 P2 P2 P2 P2 P2 P2	2 P P	3	4		10 10 4 11 11 10 15 (1) 4 11	21 22 25 26 29 20 31 32 33 34 25 36 37 38 38 29 40	22 23 24 25 26 27 28 29 30 8 30 8 30 8 30 8 30 8 30 8 30 8 30	9 6 11 9 9 9 9 9 9 9 9 9 9 9 9 9 9 9 9 9	(7) 10 7 7 7 7 7 7 7 7 7 7 7 7 7 7 7 7 7 7	61 62 83 64 86 66 81 8 70 71 72 73 74 75 76 87 79 80 (1)(2)	61 82 63 64 85 66 87 68 68 69 70 71 72 75 76 78 79 80	9 9 11 8 4 6 6 11 3 4 4 6 6 11 3 4 4 6 6 6 11 11 11 11 11 11 11 1		101 102 103 104 105 106 107 08 109 110 111 12 113 114 115 115 111 118 119	101 102 103 104 105 106 107 108 109 110 111 112 113 114 115 116 117 118 119	B	144 144 144 144 144 144 155 155 155 155	1 141 1 142 142 142 3 143 3 143 4 144 5 145 5 145 6 146 7 147 7 147 8 148 9 149 0 150 1 151 1 151 1 151 5 155 5 155 6 156 6 156 7 157 7 157 7 158 158 158
Time-ou 1st half 2nd half Licence 62 44 66 11 22 77 33 32 39 39 Scorel Assist	ts Team fouls Period 1 Period 1 Period 3 Period	No. 3 4 5 6 7 8 9 11	Player in X X X X X X X X X	1 P2 P1 P2 P2 P2 P2 P2 P2	2 P P	3	4		10 10 4 11 11 10 15 (1) 4 11	21 22 25 26 29 20 31 32 33 34 25 36 37 38 38 29 40	22 23 24 25 26 27 28 29 30 8 30 8 30 8 32 33 34 35 35 36 37 38 8 8 9 9 9 9 9 9 9 9 9 9 9 9 9 9 9 9	9 6 11 9 9 9 9 3 8 erio erio erio	(7) 10 7 7 7 7 (1) 4 5 6 (1) 4 5 6 (1) 4 6 (1) 4 6 (1) 4 (1) 6 (1) 9 0 d d d	61 62 83 64 86 66 81 9 70 71 72 73 75 76 78 79 80 (1)(2)(3)	61 82 63 64 85 66 87 68 68 69 70 71 72 75 76 78 79 80	9 9 11 8 4 6 6 6 1 1	18	101 102 103 104 105 106 107 08 109 110 111 12 113 114 115 115 111 118 119	101 102 103 104 105 106 107 108 109 110 111 112 113 114 115 116 117 118 119	B.	144 144 144 144 144 144 144 144 155 155	1 141 1 142 142 142 3 143 3 143 4 144 5 145 5 145 6 146 7 147 7 147 8 148 9 149 0 150 1 151 1 151 1 151 5 155 5 155 6 156 6 156 7 157 7 157 7 158 158 158
Time-ou 1 st half 2nd half 2nd half 2nd half 22 444 22 22 33 32 39 Scoreu Assist Timer:	ts Team fouls Period 1 Period 1 Period 3 Period 4 Period	No. 3 4 5 6 7 8 9 11	Player in X X X X X X X X X	1 P2 P1 P2 P2 P2 P2 P2 P2	2 P P	3	4		10 10 4 11 11 10 15 (1) 4 11	21 22 25 26 29 20 31 32 33 34 25 36 37 38 38 29 40	22 23 24 25 26 27 28 29 30 8 31 32 33 34 35 35 36 37 38 8 5 9 P P P P	9 6 11 9 9 9 9 9 9 9 9 9 9 9 9 9 9 9 9 9	(7) 10 7 7 7 7 4 5 6 6 9 d d d d d d d	61 62 83 64 86 86 86 87 8 86 87 70 71 72 73 75 76 87 78 79 80 (1)(2)(3)(4)	61 82 63 64 85 66 87 70 71 72 75 76 77 77 77 78 79 80	9 9 11 8 8 4 6 6 6 6 1 1 1	18 17	101 102 103 104 105 106 107 08 109 110 111 12 113 114 115 115 111 118 119	101 102 103 104 105 106 107 108 109 110 111 112 113 114 115 116 117 118 119	B. B.	144 144 144 144 144 144 144 144 145 155 15	1 141 1 142 142 142 3 143 3 143 4 144 5 145 5 145 6 146 7 147 7 147 8 148 9 149 0 150 1 151 1 151 1 151 5 155 5 155 6 156 6 156 7 157 7 157 7 158 158 158
Time-ou 1st half 2nd half 2nd half 2nd half 2nd half 2nd 2nd half 2nd 2nd half 2nd 2nd half 2nd half 2nd 2nd half 2nd 2nd half 2nd 2nd 2nd 2nd 2nd 2nd 2nd 2nd 2nd 2nd	ts Team fouls Period 1 Period 1 Period 3 Period 4 Period 3 Period 4 Period	No. 3 4 5 6 7 8 9 11	Player in X X X X X X X X X	1 P2 P1 P2 P2 P2 P2 P2 P2	2 P P	3	4		10 10 4 11 11 10 15 (1) 4 11 5 5 co	21 22 25 26 29 30 31 32 33 34 25 36 37 38 29 30 31 32 33 34 25 36 37 38 38 29 30 31 32 33 34 25 36 31 37 37 38 38 38 38 38 38 38 38 38 38	22 23 24 25 26 27 28 29 30 31 32 33 34 35 36 37 38 37 38 39 9 P P P P P P P P P P P P	9 6 11 7 9 9 9 9 9 9 9 9 9 9 9 9 9 9 9 9 9	(7) 10 7 7 7 7 4 5 6 6 9 d d d d d d d	61 62 83 66 84 66 87 70 71 72 73 75 76 78 78 79 80 (1)(2)(3)(4) 71 00 71 71 72 75 76 78 78 78 79 80 70 70 70 70 70 70 70 70 70 70 70 70 70	61 82 63 64 85 66 87 68 68 68 68 68 71 72 75 76 78 79 80 1 1 1 1 1 1 1 1 1 1 1 1 1	9 9 11 8 4 6 6 6 6 1 1 3 4 4 3 4 4 4 6 6 6	18 17 22 13	101 102 103 104 105 106 107 08 109 110 111 12 113 114 115 115 111 118 119	101 102 103 104 105 106 107 108 109 110 111 112 113 114 115 116 117 118 119 120	B. B. B. B.	144 144 144 144 144 144 144 144 144 144	1 141 1 142 142 142 3 143 3 143 4 144 5 145 5 145 6 146 7 147 7 147 8 148 9 149 0 150 1 151 1 151 1 151 5 155 5 155 6 156 6 156 7 157 7 157 7 158 158 158
Time-ou 1st half 2nd	ts Team fouls Period 1 Period 1 Period 3 Period 4 Period 3 Period 4 Period	No. 3 4 5 6 7 8 9 111 14	Player in X X X X X X X X X X X X X X X X X X	1 P2 P1 P2 P2 P2 P2 P2 P2	2 P P	3	4		10 10 4 11 11 10 15 (1) 4 11	21 22 25 26 29 30 31 32 33 34 25 36 37 38 29 30 31 32 33 34 25 36 37 38 38 29 30 31 32 33 34 25 36 31 37 37 38 38 38 38 38 38 38 38 38 38	22 23 24 25 26 27 28 29 30 30 31 32 33 34 35 35 36 37 38 37 38 39 9 P P P P P P P P P P P P	9 6 11 7 9 9 9 9 9 9 9 9 9 9 9 9 9 9 9 9 9	(7) 10 7 7 7 7 4 5 6 6 9 d d d d d d d	61 62 83 66 84 66 87 70 71 72 73 75 76 78 78 79 80 (1)(2)(3)(4) 71 00 71 71 72 73 75 76 78 78 79 80 70 70 70 70 70 70 70 70 70 70 70 70 70	61 82 63 64 85 66 87 70 71 72 75 76 77 77 77 78 79 80	9 9 11 8 4 6 6 6 6 1 1 3 4 4 3 4 4 4 6 6 6	18 17 22	101 102 103 104 105 106 107 08 109 110 111 12 113 114 115 115 111 118 119	101 102 103 104 105 106 107 108 109 110 111 112 113 114 115 116 117 118 119 120	B. B. B.	144 144 144 144 144 144 144 144 145 155 15	1 141 1 142 142 142 3 143 3 143 4 144 5 145 5 145 6 146 7 147 7 147 8 148 9 149 0 150 1 151 1 151 1 151 5 155 5 155 6 156 6 156 7 157 7 157 7 158 158 158
Time-ou 1st half 2nd half Licence no. 62 44 06 11 22 77 73 33 32 39 Scoret Assist Timer: 24" opt	ts Team fouls Period 1 Period 1 Period 3 Period 4 Period 3 Period 4 Period	No. 3 4 5 6 7 8 9 11	Player in X X X X X X X X X X X X X X X X X X	1 P2 P1 P2 P2 P2 P2 P2 P2	2 P P	3	4		10 10 4 11 11 10 15 (1) 4 11 5 5 co	21 22 25 26 29 30 31 32 33 34 29 30 31 32 33 34 25 29 30 31 32 33 34 25 26 31 32 33 34 25 36 37 38 38 29 30 31 32 36 37 38 38 38 38 38 38 38 38 38 38	22 23 24 25 26 27 28 29 30 30 32 33 34 35 37 38 39 9 9 9 9 9 9 9 9 9 9 9 9 9 9 9 9 9	9 6 6 11 7 9 9 9 9 9 9 8 erio erio erio erio xtra	(7) 10 7 7 7 7 7 7 7 7 7 7 7 7 7 7 7 7 7 7	61 62 64 66 66 70 71 72 73 75 76 78 79 80 (1)(2)(3)(4) 16 16 10 17 17 75 75 76 78 79 80 (1)(2)(3)(4) 76 17 17 17 17 17 17 17 17 17 17 17 17 17	61 62 63 64 65 66 68 68 68 68 68 68 69 71 75 76 77 78 79 80 1 1 1 1 1 1 1 1 1 1 1 1 1	9 9 11 6 6 6 6 6 6 1 0 3 4 4 6 6 6 6 1 0 3 4 4 4 4 6 6 6 4 6 6 7 1 1	18 17 22 13 87	101 102 103 104 105 106 07 08 09 10 11 11 11 11 11 11 11 11 11 11 11 11	1001 1002 1003 1004 1005 1006 1007 1008 1009 1100 1110 1110 1110 1110 1110	B. B. B. B.	144 144 144 144 144 144 144 144 144 144	1 141 1 142 142 142 3 143 3 143 4 144 5 145 5 145 6 146 7 147 7 147 8 148 9 149 0 150 1 151 1 151 1 151 5 155 5 155 6 156 6 156 7 157 7 157 7 158 158 158

For FIBA Europe

Example Scoresheet 2B BE Traditional Scoresheet

COMMISSIONERS				and	-					
Venue EIS, SHEFFIELD Referee	EUROPE,	W. Un	npire 1 _AI	CRI	CA	<u>X</u> .	Umpire 2_	· AS	IA.	Y.
No. And Address of the second second	FI	RST HALF SC	1	1		ECOND HA			OVERTRAC	
A: COMMISSIONERS	BM	A	X	A	5 X		- X-	14	M	
hunte	201	2-	A.			-36		5	74 X 76 II	F
WHITE	24	15		T	9	1.		P		6
Period 1 5610 2 46	643				2	37		6	77	
		17				840		6	-	1
Period 3 2' 4 7' 4 23610°	66			-	-	84	+++	9	3	3
	485	29	+++-	2	13		+++		82 14	+
1&2 8 3&4 910 Extra	TPP	Tho I		100	5	643	+++			6
		E		24	6			-		6
nos No Players No ruent Fouls	24				6	645		5	515	1
1 2 3 4 5	8/2	+++		54	7	and	+++	- ITS	1	68
9 INDIA, B. (CAP) 4X420-	\$13	p		++	-14	1-	+++	+++	+	6
9 INDIA, B. 5×12'244'18' 06 INDONESIA, C. 6×	916		11	11	1	319	1.	7	39 16	
3 BRAZIL, D. 7 XIOM	1188					350				6
9 NIGERIA, E. 8	. 11 20			61	88		+++	0	12	
6 RUSSIA, F. 985473-	1 9	4		61	1	0		17	2317	++
6 MEXICO, H. 11X61919	9-10	11	+++	++	1	2 24			R	149
6 MEXICO, H. 11×61919	921			25	210					14
4 TURKEY J. 15X660	1/4	19				95		Ð	76	
	623 1				2	3 58	+-+-+-	1FI	9	31
	010	22		105	12		+	+++	+	3999
12 Conche AUSTRALIA, K MAUSTRICE	6263	128		mp	12	11 6a	+++	.109	n	70
Diedi:	1 10	24		26	d	1		109	R	
	4-4			36	3					109
B: STATISTICIANS	4-				4	262	+++		-	79
BLUE	11 28 6	26		IÓK	5	965		510	2020	31
BLUE .	11 25 10	T		PUD5		11 67		Qu	8	
Period 1 6 2 3 6 9	11	28		76	77			4.	04	
	73/7				9(870		4	=	a
Pariod 3 3158 4 1 7 9 12		30		76	3		+++	7	-	De
	9338	32		10		472		7	4	
1&2 3&4 3 10/0 Extra 14.20	9369			in		TIA		11.13	4	310
	UI (II	5				673				30
e No Players No Puer Fouls	·			47		674		7	07	-
12345				± /	+++			1 14	4	+
2 FRANCE, L. 3X6					+			+++	++	T
6 SPAIN, N. 5		1			T					
1 KENYA. O. 683920-									-	
2 ARGENTINA, P. 7X8				_	++			++++	-	
7 POLAND, Q. 8X119 3 CANADA, R. (CAP) 9X6					++	++-		++++	+	
3 CANADA, R. (CAP) 9 X6 -					++	++-		+++	+	
9 MALAYSIA, T. 14X									T	
				. [11					1
	1.	od 1 A	17 B	2			A 18		15	-
12 Courts HOLL Back 11		time A	17 в 34 в	20		renod 4	~ 22		18	-
3 Court: HOLLAND. U. UHOWand	Final Score:		am A 108	_		To	am B 10	7		
/ WWW GREECE /						1.4	10		150	
case of Protest	Name of winning		OMMIS			EKS			16:5	32)
LIC. NO NAME SIGNATURE		LIC. NO		NAM			11	SIGNATUR	E	
1007 EUROPE, N. WEWODE	Timekøeper		SOUT				- Th	Por	-	
	1 supported							100111	· * /	

• 3				Inn	iing	Scol	'es	she	et						
		12.34	1.00			1.1.2		5.53		5.5.0		2		(
. TY	2	BASKE	TBALL EN	GLAN	D OFFI	CIAL SCO	RES	SHEET	- RUN	NING S	CORE	VER	sio	N	
BASKET	BALL Co	mpetition OFFIC	IALS'C	UP	2016	Time	4:	15	Dat	10.0	920	16	Natch	No C	12
ENGLA		COMM	SCIAN	FRS	2	v		5	TATIS	Ticu	ANS				
×1	V =	ue EIS, SHEF											ire 2	Ac	A Y
	Ven	ue EIS, OHEF	FIELD	Re	eteree C	UROFE		Uni		KILA	<u>~</u> .	Omb	ne z	nor	H,1
Team A:	COMA	ISSIONERS	1.55						RU	NNING	G SC	OR	E		
Team Fouls		Period 1	-				4	в	A	В	A	T	в	Α	В
		Period 3				I F	1	1	6 4	- 8		1 81		121	
Time-outs				**		7	2	13	6 .	42	10	1	6	122	122
Periods 1	& 2 8=	384 = 91	Ø Extra		20		3	3	43	K IO		3 8	6	123	
				-		6	4	16	A4			4 84	1	124	
Licence No		Players	No Paper		ouls 3 4 5	9	6	5	46		6	6 86	0	125	125
304	CHINA	A. (CAP)	48	PR	3 4 5	11	7	7	5 41	40	116	-	1.	120	
319	INDIA.	B	5	PP	P.P.	1 14	8	84	6 .	18 (14	L' X	8 88		128	128
306	INDONE	SIA.C.	6×			12	0	9	6 .	* 3	70	89		129	129
323	BRAZIL,	D.	72	3B		7		10	50	12		0 90	6	130	
309	NIGERIA		8	0 01			11	~9	51	51	9	-	14	131	
336	RUSSIA,		9 🗙	12	3 P -	10	12	8 8	12 52 53	4 10	ΨY		4	132	132
374 366	JAPAN MEXICO.			OT.	0	5	14	14	105		9	-	9	134	
381	GERMAN		128				15	15	55		9	5 1	9	135	135
344	TURKEY		1501	SPI	2-		16	10 9	56	50 9	4)	96	-	136	136
				T		5	(A)	17	D.	57	10 .	97			137
				IT			18	18 11	58	10	10 1	-	Q	138	
942	Coach: AUS	TRALIA, K.	KAUST	that	T	4	20	19	(12) 0		5 y	-	1	139	
Team B:								99	61	61		1 101		141	-
	STATI	STICIANS.	-	_		0	7	22	62	\$9		12 192	3	142	
eam Fouls		Period 1	2	$\langle X \rangle$	XH	10	2		DA	63	NV	3 103		143	143
						10	25	24	64 10 68		4	4 104	6	144	
Taka avita		Period 3	At al	~~		4	25	26				6 16	93	146	
Fime-outs Periods 1	82	384 3101	Extra	142		1 1	-	27	7 1	11	7 .	0	3	147	147
						Î		28 11	7 .	68	76	108			148
Licence No	100	Players	No to		ouls		29	29	7 •			9 109		149	
120100000	000			1 2	3 4 5	10	38	30	70	71	11			150	150 151
862	FRANCE		3 X	2	PBB	15	31	32	m	XA		2 112		152	
844 806	SPAIN, I		5-	4			33	39	73	- 6		3 113		153	
811	KENYA		68	SPI	2 R2-		34	34	40	06	11	4 114		154	154
822	ARGENT	INA, P.	7×/	2			60	35	75	*	-	5 115		155	
877	POLAND			P P2-			-	କ୍ଷପ				6 116	11	156	156
833		.R. (CAP)		20		4	37	37 38	6 -			7 117	+	157	157 158
832	PERU . MALAYS	NA T	11 × 1 14 ×	3 3-		11	38	38 3	70			119		159	
839	MALAIS	14, I.	TA	T		"	40	. 8	9	10		120	V	160	
1.55.57	1			N		Scores Per	iod 1	A /		21	Period	2 A	18	З В	15
	1. 1. 1. 1.	a second and			N	1.1.1	iod 3	A /	7 .	20	Period	4 A	2	2 в	18
933		LAND, U.	yMolla	1		Extra Pe		A .		33	-			107	
977	Coach: GRE	ECE, V.	10114	- I		Final Score:	Tea	m A		8	Team	В		07	-
Captain in cas	e of Protest					Name of win	nina t	eam: (OMA	11.50	aN	R	2	(1	132)
1.	IC. NO	NAME	SIG	NATUR	E			C. NO		NAME	Since			GNATUR	
and the second	007 EURO	OPE, W.	WE	und	De.	Scorer		33		TH, M		1	11	Not	2
	33 AFR		XA	<u>p</u> t	a - ·	Timekeeper	1.	44		TH .D		10	201	ny	-
	OTT ASIA	V	1 1100	A		24" Operator	11	56	IN/EC	T.G.		16	'n		-

Example Scoresheet 2C BE Traditional Scoresheet

ENGL			V		
7				STATISTICIANS	
· · · · ·	Venue EIS, SHE	FFIELD Referee	EUROPE, W. Um	pire 1 AFRICA, X.	
- 78		S	FIRST HALF SCO	THE REAL PROPERTY AND A DECIMAL PROPERTY AND	
eam A:	COMMISSIONE	RS	BMAA	M B A M B	MAME
	du		172-1	6X - 19 - 35 X - 36 -	X74 X - 7
our:	WHITE		32	2411 120 4 37 1	576 11
19.1	Period 1 56	246	643 01		6 77
im Fouls	Period 1 0		11 790		6- 1
	Period 3 2'4	7 4 23610	66	Q124 841	3(3)8
			4129	643	980
e-outs	a sector a sector sector		485	642	108214
iods	182 8 384 9	10 Extra 2024	6 710	5643	68
			1-	049	68
icence No	Players	No rows Fouls 1 2 3 4 5	211	60D	68545
304	CHINA, A. (CAP)	48 4 20 23-	8/2	7140	68
319	INDIA, B.	5×2'2418'24	7 10 12	3-	68
306	INDONESIA, C.	6×	916	319	78916
323	BRAZIL, D.	7 810 19 22 23	11 18 8	350	(6)9
309	NIGERIA, E.	8	1/ 20	6488	@12
336	RUSSIA, F.	985473-	954	67	7737
374	JAPAN, G. MEXICO, H.	10× 6,9,9	9-10	7 8.02	1849
366 381	GERMANY, I.	12X	901	1252/0	149
344	TURKEY, J.	15 × 6 610	1419	95	A76
	1013:501.0.1		6231	2358	F 1931
12.7			(7)22	054	95
742	Coach: AUSTRALIA, K	StAutorin	6263	(1)573	93
	Ceady	- I not all and	1023	1160	1097
			4-4	063	1078 (7)9
am B:	STATISTICIANS	1	4-4	49.62	719
ų.		the second se			
			426	5965	5/0020
ur:	BLUE		11 28 6	1065	510020
our:	BLUE		11 28 6 11 27	1065	510020 310
our: m Fouls		 ₽_2369⊟.	11 28 6 11 28 6 11 27	1065 1065 7677	510020 310
	BLUE Period 1		11 28 6 11 28 6 11 27 11 28 11 28	5(9)65 1065 6 11 67 7 67 7 9(8)70	5 10020 310 102 4 101 4 -
	BLUE		11 28 6 11 27 11 28 11 28 11 28 10 39	5(9)65 1065 6 11 67 7 67 7 9(8)70	5 10020 3/10 4 104 4
m Fouls	BLUE Period 1		726 11 28 6 11 27 128 128 128 128 128 1030 9 338 15 32	59,65 1065 7677 9(8,70 768 768	5 10020 310 4 104 4 7 105 7 106
m Fouls e-outs	BLUE Period 1	<mark>8[™] + 1 7 9 12</mark>	926 11 28 6 11 27 128 128 128 128 128 1030 933 8 1532 936 9	59,65 6 11,67 7 67 7 9 (870 7 68 7 69 10 4 72	5 10020 310 4 107 4 7 105 7 105 3 10
n Fouls e-outs	BLUE Period 1 6	<mark>8[™] + 1 7 9 12</mark>	9 226 11 28 6 11 27 11 28 128 128 10 30 9 33 8 15 32 9 36 9 (1) 35	59,65 6 11,67 7 67 7 9 (870 7 68 7 69 10 4 72	5 10020 310 103 4 107 4 7 105 7 105 3 10 3 10 3 10
n Fouls -outs ods	BLUE Period 1 6 Period 3 3'5 1 1&2 3&4 3 10/	4 1 7 9 12 0 Extra 4 2025	9 338 9 338 9 338 9 338 15 32 9 36 9 (1) 35 15 32 9 36 9 (1) 35 15 32 9 36 9 (1) 35 15 32 9 36 9 (1) 35 15 32 15 32 1	59,65 6 11,67 7 67 7 9 (8)70 7 68 7 69 10 4 72 0)72 6 73 6 74	5 10020 310 (7)105 4 107 4 7105 7105 310 310 310 310 310
-outs ds	BLUE Period 1 6 Period 3 3'5 1 1 & 2 3 & 4 3 10/ Players	4 1 7 9 1/2 Extra 4 20 25 No rear Fouls No rear 1 2 3 4 5	426 11 28 6 11 27 11 28 11 28 128 128 128 128 128 128 1030 9 338 15 32 936 9 15 32 936 9 1035 15 32 936 9 1035 15 32 15 32 936 9 1035 15 32 15	59,65 6 11,67 7 67 7 9 (870 7 68 7 69 10 4 72	5 10020 310 14/07 4-7 7105 7105 310 310 310 310 7107 7-
-outs ods cence No	BLUE Period 1 6 Period 3 3 5 1 & 2 3 & 4 3 10 Players FRANCE, L.	4 1 7 9 12 Extra 4 20 25 No rear Fouls 1 2 3 4 5 3 2 6 20	+26 11 28 6 11 27 128 7 7 128 1030 9 33 8 15 32 9 36 9 15 32 9 36 9 10 30 9 33 8 15 32 9 36 9 10 30 15 32 9 36 9 10 30 15 32 15 3 15	59,65 6 11,67 7 67 7 9 (8)70 7 68 7 69 10 4 72 0)72 6 73 6 74	5 10020 310 7103 7105 7106 310 310 310 7107 7- 7- 7107
e-outs ods cence No	BLUE Period 1 6 Period 3 3'5 1 1 & 2 1 3 & 4 3 0 Players FRANCE, L. ITALY, M.	4 1 7 9 1/2 Extra 4 20 25 No mark 1 2 3 4 5 3 X 6 23 4 X 3 5 7 /2 7	9-26 11 28 6 11 28 11 28 11 28 128 128 10 30 9 33 8 15 32 9 36 9 10 35 15 32 9 36 9 10 35 15 32 9 36 9 10 35 15 32 9 36 9 10 35 15 32 9 36 9 10 35 10 4 10	59,65 6 11,67 7 67 7 9 (8)70 7 68 7 69 10 4 72 0)72 6 73 6 74	5 10020 310 7103 4107 41 910 7105 310 310 310 310 7107 7 7107
r-outs ods cence No 362 44 306	BLUE Period 1 6 Period 3 3'5 5 1 & 2 3 & 4 3 0 Players FRANCE, L. ITALY, M. SPAIN, N.	4 1 7 9 12 Extra 4 20 25 No rear Fouls 3 X 6 23 - 5 4 X 2 5 7 12 7 5	+26 11 28 6 11 27 128 7 7 128 1030 9 33 8 15 32 9 36 9 15 32 9 36 9 10 30 9 33 8 15 32 9 36 9 10 30 15 32 9 36 9 10 30 15 32 15 3 15	59,65 6 11,67 7 67 7 9 (8)70 7 68 7 69 10 4 72 0)72 6 73 6 74	5 10020 310 14/07 4-7 7105 7105 310 310 310 310 7107 7-
n Fouls t-outs ods cence No 62 44 306 811	BLUE Period 1 6/11 Period 3 3/6 12 1 & 2 1 3 & 4 3 0/1 Players FRANCE, L. ITALY, M. SPAIN, N. KENYA, O.	4 1 7 9 12 Extra 4 20 25 No rem 1 2 3 4 5 3 X 6 35 7 Z 7 6 X 3 9 25 6 X 3 9 25 7 X 8	9-26 11 28 6 11 28 11 28 128 128 128 128 128 1039 9 338 15 32 9 36 9 37 10 39 9 338 15 32 9 36 15 32 10 39 10 39 9 338 15 32 10 39 10 39 9 338 15 32 10 39 10 39 9 338 15 32 10 39 10 39 9 338 15 32 10 39 10 35 10 32 10 35 10 4 10 1	59,65 6 11,67 7 67 7 9 (8)70 7 68 7 69 10 4 72 0)72 6 73 6 74	5 10020 (3)10 (7)103 4 107 4 (7)103 7 106 3 10 3 10 7 107 7 7 107 7 7 107 3 10 3 10
n Fouls -outs ods cence No 362 44 306 811 322 377	BLUE Period 1 6 Period 3 5 5 1 & 2 1 3 & 4 3 0 Players FRANCE, L. ITALY, M. SPAIN, N. KENYA, O. ARGENTINA, P. POLAND, Q.	4 1 7 9 12 Extra 4 20 25 No rear 1 2 3 4 5 3 X 6 23 4 X 6 5 7 12 7 6 X 3 9 5 23 7 X 8 9 8 X (19 22	+26 11 28 6 11 27 11 28 737 1030 9338 1532 9369 (1)35 A M B -111×-144 4-1323 6 -1 9 115 6 -1 9 115 7 -1 7 -1 9 115 7 -1 7 -1	59,65 6 11,67 7 67 7 9 (8)70 7 68 7 69 10 4 72 0)72 6 73 6 74	5 10020 310 7103 4107 4 7105 7105 310 310 310 310 310 310 310 310
-outs -outs dds -out	BLUE Period 1 6 Period 3 5 5 1 & 2 = 3 & 4 3 0 Players FRANCE, L. ITALY, M. SPAIN, N. KENYA, O. ARGENTINA, P. POLAND, Q. CANADA, R. (CAP)	4 1 7 9 12 Extra 4 20 25 No rever 1 2 3 4 5 3 X 6 35 7 12 77 4 X 3 5 7 12 77 5 6 X 3 9 7 5 25 7 X 8 7 7 2 77 6 X 3 9 7 5 25 9 X 6 1 9 22 9 X 6 1 9 22	9 - 26 11 28 6 11 28 11 28 11 28 10 39 9 33 8 15 32 9 36 9 (11) 35 A M B $- 111 \times - 144$ 4 - 13 23 6 9 115 6 9 115 15 32 15 32	59,65 6 11,67 7 67 7 9 (8)70 7 68 7 69 10 4 72 0)72 6 73 6 74	5 10020 310 102 410 410 410 310 310 310 310 310 310 310 3
-outs -outs dds -outs outs -	BLUE Period 1 6 Period 3 3 5 1 & 2 = 3 & 4 3 0 Players FRANCE, L. ITALY, M. SPAIN, N. KENYA, O. ARGENTINA, P. POLAND, Q. CANADA, R. (CAP) PERU, S.	4 1 7 9 12 6 Extra 4 20 25 Fouls No rear Fouls 1 2 3 4 5 3 X 6 23 4 X 3 5 7 12 77 5 6 X 3 9 2 2 7 X 8 4 9 X 6 4 1 X 9 20 9 X 6 4 1 X 9 20 1 X 9	+26 11 28 6 11 27 11 28 737 1030 9338 1532 9369 (1)35 A M B -111×-144 4-1323 6 -1 9 115 6 -1 9 115 7 -1 7 -1 9 115 7 -1 7 -1	59,65 6 11,67 7 67 7 9 (8)70 7 68 7 69 10 4 72 0)72 6 73 6 74	5 10020 310 310 310 410- 4 7105 310 310 310 310 310 310 310 310
n Fouls -outs ods 62 44 306 811 822 877 833 832	BLUE Period 1 6 Period 3 5 5 1 & 2 = 3 & 4 3 0 Players FRANCE, L. ITALY, M. SPAIN, N. KENYA, O. ARGENTINA, P. POLAND, Q. CANADA, R. (CAP)	4 1 7 9 12 Extra 4 20 25 No rever 1 2 3 4 5 3 X 6 35 7 12 77 4 X 3 5 7 12 77 5 6 X 3 9 7 5 25 7 X 8 7 7 2 77 6 X 3 9 7 5 25 9 X 6 1 9 22 9 X 6 1 9 22	+26 11 28 6 11 28 11 28 11 28 11 28 10 30 9 33 8 15 32 9 36 9 10 85 -10 85 10 85	59,65 6 11,67 7 67 7 9 (8)70 7 68 7 69 10 4 72 0)72 6 73 6 74	5 10020 310 310 310 410- 4 7105 310 310 310 310 310 310 310 310
n Fouls -outs ods 62 44 306 811 822 877 833 832	BLUE Period 1 6 Period 3 3 5 1 & 2 = 3 & 4 3 0 Players FRANCE, L. ITALY, M. SPAIN, N. KENYA, O. ARGENTINA, P. POLAND, Q. CANADA, R. (CAP) PERU, S.	4 1 7 9 12 6 Extra 4 20 25 Fouls No rear Fouls 1 2 3 4 5 3 X 6 23 4 X 3 5 7 12 77 5 6 X 3 9 2 2 7 X 8 4 9 X 6 4 1 X 9 20 9 X 6 4 1 X 9 20 1 X 9	9 - 26 11 - 28 - 6 11 - 28 11 - 28 11 - 28 10 - 39 10 - 3	59,65 6 11 67 7 67 9 (8)70 7 68 7 69 7 69 7 69 7 69 7 69 7 69 7 69 7 69	5 10020 3 10 3 10 4 10 4 10 4 10 4 10 3 10 10 10 10 10 10 10 10 10 10
-outs -outs dds -outs outs -	BLUE Period 1 6 Period 3 3 5 1 & 2 = 3 & 4 3 0 Players FRANCE, L. ITALY, M. SPAIN, N. KENYA, O. ARGENTINA, P. POLAND, Q. CANADA, R. (CAP) PERU, S.	4 1 7 9 12 6 Extra 4 20 25 Fouls No rear Fouls 1 2 3 4 5 3 X 6 23 4 X 3 5 7 12 77 5 6 X 3 9 2 2 7 X 8 9 X 6 9 9 X 6 9 1 X 9 20 9 X 6 9 1 X 9 20 1 X 9 20	+26 11 28 6 11 28 11 28 11 28 11 28 10 30 9 33 8 15 32 9 36 9 10 85 -101×-104 4 -103 6 -1 9 -105 9 -105 7 104 7 104 7 104 24 6 19	5(9)65 6 11 67 7 67 7 9 (8)70 7 68 7 69 7 69 7 69 7 69 7 69 7 69 7 69 7 69	5 10020 3 10 3 10 3 10 4 10 4 10 4 10 7 105 3 10 3 10 3 10 3 10 3 10 3 10 3 10 4 10 3 10 3 10 4 10 3 10 3 10 4 10 3 10 3 10 3 10 4 10 3
-outs cence No 62 44 306 311 522 377 333 332 339	BLUE Period 1 6 Period 3 3 5 1 & 2 = 3 & 4 3 0 Players FRANCE, L. ITALY, M. SPAIN, N. KENYA, O. ARGENTINA, P. POLANDA, G. CANADA, G. CANADA, G. CANADA, G. CANADA, T.	4 1 7 9 12 6 Extra 4 20 25 1 2 3 4 5 3 X 6 23 4 X 3 5 7 12 7 5 5 7 12 7 5 8 X 1 9 22 7 X 8 9 X 6 9 X 7 9	9-26 11 28 6 11 28 11 28 11 28 11 28 12 28 13 7 10 30 9 33 8 15 32 9 36 9 (10 85 15 32 9 36 9 (10 85 16 9 17 10 10 30 9 33 8 15 32 9 36 9 (10 85 16 9 17 10 10 30 9 33 8 15 32 9 36 9 (10 85 16 9 16 9 17 10 10 10	5(9)65 6 11 67 7 67 7 9 (8)70 7 68 7 69 7 69 7 69 7 69 7 69 7 69 7 69 7 69	5 10020 3 10 3 10 4 10 4 10 4 10 7 105 3 10 3 10 10 10 10 10
n Fouls cence No 362 344 306 311 322 377 333 332 332 339	BLUE Period 1 6 Period 3 3 5 1 & 2 = 3 & 4 3 0 Players FRANCE, L. ITALY, M. SPAIN, N. KENYA, O. ARGENTINA, P. POLANDA, G. CANADA, G. CANADA, G. CANADA, G. CANADA, T.	4 1 7 9 12 6 Extra 4 20 25 Fouls No rear Fouls 1 2 3 4 5 3 X 6 23 4 X 3 5 7 12 77 5 6 X 3 9 2 2 7 X 8 9 X 6 9 9 X 6 9 1 X 9 20 9 X 6 9 1 X 9 20 1 X 9 20	9-26 II 28 II 532 III 532 III 29 III 24	59,65 1065 1065 1067 7677 9(8,70) 7167 10472 10472 10472 10472 10472 10472 10472 10472 10472 10472 10472 10472 10472 10472 10472 10472 10472 10472 10474	5 10020 3 10 1 103 4 107 4 7 105 7 105 3 10 3 10 7 107 7 9 10921 3 10 4 9 10921 3 10 4 1 05 3 10 3 10 4 1 05 3 10 3 10 4 1 05 3 10 3 10 4 1 05 3 10 3 10 3 10 4 1 05 3 10 3 10
n Fouls outs ds cence No 62 44 306 811 22 377 33 32 332 332 332 332 332 332 33	BLUE Period 1 6 Period 3 7 5 Period 7 7 Period 7 Pe	4 1 7 9 12 6 Extra 4 20 25 1 2 3 4 5 3 X 6 23 4 X 3 5 7 12 7 5 5 7 12 7 5 8 X 1 9 22 7 X 8 9 X 6 9 X 7 9	9 26 11 28 11 28 11 28 11 28 11 28 11 28 11 28 11 28 11 28 11 28 11 28 11 28 10 30 9 33 15 32 9 33 10 33 10 33 11 4 10 33 11 4 11 7 11 7 11 7 12 9 13 9 14 14 14 14 14 14 14 14 14 14 14 14 14 14 14 14 14 14 14 14 1	5 9 k5 6 11 67 7 67 7 9 8 70 7 67 7 9 8 70 7 68 7 67 7 67 9 8 70 7 67 7 67 6 73 6 74 6 74 9 6 7 67 7 67 6 74 9 6 7 67 9 6 7 6 7 6 7 6 7 6 7 7 6 74 9 6 7 6 7 6 7 7 6 74 9 6 7 6 7 6 7 6 7 7 8 20 9 Felod 2 9 Felod 2 7 6 8 20 9 Felod 2 7 6 7 7 7 8 20 9 Felod 2 7 7 7 7 7 7 7 7 7 8 20 7 7 7 7 7 7 7 7 7 7 7 7 7 7 7 7 7 7 7	5 10020 310 1103 4107 41 7105 7105 310 310 310 310 310 310 310 310
n Fouls outs dds cence No 62 44 306 322 377 333 377 333 377 133 377 133	BLUE Period 1 6 Period 3 7 5 Period 3 7 5 Payers Players FRANCE, L. ITALY, M. SPAIN, N. KENYA, O. ARGENTINA, P. POLAND, G. CANADA, R. (CAP) PERU, S. MALAYSIA, T. COUCH: HOLLAND, U. MALAYSIA, T. COUCH: HOLLAND, U. MALAYSIA, T.	4 1 7 9 12 0 Extra 4 20 25 No rear Fouls 1 2 3 4 5 3 X 6 23 4 X 3 5 7 12 77 5 4 X 3 5 7 12 77 5 4 X 3 5 7 12 77 5 4 X 3 7 20 20 7 X 8 7 9 X 6 7 11 X 9 20 11 X 9 20	4-26 II 28 II 28 III 28 IIII 29 IIII 29 IIII 29 IIIIIIIIIIIIIIIIIIIIIIIIIIIIIIIIIIII	59,65 1065 9,870 7,67 9,870 7,67 9,870 7,67 9,870 7,67 9,870 10,472 0,72 0,72 0,72 0,72 0,74 0,75	5 10020 310 1103 1107 1105
n Fouls cence No 62 44 306 31 32 377 333 377 333 377 333 377 333 377 333 377 333 377 333 377 333	BLUE Period 1 6 Period 3 5 5 Period 3 5 5 Period 3 5 5 Players FRANCE, L. ITALY, M. SPAIN, N. KENYA, O. ARGENTINA, P. POLAND, Q. CANADA, R. (CAP) PERU, S. MALAYSIA, T. CORCH: HOLLAND, U. MALAYSIA, T. CORCH: HOLLAND, U. MALAYSIA, T. CORCH: HOLLAND, U. MALAYSIA, T. CORCH: HOLLAND, U. MALAYSIA, T.	4 1 7 9 12 6 Extra 4 20 25 1 2 3 4 5 3 2 6 23 4 2 3 4 5 6 2 3 4 5 6 2 3 9 2 2 7 2 7 5 2 7 6 2 3 9 2 2 7 2 7 5 2 7 6 2 3 9 2 2 9 2 6 7 9 7 9 7 9 7 9 7 9 7 9 7 9 7 9	9<26	59,65 1065 6,11,67 7,7 7,	5 10020 310 310 310 310 310 310 310 31
m Fouls e-outs bods icence No 362 344 805 811 822 877 833 832 837 833 832 837 833 832 837 837 837 837 837 837 837 837 837 837	BLUE Period 1 6 Period 3 7 5 Period 3 7 5 Payers Players FRANCE, L. ITALY, M. SPAIN, N. KENYA, O. ARGENTINA, P. POLAND, G. CANADA, R. (CAP) PERU, S. MALAYSIA, T. COUCH: HOLLAND, U. MALAYSIA, T. COUCH: HOLLAND, U. MALAYSIA, T.	4 1 7 9 12 0 Extra 4 20 25 No rear Fouls 1 2 3 4 5 3 X 6 23 4 X 3 5 7 12 77 5 4 X 3 5 7 12 77 5 4 X 3 5 7 12 77 5 4 X 3 7 20 20 7 X 8 7 9 X 6 7 11 X 9 20 11 X 9 20	9 26 11 28 11 28 11 28 11 28 11 28 11 28 11 28 11 28 11 28 11 28 11 28 11 28 10 30 9 33 15 32 9 34 10 30 9 35 11 × 10 32 11 × 11 × 11 × 11 × 11 × 11 × 11 × 11 × 11 × 11 × 11 × 11 × 11 × 11 × 11 × 12 × 1	59,65 1065 9,870 7,67 9,870 7,67 9,870 7,67 9,870 7,67 9,870 10,472 0,72 0,72 0,72 0,72 0,74 0,75	5 10020 310 310 310 310 310 310 310 31

					-			ores Sco												
			DL	NU			5	JU		21	IEC	5 1								
	R.		BASKETBA	LL EN	IGL	AND C	OFFIC	CIAL S	COF	RES	HEET	- RUN	ININ	G S	COR	E VE	RSI	N		
BASKE	TBALL	Competition (FFICIAL	s'a	cul	P 20	16	Time	14	+:	15	Dat	te 10	0.0	92	2016	Mate	h No_	0.	2
BEINSP	10	CC	MMISS	Van	IER	es	<u></u>	_ v	2		S	TATIS	sTi	CI	AN	S.	-		-	<u> </u>
		Venue EIS.	SHEFFIE	20		Refere	EL	ROP	E,	W.	Ump	oire 1 A	FR	CA	X	. Um	pire 3	As_As	A	Y.
Team A	: CA	MMISSIO	NED.C					1				RL	INN	IIN	GS	COF	RE			
Team Fouls	1. 1. <u>1. 1. 1. 1.</u>	a Charles and a second second		2	\bigotimes				A	1	в	A	1	В	A	.	в	A	Т	в
		Period 3		4	X		a		$\hat{}$	1	1	64		8	1	81 8	_		21 1	
Time-outs					~~	¥ ¥	-		7	2	23	6 .	42	-	10	2		90	2 1	22
Periods	1&2 8	3 & 4	=910	Extra	E	202	£	10	-	3	3	43	1	6		83 8 84 8	10	12	-	23
	1				-	Fouls	-		9	5	5	G .	1	6	6)	30 3	16	12		25 (1)
Licence No		Players		No in	1 :	2 3 4	4 5		-	6	16	46	V -	-		86 8	-	12	-	26
304		4. A. (CA	P)	40	PF	3B-	-		11	2	7	5 4		100	11	Ø	4.4		-11	27
319 306	INDIA	NESIA, C.		5 ×	12/	n P.	2/2	1	17	8	9	6	1	2	7	88 8	-	12	-++	28
323	BRAZ	IL, D.		70	P2 P	3BP	2-	ł	7	-	10	50	-	3	1	90 9	16	13	-++	30
309	NIGE	RIA, E.		8						11	× 9	51	-	-		91 9	14	13	-	31
336		1A, F. N, G.		9 X	PP	2 13 P	1		vr	13	16 8 16 9	12 5ª	4	8	ų.	2 9	4	13	-	32
366		CO, H.			PT	TP.I-	\pm		-	-	14	105	54	8	4	94 9	0		4 13	
381	GERM	ANY. 1.		128					-	15	15	55	-		0	95		13	-	
344	TURK	EY, J.		15⊗	P2 F	PB-			-	-	× (9	56	56	9	Ð,	96 91 1 91	-	13	-	
		24.0				++		ŀ		18	17	61 58	-	3	10	9 9	G		8 13	
942	Coach: A	USTRALIA	+, K . J.		ali	1-	-		-		19	59	~			99	7	13	-	-
			and a	luar	aux	2	+		-		20 11	(2)	60	11	~	100 10	-		0 14	-
Team B	STA	TISTICIA	NS.	-	- 7	-			9	-	9 22	61	-	9		101 10	10	14	-	-
Team Fouls		Period 1	X	2	X			Ē		-	-	De	63	1	$\overline{\mathcal{D}}$	103 10	-	14	+	-
			NAA2		~	**		4		-	24	64	-	0	4	104 10	1	14	-	
Time-outs		Period 3	MARE	4	×V	WV	2		1 2	25 :	25	10 68	1	Ø	4	105 10	-	4 11	5 14	
Periods	1&2	3 & 4	31010	Extra	14	4 20 2	5		The second	-	27	7 1	A	11	7	90		4	7 14	7
							_	. 1			11	7 .	68			108 10	-	+ + +	8 14	
Licence No	1.1	Players		No Payer	1 .	Fouls	5		10	-	29 30	7 •		8		189 10 110 14	1	+ + +	9 14	
862	FRAN	CE,L.		38	P3F	3-	Ť	ľ	-	-	AG	71	-	e		11/ 11	~	15		51
844	ITAL	Y. M.		4 ×	Pi F	PR	2P2		15	-	32	0r	12	4		112 1	14	15	2 15	
806	SPAIN	A. O.		568	P2 F	ote e		- 1	-		× 9	73	-	6	4	143 1	· 6	15		3
811 822	ARCE	NTINA, P	,	7×	P21	12 12	4	l	-	~	35	75	75	0	4	_	69	15		++
877	POLA	ND, Q.		80	PP	2P2-	-	ľ	1	1	26	5 %	1 2	-	7	106 10	69	15	+	+ +
833	CANA.	DA. R. (0	CAP)		P2				Tγ	-	37 38	6 -	1	E	-	117 11 118 11	-	15	7 15	_
832	PERU	YSIA, T.		11 × 148	P2F	2	-	ŀ	-	-	38 3	78	-		-	118 11	10		9 15	-
001	ALA	10.4, 11	-						<i>"</i>	10	• 8	0	100	3		120 1		16	0 16	60
					F	X			Period		A /		2		Perio				B /	
933	Coach: L	IOLLAND,	U	1 "	_	1	Þ		Period Period		A 1 A 4	-		0	Perio	ла 4	A_2	2	в_/	8
977	Assistant Coach: 9	REECE .	v. UP	olla	ad	-	F	Final Sco				-	2		Tea	m B		124		
Captain in ca	se of Protes			-			M	Name of	winnii	ng te	am: C	STAT	15	Tic	A	NS		(16	:4	1)
	LIC. NO	NAME		-	GNAT					LIC	. NO	1	NA	ME				SIGNATU	RE	
Referee /	007 E	UROPE, W		WE	Tur	ppe		Scorer Timekeepe			33	NOR				-	A	VOI	4L	-
		FRICA, X. SIA, Y.		YA			-	4" Operati			14 56	SOU WES			•	0	N	2 A	-	
	VII M			776	H		-		1.0		-0			4.		14	11	-0/	-	

Example Scoresheet 2C FIBA Digital Scoresheet



OFFICIAL SCORESHEET

	A: COMMISSIONERS					Tea	am E	: ST	ATIS	TIC	AN	S											
Comne	otition OFFICIALS' CUP 2016	Date	09/10/20	016	Tin					2		1.1	Foro	E	URC	OPE.	W.	Ξ.					
	no. <u>O2</u> Place EIS, SHEFI							FRICA										Y.	-				=
	A: COMMISSIONERS				_ 011	thue	(1) 2		1	_	-	-	_	UIII	JILE	41		.,	-	-		_	_
Team	A: COMMISSIONERS						-	-1					1	RU	NN	IN	GS	CO	RE				
Time-ou	ts Team fouls	in the second						- 1		-			-									1	
1st half	8 Period 1 D	$\langle X X \rangle$	4 P	eriod 2	X	X	3	4	L	-	E	5	-			3	-		-	3	A	-	B
2nd half	9 10 Period 3			eriod 4				۶I		1	1		6	A		8	-	81	81	-		<u> </u>	16
2nd num	Line K		4	ciliuu 4			\sim	<u>∼</u>	7	2	1	3	6		42		10	<u> </u>	82	6	_	2 12	_
	15 24 Extra periods								\vdash	3	3			43	AS .	6		83	8	6		3 12	-
Licence			Player	T		Fouls		_		4	A	6	0	44	44		0	84	84				9(11
no.	Players	No.	in	1	2	3	4	5	9	8	5		0	-	45	6	(5)	85	-	3		5 TZ	_
304	CHINA, A. (CAP)	4	\otimes	P	P ₂	Pz	-		-	6	8	6	-	46	46	-		86	86			6 2	-
319	INDIA, B.	5	X	P2	P	P 1	P2	P ₂	11	/	7		5	AT	47	0	11		81	6	12	_	-
306	INDONESIA, C.	6	X	-	-				-	8	8	4	6	•	A B	\sim	-	88	88		12		-
323	BRAZIL, D.	7	\otimes	P2	P1	P ₂	P ₂		12	8	9		6			3	7	89	89	0		9 12	-
309	NIGERIA, E.	8	0	-	-				7	•		0		50		3		90	80	\sim		10 13	
336	RUSSIA, F.	9	\otimes	P	P ₂	P ₃	P	P		11		(9)		51	51		0	91	۲	14	13		-
374	JAPAN, G.	10	X	-	-	-			10	X	•	8	(12)	Ø	82	8	U	92		14	13	_	-
366	MEXICO, H.	11	X	P	Tı	P ₂				13	۲	8		53	53	-	7			3		3 11	-
381 344	GERMANY, I. TURKEY, J.	12	88	P3	P	P ₂			5	14	14		10	× 1	84	8		94	۲	9	13	-	
344	TURRET, J.	15	V	P2	P	P2				15	_			55	55			95	۲	9		15 13	
			-	-	-	-				-	16	ಅ		56	Ø	9	4	96	-			6 13	
	Coach: AUSTRALIA, K.	_	-	-	-				(5)	\varnothing	-		1	51	57		10	۲	97		13	17 13	
	Assistant Coach:			_	-					18	18	11		58	58	3	10		88	\bigcirc	13	8 13	
-	B: STATISTICIANS		-	-	-	-	-	-	4	19	19		1	59	59			99		7	13	9 13	19
leam						_		- 1			20		12	60	80	11	5	180	100		14	0 14	0
Time-ou	ts Team fouls											•										1 14	1
			224		_					21	υ	9		61	61	1.1		101	-		14	1.1.1	_
1st half	Period 1	23	4 P	eriod 2	X	X	X-	- I		22	22			62	-	9		102	102	3		2 14	2
		₹ 3					X-	E		22	-		0	62		9	0		102	3	14	-	_
1st half 2nd half	3 10 Period 3	(2 3 ()XX		eriod 2 eriod 4		X		₹ ¥	10	22	22 23			62 63 64	82 63 64		(7) 4	102 183 104	102 103 104		14	2 14	3
		(2 3 (XX				X			10 10	22 25	22 23 24 25	6		62 63	82 63 64			102 183	102 103 104		14 14 14	2 14 3 14	.3 14
2nd half	3 10 Period 3	***	- 4 P			Fouls			10 10	22 25	22 23 24	6	10	62 64 66 66	82 63 64		4	102 183 104 105	102 103 104 105	9	14 14 14	2 14 3 14 4 14	13 14 15
	3 10 Period 3	2 3	Player			Fouls 3	×	↓ ▼	10 10	22 25 26	22 23 24 25	6	10	62 64 65 66	82 63 64 85 66		4	102 183 104 105 106	102 103 104 105	9 3	14 14 14 14	2 14 3 14 4 14 5 14	13 14 15 16
2nd half Licence no.	3 10 Period 3 4 15 25 Extra periods Players FRANCE, L.	No. 3	Player in	eriod 4	X			5	10 10 4 11	22 25 26	22 23 24 25 26	6	10	62 64 66 66	82 63 64 85 66	9	4 7 7	102 183 14 165 166 197	102 103 104 105	9 3	14 14 14 14 14	2 14 3 14 4 14 5 14	13 14 15 16
2nd half Licence no. 862 844	3 10 Period 3 4 15 25 Extra periods Players FRANCE, L. ITALY, M.	No. 3 4	Player	eriod 4	2			5 P2	10 10 4 11	22 25 26	22 23 24 25 26 27 28	6	10 7	62 64 66 87 8 8 66	82 63 64 85 66 87 68 69	(9) 11	4 7 7 7	102 183 14 165 166 197	102 103 104 105 105 105 105	9 3 3	14 14 14 14 14 14	2 14 3 14 4 14 5 14 6 14 7 14	13 14 15 15 16 17
2nd half Licence no. 862 844 806	3 10 Period 3 4 15 25 Extra periods Players FRANCE, L. ITALY, M. SPAIN, N.	No. 3 4 5	Player in X	1 <u>P</u> 2 <u>P1</u>	2 P3 P	3 P	4 P2		10 10 4 11 11	22 25 26	22 23 24 25 26 27 28 29	6	10 7 7	62 64 66 87 8 8 66	82 63 64 85 66 87 68	(9) 11	4 7 7 7	102 183 14 16 16 108	102 103 104 105 105 107 108	9 3 3 14	14 14 4 4 4 14 14 14	2 14 3 14 4 14 5 14 6 14 7 14 8 14	13 14 15 16 17 18 19
2nd half Licence no. 862 844 806 811	3 10 Period 3 4 15 25 Extra periods Players FRANCE, L. ITALY, M. SPAIN, N. KENYA, O.	No. 3 4 5 6	Player in X	1 P2 P1 P2	2 P3 P	3 P	4 P2		10 10 4 11 11	22 25 26 29 30	22 23 24 25 26 27 28 29	6 6 11	10 7 7	62 64 66 87 8 8 66	82 63 64 85 66 87 68 69	(9) 11	4 7 7 7 9	102 103 108 108 108 110	102 103 104 105 106 107 108 109 110	9 3 3 14	14 14 4 4 4 14 14 14	2 14 3 14 4 14 5 14 6 14 7 14 8 14 9 14 0 15	13 14 15 15 16 17 18 19 19
2nd half Licence no. 862 844 806 811 822	3 10 Period 3 4 15 25 Extra periods Players FRANCE, L. ITALY, M. SPAIN, N. KENYA, O. ARGENTINA, P.	No. 3 4 5 6 7	Player in X X	1 P2 P1 P2 P2 P2	2 P3 P	3 P P2	4 P2		10 10 4 11 11	22 25 26 29 20 31	22 23 24 25 26 27 28 29 30	6 6 11	10 7 7 7	62 64 65 66 87 70 71	82 63 64 85 66 87 68 69 70	(9) 11	4 7 7 7 9	102 183 194 195 108 189 110	102 103 104 105 106 107 108 109 110	9 3 3 14	14 14 14 14 14 14 14 14 14 14 14 14 14	2 14 3 14 4 14 5 14 6 14 7 14 8 14 9 14 0 15 1 15	13 14 15 16 17 18 19 19 10 11
2nd half Licence no. 862 844 806 811 822 877	3 10 Period 3 4 15 25 Extra periods FRANCE, L. ITALY, M. SPAIN, N. KENYA, O. ARGENTINA, P. POLAND, Q.	No. 3 4 5 6 7 8	Player in X X X	1 P2 P1 P2 P2 P2 P	2 P3 P	3 P P2	4 P2		10 10 4 11 11	22 25 26 29 30 31 22	22 23 24 25 26 27 28 29 30 30	6 6 11	10 7 7 7	62 64 65 66 87 70 71	82 63 64 85 66 87 68 69 70 71 72	(9) 11 (8)	4 7 7 7 9	102 103 108 108 108 110	102 103 104 105 106 107 108 109 110 111 111	9 3 3 14	14 14 44 44 14 14 14 11	2 14. 3 14. 4 14 5 14. 6 14. 7 14. 8 14. 9 14. 9 14. 0 15. 1 15. 2 15.	13 14 15 15 16 17 18 19 19 10 11 10 12
2nd half Licence no. 862 844 806 811 822 877 833	3 10 Period 3 4 15 25 Extra periods Players FRANCE, L. ITALY, M. SPAIN, N. KENYA, O. ARGENTINA, P. POLAND, Q. CANADA, R. (CAP)	No. 3 4 5 6 7 8 9	Player in X X X X X	1 P2 P1 P2 P2 P2 P2 P2 P2	2 P3 P P2	3 P P2	4 P2		10 10 4 11 11	22 25 26 29 30 31 22	22 23 24 25 26 27 28 29 30 30 32 32 33	6 6 11	10 7 7 7	62 64 85 66 81 70 71 72 73	82 63 64 85 66 81 68 69 70 71 72	 (9) 11 (8) 4 6 	4 7 7 9 10	102 183 14 16 108 108 108 110 110 1112	102 103 104 105 106 107 108 109 110 111 111	9 3 3 14	14 14 44 44 44 44 44 44 14 14 11 11 11 1	2 14 3 14 4 14 5 14 5 14 6 14 7 14 8 14 9 14 9 14 0 155 1 155 2 155 3 15	13 14 15 16 17 18 19 10 10 11 12 13 33
2nd half Licence no. 862 844 806 811 822 877 833 832	3 10 Period 3 4 15 25 Extra periods FRANCE, L. ITALY, M. SPAIN, N. KENYA, O. ARGENTINA, P. POLAND, Q. CANADA, R. (CAP) PERU, S.	No. 3 4 5 6 7 8 9 11	Player in X X X X X X X	1 P2 P1 P2 P2 P2 P	2 P P P P2	3 P P2	4 P2		10 10 4 11 11	22 25 26 29 30 31 32 33 34	22 23 24 25 26 27 28 29 30 32 32 33 34	6 6 11	10 7 7 7	62 64 85 66 81 70 71 72 73	82 63 64 85 66 81 68 69 70 71 72	 (9) 11 (8) 4 6 	4 7 7 9 10 4	102 183 14 16 108 108 110 110 112 112	102 103 104 105 166 197 108 109 110 111 111 12 188 144	9 3 3 14 3 6 3	14 14 4 4 14 14 14 14 11 11 15 15	2 14 3 14 4 14 5 14 6 14 7 14 8 14 9 14 9 14 9 14 0 15 1 15 2 15 3 15 4 15	3 44 55 66 77 88 99 00 11 12 2 33 3
2nd half Licence no. 862 844 806 811 822 877 833	3 10 Period 3 4 15 25 Extra periods Players FRANCE, L. ITALY, M. SPAIN, N. KENYA, O. ARGENTINA, P. POLAND, Q. CANADA, R. (CAP)	No. 3 4 5 6 7 8 9	Player in X X X X X	1 P2 P1 P2 P2 P2 P2 P2 P2	2 P3 P P2	3 P P2	4 P2		10 10 4 11 11 10 15	22 25 26 29 30 31 32 33 34 35	22 23 24 25 26 27 28 29 30 32 32 33 34	6 6 11 7 9	10 7 7 7	62 64 66 87 66 87 70 71 72 73 74	82 63 64 85 66 87 68 69 70 71 72 R	 (9) 11 (8) 4 6 	4 7 7 7 9 10 4 7	102 103 108 108 108 110 112 112 112 112 113 110	102 103 104 105 166 197 108 109 110 111 111 12 188 144 166	9 3 3 14 3 6 3 9	14 14 4 4 4 4 4 4 4 4 4 4 4 4 4 4 4 4 4	12 14 13 14 14 14 15 14 16 14 17 14 18 14 19 14 10 15 1 15 2 15 3 15 1 15 2 15 3 15 14 15	3 4 5 6 6 7 7 8 8 9 9 9 0 0 11 1 2 2 3 3 4 4 5 5
2nd half Licence no. 862 844 806 811 822 877 833 832	3 10 Period 3 4 15 25 Extra periods FRANCE, L. ITALY, M. SPAIN, N. KENYA, O. ARGENTINA, P. POLAND, Q. CANADA, R. (CAP) PERU, S.	No. 3 4 5 6 7 8 9 11	Player in X X X X X X X	1 P2 P1 P2 P2 P2 P2 P2 P2	2 P3 P P2	3 P P2	4 P2		10 10 4 11 11 10 15	22 25 26 29 30 31 32 33 34 35	22 23 24 25 26 27 28 29 30 21 32 33 34 35	6 6 11 7 9	10 7 7 7 7 4	62 64 66 66 81 10 70 71 72 73 74 75 76	82 63 64 85 66 81 68 69 70 71 72 75	 9 11 8 4 6 6 	4 7 7 7 9 10 4 7 7	102 183 14 108 108 108 108 110 112 112 112 112 113 112 112 113 112 112	102 103 104 105 106 107 108 109 110 111 111 12 108 104 109	9 3 3 14 3 6 3 9 9	14 14 4 4 4 14 14 14 14 14 15 15 15 15	12 14 13 14 14 14 15 14 15 14 16 14 7 14 18 14 19 14 10 15 2 15 3 15 15 15 15 15	3 44 55 66 77 78 99 10 11 12 33 44 55 66
2nd half Licence no. 862 844 806 811 822 877 833 832	3 10 Period 3 4 15 25 Extra periods FRANCE, L. ITALY, M. SPAIN, N. KENYA, O. ARGENTINA, P. POLAND, Q. CANADA, R. (CAP) PERU, S.	No. 3 4 5 6 7 8 9 11	Player in X X X X X X X	1 P2 P1 P2 P2 P2 P2 P2 P2	2 P3 P P2	3 P P2	4 P2		10 10 4 11 11 10 15	22 25 26 29 30 31 32 33 34 36 36 36 36	22 23 24 25 26 27 28 29 30 32 33 34 35 37	6 6 11 7 9	10 7 7 7 7 7 4 5	62 64 66 87 66 87 70 71 72 73 74 75 76	82 63 64 85 66 87 68 69 70 71 72 2 75 76	 9 11 8 4 6 6 	4 7 7 7 9 10 4 7 7 7 7	102 183 14 165 108 108 110 110 110 1112 113 14 165 161 117	102 103 104 105 106 107 108 109 110 111 111 112 108 109 110 111 111 112 108 104 110 111	9 3 3 14 3 6 3 9 9 9 11	144 144 44 44 44 14 14 14 14 14 15 15 15 15 15 15 15 15 15 15 15 15 15	12 14. 3 14. 4 14. 45 14. 46 14. 47 14. 48 14. 49 14. 49 14. 50 15. 31 15. 32 15. 33 15. 40 15. 50 15. 51 15.	3 44 55 66 77 88 99 60 11 52 33 44 55 66 77
2nd half Licence no. 862 844 806 811 822 877 833 832	3 10 Period 3 4 15 25 Extra periods FRANCE, L. ITALY, M. SPAIN, N. KENYA, O. ARGENTINA, P. POLAND, Q. CANADA, R. (CAP) PERU, S. MALAYSIA, T.	No. 3 4 5 6 7 8 9 11	Player in X X X X X X X	1 P2 P1 P2 P2 P2 P2 P2 P2	2 P3 P P2	3 P P2	4 P2		10 10 4 11 11 10 15 (1) 4	22 25 26 29 20 31 22 33 34 36 38	22 23 24 25 26 27 28 29 30 21 29 30 21 32 33 34 35 36 37 38	6 6 11 7 9	10 7 7 7 7 7 4 5	62 64 65 66 87 70 71 72 73 74 75 76 78	82 63 64 85 66 87 68 69 70 71 72 2 75 76	 9 11 8 4 6 6 	4 7 7 7 9 10 4 7 7 7	102 183 144 165 108 108 108 108 108 110 112 112 112 112 113 117 118	102 103 104 105 106 107 108 109 110 111 111 122 108 104 106 106 107 108	9 3 3 14 3 6 3 9 9 9 11 11		12 144 14 144 15 144 14 14 15 144 16 144 16 144 17 144 18 144 19 14 10 155 1 155 3 155 3 155 4 155 15 15 15 15 15 15 15 15 15 15	3 44 45 66 77 88 99 00 11 12 33 44 55 66 77 88
2nd half Licence no. 862 844 806 811 822 877 833 832	3 10 Period 3 4 15 25 Extra periods FRANCE, L. ITALY, M. SPAIN, N. KENYA, O. ARGENTINA, P. POLAND, Q. CANADA, R. (CAP) PERU, S. MALAYSIA, T. Coach: HOLLAND, U.	No. 3 4 5 6 7 8 9 11	Player in X X X X X X X	1 P2 P1 P2 P2 P2 P2 P2 P2	2 P3 P P2	3 P P2	4 P2		10 10 4 11 11 10 15 (1) 4	22 25 26 29 20 31 22 33 34 36 38	22 23 24 25 26 27 28 29 30 32 33 34 35 37 38	6 6 11 7 9	10 7 7 7 7 7 4 5	62 64 66 87 66 87 66 87 70 71 72 73 75 76 78 79	82 63 64 85 66 81 68 69 70 71 72 2 75 76 78 79	 9 11 8 4 6 6 11 	4 7 7 7 9 10 4 7 7 7 7 6	102 183 44 55 56 108 108 110 110 110 112 133 44 56 117 118 199	102 103 104 105 106 107 108 109 110 111 111 111 111 111 111 111 111	 (9) 3 3 14 (3) 6 3 9 9 9 11 11 	14 14 14 14 14 14 14 15 15 15 15 15 15 15 15 15 15 15 15 15	12 14. 3 14. 4 14. 45 14. 46 14. 47 14. 48 14. 49 14. 49 14. 50 15. 31 15. 32 15. 33 15. 40 15. 50 15. 51 15.	3 4 55 66 77 78 99 00 11 12 33 44 55 66 67 78 77 78 79 70 70 71 72 73 74 75 76 77 78 79
2nd half Licence no. 862 844 806 811 822 833 833 832 839	3 10 Period 3 4 15 25 Extra periods Players FRANCE, L. ITALY, M. SPAIN, N. KENYA, O. ARGENTINA, P. POLAND, Q. CANADA, R. (CAP) PERU, S. MALAYSIA, T. Coach: HOLLAND, U. Assistant Coach: GREECE, V. GREECE, V.	No. 3 4 5 6 7 8 9 11	Player in X X X X X X X	1 P2 P1 P2 P2 P2 P2 P2 P2	2 P3 P P2	3 P P2	4 P2		10 10 4 11 11 10 15 (1) 4 11 11	22 25 26 29 30 31 32 33 34 36 36 38 38 38 40	22 23 24 25 26 27 28 29 30 31 32 33 34 35 36 37 38 89 4	6 (6) 11 (7) 9 9 (3) 8	10 7 7 7 7 7 7 7 7 7 7 7 7 7 7 7 7 7 7 7	62 25 64 26 66 27 70 71 77 73 74 75 78 79 20 0	82 63 64 85 66 87 68 69 70 71 72 = 75 76 77 78 79 80	 (9) 11 (8) 4 6 6 (1) (3) 	4 7 7 7 9 10 4 7 7 7 7 6	102 183 44 55 56 108 108 110 110 110 112 133 44 56 117 118 199	102 103 104 105 16 19 108 109 110 111 12 18 14 16 16 16 16 16 19 19	 (9) 3 3 14 (3) 6 3 9 9 9 11 11 	14 14 14 14 14 14 14 15 15 15 15 15 15 15 15 15 15 15 15 15	12 144 3 144 14 144 15 144 14 14 15 144 16 14 16 14 17 144 18 144 19 14 19 14 10 155 11 155 12 155 13 155 14 155 15 155 15 155 15 155 15 155 15 155 15 155 15 155 15 155 15 155 15 155 15 155	3 4 55 66 77 78 99 00 11 12 33 44 55 66 67 78 77 78 79 70 70 71 72 73 74 75 76 77 78 79
2nd half Licence no. 362 364 366 377 333 332 332 339 Scorer	3 10 Period 3 4 15 25 Extra periods Players FRANCE, L. ITALY, M. SPAIN, N. KENYA, O. ARGENTINA, P. POLAND, Q. CANADA, R. (CAP) PERU, S. MALAYSIA, T. MALAYSIA, T. Coach: HOLLAND, U. Assistant Coach: GREECE, V. C. M. NORTH	No. 3 4 5 6 7 8 9 11	Player in X X X X X X X	1 P2 P1 P2 P2 P2 P2 P2 P2	2 P3 P P2	3 P P2	4 P2		10 10 4 11 11 10 15 (1) 4	22 25 26 29 30 31 32 33 34 36 36 38 38 38 40	22 23 24 25 26 27 28 29 30 32 33 34 35 37 38 37 38 8 9 9 9 9 9 9 9 9 9 9 9 9 9	6 6 11 9 9 9 9 9 9 9 9 9 9 9 9 9 9 9 9 9	10 7 7 7 7 7 4 5 6	62 83 64 86 66 81 64 85 66 81 70 71 72 73 74 75 78 79 81 (1)	82 63 64 85 66 81 68 69 70 71 72 R 75 76 71 78 79 80 1		4 7 7 7 9 10 4 7 7 7 7 6	102 183 44 55 56 108 108 110 110 110 112 133 44 56 117 118 199	102 103 104 105 16 19 108 109 110 111 12 18 14 16 16 16 16 16 19 19	9 3 3 3 14 3 6 3 9 9 9 11 11 11 8	14 14 14 14 14 14 14 14 15 15 15 15 15 15 15 15 15 15 15 15 15	14 14 14 14 14 14 14 15 14 14 14 14 14 14 14 14 14 14 14 14 14 14 15 1 15 1 15 1 15	3 4 55 66 77 78 99 00 11 12 33 44 55 66 67 78 77 78 79 70 70 71 72 73 74 75 76 77 78 79
2nd half Licence no. 862 844 806 811 822 833 832 832 839 832 839	3 10 Period 3 4 15 25 Extra periods Players FRANCE, L. ITALY, M. SPAIN, N. KENYA, O. ARGENTINA, P. POLAND, Q. CANADA, R. (CAP) PERU, S. MALAYSIA, T. MALAYSIA, T. Coach: HOLLAND, U. Assistant Coach: GREECE, V. : M. NORTH ant scorer: S. EAST	No. 3 4 5 6 7 8 9 11	Player in X X X X X X X	1 P2 P1 P2 P2 P2 P2 P2 P2	2 P3 P P2	3 P P2	4 P2		10 10 4 11 11 10 15 (1) 4 11 11	22 25 26 29 30 31 32 33 34 36 36 38 38 38 40	22 23 24 25 26 27 28 29 30 32 33 34 35 37 38 89 P	6 6 11 9 9 9 9 9 9 9 9 9 9 9 9 9 9 9 9 9	10 7 7 7 7 4 5 6 6 9 0d	62 2 64 2 66 2 2 70 71 72 73 74 75 76 78 79 2 1 2	82 63 64 85 66 87 68 69 70 71 72 = 75 76 78 79 80		4 7 7 7 7 9 10 4 7 7 7 7 7 6 17	102 183 44 55 56 108 108 110 110 110 112 133 44 56 117 118 199	102 103 104 105 16 19 108 109 110 111 12 18 14 16 16 16 16 16 19 19	9 3 3 14 3 6 3 9 9 9 11 11 11 8 8 8	14 4 4 4 4 4 4 4 4 4 4 4 4 4 4 4 4 4 4	14 3 14 4 14 4 4 4 5 4 5 4 7 4 7 4 7 4 7 4 7 4 7 4 5 3 5 4 5 6 7 7 7 7 8 7	3 4 55 66 77 78 99 00 11 12 33 44 55 66 67 78 77 78 79 70 70 71 72 73 74 75 76 77 78 79
2nd half Licence no. 862 844 806 811 822 833 832 832 839 832 839	3 10 Period 3 4 15 25 Extra periods Players FRANCE, L. ITALY, M. SPAIN, N. KENYA, O. ARGENTINA, P. POLAND, Q. CANADA, R. (CAP) PERU, S. MALAYSIA, T. Coach: HOLLAND, U. Assistant Coach: GREECE, V. M. NORTH ant scorer: S. EAST	No. 3 4 5 6 7 8 9 11	Player in X X X X X X X	1 P2 P1 P2 P2 P2 P2 P2 P2	2 P3 P P2	3 P P2	4 P2		10 10 4 11 11 10 15 (1) 4 11 11	22 25 26 29 30 31 32 33 34 36 36 38 38 38 40	22 23 24 25 26 27 28 29 30 32 33 34 35 37 38 89 P	6 11 7 9 9 9 9 9 9 9 9 9 9 9 9 9	10 7 7 7 7 4 5 6 9 od od	62 x 64 x 66 x = 70 71 x 73 x 75 x = 78 79 x (1 2 3)	82 63 64 85 66 87 68 69 70 71 72 = 75 76 78 79 80		4 7 7 7 9 10 4 7 7 7 7 7 7 7 7 10 10 10 10 10 10 10 10 10 10 10 10 10	102 183 44 55 56 108 108 110 110 110 112 133 44 56 117 118 199	102 103 104 105 16 19 108 109 110 111 12 18 14 16 16 16 16 16 19 19	9 3 3 14 3 6 3 9 9 9 11 11 11 8 8 8 8	14444444444444444444444444444444444444	2 14 3 14 4 14 5 14 5 14 6 14 7 14 8 14 9 14 0 15 1 15 2 155 8 15 1 15 1 15 2 15 8 15 1 15 115 115 115 115 115 115 115 115 115	3 4 55 66 77 78 99 00 11 12 33 44 55 66 67 78 77 78 79 70 70 71 72 73 74 75 76 77 78 79
2nd half Licence no. 962 944 906 977 933 932 933 939 Scorer Assista Timer:	3 10 Period 3 4 15 25 Extra periods Players FRANCE, L. ITALY, M. SPAIN, N. KENYA, O. ARGENTINA, P. POLAND, Q. CANADA, R. (CAP) PERU, S. MALAYSIA, T.	No. 3 4 5 6 7 8 9 11	Player in X X X X X X X	1 P2 P1 P2 P2 P2 P2 P2 P2	2 P3 P P2	3 P P2	4 P2		10 10 4 11 11 10 15 (1) 4 11 11	22 25 26 29 30 31 32 33 34 36 36 38 38 38 40	22 23 24 25 26 27 28 29 30 27 30 31 32 33 34 35 35 37 38 89 P P	6 11 7 9 9 9 9 9 9 9 9 9 9 9 9 9	10 7 7 7 7 7 7 7 7 7 7 7 7 7 7 7 7 7 7 7	62 x 64 x 66 x = 77 71 x 73 x 75 x = 78 79 x 100 3 4	82 3 64 85 66 81 68 69 70 71 72 75 76 78 79 80 1 4 1 1 1 1 1 1 1 1 1 1 1 1 1 1 1 1 1		4 7 7 7 9 10 4 7 7 7 7 7 7 7 7 10 6 10 17 18	102 183 44 55 56 108 108 110 110 110 112 133 44 56 117 118 199	102 103 104 105 16 19 108 109 110 111 12 18 14 16 16 16 16 16 19 19	 (9) 3 3 14 (3) 6 3 9 9 9 11 11 8 8 8 8 8 	14 4 4 4 4 4 4 4 4 4 4 4 4 4 4 4 4 1	2 14, 3 14, 4 14, 5 14, 6 14, 7 14, 8 14, 9 15, 9 14, 9 14, 9 14, 9 14, 9 15, 9 15,1	3 4 55 66 77 78 99 00 11 12 33 44 55 66 67 78 77 78 79 70 70 71 72 73 74 75 76 77 78 79
2nd half Licence no. 362 344 306 311 322 333 332 339 Scorer Assista Timer: 24"ope	3 10 Period 3 4 15 25 Extra periods Players FRANCE, L. ITALY, M. SPAIN, N. KENYA, O. ARGENTINA, P. POLAND, Q. CANADA, R. (CAP) PERU, S. MALAYSIA, T. Coach: HOLLAND, U. Assistant Coach: GREECE, V. M. NORTH ant scorer: S. EAST B. SOUTH J. WEST	No. 3 4 5 6 7 8 9 11	Player in X X X X X X X	1 P2 P1 P2 P2 P2 P2 P2 P2	2 P3 P P2	3 P P2	4 P2		10 10 4 11 11 10 15 (1) 4 11 11 5 5 co	22 25 26 29 20 31 22 30 31 22 33 34 25 36 37 38 38 28 40 res	22 23 24 25 26 27 28 29 30 32 32 33 34 35 37 38 37 38 89 P P P P P P P P P	6 11 9 9 9 9 9 9 9 9 9 9 9 9 9	10 7 7 7 7 7 7 7 7 7 7 7 7 7 7 7 7 7 7 7		82 63 64 85 66 87 71 72 75 76 78 79 80		4 7 7 9 10 4 7 7 7 7 7 7 7 7 7 7 7 7 7 7 7 7 7 7	102 183 44 55 56 108 108 110 110 110 112 133 44 56 117 118 199	102 103 104 105 106 109 110 111 111 122 108 104 109 110 111 111 120	 (9) 3 3 14 (3) 6 3 9 9 11 11<td>144 44 44 44 44 44 44 44 44 44 44 44 44</td><td>2 14, 3 14, 4 14, 5 14, 6 14, 7 14, 8 14, 9 14, 15, 2 15, 3 15, 15, 15, 15, 15, 15, 15, 15, 15, 15,</td><td>3 4 55 66 77 78 99 00 11 12 33 44 55 66 67 78 77 78 79 70 70 71 72 73 74 75 76 77 78 79</td>	144 44 44 44 44 44 44 44 44 44 44 44 44	2 14, 3 14, 4 14, 5 14, 6 14, 7 14, 8 14, 9 14, 15, 2 15, 3 15, 15, 15, 15, 15, 15, 15, 15, 15, 15,	3 4 55 66 77 78 99 00 11 12 33 44 55 66 67 78 77 78 79 70 70 71 72 73 74 75 76 77 78 79
2nd half Licence no. 362 344 306 311 322 337 333 332 339 Scorer Assista Timer:	3 10 Period 3 4 15 25 Extra periods Players FRANCE, L. ITALY, M. SPAIN, N. KENYA, O. ARGENTINA, P. POLAND, Q. CANADA, R. (CAP) PERU, S. MALAYSIA, T. Coach: HOLLAND, U. Assistant Coach: GREECE, V. S. EAST B. SOUTH J. WEST e:	No. 3 4 5 6 7 7 8 9 11 14	Player in X X X X X X X X X X X X X X X X X X	1 P2 P1 P2 P2 P2 P2 P2 P2	2 P3 P P2	3 P P2	4 P2		10 10 4 11 11 10 15 (1) 4 11 11	22 25 26 29 20 31 22 30 31 22 33 34 25 36 37 38 38 28 40 res	22 23 24 25 26 27 28 29 30 32 32 33 34 35 37 38 37 38 89 P P P P P P P P P	6 11 9 9 9 9 9 9 9 9 9 9 9 9 9	10 7 7 7 7 7 7 7 7 7 7 7 7 7 7 7 7 7 7 7		82 3 64 85 66 81 68 69 70 71 72 75 76 78 79 80 1 4 1 1 1 1 1 1 1 1 1 1 1 1 1 1 1 1 1		4 7 7 7 9 10 4 7 7 7 7 7 7 7 17 18 17 122	102 183 44 55 56 108 108 110 110 110 112 133 44 56 117 118 199	102 103 104 105 106 109 110 111 111 122 108 104 109 110 111 111 120	 (9) 3 3 14 (3) 6 3 9 9 11 11 8 8 8 8 8 8 8 	14444444444444444444444444444444444444	2 14, 3 14, 4 14, 5 14, 6 14, 7 14, 8 14, 9 14, 15, 2 15, 3 15, 15, 15, 15, 15, 15, 15, 15, 15, 15,	3 4 55 66 77 78 99 00 11 12 33 44 55 66 67 78 77 78 79 70 70 71 72 73 74 75 76 77 78 79
2nd half Licence no. 362 344 306 311 322 333 332 339 Scorer Assista Timer: 24"ope	3 10 Period 3 4 15 25 Extra periods Players FRANCE, L. ITALY, M. ITALY, M. SPAIN, N. KENYA, O. ARGENTINA, P. POLAND, Q. CANADA, R. (CAP) PERU, S. MALAYSIA, T. Coach: HOLLAND, U. Assistant Coach: GREECE, V. :: M. NORTH ant scorer: S. EAST B. SOUTH J. WEST e:	No. 3 4 5 6 7 8 9 11	Player in X X X X X X X X X X X X X X X X X X	1 P2 P1 P2 P2 P2 P2 P2 P2	2 P3 P P2	3 P P2	4 P2		10 10 4 11 11 10 15 (1) 4 11 11 5 5 co	22 25 26 29 20 31 22 30 31 22 33 34 25 36 37 38 38 28 40 res	22 23 24 25 26 27 28 29 30 32 32 33 34 35 37 38 37 38 89 P P P P P P P P P	6 11 9 9 9 9 9 9 9 9 9 9 9 9 9	10 7 7 7 7 7 7 7 7 7 7 7 7 7 7 7 7 7 7 7		82 63 64 85 66 87 75 75 76 77 78 79 80		4 7 7 9 10 4 7 7 7 7 7 7 7 7 7 7 7 7 7 7 7 7 7 7	102 103 108 108 108 108 108 108 108 108 108 108	102 103 104 105 166 197 108 109 110 111 172 188 194 166 167 198 199 120	9 3 3 1 4 3 6 3 9 9 9 9 1 11 11 8 8 8 8 8 8 8 8 8 8 8 8	144 44 44 44 44 44 44 44 44 44 44 44 44	2 14, 3 14, 4 14, 5 14, 6 14, 7 14, 8 14, 9 14, 15, 2 15, 3 15, 15, 15, 15, 15, 15, 15, 15, 15, 15,	3 4 55 66 77 78 99 00 11 12 33 44 55 66 67 78 77 78 79 70 70 71 72 73 74 75 76 77 78 79

For FIBA Europe

Example Scoresheet 2D BE Traditional Scoresheet

BASKE				STATISTICIANS		
2				pire 1 AFRICA. X.		
			FIRST HALF SCO			OVERFINE SCOR
eam A:	COMMISSIONE	RS	B M A	м АмВ X 35 X-36	- X-	M - X -
lour:	WHITE		32	1371		
m Fouls	Period 1 56	246	643	233		
	Period 3 24	7 4 2 3 6 10	66 47	840		1
e-outs			4129	643		
	1&2 👔 3&4	IO Extra	6 710	5643		
Licence No	Players	No Fouls	211	665		
304	CHINA, A. (CAP)		5 · 8/2	744		
319	INDIA, B. INDONESIA, C.	5×22	71012	3-		
306	BRAZIL, D.	7 20	- 11 18 8	353		
309	NIGERIA, E. RUSSIA, F.	8 9 2 5 4 7 3	· // 20	6488	++++	
336	JAPAN, G.	9125473	7 2 4	98.52		
366	MEXICO, H.	11 × 6	- 9-10	84		
381	GERMANY, 1. TURKEY, J.	12 X 6 10	- 921	125210		
547	TURKEY, U.		6231	2358		
	A		(7)22	1054		
142	Coach: AUSTRAUA, K	*Aunaia	6263	11573	++++-	
	(vaps	•	1 1024	1260		
	OTITOTOLIO		4-4	063		
am B:	STATISTICIANS		4- 426	5965	++++-	
ur:	BLUE		11286	1065		
			1127	61167		
n Fouls	Period 1	2 3 6 9	7317	7677		
	Period 3 3'5	8 4 1 7 9 =	1030	76		
			9 38 8	769		
ods	182 384 310	IO Extra	9369	(072) (072)		
,us			0.5	673		
cence No	Players	No Ports		674	++++-	
62	FRANCE, L.	300	╏┠┼┼┼┼┼┼	4-74		
44	ITALY, M.	4 ×3 57				
306	SPAIN, N.	5	┫┠┿┿┿┿┿┿			
	KENYA. O. ARGENTINA, P.	6 83'9		┝╌╞╼╎╾┨╌┞╌╿╼┞╼┠╸		+++-
	POLAND, Q.	8 21				
22		986				
377	CANADA, R. (CAP)	11×9'				
22 377 333 32	PERU, S.			┝┼╌┥╾┥╌┤╼┥╸		
22 377 333 32		198				- la la la
22 377 333 32	PERU, S.	148	Scores Period 1 A	7 B 21 Period	2 A 18	B 15
22 77 33 32 39	PERU, S.	148	Scores Period 1 A Period 3 A	7 8 20 Period		B 15 B 18
22 377 33 32 39	PERU.S. MALAYSIA,T.	Hollad.	Period 3 A	7 8 20 Period		
22 377 233 32 39 39	Conche HOLLAND, U.	148	Period 3 A	7 8 20 Period	A A 22	
22 377 333 332 339 733 777 in in case 0	PERU.S. MALAYSIA.T. Conch: HOLLAND, U. Kostow GREECE, V. M Protest	Molland.	Period 3 A Overtime A • Final Score: Tea Name of winning team: LIC, NO	7 B 20 Period m A 74 To NAME	4 A <u>22</u>	в <u>18</u>
• 1	PERU.S. MALAYSIA.T. Conch: HOLLAND, U. Autom GREECE, V.	Mollad.	Period 3 A / Overtime A - Final Score: Tea Name of winning team: LIC, NO Scorer //33	7 B 20 Period m A 74 To	4 A <u>22</u>	B <u>18</u> (15:40)

Example Scoresheet 2D BE Running Scoresheet

-

BASKETBALL ENGLAND OFFICIAL SCORESHEET - RUNNING SCORE VERSION

JANEL
BASKETBALL
PE INSPIRE

Competition OFFICIALS' CUP 2016 Time 14:15 Date 10.09.2016 Match No 02 COMMISSIONERS V STATISTICIANS

Venue EIS, SHEFFIELD Referee EUROPE, W. Umpire 1 AFRICA X. Umpire 2 ASIA, Y.

leam A	COMMISSION	VERS	shire .			RU	NNINC	3 SC	ORE		
Feam Fouls	Period 1			4	в	A	В	Α	В	A	B
	Period 3			1 1		60	• 8	81	81	121	121
me-outs			7	22	13	6 .	42	82	82	122	122
eriods 1	1&2 8 3&4	=910 Extra		3 3		43	18 6	83	83	123	123
				4	16	44	44	84	84	124	124
leases bla	Disusan	No Pare Fouls	9	5 5		7 15	\$ 6	85	85	125	125
Licence No	Players	1 2 3 4	5	6 9	16	46	46	86	86	126	126
304	CHINA, A. (CA.	P) 48P	- 11	7 7		5 0	47	87	87	127	127
319	INDIA, B.	5×RP	-	8 8	4	6 -	112	88	88	128	128
306	INDONESIA, C.	6×	- 12	9 9		6 .	. 3	89	89	129	129
323	BRAZIL, D.	728	- 7	10	,	50	s 3	90	90	130	130
309	NIGERIA, E.	8		11 1	19	51	51	91	91	131	131
336	RUSSIA, F.	9 XP BBP	- 10	12 1	8	12 (2)	82 8	92	92	132	132
374	JAPAN, G.	10×		13 18	8	53	53	93	93	133	133
366	MEXICO, H.	11×P	- 5	14 14		105	54 8	94	94	134	134
381	GERMANY, 1.	128		15 15		55	55	95	95	135	135
344	TURKEY, J.	158BPB-		16 16	(9)	56	59	96	96	136	136
			5	17 17		(I) ×	57	97	97	137	137
-				18 18		58	\$3	98	98	138	138
942	Coach: AUSTRALIA	. K. KAustralio	F 4	19 19		59	59	99	99	139	139
	Assistant	KAUGMULO		20 20	11	12 0	\$ 11	100	100	140	140
eam B:	OTATOTAL	10		21 🖉		61	61	101	101	141	141
	STATISTICIA	NS.		22 22		62	\$9	102	102	142	142
am Fouls	Period 1			2 33	16	7 0	63	103	103	143	143
			10	24		64	64	104	104	144	144
	Period 3			25 25		10 00	×(9)	105	105	145	145
me-outs			4	26 70	16	66	66	106	106	146	146
riods 1	82 384	31010 Extra	i ii	27		7 1	11	107	107	147	147
			11	. 28	111	7 .	68	108	108	148	148
	Discourse	Fouls		29 29		7 •	69	109	109	149	149
Licence No	Players	No 1 2 3 4	5 10	38 30		70	18	110	110	150	150
862	FRANCE, L.	38/2		31 31	10	71	71	111	111	151	151
844	ITALY. M.	4×P,PP-	- 15	32 32		IDX	14	112	112	152	152
806	SPAIN, N.	5	-	33 38	19	73	- 6	113	113	153	153
811	KENYA, O.	6×B2P-	-	34 34		40	06	114	114	154	154
822	ARGENTINA, P			(30) 35		75	75	115	115	155	155
877	POLAND, Q.	8xp	-	36 36	202	76	16	116	116		156
833	CANADA. R. (C	CAP) 98B	- 4	37 37		177	7	117	117	157	157
832	PERU, S.	11 × P2	-	38 38		78	78	118	118	158	158
839	MALAYSIA, T.	148	- //	38 38	(3)	1 e	79	119	119	159	159
				40 💨	8	80	80	120	120	160	160
			Scores Per	iod 1	A 17	В	21	Period 2			15
			Per	iod 3	A 17	7 В	20	Period 4	A_2	2 B	18
933	Coach: HOLLAND,	U. 114 11- 1+	Extra Pe	riods /	A	- В		1.1		2.2	
977	Count GREECE	V. UMolland -	Final Score:	Team /	4	74	1	Team E		74	1
ntain in ca	se of Protest				3.0					1-	
			Name of win	-					-		:40)
	LIC. NO NAME	SIGNATURE		LIC.			NAME			SIGNATUR	2
	007 EUROPE, W.		Scorer	113		-	H.M		M	LIST	
											Ga
	033 AFRICA, X.	XAG21CA-	Timekeeper	114		WEST	H.D	•	000	on	_

Example Scoresheet 2D FIBA Digital Scoresheet

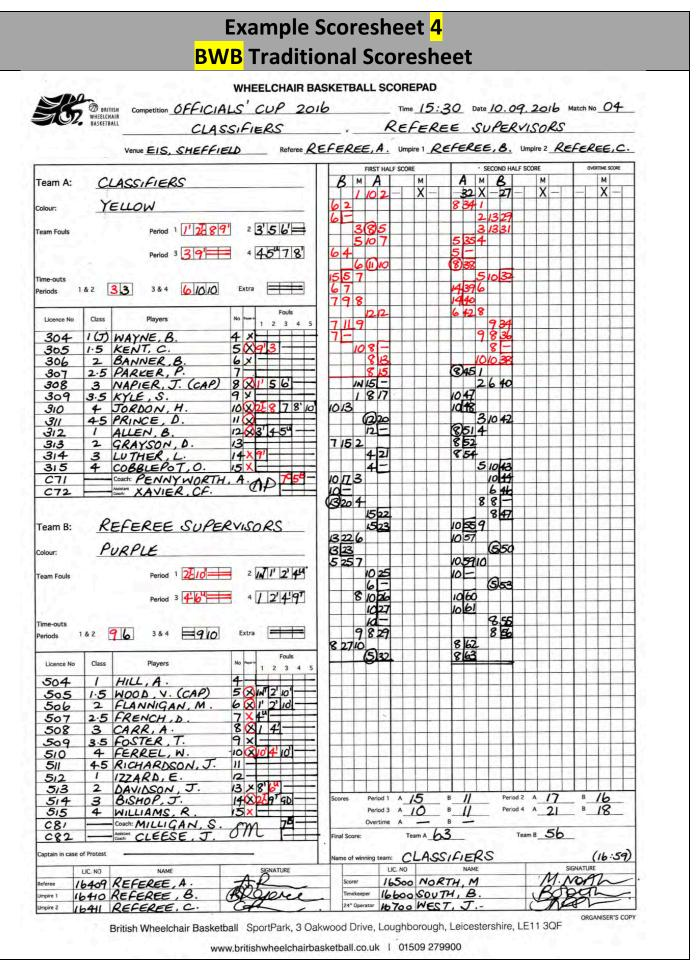
OFFICIAL SCORESHEET

FIBA

	tition OFFICIALS' CUP 2016		09/10/20	116	_ Tin	ie	the second second second		_		Refe			OPE,		_			
	no. 02 Place EIS, SHE	FIELD			_Un	npire(1) AFRIC	A, X.			1.1	_ Un	npir	e(2)	ASIA, Y	1.			
	A: COMMISSIONERS	_								÷		R	JNI	NINC	S SC	OF	RE		12
Time-ou		S	_		5				1	B	T	Δ	T	B	A	Ť	B	A	B
1st half	8 Period 1	XXX	4 P	eriod 2	X	X	3 4	II-'	1	1	-	6 4		-	8	1	81		121
2nd half	9 10 Period 3	XXX	4 P	eriod 4			XX	7	1		-	6 4	-		82	-	82		122
	Extra periods	www.			-	<u> </u>		II	3	3	1	4	-	-	83	-	83		123
	Extra periods			1					4	1	6	4	-	-	84	-	84	124	
Licence		No.	Player			Fouls		9		5	-	7)		/	85	-	85	125	
NO.	Players	4	in	1	2	3	4 5		6	-	6	4	-		88	-	86	126	
304 319	CHINA, A. (CAP) INDIA, B.	4	×	P P2	P	1		11	1	7		5 4	47		87	7	87	127	127
306	INDONESIA, C.	6	x	P2	P				в	8	-	6 4	1	(14)	88	-	88	128	
323	BRAZIL, D.	7	$\hat{\otimes}$	P				12	8	9		6 4	-	-	89	-	89	129	
309	NIGERIA, E.	8	V	F2				7		10		5			90	-	90	130	
336	RUSSIA, F.	9	\otimes	P	P ₂	P ₃	P	II÷	11	X	จ	5	-	_	91	+	91	131	131
374	JAPAN, G.	10	×	-	12	13	-	10	X			12)6	1.1	-	92	-	92		132
366	MEXICO, H.	11	X	P				11	13		8	5	- A	-	93		93	133	
381	GERMANY, I.	12	\otimes	-	-			5	14	14	-	10 5	-		94	-	94	134	
344	TURKEY, J.	15	\bigotimes	P2	P	P2		II-	<u> </u>	15		5	-	-	98	-	95	-	135
1.21				19			121 26.0		16	16	จ			-	96		96	136	
	11 Const. etc. million							6	Ø			11 2			97	-	97	130	
	Coach: AUSTRALIA, K.		-		1	-	_		18	18	-			3	98	-	98	138	
-	Assistant Coach:					-			19	19		-	3 59	-	99	-	99		139
Team	B: STATISTICIANS										11	12 6			10	-	100	-	140
							_											140	1401
		s									_							1.41	141
Time-ou	ts Team foul	1		oried 7			-		21	\bigcirc	9	6	6		10	1 1	101		
		s X 2 3	- 4 P	eriod 2	X	\times	₹		21 22	22	9	6 6	1 61 2 8	9	10 10)1 1)2 1	101 102	142	142
Time-ou	ts Team foul	1		eriod 2 eriod 4				10	21 22	22 23	9	6 62 7 8	61 2 82 63	9	10 10 10	01 1 02 1 03 1	101 102 103	142 143	142 143
Time-ou 1st half	ts Team foul: Period 1 3 10 Period 3	1					X+ X+	10	21 22	22 23 24	9 6 (6 6 7 £	1 61 2 82 3 63 4 64	9	10 10 10 10	01 1 02 1 03 1 04 1	101 102 103 104	142 143 144	142 143 144
Time-ou 1st half	ts Team foul: Period 1	1					X+ X+	10 10	21 22 3 25	22 23 24 25	9	6 6 7 6 6 10	1 61 2 82 3 63 4 64 85	9	10 10 10 10 10	01 1 02 1 03 1 04 1 05 1	101 102 103 104 105	142 143 144 145	142 143 144 145
Time-ou 1st half 2nd half Licence	ts Team foul: Period 1 3 10 Period 3 Extra periods	1	Player	eriod 4	X	Fouls		10 10 4	21 22 3 25 25 26	22 23 24 25 26	9 6 (6	6 6 7 8 6 10 8 6	1 61 2 82 3 63 4 64 6 85 6 66	9	10 10 10 10 10 10	01 1 02 1 03 1 04 1 05 1 06 1	101 102 103 104 105 106	142 143 144 145 146	142 143 144 145 146
Time-ou 1st half 2nd half Licence no.	ts Team foul: Period 1 3 10 Period 3 Extra periods Players	2 3 X X No.	Player	eriod 4	2	Fouls 3	4 5	10 10 4 11	21 22 3 25 25 26	22 23 24 25 26 27	9 6 (6)	6 6 7 8 6 10 8 6 7 8	1 61 2 82 3 63 4 64 6 85 6 66 8	9	10 10 10 10 10 10 10 10	01 1 02 1 03 1 04 1 05 1 06 1 07 1	101 102 103 104 105 106 107	142 143 144 145 146 147	142 143 144 145 146 147
Time-ou 1st half 2nd half Licence no. 862	ts Team foul: Period 1 3 10 Extra period 3 Extra periods Players FRANCE, L.	No.	Player in	eriod 4	2	3		10 10 4 11	21 22 3 25 25 26 3	22 23 24 25 26 27 28	9 6 (6 11	6 6 7 8 6 10 8 6 7 8 7	1 61 2 82 3 63 4 64 5 85 5 66 8 7 8 7 8 8 8 8 8 8 8 8 8 8 8 8 8 8 8 8	9	10 10 10 10 10 10 10 10 10	01 1 02 1 03 1 04 1 05 1 06 1 06 1 07 1 08 1	101 102 103 104 105 106 107 108	142 143 144 145 146 147 148	142 143 144 145 146 147 148
Time-ou 1st half 2nd half Licence no. 862 844	ts Team foul: Period 1 3 10 Extra periods Players FRANCE, L. ITALY, M.	No. 3 4	Player	eriod 4	2			10 10 4 11 11	21 22 25 25 26 9 29	22 23 24 25 26 27 28 29	9 6 (6 11	6 6 7 8 6 10 8 6 6 7 8 7 7 8 7	1 61 2 82 3 63 4 64 5 85 6 66 8 6 65 6 65 6 65 6 65 6 65	9	10 10 10 10 10 10 10 10 10 10	01 1 02 1 03 1 04 1 05 1 06 1 06 1 07 1 08 1 09 1	101 102 103 104 105 106 107 108 109	142 143 144 145 146 147 148 149	142 143 144 145 146 147 148 149
Time-ou 1st half 2nd half Licence no. 862 844 806	ts Team foul: Period 1 3 10 Extra periods Players FRANCE, L. ITALY, M. SPAIN, N.	No. 3 4 5	Player in X	1 P1 P1	2 P	3		10 10 4 11 11	21 22 25 26 29 30	22 23 24 25 26 27 28 29 30	9 6 (6 11	6 6 7 8 6 10 8 6 7 8 7 7 8 7 7 8 7 7	1 61 2 82 63 63 63 64 64 64 65 80 65 65 65 65 65 65 70 70	9 9 11	10 10 10 10 10 10 10 10 10 10 10 10	01 1 02 1 03 1 04 1 05 1 06 1 06 1 07 1 08 1 09 1 10 1	101 102 103 104 105 106 107 108 109 110	142 143 144 145 146 147 148 149 150	142 143 144 145 146 147 148 149 150
Time-ou 1st half 2nd half Licence no. 862 8844 806 811	ts Team foul: Period 1 3 10 Extra period 3 Extra period 3 FRANCE, L. ITALY, M. SPAIN, N. KENYA, O.	2 3 No. 3 4 5 6	Player in X	1 P2 P1 P2	2 P	3		10 10 4 11 11	21 22 25 26 29 30 31	22 23 24 25 26 27 28 29 30 30 31	9 6 (6 11	6 6 7 8 10 7 8 7 7 8 7 7 7 7 7 7 7 7 7 7 7	1 61 2 82 3 63 4 64 66 66 66 66 69 69 69 7 7 7 7	9 9 11	10 10 10 10 10 10 10 10 10 10 10 11 11	01 1 02 1 03 1 04 1 05 1 06 1 07 1 08 1 09 1 10 1	101 102 103 104 105 106 107 108 109 110 111	142 143 144 145 146 147 148 149 150 151	142 143 144 145 146 147 148 149 150 151
Time-ou 1st half 2nd half Licence no. 862 844 806 811 822	ts Team foul: Period 1 3 10 Extra period 3 Extra periods FRANCE, L. ITALY, M. SPAIN, N. KENYA, O. ARGENTINA, P.	2 3 No. 3 4 5 6 7	Player in X X	1 P2 P1 P2 P2 P2	2 P	3		10 10 4 11 11	21 22 25 26 29 30 31 22	22 23 24 25 26 27 28 29 30 30 30 31 32	9 6 (6) 11 7)	6 6 6 7 8 6 10 8 6 7 8 7 7 7 7 7 7 7 7 7 7 7 7 7 7 7 7	1 61 2 82 3 63 4 64 5 66 85 66 86 65 6 65 1 65 1 71 7 7	9 9 11 8 4	10 10 10 10 10 10 10 10 10 10 10 11 11 1	01 1 02 1 03 1 04 1 05 1 06 1 07 1 08 1 09 1 10 1 11 1 12 1	101 102 103 104 105 106 107 108 109 110 111 112	142 143 144 145 146 147 148 149 150 151	142 143 144 145 146 147 148 149 150 151 152
Time-ou 1st half 2nd half Licence no. 862 844 806 811 822 877	ts Team foul: Period 1 3 10 Extra period 3 Extra period 3 FRANCE, L. ITALY, M. SPAIN, N. KENYA, O. ARGENTINA, P. POLAND, Q.	2 3 No. 3 4 5 6 7 8	Player in X X X	1 P1 P2 P2 P2 P2 P	2 P P	3		10 10 4 11 11	21 22 25 26 29 30 31 22 33	22 23 24 25 26 27 28 29 30 30 31 32 32 33	9 6 (6) 11 7 9	6 6 6 6 6 7 8 4 6 0 1 0 8 4 6 0 1 0 8 4 6 0 1 0 8 4 6 0 1 0 1 0 1 0 1 0 1 0 1 0 1 0 1 0 1 0	1 61 2 82 3 63 4 64 5 86 65 66 8 68 69 70 1 71 7 7 3 1	9 9 11 8 4 6	10 10 10 10 10 10 10 10 10 10 11 11 11	01 1 02 1 03 1 04 1 05 1 06 1 07 1 08 1 09 1 11 1 12 1 13 1	101 102 103 104 105 106 107 108 109 110 111 111 112 113	142 143 144 145 146 147 148 149 150 151 152 153	142 143 144 145 146 147 148 149 150 151 152 153
Time-ou 1st half 2nd half Licence no. 862 844 806 811 822 877 833	ts Team foul: Period 1 3 10 Extra period 3 Extra period 3 FRANCE, L. ITALY, M. SPAIN, N. KENYA, O. ARGENTINA, P. POLAND, Q. CANADA, R. (CAP)	2 3 No. 3 4 5 6 7 8 9	Player in X X X X	1 P2 P1 P2 P2 P2 P2 P2	2 P P	3		10 10 4 11 11 10 15	21 22 25 26 29 30 31 32 33 34	22 23 24 25 26 27 28 29 30 81 32 33 34	9 6 (6) 11 7 9	6 6 6 7 8 6 10 8 6 7 8 7 7 7 7 7 7 7 7 7 7 7 7 7 7 7 7	1 61 2 82 3 63 4 64 5 86 65 66 8 68 69 70 1 71 7 7 3 1	9 9 11 8 4 6	10 10 10 10 10 10 10 10 10 10 10 11 11 1	01 1 02 1 03 1 04 1 05 1 06 1 07 1 08 1 09 1 11 1 12 1 13 1 14 1	101 102 103 104 105 106 107 108 109 110 111 112 113 114	142 143 144 145 146 147 148 149 150 151 152 153 154	142 143 144 145 146 147 148 149 150 151 152 153 154
Time-ou 1st half 2nd half Licence no. 862 844 806 811 822 877 833 832	ts Team foul: Period 1 3 10 Extra period 3 Extra period 3 FRANCE, L. ITALY, M. SPAIN, N. KENYA, O. ARGENTINA, P. POLAND, Q. CANADA, R. (CAP) PERU, S.	2 3 No. 3 4 5 6 7 8	Player in X X X X X X X	1 P1 P2 P2 P2 P2 P	2 P P	3		10 10 4 11 11 10 15	21 22 25 26 30 31 32 33 34 29	22 23 24 25 26 27 28 29 30 81 32 30 81 32 83 34 35	9 6 (6) 11 7 9	6 6 6 6 6 7 8 4 6 0 1 0 8 4 6 0 1 0 8 4 6 0 1 0 8 4 6 0 1 0 1 0 1 0 1 0 1 0 1 0 1 0 1 0 1 0	61 61 2 82 3 63 4 64 6 86 6 66 8 65 6 65 1 71 2 70 3 1 4 7 5 70	9 9 11 11 8 4 6 2 6	10 10 10 10 10 10 10 10 10 10 10 11 11 1	01 1 02 1 03 1 04 1 05 1 06 1 07 1 08 1 09 1 11 1 12 1 13 1	101 102 103 104 105 106 107 108 109 110 111 112 113 114	142 143 144 145 146 147 148 149 150 151 152 153 154	142 143 144 145 146 147 148 149 150 151 152 153
Time-ou 1st half 2nd half Licence no. 362 344 306 311 322 333 333 332	ts Team foul: Period 1 3 10 Extra period 3 Extra period 3 FRANCE, L. ITALY, M. SPAIN, N. KENYA, O. ARGENTINA, P. POLAND, Q. CANADA, R. (CAP)	2 3 Na. 3 4 5 6 7 8 9 11	Player in X X X X	1 P2 P1 P2 P2 P2 P2 P2	2 P P	3		10 10 4 11 11 10 15	21 22 25 26 29 20 31 29 29 20 31 22 33 34 23 34 25	22 23 24 25 26 27 28 29 30 29 30 27 28 29 30 27 28 30 30 32 33 34 35 35	9 6 (6) 11 7 9	6 6 6 67 82 64 10 82 60 7 88 7 0 7 8 7 0 7 7 7 7 7 7 7 7 7 7 7 7 7 7 7 7 7 7	1 61 2 82 3 63 4 64 5 86 6 68 6 68 6 69 1 71 1 71 2 73 3 65 5 75	9 9 11 11 8 4 6 6	10 10 10 10 10 10 10 10 10 10 10 11 11 1	01 1 02 1 03 1 04 1 05 1 06 1 07 1 08 1 09 1 11 1 12 1 13 1 14 1	101 102 103 104 105 106 107 108 109 110 111 112 113 114 115	142 143 144 145 146 147 148 149 150 151 152 153 154	142 143 144 145 146 147 148 149 150 151 152 153 154
Time-ou 1st half 2nd half Licence no. 862 844 806 811 822 877 833 832	ts Team foul: Period 1 3 10 Extra period 3 Extra period 3 FRANCE, L. ITALY, M. SPAIN, N. KENYA, O. ARGENTINA, P. POLAND, Q. CANADA, R. (CAP) PERU, S.	2 3 Na. 3 4 5 6 7 8 9 11	Player in X X X X X X X	1 P2 P1 P2 P2 P2 P2 P2	2 P P	3		10 10 4 11 11 10 15	21 22 25 26 30 31 29 30 31 32 33 34 29	22 23 24 25 26 27 28 29 30 81 32 30 81 32 83 34 35	9 6 (6) 11 7 9	6 6 6 6 6 6 6 6 6 7 8 7 7 7 7 7 7 7 7 7	1 61 2 82 3 62 4 64 5 86 6 66 6 66 6 65 0 70 1 71 2 72 3 6 5 6 6 5 6 5 7 7	9 9 11 11 8 4 6 6	100 100 100 100 100 100 100 110 111 111	01 1 02 1 03 1 04 1 05 1 06 1 07 1 08 1 09 1 11 1 12 1 13 1 14 1 15 1	101 102 103 104 105 106 107 108 109 110 111 112 113 114 115 116	142 143 144 145 146 147 148 149 150 151 152 153 154 155	142 143 144 145 146 147 148 149 150 151 152 153 154 155 156
Time-ou 1st half 2nd half Licence no. 362 344 306 311 322 377 333 332	ts Team foul: Period 1 3 10 Extra periods FRANCE, L. ITALY, M. SPAIN, N. KENYA, O. ARGENTINA, P. POLAND, Q. CANADA, R. (CAP) PERU, S. MALAYSIA, T.	2 3 Na. 3 4 5 6 7 8 9 11	Player in X X X X X X X	1 P2 P1 P2 P2 P2 P2 P2	2 P P	3		10 10 4 11 11 10 15 (1) 4	21 22 25 26 29 29 30 31 29 30 31 32 33 34 36 36 38	22 23 24 25 26 27 28 29 30 81 32 30 81 32 33 34 35 35 36 37 38	9 6 6 11 7 9 9 9	6 6 6 7 8 6 6 6 6 6 7 8 7 7 7 7 7 7 7 7	1 61 2 82 3 63 4 64 5 86 6 66 8 65 6 66 8 65 1 71 3 76 5 76 7 71 3 78	9 9 11 11 8 4 6 6 6	100 100 100 100 100 100 100 100 100 100	01 1 02 1 03 1 04 1 05 1 06 1 07 1 08 1 09 1 10 1 11 1 12 1 13 1 14 1 15 1 16 1 17 1 18 1	101 102 103 104 105 106 107 108 109 110 111 111 112 113 114 115 116 117 118	142 143 144 145 146 147 148 149 150 151 152 153 154 155 156 157 158	142 143 144 145 146 147 148 149 150 151 152 153 154 155 156 157 158
Time-ou 1st half 2nd half Licence no. 862 844 806 811 822 877 833 832	ts Team foul: Period 1 3 10 Extra periods FRANCE, L. ITALY, M. SPAIN, N. KENYA, O. ARGENTINA, P. POLAND, Q. CANADA, R. (CAP) PERU, S. MALAYSIA, T. Coach: HOLLAND, U.	2 3 Na. 3 4 5 6 7 8 9 11	Player in X X X X X X X	1 P2 P1 P2 P2 P2 P2 P2	2 P P	3		10 10 4 11 11 10 15 (1) 4	21 22 25 26 29 29 30 31 29 30 31 32 33 34 36 36 38	22 23 24 25 26 27 28 29 30 31 32 32 33 34 35 35 35	9 6 6 11 7 9 9 9	6 6 6 6 7 8 6 6 6 6 7 8 7 7 7 7 7 7 7 7	1 61 2 82 3 63 4 64 5 86 6 66 6 66 0 70 1 71 2 72 3 3 5 76 6 77 7 78 7 79	9 9 11 8 4 6 2 6	100 100 100 100 100 100 100 100 100 100	01 1 02 1 03 1 04 1 05 1 06 1 07 1 08 1 09 1 10 1 11 1 12 1 13 1 14 1 15 1 16 1 17 1 18 1	101 102 103 104 105 106 107 108 109 110 111 111 112 113 114 115 116 117	142 143 144 145 146 147 148 149 150 151 152 153 154 155 156 157 158	142 143 144 145 146 147 148 149 150 151 152 153 154 155 156 157
Time-ou 1st half 2nd half Licence no. 362 344 306 311 322 377 333 332	ts Team foul: Period 1 3 10 Extra periods FRANCE, L. ITALY, M. SPAIN, N. KENYA, O. ARGENTINA, P. POLAND, Q. CANADA, R. (CAP) PERU, S. MALAYSIA, T.	2 3 Na. 3 4 5 6 7 8 9 11	Player in X X X X X X X	1 P2 P1 P2 P2 P2 P2 P2	2 P P	3		10 10 4 11 11 10 15 (1) 4	21 22 25 26 29 29 30 31 29 30 31 32 33 34 36 36 38	22 23 24 25 26 27 28 29 30 27 28 29 30 27 30 27 30 27 32 33 34 35 5 20 37 38 38 59	9 6 6 11 7 9 9 9	6 6 6 6 7 8 6 6 6 6 7 8 7 7 7 7 7 7 7 7	1 61 2 82 3 63 4 64 5 86 6 66 8 65 6 66 8 65 1 71 3 76 5 76 7 71 3 78	9 9 11 8 4 6 6	100 100 100 100 100 100 100 100 100 100	11 1 12 1 12 1 13 1 14 1 15 1 107 1 108 1 109 1 11 1 12 1 13 1 14 1 15 1 16 1 17 1 18 1 19 1	101 102 103 104 105 106 107 108 109 110 111 111 112 113 114 115 116 117 118	142 143 144 145 146 147 148 149 150 151 152 153 154 155 156 157 158 159 160	142 143 144 145 146 147 148 149 150 151 152 153 154 155 156 157 158
Time-ou 1st half 2nd half Licence no. 362 344 306 311 322 337 333 339	ts Team foul: Period 1 Period 1 Period 3 Period 4 Period 4 P	2 3 Na. 3 4 5 6 7 8 9 11	Player in X X X X X X X	1 P2 P1 P2 P2 P2 P2 P2	2 P P	3		10 10 4 11 11 10 15 (1) 4 11	21 22 25 26 29 20 31 31 33 34 36 36 38 38 38 38 38 30 30 30 30 30 30 30 30 30 30 30 30 30	22 23 24 25 26 27 28 29 30 8 30 8 30 8 30 8 31 32 8 33 34 35 36 37 38 8 9 9	9 6 6 11 7 9 9 9 9 3	6 6 6/7 8/2 6/7 8/2 6/7 8/2 6/7 8/2 6/7 7 8/2 7/7 0/7 7/7 7/7 7/7 7/7 7/7 7/7 7/7 7/7	1 61 2 82 3 63 4 64 5 86 6 66 6 66 0 70 1 71 2 72 3 3 5 76 6 77 7 78 7 79	9 9 11 4 6 6 6	100 100 100 100 100 100 100 100 100 100	11 1 12 1 12 1 13 1 14 1 15 1 107 1 108 1 109 1 11 1 12 1 13 1 14 1 15 1 16 1 17 1 18 1 19 1	101 102 103 104 105 106 107 108 109 110 111 111 112 113 114 115 116 117 118 119	142 143 144 145 146 147 148 149 150 151 152 153 154 155 156 157 158 159 160 21	142 143 144 145 146 147 148 149 150 151 152 153 154 155 156 157 158 159
Time-ou 1st half 2nd half Licence no. 362 344 306 311 322 333 332 339 Scorer	ts Team foul: Period 1 Period 1 Period 3 Period 3 Extra periods Players FRANCE, L. ITALY, M. SPAIN, N. KENYA, O. ARGENTINA, P. POLAND, Q. CANADA, R. (CAP) PERU, S. MALAYSIA, T. Coach: HOLLAND, U. Assistant Coach: GREECE, V. M. NORTH	2 3 Na. 3 4 5 6 7 8 9 11	Player in X X X X X X X	1 P2 P1 P2 P2 P2 P2 P2	2 P P	3		10 10 4 11 11 10 15 (1) 4	21 22 25 26 29 20 31 31 33 34 36 36 38 38 38 38 38 30 30 30 30 30 30 30 30 30 30 30 30 30	22 23 24 25 26 27 28 29 30 81 32 83 34 35 36 37 38 85 (9 9 9 9 9 9 9 9 9 9 9 9 9 9 9 9 9 9	9 6 6 11 7 9 9 9 9 3 8	6 67 82 64 64 64 64 64 64 64 64 64 64 77 87 77 77 77 77 77 77 77 77 77 77 77	1 61 2 82 2 82 3 62 4 64 5 66 6 69 6 69 6 69 6 69 6 69 6 69 6 69 7 7 3 7 5 7 7 7 3 78 3 79 8 79	9 9 11 4 6 6 6	100 100 100 100 100 100 100 100 100 100	11 1 12 1 12 1 13 1 14 1 15 1 107 1 108 1 109 1 11 1 12 1 13 1 14 1 15 1 16 1 17 1 18 1 19 1	101 102 103 104 105 106 107 108 109 110 111 111 111 111 115 116 117 118 119 119 120	142 143 144 145 146 147 148 149 150 151 152 153 154 155 156 157 158 159 160 321	142 143 144 145 146 147 148 149 150 151 152 153 154 155 156 157 158 159
Time-ou 1st half 2nd half Licence no. 862 844 806 811 822 833 832 839 Scorer Assista	ts Team foul: Period 1 Period 1 Period 2 Period 3 Period 4 Period 4 P	2 3 Na. 3 4 5 6 7 8 9 11	Player in X X X X X X X	1 P2 P1 P2 P2 P2 P2 P2	2 P P	3		10 10 4 11 11 10 15 (1) 4 11	21 22 25 26 29 20 31 31 33 34 36 36 38 38 38 38 38 30 30 30 30 30 30 30 30 30 30 30 30 30	22 23 24 25 26 27 28 29 30 81 32 33 34 35 36 37 38 89 9 9 9 9 9 9 9 9 9 9 9 9 9	9 6 6 11 7 9 9 9 9 3 8 8 8	6 6 6 7 7 8 6 6 6 6 6 7 8 7 7 7 7 7 7 7	1 6'' 2 82 3 6'' 4 64'' 5 6'' 6 6'' 6 6'' 6 6'' 6 6'' 6 6'' 6 6'' 6 6'' 1 7'' 3 1 5 6'' 6 7'' 7 7'' 3 7'' 8 7'' 8 7'' 8 7''	9 9 11 8 4 6 6 6 6 7 6	100 100 100 100 100 100 100 100 100 100	11 1 12 1 12 1 13 1 14 1 15 1 107 1 108 1 109 1 11 1 12 1 13 1 14 1 15 1 16 1 17 1 18 1 19 1	101 102 103 104 105 106 107 108 109 110 111 112 113 114 115 116 117 118 119 120 B	142 143 144 145 146 147 148 149 150 151 152 153 154 155 156 157 158 159 160 3 21 3 20	142 143 144 145 146 147 148 149 150 151 152 153 154 155 156 157 158 159
Time-ou 1st half 2nd half Licence no. 862 844 806 811 822 833 832 839 Scorer	ts Team foul: Period 1 Period 1 Period 2 Period 3 Extra periods FRANCE, L. ITALY, M. SPAIN, N. KENYA, O. ARGENTINA, P. POLAND, Q. CANADA, R. (CAP) PERU, S. MALAYSIA, T. Coach: HOLLAND, U. Assistant Coach: GREECE, V. C. M. NORTH ant scorer: B. SOUTH	2 3 Na. 3 4 5 6 7 8 9 11	Player in X X X X X X X	1 P2 P1 P2 P2 P2 P2 P2	2 P P	3		10 10 4 11 11 10 15 (1) 4 11	21 22 25 26 29 20 31 31 33 34 36 36 38 38 38 38 38 30 30 30 30 30 30 30 30 30 30 30 30 30	22 23 24 25 26 27 28 29 30 31 32 33 34 35 35 37 38 36 6 9 9 9 9 9 9 9 9 9 9 9 9 9 9 9 9 9	9 6 6 11 7 9 9 9 3 3 8 8 8 8	6 6 6 6 7 8 9 6 0 1 0 8 4 6 0 1 0 8 4 6 0 1 0 8 4 6 0 1 0 8 4 6 0 1 0 8 4 6 0 1 0 8 4 6 0 1 0 8 4 6 0 1 0 8 4 6 0 1 0 8 4 6 0 1 0 1 0 1 0 1 0 1 0 1 0 1 0 1 0 1 0	1 6'' 2 8'' 3 6'' 4 64'' 5 6'' 6 6'' 6 6'' 6 6'' 6 6'' 6 6'' 6 6'' 7 7'' 3 7'' 3 7'' 3 7'' 3 7'' 3 7'' 3 7'' 3 7'' 3 7'' 3 7'' 3 7'' 3 7'' 3 7'' 3 7'' 3 7'' 1 1''	9 9 11 8 4 6 6 6 6 7 6	100 100 100 100 100 100 100 100 100 100	11 1 12 1 12 1 13 1 14 1 15 1 107 1 108 1 109 1 11 1 12 1 13 1 14 1 15 1 16 1 17 1 18 1 19 1	101 102 103 104 105 106 107 108 109 110 111 112 113 114 115 116 117 118 119 120 B B	142 143 144 145 146 147 148 149 150 151 152 153 154 155 156 157 158 159 160 321 359 160 321 320	142 143 144 145 146 147 148 149 150 151 152 153 154 155 156 157 158 159
Time-ou 1st half 2nd half Licence no. 862 844 806 811 822 833 832 839 Scorer Assista	ts Team foul: Period 1 Period 1 Period 3 Period 3 Extra periods Players FRANCE, L. ITALY, M. SPAIN, N. KENYA, O. ARGENTINA, P. POLAND, Q. CANADA, R. (CAP) PERU, S. MALAYSIA, T. Coach: HOLLAND, U. Assistant Coach: GREECE, V. Coach: S. EAST B. SOUTH	2 3 Na. 3 4 5 6 7 8 9 11	Player in X X X X X X X	1 P2 P1 P2 P2 P2 P2 P2	2 P P	3		10 10 4 11 11 10 15 (1) 4 11	21 22 25 26 29 20 31 31 33 34 36 36 38 38 38 38 38 30 30 30 30 30 30 30 30 30 30 30 30 30	22 23 24 25 26 29 30 27 28 29 30 32 30 31 32 33 34 35 56 6 37 38 89 9 9 9 9 9 9 9 9 9 9 9 9 9 9 9 9 9	9 6 6 11 7 9 9 9 9 3 8 8 8 8 8 8 8 8 8 8 8 8 8 8 8	6 6 6 6 7 8 9 6 0 1 0 8 4 6 0 1 0 8 4 6 0 1 0 8 4 6 0 1 0 8 4 6 0 1 0 8 4 6 0 1 0 8 4 6 0 1 0 8 4 6 0 1 0 8 4 6 0 1 0 8 4 6 0 1 0 1 0 1 0 1 0 1 0 1 0 1 0 1 0 1 0	6' 6'	9 9 11 8 4 6 6 6 6 7 6	100 100 100 100 100 100 100 100 100 100	11 1 12 1 12 1 13 1 14 1 15 1 107 1 108 1 109 1 11 1 12 1 13 1 14 1 15 1 16 1 17 1 18 1 19 1	101 102 103 104 105 106 107 108 109 110 111 112 113 114 115 116 117 118 119 120 B B B B	142 143 144 145 146 147 148 149 150 151 152 153 154 155 156 157 158 159 160 3 21 3 20 3	142 143 144 145 146 147 148 149 150 151 152 153 154 155 156 157 158 159
Time-ou 1st half 2nd half Licence no. 362 344 306 311 322 333 332 339 Scorer Assista Timer: 24" ope	ts Team foul: Period 1 Period 1 Period 3 Period 3 P	2 3 Na. 3 4 5 6 7 8 9 11	Player in X X X X X X X	1 P2 P1 P2 P2 P2 P2 P2	2 P P	3		10 10 4 11 11 10 15 (1) 4 11 Scc	21 22 25 26 29 30 31 29 30 31 22 33 34 33 34 36 36 38 38 38 40 res	22 23 24 25 26 27 27 28 29 30 8 32 30 8 32 33 34 35 36 37 38 8 39 30 8 7 9 9 9 9 9 9 9 9 9 9 9 9 9 9 9 9 9 9	9 6 (6) 11 7) 9 9 9 9 3 8 8 8 8 8 8 8 8 8 8 8 8 8 8 8	6 6 6 6 6 7 8 8 6 6 7 8 8 6 7 8 8 6 7 8 8 6 7 8 8 7 7 10 7 7 10 7 7 7 10 7 7 7 10 7 7 7 10 7 7 7 10 7 7 7 7	6' 6' 7 6'	9 111 8 4 6 2 6 4 6 2 6 4 6 2 6	100 100 100 100 100 100 100 100 100 100	01 1 02 1 03 1 03 1 04 1 05 1 06 1 07 1 08 1 09 1 10 1 11 1 12 1 13 1 14 1 15 1 16 1 17 1 18 1 19 1 20 1	101 102 103 104 105 106 107 108 109 110 111 112 113 114 115 116 117 118 119 120 8 8 8 8 8 8 8 8 8 8 8 8 8 8 8 8 8 8 8	142 143 144 145 146 147 148 149 150 151 152 153 154 155 156 157 158 159 160 3 21 3 20 18 3 21 3 20 18	142 143 144 145 146 147 148 149 150 151 152 153 154 155 156 157 158 159
Time-ou 1st half 2nd half Licence no. 862 844 806 811 822 833 832 839 Scorer Assista Timer: 24" ope Refere	ts Team foul: Period 1 Period 1 Period 3 Players FRANCE, L. ITALY, M. SPAIN, N. KENYA, O. ARGENTINA, P. POLAND, Q. CANADA, R. (CAP) PERU, S. MALAYSIA, T. Coach: HOLLAND, U. Assistant Coach: GREECE, V. C. M. NORTH ant scorer: B. SOUTH Perator: J. WEST e:	2 3 No. 3 4 5 6 7 8 9 111 14	Player in X X X X X X X X X X X X X X X X X X	1 P2 P1 P2 P2 P2 P2 P2	2 P P	3		10 10 4 11 11 10 15 (1) 4 11 Scc	21 22 25 26 29 30 31 29 30 31 22 33 34 33 34 36 36 38 38 38 40 res	22 23 24 25 26 29 30 27 28 29 30 32 30 31 32 33 34 35 56 6 37 38 89 9 9 9 9 9 9 9 9 9 9 9 9 9 9 9 9 9	9 6 (6) 11 7) 9 9 9 9 3 8 8 8 8 8 8 8 8 8 8 8 8 8 8 8	6 6 6 6 6 7 8 8 6 6 7 8 8 6 7 8 8 6 7 8 8 6 7 8 8 7 7 10 7 7 10 7 7 7 10 7 7 7 10 7 7 7 10 7 7 7 10 7 7 7 7	6' 6'	9 111 8 4 6 2 6 4 6 2 6 4 6 2 6	100 100 100 100 100 100 100 100 100 100	01 1 02 1 03 1 03 1 04 1 05 1 06 1 07 1 08 1 09 1 10 1 11 1 12 1 13 1 14 1 15 1 16 1 17 1 18 1 19 1 20 1	101 102 103 104 105 106 107 108 109 110 111 112 113 114 115 116 117 118 119 120 B B B B B	142 143 144 145 146 147 148 149 150 151 152 153 154 155 156 157 158 159 160 3 21 3 20 18 3 21 3 20 18	142 143 144 145 146 147 148 149 150 151 152 153 154 155 156 157 158 159
Time-ou 1st half 2nd half Licence no. 862 844 806 811 822 833 832 839 Scorer Assista Timer: 24" ope	ts Team foul: Period 1 Period 1 Period 3 Players FRANCE, L. ITALY, M. SPAIN, N. KENYA, O. ARGENTINA, P. POLAND, Q. CANADA, R. (CAP) PERU, S. MALAYSIA, T. Coach: HOLLAND, U. Assistant Coach: GREECE, V. C. M. NORTH ant scorer: B. SOUTH Perator: J. WEST e:	2 3 Na. 3 4 5 6 7 8 9 11	Player in X X X X X X X X X X X X X X X X X X	1 P2 P1 P2 P2 P2 P2 P2	2 P P	3		10 10 4 11 11 10 15 (1) 4 11 Scc	21 22 25 26 29 30 31 29 30 31 22 33 34 33 34 36 36 38 38 38 40 res	22 23 24 25 26 27 27 28 29 30 8 32 30 8 32 33 34 35 36 37 38 8 39 30 8 7 9 9 9 9 9 9 9 9 9 9 9 9 9 9 9 9 9 9	9 6 (6) 11 7) 9 9 9 9 3 8 8 8 8 8 8 8 8 8 8 8 8 8 8 8	6 6 6 6 6 7 8 8 6 6 7 8 8 6 7 8 8 6 7 8 8 6 7 8 8 7 7 10 7 7 10 7 7 7 10 7 7 7 10 7 7 7 10 7 7 7 10 7 7 7 7	6' 6' 7 6'	9 111 8 4 6 2 6 4 6 2 6 4 6 2 6	100 100 100 100 100 100 100 100 100 100	01 1 02 1 03 1 03 1 04 1 05 1 06 1 07 1 08 1 09 1 10 1 11 1 12 1 13 1 14 1 15 1 16 1 17 1 18 1 19 1 20 1	101 102 103 104 105 106 107 108 109 110 111 112 113 114 115 116 117 118 119 120 8 8 8 8 8 8 8 8 8 8 8 8 8 8 8 8 8 8 8	142 143 144 145 146 147 148 149 150 151 152 153 154 155 156 157 158 159 160 3 21 3 20 18 3 21 3 20 18	142 143 144 145 146 147 148 149 150 151 152 153 154 155 156 157 158 159

Example Scoresheet 3 BE Running Scoresheet

12	LAND	TOURNA	1	2012	S 21 X 3			EMB	ERS	of.	THE		Y	
feam /		Venue EIS SHEA			-	NGLAN	D.L	. Um	· · · · ·	1 1	N.S.		WALE	5.0
eann	- To	URNAMENT		TOR	25		1		RU	NNIN	G SCO	DRE	5.6	
feam Fou	Is	Period 1 1 2'	3 4 2	1 2	3 4		A	B	A	B	A	B	A	B
	4 A	Period 3 1 2	3 4 4	1 2	3 4	· [1.	1	41	41	- 81	81	121	121
ime-outs				_			2	2,	42	42	82	82	122	.122
eriods	1&2	3&4	Extra	-			3	3	43	43	83	83	123	123
				_	-		4	4 -	44	44	84	84	124	124
Licence N	lo	Players	No Player		ouls	1 - L	5	5	45	45	85	85	125	125
0.00	0			1 2	3 4 5		6	6	46	46	86	86	126	126
950		A.	2 X	++		1.1	8	8	47	47	8/	87	127	127
951	RED.	EN, C. (CAP)	11	++			9	9	40	40	89	89	120	120
952		OW. D.	130		1	5.	10	10	50	50	90	90	130	130
954		PLE.E.	17	++	++-		11	11	51	51	91	91	131	131
955		WN, F.	260	++	1		12	12	52	52	92	92	132	132
956		CK. G.	42 8	++			13	13	53	53	93	93	133	133
957	WHIT		960	11			14	14	54	54	94	94	134	134
101	11.11	C, 11.	100		11		15	15	55	55	95	95	135	135
1200	1.0			X			16	16	56	56	96	96	136	136
						1 · F	17	17	57	57	97	97	137	137
					N		18	18,	58	58	98	98	138	138
996	Coach: (GOLD, 1.	Grob				19	19	59	59	99	99	139	139
	Assistant Coach:						20	20	60	60	100	100	140	140
Feam E	3: M	EMBERS OF	THE TI	pr			21	21	61	61	101	101	141	141
	114	CT CO 128 C			-		22	22	62	62	102	102	142	142
eam Fou	Is	Period 1 1 2	3 4 2	1 2	3 4		23	23	63	63	103	103	143	143
								24	64	64	104	104	144	144
			<u>.</u>	1.1			24	25	0-	05	1 1000	1106	1 440	440
		Period 3 1 2	3 4 4	1 2	3 4		25	25	65	65	105	105	145	145
				1 2	3 4		25 26	26	66	66	106	106	146	146
		Period 3 1 2	3 4 4 [Extra	1 2	3 .4		25 26 27	26 27	66	66 67	106	106 107	146 147	146 147
			Extra				25 26 27 28	26 27 28	66 67 68	66 67 68	106 107 108	106 107 108	146 147 148	146 147 148
	1&2			Fo	buls		25 26 27	26 27	66	66 67	106	106 107	146 147	146 147
Periods	1&2	3&4	Extra	Fo			25 26 27 28 29	26 27 28 29	66 67 68 69	66 67 68 69	106 107 108 109	106 107 108 109	146 147 148 149	146 147 148 149
Periods	1&2	3&4	Extra	Fo	buls		25 26 27 28 29 30	26 27 28 29 30	66 67 68 69 70	66 67 68 69 70	106 107 108 109 110	106 107 108 109 110	146 147 148 149 150	146 147 148 149 150
Periods	1&2	3&4	Extra	Fo	buls		25 26 27 28 29 30 31	26 27 28 29 30 31	66 67 68 69 70 71	66 67 68 69 70 71	106 107 108 109 110 111	106 107 108 109 110 111	146 147 148 149 150 151	146 147 148 149 150 151
Periods	1&2	3&4	Extra	Fo	buls		25 26 27 28 29 30 31 32	26 27 28 29 30 31 32	66 67 68 69 70 71 71 72	66 67 68 69 70 71 72	106 107 108 109 110 111 111 112	106 107 108 109 110 111 112	146 147 148 149 150 151 152	146 147 148 149 150 151 152
Periods	1&2	3&4	Extra	Fo	buls		25 26 27 28 29 30 31 31 32 33	26 27 28 29 30 31 32 33	66 67 68 69 70 71 71 72 73	66 67 68 69 70 71 72 73	106 107 108 109 110 111 112 113	106 107 108 109 110 111 112 113 114	146 147 148 149 150 151 152 153	146 147 148 149 150 151 152 153
Periods	1&2	3&4	Extra	Fo	buls		25 26 27 28 29 30 31 32 33 33 34	26 27 28 29 30 31 32 33 34	66 67 68 69 70 71 72 73 73 74	66 67 68 69 70 71 72 73 74 74	106 107 108 109 110 111 111 112 113 114	106 107 108 109 110 111 112 113 114 115	146 147 148 149 150 151 151 152 153 154	146 147 148 149 150 151 152 153 154
Periods	1&2	3&4	Extra	Fo	buls		25 26 27 28 29 30 31 32 33 34 34 35	26 27 28 29 30 31 32 33 34 35	66 67 68 69 70 71 72 73 74 75 76 76 77	66	106 107 108 109 110 111 112 113 114 115 116 117	106 107 108 109 110 111 112 113 114 115 116 117	146 147 148 149 150 151 152 153 154 155 156 157	146 147 148 149 150 151 152 153 154 155 156 157
eriods	1&2	3&4	Extra	Fo	buls		25 26 27 28 29 30 31 32 33 34 35 36 37 38	26 27 28 29 30 31 32 33 34 35 36 37 38	66 67 68 69 70 71 72 73 74 75 76 76 77 78	66 67 67 68 69 70 71 72 73 74 75 76 77 78	106 107 108 109 110 111 112 113 114 115 116 117 118	106 107 108 109 110 111 112 113 114 115 116 117 118	146 147 148 149 150 151 152 153 154 155 156 157 158	146 147 148 149 150 151 152 153 154 155 156 157 158
eriods	1&2	3&4	Extra	Fo	buls		25 26 27 28 29 30 31 32 33 34 35 36 37 38 39	26 27 28 29 30 31 32 33 34 35 36 37 38 39	66 67 68 69 70 71 72 73 74 75 76 77 78 79	66 67 68 69 70 71 72 73 74 75 76 77 78 79	106 107 108 109 110 111 112 113 114 115 116 117 118 119	106 107 108 109 110 111 112 113 114 115 116 117 118 119	146 147 148 149 150 151 152 153 154 155 156 156 157 158 159	146 147 148 149 150 151 152 153 154 155 156 157 158 159
eriods	1&2	3&4	Extra	Fo	buls		25 26 27 28 29 30 31 32 33 34 35 36 37 38 39 40	26 27 28 29 30 31 32 33 34 35 36 37 38 39 40	66 67 68 69 70 71 72 73 74 75 76 77 78 79 80	86 87 88 9 70 71 71 73 73 74 75 76 77 78 79 80	106 107 108 109 110 111 112 113 114 115 116 117 118 119 119 120	106 107 108 109 110 111 112 113 114 115 116 117 118 119 120	146 147 148 149 150 151 152 153 154 155 156 156 157 158 159 160	146 147 148 149 150 151 152 153 154 155 156 157 158
eriods	1&2	3&4	Extra	Fo	buls		25 26 27 28 30 31 31 32 33 34 35 36 37 38 39 40	26 27 28 29 30 31 32 33 34 35 36 37 38 39 40	66 67 68 69 70 71 72 73 74 75 76 76 77 78 79 80 80	66 87 68 69 70 71 72 73 74 75 76 77 78 79 80 80	106 107 108 109 110 111 112 113 114 115 116 117 118 119 120 Period 2	106 107 108 109 110 111 112 113 114 115 116 117 118 119 120	146 147 148 149 150 151 152 155 156 155 156 157 158 159 180 8	146 147 148 149 150 151 152 153 154 155 156 157 158 159
eriods		3&4	Extra	Fo	buls	F	25 26 27 28 30 31 32 33 34 35 36 36 37 38 39 39 40 0 1 ********************************	26 27 28 29 30 31 32 33 34 35 36 37 38 39 40 A	66 67 68 69 70 71 72 73 74 75 76 76 77 78 79 80 80 80	66 67 68 69 70 71 72 73 74 75 76 77 78 79 80 60	106 107 108 109 110 111 112 113 114 115 116 117 118 119 119 120	106 107 108 109 110 111 112 113 114 115 116 117 118 119 120	146 147 148 149 150 151 152 153 154 155 156 156 157 158 159 160	146 147 148 149 150 151 152 153 154 155 156 157 158 159
eriods	1 & 2	3&4	Extra	Fo	buls	F Extra	25 26 27 28 30 31 32 33 34 35 36 37 38 39 40 40 40 28 29 29 30 31 32 33 34 35 36 37 38 39 40 40 29 29 30 31 32 32 33 32 33 34 34 35 36 36 37 37 37 37 37 37 37 37 37 37 37 37 37	26 27 26 29 30 31 32 33 34 35 36 37 38 39 40 A A	66 67 68 69 70 71 72 73 74 75 76 76 77 78 79 80 80	66 67 68 69 70 71 72 73 74 75 76 77 78 79 80 60	106 107 108 109 110 111 112 113 114 115 116 117 118 119 120 Period 2 Period 4	106 107 108 109 110 111 112 113 114 115 116 117 118 119 120 A	146 147 148 149 150 151 152 155 155 155 155 155 155 155 155	146 147 148 149 150 151 152 153 154 155 156 157 158 159
Periods Licence N	1&2	Players	Extra	Fo	buls	F	25 26 27 28 30 30 31 32 33 34 35 36 37 38 39 40 20 20 61 37 20 38 39 20 20 50 50 50 50 50 50 50 50 50 50 50 50 50	26 27 28 29 30 31 32 33 34 35 36 37 38 39 40 A A A A	66 67 68 69 70 71 72 73 74 75 76 76 77 78 79 80 80 80	66 67 68 69 70 71 72 73 74 75 76 77 78 79 80 60	106 107 108 109 110 111 112 113 114 115 116 117 118 119 120 Period 2	106 107 108 109 110 111 112 113 114 115 116 117 118 119 120 A	146 147 148 149 150 151 152 155 156 155 156 157 158 159 180 8	146 147 148 149 150 151 152 153 154 155 156 157 158 159
Periods Licence N	182	Players		Fo	J 3 4 5 4 5 4 5 4 5 4 5 5 6 7 <td>F Extra Final Scor</td> <td>25 26 27 28 30 31 32 33 34 35 36 37 38 40 40 40 40 40 20 20 51 51 51 51 51 51 51 51 51 51 51 51 51</td> <td>26 27 28 29 30 31 32 33 34 35 36 37 38 39 40 A A A A</td> <td>666 67 68 69 70 71 72 73 74 75 76 77 77 78 79 8 8 8 8 8 8 8 8 8 8 8</td> <td>66 67 68 69 70 71 72 73 74 75 76 77 78 79 80 60</td> <td>106 107 108 109 110 111 112 113 114 115 116 117 118 119 120 Period 2 Period 4</td> <td>106 107 108 109 110 111 112 113 114 115 116 117 118 119 120 A A</td> <td>146 147 148 149 150 151 152 155 155 155 155 155 155 155 155</td> <td>146 147 148 149 150 151 152 153 154 155 156 157 158 159 160</td>	F Extra Final Scor	25 26 27 28 30 31 32 33 34 35 36 37 38 40 40 40 40 40 20 20 51 51 51 51 51 51 51 51 51 51 51 51 51	26 27 28 29 30 31 32 33 34 35 36 37 38 39 40 A A A A	666 67 68 69 70 71 72 73 74 75 76 77 77 78 79 8 8 8 8 8 8 8 8 8 8 8	66 67 68 69 70 71 72 73 74 75 76 77 78 79 80 60	106 107 108 109 110 111 112 113 114 115 116 117 118 119 120 Period 2 Period 4	106 107 108 109 110 111 112 113 114 115 116 117 118 119 120 A A	146 147 148 149 150 151 152 155 155 155 155 155 155 155 155	146 147 148 149 150 151 152 153 154 155 156 157 158 159 160
	1 & 2	Players			J 3 4 5 4 5 4 5 4 5 4 5 5 6 7 <td>F Extra Final Scor</td> <td>25 26 27 28 30 31 32 33 34 35 36 37 38 39 40 40 Periods 28 Periods 28 29 29 29 20 20 20 20 20 20 20 20 20 20 20 20 20</td> <td>26 27 26 29 30 31 32 33 34 35 36 37 38 39 40 A A A A A A A A A</td> <td>66 67 68 69 70 71 72 73 74 75 76 77 78 79 80 8 8 20 0URI LONI</td> <td>66 67 66 69 70 71 72 73 74 75 76 77 78 79 80 9</td> <td>106 107 108 109 110 111 112 113 114 115 116 117 118 119 120 Period 2 Period 4 Team B ENT</td> <td>106 107 108 109 110 111 112 113 114 115 116 117 118 119 120 A A</td> <td>146 147 148 149 150 151 152 153 154 155 156 157 158 159 160 8 8 8 0</td> <td>146 147 148 149 150 151 152 153 154 155 156 157 158 159 160</td>	F Extra Final Scor	25 26 27 28 30 31 32 33 34 35 36 37 38 39 40 40 Periods 28 Periods 28 29 29 29 20 20 20 20 20 20 20 20 20 20 20 20 20	26 27 26 29 30 31 32 33 34 35 36 37 38 39 40 A A A A A A A A A	66 67 68 69 70 71 72 73 74 75 76 77 78 79 80 8 8 20 0URI LONI	66 67 66 69 70 71 72 73 74 75 76 77 78 79 80 9	106 107 108 109 110 111 112 113 114 115 116 117 118 119 120 Period 2 Period 4 Team B ENT	106 107 108 109 110 111 112 113 114 115 116 117 118 119 120 A A	146 147 148 149 150 151 152 153 154 155 156 157 158 159 160 8 8 8 0	146 147 148 149 150 151 152 153 154 155 156 157 158 159 160
Licence N	1 & 2	st			J 3 4 5 4 5 4 5 4 5 4 5 5 6 7 <td>F Extra Final Scor Name of w</td> <td>25 26 26 27 28 30 31 32 33 34 35 36 37 38 39 9 40 40 Period 1 Period 3 Periods 2 E: Tea Inning</td> <td>26 27 26 29 30 31 32 33 34 35 36 37 38 39 40 A A A A A A A A A A A A</td> <td>66 67 68 69 70 71 72 73 74 75 76 77 78 79 80 8 8 20 0URI LONI</td> <td>66 67 66 69 70 71 72 73 74 75 76 77 78 79 80 9</td> <td>106 107 108 109 110 111 112 113 114 115 116 117 118 119 120 Period 2 Period 4 Team B ENT E. GH.S.</td> <td>106 107 108 109 110 111 112 113 114 115 116 117 118 119 120 A A</td> <td>146 147 148 149 150 151 152 153 154 155 156 157 158 159 160 8 8 8 0</td> <td>146 147 148 149 150 151 152 153 154 155 156 157 158 159 160</td>	F Extra Final Scor Name of w	25 26 26 27 28 30 31 32 33 34 35 36 37 38 39 9 40 40 Period 1 Period 3 Periods 2 E: Tea Inning	26 27 26 29 30 31 32 33 34 35 36 37 38 39 40 A A A A A A A A A A A A	66 67 68 69 70 71 72 73 74 75 76 77 78 79 80 8 8 20 0URI LONI	66 67 66 69 70 71 72 73 74 75 76 77 78 79 80 9	106 107 108 109 110 111 112 113 114 115 116 117 118 119 120 Period 2 Period 4 Team B ENT E. GH.S.	106 107 108 109 110 111 112 113 114 115 116 117 118 119 120 A A	146 147 148 149 150 151 152 153 154 155 156 157 158 159 160 8 8 8 0	146 147 148 149 150 151 152 153 154 155 156 157 158 159 160



Example Scoresheet 4 IWBF Scoresheet



INTERNATIONAL WHEELCHAIR BASKETBALL FEDERATION SCORESHEET

Team A: CLASSIFIER	s	Tea	m B:	RE	FE	EREE	E SI	UP	ERVI	SOR	s	
officialis!	The second second second			-	-					1.1		
Competition: <u>CUP 2016</u> Dat	10.09.2016 Time: 15:30							2.2				
	EFHED (GBK)	Commission	er: Q	MM	22	ONER	2.14	5-70	Liassifier:	CLASS	SIFIER,	,(EST
Team A: CLASSIFIERS		-						TNIC		e		
I 3 Period 1 II 6 /0 /0 Period 3				1		ĸ	UNN	INC	SCOR	E		
Extra periods		10.12	A	В		A	В	2	A	В	A	В
		10	1	1		41 6 (92)	41	10	81	81 82	121	121
Class Players	No. Player Fouls	10	3	3		43		0	83	83	122	123
(J) WAYNE, B.	4 X	-	4	16	>	44	4	Ø	84	84	124	124
1.5 KENT.C.	5 × P, P	(8)	6	• /! 6	5 ((8 98	45		85	85 86	125	125 126
2 BANNER, B. 2.5 PARKER, P.	6 ×	10	7	7	6	10 37	-	8	87	87	120	120
3 NAPIER, J. (CAP)	8 × P, P P,		8	8	-	10 .	48	1	88	88	128	128
3.5 KYLE, S.	9 X		9	27	7	49	49		89	89	129	1000
4 JORDON, H.	10 QTCPPBP,	(1)	10	10	-	8 50	50	5	90	90 91	130	130 131
4.5 PRINCE, D. I ALLEN B.	$\frac{11}{12} \otimes P_1 P U_2$	12	11	12		8 2	51		91	91	131	
2 GRAYSON D.	13	8	18	-	0	53	58	3	93	93	133	133
3 LUTHER, L.	14 × P1		14	14		8 🖌	54		94	94	134	
4 COBBLEPOT.O.	15 X	8	15	16	τµ	10 × 56		8	95	95 96	135	135 136
ssistant coach: XAVIER, CF.	A. AD. C.B.	8		-	01	10 51	57	2	90	90	130	
eam B: REFEREE SU	PERVISORS	•	18	18	Ť	58	58		98	98	138	138
Time-outs			19	19	1	10 58	59		99	99	139	139
196 Period 1 II 9/0 Period 3		(12)	20	20 4	~	10	60 61	-	100	100	140	140 141
11 9 10 Period 3 🗙		· 15	2	21		8 =	62	+	101	101	141	141
Extra periods		15	*	= 1	3	80	63		103	103	143	143
			24	24	1	54	64		104	104	144	144
Class Players	No. Player Fouls	10	25	26	5	65 66	65	-	105	105	145	145 146
1 HILL, A.	4 1 2 3 4 5	10			2	67	67	-	100	107	140	147
5 WOOD, V. (CAP)	5 QTIP.B	10	28	28	1	68	68		108	108	148	148
2 FLANNIGAN, M.	$6 \otimes P_1 P_2 P_1$	8	25	_	3	69	69	_	109	109	149	149
2.5 FRENCH, D.	$7 \times l_2$ $8 \otimes P P_1$		30 31	30	3	70	70	-	110	110	150	150 151
3 CARR, A. 3.5 FOSTER, T.	9 X	3		2	-	72	72		112	112	152	152
4 FERREL, W.	10 × B2 P2 P2		33	33		73	73		113	113	153	153
5 RICHARDSON, J.		8	34		9	74	74	++	114	114	154	154
1 IZZARD, E. 2 DAVIDSON, J.	12 13 × P3 1/2	5	36	35	8	76	75	H		115		155
2 DAVIDSON, J. 3 BISHOP, J.	14 STCT. GD		37	37		77	77	11	117			157
4 WILLIAMS, R.	15 ×	8	38	081	0	78	78	1	118	118	158	
oach: MILLIGAN. S.	Sm. Bit	14	39	39	-	79	79	-#		119	159	159 160
ssistant coach: CLEESE, J		14	- 49	10 6	2	80	80	1	120	120		160
CORES: Period 1 A 15 B	11 2A 17 B 16	Final Sco	re:	Т	eam	A	63		Tea	m B	56	
Period 3 A <u>/O</u> B Extra Periods A	//_4A_2 B_/8_ B	Name of w	vinnin	g team	:	CLA	SS	F	ERS			(16:59
corer: No o Til M	MAGO		/	R			-					
SSISTANT SCOTET: EAST, S.	Soo .	Referee:	-11	5		5.0	-			0		-21
imer:	Band	Umpire:	B	XQ	(et	el	<u>'</u> 'u	Impir	e: 0	R	e	_
SOUTH, B. 4" Operator: WEST, J.	These-			5								
WEST J.	1 POP	Captain's si	ignatu	re in ca	SP Of	f protest:						

Example Scoresheet <mark>4</mark> FIBA Digital Scoresheet



OFFICIAL SCORESHEET

2nd half 6 10	~	A: CLASSIFIERS	16	00/10/00	16	1		5.20			SUI					DEE	A			-	
Ream A: CLASSIFIERS Team fools Paried 5 Paried 5 Paried 5 Paried 5 Colspan="2">Colspan="2"Co				09/10/20	10																-
Inter-outs Inter-outs Inter-outs			IS, SHEFFIELD		_	_Un	npire	(1) <u>RE</u>	FEREE,	В.	_	_	_	Jut	pire(2) <u>R</u>	FERE	E, C.			_
<th< th=""><th>Feam</th><th>A: CLASSIFIERS</th><th></th><th></th><th></th><th>-</th><th>3.27</th><th></th><th>- 11</th><th></th><th></th><th></th><th></th><th>RII</th><th>NN</th><th>INC</th><th>900</th><th>RF</th><th></th><th></th><th></th></th<>	Feam	A: CLASSIFIERS				-	3.27		- 11					RII	NN	INC	900	RF			
att rain att rain att rain bit rain <td< th=""><th>lime-ou</th><th>ts Te</th><th>eam fouls</th><th></th><th></th><th></th><th></th><th></th><th></th><th>-</th><th>_</th><th>_</th><th></th><th>10</th><th></th><th>1110</th><th>000</th><th>144</th><th>- T.</th><th>_</th><th></th></td<>	lime-ou	ts Te	eam fouls							-	_	_		10		1110	000	144	- T.	_	
Identify Period 3 Identify Period 4 Identify Identify <th< td=""><td>1st half</td><td>3 3 P</td><td>eriod 1</td><td></td><td>eriod 2</td><td>V</td><td></td><td>X-4</td><td></td><td>A</td><td></td><td>B</td><td>1</td><td></td><td>B</td><td></td><td>A</td><td>B</td><td></td><td>A</td><td>E</td></th<>	1st half	3 3 P	eriod 1		eriod 2	V		X-4		A		B	1		B		A	B		A	E
Extra periods Source Players No. Period Source So						-	-	-	: IL	1	1			100	41		81	81	-	121	121
Dispersion Payer No. Payer Fouls 0.00 Players No. Payer Total So	2nd half	6 10 10 Pe	eriod 3 🗙 🗙 🚽	-4 P	eriod 4	X	X	\times	S 1	0 1	1	6	6	Ø	-		82	82		122	122
Linence Players No. Player 1 2 3 5 06 WAYNE, B. 4 X A X A X A X A X A X A X A X A X A X A X A X A X A X A X A X A X A X A A X A		Extra periods	5						11	3	3			43	-		83	83		123	123
no. Players No. in 1 2 3 4 5 0 6 10 6 10 6 10 <th1< td=""><td></td><td></td><td></td><td>1.000</td><td>1</td><td>-</td><td></td><td>-</td><td>-11.</td><td>-</td><td>4</td><td></td><td></td><td>44</td><td>۲</td><td>10</td><td>84</td><td>84</td><td></td><td>124</td><td>124</td></th1<>				1.000	1	-		-	-11.	-	4			44	۲	10	84	84		124	124
of WAYNE, B. 4 X P 05 KENT, C. 5 0 P		Players	No.		1	2			5	3/8	•	15	8	45	45		85	85	1	125	125
005 KENT, C. 5 \bigotimes P P 006 BANNER, B. 6 \bigotimes 9 97 10 6 10 6 10 6 10 10 6 10 10 6 10			4		É	-				-	6			46	A 6	6	86	86	1.0	126	126
06 BANNER, B. 6 X Fill <					P	P	-		_ 1	0 1	1	6	10	AT	•	8	87	87	1.1	127	127
Description Description Description Description Description Description Description Description Description Description Description Description Description Description Description Description Description Description Description Description Description Description Description Description Description Description Description Description Description Description De	06		6		-					8	8		10	6	48		88	88		128	128
Basistant Coach: Mariter, J. (CAP) B P			7							9	8	7		49	49		89	89		129	129
090 KYLE, S. 9 7 P P P 10 JORDAN, H. 10 Tc P<		NAPIER, J. (CAP)	8	\otimes	P	P	P		- 0	1 20	10		11	50	80	5	90	90	1.1	130	130
10 JORDAN, H. 10 \bigotimes T_G P	109	KYLE, S.	9	X	-					11	0	7	(8)	51	51		91	91		131	131
12 ALLEN, B. 12 Q Pt P U 13 GRAYSON, D. 13 13 14 14 8 24 94 134 </td <td>10</td> <td>JORDAN, H.</td> <td>10</td> <td>\otimes</td> <td>Tc</td> <td>P</td> <td>P</td> <td>P₂</td> <td>P1 1</td> <td>2 1</td> <td>12</td> <td></td> <td>8</td> <td></td> <td>52</td> <td></td> <td>92</td> <td>92</td> <td></td> <td>132</td> <td>132</td>	10	JORDAN, H.	10	\otimes	Tc	P	P	P ₂	P1 1	2 1	12		8		52		92	92		132	132
12 ALLEN, B. 12 Q Pt P U 13 GRAYSON, D. 13 13 14 14 8 24 94 134 </td <td>811</td> <td></td> <td>11</td> <td>\otimes</td> <td>-</td> <td></td> <td></td> <td></td> <td></td> <td>3</td> <td>13</td> <td>10</td> <td>1</td> <td>_</td> <td>_</td> <td>5</td> <td>93</td> <td>93</td> <td></td> <td>133</td> <td>133</td>	811		11	\otimes	-					3	13	10	1	_	_	5	93	93		133	133
133 GRAYSON D. 13	812	and the second state of th		\otimes	P	P	U2	-		14	14	1	8	-			94	94		134	134
14 LUTHER, L 14 X P. 15 COBBLEPOT, O. 15 X C B; F 9 10 14 14 14 14 14 14 14 14 14 14 14 14<				1.1	-					3 68	15	7	10	5	55	8	95	95		135	135
113 COUBLEPOI, 0. 13 X C B 17 10 10 57 97 137 137 137 137 137 137 137 137 137 137 137 137 137 137 137 137					P ₁					_					0	8	96	96	-	136	136
Coach: PENVWOR(IT, A. C Br Assistant Soach: XAVER, C.F. 11 18 58 58 98 98 133 13 Time-outs Team fouls Team fouls 10 10 10 10 10 10 100 140 14 11 100 140 141 11 100 140 141 14 <td< td=""><td>15</td><td></td><td></td><td>×</td><td></td><td></td><td>-</td><td></td><td></td><td>-</td><td></td><td>10</td><td>10</td><td>1</td><td></td><td>Ě.</td><td>-</td><td></td><td></td><td></td><td>137</td></td<>	15			×			-			-		10	10	1		Ě.	-				137
Licence Period 1 Period 2 Period 2 Period 3 Period 4 Period 4 Period 4 Period 4 Period 3 Period 3 Period 4 Period 4 Period 4 Period 4 Period 4 Period 3 Period 3 Period 4		and the second		_	0.0		C1	B ₁		1	1			-							138
Team B: REFEREE SUPERVISORS Time-outs Team fouls 9 0 Period 1 0 Period 3 0 0 100 100 140 1 1st half 9 10 Period 3 0 0 100 100 100 140 141 1 2nd half 9 10 Period 3 0 0 100 100 100 100 142 1 2nd half 9 10 Period 3 0 0 100 100 160 160 160 160 160 164 165	_				_	_	-			-	+		10				-		-		139
Time-outs Team fouls 1st half 9 6 Period 1 Period 2 1 10 1 101 101 141 1 1st half 9 10 Period 3 Period 4 1 15 13 8 12 102 102 142 14 15 24 13 8 163 103 143 1 10 16 163 103 143 1 10 24 24 13 8 163 103 143 1 144 16 14 14 14 14 14 16 16 <	Team	B: REFEREE SUPERV	/ISORS						- 6		1.00	13		<u> </u>			-				140
1st half 9 6 Period 1 Period 2 13 8 6 102 102 142 14 14 14 14 14 13 8 6 103 103 143 13 13 8 6 102 102 142 14 15 14 13 <t< td=""><td>Time-out</td><td>To</td><td></td><td></td><td></td><td></td><td></td><td></td><td></td><td></td><td></td><td></td><td></td><td>-</td><td></td><td></td><td>1100</td><td>100</td><td></td><td>140</td><td>170</td></t<>	Time-out	To												-			1100	100		140	170
2nd half 9 10 Period 3 Period 4 Period 4 13 8 6 6 103 143 1 Licence Players No. Player 1 2 3 4 5 66 64 105 105 145 1 04 HILL, A. 4 1 Provid 4 10 22 2 66 64 106 146 144 <		ts IC	eam fouls								-	~	10	-	1		101	101		1/1	1/1
210 hall 9 10 reflob 3 9 reflob 4 10 1		13	5.6.4		ariad 7					1 3	21			-			-				141
Extra periods No. Player No. Player Fouls No. Player No. No.		13	5.6.4	4 P	eriod 2	\times	X	X×		4 🗩 5 重	21	13	8		62		102	102		142	142
Licence No. Players No. Player in 1 2 3 4 10 26 66 66 100	1st half	96 Pe	eriod 1							4 3 5 2 5 3	21	13	8		62 63		102 103	102 103		142 143	142 143
Lucence Players No. Pinyer 1 2 3 4 5 004 HILL, A. 4 - - - - - - 10 20 8 67 67 107 107 147 1 006 FLANNIGAN, M. 6 $\bigotimes P_P$ P. - - 8 26 28 8 67 67 107 107 144 144 14 144 14 14 144 14 14 144 14 14 144 14 14 144 14 14 15 11 11 11 11 151 155 15 16 <td< td=""><td>1st half</td><td>9 6 Pe 9 10 Pe</td><td>eriod 1 X -3 eriod 3 X -3</td><td></td><td></td><td></td><td>X</td><td>\times</td><td></td><td>4 3 5 2 5 3 24</td><td>21 22 24</td><td>13 13</td><td>8</td><td>8 8 04</td><td>62 63</td><td></td><td>102 103 104</td><td>102 103 104</td><td></td><td>142 143 144</td><td>142 143 144</td></td<>	1st half	9 6 Pe 9 10 Pe	eriod 1 X - 3 eriod 3 X - 3				X	\times		4 3 5 2 5 3 24	21 22 24	13 13	8	8 8 04	62 63		102 103 104	102 103 104		142 143 144	142 143 144
mo. Prayers in 1 2 3 4 io 10 20 6 6 6 6 7 14 10 20 6 6 6 7 14 10 20 6 6 6 7 7 P P 2 8 28 <	1st half	9 6 Pe 9 10 Pe	eriod 1 X - 3 eriod 3 X - 3							4 3 5 3 5 3 24 0 25	21 22 24 25	13 13	8	 65 	62 63 61		102 103 104 105	102 103 104 105		142 143 144 145	142 143 144 145
505 WOOD, V. (CAP) 5 X Tr Pr P2 P1 506 FLANNIGAN, M. 6 X P2 P1 30 30 70 70 110 110 150 11 507 FRENCH, D. 7 X U2 33 30 70 70 110 110 150 11 508 CARR, A. 8 X P P1 33 30 70 70 110 110 150 11 509 FOSTER, T. 9 Y P2 P3 13 73 73 113 113 115 1	1st half 2nd half Licence	9 6 Pe 9 10 Pe Extra periods Extra periods	eriod 1 3 3 3 3 4 3 4 4 4 4 4 4 4 4 4 4 4 4 4	4 P		X				4 3 5 3 24 0 25 0 3	21 22 24 25 26	13 13 5	8	 66 	62 63 61 65		102 103 104 105 106	102 103 104 105 106		142 143 144 145 146	142 143 144 145 146
606 FLANNIGAN, M. 6 X P1 P2 P1 507 FRENCH, D. 7 X U2 30 30 70 70 110 110 150 160 160 150 150 150 150 150 160 160 160 160 160 160 160 160 160	1st half 2nd half Licence no.	9 6 Pe 9 10 Pe Extra periods Players	eriod 1	4 P		X				4 3 5 3 5 3 24 0 25 0 3 0 3	21 22 24 25 26 21	13 13 5	8	 65 66 67 	62 63 61 61 61 61 61 61 61 61		102 103 104 105 106 107	102 103 104 105 106 107		142 143 144 145 146 147	142 143 144 145 146 147
507 FRENCH, D. 7 X U2 508 CARR, A. 8 X P P1 509 FOSTER, T. 9 9 10 72 72 112 112 152 11 509 FOSTER, T. 9 9 9 10 72 72 112 112 152 11 111 111 111 111 113 </td <td>1st half 2nd half Licence no.</td> <td>9 6 Pe 9 10 Pe Extra periods Players HILL, A.</td> <td>eriod 1 A</td> <td>4 P Player in</td> <td>eriod 4</td> <td>2</td> <td>3</td> <td></td> <td></td> <td>4 3 5 3 24 0 25 0 3 0 3 28</td> <td>21 22 24 25 26 21 28</td> <td>13 13 5 8</td> <td>8</td> <td> 65 66 67 68 </td> <td>62 63 61 61 61 61 61 61 61 61 61 61 61 61 61</td> <td></td> <td>102 103 104 105 106 107 108</td> <td>102 103 104 105 106 107 108</td> <td></td> <td>142 143 144 145 146 147 148</td> <td>142 143 144 145 146 147 148</td>	1st half 2nd half Licence no.	9 6 Pe 9 10 Pe Extra periods Players HILL, A.	eriod 1 A	4 P Player in	eriod 4	2	3			4 3 5 3 24 0 25 0 3 0 3 28	21 22 24 25 26 21 28	13 13 5 8	8	 65 66 67 68 	62 63 61 61 61 61 61 61 61 61 61 61 61 61 61		102 103 104 105 106 107 108	102 103 104 105 106 107 108		142 143 144 145 146 147 148	142 143 144 145 146 147 148
Sole CARR, A. 8 P P A <th< td=""><td>1st half 2nd half Licence no. 504 505</td><td>9 6 Pe 9 10 Pe Extra periods Players HILL, A. WOOD, V. (CAP)</td><td>eriod 1</td><td>Player in</td><td>eriod 4</td><td>2 P1</td><td>3 P2</td><td></td><td></td><td>4 3 5 3 24 0 25 0 3 28 8 29</td><td>21 22 24 25 26 20 28 28</td><td>13 13 5 8</td><td>8</td><td>65 66 67 68 69</td><td>62 63 61 65 65 67 68 69</td><td></td><td>102 103 104 105 106 107 108 109</td><td>102 103 104 105 106 107 108 109</td><td></td><td>142 143 144 145 146 147 148 149</td><td>142 143 144 145 146 147 148 149</td></th<>	1st half 2nd half Licence no. 504 505	9 6 Pe 9 10 Pe Extra periods Players HILL, A. WOOD, V. (CAP)	eriod 1	Player in	eriod 4	2 P1	3 P2			4 3 5 3 24 0 25 0 3 28 8 29	21 22 24 25 26 20 28 28	13 13 5 8	8	65 66 67 68 69	62 63 61 65 65 67 68 69		102 103 104 105 106 107 108 109	102 103 104 105 106 107 108 109		142 143 144 145 146 147 148 149	142 143 144 145 146 147 148 149
509 FOSTER, T. 9 10 No P2 P3 P3 P3 P3 P3 P3 P3 P3 P3	1st half 2nd half Licence no. 504 505 506	9 6 Pe 9 10 Pe 9 10 Extra periods Players HILL, A. WOOD, V. (CAP) FLANNIGAN, M. FLANNIGAN, M.	eriod 1	Player in	1 1 71 P1	2 P1 P2	3 P2			4 3 5 3 24 0 25 0 3 28 8 29 30	21 22 24 25 26 20 28 29 30	13 13 5 8 13	8	 64 65 66 67 68 69 70 	 £2 £3 61 65 66 67 68 69 70 		102 103 104 105 106 107 108 109 110	102 103 104 105 106 107 108 109 110		142 143 144 145 146 147 148 149 150	142 143 144 145 146 147 148 149 150
510 FERREL, W. 10 No P2	1st half 2nd half Licence no. 504 505 506 507	9 6 Pe 9 10 Pe Extra periods Players HILL, A. WOOD, V. (CAP) FLANNIGAN, M. FRENCH, D.	eriod 1	Player in X	1 1 1 1 1 1 1 1 1 1 1 1 1 1 1 1 1 1 1	2 P1 P2	3 P2			4 2 5 2 24 0 25 0 3 28 8 29 30 31	21 22 24 25 26 20 28 29 30 28	13 13 5 8 13 13	8	65 66 67 68 69 70 71	62 61 61 68 67 68 69 70 70 71		102 103 104 105 106 107 108 109 110 111	102 103 104 105 106 107 108 109 110 111		142 143 144 145 146 147 148 149 150 151	142 143 144 145 146 147 148 149 150 151
511 RICHARDSON, J. 11 11 14 15 15 15 15 15 15 15 15 15 15 15 15 15 15 15 16 16 16 16 15 15 15 15 15 15 15 15 15 15 15 15 15 15 15 15 16 16 16 16 16 16 16 16 16 15 15 15 16 17 18 16 16 16 16 16 16 16 16 </td <td>1st half 2nd half Licence no. 504 505 506 507 508</td> <td>9 6 Pe 9 10 Pe Extra periods Players HILL, A. WOOD, V. (CAP) FLANNIGAN, M. FRENCH, D. CARR, A.</td> <td>eriod 1</td> <td>Player in X</td> <td>1 1 1 1 1 1 1 1 1 1 1 1 1 1 1 1 1 1 1</td> <td>2 P1 P2</td> <td>3 P2</td> <td></td> <td></td> <td>4 2 5 2 6 2 0 2 0 2 0 2 2 2 30 31 5 32</td> <td>21 22 24 25 26 20 28 29 30 30</td> <td>13 13 5 8 13 13</td> <td>8</td> <td>65 66 67 68 69 70 71</td> <td>82 63 61 68 67 68 69 70 71 72</td> <td></td> <td>102 103 104 105 106 107 108 109 110 111 112</td> <td>102 103 104 105 106 107 108 109 110 111 111</td> <td></td> <td>142 143 144 145 146 147 148 149 150 151</td> <td>142 143 144 145 146 147 148 149 150</td>	1st half 2nd half Licence no. 504 505 506 507 508	9 6 Pe 9 10 Pe Extra periods Players HILL, A. WOOD, V. (CAP) FLANNIGAN, M. FRENCH, D. CARR, A.	eriod 1	Player in X	1 1 1 1 1 1 1 1 1 1 1 1 1 1 1 1 1 1 1	2 P1 P2	3 P2			4 2 5 2 6 2 0 2 0 2 0 2 2 2 30 31 5 32	21 22 24 25 26 20 28 29 30 30	13 13 5 8 13 13	8	65 66 67 68 69 70 71	82 63 61 68 67 68 69 70 71 72		102 103 104 105 106 107 108 109 110 111 112	102 103 104 105 106 107 108 109 110 111 111		142 143 144 145 146 147 148 149 150 151	142 143 144 145 146 147 148 149 150
512 IZZARD, E. 12 5 5 75 115 115 155 115 155 115 155 115	1st half 2nd half Licence no. 505 506 507 508 509	9 6 Pe 9 10 Pe Extra periods Players HILL, A. WOOD, V. (CAP) FLANNIGAN, M. FRENCH, D. CARR, A. FOSTER, T.	eriod 1	Player in X X	1 71 P1 U2 P	2 P1 P2 P1	3 P2 P1			4 2 5 2 6 2 0 2 0 2 0 2 2 2 30 31 5 32	21 22 24 25 26 20 28 29 30 29 30 21 29 30 29 30 29 30 29 30 29 30 29 30 29 30 29 30 29 30 29 30 20 20 20 20 20 20 20 20 20 20 20 20 20	13 13 5 8 13 13 13	8	 64 65 66 67 68 69 70 71 72 	82 63 61 68 67 68 69 70 71 72		102 103 104 105 106 107 108 109 110 111 112	102 103 104 105 106 107 108 109 110 111 111		142 143 144 145 146 147 148 149 150 151 152	142 143 144 145 146 147 148 149 150 151
133 DAVIDSON, J. 13 X P3 U2 14 BISHOP, J. 14 X Tc T, GD 151 WILLIAMS, R. 15 X B 10 76 78 118 118 158 118 158 118 118 158 118 158 111 119 110 110 110 110	1st half 2nd half Licence no. 504 505 506 507 508 509 510	9 6 Pe 9 10 Pe Extra periods Players HILL, A. WOOD, V. (CAP) FLANNIGAN, M. FRENCH, D. CARR, A. FOSTER, T. FERREL, W.	eriod 1	Player in X X	1 71 P1 U2 P	2 P1 P2 P1	3 P2 P1			4 1 5 1 5 1 24 1 0 25 0 1 1 1 5 12 30 31 5 12 33 33	21 22 24 25 26 20 28 29 30 29 30 21 29 30 29 30 29 30 29 30 29 30 29 30 29 30 29 30 29 30 29 30 20 20 20 20 20 20 20 20 20 20 20 20 20	13 13 5 8 13 13 13	8	 66 66 67 68 69 70 71 72 73 	 42 63 64 68 69 70 71 72 73 		102 103 104 105 106 107 108 109 110 111 112 113	102 103 104 105 106 107 108 109 110 111 112 113		142 143 144 145 146 147 148 149 150 151 152 153	142 143 144 145 146 147 148 149 150 151 152 153
514 BISHOP, J. 14 X Tc Tr GD 37 37 Tr T7 117 115 115 115 115 115 115 X 115 X 115 X 118 1120 120 120 120 120 120 120 120 1160 11 1120 120 1160 11 112 120 1160 11 110	1st half 2nd half Licence no. 504 505 506 507 508 509 510 511	9 6 Pe 9 10 Pe Extra periods Players HILL, A. WOOD, V. (CAP) FLANNIGAN, M. FRENCH, D. CARR, A. FOSTER, T. FERREL, W. RICHARDSON, J.	eriod 1 eriod 3 eriod 3	Player in X X	1 71 P1 U2 P	2 P1 P2 P1	3 P2 P1			4 (a) 5 (c) 5 (c) 5 (c) 5 (c) 5 (c) 6 (c) 7	21 22 24 25 26 20 28 29 30 29 30 29 30 29 30 29 30 29 30 29 30 29 30 29 30 29 30 29 30 29 30 29 30 20 20 20 20 20 20 20 20 20 20 20 20 20	13 13 5 8 13 13 10 9	8	04 65 66 67 68 69 70 71 72 73 74 75	82 63 64 65 66 67 68 69 70 71 72 73 74 75		102 103 104 105 106 107 108 109 110 111 111 112 113 114 115	102 103 104 105 106 107 108 109 110 111 112 113 114 115		142 143 144 145 146 147 148 149 150 151 150 151 152 153 154 155	142 143 144 145 146 147 148 149 150 151 152 153 154 155
515 WILLIAMS, R. 15 X 8 26 28 10 74 78 118 118 158 15 Coach: MILLIGAN, S. B1 14 39 75 79 119 119 159 15 Assistant Coach: CLEESE, J. B1 14 39 75 79 119 119 159 15 110 15 110 15 110 150 110 150 110 150 110 150 110 150 110 150 110 150 110 110 150 110 150 110 110 150 110 110 150 110<	1 st half 2nd half Licence no. 504 505 506 506 507 508 509 510 511 512	9 6 Pe 9 10 Pe Extra periods Players HILL, A. WOOD, V. (CAP) FLANNIGAN, M. FRENCH, D. CARR, A. FOSTER, T. FERREL, W. RICHARDSON, J. IZZARD, E.	eriod 1 eriod 3 8 No. 4 5 6 7 7 8 9 9 10 11 12	Player in X X	1 1 1 1 1 1 1 1 1 1 1 1 1 1 1 1 1 1 1	2 P ₁ P ₂ P ₁ P ₂	3 P2 P1 P2 P2			4 (a) 5 (c) 5 (c) 5 (c) 5 (c) 5 (c) 6 (c) 7	21 22 24 25 26 20 28 29 30 29 30 29 30 29 30 29 30 29 30 29 30 29 30 29 30 29 30 29 30 29 30 29 30 20 20 20 20 20 20 20 20 20 20 20 20 20	13 13 5 8 13 13 10 9	8	04 65 66 67 68 69 70 71 72 73 74 15 76	82 63 64 65 66 67 68 69 70 71 72 73 74 75		102 103 104 105 106 107 108 109 110 111 111 112 113 114 115	102 103 104 105 106 107 108 109 110 111 112 113 114 115		142 143 144 145 146 147 148 149 150 151 150 151 152 153 154 155	142 143 144 145 146 147 148 149 150 151 152 153 154 155
Coach: MILLIGAN, S. B1 14 39 75 79 119 159 11 Assistant Coach: CLEESE, J. B1 14 39 75 79 119 159 150 11 Assistant Coach: CLEESE, J. B1 14 and 6 80 80 120 120 160 11 Scorer: M. NORTH Scores: Period 2 A 17 B 16 Assistant scorer: S. EAST Period 3 A 10 B 11 24"operator: J. WEST MEST Final Score: Team A 63 Team B 56 Umpire(1): Umpire(2): Umpire(2): Final Score: Team A 63 Team B 56	1st half 2nd half Licence no. 504 505 506 507 508 509 510 511 512 513	9 6 Pe 9 10 Pe Extra periods Players HILL, A. WOOD, V. (CAP) FLANNIGAN, M. FRENCH, D. CARR, A. FOSTER, T. FERREL, W. RICHARDSON, J. IZZARD, E. DAVIDSON, J.	eriod 1 eriod 3 eriod 3 No. 4 5 6 7 8 9 10 11 12 13	Player in X X X	1 1 1 1 1 1 1 1 1 1 1 1 1 1 1 1 1 1 1	2 P ₁ P ₂ P ₁ P ₂ U ₂	3 P2 P1 P2 P2			4 (a) 5 (a) 5 (a) 5 (a) 5 (a) 7 (a) 6 (a) 7	21 22 24 25 26 20 28 29 30 28 30 29 30 28 30 28 30 28 30 28 30 28 30 28 30 28 30 28 30 28 30 28 30 29 30 20 20 20 20 20 20 20 20 20 20 20 20 20	13 13 5 8 13 13 10 9	8	04 65 66 67 68 69 70 71 72 73 74 15 76	82 63 64 65 66 67 68 69 70 71 72 73 74 75 76		102 103 104 105 106 107 108 109 110 111 112 113 114 115 116	102 103 104 105 106 107 108 109 110 111 112 113 114 115 116		142 143 144 145 146 147 148 149 150 151 152 153 154 155 156	142 143 144 145 146 147 148 149 150 151 152 153 154 155 156
Assistant Coach: CLEESE, J. 14 40 6 80 80 120 120 160 11 Scorer: M. NORTH Scores: Period 1 A 15 B 11 Assistant scorer: S. EAST Period 3 A 10 B 11 Timer: B. SOUTH J. WEST Period 3 A 10 B 11 Referee: J. WEST Umpire(2): Final Score: Team A 63 Team B 56	1 st half 2nd half Licence no. 04 05 06 07 08 09 10 11 12 13 14	9 6 Pe 9 10 Pe Extra periods Players HILL, A. WOOD, V. (CAP) FLANNIGAN, M. FRENCH, D. CARP, A. FOSTER, T. FERREL, W. RICHARDSON, J. IZZARD, E. DAVIDSON, J. BISHOP, J. WILLIAMS, R.	eriod 1 eriod 3 8 8 8 8 8 8 8 8 9 9 10 11 12 13 14	Player in X X X X X X X	1 1 1 1 1 1 1 1 1 1 1 1 1 1 1 1 1 1 1	2 P ₁ P ₂ P ₁ P ₂ U ₂	3 P2 P1 P2 P2			4 3 5 3 5 3 244 0 25 0 3 28 30 31 5 22 33 3 3 24 5 5 36 37	21 22 24 25 26 20 28 29 30 30 30 31 33 33 33 34 35 26 37	13 13 5 8 13 13 10 9 8	8	04 65 66 67 68 69 70 71 72 73 74 15 76 77	82 63 64 68 67 68 69 70 71 72 73 74 75 76 77		102 103 104 105 106 107 108 109 110 111 112 113 114 115 116 117	102 103 104 105 106 107 108 109 110 111 112 113 114 115 116 117		142 143 144 145 146 147 148 149 150 151 152 153 154 155 156 157	142 143 144 145 146 147 148 149 150 151 152 153 154 155 156 157
Scorer: M. NORTH Scores: Period 1 A 15 B 11 Assistant scorer: S. EAST Period A 17 B 16 Timer: B. SOUTH Period A 10 B 11 24"operator: J. WEST WEST Period A 21 B 18 Referee:	1 st half 2nd half Licence no. 04 05 06 07 08 09 10 11 12 13 14	9 6 Pe 9 10 Pe Extra periods Players HILL, A. WOOD, V. (CAP) FLANNIGAN, M. FRENCH, D. CARR, A. FOSTER, T. FERREL, W. RICHARDSON, J. IZZARD, E. DAVIDSON, J. BISHOP, J. WILLIAMS, R. Coach: MILLIGAN, S.	eriod 1 eriod 3 8 No. 4 5 6 7 7 8 9 9 10 10 11 12 13 14 15	Player in X X X X X X X	1 1 1 1 1 1 1 1 1 1 1 1 1 1 1 1 1 1 1	2 P ₁ P ₂ P ₁ P ₂ U ₂	3 P2 P1 P2 P2 GD	4		4 3 5 3 5 3 244 0 25 0 3 28 29 30 31 3 3 3 3 24 5 3 6 36 37 3 2 4 3 2 5 3 6 37 3 2 4 3 2 5 3 5 3 5 3 5 5 5 5 5 5 5 5 5 5 5 5 5 5	21 22 24 25 26 29 30 28 29 30 28 29 30 28 30 29 30 28 30 29 30 28 30 29 30 27 28 30 30 27 28 30 30 37 28 30 37 29 30 30 37 30 30 37 30 30 37 30 30 30 30 30 30 30 30 30 30 30 30 30	13 13 5 8 13 13 13 10 9 8 8 10	8	D4 65 66 67 68 69 70 71 72 73 74 75 76 77 78	12 63 64 65 66 67 68 69 70 71 72 73 74 75 76 77 78		102 103 104 105 106 107 108 109 110 111 112 113 114 115 116 117 118	102 103 104 105 106 107 108 109 110 111 112 113 114 115 116 117 118		142 143 144 145 146 147 148 149 150 151 152 153 154 155 156 157 158	142 143 144 145 146 147 148 149 150 151 152 153 154 155 156 157 158
Assistant scorer: S. EAST Period 2 A 17 B 16 Timer: B. SOUTH Period 3 A 10 B 11 24"operator: J. WEST Period 4 A 21 B 18 Referee:	1 st half 2nd half Licence no. 04 05 06 06 07 08 09 10 11 12 13 14	9 6 Pe 9 10 Pe Extra periods Players HILL, A. WOOD, V. (CAP) FLANNIGAN, M. FRENCH, D. CARR, A. FOSTER, T. FERREL, W. RICHARDSON, J. IZZARD, E. DAVIDSON, J. BISHOP, J. WILLIAMS, R. Coach: MILLIGAN, S.	eriod 1 eriod 3 8 No. 4 5 6 7 7 8 9 9 10 10 11 12 13 14 15	Player in X X X X X X X	1 1 1 1 1 1 1 1 1 1 1 1 1 1 1 1 1 1 1	2 P ₁ P ₂ P ₁ P ₂ U ₂	3 P2 P1 P2 P2 GD	4		4 3 5 3 5 3 24 0 25 0 3 28 24 0 3 24 30 31 31 32 33 34 5 36 37 36 4 4	21 22 24 25 26 29 30 8 30 8 30 8 30 8 30 8 30 8 33 33 33 33 33 34 35 36 37 39	13 13 5 8 13 13 13 10 9 8 8 10	8	D4 65 66 67 68 69 70 71 72 73 74 75 76 77 78 79	12 63 64 68 67 68 69 70 71 72 73 74 75 76 77 78 79		102 103 104 105 106 107 108 109 110 111 112 113 114 115 116 117 118 119	102 103 104 105 106 107 108 109 110 111 112 113 114 115 116 117 118 119		142 143 144 145 146 147 148 149 150 151 152 153 154 155 156 157 158 159	142 143 144 145 146 147 148 149 150 151 152 153 154 155 156 157 158 159
Assistant scorer: 0. 2.101 Timer: B. SOUTH 24"operator: J. WEST Period 3 Period 4 A. 21 B B. 11 Period 4 Period 4 </td <td>1st half 2nd half Licence no. 04 05 06 07 08 09 10 11 12 13 14 15</td> <td>9 6 Pe 9 10 Pe Extra periods Players HILL, A. WOOD, V. (CAP) FLANNIGAN, M. FRENCH, D. CARR, A. FOSTER, T. FERREL, W. RICHARDSON, J. IZZARD, E. DAVIDSON, J. BISHOP, J. WILLIAMS, R. Coach: MILLIGAN, S. Assistant Coach: CLEESE</td> <td>eriod 1 eriod 3 eriod 3 A A A A A A A A A A A A A</td> <td>Player in X X X X X X X</td> <td>1 1 1 1 1 1 1 1 1 1 1 1 1 1 1 1 1 1 1</td> <td>2 P₁ P₂ P₁ P₂ U₂</td> <td>3 P2 P1 P2 P2 GD</td> <td>4</td> <td></td> <td>4 3 5 3 24 0 25 0 3 0 3 28 8 29 30 31 3 3 3 3 29 3 3 3 3 20 4 9 20 3 3 3 3 3 20 3 3 3 3 20 4 9 20 3 3 3 3 3 20 4 9 3 3 3 3 20 4 9 5 3 3 3 3 3 3 3 2 4 4 9 5 5 3 1 2 4 9 5 5 3 1 2 4 9 5 5 3 1 2 4 9 5 5 3 1 2 4 9 5 5 3 1 2 4 9 5 5 3 1 2 4 9 5 5 3 1 2 4 9 5 5 3 1 1 2 4 9 5 5 3 1 1 2 4 9 5 5 5 3 1 1 1 1 1 1 1 1 1 1 1 1 1 1 1 1</td> <td>21 22 24 25 26 20 28 29 30 30 30 31 33 33 34 35 26 37 28 39 30 24 35 26 37 28 39 30 24 30 26 37 30 26 37 26 37 26 37 26 37 26 37 26 37 26 37 26 37 26 37 26 37 26 37 26 37 37 37 37 37 37 37 37 37 37 37 37 37</td> <td>13 13 5 8 13 13 13 10 9 8 8 10 6</td> <td>88</td> <td>65 66 67 68 69 70 71 72 73 74 55 76 77 79 80</td> <td>82 63 64 68 67 68 69 70 71 72 73 74 75 76 77 78 79 80</td> <td>15</td> <td>102 103 104 105 106 107 108 109 110 111 112 113 114 115 116 117 118 119 120</td> <td>102 103 104 105 106 107 108 109 110 111 112 113 114 115 116 117 118 119</td> <td>8</td> <td>142 143 144 145 146 147 148 149 150 151 151 152 153 154 155 156 157 158 159 160</td> <td>142 143 144 145 146 147 148 149 150 151 152 153 154 155 156 157 158 159</td>	1st half 2nd half Licence no. 04 05 06 07 08 09 10 11 12 13 14 15	9 6 Pe 9 10 Pe Extra periods Players HILL, A. WOOD, V. (CAP) FLANNIGAN, M. FRENCH, D. CARR, A. FOSTER, T. FERREL, W. RICHARDSON, J. IZZARD, E. DAVIDSON, J. BISHOP, J. WILLIAMS, R. Coach: MILLIGAN, S. Assistant Coach: CLEESE	eriod 1 eriod 3 eriod 3 A A A A A A A A A A A A A	Player in X X X X X X X	1 1 1 1 1 1 1 1 1 1 1 1 1 1 1 1 1 1 1	2 P ₁ P ₂ P ₁ P ₂ U ₂	3 P2 P1 P2 P2 GD	4		4 3 5 3 24 0 25 0 3 0 3 28 8 29 30 31 3 3 3 3 29 3 3 3 3 20 4 9 20 3 3 3 3 3 20 3 3 3 3 20 4 9 20 3 3 3 3 3 20 4 9 3 3 3 3 20 4 9 5 3 3 3 3 3 3 3 2 4 4 9 5 5 3 1 2 4 9 5 5 3 1 2 4 9 5 5 3 1 2 4 9 5 5 3 1 2 4 9 5 5 3 1 2 4 9 5 5 3 1 2 4 9 5 5 3 1 2 4 9 5 5 3 1 1 2 4 9 5 5 3 1 1 2 4 9 5 5 5 3 1 1 1 1 1 1 1 1 1 1 1 1 1 1 1 1	21 22 24 25 26 20 28 29 30 30 30 31 33 33 34 35 26 37 28 39 30 24 35 26 37 28 39 30 24 30 26 37 30 26 37 26 37 26 37 26 37 26 37 26 37 26 37 26 37 26 37 26 37 26 37 26 37 37 37 37 37 37 37 37 37 37 37 37 37	13 13 5 8 13 13 13 10 9 8 8 10 6	88	65 66 67 68 69 70 71 72 73 74 55 76 77 79 80	82 63 64 68 67 68 69 70 71 72 73 74 75 76 77 78 79 80	15	102 103 104 105 106 107 108 109 110 111 112 113 114 115 116 117 118 119 120	102 103 104 105 106 107 108 109 110 111 112 113 114 115 116 117 118 119	8	142 143 144 145 146 147 148 149 150 151 151 152 153 154 155 156 157 158 159 160	142 143 144 145 146 147 148 149 150 151 152 153 154 155 156 157 158 159
Timer: B. SOUTH Period 4 21 B 18 24"operator: J. WEST extra Periods A A B // Referee:	1 st half 2nd half Licence no. 04 05 06 07 08 09 10 11 12 13 14 15 Scorer	9 6 Pe 9 10 Pe Extra periods Players HILL, A. WOOD, V. (CAP) FLANNIGAN, M. FRENCH, D. CARR, A. FOSTER, T. FERREL, W. RICHARDSON, J. IZZARD, E. DAVIDSON, J. IZZARD, E. DAVIDSON, J. BISHOP, J. WILLIAMS, R. Coach: MILLIGAN, S. Assistant Coach: CLEESE M. NOR	eriod 1 eriod 3 eriod 3 A a b c c c c c c c c c c c c c	Player in X X X X X X X	1 1 1 1 1 1 1 1 1 1 1 1 1 1 1 1 1 1 1	2 P ₁ P ₂ P ₁ P ₂ U ₂	3 P2 P1 P2 P2 GD	4		4 3 5 3 24 0 25 0 3 0 3 28 8 29 30 31 3 3 3 3 29 3 3 3 3 20 4 9 20 3 3 3 3 3 20 3 3 3 3 20 4 9 20 3 3 3 3 3 20 4 9 3 3 3 3 20 4 9 5 3 3 3 3 3 3 3 2 4 4 9 5 5 3 1 2 4 9 5 5 3 1 2 4 9 5 5 3 1 2 4 9 5 5 3 1 2 4 9 5 5 3 1 2 4 9 5 5 3 1 2 4 9 5 5 3 1 2 4 9 5 5 3 1 1 2 4 9 5 5 3 1 1 2 4 9 5 5 5 3 1 1 1 1 1 1 1 1 1 1 1 1 1 1 1 1	21 22 24 25 26 20 28 29 30 28 29 30 30 28 33 30 28 33 33 34 35 26 37 28 39 40	13 13 5 8 13 13 13 13 10 9 8 8 10 6 Perio	8 8	66 67 68 69 70 71 72 73 74 75 76 79 80 1	82 63 64 68 67 68 69 70 71 72 73 74 75 76 77 78 79 80	47	102 103 104 105 106 107 108 109 110 111 112 113 114 115 116 117 118 119 120	102 103 104 105 106 107 108 109 110 111 112 113 114 115 116 117 118 119	D	142 143 144 145 146 147 148 149 150 151 151 152 153 154 155 156 157 158 159 160 11	142 143 144 145 146 147 148 149 150 151 152 153 154 155 156 157 158 159
24"operator: J. WEST extra Periods A B Referee:	1 st half 2nd half Licence no. 04 05 06 07 08 09 10 11 12 13 14 15 Scorer	9 6 Pe 9 10 Pe Extra periods Players HILL, A. WOOD, V. (CAP) FLANNIGAN, M. FRENCH, D. CARR, A. FOSTER, T. FERREL, W. RICHARDSON, J. IZZARD, E. DAVIDSON, J. IZZARD, E. DAVIDSON, J. BISHOP, J. WILLIAMS, R. Coach: MILLIGAN, S. Assistant Coach: CLEESE M. NOR' ant scorer: S. EAST	eriod 1	Player in X X X X X X X	1 1 1 1 1 1 1 1 1 1 1 1 1 1 1 1 1 1 1	2 P ₁ P ₂ P ₁ P ₂ U ₂	3 P2 P1 P2 P2 GD	4		4 3 5 3 24 0 25 0 3 0 3 28 8 29 30 31 3 3 3 3 29 3 3 3 3 20 4 9 20 3 3 3 3 3 20 3 3 3 3 20 4 9 20 3 3 3 3 3 20 4 9 3 3 3 3 20 4 9 5 3 3 3 3 3 3 3 2 4 4 9 5 5 3 1 2 4 9 5 5 3 1 2 4 9 5 5 3 1 2 4 9 5 5 3 1 2 4 9 5 5 3 1 2 4 9 5 5 3 1 2 4 9 5 5 3 1 2 4 9 5 5 3 1 1 2 4 9 5 5 3 1 1 2 4 9 5 5 5 3 1 1 1 1 1 1 1 1 1 1 1 1 1 1 1 1	21 22 24 25 26 26 27 28 30 30 30 30 30 33 33 33 33 33 33 33 33	13 13 5 8 13 13 13 10 9 8 8 10 6 Perio	8 8 1 1 1 1 1 1 1 1 1 1 1 1 1 1 1 1 1 1	66 67 68 69 70 71 72 73 74 75 76 77 80 102	82 63 64 68 67 68 69 70 71 72 73 74 75 76 77 78 79 80	17	102 103 104 105 106 107 108 109 110 111 112 113 114 115 116 117 118 119 120	102 103 104 105 106 107 108 109 110 111 112 113 114 115 116 117 118 119	B	142 143 144 145 146 147 148 149 150 151 152 153 154 155 156 157 158 159 160 11 16	142 143 144 145 146 147 148 149 150 151 152 153 154 155 156 157 158 159
Referee: Final Score: Team A63Team B56 Umpire(1): Umpire(2): Of ADD///CPD0	1 st half 2nd half Licence no. 04 05 06 07 08 09 10 11 12 13 14 15 Scorer Assista	9 6 Pe 9 10 Pe Extra periods Players HILL, A. WOOD, V. (CAP) FLANNIGAN, M. FRENCH, D. CARR, A. FOSTER, T. FERREL, W. RICHARDSON, J. IZZARD, E. DAVIDSON, J. IZZARD, E. DAVIDSON, J. BISHOP, J. WILLIAMS, R. Coach: MILLIGAN, S. Assistant Coach: CLEESE M. NOR' ant scorer: S. EAST	eriod 1	Player in X X X X X X X	1 1 1 1 1 1 1 1 1 1 1 1 1 1 1 1 1 1 1	2 P ₁ P ₂ P ₁ P ₂ U ₂	3 P2 P1 P2 P2 GD	4		4 3 5 3 24 0 25 0 3 0 3 28 8 29 30 31 3 3 3 3 29 3 3 3 3 20 4 9 20 3 3 3 3 3 20 3 3 3 3 20 4 9 20 3 3 3 3 3 20 4 9 3 3 3 3 20 4 9 5 3 3 3 3 3 3 3 2 4 4 9 5 5 3 1 2 4 9 5 5 3 1 2 4 9 5 5 3 1 2 4 9 5 5 3 1 2 4 9 5 5 3 1 2 4 9 5 5 3 1 2 4 9 5 5 3 1 2 4 9 5 5 3 1 1 2 4 9 5 5 3 1 1 2 4 9 5 5 5 3 1 1 1 1 1 1 1 1 1 1 1 1 1 1 1 1	21 22 24 26 26 29 30 8 30 8 30 8 30 8 30 8 30 8 33 33 33 8 4 35 8 37 8 39 9 40	13 13 5 8 13 13 10 9 8 10 9 8 10 6 Perio Perio			82 63 64 68 67 68 69 70 71 72 73 74 75 76 77 78 79 80	17 10	102 103 104 105 106 107 108 109 110 111 112 113 114 115 116 117 118 119 120	102 103 104 105 106 107 108 109 110 111 112 113 114 115 116 117 118 119	B	142 143 144 145 146 147 148 149 150 151 152 153 154 155 156 157 158 159 160 11 16 11	142 143 144 145 146 147 148 149 150 151 150 151 152 153 154 155 156 157 158 159
Umpire(1): Umpire(2):	1 st half 2nd half Licence no. 04 05 06 07 08 09 10 11 12 13 14 15 Scorer Assista Timer:	9 6 Pe 9 10 Pe 10 Pe Extra periods Players HILL, A. WOOD, V. (CAP) FLANNIGAN, M. FRENCH, D. CARR, A. FOSTER, T. FERREL, W. RICHARDSON, J. IZZARD, E. DAVIDSON, J. BISHOP, J. WILLIAMS, R. Coach: MILLIGAN, S. Assistant Coach: CLEESE M. NOR' S. EAST B. SOUT	eriod 1 eriod 3 eriod 3 A eriod 3 A A A A A A A A A A A A A	Player in X X X X X X X	1 1 1 1 1 1 1 1 1 1 1 1 1 1 1 1 1 1 1	2 P ₁ P ₂ P ₁ P ₂ U ₂	3 P2 P1 P2 P2 GD	4		4 3 5 3 24 0 25 0 3 0 3 28 8 29 30 31 3 3 3 3 29 3 3 3 3 20 4 9 20 3 3 3 3 3 20 3 3 3 3 20 4 9 20 3 3 3 3 3 20 4 9 3 3 3 3 20 4 9 5 3 3 3 3 3 3 3 2 4 4 9 5 5 3 1 2 4 9 5 5 3 1 2 4 9 5 5 3 1 2 4 9 5 5 3 1 2 4 9 5 5 3 1 2 4 9 5 5 3 1 2 4 9 5 5 3 1 2 4 9 5 5 3 1 1 2 4 9 5 5 3 1 1 2 4 9 5 5 5 3 1 1 1 1 1 1 1 1 1 1 1 1 1 1 1 1	21 22 24 26 26 20 28 30 30 30 30 30 30 30 30 30 30 30 30 30	13 13 5 8 13 13 13 10 9 8 10 6 Perio Perio Perio	8 8 9 9 9 9 9 9 9 9 9 9 9	6 6 6 6 6 6 7 8 8 7 7 7 7 8 1 1 1 1 1 1 1 1 1 1	62 63 64 65 66 67 68 69 70 71 72 73 74 75 76 77 78 79 80 A A A A	17 10	102 103 104 105 106 107 108 109 110 111 112 113 114 115 116 117 118 119 120	102 103 104 105 106 107 108 109 110 111 112 113 114 115 116 117 118 119	B	142 143 144 145 146 147 148 149 150 151 152 153 154 155 156 157 158 159 160 11 16 11	142 143 144 145 146 147 148 149 150 151 150 151 152 153 154 155 156 157 158 159
	1 st half 2nd half Licence no. 104 105 106 107 108 109 111 122 13 14 15 Scorer Assista Timer:	9 6 Pe 9 10 Pe 10 Pe Extra periods Players HILL, A. WOOD, V. (CAP) FLANNIGAN, M. FRENCH, D. CARR, A. FOSTER, T. FERREL, W. RICHARDSON, J. IZZARD, E. DAVIDSON, J. BISHOP, J. WILLIAMS, R. Coach: MILLIGAN, S. Assistant Coach: CLEESE M. NOR' S. EAST B. SOUT	eriod 1 eriod 3 eriod 3 A eriod 3 A A A A A A A A A A A A A	Player in X X X X X X X	1 1 1 1 1 1 1 1 1 1 1 1 1 1 1 1 1 1 1	2 P ₁ P ₂ P ₁ P ₂ U ₂	3 P2 P1 P2 P2 GD	4		4 3 30 5 24 0 25 0 30 28 8 29 30 31 3 3 3 3 28 3 29 3 3 3 3 3 24 4 9 20 3 3 3 3 3 24 4 9 20 3 3 3 3 3 24 4 9 20 25 3 3 3 3 3 24 4 9 25 3 3 3 3 3 3 3 3 2 9 2 5 3 3 3 3 3 3 3 3 3 3 3 3 3 3 3 3 3 3	21 22 24 25 26 20 28 30 30 30 30 30 30 30 30 30 30 30 30 30	13 13 5 8 13 13 10 9 8 10 9 8 10 6 Perio Perio Perio	8 8 9 9 9 9 9 9 9 9 9 9 9	6 6 6 6 6 6 6 7 7 7 7 7 7 7 7 7 7	62 63 64 65 66 67 68 69 70 71 72 73 74 75 76 77 78 79 80 A A A A A A	17 10 21 /	102 103 104 105 106 107 108 109 110 111 112 113 114 115 116 117 118 119 120	102 103 104 105 106 107 108 109 110 111 112 113 114 115 116 117 118 119 120	B B B	142 143 144 145 146 147 148 149 150 151 155 156 155 156 157 158 159 160 11 16 11 18	142 143 144 145 146 147 148 149 150 151 152 153 154 155 156 157 158 159
	1 st half 2nd half Licence no. 04 05 06 07 08 09 10 11 12 13 14 15 Scorer Assista Timer: 24"ope	9 6 Pe 9 10 Pe Extra periods Extra periods HILL, A. WOOD, V. (CAP) FLANNIGAN, M. FRENCH, D. CARR, A. FOSTER, T. FERREL, W. RICHARDSON, J. IZZARD, E. DAVIDSON, J. DAVIDSON, J. BISHOP, J. WILLIAMS, R. Coach: MILLIGAN, S. Assistant Coach: CLEESE M. NOR: ant scorer: S. EAST B.SOUT J. WEST	eriod 1 eriod 3 eriod 3 A eriod 3 A A A A A A A A A A A A A	Player in X X X X X X X	1 1 1 1 1 1 1 1 1 1 1 1 1 1 1 1 1 1 1	2 P ₁ P ₂ P ₁ P ₂ U ₂	3 P2 P1 P2 P2 GD	4		4 3 30 5 24 0 25 0 30 28 8 29 30 31 3 3 3 3 28 3 29 3 3 3 3 3 24 4 9 20 3 3 3 3 3 24 4 9 20 3 3 3 3 3 24 4 9 20 25 3 3 3 3 3 24 4 9 25 3 3 3 3 3 3 3 3 2 9 2 5 3 3 3 3 3 3 3 3 3 3 3 3 3 3 3 3 3 3	21 22 24 25 26 20 28 30 30 30 30 30 30 30 30 30 30 30 30 30	13 13 5 8 13 13 10 9 8 10 9 8 10 6 Perio Perio Perio	8 8 9 9 9 9 9 9 9 9 9 9 9	6 6 6 6 6 6 6 7 7 7 7 7 7 7 7 7 7	62 63 64 65 66 67 68 69 70 71 72 73 74 75 76 77 78 79 80 A A A A A A	17 10 21 /	102 103 104 105 106 107 108 109 110 111 112 113 114 115 116 117 118 119 120	102 103 104 105 106 107 108 109 110 111 112 113 114 115 116 117 118 119 120	B B B	142 143 144 145 146 147 148 149 150 151 155 156 155 156 157 158 159 160 11 16 11 18	142 143 144 145 146 147 148 149 150 151 150 151 152 153 154 155 156 157 158 159
Captain's signature in case of protest Name of Winning team:	1 st half 2nd half Licence no. 104 105 106 107 108 109 110 111 122 133 144 15 Scorer Assista Timer: 24"ope Refere	9 6 Pe 9 10 Pe 9 10 Pe Extra periods Extra periods Players HILL, A. WOOD, V. (CAP) FLANNIGAN, M. FRENCH, D. CARR, A. FOSTER, T. FERREL, W. RICHARDSON, J. IZZARD, E. DAVIDSON, J. BISHOP, J. WILLIAMS, R. Coach: MILLIGAN, S. Assistant Coach: CLEESE M. NOR' ant scorer: S. EAST B. SOUT J. WEST e:	eriod 1	Player in N N N N N N N N N N N N N	1 1 1 1 1 1 1 1 1 1 1 1 1 1 1 1 1 1 1	2 P ₁ P ₂ P ₁ P ₂ U ₂	3 P2 P1 P2 P2 GD	4		4 3 30 5 24 0 25 0 30 28 8 29 30 31 3 3 3 3 28 3 29 3 3 3 3 3 24 4 9 20 3 3 3 3 3 24 4 9 20 3 3 3 3 3 24 4 9 20 25 3 3 3 3 3 24 4 9 25 3 3 3 3 3 3 3 3 2 9 2 5 3 3 3 3 3 3 3 3 3 3 3 3 3 3 3 3 3 3	21 22 24 25 26 20 28 30 30 30 30 30 30 30 30 30 30 30 30 30	13 13 5 8 13 13 10 9 8 10 9 8 10 6 Perio Perio Perio	8 8 9 9 9 9 9 9 9 9 9 9 9	6 6 6 6 6 6 6 7 7 7 7 7 7 7 7 7 7	62 63 64 68 67 68 69 70 71 72 73 74 75 76 77 78 79 80 Aan A Aan A	17 10 21 63	102 103 104 105 106 107 108 109 110 111 112 113 114 115 116 117 118 119 120	102 103 104 105 106 107 108 109 110 110 111 112 113 114 115 116 117 118 119 120	B B B	142 143 144 145 146 147 148 149 150 151 155 156 155 156 157 158 159 160 11 16 11 18	142 143 144 145 146 147 148 149 150 151 152 153 154 155 156 157 158 159

Example Scoresheet 5 BE Traditional Scoresheet

ENGL	AND RE	FEREES	v		U	MA	PIR	ES			16			2
	letro	FIELD Referee								pire 2		REI	c, 1	L .
				ST HALF SC				_	HALF SC	_		-	VERTIME !	_
eam A:	REFEREES			BIA	MB	В	M	A	A	M	A		M	
			410	-4	4 X 44 10347	-50	X	-47	1-9	1 X	-91	-	X	-
lour:	GREY		10	20-	F7	5)5	32	TT			6-			
am Fouls	Period 1 23	2 /E4 7 7	862		949	-	6	6 51	69	45			-	
	Period 3 3 4	4 WT3" 5' 68	118	14	920	354	-3	0 22	69	7	1095			12
			30	6		33 -			79	7				
ne-outs	182 1 384 731	O Extra		9	-	650	4	11.5	61-	-9	11 97	1+	+	
iods	142 1 344 131		8 1 4	-		959			67	3				
Licence No	Players	No Payer in	37136				56			10	15 98 15 99		-	
114	SMITH A.	4 (X 3 6	- 8-	014		5 61	6	051	71-	-	SUI		+	
135	JONES, B.	6 X 3	814			76			72	7				
17	WILLIAMS, C.	7 × 4 10 3 90-	- 416			76					15 100			
119	BROWN, D.	882411	- 72	16		9)66	17	2	6	-	15101		-	-
21	TAYLOR, E.	10 × 6 5'10'-	11 18		-	+		16	Bro	4			-	-
125	DAVIES, F. WILSON, G.	11 × 127 12-6FFFFF	102			369		16		+	-	+	+	-
<i>133</i> 147	EVANS, H. (CAP)	15 279	F9248			5 70		-		1				
139	THOMAS. 1.	17	96	18		-	16	H G						
106	JOHNSON, J.	21 (X10)	11 25				4	1)67 1)67						
103	ROBERTS, K.	378-		20			1	0 68					-	
111	WALKER, L.	99 × 92	103			-	1	0-		-			-	
642	Cosch: WRIGHT, M.	M. Urght P96	EGD 7	-		5)78		+	++	-		+	-	
	Coach:		7271	-				5 69			1			
				26			1	5 7						
eam B:	UMPIRES	and the second	2(2				6	5 7/						
			6 <u>27</u> 8303 831					D 74		-			-	
our:	BLACK		8303			7 78		-		+		++	+	
							1 1							
1.1.1		2 17 2P7'0'	831			-	2	1 75		+			+	
m Fouls	Period 1 076	1 9 2 /E3P7'8'	(8)34-4	131	++++		2	- 1		-			-	
m Fouls			(8)34-4	131			2							
m Fouls	Period ¹ 0 ⁷ 6		(2) 34-4 2	1 <u>31</u> 7 <u>32</u> 7 <u>33</u>		8 79	2 2 2	170						
	Period 3	19 4 11 4 4 68	(2)344 2 1 11 355	33		8 79	2 2 2 2 2 2 2 2 2 2 2 2 2 2 2 2 2 2 2 2	4 76 4 71						
e-outs		19 4 11 4 4 6E	(2)344 2 1 11 355	33		87	2 2 2 2 2 2 2 2 2 2 2 2 2 2 2 2 2 2 2 2	4 76 4 71						
e-outs	Period 3	• • • • • • • • • • • • • • • • • • •	(2) 34 4 2 11 <u>35</u> 5 6 5 7 7	33		8 79	2 2 1 1 1 1 1 1							
e-outs ods	Period 3	19 4 11 4 4 68	(2)344 2 11 (355 6 5 7 7 7	33		381		4 76 4 71						
e-outs ods icence No	Period 3 5 7 1 & 2 8 9 3 & 4 9 1 Players		(2)344 2 11 355 6 5 7 7 4 36	33		8 79								
e-outs ods icence No 467	Period 3 [5] 1 & 2 8 9 3 & 4 9 (Players <i>ROBINSON, N.</i> <i>THOMRSON, O.</i>		(2)344 2 11 355 6 5 7 7 4 36 4 - 4 - 4 31 8 6	33		381								
e-outs ods icence No 467 479	Period 3 7 57 1 & 2 8 9 3 & 4 9 7 Players ROBINSON, N.		(2)344 2 11 355 6 5 7 7 4 36 4 - 4 - 4 31 8 6	33		2 83								
e-outs ods icence No 467 479 433 415	Period 3 1 5 1 & 2 8 9 3 & 4 9 1 Players ROBINSON, N. THOMRSON, O. WHITE, P. (CAP) HUGHES, Q.	4 1 4 4 6€ Extra Pouls 1 2 3 4 0 8 9° 1 2 3 4 2 8 07 77 91 5 × 77 1 6€ 10 6 × 97 1	(2)344 2 11 355 6 5 7 7 4 26 4 - 4 - 4 - 4 - 8 2 11 38 11 38	33		23 81 21 83 5 85								
e-outs ods icence No 467 479 433 415 411	Period 3 157 182 89 384 91 Players ROBINSON, N. THOMRSON, O. WHITE, P. (CAP) HUGHES, Q. EDWARDS, R.	$\begin{array}{c} \mathbf{P} \\ $	(2)344 2 11 355 6 5 6 5 7 7 4 30 4 - 4 31 - 4 31 - 8 2 11 38 - 11 38 - 11 38 - 11 38 - 11 38 - 11 38 - 1 38 - - - - - - - - - - - - - - - - - - -	33		23 81 21 83 5 85								
e-outs ods icence No 467 479 433 415 411 477	Period 3 157 182 89 384 91 Players ROBINSON, N. THOMRSON, O. WHITE, P. (CAP) HUGHES, Q. EDWARDS, R. HALL, S.	4 1 4 4 6€ Extra Extra No num 1 2 3 4 3 0 × 9° 2 × 0° 7° 7° 9 5 × 7′ 1 6€ 10 6 × 9° 11 7 × 7′ 5° 9°	(2)344 2 2 3 4 5 4 5 4 5 4 7 7 7 7 7 7 7 7 7 7 7 7 7	83 35 36 39		23 81 21 83 5 85 8 87 6 88								
e-outs ods 467 479 4.33 415 411 477 406	Period 3 [57] 182 89 384 91 Players ROBINSON, N. THOMRSON, O. WHITE, P. (CAP) HUGHES, Q. EDWARDS, R. HALL, S. WOOD, T.	4 1 4 4 6€ Extra Extra No nerro 1 2 3 4 3 0 × 9° 2 × 0° 7° 7° 9 5 × 7° 1 6° 10° 10° 4' 4	(2)344 2 11 355 6 5 6 5 7 7 4 36 4 - 4 37 8 2 11 38 11 38 12 5 13 5 14 - 14 -	33		23 81 21 83 5 85 8 87 6 88								
e-outs ods icence No 467 479 433 415 411 477 406 494	Period 3 1 5 182 89 384 91 Players ROBINSON, N. THOMRSON, O. WHITE, P. (CAP) HUGHES, Q. EDWARDS, R. HALL, S. WOOD, T. LEWIS, U.	4 1 4 4 6€ Extra Extra No num 1 2 3 4 3 0 × 9° 5 × 7' 1 6 6 6 × 9° 7 × 7' 5 9 8 × 66 9 × 10 10' 10' 4' 4 10 × 12 9° F F F	(2) 34-4 2 11 355 5 7 7 4 36 4 - 4 37 8 2 11 38 11 38	83 35 36 39		23 81 21 83 5 85								
e-outs ods <u>icence No</u> <u>467</u> <u>479</u> <u>433</u> <u>415</u> <u>411</u> <u>477</u> <u>406</u> <u>494</u> <u>444</u>	Period 3 1 5 182 89 384 91 Players ROBINSON, N. THOMPSON, O. WHITE, P. (CAP) HUGHES, Q. EDWARDS, R. HALL, S. WOOD, T. LEWIS, U. JACKSON, V.	$\begin{array}{c c} \mathbf{P} & \mathbf{P} & \mathbf{P} & \mathbf{P} & \mathbf{P} & \mathbf{P} \\ \mathbf{P} & \mathbf{P} & \mathbf{P} & \mathbf{P} & \mathbf{P} \\ \mathbf{P} & \mathbf{P} & \mathbf{P} & \mathbf{P} & \mathbf{P} \\ \mathbf{P} & \mathbf{P} & \mathbf{P} & \mathbf{P} & \mathbf{P} \\ \mathbf{P} \\ \mathbf{P} & \mathbf{P} \\ \mathbf{P} \\ \mathbf{P} \\ \mathbf{P} & \mathbf{P} \\ \mathbf{P} \\ \mathbf{P} \\ \mathbf{P} & \mathbf{P} \\ $	(2) 34 4 2 11 35 5 5 7 7 4 36 4 - 4 37 4 36 4 - 8 2 11 39 4 40 9 4 40 9 6 6 6 6 6 6 6 6 6 6 6 6 6 6 6 6 6 6 6	83 35 36 39		23 81 21 83 5 85 8 87 6 88								
e-outs ods 467 479 433 415 411 477 406 494 494 494 416	Period 3 1 5 182 89 384 91 Players ROBINSON, N. THOMRSON, O. WHITE, P. (CAP) HUGHES, Q. EDWARDS, R. HALL, S. WOOD, T. LEWIS, U.	4 1 4 4 6€ Extra Extra No numera 1 2 3 4 3 0 × 9°C 2 × 0° 7° 9 5 × 7′ 1 6 6 6 × 9° 1 1 7 × 7′ 5° 9 8 × 66 9 × 10° 10° 10° 4 4 10× 12 9° F F F 14 × 30°	(2) 34-4 2 11 355 5 5 6 5 7 7 4 36 4 - 4 37 8 2 11 38 11 38	33 35 36 39 42 10 42	25 8	23 81 21 83 5 85 6 88 6 88 6 89 7 91 24		4 77 7 84 4 82 7 84 4 82 7 84 4 82 7 84 7 84 7 84 7 84 9 89 7 84 7 84 9 89 7 84 9 89 89 89 89 89 89 89 89 89 89 89 89 89 8	2 2 2 2 2 2 2 2 2 2 2 2 2 2 2 2 2 2 2		22			_
e-outs ods Jicence No 467 479 433 415 411 477 477 470 477 471 476 494 474 476 494 416 422	Period 3 1 5 182 89 384 91 Players ROBINSON, N. THOMRSON, O. WHITE, P. (CAP) HUGHES, Q. EDWARDS, R. HALL, S. WOOD, T. LEWIS, U. JACKSON, V. HILL, W. WARD, X.	$\begin{array}{c} 4 & 1^{1} & 4^{1} & 4^{2} & 6^{2} \\ \hline 0 & Extra \\ \hline 0 & Extra \\ \hline 0 & Fouls \\ 1 & 2 & 3 & 4 \\ \hline 0 & X & 7^{2} \\ 2 & X & 0^{7} & 7^{7} & 9 \\ \hline 5 & X & 7^{7} & 1 & 6^{2} & 10^{7} \\ \hline 5 & X & 7^{7} & 1 & 6^{2} & 10^{7} \\ \hline 6 & X & 7^{7} & 1 & 6^{2} & 10^{7} \\ \hline 6 & X & 7^{7} & 1 & 6^{2} & 10^{7} \\ \hline 6 & X & 7^{7} & 1 & 6^{2} & 10^{7} \\ \hline 6 & X & 7^{7} & 5^{7} & 9^{7} \\ \hline 8 & X & 6^{7} & 10^{7} & 10^{7} & 4^{7} \\ \hline 7 & X & 7^{7} & 5^{7} & 9^{7} \\ \hline 8 & X & 6^{7} & 10^{7} & 10^{7} & 4^{7} \\ \hline 7 & X & 7^{7} & 5^{7} & 9^{7} \\ \hline 7 & X & 7^{7} & 5^{7} & 9^{7} \\ \hline 7 & X & 7^{7} & 5^{7} & 9^{7} \\ \hline 7 & X & 7^{7} & 5^{7} & 9^{7} \\ \hline 2 & X & 8^{7} \\ \hline 2 & X & 8^{7} \\ \hline 3 & X & 10^{7} \\ \hline \end{array}$	(2) 34 4 2 11 35 5 6 5 7 7 4 36 4 - 4 37 8 2 11 38 11 38 11 38 11 38 11 38 11 39 4 40 9 4 1- 6 440 9 4 1- 6 440 9 4 1- 6 440 9 4 1- 6 5 5 5 6 5 7 7 7 7 7 7 7 7 7 7 7 7 7 7 7 7 7 7 7	33 35 36 39 39 39 42 10 39	25 B 30 B	23 81 21 83 5 85 8 87 6 88		4 77 7 84 4 82 7 84 4 82 7 84 4 82 7 84 7 84 7 84 7 84 9 89 7 84 7 84 9 89 7 84 9 89 89 89 89 89 89 89 89 89 89 89 89 89 8	2 2 2 2 2 2 2 2 2 2 2 2 2 2 2 2 2 2 2					
e-outs ods 467 479 433 415 411 477 406 494 446 494 416 422	Period 3 [5] 182 89 384 91 Players ROBINSON, N. THOMRSON, O. WHITE, P. (CAP) HUGHES, Q. EDWARDS, R. HALL, S. WOOD, T. LEWS, U. JACKSON, V. HILL, W. WARD, X. CORCH: BAKER, Y.	$\begin{array}{c} 4 & 1^{1} & 4^{1} & 4^{2} & 6^{2} \\ \hline 0 & Extra \\ \hline 0 & Extra \\ \hline 0 & Fouls \\ 1 & 2 & 3 & 4 \\ \hline 0 & X & 7^{2} \\ 2 & X & 0^{7} & 7^{7} & 9 \\ \hline 5 & X & 7^{7} & 1 & 6^{2} & 10^{7} \\ \hline 5 & X & 7^{7} & 1 & 6^{2} & 10^{7} \\ \hline 6 & X & 7^{7} & 1 & 6^{2} & 10^{7} \\ \hline 6 & X & 7^{7} & 1 & 6^{2} & 10^{7} \\ \hline 6 & X & 7^{7} & 1 & 6^{2} & 10^{7} \\ \hline 6 & X & 7^{7} & 5^{7} & 9^{7} \\ \hline 8 & X & 6^{7} & 10^{7} & 10^{7} & 4^{7} \\ \hline 7 & X & 7^{7} & 5^{7} & 9^{7} \\ \hline 8 & X & 6^{7} & 10^{7} & 10^{7} & 4^{7} \\ \hline 7 & X & 7^{7} & 5^{7} & 9^{7} \\ \hline 7 & X & 7^{7} & 5^{7} & 9^{7} \\ \hline 7 & X & 7^{7} & 5^{7} & 9^{7} \\ \hline 7 & X & 7^{7} & 5^{7} & 9^{7} \\ \hline 2 & X & 8^{7} \\ \hline 2 & X & 8^{7} \\ \hline 3 & X & 10^{7} \\ \hline \end{array}$	(2) 34 4 2 11 35 5 7 7 4 36 4 - 4 37 8 6 1 38 1/39 4 40 9 4 40 9 4 40 9 4 40 9 4 40 9 5 6 6 42 6 44 10 6 42 6 44 10 7 7 7 7 7 7 7 7 7 7 7 7 7 7 7 7 7 7	33 35 36 36 36 36 36 36 36 36 36 36 36 36 36	25 B 30 B	23 81 21 83 5 85 6 88 6 88 6 89 7 91 24		4 77 7 84 4 82 7 84 4 82 7 84 4 82 7 84 7 84 7 84 7 84 9 89 7 84 7 84 9 89 7 84 9 89 89 89 89 89 89 89 89 89 89 89 89 89 8	• • •	A 2	4	В	_	
e-outs ods 467 479 433 415 411 477 406 494 446 494 416 422	Period 3 1 5 182 89 384 91 Players ROBINSON, N. THOMRSON, O. WHITE, P. (CAP) HUGHES, Q. EDWARDS, R. HALL, S. WOOD, T. LEWIS, U. JACKSON, V. HILL, W. WARD, X.	$\begin{array}{c c} \mathbf{P} & \mathbf{P} & \mathbf{P} \\ \mathbf{P} & \mathbf{P} & \mathbf{P} \\ \mathbf{P} & \mathbf{P} & \mathbf{P} \\ \mathbf{P} & \mathbf{P} \\ \mathbf{P} & \mathbf{P} \\ \mathbf{P} & \mathbf{P} \\ $	(2) 34 4 2 11 35 5 6 5 7 7 4 36 4 - 4 37 8 2 11 38 11 38 11 38 11 38 11 38 11 39 4 40 9 4 1- 6 440 9 4 1- 6 440 9 4 1- 6 440 9 4 1- 6 5 5 5 6 5 7 7 7 7 7 7 7 7 7 7 7 7 7 7 7 7 7 7 7	33 35 36 36 36 36 36 36 36 36 36 36 36 36 36	25 B 30 B	23 81 21 83 5 85 6 88 6 88 6 89 7 91 24		4 77 7 84 4 82 7 84 4 82 7 84 4 82 7 84 7 84 7 84 7 84 9 89 7 84 7 84 9 89 7 84 9 89 89 89 89 89 89 89 89 89 89 89 89 89 8	• • •	A 2		В	_	
e-outs ods 467 479 433 411 477 406 494 416 494 416 492 774 777	Period 3 [57] 182 89 384 91 Players ROBINSON, N. THOMRSON, O. WHITE, P. (CAP) HUGHES, Q. EDWARDS, R. HALL, S. WOOD, T. LEWIS, U. JACKSON, V. HILL, W. WARD, X. COACH: BAKER, Y. MAILING LEE, Z.	$\begin{array}{c} 4 & 1^{1} & 4^{1} & 4^{2} & 6^{2} \\ \hline 0 & Extra \\ \hline 0 & Extra \\ \hline 0 & Fouls \\ 1 & 2 & 3 & 4 \\ \hline 0 & X & 7^{2} \\ 2 & X & 0^{7} & 7^{7} & 9 \\ \hline 5 & X & 7^{7} & 1 & 6^{2} & 10^{7} \\ \hline 5 & X & 7^{7} & 1 & 6^{2} & 10^{7} \\ \hline 6 & X & 7^{7} & 1 & 6^{2} & 10^{7} \\ \hline 6 & X & 7^{7} & 1 & 6^{2} & 10^{7} \\ \hline 6 & X & 7^{7} & 1 & 6^{2} & 10^{7} \\ \hline 6 & X & 7^{7} & 5^{7} & 9^{7} \\ \hline 8 & X & 6^{7} & 10^{7} & 10^{7} & 4^{7} \\ \hline 7 & X & 7^{7} & 5^{7} & 9^{7} \\ \hline 8 & X & 6^{7} & 10^{7} & 10^{7} & 4^{7} \\ \hline 7 & X & 7^{7} & 5^{7} & 9^{7} \\ \hline 7 & X & 7^{7} & 5^{7} & 9^{7} \\ \hline 7 & X & 7^{7} & 5^{7} & 9^{7} \\ \hline 7 & X & 7^{7} & 5^{7} & 9^{7} \\ \hline 2 & X & 8^{7} \\ \hline 2 & X & 8^{7} \\ \hline 3 & X & 10^{7} \\ \hline \end{array}$	(2) 34 4 2 11 35 5 7 7 4 36 4 - 4 37 8 6 1 38 1/39 4 40 9 4 40 9 4 40 9 4 40 9 4 40 9 5 6 6 42 6 44 10 6 42 6 44 10 7 7 7 7 7 7 7 7 7 7 7 7 7 7 7 7 7 7	33 36 36 37 139 142 1101 A riod 1 A ertime A	25 B 30 B	23 81 21 83 5 85 6 88 6 88 6 88 6 88 6 88 7 91 24 28 -		4 77 7 84 4 82 7 84 4 82 7 84 4 82 7 84 7 84 7 84 7 84 9 89 7 84 7 84 9 89 7 84 9 89 89 89 89 89 89 89 89 89 89 89 89 89 8	• • •	A 2	4	8	24	
e-outs ods 467 479 433 415 411 477 406 494 416 494 416 422 774 777	Period 3 [57] 182 89 384 91 Players ROBINSON, N. THOMRSON, O. WHITE, P. (CAP) HUGHES, Q. EDWARDS, R. HALL, S. WOOD, T. LEWIS, U. JACKSON, V. HILL, W. WARD, X. COACH: BAKER, Y. MAILING LEE, Z.	$\begin{array}{c} 4 & 1^{1} & 4^{1} & 4^{2} & 6^{2} \\ \hline 0 & Extra \\ \hline 0 & Extra \\ \hline 0 & Fouls \\ 1 & 2 & 3 & 4 \\ \hline 0 & X & 7^{2} \\ 2 & X & 0^{7} & 7^{7} & 9 \\ \hline 5 & X & 7^{7} & 1 & 6^{2} & 10^{7} \\ \hline 5 & X & 7^{7} & 1 & 6^{2} & 10^{7} \\ \hline 6 & X & 7^{7} & 1 & 6^{2} & 10^{7} \\ \hline 6 & X & 7^{7} & 1 & 6^{2} & 10^{7} \\ \hline 6 & X & 7^{7} & 1 & 6^{2} & 10^{7} \\ \hline 6 & X & 7^{7} & 5^{7} & 9^{7} \\ \hline 8 & X & 6^{7} & 10^{7} & 10^{7} & 4^{7} \\ \hline 7 & X & 7^{7} & 5^{7} & 9^{7} \\ \hline 8 & X & 6^{7} & 10^{7} & 10^{7} & 4^{7} \\ \hline 7 & X & 7^{7} & 5^{7} & 9^{7} \\ \hline 7 & X & 7^{7} & 5^{7} & 9^{7} \\ \hline 7 & X & 7^{7} & 5^{7} & 9^{7} \\ \hline 7 & X & 7^{7} & 5^{7} & 9^{7} \\ \hline 2 & X & 8^{7} \\ \hline 2 & X & 8^{7} \\ \hline 3 & X & 10^{7} \\ \hline \end{array}$	(2) 34 4 2 11 35 5 6 5 7 7 4 36 4 - 4 37 8 2 11 38 11 39 4 40 9 4 40 9 400 10000000000000000000000000000000000	33 36 36 37 139 142 1101 A riod 1 A ertime A	25 B 30 B Team A_IOI JMP1RE	23 81 21 83 5 85 6 88 6 88 6 88 6 88 6 88 6 88 7 91 24 28 		4 77 7 84 4 82 7 84 4 82 7 84 4 82 7 84 7 84 7 84 7 84 9 89 7 84 7 84 9 89 7 84 9 89 89 89 89 89 89 89 89 89 89 89 89 89 8	• • •	A 2	4 02	8	24	
Licence No 467 479 433 415 411 471 406 494 471 406 494 416 422 774 777 777 tain in case	Period 3 [5] 182 89 384 91 Players ROBINSON, N. THOMRSON, O. WHITE, P. (CAP) HUGHES, Q. EDWARDS, R. HALL, S. WOOD, T. LEWIS, U. JACKSON, V. HILL, W. WARD, X. Coach: BAKER, Y. MARD, X. Coach: BAKER, Y. MARD, X.	$\begin{array}{c c} & 1 & 1 & 1 & 1 & 1 & 1 & 1 & 1 & 1 & $	(2) 34 4 2 11 35 5 6 5 7 7 4 36 4 - 4 37 8 2 11 38 11 39 4 40 9 4 40 9 400 10000000000000000000000000000000000	33 35 36 39 39 39 39 39 39 39 39 39 42 39 42 544 544 544 544 544 544 544 544 544	25 8 30 8 Team A_101)MP1RE	23 81 21 83 5 85 6 88 6 88 6 88 6 88 6 88 6 88 7 91 24 28 		4 77 7 84 4 82 7 84 4 82 7 84 4 82 7 84 7 84 7 84 7 84 9 89 7 84 7 84 9 89 7 84 9 89 89 89 89 89 89 89 89 89 89 89 89 89 8	• • •	A 2	4 02	В	24	
e-outs ods icence No 467 479 433 415 411 477 406 494 416 494 416 422 774 777 774 777 tain in case	Period 3 1 5 182 89 384 91 Players ROBINSON, N. THOMRSON, N. THOMRSON, O. WHITE, P. (CAP) HUGHES, Q. EDWARDS, R. HALL, S. WOOD, T. LEWIS, U. JACKSON, V. HILL, W. WARD, X. Coach: BAKER, Y. Kontest LIC. NO NAME	4 1 4 4 6 Extra 0 Extra 1 2 3 4 0 × 9° 2 × 0° 7° 1 6 5 × 7′ 1 6 5 × 7′ 1 6 6 × 9° 1' 7 × 7′ 5° 9° 8 × 6′ 9 × 10° 10° 10° 10° 4' 4 10 × 12 9° 7° 7° 8 × 6′ 9 × 10° 10° 10° 10° 4' 4 10 × 12 9° 7° 7° 8 × 6′ 9 × 10° 10° 10° 10° 4' 4 10 × 12 9° 7° 7° 8 × 6′ 9 × 10° 10° 10° 10° 4' 4 10 × 12 9° 7° 7° 8 × 6′ 9 × 10° 10° 10° 10° 4' 4 10 × 12 9° 7° 7° 8 × 6′ 9 × 10° 10° 10° 10° 4' 4 10 × 12 9° 7° 7° 8 × 6′ 9 × 10° 10° 10° 10° 4' 4 10 × 12 9° 7° 7° 8 × 10° 10° 10° 10° 4' 4 10 × 12 9° 7° 7° 7° 8 × 10° 10° 10° 10° 4' 4 10 × 12 9° 7° 7° 7° 8 × 10° 10° 10° 10° 10° 4' 4 10 × 12 9° 7° 7° 7° 7° 8 × 10° 10° 10° 10° 10° 4' 4 10 × 12 9° 7° 7° 7° 7° 7° 8 × 10° 10° 10° 10° 10° 4' 4 10 × 12 9° 7° 7° 7° 7° 7° 7° 8 × 10° 10° 10° 10° 10° 10° 4' 4 10 × 12 9° 7° 7° 7° 7° 7° 7° 7° 7° 7° 7° 7° 7° 7°	(2) 34 4 2 11 35 5 6 5 7 7 4 36 4 - 4 37 8 2 11 38 11 39 4 40 9 4 40 9 4 40 9 4 40 9 9 4 40 9 4 40 9 4 40 9 4 40 9 40 9	33 36 36 37 39 42 103 42 103 42 103 103 103 101	25 B 30 B Team A_IOI JMP1RE	23 82 21 83 5 85 8 97 8 97		4 77 7 84 4 82 7 84 4 82 7 84 4 82 7 84 7 84 7 84 7 84 9 89 7 84 7 84 9 89 7 84 9 89 89 89 89 89 89 89 89 89 89 89 89 89 8	• • •	A 2	4 02	В	24	

Example Scoresheet 5 BE Running Scoresheet

BASKET	BALL Competition OFFI	CIALS' CUP 20	16 Time	17	1:4	5	D	ate /(0.0	9.2	oil		latch	No (55
ENGLA	IND	8.20.20 Autom	v					MPI			Ť				
1	•/	FEREES Refe		10.77			23				1	Umpi	ire 2	REF	F.L.
eam A:	REFEREES			Г			R	UNN	JIN	GS	co	ORI	-		
eam Fouls	Period 1	2 XXX		A	1	в	A	1	B	Γ.	4	-	3	A	в
	Period 3			4	1			41 41	-		81	8	33	121	121
ime-outs	rendu •			T	2 1	10	6	52 9	0	60		82	~	122	122
eriods 1	82 1= 384 73	BIO Extra	F	15	3			43 43			83	25	21	123	123
					1 4	9	6	4 4		37	×	84		124	124
Licence No	Players	No Payer Fou			5 5			45 45	+		85	×	5	125	
		1 2 3	4 5	(8)	1	0	-	46 46	1-	2	87	86	8	126	126
114	SMITH, A.	$4 \otimes P T_c - 6 \times P_2$		11	8	-	440	48 48	8	-	87	-	8	127	127
135	JONES, B. WILLIAMS, C.	6 X 12 7 X U2 P. U2	GD	"	9 9	6		40 40		G	88		6	120	129
117	BROWN, D.	8×PPTi		-	0 10	2	-	50	1			90	-	130	130
121	TAYLOR, E.	10 × P2 P1 P2		8	-	9	-	51 51		4		9	7	131	131
125	DAVIES, F.	11 × TC P			2 12	1		52 52			92	92		132	132
/33	WILSON,G.	12-FFF	FF	37	8 13		6	58 50	E	6	×	93	0	133	133
147	EVANS, H. (CAP)	15× PB2-		8 1	1	0		54 🛢	33		94	X	6	134	134
139	THOMAS, 1.	17-		1	5 15		11	55 55	-	10	98		6	135	135
106	JOHNSON, J.	21 × B		41		-		56 50	10		96	96		136	136
103	ROBERTS, K.	378			7 17	-	101	57 57	-	11	×	91	7	137	137
111	WALKER, L.	99 × Ac		112	-	16		58 58	10	15	-		6	138	
642	Coach: WRIGHT, M.	M. Wright B	CI BC GD	1			0		Ø	15			7	139	139
-	Coach:	0		$\widehat{\mathbf{m}}$	0 20	10	4	60 60		15	100	100	-	140	140
eam B:	UMPIRES.	and the second	<u> </u>		-	-		60 61 62 60		15		62	6	141	
- Fride	Period 1			-	3 25	0	-	63 6	1.		103	103	6	143	143
eam Fouls	Period 1			A	10		0	64 64			104	104	1	144	144
	Period 3			110	-			65 65		1	105	05		145	145
me-outs	renou - y			2	6 20	10		66 68	(9)	1	106	06		146	146
eriods 1	82 89 384 9	/O Extra		72	27		Ð.	67 67			107	107		147	147
				2	8 28		10	68 68			108	108		148	148
Licence No	Players	No Payer Fou	Is	62	5 75	2	15	69 65	33		109	100		149	149
LICENCE NO	Flayers	1 2 3	4 5	0	30	-		10 14			110	+ +		150	150
467	ROBINSON, N.	0 × Dc		0	34	21	10	71	-		111	-	_	151	151
479	THOMPSON, O.	2 × Ti Ti Q			2 3			72 72	-		1	112		152	
433	WHITE, P. (CAP)	5 × P3 P To	P2		3 3	7	0		33	1	-	113			153
415	HUGHES, Q.	6 × T. P		8	4 34		w	74	-			114		154	
411	EDWARDS, R.	7 × P. T. P2		111	1	0	-		5			116	+		156
477	HALL, S.	8 8 2	000	17	37	7	-			-	+	117	H	157	
406	WOOD, T.		P2 PiF	T	3/	-	-	78 0	-		+	118	H		158
494	LEWIS, U. JACKSON, V.	10 × 10 F F		ii i	-	2	10		8		1	119	1		159
416	HILL, W.	21 × P2		4	40	~		80 80			120			160	
422	WARD, X.	33 × P2	Scores	Period	11 4	2	5	в 2	4	Per	iod 2	A	2	2 в	26
1-4				Period		3	_	в	-	Per	iod 4	A	2		24
774 717	Coach: BAKER, Y	KBarer . C.	B2 BCGD Ext				-	B 101	-	Te	am B			102	
	se of Protest						ind.	1923	nc.	191				7.7.7	9:43
		0.0117	Name o	of winnir	-		UM	PIK	AME	2	-	-	0	IGNATUR	
	IC. NO NAME	SIGNATURE		-	LIC. I		0.			c	-	1			
eferee /	042 GREAT, D.	OGreat			103			XTE			-	1-		1000	
	063 CALL, G.	gran	Timekee												

	-	coresheet <mark>5</mark> ; Scoresheet
	DL Kulling	Scoresneer
FIBA		N INTERNATIONALE DE BASKETBALL
	INTERNA	TIONAL BASKETBALL FEDERATION
Ver Alle Bassettan		SCORESHEET
Team A REFEREES		Team B UMPIRES
Competition CUP 2016 Date 10.	12 2 1 Tm 17:4E	
Game No. <u>05</u> Place C		Crew chief <u>GREAT, D. (ITA)</u> Umpire 1 <u>CALL, G. (CAN)</u> Umpire 2 <u>REF, L. (RSA)</u>
Team A <u>REFEREES</u>		RUNNING SCORE
Time-outs	Team fouls	
		4 • 1 41 41 81 81 33 121 121
		2 2 10 6 47 47 20 47 82 122 122 15 2 3 43 43 83 83 85 21 123 123
Extra periods	Player Fouls	4 4 9 6 44 94 8 37 84 84 124 124
no. Players 114-SMITH, A.	No. ^{Player} in 1 2 3 4 5 4 0 P Ic	5 5 45 45 85 85 5 125 125
USE JONES B.	6 X B	8 0 46 46 21 88 86 126 126 7 7 7 7 8 87 87 8 127 127
WILLIAMS, C.	7 × U2 P1 42 GD	// 8 8 48 48 88 6 128 128
19 BROWN, D. 121 TAYLOR, E.	$8 \otimes P P T_1$ $10 \times f_2 f_1 P_2$	9 8 5 4 49 48 9 21 88 10 6 129 129
121 TAYLOR, E. 125 DAVIES, F.		10 10 50 (9) 9 4 99 90 130 130 8 17 17 9 6 51 51 4 9 97 7 131 131
133 WILSON, G.	12 - FFFFF	12 12 52 52 92 92 132 132
147 EVANS, H. (CAP)	15 × P B	37 13 6 58 58 5 6 98 93 133 133
139 THOMAS, 1. 106 JOHNSON, J.	21 QB	8 14 14 0 54 54 33 94 94 6 134 134 15 15 1/ 58 55 10 95 56 1 135 135
193 ROBERTS, K.	37 😣	4 18 18 2/ 56 58 6 96 96 136 136
III WALKER, L. Coach (642) WRIGHT, M.	M. Wright BIC BC	17 17 10 57 57 11 97 97 7 137 137
Assistant Coach	M.Wught BIC B	10 18 18 6 58 58 75 98 98 6 138 138 19 19 59 59 97 139 </td
Team B UMPIRES		20 28 0 7 60 60 /5 10 100 140 140
Time-outs	Team fouls	(1) 21 21 11 14 61 5 15 10 101 141 141
		22 22 62 62 7 102 62 142 142 23 23 5 63 66 7 103 103 143 143
Period 3		24 24 7 64 64 104 104 144 144
Extra periods	No. Player Fouls	// 25 25 65 65 105 105 145 145
Hor Robinson, N,		26 28 0 66 68 9 106 106 146 146 7 27 27 44 67 67 107 107 147 147
ATA THOMASON, 0.		
33 WHITE, P. (CAP)	5 × P3P TcP2	6 28 29 2 15 6 68 33 109 109 149 149
HS HUGHES, Q.	$6 \times T_i P_i$	8 30 15 70 70 5 110 110 150 150 8 34 37 21 15 71 111 111 151 151
HI EDWARDS R. TT HALL, S.	7 × P. T. P. 8 ⊗P.	32 2 7 72 72 112 112 152 152
HOB WOOD, T.	9 QPaPaTi AR	E 33 8 7 73 18 33 113 113 153 153
194 LEWIS, U.	10 STEFFFF	34 11 74 114 114 154 154 11 36 38 5 21 75 115 115 155
HA JACKSON, V. HID HILL W.	14 × 02 21 × B	4 3 3 7 21 76 75 116 116 156 156
422 WARD, X.	33 × P2	4 3 37 21 77 117 117 157 157
		11 28 38 78 78 77 118 118 158 158 40 11 29 20 70 28 119 119 159 159
Coach (774) BAKER, Y. Assistant Coach (717) LEE, Z.	TRate C, B2Bo	40 40 80 80 120 120 160 160
	ER, S. BRacker	Scores Period ① A 25 B 24
Assistant scorer CASH		Period ⁽²⁾ A <u>22</u> B <u>26</u>
	RE, T. THOOR	Period ③ A <u>30</u> B <u>28</u>
and the second	NG.O. OYour	Period ④ A <u>24</u> B <u>24</u>
20 /	7.0.0/000	Extra periods A B
Crew Chief Ogreat		Final Score Team A <u>101</u> Team B <u>102</u>
Umpire 1 GCall Un	pire 2 (KOF	Name of winning team <u>UMPIRES</u>
		Game ended at (hh:mm)

Example Scoresheet <mark>5</mark> FIBA Digital Scoresheet



OFFICIAL SCORESHEET

10.00	A: REFEREES									S	_	_	_		-	-	_					
Compe	tition OFFICIALS' CUP 2016	Date	10/09/20	16	_ Tir	ne 1	7:45	1.		Ċ.		Refe	ree	GF	REA	T, D).	Ϊ.,				
Game	no. 05 Place EIS, SHEP	FIELD			Un	npire	(1) CA	ALL, R	2			-	_L	Impi	re(2)	BAX	TER	, S.			
Team	A: REFEREES			-	-		-		1					RUN	1.5			1.1	1.11	1		
lime-ou									1				1	IUN	IN		9 9	GU	RE	2		
1st half	Period 1			eriod 2				a	A		B		A	4	B	1	1	1		B	Α	B
						$ \sim$	$ \ge $	11	4	٠	1			41	41			81	81	33	121	121
2nd half	7 3 10 Period 3	XXX	- 4 P	eriod 4		X	$\times \!$	4		2	1	10	6	-	-	2	10	82	82		122	122
	Extra periods								15	8	3			-	43			83	<u> </u>	21	123	123
				T	-		_	-		4	A	9	6	-	44	8	37	84	84		124	124
Licence no.	Players	No.	Player	1	2	Fouls 3	4	5		5	5				45	11.		85	85	5		125
14	SMITH, A.	4	\otimes	P	Tc	-		_	(8)	8		0		100	46	_	21	× -	86		126	
35	JONES, B.	6	X	Pz				_		7	7	_	7)	_	-	8		87	81	8	127	
7	WILLIAMS, C.	7	X	U2	P1	-	GD -	-	11	8	8		+	-	48		0	88	8	6	-	128
9	BROWN, D.	8	\otimes	P	P	T ₁		_		9		5	- /		49	9	21	-	8	6	129	
21	TAYLOR, E.	10	X	P2	1	P2				10	10	-		50	-	9	4		90		-	130
25	DAVIES, F.	11	X	Tc		-	-	_	(8)	X	X	9	6	-	51		4		81	7	131	
33	WILSON, G.	12	\otimes	F	F	F	F	F		12	12	-	-	-	52		-	92	92		132	
47 39	EVANS, H. (CAP) THOMAS, I.	15	W	P	P ₂				37	18	13			-	-	5	6	93	93		133	
06	JOHNSON, J.	21	\otimes	P ₂	-				8		14		-	<u> </u>	-	33	-	94	-	6		134
03	ROBERTS, K.	37	X					_		15	15	_	11	-	55		10	-	5	6	135	
1	WALKER, L.	99	X	Do	-			_	4	16		21		- 1	6	6		96	96		136	
	Coach: WRIGHT, M.			-		B1	Ct	Bc C	Ð,	17	17	-	10		57	-	11	91	81	7	137	
	Assistant Coach:					-		_	11	18		6	-		58	0	15	-		6	138	+ +
10.00										19	19			59	6 9	9	15			7	139	139
eam	B. OWFIKES									20	2	^ V		00	00		40	100	100		4.40	1440
	B: UMPIRES		~					-		20		-	Ŷ	-	60	-	15		100		140	
īme-ou	ts Team fouls								1	21	21		-	•	8	5		\bigcirc	101		141	141
Time-ou			× P	eriod 2	×		\times	3	1	21 22	21 22		11	6 2	2	7		TUZ	101	8	141	141 142
Fime-ou Ist half	ts Team fouls			eriod 2 eriod 4			\propto			21 22 23	21 22 23	5	11	62 63	81 •	-		10Z 103	101 102	8	141 142 143	141 142 143
Time-ou 1st half	ts Team fouls 8 9 Period 1 9 10 Period 3					X	\approx		(9)	21 22 23 24	21 22 23	5	11	62 63 64	81 2 64	7		10Z 103 104	101 102 103 04	<u>®</u>	141 142 143 144	141 142 143 144
Time-ou 1st half	ts Team fouls									21 22 23 24	21 22 23 23 25	<u>5</u> 7 (11	62 63 64 65	64 65	7		10Z 103 104 105	101 103 103 04 105	<u>(8)</u>	141 142 143 144 145	141 142 143 144 145
Time-ou 1st half 2nd half Licence	ts Team fouls 8 9 Period 1 9 10 Period 3 Extra periods	No.	Player	eriod 4	X	Fouls			<u>99</u> <u>11</u>	27 22 23 24 26	21 22 23 23 25 26	5) 7 (0	11 4)	62 63 64 65 66	64 65 66	7		10Z 103 104 105 106	101 102 103 04 105 106	<u>(8)</u>	141 142 143 144 145 146	141 142 143 144 145 146
Fime-ou 1 st half 2nd half Licence no.	ts Team fouls 8 9 Period 1 9 10 Period 3 Extra periods Players	No.	Player in	eriod 4	2	Fouls 3		5	(9)	22 23 24 26 21	21 22 23 25 25 26 27	5) 7 (0	11 4) 4)	62 63 64 65 66 87	81 64 65 66 67	7		102 103 104 105 106 107	101 103 103 105 106 107	<u>(8)</u>	141 142 143 144 145 146 147	141 142 143 144 145 146 146
Time-ou 1st half 2nd half Licence no. 67	ts Team fouls 8 9 Period 1 9 10 Period 3 9 Extra periods Players ROBINSON, N.	Na.	Player in	eriod 4	2	3		5	(99) <u>11</u> 7	22 23 24 26 27 28	21 22 23 25 25 26 27 28	5 7 0	4) 4) 10	 62 63 63 63 65 66 87 	81 64 65 65 66 67 68	77		102 103 104 105 106 107 108	101 103 103 105 106 107 108	<u>(8)</u>	141 142 143 144 145 146 147 148	141 142 143 144 145 146 147 148
Time-ou 1st half 2nd half Licence no. 67 79	ts Team fouls 8 9 Period 1 9 10 Period 3 9 Extra periods Players ROBINSON, N. THOMPSON, O.	No. 2	Player in	1 Dc Tt	2	3 GD	4	5	99 <u>11</u> 7 6	21 22 23 24 26 26 21 28 29	21 22 23 25 25 26 27 28 29	5 7 0 2	4) 4) 10 15	 62 63 64 65 66 87 8 9 	64 65 65 67 68 89	7 7 9		102 103 104 105 106 107 108 109	101 002 103 106 107 108 100	<u>(8)</u>	141 142 143 144 145 146 145 146 147 148 149	141 142 143 144 145 146 147 148 149
Time-ou 1st half 2nd half Licence no. 67 79 33	ts Team fouls 8 9 Period 1 9 10 Period 3 Period 3 Period 3 Players ROBINSON, N. THOMPSON, O. WHITE, P. (CAP)	No. 0 2 5	Player in X	1 Dc Tt P3	2 71 P	3		5	99 11 7 6 8	22 23 24 26 26 27 28 28 29	21 22 23 25 25 26 27 28 29 30	5) 7 (0 2)	4) (4) (10) (15) (15) (15)	 62 63 63 63 65 66 87 8 9 9	64 65 65 67 68 89	77		102 103 104 105 106 107 108 109 110	101 103 103 105 106 107 108 100 110	<u>(8)</u>	141 142 143 144 145 146 147 148 149 149 150	141 142 143 144 145 146 146 147 148 149 150
Fime-ou Ist half 2nd half Licence no. 57 79 33 15	ts Team fouls 8 9 Period 1 9 10 Period 3 9 Extra periods Players ROBINSON, N. THOMPSON, O.	No. 2	Player in S X X	1 Do Tt P3 Tt	2 71 P P1	3 GD Tc	4	5	99 <u>11</u> 7 6	2 22 23 24 26 26 27 28 28 29 3	21 22 23 25 25 26 27 28 29 30 30 30	5) 7 (0 (2) 21	4) 4) 10 15 15	 62 63 64 65 66 87 8 9 9 9 9 9 9 	81 64 65 67 68 89 89	7 7 9		102 103 104 105 106 107 108 109 110 111	101 03 04 105 106 107 108 100 110	(8)	141 142 143 144 145 146 147 148 149 150 151	141 142 143 144 145 145 146 147 148 149 150 151
Time-ou Ist half 2nd half Licence no. 37 79 33 45 5 11	ts Team fouls 8 9 Period 1 9 10 Period 3 9 10 Period 3 Period 3 Players ROBINSON, N. THOMPSON, O. WHITE, P. (CAP) HUGHES, Q.	No. 0 2 5 6	Player in S X X X X	1 Dc Tt P3	2 71 P P1	3 GD	4	5	99 11 7 6 8	22 23 24 26 26 27 28 29 32	21 22 23 25 26 27 28 29 30 30 31	5) 7 (0 0 (2) 21 7	4) (4) (10) (15) (15) (15)	 62 63 64 65 66 67 68 68 71 69 72 	81 64 65 65 67 68 89 71 71 72	7 7 33 5		102 103 104 105 106 107 108 109 110 111 112	101 002 103 04 105 106 107 108 100 110 111 112	(8)	141 142 143 144 145 146 147 148 149 150 151	141 142 143 144 145 146 147 148 149 150 151 152
Fime-ou Ist half 2nd half Licence no. 37 79 33 15 11 77	ts Team fouls 8 9 Period 1 9 10 Period 3 9 10 Period 3 Extra periods Players ROBINSON, N. THOMPSON, O. WHITE, P. (CAP) HUGHES, Q. EDWARDS, R.	No. 0 2 5 6 7	Player in X X X X X X X	1 1 Dc T1 P3 T1 P1	2 71 P P1 T1	3 GD Tc	4 P2	5	(99) <u>11</u> 7 6 8 8	22 23 24 26 26 27 28 29 32 33	21 22 23 25 25 26 27 28 29 30 30 31 2 30	5) 7 0 (0 (2) 21 7 7	4) 4) 10 15 15 15	 62 63 64 65 66 87 8 8 9 72 73 	81 64 65 66 67 68 69 68 89 67 71 72 73	7 7 33 5		102 103 104 105 106 107 108 109 110 111 112 13	101 002 103 104 105 106 107 108 100 110 111 111 112 113		141 142 143 144 145 146 147 148 149 150 151 152 153	141 142 143 144 145 146 146 147 148 149 150 151 151 152 153
Fime-ou I st half 2nd half 2nd half Licence no. 57 79 33 55 11 77 77 26	ts Team fouls 8 9 Period 1 9 10 Period 3 9 10 Period 3 Extra periods Players ROBINSON, N. THOMPSON, O. WHITE, P. (CAP) HUGHES, Q. EDWARDS, R. HALL, S.	No. 0 2 5 6 7 8	Player in S X X X X	1 1 Dc T1 P3 T1 P1 P2	2 T ₁ P P ₁ T ₁ P ₃	3 GD Tc P ₂	4 P2 -		99 11 7 6 8 8 8	22 23 24 26 26 27 28 28 29 32 33 32 33 24	21 22 23 25 26 27 28 29 30 30 31 31 32 33	5 7 0 2 2 2 1 7 7 7	4) (4) (10) (15) (15) (15) (15) (15) (15) (15) (15	 62 63 64 65 66 87 8 9 72 73 74 	81 64 65 67 68 89 71 72 73 74	7 7 33 5		102 103 104 105 106 107 108 109 110 111 112 13 114	101 902 103 04 105 106 107 108 100 110 110 111 112 113 114	(8)	141 142 143 144 145 146 147 148 149 150 151 152 153 154	141 142 143 144 145 146 147 146 147 148 149 150 151 152 153 154
Licence no. 279 33 15 11 77 26 24 44	ts Team fouls 8 9 Period 1 9 10 Period 3 9 10 Period 3 Period 3 Period 3 Players ROBINSON, N. THOMPSON, O. WHITE, P. (CAP) HUGHES, Q. EDWARDS, R. HALL, S. WOOD, T. WOOD, U. JACKSON, V.	No. 0 2 5 6 7 7 8 9 10 14	Player in X X X X X X X X X X X X X X X X X X	1 1 Dc Tr P3 Tr P1 P2 P3 Tc D2	2 7 7 7 7 7 7 7 7 7 7 7 7 7	3 GD Tc P ₂ T ₁	4 P2 -	P1 1	6 8 8 11 7 6 8 8 8 11	22 23 24 26 26 27 28 29 32 33	21 22 23 25 26 27 28 29 30 30 31 3 34 34 34	5 7 0 0 2 2 2 7 7 7 5	4) 4) 10 15 15 15 15 15 15 15 15 15 15	 62 63 64 65 66 87 84 65 72 73 74 54 	81 64 65 65 67 68 89 71 72 73 73 74 75	7 7 9 33 5 33		103 104 105 106 107 108 109 110 111 111 112 13 114 115	101 103 103 104 105 106 107 108 100 110 111 112 113 114 115	(8)	141 142 143 144 145 146 147 148 147 148 149 150 151 152 153 154 155	141 142 143 144 145 146 147 148 149 150 151 150 151 152 153 154 155
Fime-ou Ist half 2nd half 2nd half 2nd half 2nd half 2nd half 2nd 2nd half 2nd 2nd half 2nd 2nd half 2nd 2nd 2nd 2nd 2nd 2nd 2nd 2nd 2nd 2nd	ts Team fouls	No. 0 2 5 6 6 7 8 9 10 14 21	Player in X X X X X X X X X X X X X X	$\begin{array}{c c} 1\\ 1\\ \hline Dcc\\ \hline T_1\\ \hline P_3\\ \hline T_1\\ \hline P_4\\ \hline P_2\\ \hline P_3\\ \hline C\\ \hline D_2\\ \hline P_2\\ \hline P_2\\ \end{array}$	2 7 7 7 7 7 7 7 7 7 7 7 7 7	3 GD Tc P ₂ T ₁	4 P2 -	P1 1	6 8 8 11 4	2 22 23 24 26 26 27 28 29 32 33 32 33 34 34	21 22 23 25 26 27 28 29 30 30 31 3 30 31 32 34 34 35	5 7 0 2 2 2 7 7 5 7	4) 11 4) 10 15 15 15 15 15 15 15 15 15 15	 62 63 64 65 66 87 8 8 9 72 73 74 5 6 	81 64 65 66 67 68 89 61 71 72 73 74 75 76	7 7 33 5		103 104 105 106 107 108 109 110 111 111 112 13 14 115	101 103 103 104 105 106 107 108 107 108 100 110 111 112 113 114 115 116	(8)	141 142 143 144 145 146 147 148 149 150 151 152 153 154 155 156	141 142 143 144 145 146 147 148 149 150 151 151 152 153 154 155 156
Time-ou st half and half and half <u>ind half</u> <u>ind hal</u>	ts Team fouls 8 9 Period 1 9 10 Period 3 9 10 Period 3 Period 3 Period 3 Players ROBINSON, N. THOMPSON, O. WHITE, P. (CAP) HUGHES, Q. EDWARDS, R. HALL, S. WOOD, T. WOOD, U. JACKSON, V.	No. 0 2 5 6 7 7 8 9 10 14	Player in X X X X X X X X X X X X X X X X X X	1 1 Dc Tr P3 Tr P1 P2 P3 Tc D2	2 7 7 7 7 7 7 7 7 7 7 7 7 7	3 GD Tc P ₂ T ₁	4 P2 -	P1 1	6 8 11 7 6 8 8 11 4 4	2 22 23 24 26 26 28 28 29 32 33 32 33 34 9 9 9 9 9 9 9 9 9 9 9 9 9 9 9 9 9	21 22 23 25 26 27 28 29 30 31 30 31 34 34 37	5 7 0 2 2 2 7 7 5 7	4) 4) 10 15 15 15 15 15 15 15 15 15 15	 62 63 64 65 66 87 8 9 9 72 73 74 9 9<td>81 64 65 67 68 89 71 72 73 74 75 76 77</td><td>7 7 33 5 33</td><td></td><td>102 103 104 105 106 107 108 109 110 111 112 13 114 115 16 117</td><td>101 103 103 104 105 106 107 108 107 110 111 112 113 114 115 116 117</td><td></td><td>1411 1422 1433 1444 1455 1444 1455 1447 1465 1477 1465 1555 1552 1553 1554 1555 1556 1557</td><td>141 142 143 144 145 146 147 148 149 150 151 150 151 152 153 154 155 156</td>	81 64 65 67 68 89 71 72 73 74 75 76 77	7 7 33 5 33		102 103 104 105 106 107 108 109 110 111 112 13 114 115 16 117	101 103 103 104 105 106 107 108 107 110 111 112 113 114 115 116 117		1411 1422 1433 1444 1455 1444 1455 1447 1465 1477 1465 1555 1552 1553 1554 1555 1556 1557	141 142 143 144 145 146 147 148 149 150 151 150 151 152 153 154 155 156
Fime-ou Ist half 2nd half 2nd half 2nd half 2nd half 2nd half 2nd 2nd half 2nd 2nd half 2nd 2nd half 2nd 2nd 2nd 2nd 2nd 2nd 2nd 2nd 2nd 2nd	ts Team fouls B 9 9 10 Period 1 Period 3 Period 3 Players ROBINSON, N. THOMPSON, O. WHITE, P. (CAP) HUGHES, Q. EDWARDS, R. HALL, S. WOOD, T. WOOD, U. JACKSON, V. HILL, W. WARD, X.	No. 0 2 5 6 6 7 8 9 10 14 21	Player in X X X X X X X X X X X X X X	$\begin{array}{c c} 1\\ 1\\ \hline Dcc\\ \hline T_1\\ \hline P_3\\ \hline T_1\\ \hline P_4\\ \hline P_2\\ \hline P_3\\ \hline C\\ \hline D_2\\ \hline P_2\\ \hline P_2\\ \end{array}$	2 7 7 7 7 7 7 7 7 7 7 7 7 7	3 GD Tc P2 T1 F	4 P2 P2 F	P ₁	6 8 8 11 4 4 11	2 22 23 24 26 26 28 28 29 32 33 32 33 32 33 34 9 9 9 9 9 9 9 9 9 9 9 9 9 9 9 9 9	21 22 23 25 26 27 28 29 30 31 30 31 32 34 34 35 37 38	5 7 0 2 2 2 7 7 7 7 7 7 7 7 7	4) 11 4) 10 15 15 15 15 15 15 15 15 15 15	 62 63 64 65 66 67 68 72 73 74 74 74 78 78 	64 65 66 67 68 69 71 72 73 74 75 76 77 78	7 7 33 5 33 5 33 5 7		102 102 103 104 105 106 107 108 109 110 111 112 13 14 115 16 17 116	101 103 103 104 105 106 107 108 107 110 111 112 113 114 115 116 117 118		1411 1422 1433 1444 1455 1466 1477 1466 1515 1515 1552 1553 1544 1555 1555 1557 1557 1556	141 142 143 144 145 146 147 146 147 148 149 150 151 151 152 153 154 155 156 157 158
ine-ou st half ind half ind half ind half ind half ind half ind half ind half ind half ind half ind half ind half ind ha	ts Team fouls B 9 9 10 Period 1 Period 3 Period 3 Players ROBINSON, N. THOMPSON, O. WHITE, P. (CAP) HUGHES, Q. EDWARDS, R. HALL, S. WOOD, T. WOOD, U. JACKSON, V. HILL, W. WARD, X. Coach:	No. 0 2 5 6 6 7 8 9 10 14 21	Player in X X X X X X X X X X X X X X	$\begin{array}{c c} 1\\ 1\\ \hline Dcc\\ \hline T_1\\ \hline P_3\\ \hline T_1\\ \hline P_4\\ \hline P_2\\ \hline P_3\\ \hline C\\ \hline D_2\\ \hline P_2\\ \hline P_2\\ \end{array}$	2 7 7 7 7 7 7 7 7 7 7 7 7 7	3 GD Tc P2 T1 F	4 P2 -	P ₁	8 11 7 6 8 8 11 4 4 11 11 11 11 11 11 11	22 23 24 26 26 28 28 28 28 28 28 28 33 32 33 34 3 3 24 3 3 3 24 3 3 3 3 3 3	21 22 23 25 26 27 28 29 30 30 31 30 31 34 34 35 37 38 89	5 7 0 2 2 2 7 7 7 7 7 7 7 7 7	4) 4) 10 15 15 15 15 15 15 15 15 15 15	 62 63 64 65 66 87 8 72 73 74 73 74 74 78 78 79 79 	81 64 65 66 67 68 89 71 72 73 74 75 76 77 78 8 77 78 77 78 77 78 77 78 77 78 77 78 77 78 77 77	7 7 33 5 33 5 33 5 7		102 102 103 104 105 106 107 108 109 110 111 112 13 114 115 16 117 118 119	101 003 103 104 105 106 107 108 107 108 107 108 110 111 112 113 114 115 116 117 118 119		1411 1422 1433 1444 1455 1466 1477 1486 1515 1552 1552 1552 1552 1555 1555 155	141 142 143 144 145 146 147 148 149 150 151 150 151 152 153 154 155 156 157 158 159
Time-ou st half ind half icence no. 7 9 3 3 5 1 7 7 6 6 6 4 4 4 4 6 6 2	ts Team fouls B 9 9 10 Period 1 Period 3 Period 3 Players ROBINSON, N. THOMPSON, O. WHITE, P. (CAP) HUGHES, Q. EDWARDS, R. HALL, S. WOOD, T. WOOD, U. JACKSON, V. HILL, W. WARD, X. Coach: BAKER, Y. Assistant Coach:	No. 0 2 5 6 6 7 8 9 10 14 21	Player in X X X X X X X X X X X X X X	$\begin{array}{c c} 1\\ 1\\ \hline Dcc\\ \hline T_1\\ \hline P_3\\ \hline T_1\\ \hline P_4\\ \hline P_2\\ \hline P_3\\ \hline C\\ \hline D_2\\ \hline P_2\\ \hline P_2\\ \end{array}$	2 7 7 7 7 7 7 7 7 7 7 7 7 7	3 GD Tc P2 T1 F	4 P2 P2 F	P ₁	8 11 7 6 8 8 11 4 4 11 11 4 11 4 11 4 11 11	22 23 24 26 27 28 28 29 33 32 33 32 33 34 9 9 9 9 9 9 9 9 9 9 9 9 9 9 9 9 9	21 22 23 25 26 27 28 29 30 30 31 30 31 34 34 35 33 34 34 35 37 38 89 9	5 7 0 0 2 2 2 1 7 7 7 5 7 7 2 0	4) 4) 10 15 15 15 15 15 15 15 15 15 10 21 21 21 10 10	62 63 65 66 87 72 73 74 73 74 80 80	81 64 65 66 67 68 89 71 72 73 74 75 76 77 78 80	7 7 33 5 33 5 33 5 7 8		102 102 103 104 105 106 107 108 109 110 111 112 13 14 115 16 17 116	101 003 103 104 105 106 107 108 107 108 107 108 110 111 112 113 114 115 116 117 118 119		1411 1422 1433 1444 1455 1447 1465 1447 1465 1551 1552 1552 1552 1552 1555 1555 15	141 142 143 144 145 146 147 146 147 148 149 150 151 151 152 153 154 155 156 157 158
Time-ou st half ind half ind half ind half ind half ind ind ind ind ind ind ind ind ind half ind ind half ind h	ts Team fouls 8 9 9 10 Period 1 Period 3 Period 3 Players ROBINSON, N. THOMPSON, O. WHITE, P. (CAP) HUGHES, Q. EDWARDS, R. HALL, S. WOOD, T. WOOD, U. JACKSON, V. HILL, W. WARD, X. Coach: BAKER, Y. Assistant Coach: LEE, Z. S. BAXTER	No. 0 2 5 6 6 7 8 9 10 14 21	Player in X X X X X X X X X X X X X X	$\begin{array}{c c} 1\\ 1\\ \hline Dcc\\ \hline T_1\\ \hline P_3\\ \hline T_1\\ \hline P_4\\ \hline P_2\\ \hline P_3\\ \hline C\\ \hline D_2\\ \hline P_2\\ \hline P_2\\ \end{array}$	2 7 7 7 7 7 7 7 7 7 7 7 7 7	3 GD Tc P2 T1 F	4 P2 P2 F	P ₁	8 11 7 6 8 8 11 4 4 11 11 11 11 11 11 11	22 23 24 26 27 28 28 29 33 32 33 32 33 34 9 9 9 9 9 9 9 9 9 9 9 9 9 9 9 9 9	21 22 23 25 26 27 28 29 30 30 31 30 31 34 34 35 37 38 39 40 40	5 7 0 2 2 2 1 7 7 5 7 7 2 1 2 1 2 1 7 7 2 1 2 1 7 7 2 1 2 1	4) 4) 10 15 15 15 15 15 15 15 15 10 21 21 21 10 10	62 63 65 66 87 8 8 7 7 7 7 7 7 7 7 7 4 8 8 0 7 7 8 0 7 7 9 7 8 0 7 7 9 7 9 7 9 7 9 7 9 7 9 7 9 7 9 7 9	81 64 65 66 67 68 89 71 72 73 74 75 76 77 78 80 A	7 7 33 5 33 5 33 5 7 8	15	102 102 103 104 105 106 107 108 109 110 111 112 13 114 115 16 117 118 119	101 003 103 104 105 106 107 108 107 108 107 108 110 111 112 113 114 115 116 117 118 119	(8) 	1411 1422 1433 1444 1455 1466 1477 1486 1457 1557 1557 1557 1557 1557 1557 1557	141 142 143 144 145 146 147 148 149 150 151 150 151 152 153 154 155 156 157 158 159
Time-ou Ist half Ist half 2nd half no. 77 79 333 75 51 11 77 76 66 22 22 52 55 55 55 55 55 55 55 55 55 55	ts Team fouls B 9 9 10 Period 1 Period 3 Period 3 Players ROBINSON, N. THOMPSON, O. WHITE, P. (CAP) HUGHES, Q. EDWARDS, R. HALL, S. WOOD, T. WOOD, U. JACKSON, V. HILL, W. WARD, X. Coach: BAKER, Y. Assistant Coach:	No. 0 2 5 6 6 7 8 9 10 14 21	Player in X X X X X X X X X X X X X X	$\begin{array}{c c} 1\\ 1\\ \hline Dcc\\ \hline T_1\\ \hline P_3\\ \hline T_1\\ \hline P_4\\ \hline P_2\\ \hline P_3\\ \hline C\\ \hline D_2\\ \hline P_2\\ \hline P_2\\ \end{array}$	2 7 7 7 7 7 7 7 7 7 7 7 7 7	3 GD Tc P2 T1 F	4 P2 P2 F	P ₁	8 11 7 6 8 8 11 4 4 11 11 4 11 4 11 4 11 11	22 23 24 26 27 28 28 29 33 32 33 32 33 34 9 9 9 9 9 9 9 9 9 9 9 9 9 9 9 9 9	21 22 23 25 26 27 28 29 29 30 30 31 30 30 31 30 34 34 35 37 38 39 40 40 Pe	5 7 0 2 2 2 2 7 7 5 7 7 2 1 7 7 2 1 9 6 7 7 7 8 7 7 7 7 7 7 7 7 7 7 7 7 7 7 7	11 4) 10 15 15 15 15 121 21 21 21 21 10	62 63 64 65 66 87 81 81 72 73 74 81 78 80 1 2 2	81 64 65 67 68 89 71 72 73 74 75 76 77 78 80 80 A	7 7 33 5 33 5 33 5 7 8	15	102 102 103 104 105 106 107 108 109 110 111 112 13 114 115 16 117 118 119	101 003 103 104 105 106 107 108 107 108 107 108 110 111 112 113 114 115 116 117 118 119	(8) 	1411 1422 1433 1444 1455 1466 1477 1486 1457 1552 1552 1552 1555 1557 1555 1557 1555 1607 24 24 26	141 142 143 144 145 146 147 148 149 150 151 150 151 152 153 154 155 156 157 158 159
Time-ou Ist half Ist half 2nd half 2nd half 77 77 79 33 55 11 77 76 6 44 44 44 44 46 6 22 23 5 5 5 5 5 5 5 5 5 5 5 5 5 5 5 5 5	ts Team fouls B 9 Period 1 9 9 10 Period 3 9 9 10 Period 3 Period 3 Extra periods Players ROBINSON, N. THOMPSON, O. WHITE, P. (CAP) HUGHES, Q. EDWARDS, R. HALL, S. WOOD, T. WOOD, U. JACKSON, V. JACKSON, V. HILL, W. WARD, X. Coach: BAKER, Y. Assistant Coach: LEE, Z. S. BAXTER ant scorer: W. CASH	No. 0 2 5 6 6 7 8 9 10 14 21	Player in X X X X X X X X X X X X X X	$\begin{array}{c c} 1\\ 1\\ \hline Dcc\\ \hline T_1\\ \hline P_3\\ \hline T_1\\ \hline P_4\\ \hline P_2\\ \hline P_3\\ \hline C\\ \hline D_2\\ \hline P_2\\ \hline P_2\\ \end{array}$	2 7 7 7 7 7 7 7 7 7 7 7 7 7	3 GD Tc P2 T1 F	4 P2 P2 F	P ₁	8 11 7 6 8 8 11 4 4 11 11 4 11 4 11 4 11 11	22 23 24 26 27 28 28 29 33 32 33 32 33 34 9 9 9 9 9 9 9 9 9 9 9 9 9 9 9 9 9	21 22 23 25 26 27 28 29 30 30 31 30 31 30 31 30 34 35 37 38 38 29 40 40 Pe	5 7 0 2 2 2 1 7 7 7 5 7 7 2 1 2 1 7 7 7 2 1 9 9 9 9 9 9 9 9 9 9 9 9 9 9 9 9 9 9	4) 4) 10 15 15 15 15 15 15 10 21 21 21 10 10 10 15 15 15 15 15 15 15 15 15 15	62 63 64 65 66 72 73 74 6 72 73 74 6 80 1 2 3	81 64 65 66 67 68 89 71 72 73 74 75 76 77 78 80 A	7 7 33 5 33 5 7 8	15 25 22 30	102 102 103 104 105 106 107 108 109 110 111 112 13 114 115 16 117 118 119	101 003 103 104 105 106 107 108 107 108 107 108 110 111 112 113 114 115 116 117 118 119	(8) 	1411 1422 1433 1444 1455 1466 1477 1466 1577 1552 1553 1554 1555 1555 1600 24 26 28	141 142 143 144 145 146 147 148 149 150 151 150 151 152 153 154 155 156 157 158 159
Time-ou Ist half Ist half Ist half Ind half Ind Ist Ist Ist Ist Ist Ist Ist Ist Ist Ist	ts Team fouls B 9 Period 1 9 10 Period 3 Period 3 Period 3 Players Extra periods Players ROBINSON, N. THOMPSON, O. WHITE, P. (CAP) HUGHES, Q. EDWARDS, R. HALL, S. WOOD, J. JACKSON, V. HILL, W. WARD, X. VARD, X. Coach: BAKER, Y. Assistant Coach: LEE, Z. S. BAXTER M. CASH T. MOORE T. MOORE	No. 0 2 5 6 6 7 8 9 10 14 21	Player in X X X X X X X X X X X X X X	$\begin{array}{c c} 1\\ 1\\ \hline Dcc\\ \hline T_1\\ \hline P_3\\ \hline T_1\\ \hline P_4\\ \hline P_2\\ \hline P_3\\ \hline C\\ \hline D_2\\ \hline P_2\\ \hline P_2\\ \end{array}$	2 7 7 7 7 7 7 7 7 7 7 7 7 7	3 GD Tc P2 T1 F	4 P2 P2 F	P ₁	8 11 7 6 8 8 11 4 4 11 11 4 11 4 11 4 11 11	22 23 24 26 27 28 28 29 33 32 33 32 33 34 9 9 9 9 9 9 9 9 9 9 9 9 9 9 9 9 9	21 22 23 25 26 27 28 29 30 30 31 30 31 30 31 32 30 31 32 30 31 32 30 31 29 30 31 29 29 29 29 29 29 20 20 20 20 20 20 20 20 20 20 20 20 20	5 7 0 2 2 2 2 1 7 7 7 5 7 7 5 7 7 2 1 9 9 9 9 9 9 9 9 9 9 9 9 9 9 9 9 9 9	4) 11 4) 10 15 15 15 15 15 15 15 15 15 15	62 63 64 65 66 87 8 8 72 73 74 8 78 80 1 2 3 4	81 64 65 67 68 89 71 72 73 74 75 76 77 78 80 80 A	7 7 33 5 33 5 7 8	15	102 102 103 104 105 106 107 108 109 110 111 112 13 114 115 16 117 118 119	101 003 103 104 105 106 107 108 107 108 107 108 110 111 112 113 114 115 116 117 118 119	8) 8. 8. 8. 8. 8. 8.	1411 1422 1433 1444 1455 1466 1477 1486 1457 1552 1552 1552 1555 1557 1555 1557 1555 1607 24 24 26	141 142 143 144 145 146 147 148 149 150 151 150 151 152 153 154 155 156 157 158 159
Time-ou Ist half Ist half 2nd half no. 77 79 333 75 51 11 77 76 66 22 22 52 55 55 55 55 55 55 55 55 55 55	ts Team fouls B 9 Period 1 9 10 Period 3 Period 3 Period 3 Players Extra periods Players ROBINSON, N. THOMPSON, O. WHITE, P. (CAP) HUGHES, Q. EDWARDS, R. HALL, S. WOOD, J. JACKSON, V. HILL, W. WARD, X. VARD, X. Coach: BAKER, Y. Assistant Coach: LEE, Z. S. BAXTER M. CASH T. MOORE T. MOORE	No. 0 2 5 6 6 7 8 9 10 14 21	Player in X X X X X X X X X X X X X X	$\begin{array}{c c} 1\\ 1\\ \hline Dcc\\ \hline T_1\\ \hline P_3\\ \hline T_1\\ \hline P_4\\ \hline P_2\\ \hline P_3\\ \hline C\\ \hline D_2\\ \hline P_2\\ \hline P_2\\ \end{array}$	2 7 7 7 7 7 7 7 7 7 7 7 7 7	3 GD Tc P2 T1 F	4 P2 P2 F	P ₁	6 8 8 11 4 4 11 4 4 11 4 5 5 5 5 5	22 23 24 26 26 27 28 29 33 32 33 32 33 34 8 9 9 9 9 9 9 9 9 9 9 9 9 9 9 9 9 9 9	21 22 23 25 25 26 27 28 29 30 31 30 31 30 31 34 34 35 37 38 38 40 Pe	5 7 0 2 2 1 7 7 7 5 7 7 5 7 7 2 1 7 7 7 7 7 7 7 7 7 7 7 7 7 7 7 7	4) 11 4) 10 15 15 15 15 15 15 15 15 15 15	62 63 64 65 66 87 8 94 8 9 72 73 74 8 9 80 1 2 3 4 9 80 1 2 3 4 0 0 8 9 1 2 2 3 4	64 65 66 67 68 69 71 72 73 74 75 76 77 78 80 80 80 80 80 80 80 80 80 80 80 80 80	7 7 33 5 33 5 7 8	15 25 22 30 24	102 102 103 104 105 106 107 108 109 110 111 112 13 114 115 16 117 118 119	101 003 103 104 105 106 107 108 107 108 107 108 110 111 112 113 114 115 116 117 118 119	(8) 	1411 142 143 144 145 144 145 150 151 152 153 154 155 156 155 156 155 156 155 156 155 156 24 26 28 24	141 142 143 144 145 146 147 148 149 150 151 150 151 152 153 154 155 156 157 158 159
Time-ou Ist half Ist half Ist half Ind half Ind Ist Ist Ist Ist Ist Ist Ist Ist Ist Ist	ts Team fouls B 9 9 10 Period 1 Period 3 Period 3 Players ROBINSON, N. THOMPSON, O. WHITE, P. (CAP) HUGHES, Q. EDWARDS, R. HALL, S. WOOD, T. WOOD, U. JACKSON, V. HILL, W. WARD, X. Coach: BAKER, Y. Assistant Coach: LEE, Z. S. BAXTER MARD, X. Coach: BAKER, Y. Assistant Coach: LEE, Z. S. BAXTER ant scorer: W. CASH T. MOORE O. YOUNG	No. 0 2 5 6 6 7 8 9 10 14 21	Player in X X X X X X X X X X X X X X	$\begin{array}{c c} 1\\ 1\\ \hline Dcc\\ \hline T_1\\ \hline P_3\\ \hline T_1\\ \hline P_4\\ \hline P_2\\ \hline P_3\\ \hline C\\ \hline D_2\\ \hline P_2\\ \hline P_2\\ \end{array}$	2 7 7 7 7 7 7 7 7 7 7 7 7 7	3 GD Tc P2 T1 F	4 P2 P2 F	P ₁	8 11 7 6 8 8 11 4 4 11 11 4 11 4 11 4 11 11	22 23 24 26 26 27 28 29 33 32 33 32 33 34 8 9 9 9 9 9 9 9 9 9 9 9 9 9 9 9 9 9 9	21 22 23 25 25 26 27 28 29 30 31 30 31 30 31 34 34 35 37 38 38 40 Pe	5 7 0 2 2 1 7 7 7 5 7 7 5 7 7 2 1 7 7 7 7 7 7 7 7 7 7 7 7 7 7 7 7	4) 11 4) 10 15 15 15 15 15 15 15 15 15 15	62 63 64 65 66 87 8 8 72 73 74 8 78 80 1 2 3 4	64 65 66 67 68 69 71 72 73 74 75 76 77 78 80 80 80 80 80 80 80 80 80 80 80 80 80	7 7 33 5 33 5 7 8	15 25 22 30	102 102 103 104 105 106 107 108 109 110 111 112 13 114 115 16 117 118 119	101 107 103 04 105 106 107 108 100 110 110 111 112 113 114 115 116 117 118 119 120	8) 8. 8. 8. 8. 8. 8.	1411 1422 1433 1444 1455 1466 1477 1466 1577 1552 1553 1554 1555 1555 1600 24 26 28	141 142 143 144 145 146 147 148 149 150 151 150 151 152 153 154 155 156 157 158 159
Time-ou st half ind half ind half ind half ind half ind ind ind ind ind ind ind ind ind ind	ts Team fouls 8 9 9 10 Period 1 Period 3 Players ROBINSON, N. THOMPSON, O. WHITE, P. (CAP) HUGHES, Q. EDWARDS, R. HALL, S. WOOD, T. WOOD, U. JACKSON, V. HILL, W. WARD, X. Coach: BAKER, Y. Assistant Coach: LEE, Z. S. BAXTER ant scorer: W. CASH T. MOORE O. YOUNG	No. 0 2 5 6 6 7 8 9 10 14 21		$\begin{array}{c c} 1\\ 1\\ \hline Dcc\\ \hline T_1\\ \hline P_3\\ \hline T_1\\ \hline P_4\\ \hline P_2\\ \hline P_3\\ \hline C\\ \hline D_2\\ \hline P_2\\ \hline P_2\\ \end{array}$	2 7 7 7 7 7 7 7 7 7 7 7 7 7	3 GD Tc P2 T1 F	4 P2 P2 F	P ₁	6 8 8 11 4 4 11 4 4 11 4 5 5 5 5 5	22 23 24 26 26 27 28 29 33 32 33 32 33 34 8 9 9 9 9 9 9 9 9 9 9 9 9 9 9 9 9 9 9	21 22 23 25 25 26 27 28 29 30 31 30 31 30 34 34 35 30 37 38 38 40 Pe Pe	5 7 0 2 2 1 7 7 7 5 7 7 5 7 7 2 1 7 7 7 7 7 7 7 7 7 7 7 7 7 7 7 7	4) 11 4) 10 15 15 15 15 15 15 15 15 15 15	62 63 64 65 66 87 8 8 72 73 74 8 8 1 2 78 8 8 1 2 2 4 0 0 4 0 0 0 8	81 64 65 67 68 89 71 72 73 74 75 76 77 78 80 80 80 80 80 80 80 80 80 80 80 80 80		15 25 22 30 24	102 103 104 105 106 107 108 109 110 111 112 13 114 115 16 17 118 119 110 111 112 13 114	101 107 103 04 105 106 107 108 100 110 110 111 112 113 114 115 116 117 118 119 120	8) 8) 8) 8) 8) 8) 8) 8) 8) 8) 8) 80 8) 80 80 80 80 80 80 80 80 80 80 80 80 80	1411 142 143 144 145 144 145 150 151 152 153 154 155 156 155 156 155 156 155 156 155 156 24 26 28 24	141 142 143 144 145 146 147 148 149 150 151 150 151 152 153 154 155 156 157 158 159

For FIBA Europe