

United States Department of Agriculture

Marketing and Regulatory Programs

Agricultural Marketing Service

Specialty Crops Program

Specialty Crops Inspection Division

AIM Inspection Series

Section 8e & Marketing Order Manual

February 2020

"SCI moving forward in the 21st Century using technology, innovation, and old fashioned hard work"

Non-Discrimination Policy: In accordance with Federal civil rights law and U.S. Department of Agriculture (USDA) civil rights regulations and policies, the USDA, its Agencies, offices, and employees, and institutions participating in or administering USDA programs are prohibited from discriminating based on race, color, national origin, religion, sex, gender identity (including gender expression), sexual orientation, disability, age, marital status, family/parental status, income derived from a public assistance program, political beliefs, or reprisal or retaliation for prior civil rights activity, in any program or activity conducted or funded by USDA (not all bases apply to all programs). Remedies and complaint filing deadlines vary by program or incident.

Persons with disabilities who require alternative means of communication for program information (e.g., Braille, large print, audiotape, American Sign Language, etc.) should contact the responsible Agency or USDA's TARGET Center at (202) 720-2600 (voice and TTY) or contact USDA through the Federal Relay Service at (800) 877-8339. Additionally, program information may be made available in languages other than English.

To file a program discrimination complaint, complete the USDA Program Discrimination Complaint Form, AD-3027, found online at How to File a Program Discrimination Complaint and at any USDA office or write a letter addressed to USDA and provide in the letter all of the information requested in the form. To request a copy of the complaint form, call (866) 632-9992. Submit your completed form or letter to USDA by: (1) mail: U.S. Department of Agriculture, Office of the Assistant Secretary for Civil Rights, 1400 Independence Avenue, SW, Washington, D.C. 20250-9410; (2) fax: (202) 690-7442; or (3) email: program.intake@usda.gov.

USDA is an equal opportunity provider, employer, and lender.

Section 8e & Marketing Order Manual Table of Contents

INTRODUCTION	1
GUIDE FOR ELECTRONIC USAGE	1
GENERAL	2
ENTRY NOTIFICATION	2
IMPORTER OF RECORD/BROKER/APPLICANT RESPONSIBILITIES	3
SCI RESPONSIBILITIES	4
Stamp and Fax Procedures for Processed Commodities	4
Stamp and Fax Procedures for Fresh Commodities	
Notification	
U.S. CUSTOMS AND BORDER PROTECTION RESPONSIBILITIES (CBP)	6
FOOD AND DRUG ADMINISTRATION (FDA) RESPONSIBILITIES	
REDUCING FOOD WASTE INITIATIVE	7
SECTION 8E & MARKETING ORDER INSPECTION	7
General Procedures for Processed Commodities	7
Review the SC-356	
Review the Submitted Entry Form	8
Arrange for Sampling	
Sample the Lot	8
Inspect Product	8
Prepare Certificate	9
Distribution of Inspection Results	10
Disposition of Failed Section 8e Product	10
Importer's Exempt Commodity Form (SC-6) for Imported Raisins, Dates, Prune	es, and Canned
Ripe Olives	11
DATES	12
Statutes Relating to the Agreement	
Products Covered	13
Exemptions	13
Responsibilities	13
Importer's or Applicant's Responsibilities	13
USDA or SCI Responsibilities	14
FDA's Responsibilities	15
Application for Inspection (SC-356)	16
Sampling	17
Grade Determination	18
Color	18
Pits	19
Food and Drug Defect Determination	19
Preparation of the 800-Date Composite Sample	19
Examination for Wholesomeness	20
Examination for Pit and Pit Fragments	20
Classification	
Certification	21
Distribution of Reports	2.2

Communications	22
Notification	23
RAISINS	23
Products Covered	23
Exemptions	23
MOU between AMS and FDA	24
Responsibilities	24
Importer	24
USDA	
U.S. Customs and Border Protection (CBP)	25
FDA	
Application for Inspection (SC-356)	
Sampling	
Accessibility	
Identification and Sampling	
Sampling Plan	
Appeal Inspection	
Grade Determination	
Seedless Raisins (Type I)	
Raisins with Seeds (Type III)	
Zante Currant Raisins (Type V)	
Non-Quality Determinations	
Foreign Material (Visual)	
Moisture	
Sand	
Foreign Material (Microanalytical Examination)	
Quality Factors	
Seedless Type - Requirements	
Currants	
Raisins with Seeds	
Procedure for Inspection	
Reconditioning	
Certification	30
Distribution of Certificates	
Fees	
Notification	
CANNED RIPE OLIVES	
Products Covered	
Exemptions	
Responsibilities	
U.S. Customs and Border Protection (CBP)	
FDA	
SCI	
Application for Inspection (SC-356)	
Procedure for Inspection	
Notification	
GENERAL PROCEDURES FOR FRESH COMMODITIES	
CENTERVIE I NOCEDUNED I ON TINEDII COMMUDITIED	

Review the SC-237	34
Review the Submitted Entry Form	34
Arrange for Inspection	35
Sample the Lot	35
Inspect Product	35
Properly Reporting Badly Misshapen Fruit for Section 8e on Kiwifruit in FEIRS	36
Properly Unchecking the Shipping Point Block in FEIRS for Section 8e Inspections	
Certification	39
Completion of FEIRS FV-E301 and FV-E300 Certificates	39
FV-E301	39
FV-E300	43
Fees	45
Notification	45
Disposition of Failed Section 8e Fresh Product	45
Avocado Variety Enforcement Program (AVEP) Procedures	46
Section 8e Compliance	47
Suspect Variety Subject to DNA Testing	48
Billing for Lots Subject to DNA Testing	49
Random Sampling Period	50
Examples of completed forms under the AVEP:	51
REFERENCE LINKS	
APPENDIX I – CBP FORM 3461	58
APPENDIX II – CBP FORM 3461 ALT	60
APPENDIX III - CBP FORM 7501 WITH CONTINUATION SHEETS	61
APPENDIX IV - MOAD NOTICE LETTER TO IMPORTER	63
APPENDIX V - EXAMPLE -REPORT OF DISPOSAL OF PRODUCT	64
APPENDIX VI -EXAMPLE - WORKSHEET FOR CLASSIFICATION OF REJECT	
MATERIAL	65
APPENDIX VII - SC-494 EXAMPLE - FAILS USDA AND MEETS FDA	66
APPENDIX VIII – SC-494 EXAMPLE – MEETS USDA AND FDA	67
APPENDIX IX – SC-494 EXAMPLE – FAILS USDA AND FDA	68
APPENDIX X –IMPORT DATE REPORT	
APPENDIX XI – IMPORT RAISIN MICROANALYSIS WORKSHEET	70
APPENDIX XII – SCI DIVISION IMPORT DATABASE PROGRAM INSTRUCTIONS	71
APPENDIX XIII – IMPORT RAISIN REPORT	74

Effective Date: February 2020 Page 1 of 74

INTRODUCTION

This manual is provided to Specialty Crops Inspection Division (SCI) inspection personnel to promote uniformity in the inspection of commodities covered by Section 8e of the Agricultural Marketing Agreement Act of 1937 (AMAA) and Federal marketing orders. These procedures are an integral part of SCI services. If needed, contact your immediate supervisor for any situation not addressed in this manual.

This manual contains links to various internal and external sources of information. For inspection personnel without internet or intranet access, please contact your immediate supervisor to obtain hard copies of documents as needed.

GUIDE FOR ELECTRONIC USAGE

The AIM system of instructional manuals is available electronically in Adobe Acrobat Portable Document Format (PDF) at the following intranet address: https://usdagcc.sharepoint.com/sites/ams/AMS-SCI/SitePages/Home.aspx.

When accessed electronically, AIM materials have hyperlinks and hypertext (visible as underlined <u>blue text</u>) available to the PDF user. Clicking on a hyperlink takes the reader to a web site with information relating to the subject. Hypertext links the reader to a different page within the current manual, or a different manual, with information relating to the subject. For example, the hypertext in the Table of Contents allows a reader to go directly to the section of interest in the manual by clicking on the section title.

PDF offers a variety of tools depending on the Adobe version the reader has. The newer the version, the more tools available. PDF documents are easily searchable for content within a document or within multiple documents. To learn about the variety of PDF search options:

- Click on the "Help" tab on the top of any page in Adobe Acrobat,
- Then click on the "Adobe Acrobat Help" bar,
- Type the word "Search" in the "Search" box, and click on the "Search" button,
- A series of options will become available,
- Click on the "Access Search Features" link and follow the instructions for the type of search you are interested in.

Effective Date: February 2020 Page 2 of 74

GENERAL

Section 8e of the AMAA applies to specific fruit, vegetable, and specialty crop imports into the United States (U.S.). The law requires imported products to meet the same or comparable grade, size, quality and maturity standards as domestic products covered by Federal marketing orders. These standards protect U.S. consumers from substandard or inferior products. The Marketing Order and Agreement Division (MOAD) under the United States Department of Agriculture (USDA), Agricultural Marketing Service (AMS) enforces the Federal marketing orders for fruits, vegetables, and specialty crops, as well as compliance with import regulations.

In carrying out the provisions of the regulation, the USDA and specifically SCI must work closely with the Food and Drug Administration (FDA) and the U.S. Customs and Border Protection (CBP). The FDA is responsible for determining the wholesomeness of food products imported into the U.S. Each agency has specific responsibilities, and the procedures contained in this manual have been mutually agreed upon by representatives of the respective services.

Imported raisins, dates and canned ripe olives are required to be inspected by the AMS, subject to exemptions listed in the applicable Marketing Orders, Import Regulations and described in this manual. This rule is under Title 7 U.S.C. Section 608e-1 of the AMAA, as amended. Inspection of these agricultural products is required to ensure that the standards of quality of imported products are equal to the standards imposed on domestically produced products regulated under Federal Marketing Orders.

Inquiries about Section 8e regulations should be directed to:

MOAD, Office of the Director

Phone: (202) 720-2491 Fax: (202) 720-8938 complianceInfo@usda.gov

ENTRY NOTIFICATION

The process of importing products into the U.S. is complex and requires the coordinated efforts of many government agencies. The main objective of this instruction is to ensure that all agencies are properly notified and that the information generated by AMS is disseminated to the appropriate federal agencies.

Since July 23, 2016, U.S. Customs and Border Protection (CBP) has allowed all importers to submit their entry filings through their Automated Commercial Environment (ACE) as part of a government-wide deployment of the International Trade Data System (ITDS). The ACE electronic interface is accelerating the processing of entry filings for all importers by automating clearance processes by all government agencies, including AMS. To accomplish this, CBP requires each government agency to electronically message back to ACE with the status of each entry filing. With ACE, importers will be able to determine the entry status under AMS or any other Agency's requirements that determine release by CBP for entry into the U.S.

Effective Date: February 2020 Page 3 of 74

To communicate import data between AMS and ACE, MOAD established the Compliance Enforcement Management System (CEMS). CEMS automatically communicates import and entry information from ACE to SCI inspection offices via email notifications. The first notification of a pending Section 8e inspection is the SC-357 "Initial Inspection Request for Regulated Imports of Fruits, Vegetables, Nuts and Specialty Crops," transmitted via email to the local inspection office. The SC-357 will list the Customs Entry Number (CEN), the applicant name, the product, the quantity, the lot weight, the entry or arrival date, and the date and location where the product will be made available for inspection. SC-357s received will be kept on file to be crosschecked with the accompanying request for inspection submitted. Upon completion of SCI inspection and certification, SCI transmits the compliance data to CEMS. CEMS automatically communicates compliance results back to ACE for customer notification of entry status.

In addition to CEMS, alternative notification methods may be utilized by the importer. These include:

- Customs Form CBP-3461 "Entry/Immediate Delivery" (see Appendix I)
- Customs Form CBP-3461-ALT Alternative (see Appendix II)
- Customs Form CBP 7501- "Entry Summary" (see Appendix III)

These forms must contain the following information:

- Arrival date or Availability Date
- Location of Goods or Product Location
- Ultimate Consignee or Company Name
- Description of Product
- Customs Entry Number (CEN)
- Quantity

As these alternative methods are not email based, they may require the stamping and faxing of the form by SCI offices back to the importer or customs broker. CBP will not release the product until AMS representatives have been notified that the product needs certification. "Stamp and Fax" procedures were developed and are outlined below under SCI RESPONSIBILTIES.

IMPORTER OF RECORD/BROKER/APPLICANT RESPONSIBILITIES

It is the responsibility of the importer of record to have each lot (shipment) imported inspected for grade and quality by AMS. The importer is defined as the party responsible for clearing the goods through customs and could be the shipper, the receiver, or a third party such as a broker or attorney of record. The applicant for SCI inspection services maybe the importer, shipper, receiver or broker of the lot. The applicant is responsible for payment of the inspection fees. Inspection may be performed anywhere in the U.S. as long as it is done prior to final release of the product into the U.S. market. Prior to or on arrival of the shipment, the applicant must arrange for inspection with the AMS field office that will perform the inspection. For imported dates, application for inspection must be prepared at least 10 days in advance.

Effective Date: February 2020 Page 4 of 74

The applicant must provide information to complete an Application for Inspection form SC-356 (for processed commodities) or SC-237 (for fresh commodities) and include the CEN for the lot requested. For processed commodities the importer must provide SCI with confirmation that FDA has indicated the entry shipment is free for SCI to proceed with inspection. This is known as FDA "May Proceed" status. The importer must provide written confirmation that FDA has granted "May Proceed" status to the shipment prior to SCI proceeding with inspection. This may be in the form of a statement on the CBP 3461, or the Cargo Release form, or any other written format mutually agreed upon between SCI and the Importer. Finally, the applicant must fax a copy of the stamped U.S. Customs and Border Protection (CBP) Form to the appropriate CBP office.

All imported commodities subject to AMS Section 8e regulation must be presented for inspection to AMS or its Federal-State partners as separate lots that correspond to each individual Customs Entry Number. This requirement aligns the practices in all ports of entry in the U.S. and will help AMS expedite its review and release of shipments from a "Hold Intact" status to a "May Proceed" status, allowing product movement to market in a speedy and efficient manner.

SCI RESPONSIBILITIES

SCI will complete the grading of sampled lots in a manner to promote good customer service standards. Follow the regulations on sampling and fees. SCI will notify the applicant of pass/fail inspection results and provide a copy of the issuing certificate. Score sheets may be provided upon request.

Stamp and Fax Procedures for Processed Commodities

If not receiving a SC-357 "Initial Inspection Request for Regulated Imports of Fruits, Vegetables, Nuts and Specialty Crops" via email, offices will follow these stamp and fax procedures for alternative CBP forms submitted.

The importer faxes the CBP form to an inspection office. The Officer-in-Charge (OIC), Inspector-in-Charge, or designee will stamp the form with a pre-printed stamp as shown below (or similar), SCI will stamp, sign, and date a copy of one of the following forms: CBP-3461, CBP-3461 ALT, CBP-7501, and return the form to the broker/importer within the same business day, or as soon as possible by fax.

IMPORTER HAS CONTACTED AgMS USDA
TO PERFORM PRODUCT EXAMINATION PURSUANT
TO SECTION 8E OF THE AGR. MKT.
AGREEMENT ACT OF 1937 AS AMENDED

Signature
Date
AgMS USDA Inspector

Effective Date: February 2020 Page 5 of 74

The form submitted for processed commodities should contain a written statement from the importer attesting that FDA "May Proceed" status has been granted prior to USDA inspection. Upon receipt of a completed SC-356 SCI will contact the importer within 2 working days to schedule inspection. SCI will arrange a date for inspection as soon as practical with all parties involved (importer, warehouse, and SCI field office). There may be some variation on these procedures between field offices; be guided by your supervisor. Do not sample the 8e product until FDA has granted "May Proceed" status.

Use this inspection manual for inspection of imported dates, olives, and raisins, respectively, as well as applicable U.S. standards for grades and inspection instructions. Reference the <u>AIM Inspection Series, Certification Manual</u> for certification. Enter the inspection results into the <u>SCI Division Import Database</u> (see <u>Appendix XII</u>)

Stamp and Fax Procedures for Fresh Commodities

If not receiving a SC-357 "Initial Inspection Request for Regulated Imports of Fruits, Vegetables, Nuts and Specialty Crops" via email, offices will follow these stamp and fax procedures for alternative CBP forms submitted.

The importer or customs broker faxes the CBP form to an inspection office. The OIC, Inspector-in-Charge, or designee will stamp the form with a pre-printed stamp as shown below (or similar), SCI will stamp, sign, and date a copy of one of the following forms: CBP-3461, CBP-3461 ALT, CBP-7501, stating "AgMS, USDA Notified, Examination to be performed by AgMS after release from U. S. Customs Custody" for fresh commodities currently under a marketing order.


AgMS USDA Notified
Examination to be performed
by AgMS after release
from U.S. Customs Custody.

AgMS Inspector

Date

A pre-printed stamp (as seen below), stating "AgMS, USDA Notified, Does Not Require AgMS Inspection for Section 8e" will be used to stamp the form for fresh commodities not currently under a marketing order. The stamped and signed form is faxed back to the importer or customs broker.

Effective Date: February 2020 Page 6 of 74



Use the General Market Manual for inspection procedures as well as the applicable U.S. standards for grades and inspection instructions. Reference the <u>AIM Inspection Series, Fresh Fruit and Vegetable Inspection Certificate (FV-300) Manual</u> for certification.

Notification

Notification of Section 8e compliance to the MOAD, Head Quarters Washington, D.C. (HQ) Inspection Operations or the SCI Standardization Branch is not required except for failing lots of processed raisins, olives, and dates. For these three commodities the failing lot certificate will be saved in the SCI shared drive at: \\useblus \useblus \useblus \useblus \underblus \und

U.S. CUSTOMS AND BORDER PROTECTION RESPONSIBILITIES (CBP)

It is the responsibility of U.S. Customs and Border Protection to provide conditional release of 8e Imports when Stamp and Fax notification is made by the importer of record. If the product is not inspected and certified, or if it fails to meet import requirements, CBP may ask for this product to be redelivered based upon notification by SCI, and in accordance with the Regulations, as found in the Code of Federal Regulations (CFR), 19 CFR 141.113, which may be found at the following internet address:

http://www.gpo.gov/fdsys/browse/collectionCfr.action?collectionCode=CFR.

FOOD AND DRUG ADMINISTRATION (FDA) RESPONSIBILITIES

FDA "May Proceed" status must be granted by FDA prior to sampling by SCI.

Unless they wish to run other tests, FDA will either clear or detain 8e Imports on the basis of inspection reports. Memorandums of Understanding (MOU) between SCI and FDA are outlined in this guidance document. In these MOUs, FDA agrees to accept the results of SCI's sampling and microanalysis on any lots of Raisins or Dates. Imports of canned ripe olives are regulated under Olive Regulation 1, issued under Section 8e of the AMAA, as amended. FDA will detain all lots that fail FDA requirements when notified by SCI. FDA will notify SCI of any lots that are to be offered for reentry under 8e Import requirements. Lots that have failed may only be reconditioned with FDA consent.

Effective Date: February 2020 Page 7 of 74

REDUCING FOOD WASTE INITIATIVE

In keeping with the USDA's commitment to reduce food waste in the U.S. as part of the USDA's Winning on Reducing Food Waste Initiative, AMS has committed to reduce food loss by recommending fresh produce importers connect with charitable organizations that are registered in the AMS CEMS as eligible to accept food donations under an SC-6 exemption.

The following link provides the list of charitable organizations registered with USDA'S AMS to receive SC-6 exempt food donations.

https://www.ams.usda.gov/sites/default/files/media/8e Charitable Organizations percent5B1 percent5D.pdf

SCI employees or Fed-State licensed inspection personnel should refer importers to the link above for information about charitable organizations registered with USDA's AMS to receive donations of certain fruit or vegetable commodities (avocados, grapefruit, kiwi fruit, onions, oranges, tomatoes, and potatoes), where an importer wishes to donate such product under an SC-6 exemption (i.e., without obtaining a Section 8e inspection or where an importer wishes to donate such product rather than destroy it or re-export it after the product has failed to meet Section 8e import requirements).

A training video developed by MOAD, has information regarding donating imported produce via SC-6 exemptions can be access by the following link: https://www.youtube.com/watch?v=vpKqRnTBOXk&feature=youtu.be

For questions regarding the USDA's Winning on Reducing Food Waste Initiative contact MOAD customer service line at 888-551-3523.

SECTION 8E & MARKETING ORDER INSPECTION

General Procedures for Processed Commodities

There are many unique inspection procedures required for processed commodities inspected under Section 8e import marketing orders. The following applies to imported raisins, dates, and cannel ripe olives.

Review the SC-356

- Has the inspection location been provided?
- Has the primary container type, size and quantity been provided?
- Has the broker filed entry?
- Has the broker/applicant advised SCI that the entry is "Ready for Inspection"?

Effective Date: February 2020 Page 8 of 74

• All imported commodities subject to Section 8e must be presented for inspection as separate lots that correspond to each individual CEN.

Review the Submitted Entry Form

- Has the broker included the FDA "May Proceed" status granted statement on the entry form or mutually agreed upon document allowing SCI to inspect?
- Follow "Stamp and Fax" procedures if necessary, as described in these instructions.

Arrange for Sampling

- Arrange for sampling within 5 business days of "Ready to Inspect" status
- Product must be removed from the entry container and be accessible for sampling.

Sample the Lot

- Review documentation submitted by the applicant and warehouse documentation for packing list of codes and approximate containers per code, if available.
- Draw a representative sample of the lot. For small primary containers, draw enough parallel samples as needed be sure there is adequate product for grading and inspection purposes. Mark samples to identify.
- Record primary and container codes for each sample.
- Observe any unusual conditions of packaging. Condition of container is not routinely performed. However, if swollen cans, leaking cans, damaged primary containers exposing product, or unsanitary warehouse conditions are found, contact your immediate supervisors for additional guidance. These results may need to be reported to FDA and may result in detention.
- Be observant of any "Hold" documentation on product containers. If any are observed, contact your immediate supervisor for additional guidance. Do not sample or inspect any product detained by FDA.

Inspect Product

• Determine if the product is covered by the marketing order. Is it subject to AMS Quality inspection? Is it subject to FDA Wholesomeness inspection? Products that are not covered by the marketing order include those that are "Not Subject to Inspection," meaning the product is packed with a different process (such as acidified olives), or from different plant life (jujubes imported as "dates.") than products identified by the Marketing Order. An "exempt" entry is one that is covered by the Marketing Order, but the quantity is less than the minimum net weight restrictions of the Marketing Order.

Effective Date: February 2020 Page 9 of 74

If inspection of the product is not needed, you must document how you determined that inspection was not required, based on:

- o Evaluation of sample(s) "Not Subject to Inspection," submitted by the applicant, along with documentation tracking the sample to the entry documentation.
- o A review of the documentation supplied.
- o A review of the ingredient panel.
- If inspection is required, two inspections must be performed for all Section 8e processed commodities:
 - o AMS Quality inspection, as appropriate to the Section 8e importing requirements and
 - o FDA inspection performed under MOU for Wholesomeness.
- Perform AMS Quality inspection in accordance with guidance in this document for the appropriate commodity.
- Perform FDA Wholesomeness inspection in accordance with guidance in this document for the appropriate commodity. Also reference any additional guidance as found in the <u>AIM Inspection Series</u>, Foreign Material Manual if applicable.
- Problem signs include:
 - o Swollen cans,
 - o Excessive pits (in pitted olives or dates),
 - o Failing microanalysis or sand in raisins, or
 - o Failing dates for insects, filth or mold.

Prepare Certificate

- O Certify as shown in the <u>AIM Inspection Series</u>, <u>Certification Manual</u>. Certificate examples for dates certified on SC-494 see the Date Procedures section of this document.
- O All Section 8e import lot information must be entered in the SCI Import Database Program (see Appendix XII).

Effective Date: February 2020 Page 10 of 74

o FDA Food Defect Action Levels for dates, raisins and canned ripe olives can be found at: https://www.fda.gov/food/ingredients-additives-gras-packaging-guidance-documents-regulatory-information/food-defect-levels-handbook

- O Lots that fail FDA wholesomeness requirements CANNOT be certified as meeting USDA requirements; they automatically fail the Marketing Order.
- o For entries that meet both AMS and FDA, certify as shown in the <u>AIM Inspection Series</u>, <u>Certification Manual</u>. Certificate examples for dates certified on SC-494 see the <u>Date</u> Procedures section of this manual.
- o For entries that fail label declarations for drained weight, net weight, size designation, or style, but do not fail Good Commercial Practices, certify as meeting the Marketing Order, but flag the certificate as shown in the AIM Inspection Series, Certification Manual.

Distribution of Inspection Results

The distribution of all certificates and memorandum reports issued for imported dates, prunes, raisins, and canned ripe olives covered under Section 8e of the AMAA, as amended will be as follows:

- Meeting Lots, Certificates and Memorandum Reports
 - o Original to the importer or applicant
 - o One copy to CBP
 - o One copy to the local FDA district office
 - One or more copies to be retained with the field office inspection records
- Failing Lots, Certificates and Memorandum Reports
 - o Original to the importer or applicant
 - One copy to the local FDA district office
 - One or more copies to be retained with the field office inspection records
 - o For failing lots of raisins, dates and canned ripe olives the failing lot certificate will be saved in the SCI shared drive at: \\usda.net\ams\SCSCI\SCI Shared\8e Failing Lots (Raisins-Olives-Dates)

Disposition of Failed Section 8e Product

For failing product to comply with the Section 8e import requirement, the MOAD requires one of the following actions:

Effective Date: February 2020 Page 11 of 74

• Recondition the shipment that currently fails and have it re-inspected, with the destruction of any culls witnessed by a USDA inspector.

- Export the shipment to another country
- Send the shipment for exempt use, for example, donate the shipment to a food bank or other charitable organization.
- Destroy, dump, dispose of the shipment, witnessed by a USDA inspector

MOAD's "Notice" letter to the importer (see <u>Appendix IV</u>) has been updated with removal of the fax number and the addition of the <u>ComplianceInfo@ams.usda.gov</u> e-mail address. Distribute this letter to applicants with failing Section 8e commodities. This letter notifies the applicant of the proper disposition options listed above and appropriate notifications for submittal to MOAD for compliance with Section 8e regulations.

Marketing Orders do have provisions for reconditioning. If a lot fails the Marketing Order account a USDA grade factor; e.g. cap stems in raisins, then the applicant must submit a written request to the SCI field office. The SCI field office will forward the request to the Inspection Operations Regional Branch office for approval through the normal chain of command.

SCI cannot give applicants permission to recondition when a lot fails account an FDA factor. Such a lot reverts back to FDA control; i.e. FDA rescinds their "May Proceed" status. FDA must grant permission for the applicant to recondition, and we must obtain a copy of FDAs approval to re-inspect (FDA 766 Application for Authorization to Relabel or to Perform Other Action of the Federal Food, Drug, and Cosmetic Act and Other Related Acts). Additional information on reconditioning and the form FDA 766 can be found on FDA's web site at: https://www.fda.gov/industry/actions-enforcement/reconditioning. FDA may decide that they want to perform the re-inspection themselves. This is their option to do so. They also have the right to witness the destruction of failing lots. An example of an SCI declaration of witnessing destruction of a failing entry is shown as Appendix V.

When SCI does re-inspect the re-conditioned or segregated lot and issues a new certificate, MOAD has requested that SCI reference the original failing certificate number on the re-inspection certificate. Under REMARKS on the re-inspection certificate, please add this statement: "Previously Certified on Certificate Number (add certificate number)."

<u>Importer's Exempt Commodity Form (SC-6) for Imported Raisins, Dates, Prunes, and Canned Ripe Olives</u>

Instructions for issuance of the "Importer's Exempt Commodity Form" SC-6 for imported canned ripe olives, imported dates, raisins, and prunes covered under Section 8e of the AMAA, as amended are as follows: The generic SC-6 will only be issued by the USDA, AMS, Specialty Crops Program (SCP), MOAD, Compliance Team.

Effective Date: February 2020 Page 12 of 74

AMS, SCP, SCI will notify the importer of failing Section 8e products and provide a copy of MOAD's "Notice" letter to the importer (see <u>Appendix IV</u>). SCI will refer all questions regarding exemptions and disposition of failing Section 8e products to the MOAD Compliance Team at ComplianceInfo@ams.usda.gov. Additional information can be found at: https://www.ams.usda.gov/rules-regulations/moa/fv.

DATES

The Date Inspection Instructions may be found on the USDA, SCI web page at the following internet address: https://www.ams.usda.gov/grades-standards/dates-grades-and-standards.

An amendment to the AMAA, Section 608e, requires that imported "dates for packaging" and "dates in retail packages" must meet the same minimum grade and condition requirements as applicable to domestically produced dates. Imported dates currently must meet U. S. Grade B or better. The Regulation which specifically details the requirements is found in the 7 CFR 999.1. It is recommended that the Import Regulation for dates be reviewed each year for any changes. These Regulations may be found at the following internet address: http://www.gpo.gov/fdsys/browse/collectionCfr.action?collectionCode=CFR.

The MOU between FDA and the AMS assigns the responsibilities relating to the inspection, sampling, and examination of imported dates and date material. On lots tendered as "dates for packaging" or "dates in retail packages," the agreement delegates a portion of FDA's responsibility, that is, FDA will recognize the findings of USDA. Customs will accept USDA certification of acceptable lots as evidence of compliance with import regulations and will release the shipment to the custody of the importer. Any lot that fails provisions of the Regulation, Section 608e, cannot be imported as "dates for packaging" but may be re-entered as "dates for processing," provided the dates meet the acceptance criteria for wholesomeness.

The MOU between the AMS, USDA and the FDA, Department of Health and Human Services Regarding Imported Dates and Date Material (FDA 225-72-2001) can be viewed on the FDA, Domestic MOUs page by clicking on the appropriate MOU number at the following internet address:

 $\underline{http://www.fda.gov/AboutFDA/PartnershipsCollaborations/Memoranda of UnderstandingMOUs/DomesticMOUs}$

Statutes Relating to the Agreement

FDA is charged with the enforcement of the Federal Food, Drug, and Cosmetic Act. FDA inspects, samples, and examines imported dates and date products intended for processing to determine whether they are in compliance with this statute. One provision of the act deems a food to be adulterated if it consists in whole or in part of any filthy, putrid, or decomposed substance.

AMS is responsible for certifying that imported retail packages of dates or bulk dates intended for packaging meet the minimum grade and condition standards as set forth in section 608e of the AMAA, as amended. These requirements recognize insect infestation, filth, and decomposition in dates as defects which may prohibit importation. Nothing in this agreement

Effective Date: February 2020 Page 13 of 74

will lessen the responsibilities of AMS under the AMAA; nor of FDA under the Federal Food, Drug, and Cosmetic Act, as amended.

Products Covered

- Dates in bulk that are tendered as "dates for packaging" and are to be repacked in the U.S. and sold as retail packages.
- Dates in retail packages that are imported as such and are intended for retail sales.
- Only whole dates pitted or unpitted.
- Dates initially tendered "for processing" that meet FDA acceptance criteria may subsequently be re-offered as "dates for packaging", provided approval is granted by the MOAD, SC, AMS. Such approval will be granted only in exceptional cases, such as there is evidence to indicate that the importer made an unintentional error in his original tender as "dates for processing".

Exemptions

- Dates for processing intended for baking, confectionery, etc.
- Dates coated with a substance that materially alters their color.
- Dates prepared or preserved.
- Dates that are chopped, sliced, macerated into paste, or otherwise altered so as not to resemble a whole date.
- Any lot that is less than 70 pounds net weight.
- Dates destined to charitable organizations, correctional institutions, or Native Americans on reservations.

Responsibilities

Importer's or Applicant's Responsibilities

The importer or applicant will:

- Declare the intended use of each entry of dates in order to establish the status of the tender. Either the dates are covered by the regulation and are subject to USDA inspection, or they are exempt from the regulation and subject only to FDA inspection.
- Re-enter lots that have failed the regulation because of grade factors only (color, character, etc.) as "dates for processing," provided the lot is wholesome.

Effective Date: February 2020 Page 14 of 74

• Divert to processing outlets dates declared for packaging that meet the Regulations. However, dates declared for processing that meet FDA requirements may not be subsequently re-declared for packaging, except with the approval of MOAD.

- Execute the SC-6 for dates for processing issued by the USDA, AMS, SCP, MOAD, Compliance Team.
- Provide a copy of the SC-357 "Initial Inspection Request for Regulated Imports of Fruits, Vegetables, Nuts and Specialty Crops," U.S. Customs and Border Protection Form CBP-3461 "Entry/Immediate Delivery," Form CBP-3461-ALT Alternative, or Form CBP 7501- "Entry Summary" to be stamped by SCI.
- Verify that FDA has granted, and the entry form submitted contains a written statement attesting that FDA "May Proceed" status has been granted prior to USDA inspection.

USDA or SCI Responsibilities

SCI inspectors will follow the guidelines described in the General Procedures for Processed Commodities section of these instructions.

SCI will:

- At the time and place of entry, sample and examine all lots of imported packaged dates or bulk dates that are declared for packaging (except those of 70 pounds of less, or lots that are so denatured as to render them unfit for human consumption). Samples will be collected in accordance with the sampling guidelines in the Sampling section of the Date Procedures instructions of this document. For the purpose of this agreement, a "lot" will be considered that portion of an entry for import bearing a single identifying number or mark.
- Examine the dates for insect infestation, filth, decomposition, and (if pitted) for pits and/or pit fragments in accordance with the current method of analysis of dried fruit in FDA Technical Bulletin Number 5, Microanalytical Procedures Manual, pages V-53 through V-58. The FDA Technical Bulletin Number 5, Microanalytical Procedures Manual may be found on the FDA internet site on the Microanalytical Procedures Manual page at the following internet address: https://www.fda.gov/Food/Food/ScienceResearch/LaboratoryMethods/ucm2006953.htm.
- Accept or reject lots of dates in accordance with FDA guidelines covering filth, decomposition, or insect infestation using the sequential analysis plan. The sequential analysis plan for dates appears as attachment B of FDA MOU 225-72-2001, which may be found on the FDA internet site on the Domestic MOU page at the following internet address:

 $\frac{http://www.fda.gov/AboutFDA/PartnershipsCollaborations/Memoranda of Understanding MOUs/DomesticMOUs/default.htm.}{}$

Effective Date: February 2020 Page 15 of 74

• FDA Defect Action Level (DAL) for pits and pit fragments may be found on the FDA web site in the Defect Action Level Handbook, available at the following internet address:

 $\underline{https://www.fda.gov/Food/GuidanceRegulation/GuidanceDocumentsRegulatoryInformation/ucm056174.htm.}$

- Upon completion of the examination, promptly notify the appropriate FDA district office of any lots failing to meet minimum acceptance criteria of this agreement, account pits or pit fragments, insect infestation, filth, or decomposition, or situations with which there is any question regarding laboratory examination results.
- Upon request, provide FDA with a copy of each examination report listing the findings.
 Use the chart on V-53 of <u>FDA Technical Bulletin Number 5</u>, <u>Microanalytical Procedures Manual</u> for reporting results.
- Inform the Division of Microbiology, Center for Food, Safety and Applied Nutrition, FDA, of any requests for the reclassification of dates and date material, and any action taken on those requests.
- Notify FDA of dates declared exempt on the Importer's Exempt Commodity Form SC-6 issued by the MOAD compliance team. Dates that are exempt are destined to charitable organizations, correctional institutions, or Native Americans on reservations.

FDA's Responsibilities

The FDA will:

• Sample and examine dates or date material declared for use in processing, and lots of 70 pounds or less that are packaged or declared for packaging. Samples will be collected in accordance with the sample collection criteria in Attachment A, of FDA MOU 225-72-2001, which may be found on the FDA Domestic MOU page at the following internet address:

 $\frac{http://www.fda.gov/AboutFDA/PartnershipsCollaborations/Memoranda of Understanding}{MOUs/DomesticMOUs/default.htm.}$

- Unless AMS is notified to the contrary, FDA will:
 - o Accept the findings of AMS on any lot of dates sampled and inspected by AMS.
 - O Cause detention of any dates rejected by AMS because they contain excess pits or pit fragments, insect infestation, filth, and/or decomposed dates if the same lot is offered for re-entry by the importer as "dates for processing."
 - O Permit entry of "dates for processing" without re-inspection when whole dates have been certified as failing only the minimum grade and condition requirements

Effective Date: February 2020 Page 16 of 74

as outlined in Section 608e, of the AMAA, as amended. Dates rejected according to guidelines covering filth, insect infestation, or decomposition using the sequential analysis plan will not be permitted to enter as "dates for processing".

• Inform AMS of any detention of dates that might be offered for re-entry for other than processing purposes.

Application for Inspection (SC-356)

The inspection request will be documented on form SC-356, Application for Inspection

SCI should handle the requests as expeditiously as possible. Sampling and inspection procedures can be time consuming. Any delay, particularly at the port of entry, can be costly to the importer because of demurrage charges. However, do not be pressured into giving partial grading results because the importer may have to pay demurrage.

All imported commodities subject to Section 8e must be presented for inspection as separate lots that correspond to each individual Customs Entry Number (CEN).

The inspection request will include the following information:

- Applicant's Name;
- Importer of Record;
- Date Available for Inspection;
- Port of Entry;
- HTSUS Harmonized Tariff Schedule Number;
- CEN;
- Bill of Lading Number;
- Name of Vessel;
- Country of Origin;
- Container Number;
- Quantity and Description of Product;
- Location of Lot;
- Broker's Reference Number; and

Effective Date: February 2020 Page 17 of 74

• Contact Person and Phone Number.

Sampling

Lots should not be sampled by SCI until "May Proceed" status is granted by the FDA. After notification by the FDA, samples will be drawn in accordance with Table II, Sample Collection Criteria in the <u>FDA Compliance Policy Guide 7110.09.</u>, section 550.300, which may be found on the FDA internet site at the Compliance Policy Guide, Section 550.300 page at the following internet address:

 $\underline{http://www.fda.gov/ICECI/ComplianceManuals/CompliancePolicyGuidanceManual/ucm074529}.\underline{htm}$

- All lots are randomly sampled.
- Table II is based upon unit containers weighing between 20 and 100 pounds. See below for other size containers:
 - o Containers exceeding 100 pounds consider as 2 or more containers.

Example: A 150 pound container would be considered as 2 containers and a 300 pound container as 3 containers.

O Containers less than 20 pounds - calculate the total pounds contained in the complete lot and divide by 20. Consider the lot as consisting of "20 pound equivalent" containers for the purpose of sampling.

Example: How many subsamples are required from a lot consisting of 2,000

cases, 12 - 1 lb packages?

2,000 cases x 12 lbs per case = 24,000 lbs

 $24,000 \text{ lbs} \div 20 = 1,200-20 \text{ lb. equivalent cases}$

For this size lot, the number of samples is 14; see Table II below. Collect 14 subsamples from the lot. A subsample will consist of 3 packages, each drawn from the same case. One and one half pounds selected from 13 of the 14 subsamples will be used for grading quality factors. Fifty-eight dates (or approximately 0.9 lbs.) selected from each of the 14 subsamples will be used to form the composite sample for the FDA Sequential Analysis Plan.

• Determine the number of subsamples (sample units) to collect on the basis of the lot size from the following Sampling Plan for Imported Dates table.

Effective Date: February 2020 Page 18 of 74

# Containers in the Lot	100 or less	101- 600	601- 1200	1201- 2000	2001- 2800	2801- 6000	6001- 9000	9001- 15000	15001- or over
Sample Size	3	8	14	26	36	44	56	68	82
Acceptance Number	0	1	2	4	5	6	7	8	9

- The sub-sample should consist of 300 400 dates, or an approximately three pound chunk. To the extent possible, inspectors should avoid damaging the dates when removing the sample from the shipping case. Row-packed dates may be sampled by breaking off three approximately 6-inch lengths to obtain the three pounds necessary.
- Bag the sub-samples separately and identify by marking.
- Examine all cases opened as well as the exterior of unopened cases carefully for live insects, webbing, and other evidence of infestation. Record any such evidence found.
- Pack each sub-sample in a suitable container. Mark containers to identify the subsamples with related code marks, and close tightly to prevent contamination.

Grade Determination

Under the Import Regulation, the dates must meet minimum Grade B (Dry) requirements of the current U.S. Standards for Grades of Dates, except that the longitudinal slit caused by pitting is not scored, and some discretion is allowed in evaluating the effects of mashing upon the appearance and character of the date. Imported dates are naturally soft and are subject to torn skins and a certain amount of mashing. Even though a reasonable amount of discretion is exercised in scoring flattened, torn or mutilated dates, if the unit is flattened or mangled to the extent that the unit lacks the semblance of a whole date, the unit is scored as a defect. Defects are cumulative; the 15 percent tolerance comprises all defects, including infestation. Infestation refers to dead infestation and frass. Review the Import Regulation each year for any changes. The Regulations, 7 CFR 999.1 may be found at the following internet address: http://www.gpo.gov/fdsys/browse/collectionCfr.action?collectionCode=CFR.

Imported dates must meet minimum Grade B requirements, particularly with respect to:

- The character of the date, such as mashed or mangled (scored as a quality defect);
- The presence of pits in pitted dates (scored as a quality and wholesomeness defect);
- Examination for infestation and filth as well as active infestation (scored as wholesomeness defects).

Color

Effective Date: February 2020 Page 19 of 74

There may be no more than 10 percent by count of light dates in samples that are predominately dark (such as Sayir Dates); or more than 10 percent dark dates in samples that are predominately light (such as Hallawi Dates). Color may be determined on the hydrated product. This may be accomplished by steaming the dates. A pressure cooker or double boiler may also be used.

Pits

The U.S. Standards for Grades of Dates allow not more than 1.0 pit (or 2 pit fragments) per 25 ounces.

Food and Drug Defect Determination

The FDA defines Article adulteration as follows: An article that consists in part of a (filthy) (decomposed) substance by reason of the presence therein of (insects/insect fragments/insect excreta) (moldy/sour/decomposed/worthless) dates. In addition to grade factors, the dates must be wholesome, meaning they must meet Food and Drug requirements. "Food and Drug defects" as used in this instruction mean dates affected by insect infestation (live or dead), insect frass, moldy dates, and dates with embedded dirt, or dates otherwise unsound and unfit to eat.

FDA specifies the method of analysis for dates in FDA Technical Bulletin Number 5, Microanalytical Procedures Manual, Chapter 9, Fruits and Fruit Products, Section F Method for Dried Fruits provides the procedure for examination to determine wholesomeness. The FDA Technical Bulletin Number 5, Microanalytical Procedures Manual may be found on the FDA internet site at the following internet address: https://www.fda.gov/Food/FoodScienceResearch/LaboratoryMethods/ucm2006953.htm.

The acceptance or rejection of lots of dates must be determined in accordance with the Sequential Analysis Plan for Dates, Table I, in FDA Compliance Policy Guide 7110.09.

Preparation of the 800-Date Composite Sample

- Divide 800 by the number of sub-samples drawn.
- Take the calculated fractional portion from each of the sub-samples.
- Add the portions together and mix well in a large bowl or container.

Example:

You have a lot of dates consisting of 1000 - 20 pound cases. The count for the date variety is 64 dates per pound.

Effective Date: February 2020 Page 20 of 74

Fourteen subsamples are specified by the Sampling Plan for Imported Dates

800	dates required for composite
<u>÷ 4</u>	number of dates per ounce
= 200	total ounces required
<u>÷ 14</u>	number of subsamples
= 14.285	ounces per subsample

Examination for Wholesomeness

The FDA Sequential Analysis Plan must be applied for determination of wholesomeness of dates. The FDA Sequential Analysis Plan, Table I may be found at the following FDA internet address: https://www.fda.gov/media/71813/download

- Each date contained in the composite sample must have an equal chance of being selected during the draw of the first 100 dates. After the examination of the first 100 dates, either accept, reject, or continue analysis based on inspection results.
- The inspector should select as close to 100 dates as possible during "each draw" of 100 dates while applying the sequential plan. Do not select dates "one at a time" from the 800 date composite sample.
- Examination can be expedited by using an illuminated magnifier as dates are individually opened up and checked.

Examination for Pit and Pit Fragments

Two pit fragments of 2 mm or more equals one pit; the allowance is based on the total number of pits and fragments expressed as whole pits. That is, if there were 3 whole pits and 12 pit fragments larger than 2 mm found, the total number of pits would be recorded as 9.

The FDA DAL for dates is an average of no more than 2.0 pits (or pit fragments), 2mm or larger per 100 dates. The U.S. standards of quality for domestic dates is based on a sample unit size of 25 ounces (1.56 lb.). The number of pit and/or pit fragments allowed in the U.S. Grade Standards for Dates is no more than 1.0 pit (2 pit fragments) per 25 ounces.

When a lot fails the allowance for pit or pit fragments required in the U.S. Standards, the lot is given a grade of Substandard. When a lot is graded Substandard account of pits, the inspector must still determine whether the lot meets the FDA - DAL of an average of 2.0 pits (or pit fragments), 2mm or larger per 100 dates.

This is accomplished by counting the pits found while examining the product to determine wholesomeness. FDA criteria is based on the sequential method of 100 date increments. The number of pits found during this process divided by the number of 100 date increments examined will determine the number of pits per 100 dates for FDA requirements.

Effective Date: February 2020 Page 21 of 74

For example, if four groups of 100 dates were examined to reach a determination on wholesomeness, and 7 pits (as a combination of pits and fragments) were found in the process, the pit count would be calculated as $7 \div 4$, or 1.75 pits per 100 dates. This would meet FDA DALs requirements of 2.0 pits per 100 dates.

This is the method to be used. Do not take the results of the pit count from USDA grading and attempt to convert these results to pits per 100 dates. Record the results on the Worksheet for Classification of Reject Material for Dates and the score sheet for Dried Dates. An example of the worksheet is shown as Appendix VI.

Classification

Upon completion of the examination, classify each inspection lot according to one of the following:

- Meets USDA and FDA in all respects.
- Fails USDA account grade defects but meets FDA wholesomeness.
- Fails USDA account pits but meets FDA pit allowance.
- Fails both USDA and FDA account pits.
- Fails both USDA and FDA account active infestation.
- Fails both USDA and FDA account wholesomeness (FDA defects).

The disposition of the lot depends upon the proper classification into one of the above six categories.

Note: If the lot FAILS FDA requirements, it automatically FAILS USDA requirements. SCI cannot certify FDA failing product as acceptable for human consumption.

Certification

Each lot inspected will be certified on a "Memorandum Report of Inspection for Imported Dates" (SC-494). The current version of form SC 494 can be found on the AMS Forms Catalog at the following intranet address:

 $\frac{https://usdagcc.sharepoint.com/sites/ams/AMSFormsCatalog/Forms/AllItems.aspx.}{Lemont Examples of the completed form are shown as $$Appendix VII, VIII, and $$IX.}$

Complete the SC-494 as follows:

- Heading
 - o The date on the certificate is the date on which examination is completed.

Effective Date: February 2020 Page 22 of 74

o If the applicant is also the importer, enter the name and address in "Applicant."

o Include code marks or other identifying marks in the appropriate space.

Body

- o Indicate the Style, as "Whole-Pitted" or "Whole."
- o Indicate the variety, as declared by applicant, case markings, or manifest.

Grade

Check the appropriate box, "Meets" or "Fails." If the dates fail, indicate the reason under remarks.

Remarks

Include in the remarks any information that will serve to further identify the lot. Show total count and total poundage.

Distribution of Reports

- Original and one copy to importer or applicant
- One copy to CBP
- One copy to FDA district office
- One copy to MOAD emailed to ComplianceInfo@ams.usda.gov.
- One or more copies to be retained with the field office inspection records.
- For failing lots of dates the failing lot certificate will be saved in the SCI shared drive at: \\usda.net\ams\SCSCI\SCI Shared\8e Failing Lots (Raisins-Olives-Dates)

Communications

Because of the need to support the exchange of information, it is essential to develop and maintain good relationships with the local FDA, U.S. Customs and Border Protection officials, and the importer.

U.S. Customs and Border Protection Officials are obligated not to release a shipment of dates until they receive word that the dates meet USDA and FDA requirements. Work closely with your U.S. Customs and Border Protection offices to reach a mutually agreeable form of communication.

Effective Date: February 2020 Page 23 of 74

FDA has the responsibility over wholesomeness of imports. Unless they wish to run other tests such as pesticide residues, FDA officials will usually either clear or detain lots based on AMS reports. For lots that are inspected by SCI, request a copy of the FDA Header form 701. Attach the SC-494 to a copy of FDA form 701 when distribution is made to FDA. It may be advisable to confer with the FDA official on borderline or questionable lots.

Note: If FDA has detained a lot, do not sample or examine the lot.

SCP also needs to be kept informed on the date import program. The Import Date Report (Appendix X) should be duplicated and submitted by the certifying office each month. Send a copy of the report to:

- HQ Inspection Operations via email at SCIinspectionoperations@usda.gov
- Inspections Operations Regional Branch office; and
- USDA, AMS, SCP, MOAD, via email at ComplianceInfo@ams.usda.gov.

Notification

Notification of Section 8e compliance to the MOAD, HQ Inspection Operations or the SCI Standardization Branch is not required except for failing lots of processed raisins, olives, and dates. For these three commodities the failing lot certificate will be saved in the SCI shared drive at:\\usdan.net\ams\SCSCI\SCI \ScI \Shared\8e Failing Lots (Raisins-Olives-Dates)

RAISINS

Products Covered

Imported raisins are raisins that enter the U.S. from a foreign country and are held at the port of arrival until released by the U.S. Customs and Border Protection. All raisins intended for domestic use including those for use in the production of alcohol, syrup for industrial use, or raisin paste are covered by the import Regulations. References to the Regulations are as follows: 7 CFR 999 - Specialty Crops, Import Regulations, § 999.300, Regulation governing the importation of raisins, effective April 13, 1972, and as amended, which may be found at the following internet address:

http://www.gpo.gov/fdsys/browse/collectionCfr.action?collectionCode=CFR.

Exemptions

Notwithstanding any other provision of these Regulations (999.300), any lot of raisins which in the aggregate does not exceed 100 pounds, net weight, may be imported without regard to the restrictions.

Effective Date: February 2020 Page 24 of 74

MOU between AMS and FDA

The MOU between the AMS, USDA and the FDA, Department of Health and Human Services Regarding Imported Raisins (FDA 225-73-2007), 05/07/73) can be viewed by clicking on the appropriate MOU number at the following internet address:

 $\underline{http://www.fda.gov/AboutFDA/PartnershipsCollaborations/Memoranda of UnderstandingMOUs/DomesticMOUs}$

Responsibilities

<u>Importer</u>

- Notify Federal officials in those agencies delegated to give clearance for such imports.
 These agencies include the U.S. Bureau of Customs and the appropriate USDA inspection office.
- Maintain certain records for a period of not less than two years subsequent to the calendar year of importation. Penalties are provided in the Regulations for any violation.
- Obtain FDA approval to use or sell raisins that fail the import Regulations in the production of alcohol, or syrup for industrial use, or raisin paste. The importer will complete Raisin Form No. 2 to obtain FDA approval.

USDA

- SCI inspectors will follow the guidelines described in the General Procedures for Processed Commodities section of this document.
- Sample, inspect, examine, and certify all lots of imported raisins.
- Do not examine a lot that FDA has detained.
- Report inspection results to local U.S. Customs and Border Protection agents and, if applicable, to the local FDA representative. Contact your local office for specific instructions as needed.
- Duplicate and submit the Import Raisin Report each month (see <u>Appendix XIII</u>). A copy of each report should be sent to:
 - o HQ Inspection Operations via email at SCIinspectionoperations@usda.gov
 - o Inspections Operations Regional Branch office; and
 - o USDA, AMS, SCP, MOAD, via email at ComplianceInfo@ams.usda.gov.

Effective Date: February 2020 Page 25 of 74

U.S. Customs and Border Protection (CBP)

CBP Officials are obligated to withhold release of a shipment of raisins until they receive word that the raisins meet USDA and FDA requirements. Work closely with your CBP offices to reach a mutually agreeable form of communication.

If raisins are removed from their original case and repackaged, notify the applicant that the original country of origin must appear on the new case. If this is not done, notify the local CBP office.

FDA

FDA has the responsibility over wholesomeness of imports. Unless they wish to run other tests such as pesticide residue, FDA officials will either clear or detain lots on the basis of AMS reports. Be sure FDA is aware of your results by phone (meeting or failing) before certifying a lot. There may be times in which it is desirable to confer with the FDA official on borderline or questionable lots.

Application for Inspection (SC-356)

The inspection request will be documented on form SC-356, Application for Inspection

SCI should handle the requests as expeditiously as possible. Sampling and inspection procedures can be time consuming. Any delay, particularly at the port of entry, can be costly to the importer because of demurrage charges. However, do not be pressured into giving partial grading results because the importer may have to pay demurrage. The inspection request will include the following information:

- Name of vessel;
- Country of origin;
- Anticipated date of arrival;
- Codes, container numbers, and ship's bill of lading numbers;
- Size of cases (weight);
- Number of cases of each code if known, and I.D. number;
- Customs Entry Number (CEN) must be obtained prior to or at time of sampling.

Effective Date: February 2020 Page 26 of 74

Sampling

Accessibility

Lots will be made accessible as necessary to permit random sampling. The applicant will furnish labor and pay the costs incurred in moving and opening and closing cases as needed. Opened cases should be taped shut to prevent contamination after sampling. The sampler should not sample unless the load is sufficiently accessible, and a representative sample can be obtained safely.

Identification and Sampling

Each lot will be sampled by code if possible. The importer will provide the area field office with a list of the code marks and the case count for each code mark. When cases in a lot are not coded or the code mark is illegible, all cases of each lot will be identified by stamping with the "Officially Sampled" stamp, which includes a number or letter to differentiate lots.

The importer may choose to designate a shipment into larger or smaller (15,000 pounds or fraction of) quantity lots. The designation of lots is permitted as long as each lot is distinctly identified prior to sampling. Each primary container within the designated lot is identified as described above, by code marks stenciled or stamped on each container, and/or a facsimile of the officially sampled stamp, including a lot number or letter.

If a shipment arrives in retail size packages, draw enough packages from each shipping case to prepare the composite. When sampling from bulk containers, each subsample unit should be placed in a suitable container, such as a new plastic bag. The bags are marked to identify codes, and completely closed to prevent contamination or any change in moisture content. Inspectors will protect samples at all times to guard against contamination, substitution, or loss.

Sampling Plan

Sample units are drawn in accordance with the sampling plan for determining lot compliance as shown in the Regulations Governing Inspection and Certification of Processed Fruits and Vegetables and Related Products. For each 15,000 pounds (or fraction of 15,000 pounds) of product that represents a lot, draw 6 sample units (of approximately 16-17 ounces) of raisins from six separate shipping containers. At the time of grading, each sample unit will be visually examined before the composite of at least 100 ounces is prepared.

Appeal Inspection

Follow the sampling procedure as indicated in the above paragraph, except 7,500 pounds of product is used to obtain one composite.

Grade Determination

Except as noted below, grade determination is performed in accordance with the U.S. Standards for Grades of Processed Raisins, and the Instructions for Inspection of Processed Raisins. All

Effective Date: February 2020 Page 27 of 74

composite samples must meet the minimum quality requirements of Federal Marketing Order 989, as amended. The official form for grading processed raisins, Form SC 364-167, Tally Sheet for Processed Raisins, may be found on the AMS Forms Catalog at the following intranet address: https://usdagcc.sharepoint.com/sites/ams/AMSFormsCatalog/Forms/AllItems.aspx.

Seedless Raisins (Type I)

Must meet the requirements of U.S. Grade C, except for the following:

- The color requirements prescribed in the standards are not be applicable;
- There will be not more than 35 capstems per 454 grams (1 pound) of raisins (all sizes);
- Not more than two pieces of stem per 2.72 kilograms (6 pounds) of raisins for select and mixed size;
- Not more than 4 stems for small size; and
- Not less than 70 percent of the raisins must be well-matured or reasonably well-matured.

Raisins with Seeds (Type III)

- Layer (Cluster) Raisins)
 - o Must meet the requirements of U.S. Grade B.
- All Others
 - o Must meet the requirements of U.S. Grade C.

Zante Currant Raisins (Type V)

Must meet the requirements of U.S. Grade B. Capstem allowance is by weight.

Non-Quality Determinations

All raisins for domestic consumption are analyzed for non-quality determinations and must meet the FDA defect action level requirements for wholesomeness. Each composite, except for layer muscats, will be thoroughly mixed prior to testing.

Foreign Material (Visual)

Determine the amount of rocks and any other visual foreign material in a 6 pound sample (96 ounces) for seedless and all other types of raisins. Follow guidelines in the <u>AIM Inspection</u> <u>Series, Foreign Material Manual</u> for such Class 3 foreign material. Consult with your supervisor and regional office when this type of defect is encountered.

Effective Date: February 2020 Page 28 of 74

Moisture

See Instructions for Inspection of Processed Raisins for moisture determination procedure.

Sand

A sand determination is made on one composite sample from each lot. See the <u>AIM Inspection Series Foreign Material Manual</u> for instructions for this procedure. The presence of sand/grit should be noted on the grading sheet when the sample is evaluated organoleptically.

Foreign Material (Microanalytical Examination)

Analytical tests are made on each composite to determine the presence of foreign material. See the <u>AIM Inspection Series Foreign Material Manual</u> for instructions on these procedures and acceptance and rejection criteria for various types of foreign material. <u>Inspection Aid 115</u> provides additional information on insect identification. The Import Raisin Microanalysis Worksheet is shown as <u>Appendix XI</u>.

Quality Factors

<u>Seedless Type - Requirements</u>

• Pieces of Stem

Weigh 2.72 kilograms (6 pounds) of raisins from a well-mixed composite and examine for pieces of stem. The allowance for select and mixed composites is two stems per six pounds of product. Small allowance is four stems for six pounds of product.

Capstems

Weigh 454 grams (1 pound) from the above composite and examine for capstems. Capstems are limited to 35 per 454 grams. All composites must meet this requirement.

Color

The color requirements indicated in the U.S. Standards for Grades of Processed Raisins are not applicable except for Type II, Golden Seedless Raisins.

• Size

Follow the size designations and measurement requirements indicated in the U.S. Standards for Grades of Processed Raisins.

Effective Date: February 2020 Page 29 of 74

With respect to seedless raisins, not less than 70 percent of the raisins must be well-matured or reasonably well-matured to meet requirements in the Federal Marketing Order.

Currants

The requirements indicated in the U.S. Standards for Grades of Processed Raisins are applicable.

Raisins with Seeds

The requirements indicated in the U.S. Standards for Grades of Processed Raisins are applicable.

Procedure for Inspection

- Weigh 6 pounds of raisins, one composite sample made from equal parts from each subsample.
- Pour raisins in near equal amounts into three plastic grading trays. Break up clumps and check for stems and foreign material (sandburrs, rocks, etc.).
- Mix composite samples in the plastic grading trays, and then combine all raisins into one tray. Split and combine a total of three times to mix well.
- Determine Moisture in accordance with the method shown in the Instructions for Inspection of Processed Raisins.
- Weigh 250 grams from the composite sample for the sand test. Bring to a boil and allow to simmer for 20 minutes. (Follow the method shown in the Instructions for Inspection of Processed Raisins).
- Weigh 681 grams from the composite sample. Divide into three 227 gram subsamples to prepare three aliquots, one to test initially, two more if additional testing is needed. Reconstitute samples by heating method or soaking overnight.
- Weigh 227 grams from the composite sample, Refer to the Instructions for Inspection of Processed Raisins for further sampling instruction for failing lots. Check for capstems, and for other visual grade factors, keeping each defect in a separate pile.
- Weigh 100 grams from the composite to determine percentage of B or better maturity.
- Determine Size in accordance with the method in the U.S. Standards for Grades of Processed raisins. When reporting actual size on grading sheets use S for select, MX for mixed size and SM for small.

Effective Date: February 2020 Page 30 of 74

Reconditioning

The Marketing Order does have provisions for reconditioning. If a lot fails the Marketing Order account a USDA grade factor; e.g. cap stems, then the applicant must submit a written request to the SCI field office. The SCI field office will forward the request to the Inspection Operations Western Regional office through the normal chain of command for approval.

SCI cannot give applicants permission to recondition when a lot fails account an FDA factor. Such a lot reverts back to FDA control; i.e. FDA rescinds their "May Proceed" status. FDA must grant permission for the applicant to recondition, and the SCI field office must obtain a copy of FDAs approval to re-inspect (FDA 766 Application for Authorization to Relabel or to Perform Other Action of the Federal Food, Drug, and Cosmetic Act and Other Related Acts). Additional information on reconditioning and the form FDA 766 can be found on FDA's web site at: https://www.fda.gov/industry/actions-enforcement/reconditioning. FDA may decide that they want to perform the re-inspection themselves. This is their option to do so. They also have the right to witness the destruction of failing lots. An example of an SCI declaration of witnessing destruction of a failing entry is shown as Appendix V.

When SCI does re-inspect the re-conditioned or segregated lot and issues a new certificate, MOAD has requested that SCI reference the original failing certificate number on the re-inspection certificate. Under REMARKS on the re-inspection certificate, please add this statement: "Previously Certified on Certificate Number (add certificate number)."

When a lot fails, the importer has three options:

- Export the lot;
- Destroy the lot under FDA control; or
- Rework and resubmit the lot under FDA approval and control.

If the applicant chooses to recondition the failing product, they must submit a letter requesting the reconditioning. The letter should state the location of reconditioning, reconditioning process, lot information, and the request should also include a copy of the original inspection results and FDA 766 forms (if applicable). Additional information on reconditioning and the form FDA 766 can be found on FDA's web site at: https://www.fda.gov/industry/actions-enforcement/reconditioning. All requests for reconditioning are directed to the Inspection Operations Western Regional Branch office for approval.

Certification

Each lot of raisins inspected will be certified in accordance with the <u>AIM Inspection Series</u> Certification Manual.

Effective Date: February 2020 Page 31 of 74

Distribution of Certificates

- Original and one copies to the importer;
- One copy to the local FDA office;
- One or more copies to be retained with the field office inspection records.

Local U.S. Customs and Border Protection and FDA offices may not want a copy of the certificate, but only want information by phone.

Fees

The inspection fee for imported raisins is on an hourly basis. Charges for grading and analyzing each composite are in accordance with the <u>AIM Inspection Series</u>, <u>General Procedures Manual</u>, Fees - Lot Inspection Grading Service, Table III, Fees for Dried Fruits and Processed Raisins (Excluding Figs and Dates). In addition, time is charged for driving, sampling, stamping, etc.

Notification

Notification of Section 8e compliance to the MOAD, HQ Inspection Operations or the SCI Standardization Branch is not required except for failing lots of processed raisins, olives, and dates. For these three commodities the failing lot certificate will be saved in the SCI shared drive at: \\useparticle \lambda \text{SCSCI\SCI Shared\8e Failing Lots (Raisins-Olives-Dates)}

CANNED RIPE OLIVES

Imports of canned ripe olives are regulated under the Regulations, 7 CFR 944.401(which can be found at the following internet address:

http://www.gpo.gov/fdsys/browse/collectionCfr.action?collectionCode=CFR). This provides minimum quality and minimum size requirements for olives processed from bulk and those packed in retail or institutional size containers. This rule is issued under Section 8e of the AMAA, as amended (7 U.S.C. 601-674).

Products Covered

Canned ripe olives are those processed by heat sterilization under pressure, packed in hermetically sealed containers, of the distinct types "ripe" and "green ripe", with a pH of 4.7 or higher, as defined by the U.S. Standards for Grades of Canned Ripe Olives.

Olives with a pH of 4.6 or below are considered acidified and are not classified as canned ripe olives.

Effective Date: February 2020 Page 32 of 74

Exemptions

The following imported olives are exempt from size, quality, and maturity requirements:

- Any lot of canned ripe olives or olives imported in bulk for use in the production of canned ripe olives which, in the aggregate, does not exceed 100 pounds drained weight;
- Canned ripe olives imported for processing into olive oil, and canned ripe olives imported for donation to a charitable institution.

Importers and receivers of such olives must use Form SC-6, "Importer's Exempt Commodity Form" following safeguard provisions contained in 7 CFR 944.350, which may be found at the following internet address:

http://www.gpo.gov/fdsys/browse/collectionCfr.action?collectionCode=CFR. The SC-6 will be completed and distributed according to instructions on the form. It is located on the AMS web site and may be found at the following link:

 $\underline{https://www.ams.usda.gov/sites/default/files/media/SC6ImportersExemptCommodityFor}\\\underline{m.pdf}.$

SCI inspectors are not responsible for completing or distributing form SC-6.

Responsibilities

U.S. Customs and Border Protection (CBP)

It is the obligation of CBP to withhold release of a shipment of canned ripe olives until they receive word that the olives meet USDA and FDA requirements. Work closely with your CBP offices to reach a mutually agreeable form of communication.

FDA

FDA will either clear or detain lots on the basis of reports, unless they wish to run other tests. It may be advisable to confer with FDA on borderline or questionable lots.

SCI

SCI inspectors follow the guidelines described in the "<u>8e Marketing Order Inspection – Procedural Review</u>" section of these instructions. Inspection is performed by SCI inspectors in accordance with the Regulations Governing the Inspection and Certification of Processed Fruits and Vegetables and Related Products, 7 CFR 52. SCI mails a copy of the certificate with an original signature in blue ink, as well as fax the inspection results to the FDA.

Application for Inspection (SC-356)

SCI should handle the requests as expeditiously as possible. Sampling and inspection procedures can be time consuming. Any delay, particularly at the port of entry, can be costly to the importer

Effective Date: February 2020 Page 33 of 74

because of demurrage charges. However, do not be pressured into giving partial grading results because the importer may have to pay demurrage.

All imported commodities subject to Section 8e must be presented for inspection as separate lots that correspond to each individual Customs Entry Number (CEN).

The inspection request will include the following information:

- Applicant;
- Name of Vessel;
- Country of Origin;
- Container Number;
- Port of Entry;
- CEN;
- Location of Product;
- Number of Cases of Each Style;
- Size of Cases (Weight);
- B/L Number:
- Broker's Reference Number (if applicable); and
- FDA Consumption Entry Number (FCE).

Procedure for Inspection

The procedures for inspection of imported canned ripe olives are:

- After receiving documentation of the FCE number and the CEN, proceed with sampling and inspection. Contact FDA for clearance before proceeding if you do not receive the FCE number. Draw samples according to the regulations governing the inspection and certification of processed fruit and vegetable and related products.
- Run pH analyses on the brine to determine if the olives are acidified. This will be done at the rate of one pH determination per code, or the deviant rate plus one, whichever is greater. If the product is acidified (pH 4.6 or lower), do not inspect the lot.
- If the pH is 4.7 or higher, inspect the lot(s) according to the Marketing Order.

Effective Date: February 2020 Page 34 of 74

The Grading manual for Canned Ripe Olives is a detailed interpretation of grading procedures for domestic and imported canned ripe olives.

At an applicant's request, SCI is authorized to grade domestic or imported olives to the U.S. Grade Standard. However, such a request does not eliminate the prerequisite to meet minimum requirements as outlined in the Marketing Order. For such a request, the producer must be evaluated against the requirements of the Marketing Order in addition to the U.S. Standards for Grades of Canned Ripe Olives. See the Olive Marketing Order Requirements 7 CFR 932, § 932.149, Modified minimum quality requirements for specified styles of canned olives of the ripe type, contained in Tables 1, 2, 3 and 4 found at the following CFR web page: https://www.govinfo.gov/content/pkg/CFR-2018-title7-vol8/xml/CFR-2018-title7-vol8-part932.xml.

Notification

Notification of Section 8e compliance to the MOAD, HQ Inspection Operations or the SCI Standardization Branch is not required except for failing lots of processed raisins, olives, and dates. For these three commodities the failing lot certificate will be saved in the SCI shared drive at: \\usepacture \ams\SCSCI\SCI \Shared\8e \Failing \Lots (Raisins-Olives-Dates)

GENERAL PROCEDURES FOR FRESH COMMODITIES

Review the SC-237

- Has the inspection location been provided?
- Has the primary container type, size and quantity been provided?
- Has the broker filed entry?
- Has the broker/applicant advised SCI that the entry is "Ready for Inspection"?
- All commodities subject to Section 8e inspections will need to be requested on the SC-237 as one Custom Entry Number (CEN) per lot. Each lot can contain only one CEN. Failure to identify and separate each lot by a single CEN prior to inspection will substantially delay MOAD's reconciliation and U.S. Customs and Border Protection release of the cargo into channels of commerce. An SC-237 may contain multiple lots (i.e., size, pack type, variety, etc.), but each lot is to contain only one CEN.

Review the Submitted Entry Form

- Has the broker included a CEN?
- Follow "Stamp and Fax" procedures if necessary, as described in these instructions.

Effective Date: February 2020 Page 35 of 74

Arrange for Inspection

 Applicant must ensure product is removed from the entry container and be accessible for sampling.

Sample the Lot

All inspections on fresh commodities subject to Section 8e requirements must be unrestricted and based on shipping point tolerances. All lots will have a minimum of three samples examined. Lots with less than three containers will have all containers examined to be considered unrestricted. Sample commodities according to individual commodity guidelines. If the commodity has no such guidelines follow the sampling guidance below:

- When shipped in individual containers (i.e. shipping line container, over-the-road conveyance), sample at a minimum rate of 1%. Lots in excess of 2,000 packages sample at a minimum rate of 2/3 of 1%.
- When not shipped in individual containers (i.e. brake bulk at dockside), and the applicant provides a detailed breakdown of lot identifiers marked on packages or pallets (i.e. grower codes, pack dates, pallet IDs, etc.), the inspection service may use this information to develop a detailed sampling plan that ensures a thorough sampling of the lot. If a detailed sampling plan is utilized, sample at a minimum rate of 1/2 of 1%.

Any time the applicant supplies sample pullers to sample, it is the responsibility of SCI to ensure the lot is properly sampled. This will require the inspector to mark the containers that are to be sampled or to implement an OIC or Federal Program Manager (FPM) approved sampling plan from the applicant. In either case, the inspection service must supervise the sampling of Section 8e commodities in person; samples may not be pulled when inspection personnel are not on site.

Inspect Product

Because product entering the country has not been inspected by a Federal or Federal-State inspector, inspect all imported commodities using shipping point tolerances. There is no difference in the defects scored, sizes required, or grade statements used. Review the specific commodity inspection instructions to verify shipping point tolerances and the specific application of tolerances for those commodities.

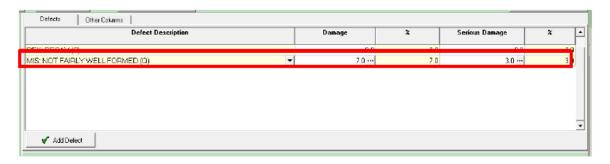
Import regulations apply only during those periods when domestic marketing order regulations are in effect. A list of commodities subject to Section 8e import regulations can be found at Commodities Covered by Section 8e. When inspecting any of those products subject to import requirements, review the Summary of Marketing Orders and Import Regulations for specific requirements for the commodity to be inspected.

Effective Date: February 2020 Page 36 of 74

Properly Reporting Badly Misshapen Fruit for Section 8e on Kiwifruit in FEIRS

The Fresh Electronic Inspection Reporting/Resource System (FEIRS) is incorrectly calculating and reporting the shape requirements for Section 8e (imported) kiwifruit. Imported kiwifruit must meet the grade requirements of U.S. No. 1, except for shape. Minimum shape requirements for imported fruit is "not badly misshapen." The tolerances for the lot allow 8 percent total defects, therefore you can have 8 percent badly misshapen for imported kiwifruit (provided there are no other defects). An additional tolerance of 16 percent is provided for kiwifruit that is "badly misshapen." Since the import regulation allows for an additional tolerance of 16 percent for badly misshapen fruit in addition to the 8 percent already allowed in the U.S. Grade Standard, a lot could have up to 24 percent badly misshapen fruit and still meet Section 8e import requirements. The lot would still fail to grade U.S. No. 1 Account Quality, but Section 8e import requirements would be met. This scenario would only occur if the only defect scored was "Not Fairly Well Formed" fruit and not more than 24 percent were considered badly misshapen (i.e. scored as seriously damaged Not Fairly Well Formed).

When entering sample information, the inspector will need to select the defect "NOT FAIRLY WELL FORMED" from the drop down whenever reporting fruit defective by shape and report fruit that is badly misshapen in this defect's Serious Damage column. As this badly misshapen tolerance is currently incorrectly set at a SPI Limit of 7 percent in FEIRS and is incorrectly based on the percentage of damage by "NOT FAIRLY WELL FORMED" (7 percent in the example below) it should be set at 24 percent for a SPI Limit and be based on the percentage of serious damage by "NOT FAIRLY WELL FORMED" (aka Badly Misshapen).



Tolerance Description	Value	SPI Limit
A. Total Delects	7	8
1. Quality Delects (included in A)	7	
Badly Misshapen	7	7
Condition Delects (included in A)	0	8
3. Serious Damage (included in A)	3	4
a. Serious Damage by Quality Defects (included in 1 and 3)	3	4
b. Internal Breakdown, Decay (included in 3)	0.0	1
TOTAL QUALITY DEFECTS	7	
NO CONDITION DEFECTS	0	

Until this tolerance and calculation is corrected in FEIRS, inspectors performing inspections on FEIRS under Section 8e import requirements are instructed to look directly at the Lot total for

Effective Date: February 2020 Page 37 of 74

Serious Damage "NOT FAIRLY WELL FORMED" (10 percent in the example below) and compare this directly with the 24 percent tolerance for badly misshapen from the Section 8e import regulations. In the example below this lot would still fail to grade U.S. No 1 Account Quality (due to 15 percent total damage defects exceeding the 8 percent SPI Limit) but will meet Section 8e import requirements as the only defect is "NOT FAIRLY WELL FORMED" and only 10 percent is serious damage (aka Badly Misshapen) which is within the 24 percent tolerance for Badly Misshapen allowed under the Section 8e import regulations.

Also in this scenario inspectors should keep in mind that FEIRS will automatically generate the Section 8e statement as "FAILS IMPORT REQUIREMENTS..." and will need to manually adjust this statement to "MEETS IMPORT REQUIREMENTS..." under the Lot Summary tab. Due to these requirements these additional steps will need to be taken while using FEIRS to ensure calculations and reporting are correct.



Tolerance Description	Value	SPI Limit
A Total Defects	15	8
1. Quality Defects (included in A)	15	8
Badly Misshapen	15	7
2. Condition Defects (included in A)	D	8
3. Serious Damage (included in A)	10	4
a. Serious Damage by Quality Defects (included in 1 and 3)	10	4
b. Internal Breakdown, Decay (included in 3)	0.0	1
TOTAL QUALITY DEFECTS	15	
NO CONDITION DEFECTS	D	

Properly Unchecking the Shipping Point Block in FEIRS for Section 8e Inspections.

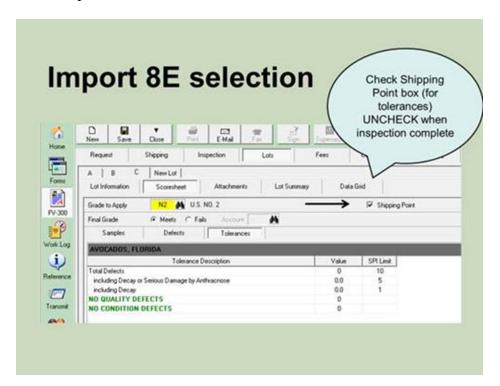
When selecting the Section 8e purpose code in the FEIRS FV-E300 for Section 8e inspections, the "Shipping Point" block is automatically checked, and the commodity's shipping point tolerances become the basis of the inspection. This block must continue to be checked for the duration of the inspection to ensure sample and lot tolerances are accurately gauged for compliance. Once the inspection is complete and the appropriate grade statement is assigned, having this block checked is no longer necessary.


Therefore, inspectors are required to uncheck this box after the grade has been assigned and prior to signing the certificate. Unchecking this block will also sort condition defects out of the quality grouping to be listed individually on the certificate.

Page 38 of 74

Effective Date: February 2020

See examples below.





Effective Date: February 2020 Page 39 of 74

Certification

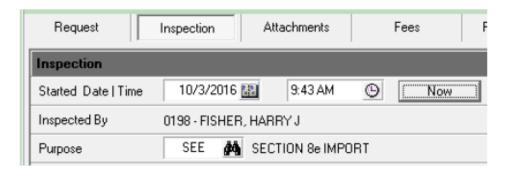
Completion of FEIRS FV-E301 and FV-E300 Certificates

Issued FEIRS FV-E301 and FV-E300 certificates for Section 8e must be completed as outlined below. <u>SCI or Federal-State offices utilizing FEIRS for Section 8e inspections will not issue paper FV-301s or paper FV-300s for Section 8e inspections.</u>

Lots cannot contain co-mingled Custom Entry Numbers (CENs). A FEIRS FV-E300 certificate may contain multiple CENs, but only one CEN per lot. For example: a lot of 25,000 cases of kiwifruit are presented as three separate lots (i.e., 10,000-10,000-5,000 cases) and the applicant provided a separate entry number for each lot, then this inspection will be completed on a FEIRS FV-E300 with each entry number listed individually for each of the three lots.


FV-E301

• In the Purpose field select: "Section 8e Import (SEE)"



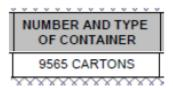
• In the PRODUCT field enter:

- The LOT letter for each lot. Even if only one lot is present on the certificate it will still be listed as LOT A.
- The name of the Section 8e commodity. Name must include one of these key words: Potatoes or Potato; Tomatoes or Tomato; Onions or Onion; Hazelnuts or Hazelnut; Filberts or Filbert; Walnuts or Walnut; Pistachios or Pistachio; Avocados or Avocado; Grapefruits or Grapefruit; Oranges or Orange; Table Grapes or Table Grape; Kiwifruit.
- O Type "ENTRY #" followed by the entry number exactly as it appears on the SC-357 Notification of Entry.



Effective Date: February 2020 Page 40 of 74

• In the NUMBER AND TYPE OF CONTAINER field enter the number and type of containers inspected.



- In the DESCRIPTION OF PRODUCT/SERVICE field enter the brand, variety, size, net weight, and origin as marked on the container.
 - Enter percentages scored followed by defect descriptions in descending order with Quality listed first, decay last, followed by the checksum percentage. Quality defects can be listed together as "QUALITY" with each defect listed in parentheses when percentage is greater than zero.
 - "3 PERCENT QUALITY (SCARS, WATERBERRY)"
 - O When a defect has only one level of severity scored (i.e., just Damage), only that percentage will be reported:
 - "8 PERCENT SUNKEN AT CAPSTEMS"
 - When a defect has multiple levels of severity scored (i.e., Damage and Serious Damage or Damage, Serious and Very Serious Damage) all percentages will be reported.
 - "8 PERCENT INCL 3 percent SER DAM SUNKEN AT CAPSTEMS"
 - o For decay or soft rot only the first level needs to be reported, but if no decay is scored "0" still needs to be reported. If decay exceeds tolerance the range and stage must be reported.
 - "3 PERCENT DECAY (0 TO 6 PERCENT MOSTLY MODERATE, SOME EARLY STAGES)"
 - "1 PERCENT SOFT ROT"
 - "<1/2 PERCENT DECAY"
 - "0 PERCENT DECAY"

Effective Date: February 2020 Page 41 of 74


 For checksum all levels of severity (i.e. Damage and Serious Damage or Damage, Serious Damage and Very Serious Damage) will be reported, even if zero percent is scored.

- "15 PERCENT INCL 8 PERCENT SER DAM CHECKSUM"
- "3 PERCENT INCL 0 PERCENT SER DAM CHECKSUM"
- "8 PERCENT INCL 3 PERCENT SER DAM INCL 1 PERCENT VER SER DAM CHECKSUM"
- O Must show ranges when any lot or container tolerance, including restricted tolerances, is exceeded, or if any average exceeds 5 percent. Report ranges in parenthesis immediately to the right of the defect name.
 - "8 PERCENT SUNKEN AT CAPSTEMS (5 TO 12 PERCENT)"



• In the GRADE field:

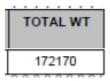
- Enter passing grades as U.S. NO X (as appropriate to the standard being applied such as TABLE, BGG, JUMBO, etc.).
- Enter failing grades as: FAILS U.S. NO X ACCT. QUALITY, or FAILS U.S. NO X and as appropriate to the standard applied, i.e. TABLE, BGG, JUMBO, etc., ACCT CON.
- o Enter the abbreviated compliance statement with Section 8e requirements as:
 - "MEETS 8E" or "FAILS 8E"



Effective Date: February 2020 Page 42 of 74

• In the TOTAL WEIGHT field enter the total weight in pounds as calculated by multiplying the marked package weight by the number of containers in the lot. This is a critical entry and essential for MOAD's reconciliation process.

- O Total weight reported must be precise. If 9,565 containers are marked 18lbs net wt., inspectors must multiply 9,565 by 18lbs to accurately report total weight.
 - 9,565 x 18=172170 TOTAL WT.
- o If containers are marked to only a kilogram net weight (e.g. Kiwifruit 8.2 KG) inspectors must multiply the number of containers by the marked KG weight and then by 2.2 to accurately report total weight. Round this result to the nearest whole number.
 - 9,565 x 8.2 x 2.2=172553 TOTAL WT.
- O If containers are not marked to a net weight "Appendix IV-Table of Carlot Equivalents" in the General Market Manual will be referenced for the corresponding package weight based on the container's pack type. Use this value to calculate Total Weight as described above.



• In the REMARKS field enter the relevant remarks from the notesheet. In addition to the abbreviated 8e compliance statement already entered in the Grade field, include the full Section 8e compliance statement in Remarks as "MEETS" or "FAILS U.S. IMPORT REQUIREMENTS UNDER SECTION 8E OF THE AGRICULTURAL MARKETING AGREEMENT ACT OF 1937 AS AMENDED." It is permissible to use the abbreviation "AMAA" for AGRICULTURAL MARKETING AGREEMENT ACT.

REMARKS: INSPECTED ON 9/29/2015. PLI STICKERS STAMPED "USDA FEDERAL INSPECTED FP-164 302."

EACH LOT: MEETS U.S. IMPORT REQUIREMENTS UNDER SECTION 8E OF THE AGRICULTURAL MARKETING AGREEMENT

ACT OF 1937 AS AMENDED.

• Multiple lots under the same CEN may be shown on the same FV-E301 provided they are listed as separate line entries (i.e. lots).

Effective Date: February 2020 Page 43 of 74

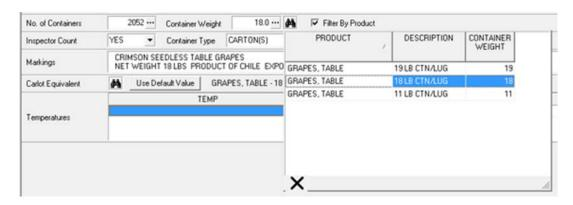
PRODUCT	NUMBER AND TYPE OF CONTAINER	DESCRIPTION OF PRODUCT / SERVICE (BRAND, VARIETY, SIZE, ORIGIN, etc.)	GRADE	TOTAL WT
LOT A: TABLE GRAPES ENTRY# 97E-0090264-4	9565 CARTONS	"NO BRAND" THOMPSON SEEDLESS, NET WT. 18 LBS, VARIOUS GROWERS, PRODUCE OF CHILE, 0% QUALIY; 4% SHATTERED; 1% SUNKEN AT CAPSTEMS; <1/2% DECAY; 5% CHECKSUM	U.S. NO 1 TABLE MEETS 8E	172170
LOT B: TABLE GRAPES ENTRY# 97E-0090264-4	5016 CARTONS	"TIERRA BLANCA" THOMPSON SEEDLESS, NET WT. 18 ELBS, GROWER 88035, PRODUCE OF CHILE, 0% QUALIY; 4% SHATTERED; 2% SUNKEN AT CAPSTEMS; <1/2% DECAY; 6% CHECKSUM	U.S. NO 1 TABLE	90288
ABOVE PRODUCTS MEE	T SPECIFICATIONS OF:	EACH LOT: MEETS U.S. IMPORT REQUIREMENTS UNDER AGRICULTURAL MARKETING ACT OF 1937 AS AMENDED		HE

FV-E300

• In the Purpose of Inspection field select: "Section 8e Import (SEE)"



- In the Markings field:
 - o If the net weight is marked on the container (18 lbs. in example below) with that exact weight listed in the FEIRS Container Weight drop-down, it can be selected. This will result in the Total Weight being reported correctly.

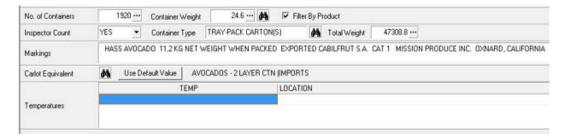


- o If the net weight is marked on the container (11.2 KG in example below) and that exact weight is <u>not</u> listed in the FEIRS Container Weight drop-down, it <u>cannot</u> be selected, and the following procedure must be followed:
 - Multiply the marked net weight (11.2 KG) by 2.2 and enter the result (24.6) manually into the Container Weight field. This will result in the Total Weight being reported correctly.

Effective Date: February 2020

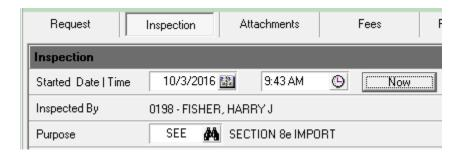
Page 44 of 74

• If containers are not marked to a net weight "Appendix IV-Table of Carlot Equivalents" in the General Market Manual will be referenced for the corresponding package weight based on the container's pack type. Use this value to calculate Total Weight as described above.



• Dump Lots

- O Any failed Section 8e product that the applicant intends to dump must be reported as a witnessed dump lot on a FV-E301.
- o All dump lots will be reported on a FV-E301.
- O Dump lots can be added to passing lots on a single FV-E301 as long as each lot is properly formatted according to the FV-E301 instructions in this document.
- o No dump lots will be reported on a FV-E300, either as a standalone lot or as a remarks statement added to a passing lot.
- o In the Purpose field of the FV-E301 select Section 8e Import (SEE)



- o In the REMARKS field of the FV-E301 a full statement of the witnessed dump and corresponding inspection information is to be listed. This includes cross-reference statements indicating previous inspection certificates that certified passing or failing portions of the Section 8e load.
- o In the body of the FV-E301 complete the PRODUCT, NUMBER AND TYPE OF CONTAINER, and DESCRIPTION OF PRODUCT/SERVICE, GRADE and TOTAL WT fields as listed under the <u>FV-E301</u> section of this document:

Effective Date: February 2020 Page 45 of 74

• The DESCRIPTION OF PRODUCT/SERVICE field will only contain defect names and percentages if samples were run at the time of the witnessed dump with samples being recorded on a paper notesheet.

• If samples were not run and the product was only witnessed being dumped, then this field will just contain the relevant brands and markings.

It is imperative that the word "DUMPED" be listed in the GRADE field regardless if samples were run or not at the time of the witnessed dump.

REMARKS: LOT PORTION OF LOAD PREVIOUSLY INSPECTED ON 4/12/2016 AND REPORTED ON FEDERAL CERTIFICATE T-012-0000-10192 DATED 4/15/16. 100 CARTONS OF CULLS AND OTHERWISE DEFECTIVE FRUIT DUMPED IN PRESENCE OF INSPECTOR.							
PRODUCT	NUMBER AND TYPE OF CONTAINER	DESCRIPTION OF PRODUCT / SERVICE (BRAND, VARIETY, SIZE, ORIGIN, etc.)	GRADE	TOTAL WT			
LOT A: GRAPEFRUIT	100 CARTONS	"OLIVIA" RUBY RED, SIZE 27, PRODUCE OF CHILE	DUMPED	4000			
TX) ENTRY # 97E- 123456							

Transmitting

Due to the urgency in sending timely FEIRS data to CEMS, all Section 8e FEIRS certificates must be transmitted within 48 hours of completion.

CEMS receives inspection data from Federal-State offices not integrated to FEIRS via a specialized Section 8e spreadsheet and web application. Federal-State offices should contact their FPM for further information.

Fees

Fees for all Section 8e fresh commodity inspections performed will be based on the current Schedule of Fees and Charges at Destination Markets as referenced in 7 CFR Part 51-Fresh Fruits, Vegetables and Other Products (Inspection, Certification, and Standards) Subpart A-Regulations.

Notification

Notification of Section 8e compliance to the MOAD, or to HQ Inspection Operations is not required as notification of import data is made via MOAD's CEMS from Section 8e FEIRS certificates or Federal-State specialized Section 8e spreadsheets.

Disposition of Failed Section 8e Fresh Product

Lots that have failed Section 8e requirements will be Positive Lot Identified to preserve lot identity. Refer to the Positive Lot Identification (PLI) Manual for stamping procedures. Proper application of PLI is especially critical when failed lots are moved to another location for reconditioning. The PLI applied will be recorded under Remarks on the issuing certificate(s).

Effective Date: February 2020 Page 46 of 74

In some cases, you must provide surveillance for failed Section 8e commodities. If this is requested, individual offices must contact MOAD.

For failing product to comply with the Section 8e import requirement, the MOAD requires one of the following actions:

- Recondition the shipment that currently fails and have it re-inspected, with the destruction of any culls witnessed by a USDA inspector.
- Export the shipment to another country
- Send the shipment for exempt use, for example, donate the shipment to a food bank or other charitable organization.
- Destroy, dump, dispose of the shipment, witnessed by a USDA inspector

When product is reconditioned and reinspected the certificate must cross reference back to the previously issued failing certificate.

MOAD's "Notice" letter to the importer has been updated with removal of the fax number and the new ComplianceInfo@ams.usda.gov e-mail address. Distribute this letter to applicants with failing Section 8E commodities. This letter notifies the applicant of the proper disposition options listed above and appropriate notifications for submittal to MOAD for compliance with Section 8E regulations. (See <u>Appendix IV</u>).

Avocado Variety Enforcement Program (AVEP) Procedures

Several groups within USDA, including the MOAD, the Perishable Agricultural Commodities Act (PACA) Division, the SCI Division, and the USDA National Science Laboratory in Gastonia, North Carolina, worked together to develop a program to better assure that imported green-skinned avocados meet import requirements through use of Deoxyribonucleic Acid (DNA) testing. The following measures are in effect throughout the import season.

Utilize the Stamp and Fax procedure with CBP Forms 3461 or 7501, which provides proof to CBP that the importer has arranged for inspection of the avocados for Section 8e requirements. You may also use the Initial Request for Inspection form (SC-357), via MOAD's CEMS program.

The inspection of avocados for Section 8e import requirements is based on the U.S. Standards for Grades of Florida Avocados with a minimum grade requirement of U.S. No. 2 (base the inspection on that grade unless the applicant requests a higher grade).

A. §51.3057 Similar Varietal Characteristics

Effective Date: February 2020 Page 47 of 74

The U.S. Standards for Grades of Florida Avocados requires that the fruit have similar varietal characteristics, which means, "the avocados within any container are similar in shape, texture, and color of skin and flesh." For Section 8e inspections the variety of the green-skinned avocados must be declared in writing, either on a bill of lading, manifest, or application for inspection (SC-237). Once the importer has declared the variety of the lot, the varietal designation cannot be changed. Through your experience, training, and use of the "Florida Avocado Varieties" handbook, found in FEIRS references and on the AMS website at

https://www.ams.usda.gov/sites/default/files/media/FloridaAvocadoVarieties.pdf, any fruit within a container that is not similar in shape, texture, and/or color of skin and flesh to the prominent fruit in that container will be scored as "dissimilar varietal characteristics."

B. §51.3058 Mature

The U.S. Standards for Grades of Florida Avocados requires that the fruit be mature, which means, "the avocado has reached a stage of growth which will insure a proper completion of the ripening process." For Section 8e inspections of green-skinned avocados, maturity is also judged by weight, diameter, and color of skin. Fruit that does not meet the standard definition of mature will be scored as "immature" (a quality defect) scored against the 10 percent total defect tolerance in all grades. Fruit meeting the standard definition of mature but <u>not</u> meeting these Section 8e requirements for weight, diameter, or skin color would not be scored as "immature" but as "fruit under the import maturity regulation." Per MOAD regulation §944.31 Avocado Import Maturity Regulation, there is a separate 10 percent tolerance for "fruit under the import maturity regulation" diameter and weight in ounces. Application of tolerances is double provided that no fruit is more than 2 ounces less than the minimum weight requirement, regardless of number of fruit per container.

There are two sets of tolerances for maturity for these types of Section 8e inspections, one will include "immature" and one will include "fruit under the import maturity regulation." "Immature" will be scored under the general Quality heading and "fruit under the import maturity regulation" will be scored under a separate defect heading on the notesheet. Please note that it may be possible to exceed the 10 percent tolerance established by MOAD for "fruit under the import maturity regulation," which would fail the Section 8e import requirement, and still meet the grade being applied if all remaining defects are within tolerances.

Section 8e Compliance

Each year the Florida Avocado Administrative Committee establishes a shipping schedule with dates, minimum weights and diameters by variety, which is the basis of determining the import maturity requirements. This schedule can be found in FEIRS references and on the AMS website at: https://origin-

edit.ams.usda.gov/sites/default/files/media/FloridaAvocadoShippingSchedule.pdf.

Effective Date: February 2020 Page 48 of 74

If a lot meets quality and all maturity requirements, and the Elected Entry Date on the CBP Form-3461, the Entry Date on the CBP Form-7501, or the Arrival (Entry) Date on the SC-357 is on or after a date consistent with the shipping schedule, for that variety, the lot passes Section 8e and is allowed entry into commercial channels.

If the lot meets quality and all maturity requirements, but is presented for inspection on a date inconsistent with maturity dates on the shipping schedule for the declared variety, the lot fails the maturity requirements, fails Section 8e, and is denied entry into commercial channels. Any reinspection for maturity requirements must be performed on the same requirements as the original inspection. The importer cannot wait for the next date on the shipping schedule to see if the load would then meet maturity requirements. The handler or importer has the option to export or dump the lot.

If the lot fails to meet quality or any maturity requirements for the declared variety, the lot fails Section 8e and is denied entry into commercial channels. The handler or importer has the option to recondition the lot and present it for another inspection, export, or dump the lot.

Suspect Variety Subject to DNA Testing

If a lot or portion thereof, meets quality and all maturity <u>date</u> requirements for a declared variety <u>but</u> exhibits characteristics, such as color and texture of skin, stem attachment and/or shape, that substantially differ from that variety as shown in the "Florida Avocado Varieties" handbook, the lot would be certified as meeting Section 8e requirements and allowed entry into commercial channels, with one stipulation. The inspection certificate will be noted as follows: "Suspect and will be subject to DNA testing as to variety." Inform the importer of the process and that the DNA test results should be available in 3-4 business days. Whether or not the handler or importer declares that they will enter the lot(s) into commercial channels, the following procedures are to be followed:

- For each suspect lot, or portions of lots, select one fruit from three separate containers.
- Take a silver-dollar size slice of the skin from each fruit, making sure that the slice goes through to the flesh. Scrape off any flesh that may have adhered to the slice of skin. Place the three slices in a ziplock plastic bag and using a marker clearly mark the bag with the declared variety of the fruit and the certificate number of the Notice of Sampling (FV-187-1, FV-E187, or SC-187), that will accompany the slices to be analyzed.
- When completing the Notice of Sampling (FV-187-1, FV-E187, or SC-187), in addition to recording the Importer/Receiver's phone number in the "Results of Analysis To Be" field, also include their email address, physical address, and contact phone number in the Remarks field (see examples included).
- Clip the Notice of Sampling to the bag; it is permissible to send samples of suspect fruit from more than one lot/load in the same United Parcel Service (UPS) envelope if the lab will have no problem determining which samples go with which Notice of Sampling. The certificate number of Notice of Sampling will also be included on the 8e inspection

Effective Date: February 2020 Page 49 of 74

certificate and vice versa (examples included). If more than one portion of a load is considered to be suspect it will be necessary to secure and submit three slices from different containers of <u>each</u> suspect lot and place them in separate bags.

• The samples are to be submitted by UPS overnight to:

Dr. Deepak Srivastava USDA National Science Laboratory 801 Summit Crossing Place, Suite B Gastonia, North Carolina 28054 PH: (704) 867-3873 or (704) 833-1511

- If possible, the sample(s) should be sent by UPS the same day it is drawn.
- Slices from the suspect lot(s) will be compared to DNA baselines developed at the lab.
 Pre-addressed UPS labels with a MOAD account number will be supplied to each office that normally receives these avocados.
- Take digital images of the fruit in several containers of the suspect lot(s) or portion of the lot, as well as the non-suspect portion, if applicable, which clearly show the difference between the fruit in different containers. Send the photos along with the FV/SC-300 certificate and Notice of Sampling (FV-187, FV-187-1, FV-E187, or SC-187) to christian.nissen@usda.gov, abigail.campos@usda.gov, and dolores.lowenstine@usda.gov (MOAD), and to cathy.hance@usda.gov (PACA), with a cc to Inspection Operations via SCIinspectionoperations@usda.gov. Be sure and explain which images belong to the suspect lot(s) or portion and which ones belong to the non-suspect lot or portion, if applicable.
- Ms. Campos or Mr. Nissen, and Ms. Hance will contact a principal official with the importing company and explain possible ramifications if the marked/stated variety proves to be incorrect.

Billing for Lots Subject to DNA Testing

The fee charged to MOAD for securing and submitting these samples and transmitting the digital images will be based on an hourly basis, with a 1/2 hour minimum, and reported on the Notice of Sampling (FV-187-1, FV-E187, or SC-187). Do not include travel charges as those will be charged to the handler/importer on the original Section 8e certificate.

A. Federal Offices

MOAD may or may not be an active FEIRS applicant in your local market. If it is listed in your local market it can be selected. If not, you will need to create a new applicant, USDA AMS SCP MOAD, as a COD applicant, and leave the form checked "COD-Yes," but don't collect the fee for the sampling. You will then enter a "0" for the Check Number and Check Amount (see attached FV-E187 example). Each office will need to

Effective Date: February 2020 Page 50 of 74

complete and submit a New Vendor Form for the first inspection only done for USDA AMS SCP MOAD (if there is not an active account). The transfer of funds from MOAD to SCI will be handled internally in headquarters. Billing to MOAD with credit to the appropriate Federal inspection office will be overseen by the Associate Director, Inspection Operations.

B. Federal-State Offices

Federal-State inspection offices will follow the procedures for reimbursement as stated within the SCI Reimbursement for Inspection or Audit Services document. The Reimbursement for Inspection or Audit Services document may be found on the on the AMS web site at:

https://www.ams.usda.gov/sites/default/files/media/ReimbursementforServices.pdf.

Copies of SC-214s, SF-270s, and the Notices of Sampling (FV-187-1, FV-E187, or SC-187), as well as the inspection certificates, will be mailed or emailed on a monthly basis to:

Dr. Patty Bennett, Director USDA, AMS, SCP, MOAD 1400 Independence Avenue, SW Room 1406-S, Stop 0237 Washington, DC 20250-0237 Patty.Bennett@usda.gov

Random Sampling Period

The following random sampling procedures are in addition to the existing Avocado Variety Enforcement Program procedures as outlined above and will be in effect in limited offices for a nine-week period. HQ Inspection Operations will inform selected offices of the dates of their participation.

- During the nine-week period each selected office will pull a DNA sample of their choosing at random from one lot per week. These random samples can be selected anytime Monday through Friday, and if possible, the samples should be sent by UPS the same day they are drawn.
- The lot that will be randomly selected for DNA testing should be selected prior to beginning the inspection; if the selected lot turns out to be a "suspect" lot as to variety, an additional lot should be selected at random during that week.
- Follow the same procedures used for suspect lots as outlined above. Include detailed contact information for the importer so the MOAD and PACA can contact them.
- Inform the importer of the process and that the DNA test results should be available in 3-4 business days.


Effective Date: February 2020 Page 51 of 74

• UPS envelopes and labels with a MOAD account number will be supplied to each office involved in this random sampling period.

- Try to avoid sampling from the same applicant two weeks in a row, unless they are the only one applying for inspection, or if instructed by MOAD.
- Periodically, MOAD may contact a participating office with instructions to pull an additional sample for DNA testing.

Examples of completed forms under the AVEP:

A. SC/FV-300



Effective Date: February 2020 Page 52 of 74

B. FV-187-1

	U.S. DEPARTMENT OF AGRICULTURE AGRICULTURAL MARKETING SERVICE FRUIT AND VEGETABLE DIVISION NOTICE OF SAMPLING (FOR GRADE OR CHEMICAL ANAL)	9/30/XX
pursuant to the Agricultural Marketing Act of 1	946, as amended, (7 U.S.C. 1621 etseq.). I, the unde	governing the inspection of fruits, vegetables, and nut religned, a duly sulfrorized inspector of the United State by me to be representative of the lot were as describe SAMFURG Fi See
Anywhere, USA	Warehouse #150	Grade Remarks Chambra
CAR NO.:	X 19908 No. : MCUW 656705	NAME OF SERVE
APPLICANT I Name, Accinete, 7 p Corte In USDA AMS SCP MOAD 1400	DECEMEN (home, Accress)	SHI 1999 Name, Address
Independence Ave, SW Rm	Tropical Sunshine Inc	Tropical Growers
1406-5	Anywhere, USA	Santo Domingo, DR
Washington, DC 20250 PRODUCT - PEANUTS	DESISHATED AS TYPE:	
GLEANED IN THE SHELL FEARUTS	DESIGNATED AS TYPE:	OCHERACT NO.
SHELLED PEANUTS	SPANIST - VALENDA	
	OLCR TAGS CROP YEAR STATE.	MILL NO. LOT NO.
☐ SACAS ☐ MINE		
QUALITY DESIGNATED BY SHIPPER (verto) or marked	DE GRADE INSPECTION	GERTIFICATE NO. DESIGNATED QUALITY:
		☐ MCCTS ☐ FAILS
HECK HIGHEST QUALITY DETERMINED:	PACITIVE SPIEST	DOWESTIC CRUSHING
SPANISH NO 1 OR BETTER SPANISH NO 1 OR BETTER	☐ US SPUTS ☐ THE REPORTE QUALITY	EXPORT CRUSTING (Flagmented)
URONK NO 1 OR SETTER	LAUTER SHAFE STREET COUNTY.	OTHER (Specify)
THIS SAMPLE IS DESIGNATED AS		SEAL DATES
BESTITS TROM PROVINCUS SAMPLES: 1AB		25 (pah.) Pripohyak es are stated by the applicant or help
RODUCT (Other than permute):	WEIGHT OF LOT:	NUMBER OF RACKE CARTONS
The second of th	LLED PISTACHIO NUTS	
		1 000
IN-SHELL INSTACTION NUTS	main Avocados	1,000
THERE I PRINCIPO NUTS "TT Brand", 24 Count (n	nanifested as CHOQUETTE variety)	
PRESENTATION NOTE TO SENTE THE PROPERTY MARKS: "TT Brand", 24 Count (note the property of the	nanifested as CHOQUETTE variety)	TC SE
PRESENTE PERFORMANCE "TT Brand", 24 Count (n	PRINCE SHPPED VICE PROBLETS OF ANALYSIS AND VICE PROBLETS OF ANALY	TC SE et collect .863-324-3375
PR-SHELL PISTACHIO NUTS #TTT Brand", 24 Count (number of analyss APPROX W. OF SAME KEY, W. SHELL KEY, OMY	nanifested as CHOQUETTE variety) RESULTS OF MALYSIS XI SUCRED OF CHES	TC 5€ et collect . 863-324-3375
TRACTIC MARKS: "TT Brand", 24 Count (n	PRINCE SHPPED VICE PROBLETS OF ANALYSIS AND VICE PROBLETS OF ANALY	TC SE: et coulect 863-324-3375
PR-SHELL PISTACHIO NUTS #TTT Brand", 24 Count (number of analyss APPROX W. OF SAME KEY, W. SHELL KEY, OMY	AVOCADOS nanifested as CHOQUETTE variety) PER SAMPLE SHPPED VIA: UPS RESULTS OF ANALYSIS AND SHEARD OR WIRE VALID BO	TC 5€ et collect . 863-324-3375
PREMELL PISTACHIO NUTS IPPER'S MARKS: "TT Brand", 24 Count (n THE CANALYSS APPROX. W. OF SAME MARKS DNA test as to variety. See inspections	AVOCADOS nanifested as CHOQUETTE variety) PER SAMPLE SHPPED VIA: UPS RESULTS OF ANALYSIS AND SHEARD OR WIRE VALID BO	TC SE. EP COLLECT 863-324-3375 EAPP, KSAYT Shore no.
PREMELL PISTACHIO NUTS IPPER'S MARKS: "TT Brand", 24 Count (n THE CANALYSS APPROX. W. OF SAME MARKS DNA test as to variety. See inspections	AVOCADOS nanifested as CHOQUETTE variety) PRESELTS OF ANALYSIS UPS RESELTS OF ANALYSIS ANALYSIS VALUE TO BE Exction certificate	TC SE. EP COLLECT 863-324-3375 EAPP, KSAYT Shore no.
PREME L PISTACHIO BUTS #TTT Brand", 24 Count (n WEENE ANKLYSS KEN APPROX W. OF SAME KEN APPROX W. OF SAME ME TO OMY MARKS DNA test as to variety. See inspecting the country of the countr	Avocados nanifested as CHOQUETTE variety) HT BAMPIC SHPPED VIV.: RESULTS OF ANALYSIS IX PRIMED OR WER VALUE TO SHEET T	TC 66 BE COLLECT 863-324-3375 Share no. Share no.
PREME L METACHIO NUTS "TT Brand", 24 Count (n "TT Brand", 24 Count (n NEE CE ANALYSS KEN NO SHELL KEN NO SHELL MAPROK W. OF SKMI MARKS DNA test as to variety. See inspections of the second o	Avocados nanifested as CHOQUETTE variety) INTERPRETARIO STIPPED VIA: UPS RESULTS OF MALYSIS IXTERPRETARIO OS WER VALUE TO VALUE TO SAMULT, SENT TO (News of Saksaday).	TC SE. EP COLLECT 863-324-3375 EAPP, KSAYT Shore no.
PREME L PISTACHIO NUTS "TTT Brand", 24 Count (n THE CR ANALYSS KEN NO SHELL APPROX. W. OF SAME MARKS DNA test as to variety. See inspections to: Tropical Sunshine Inc: DATA BLOCK-FOR USDA USE DALY FRANCE CRETIFICATE NAMER	Avocados nanifested as CHOQUETTE variety) HT BAMPIC SHPPED VIV.: RESULTS OF ANALYSIS IX PRIMED OR WER VALUE TO SHEET T	TC 66 803-324-3375 Stone no. Stone no.
PREME L PISTACHIO NUTS "TTT Brand", 24 Count (n THE CE ANALYSS APPROX. W. OF SAME WE TO OMY MARKS DNA test as to variety. See inspecting the count of the c	Avocados nanifested as CHOQUETTE variety) INTERPRETARIO STIPPED VIA: UPS RESULTS OF MALYSIS IXTERPRETARIO OS WER VALUE TO VALUE TO SAMULT, SENT TO (News of Saksaday).	TC SE EP COLLECT 863-324-3375 It APPLICATE POPSUN@AOL.com; 863-324-3375 CATE SENT. 9/30/XX
PREMISE DESTACHO NUTS "TT Brand", 24 Count (n "TT Brand", 24 Count (n NEE CE ANKLYSS APPROX. W. OF SAME KEY. AND SHELL PREMISE TO ONLY MARKS DNA test as to variety. See inspecting the same of the same o	AVOCADOS nanifested as CHOQUETTE variety) PARTICISAMPLE SHPPED VIV: UPS PARTICISAMPLE SHPPED VIV: UPS PARTICISAMPLE SHPPED VIV: 2 AND STATE OF MALYSIS VI SHELLTS OF MALYSIS VI SHELTS OF MAL	TC SE ED COLLECT 863-324-3375 Share no. Popsun@AOL.com; 863-324-3375 CATE SENT. 9/30/XX Suite B LATE Making problems that desert above):
THE PROPERTY MARKS: "TT Brand", 24 Count (n "TT Brand", 24 Count (n NEEDE ANKLYSS APPROX. W. OF SAME NEED ANKLYSS APPROX. W. OF SAME NEEDE ANKLYSS APPROX. W. OF SAME NEED ANKLYSS APPROX. W. OF SAME	AVOCADOS nanifested as CHOQUETTE variety) HT BAMPLE STIPPED VIV.: UPS UPS RESULTS OF ANALYSIS OF A	TC SE. ### COLLECT 863-324-3375 phone no. ### Opsun@AOL.com; 863-324-3375 ### CATE SEAT. ### 9/30/XX Suite B ### ADL SEAT Phone no. #### CATE SEAT. #### PAGE MAN AP DEFEND From the date of the cate of the cat
PRESENTE MARKS: "TT Brand", 24 Count (n "TT Brand", 24 Count (n NEE TO ANALYSIS APPROX. W. OF SAME KEY, NO SHELL RE TO ONLY MARKS DNA test as to variety. See inspe Results to: Tropical Sunshine Inc: DATA BLOCK-FOR USDA USE OVLY FWIST CERTIFICATE NUMBER DRIBECTS: PROMISE ANALYSIS TRAVEL HOURS 1 TRAVEL MARKS MARKS	AVOCADOS nanifested as CHOQUETTE variety) BE DAMPLE SUPPED VIA: RESULTS OF ANALYSIS LANGUAGE OF ANALYSIS L	2001.001 263-324-3375 2600 no. 263-324-3375 2600 no. 263-324-3375 2645
THE PROPERTY MARKS: "TT Brand", 24 Count (n	AVOCADOS nanifested as CHOQUETTE variety) HT BAMPLE STIPPED VIV.: UPS UPS RESULTS OF ANALYSIS OF A	TC SE. ### COLLECT 863-324-3375 phone no. ### Opsun@AOL.com; 863-324-3375 ### CATE SEAT. ### 9/30/XX Suite B ### ADL SEAT Phone no. #### CATE SEAT. #### PAGE MAN AP DEFEND From the date of the cate of the cat

Page 53 of 74 Effective Date: February 2020

C. SC-187



AGRICULTURAL MARKETING SERVICE NOTICE OF SAMPLING

N-EXAMPLE

03/08/XXXX (FOR GRADE OR CHEMICAL ANALYSIS) DATE SAM DATE SAMPLING BEGAN

This is to certify that, in compliance with the regulations of the Secretary of Agriculture governing the inspection of truits, vegetables, and nuts pursuant to the Agricultural Marketing Act of 1946, as amended, (7 U.S.C. 1621 elseq.). I, the undersigned, a duly authorized inspector of the United States Department of Agriculture, do hereby certify that, on the date indicated, samples drawn believed by me to be representative of the left ways as described below. mples drawn believed by me to be rep ve of the lot were as described below SAMPLE DRAWN AT (CITY, STATE): Anywhere, USA MILL OR WAREHOUSE NAME: Warehouse # 150 SAMPLING FOR: SEE REMARKS GRADE ☐ CHEMICAL ANALYSIS CAR NO: CYTRUCK NO.: MCUW 656705 ☐ NAME OF SHIP: APPLICANT (NAME, ADDRESS, ZIP CODE): USDA AMS SCP MOAD 1400 INDEPENDENCE, AVE SQ RM RECEIVER (NAME, ADDRESS): TROPICAL SUNSHINE INC ANYWHERE, USA SHIPPER (NAME, ADDRESS): TROPICAL GROWERS SANTO DOMINGO, DR 1405-8 WASHINGTON, DC 20250 DESIGNATED AS TYPE: PRODUCT - PEANUTS: CONTRACT NO: CLEANED IN THE SHELL RUNNER T VIRGINIA □ SHELLED ☐ SPANISH □ VALENCIA WT MANIFESTED AS: NUMBER OF CONTAINERS: CROP YEAR: MILL NO.: LOT NO.: COLOR TAGS: QUALITY DESIGNATED BY SHIPPER (VERBAL OR MARKED): GRADE INSPECTION CERTIFICATE NO.: DESIGNATED QUALITY: ☐ MEETS ☐ FAIL8 HIGHEST QUALITY DETERMINED: 7 CFR 996.31 MINIMUM EDIBLE QUALITY □ RUNNER NO. 1 OR BETTER ☐ FAILS 7 CFR 996.31 MINIMUM EDIBLE QUALITY SPANISH NO. 1 OR BETTER U.S. SPLITS ☐ VIRGINIA NO. 1 OR BETTER OTHER: THIS SAMPLE IS DESIGNATED AS: □ 2-AB □ 3-AB RESULTS FROM PREVIOUS SAMPLES (ALL PPB VALUES ARE STATED BY THE APPLICANT OR LAB): 1-AR-1-00 PRODUCT - OTHER THAN PEANUTS: WEIGHT OF LOT: NUMBER OF CONTAINERS: CARTO ☐ IN-SHELL BRAZIL NUTS ☐ IN-SHELL PISTACHIO NUTS SHELLED PISTACHIO NUTS ☐ TOMATOES 1.000 ☐ TEST 1 D'OTHER: AVOCADOS □ TEST 2 SHIPPER MARKS: "IT BRAND", 24 COUNT (MANIFESTED AS CHOQUETTE VARIETY) RESULTS OF ANALYSIS TO BE: TYPE OF ANALYSIS: APPROX. AMOUNT OF SAMPLE SHIPPED VIA: ☐ MAILED TO APPLICANT SENT TO MOAD (FOR IMPORTS) ☐ KERNEL ONLY ☐ E-MAILED: UPS E) DNA D'PHONED: 863-324-3375 DNA TEST AS TO VARIETY. SEE INSPECTION CERTIFICATE Results to:Tropical Sunshine Inc: 7436 Bolden Ave. Sunny, FL 22406; tropsun@AOL.com: 863-324-3375 DATA BLOCK - FOR USDA USE ONLY SAMPLE SENT TO (NAME AND ADDRESS OF LABORATORY): CORRECTS SC-187 CERTIFICATE NUMBER USDA NATIONAL SCIENCE LABORATORY 801 SUMMIT CROSSING PLACE, SUITE B GASTONIA, NC 28054 9/30/XX DATE ISSUED (IF DIFFERENT THAN DATE APPLICANT NUMBER 21-INSPECTOR'S SIGNATURE: ON-SITE TRAVEL JOHN J. INSPECTOR HOURS: MILES: FEE: \$ HOURLY RATE O.T.(HR\$): O.T. (HRS): POSTAGE: OTHER EXPENSES: TRANS, CHARGES: MARKET OFFICE: \$ HOURLY RATE INSPECTED BY: TOTAL:

8C-187 (D8-16) Destroy previous editions.

ANYHWERE, USA

USDA is an equal opportunity provider, employer, and le

Effective Date: February 2020 Page 54 of 74

D. FV-E187

U.S. DEPARTMENT OF AGRICULTURE AGRICULTURAL MARKETING SERVICE http://FPBInspections.ams.usda.gov		NOTICE OF SAMPLING	6 N-056-4 E1of1	0XXX-00857
DRAWN AT: ANYWHERE, USA MILL/WAREHOUSE: WAREHOUSE #150	APPLICANT: USDA WASHINGTON, DC			FOR GRADE OR L ANALYSIS)
SAMPLING FOR: TRANSPORT: TRUCK NO. MCUW 656705	RECEIVER: TROPIC ANYWHERE, USA	CAL SUNSHINE INC.		30/20XX 9:15 AM 30/20XX 10:12 AM
SENT TO: USDA NATIONAL SCIENCE 801 SUMMIT CROSSING PLACE, GASTONIA, NC	SHIPPER: TROPICA SANTO DOMINGO,			7ZR8HBSDL
DATE SENT: 9/30/20XX REMARKS: CHECK NO: 0 CHECK AMT: \$0.00 DI RESULTS TO: Tropical Sunshine Inc: 74		ETY, SEE INSPECTION CERTIFIC	ATE NO.	\$ Hourly Rate

PRODUCT - PEANUTS					
CATEGORY:	DESIGNATED AS TYPE:				
CONTRACT NO.:	WT MANIFESTED AS:				
NUMBER OF:	COLOR TAGS:				
CROP YEAR:	STATE:				
MILL NO.:	LOT NO.:				
QUALITY DESIGNATED BY SHIPPER:	GRADE CERTIFICATE:				
HIGHEST QUALITY DETERMINED:					
THIS SAMPLE DESIGNATED AS:	RESULTS FROM PREVIOUS SAMPLES:				

PRODUCT (Other Than Peanuts)					
CATEGORY: AVOCADOS					
WEIGHT OF LOT: 1,000 CARTONS	NUMBER OF SACKS:				
SHIPPER'S MARKS: "TT BRAND", 24 COUNT (MANIFESTED AS CHOQU	JETTE VARIETY)				
TYPE OF ANALYSIS:	APPROX WT. OF SAMPLE:				
SAMPLE SHIPPED VIA: UPS	RESULTS TO BE: PHONED: (863) 324-3375				

THIS IS TO CERTIFY That, in compliance with the regulations of the Secretary of Agriculture governing the inspection of finitis, vegetables, and nuts pursuant to the Agriculture Marketing Act of 1946, as amended, (7 U.S.C. 1621 et sep.). It the understigned, a divide without shirt is stated to the latter of Agriculture, do hereby certify that, on the date indicated, samples drawn believed by me to be representative of the lot were as described above:

Warning: Arry person who knowingly shall faisely make, issue, after, forge, or counterfelt this certificate or participate in any such actions, is subject to a fine.

Signature: (DXXX - INSPECTOR, JOHN J Date:

FORM FV-E187 (1.0.13.1)

Jahn J. Inspectar

9/30/XX

Effective Date: February 2020 Page 55 of 74

REFERENCE LINKS

Version Date (Printed for distribution)

	AIM system of instructional manuals is available electronically in	
	Adobe Acrobat Portable Document Format (PDF) at the following	
	intranet address: https://usdagcc.sharepoint.com/sites/ams/AMS-	
	SCI/AIM/SitePages/Home.aspx	
	CBP-3461 Entry/Immediate Delivery:	
_	https://www.cbp.gov/sites/default/files/assets/documents/2016-Jun/CBP	
	Form 3461 - ACE Fillable.pdf	
	CBP-3461 Alt:	
	https://www.cbp.gov/sites/default/files/assets/documents/2018-Feb/CBP	
	Form 3461 Alt Sample.pdf	
	CBP 7501- Entry Summary:	
	https://www.cbp.gov/sites/default/files/assets/documents/2018-Feb/CBP	
	<u>Form 7501.pdf</u>	
	Certification Manual:	
	https://www.ams.usda.gov/publications/content/aim-certification-manual	
	Charitable Organizations Registered with USDA'S AMS to receive	
	SC-6 exempt food donations:	
	https://www.ams.usda.gov/sites/default/files/media/8e Charitable Organiz ations percent5B1 percent5D.pdf	
	ations percents by percents be percents be percents be percents by the percents be percents by the percents be percents by the percent by the	
	Compliance Policy Guide, Section 550.300 page at the following internet address:	
	http://www.fda.gov/ICECI/ComplianceManuals/CompliancePolicyGuidan	
	ceManual/ucm074529.htm	
	Date Inspection Instructions:	
_	https://www.ams.usda.gov/grades-standards/dates-grades-and-standards	
\Box		
Ш	FDA Technical Bulletin Number 5, Microanalytical Procedures Manual, pages V-53 through V-58:	
	https://www.fda.gov/Food/FoodScienceResearch/LaboratoryMethods/ucm	
	2006953.htm	
	FDA Defect Action Level Handbook:	
_	https://www.fda.gov/Food/GuidanceRegulation/GuidanceDocumentsRegu	
	latoryInformation/ucm056174 htm	

☐ SC 364-167, Tally Sheet for Processed Raisins:

https://www.ams.usda.gov/resources/sc356

percent20364-167.pdf

☐ SC-356 Application for Inspection:

https://usdagcc.sharepoint.com/sites/ams/AMSFormsCatalog/SC

Effective Date: February 2020	Page 57 of 74
SC 494 can be found on the AMS Forms Catalog at the following internet address: https://usdagcc.sharepoint.com/sites/ams/AMSFormsCatalog/Forms/AllItems.aspx .	
U.S. Customs and Border Protection Directive No. 3250-007B: https://www.cbp.gov/trade/rulings/directives-handbooks	
7 CFR 999: http://www.gpo.gov/fdsys/browse/collectionCfr.action?collectionCode=C FR	
7 CFR 944: http://www.gpo.gov/fdsys/browse/collectionCfr.action?collectionCode=C FR	
7 CFR 932 § 932.149: https://www.govinfo.gov/content/pkg/CFR-2018-title7-vol8/xml/CFR-2018-title7-vol8-part932.xml	
19 CFR 141.113: http://www.gpo.gov/fdsys/browse/collectionCfr.action?collectionCode=C FR	
Checked Materials have been printed from the links in this manual and i reference.	ncluded for

Effective Date: February 2020 Page 58 of 74

APPENDIX I - CBP FORM 3461

Electronic version of CBP Form 3461

	DEPARTMENT OF H	OMELAND SEC	CURITY		_	
	U.S. Customs and	d Border Prot	ection			
ENTRY/IMMEDIATE DELIVERY 19 CFR 142.3, 142.16, 142.22, 142.24, 149.3						
HEADER INFORMATION						
1. PORT OF ENTRY:	BOND TYPE: Single Transaction B Continuous Bond No Bond Required			4. IMPOR	TER NAME AND ADDRESS:	
5. ENTRY NUMBER:	6. BOND VALUE:	7. ENTRY V	ALUE:	8. CES:		
9. ENTRY TYPE:	10. ORIGINATING WHSE	ENTRY NUMBER ((For Entry Typ	e 22 Only):	11. SURETY CODE:	
12. PORT OF UNLADING:	13. MODE OF TRANSPO Air Ocean Hand Carry Pi	Rail Truck	k	ATION OF GO	OODS (FIRMS):	
15. G.O. NUMBER:	16. CONVEYANCE NAME	E/FTZ ZONE ID:				
HEADER REFERENCE INFORMATION						
17. REFERENCE ID CODE:	18. REFERENCE ID					
HEADER PARTIES (MUST APPLY TO EN		SKIP TO LINE IN TY TYPE NAME/AD			DER ID #, IF APPLICABLE	
Manufacturer Buying Party Consignee Selling Party	Est. Harmonis			☐ IRS ☐	SSN CBP Assigned	
Manufacturer Buying Party Consignee Selling Party		RS SSN CBP As			SSN CBP Assigned	
Manufacturer Buying Party Consignee Selling Party		RS SSN			SSN CBP Assigned	
Manufacturer Buying Party Consignee Selling Party				☐ IRS ☐	SSN CBP Assigned	
22. CERTIFICATION			23. C	BP USE ON	NLY	
I hereby make application for entry/immediate di above information is accurate, the bond is suffici and that all requirements of 19 CFR Part 142 ha SIGNATURE OF APPLICANT:	eient, valid, and current,	OTHER AGE	NCY ACTION	REQUIRED,	NAMELY:	
PHONE NUMBER:	DATE:	CBP EXAMIN	IATION REQU	JIRED.		
BROKER OR OTHER GOVT. AGI	ENCY USE	ENTRY REJECTED, BECAUSE:				
	DELIVERY AUTHORIZED:	SIGNATURE	E:			
Paperwork Reduction Act Statement: An agenc information unless it displays a current valid C estimated average time to complete this applic Customs and Border Protection, Office of Regul	OMB control number and a cation is 15 minutes. If you	an expiration date. T u have any commer	The control nunts regarding	ımber for this	s collection is 1651-0024. The	
					CBP Form 3461	

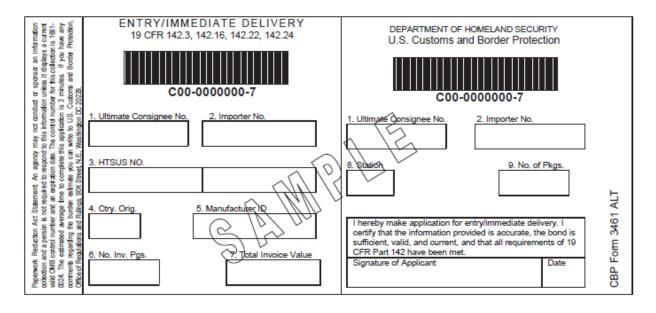
Effective Date: February 2020 Page 59 of 74

24. LINE INFORMATION							
LINE 1 HTS CODE:		RCIAL / DESCRIPTION:		LINE ITEM Q	UANTITY		
1	HTS	Commercial/Invoice	\vdash	FTZ FILING [NATE:	1	
2	Description:		_	F12 FILING L	JATE:	2	
COUNTRY OF ORIGIN:		ZONE STATUS: P		N		·	
LINE PARTY TYPE:	LINE NA	AME/ADDRESS:			LINE ID	NUMBER, IF APPLICABLE:	
Manufacturer Buying Party Consignee Selling Party					☐ IR	S SSN CBP Ass	igned
LINE 2 HTS CODE:		RCIAL / DESCRIPTION:		LINE ITEM Q	UANTITY	': VALUE:	
1		Commercial/Invoice	F	ETT EILING		1	
2	Description:		_	FTZ FILING [JATE:	2	
COUNTRY OF ORIGIN:		ZONE STATUS: P		N			
LINE PARTY TYPE:	LINE NA	AME/ADDRESS:			LINE ID	NUMBER, IF APPLICABLE:	
Manufacturer Buying Party Consignee Selling Party					□ IR	S SSN CBP Ass	igned
LINE 3 HTS CODE:	HTS / COMME	RCIAL / DESCRIPTION:	4	LINE ITEM Q	UANTITY	': VALUE:	
1.	HTS	Commercial/Invoice				1.	
2.	Description:		_[FTZ FILING I	DATE:	2	
COUNTRY OF ORIGIN:		ZONE STATUS: P		N			
LINE PARTY TYPE:	LINE NA	ME/ADDRESS:			LINE ID	NUMBER, IF APPLICABLE:	
Manufacturer Buying Party Consignee Selling Party					□ IR	S SSN CBP Ass	igned
LINE 4 HTS CODE:	HTS / COMME	RCIAL / DESCRIPTION:	Т	LINE ITEM Q	UANTITY	': VALUE:	
1	☐ HTS ☐	Commercial/Invoice	L			1.	
2	Description:		_	FTZ FILING [DATE:	2	
COUNTRY OF ORIGIN:		ZONE STATUS: P		N		'	
LINE PARTY TYPE:	LINE NA	ME/ADDRESS:			LINE ID	NUMBER, IF APPLICABLE:	
Manufacturer Buying Party Consignee Selling Party					□ IR	S SSN CBP Ass	igned
BILL OF LADING INFORMATION	(Use addition	al block below for a seco	nd B	Bill of Lading	9)		
25. Non-AMS 26. Split Bill 2	27. BOL TYPE:	☐ In-Bond ☐ Master ☐	House	e Regular	/Simple	28. SCAC/CARRIER ID:	
29. IN-BOND NUMBER:	30. BOL NUN	MBER:	31. 0	QUANTITY:		32. UNIT OF MEASURE:	
SECOND BILL OF LADING BOL TY				Regular/Sim	ple	SCAC/CARRIER ID:	
IN-BOND NUMBER:	BOL NUMBE	R:	QUA	NTITY:		UNIT OF MEASURE:	
33. VOYAGE/FLT/TRIP:	34. CONV	/EYANCE:		35. ARRIVA	L DATE:		

Effective Date: February 2020 Page 60 of 74

APPENDIX II - CBP FORM 3461 ALT

Electronic version of CBP Form 3461 ALT



Effective Date: February 2020 Page 61 of 74

APPENDIX III – CBP FORM 7501 WITH CONTINUATION SHEETS

Electronic version of CBP Form 7501 with Continuation Sheets

W IND ST			DE	EPARTMENT OF H U.S. Customs an ENTRY SU	d Bo	rder Protect		ΙΥ			PPROVAL N RATION DAT			
. Filer Co	ode	2. Entry	Туре	3. Summary Date	4. Sure	ety Number	5. B	ond Type	6. Por	t Code	7. Entry	Date		
8. Import	ting Carrier		9. M	I I ode of Transport		10. Country	•			11. Impo	rt Date			
12. B/L c	or AWB Number		13. N	Manufacturer ID	_	United Sta 14. Exportin			a		15. Expo	ort Date		
16. I.T. N	dumber	17. I.T.	Date	18. Missing D)oce	United Sta			:a	20. U.S	lading			
					7003									
21. Loca	tion of Goods/G.O. N	lumber	22. Con	signee Number		23. Importer	Num	ber		24. Ref	erence N um	nber		
25. Ultim	nate Consignee Name	e (Last, Fi	rst, M.I.)	and Address		26. Importer	of Re	ecord Nan	ne (Las	t, First, M	(.i.) and Add	lress		
Street						Street								
City			State	Zip		City			S	tate	Zip			
27.	28.	Description	on of Mer	chandise	32.		A. HT°	33. 3 Rate		3 Duty and	34. I.R. Tav			
			30. rossweigl anifest Q			A. Entered VB. CHGSC. Relationsh		B. JA/ C. I. 7 F D. Vis	CVD Ra Rat	VD Rate Dollars		Cents		
		C	1		•									
Other Fe	ee Summary for Bloc	k 35	2 Total	Entered Value	\neg	CBP USE					TOTALS	3		
		1	\$			A. LIQ COD	E	B. Asce	rtained	Duty	37. Duty			
			Total Othe	er Fees		REASON CC	DE	C. Asce	rtained	Tax	38. Tax			
	CLARATION OF IMP CHASER) OR AUTH	ORTER	OF RECO	ORD (OWNER				D. Asce	rtained	Other	39. Other			
I declare	that I am the Impo	orter of reco	ord and tha		ner			E. Asce	rtained	Total	40. Total			
or purcha prices se	aser or agent thereof. I t forth in the invoices ar or price are true to the b owledge and belief the services provided to the adiately fumish to the a	further decore true, OF oest of my ketrue prices, e seller of teppropriate	lare that the was knowledge values, que he mercha CBP office	ne merchandise we want obtained pursuant and belief. I also declar untities, rebates, drawlindise either free or at rear any information show	vas obto to a pu are that backs, educed	urchase or agreat the statemen , fees, commiss d cost are fully different statem	eemer ts in th sions, disclo nent of	it to purcha ne docume and royalti sed. facts.	se and t nts herei	he stateme n filed fully	ents in the inv disclose to t d correct, and	oices as he best		
of my kno goods or I will imm	I will immediately furnish to the appropriate CBP officer any information showing a 41. DECLARANT NAME (LAST,FIRST, M.I.) TITLE 42. Broker/Filer Information Name (Last,First, M.I.) and Phone Number							SIGNATURE DATE 43. Broker/Importer File Number						
of my kno goods or I will imm 41. DEC			t,First, M.	i.) and Phone Numb	er	43. Broker/li	mport	er File Nu	mber		_			

Effective Date: February 2020 Page 62 of 74



DEPARTMENT OF HOMELAND SECURITY

U.S. Customs and Border Protection

ENTRY SUMMARY CONTINUATION SHEET

27.	28. Des	scription of Merchai	ndise	32.	33.	34	
	29.	30.	31.	╡	A. HTSUS Rate	Duty and I.F	
Line	A. HTSUS No.	A. Grossweight	Net Quantity in	A. Entered Value B. CHGS	B. ADA/CVD Rate C. IRC Rate	Dollars	Cents
No.	B. ADA/CVD No.	B. Manifest Qty.	HTSUS Units	C. Relationship	D. Visa No.		
		•	•				
						_	
						_	
						_	
	J						
]						
]		<u> </u>				
			>				
		-					
						⊣	
	<u> </u>						
						11	

CBP Form 7501 (8/19) Page 2 of 35

Effective Date: February 2020 Page 63 of 74

APPENDIX IV - MOAD NOTICE LETTER TO IMPORTER

Notice and Instructions for Lots Failing to Meet 8e Import Requirements



Notice

This shipment does not meet the requirements of Section 8e of the Agricultural Marketing Agreement Act (AMAA) of 1937

In order to comply with the import requirement, one of the following actions is necessary:

REQUIRED ACTION

1) Recondition the shipment that currently fails 8e import requirements and have it re-inspected, with the destruction of any culls witnessed by a USDA inspector.

2) Export the shipment to another country

3) Send the shipment for exempt use, for example, donate the shipment to a food bank or other charitable organization.

4) Destroy, dump, dispose of the shipment, witnessed by a USDA inspector

PROPER DOCUMENTATION

- 1) USDA, AMS inspection certificate(s) for all units meeting 8e Import Requirements and a certificate for all destroyed units. These items must equal the original quantity of imported shipment
- 2) Customs Form 7512 signed by CBP personnel or with Customs date hole punch stamp, or a Customs Form 7512 stamped "QP In Bond Authorized" with a paid freight bill showing destination and proper quantity of product.
- 3) Electronically completed form SC-6, submitted on-line to USDA, MOAD, Compliance and Enforcement Branch; visit our website for a listing of acceptable exempt uses for each commodity, for additional information, please visit, www.ams.usda.gov/rules-regulations/ sec tion8e/understanding-scó
- 4) USDA, AMS certificate documenting all units being disposed, this item must equal the original quantity of imported shipment

Documentation of failed inspection(s) will be forwarded to the USDA, AMS, Marketing Order & Agreement Division (MOAD), Compliance and Enforcement Branch, which will follow-up, to determine the failed product's disposition. If the violation is not handled as listed above, you may be subject to one or more of the following:

- A. U.S. Customs demand for redeliver or liquidated damages for three times the value of imports B. U.S. Customs denial of entry for this shipment as well as future shipments. C. \$2,750 penalty per violation, each day the violation occurs.

- D. Civil forfeiture of the present market value.

Please forward a copy of the failed inspection certificate along with documentation of the shipments ultimate disposition: ComplianceInfo@ams.usda.gov

Please contact us with any question concerning how to document, and comply with the AMAA appropriately:

https://www.ams.usda.gov/rules-regulations/section8e

https://www.ams.usda.gov/rules-regulations/section8e/complying

ComplianceInfo@ams.usda.gov

Customer Service Line, at 888-551-3523

Effective Date: February 2020 Page 64 of 74

APPENDIX V - EXAMPLE -REPORT OF DISPOSAL OF PRODUCT



United States Department of Agriculture

Agricultural Marketing Service January 30, 2019

Specialty Crops Program Report of Disposal of Product

Specialty Crops Inspection Division Reference: Container Number AABC 1234567 Entry Number 123-4567891-0

11235 Nowhere St. Somewhere, VA ingularize 20, 2010 at the segment of A

12345 Phone: 555.555.1212 Fax: 555.555.1213 On January 30, 2019 at the request of ABC Products, inspector Ima Great-Inspector of USDA, AMS, SC, Specialty Crops Inspection Division observed the destruction of 3,000 cases of failed Dates (account Foreign Material – insects and frags) at Hold 'Em Containers, Inc. located at 53211 Way Out Avenue, Norfolk, VA. The contents of the 3,000 cases included 2,584 cases of 12/500 gram packages and 416 cases of 24/250 gram packages.

lma Great-Inspector

Ima Great-Inspector USDA Inspector Specialty Crops Inspection Division

"SCI moving forward in the 21st Century using technology, innovation, and old fashioned hard work"

USDA is an equal opportunity provider, employer, and lender.

Effective Date: February 2020 Page 65 of 74

APPENDIX VI – EXAMPLE - WORKSHEET FOR CLASSIFICATION OF REJECT MATERIAL

Electronic version of the Worksheet for Classification of Reject Material

WORK	SPECIALTY (SHEET FOR CI PER	LASSIFIC		F REJEC		RIAL		
LOT NUMBER/CODE MARKS	ENTRY NUI	MBER			PLANT NAI	ME/SHIP/TRI	UCK	
SAMPLE SIZE	NUMBER O	FSUBSAME	LES		NUMBER A	ND WEIGHT	OF CASES	
Approximately 3 lbs.		REJECT N	MATERIAL					
		RESECTI		MBER OF DA	ATES EXAMIN	NED		
	100	200	300	400	500	600	700	800
Insect Infestation								
A. Field								
B. Storage								
2. Mites								
Moldy or Decomposed								
l. Dirty								
5. Otherwise Unfit								
6. Total Number of Rejects								
Accept (A)	A-1	A-5	A-10	A-14	A-18	A-23	A-27	A-34
Reject (R)	R-8	R-13	R-18	R-22	R-26	R-31	R-35	R-35
REMARKS:				L				
					□ M e		d Drug Whole	
					☐ Fa	ils Food and	Drug Wholes	omeness
Inspector's Printed Name and Signature:					□ Fa	ils Food and	Drug Wholes Date:	
					☐ Fa	ils Food and	Drug Wholes	omeness

Effective Date: February 2020 Page 66 of 74

APPENDIX VII – SC-494 EXAMPLE – FAILS USDA AND MEETS FDA

Electronic version of SC-494

In compliance with the regulations of the Secretary of Agriculture, I inspected samples drawn by me, or by a person authorized by the Administrator, from the lot or lots of the product designated herein and, based on such samples, find the quality and condition of said lot or lots on the above date, to be as stated below: Code Marks	U.S.	DEPARTMEN Agricultural					FAILS USDA MEETS FDA
Address of Applicant: ABC Products In compliance with the regulations of the Secretary of Agriculture, I inspected samples drawn by me, or by a person authorized by the Administrator, from the lot or lots of the product designated herein and, based on such samples, find the quality and condition of said lot or lots on the above date, to be as stated below: Code Marks Variety Style Cases Total Net Weight PACK 14/09/18 BB 14/03/20 MEDJOUL WHOLE 11 lbs 400 4,400 lbs Remarks: This memorandum report covers 4,400 pounds (entry declaration), Packed in corrugated fiber cartons in good condition. Lot located at applicants warehouse, Somewhere, VA and identified by code shown above. Arrived from Egypt; on Vessel: MATTHEW JARED; Container No: CTTU23456788; Customs Entry No: U11-0987654-3; B/L No: FRLN12336B; Port of entry: Norfolk, VA on January 24, 2019. Address of Inspector: 11225 Nowhere St. Address of Inspector: 11225 Nowhere St. Address of Inspector:	MEMORANDUM R	EPORT OF I	NSPEC:	TION	FOR IMPO	ORTED DATE	ES
ABC Products In compliance with the regulations of the Secretary of Agriculture, I inspected samples drawn by me, or by a person authorized by the Administrator, from the lot or lots of the product designated herein and, based on such samples, find the quality and condition of said lot or lots on the above date, to be as stated below: Code Marks Variety Style Cases Total Net Weight PACK 14/09/18 BB 14/03/20 MEDJOUL WHOLE 11 lbs 400 4,400 lbs Remarks: This memorandum report covers 4,400 pounds (entry declaration), Packed in corrugated fiber cartons in good condition. Lot located at applicants warehouse, Somewhere, VA and identified by code shown above. Arrived from Egypt; on Vessel; MARTHEW JARED; Container No: CTTU23456788; Customs Entry No: U11-0987654-3; B/L No: FRLN12336B; Port of entry: Norfolk, VA on January 24, 2019. Address of Inspector: 11235 Nowhere St. January 24, 2019.					Date:	January 29, 20	019
In compliance with the regulations of the Secretary of Agriculture, I inspected samples drawn by me, or by a person authorized by the Administrator, from the lot or lots of the product designated herein and, based on such samples, find the quality and condition of said lot or lots on the above date, to be as stated below: Code Marks	Applicant:			Addı	ress of Appl	icant:	
authorized by the Administrator, from the lot or lots of the product designated herein and, based on such samples, find the quality and condition of said lot or lots on the above date, to be as stated below: Code Marks	ABC Products			Some	where, VA 1	2345	
PACK 14/09/18 BB 14/03/20 MEDJOUL WHOLE 11 lbs 400 4,400 lbs Fails import requirements for dates for packaging under Section 8e of the Agricultural Marketing Agreement Act of 1937 (as amended), account stems. Remarks: This memorandum report covers 4,400 pounds (entry declaration), Packed in corrugated fiber cartons in good condition. Lot located at applicants warehouse, Somewhere, VA and identified by code shown above. Arrived from Egypt; on Vessel: MATTHEW JARED; Container No: CTTU23456788; Customs Entry No: U11-0987654-3; B/L No: FRLN12336B; Port of entry: Norfolk, VA on January 24, 2019. Address of Inspector: 11235 Nowhere 5t. Separather VA 13345	authorized by the Administrator, from t	he lot or lots of t	he produ	ict desi	gnated hereir	and, based on s	
PACK 14/09/18 BB 14/03/20 MEDJOUL WHOLE 11 lbs 400 4,400 lbs GRADE: Meets Fails import requirements for dates for packaging under Section 8e of the Agricultural Marketing Agreement Act of 1937 (as amended), account stems. Remarks: This memorandum report covers 4,400 pounds (entry declaration), Packed in corrugated fiber cartons in good condition. Lot located at applicants warehouse, Somewhere, VA and identified by code shown above. Arrived from Egypt; on Vessel: MATTHEW JARED; Container No: CTTU23456788; Customs Entry No: U11-0987654-3; B/L No: FRLN12336B; Port of entry: Norfolk, VA on January 24, 2019. Address of Inspector: 11238 Nowhere St. Somewhere No. 12346							
GRADE: Meets Fails import requirements for dates for packaging under Section 8e of the Agricultural Marketing Agreement Act of 1937 (as amended), account stems. Remarks: This memorandum report covers 4,400 pounds (entry declaration), Packed in corrugated fiber cartons in good condition. Lot located at applicants warehouse, Somewhere, VA and identified by code shown above. Arrived from Egypt; on Vessel: MATTHEW JARED; Container No: CTTU23465788; Customs Entry No: U11-0987654-3; B/L No: FRLN12336B; Port of entry: Norfolk, VA on January 24, 2019. Address of Inspector: 11235 Nowhere St. Somewhere, VA 12345	Code Marks	Variety	St	yıc	Size	Count	Net Weight
This memorandum report covers 4,400 pounds (entry declaration), Packed in corrugated fiber cartons in good condition. Lot located at applicants warehouse, Somewhere, VA and identified by code shown above. Arrived from Egypt; on Vessel: MATTHEW JARED; Container No: CTTU23456788; Customs Entry No: U11-0987654-3; B/L No: FRLN12336B; Port of entry: Norfolk, VA on January 24, 2019. Address of Inspector: 11235 Nowhere St. Somewhere, VA 13345	GRADE: Meets Fails im	port requiremen	its for da	ates for	r packaging	under Section	Se of the
Signature of inspector	good condition. Lot located at appl above. Arrived from Egypt; on Vess No: U11-0987654-3; B/L No: FRLN12 Address of Inspector: 11235 Nowhere St.	icants warehous el: MATTHEW J	se, Some	ewhere Contair rfolk, V	e, VA and ide ner No: CTTI A on Janua	entified by code J23456788; Cu ry 24, 2019.	shown

Effective Date: February 2020 Page 67 of 74

APPENDIX VIII – SC-494 EXAMPLE – MEETS USDA AND FDA

Electronic version of SC-494

U.S. 1	DEPARTMEN Agricultural l				MEETS USDA MEETS FDA							
MEMORANDUM R	EPORT OF IN	SPECTIO	N FOR IMPO	RTED DATI								
			Date:	January 29, 20	019							
Applicant:		Address of Applicant:										
ABC Products		So	mewhere, VA 12	2345								
In compliance with the regulations of th authorized by the Administrator, from the find the quality and condition of said lot	he lot or lots of th	he product d	esignated herein	and, based on s								
Code Marks	Variety	Style	(Cases	Tota1							
Code Marks	Variety	Style	Size	Count	Net Weight							
5233	ALLIGH	PITTED	26.5 lbs	1247	33,046 lbs							
			or packaging ur Act of 1937 (as									
This memorandum report covers 33, good condition. Lot located at appli warehouse lot No: 5233. Arrived from Customs Entry No: U11-0987654-2; E	cants warehous m Egypt; on Ves	se, Somewh ssel: MATT	ere, VA and ide	ntified by code ontainer No: C	e and TTU23456789;							
Address of Inspector:												
11235 Nowhere St. Somewhere, VA 12345			lma Great-Insp									
SC-494 (EXAMPLE)		Sign	ature of Inspect	or								

Effective Date: February 2020 Page 68 of 74

APPENDIX IX – SC-494 EXAMPLE – FAILS USDA AND FDA

Electronic version of SC-494

ι	J.S. DEPARTME Agricultural	NT OF AGRI Marketing Se			FAILS US							
MEMORANDU	M REPORT OF I	NSPECTION	FOR IMPO	ORTED DATE								
			Date:	January 29, 20	019							
Applicant:		Add	Address of Applicant:									
ABC Products		Som	ewhere, VA 1	2345								
n compliance with the regulations authorized by the Administrator, fr	om the lot or lots of	the product des	ignated herein	and, based on s								
ind the quality and condition of sa	id lot or lots on the a	or lots on the above date, to be as stated below:										
Code Marks	Variety	Style	Size	Cases Count	Total Net Weight							
3034	ALLIGH	PITTED	55.11 lbs	750	41,336 lbs							
	import requirement cultural Marketing											
pits,	sand, and wholes	omeness.										
emarks:												
This memorandum report cover good condition. Lot located at a warehouse lot No: 8034. Arrived Customs Entry No: U11-0987611	applicants warehou d from Egypt; on Ve	se, Somewher	e, VA and ide W JARED; C	entified by code ontainer No: C	and TTU23457789;							
ddress of Inspector:												
1235 Nowhere St. Somewhere, VA 12345			lma Great-la									
C-494 (EXAMPLE)		Signat	are of Inspec	tor								

Effective Date: February 2020 Page 69 of 74

APPENDIX X –IMPORT DATE REPORT

	Comments	Consignee/Applicant:	Certificate No.	Consignee/Applicant:		Certificate No.	Consignee/Applicant:	From:	USDA
	Many 1906	licant:	Entry No.	licant:		Entry No.	licant:	To:	9
	A POSCE LAGIN	Vessel Name	Vessel Name			Vessel Name			
	THE INVESTIGATION CORE		Harmonized Code			Harmonized Code		Import Report	United State Department of Agriculture Argicultural Marketing Service Fruit and Vegetable Programs Specialty Grops Inspection Division
	Dati) Date	Fator Date	Entry Date			Entry Date		rt	iculture rice rms vision
	Colleginer	Ontoine No	Container No.		K	Container No.	~		t 4
	Cast Count		Case Count			Case Count			Ä
e	1012	Total W/	Total Wt.			Total Wt.			

Effective Date: February 2020 Page 70 of 74

APPENDIX XI – IMPORT RAISIN MICROANALYSIS WORKSHEET

Electronic version of the Import Raisin Microanalysis Worksheet

	REMARKS	Date Completed	Other	Thrip	Vine Hopper	Indian Meal Moth	Raisin Moth	Yellow-Brown Sap Beetle	Saw Tooth Grain Beetle	Dried Fruit Beetle	Drosophila		PORT OF ENTRY	COUNTRY OF ORIGIN		IMPORTER	Department of Agriculture
												LARVAE					-ħ
												PUPAE	ENTRY NUMBER	VARIETY		MICRO NUMBER	SPECIAI IMPORT R
												ADULT	UMBER			UMBER	LTY CROPS AISIN MICRC
												INSECT HEADS					SPECIALTY CROPS INSPECTION DIVISION IMPORT RAISIN MICROANALYSIS WORKSHEET
												TOTAL	SAI	DATE			DIVISION
	Analyst's Print		TOTAL EGGS			OTHER EGGS			ı			DROS EGGS	SAMPLE NUMBER	TE	FAILS	MEETS	
	Analyst's Printed Name and Signature		FEATHER BARBULES			FEATHER BARB STRIATED HAIR						FRAG					
	ature		OTHER HAIR			STRIATED H						FRAGMENTS					

Effective Date: February 2020 Page 71 of 74

APPENDIX XII – SCI DIVISION IMPORT DATABASE PROGRAM INSTRUCTIONS

The Import Database program runs in tandem with the Billing and Inspection Information System (BIIS). All 8e imported lot information for processed product is entered using the lot screens in BIIS. The same is true with the certificate number and certificate date being entered using the document screen in the BIIS. Once this information has been entered into BIIS, the user will need to go into the Import Database program and enter the specific 8e information for each imported lot entered in the BIIS. Several warning messages have been incorporated into BIIS to remind the user to finish the 8e entry using the Import Database program. Because the Import Database program now relies so heavily on the BIIS there are several rules that must be adhered to maintain the accuracy of the import data.

- All 8e lot information entered into the BIIS will also require an entry into the Import Database program.
- All 8e import lots will be entered individually and matched to a specific certificate using the document screen.
- All 8e import lot certificates will be entered using the main BIIS program document screen and not entered using the document screen accessed through the utility menu.
- Changes to 8e lot pounds will be accomplished through the lot screen in BIIS and then a follow up entry in the Import Database program.
- 8e voided or superseded import certificates will be voided or superseded using the document screen in the BIIS. The pounds on these certificates will be zeroed out on the lot screen in BIIS and an updated entry will be saved in the Import Database.

It is imperative that any changes made to the pounds or the certificate information of an 8e import entry be reflected in the Import Database program.

Application for Inspection Screen

To make an 8e import entry the lot needs to be identified as an 8e imported product in BIIS and in the Import Database program. In BIIS under lot billing:

• Select Import-8e for the Service Type on the Application for Inspection screen.

Lot Information Screen

From the Lot Information screen:

• Click on the Add Lot link at the bottom left of the grid.

Once on the Lot Add screen:

• Make the entry for each 8e imported lot as you would for any other lot entry.

It is important to make a separate entry for each 8e lot being entered. Each 8e lot will have a

Effective Date: February 2020 Page 72 of 74

SC-146 related to it. It is also important to select the correct grade for the product, since this will allow you to enter failing criteria in the Import Database program.

Documents Screen

Once the lot information has been entered:

- Click on the Document Entry link found on the Lot Information screen.
- Enter the certificate information for each SC-146 certificate and relate the lot to the certificate by selecting the lot number from the Lot Number list box.

Import Database Program

Once the lot information, grade and certificate information for the 8e imported product has been entered in BIIS:

- Click on the Import Database link found the portal to enter the Import Database program.
- Enter your user name and password and click on the 'Login' link.
- Select the office from the list box.
- From the Home screen click on the Import Information link to start the entry process.

Please note the Add and Edit function on this program work the same.

8e Import Information Screen

- Enter the service ID for the billing entry that contains the 8e import information and click on the GO link.
- Select a lot number form the Select Lot list box and click on the Retrieve Lot link.

The entered service ID and selected lot will bring up the previously entered information for this 8e import lot:

- For a new entry, enter the import information in the fields provided and click the Finish link.
- For an edit, correct or change the information in the appropriate field and click the Finish link.

You will notice the Finish link does not close the screen. This is so you can use the same import information for multiple lots by selecting a different lot from the Lot Selection list box and clicking on the Retrieve Lot link.

You will also notice that any editing of the actual grade or product information must be done in BIIS and not from this program. If a change to the grade or lot information must be performed:

- Change the information in BIIS
- Login into the Import Database program

Effective Date: February 2020 Page 73 of 74

- Retrieve the lot information using the service ID and the lot number
- Once the information has been retrieved click on Finish at the bottom of the screen.

To close the 8e Import Information screen and return to the main menu use Cancel next to the Finish at the bottom of the screen.

Failing Defects

If the grade given to the 8e import entry is failing, clicking on Finish will open the Failing Reason screen. On this screen you will select the failing reason for the 8e imported lot. Once all failing reason have been entered click Finish to return to the previous screen.

For Voided Certificates

- Start BIIS and select Lot
- Select Lot Entry
- Enter Service ID; Click GO
- Select Document Entry Link
- Delete the original certificate entry
- Enter the original certificate as a VOID; Click Add
- Enter the new certificate; be sure you select the Lot number; Click Add
- Start the 8e Import database
- Click Import Information.
- Enter the Service ID; Click Go
- Select the lot number and Retrieve Lot.
- Click Finish to save the changed import information.

Record number and size of shipping case, such as 1400/30 pound or 100 cases 48/15 ounce.

Effective Date: February 2020 Page 74 of 74

APPENDIX XIII – IMPORT RAISIN REPORT

Electronic version of the Import Raisin Report

ADDRESS FIELD OFFICE Date Importer Country of Origin Name of Vessel B/L No Total Weight Inspected Cases 1 Certificate Number Meeting Failing
Import
Requirement Weight Weight Account



SPECIALTY CROPS INSPECTION DIVISION IMPORT RAISIN REPORT