

Bill R. Fuller State Executive Director



# Kansas Kansas Farm Service Agency







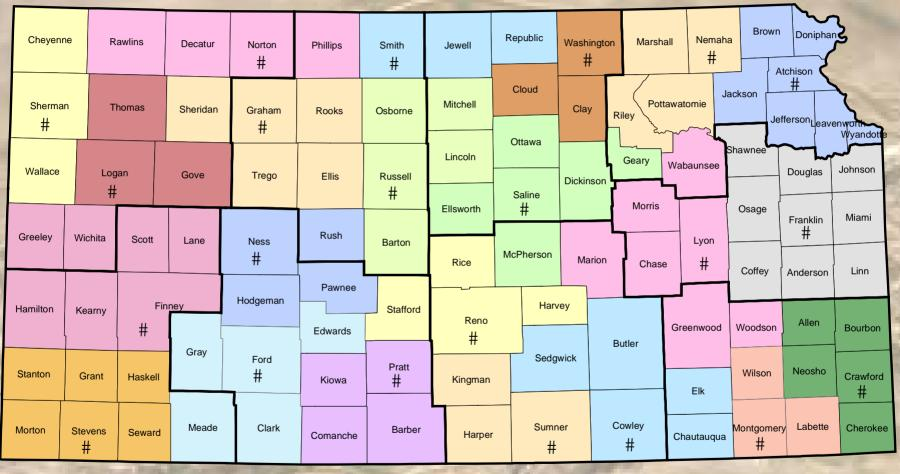
## SED Management Initiatives

- Farm Loan Programs Reorganized (2002-2003)
- District Director Districts Revised (2005-2006)
- County Office Reviews (2006-2007)

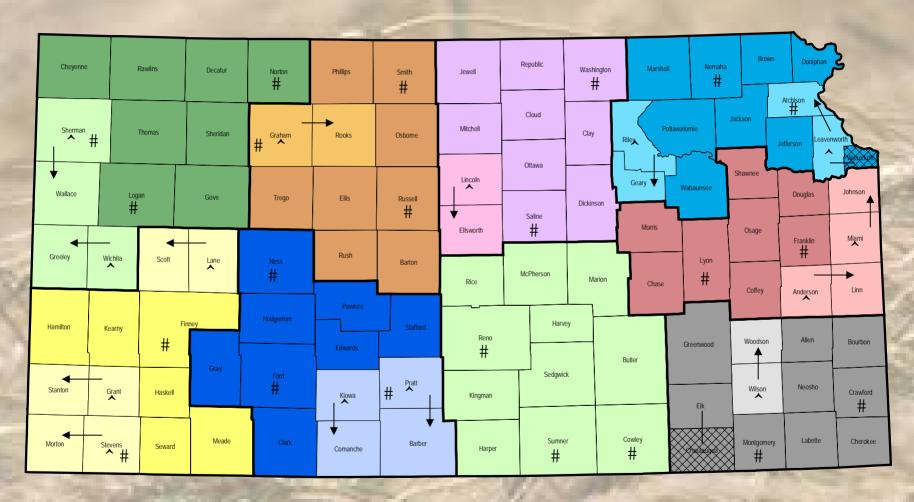
Kansas FSA . . . Positioning for the future!

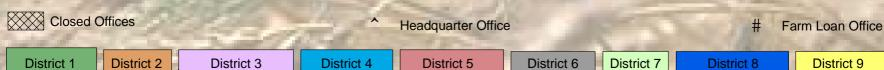
## FSA Farm Loan Programs

Office Locations and Areas of Responsibility



#### FSA Director Districts





Chuck Pettijohn

Cindy Griffitts

Rick Case

Mark Hendricksor

Pam Woodruff

Mike Robinson

Mike Campbell

**Deb Lewis** 

**Dennis Minneman** 

## Kansas FSA State Review Proposal



Submitted and Recommended by the SED and STC

## State Reviews of FSA Offices

- Each SED will conduct an independent local-level review of FSA Offices.
- Each state will submit a proposed plan utilizing the optimum network of facilities and staffing.
- Each state must operate within existing budgetary resources and staffing ceilings.
- There are no national criteria, quotas, or goals.

Teresa C. Lasseter
Administrator
Farm Service Agency

Kansans developing a plan for Kansas!

## A Delicate Balance . . .



As the Government continues to operate in a period of reduced budgets, the amount of funds available for USDA overhead and administrative costs, including rent and rental payments, must be controlled in order to provide as much money as possible for USDA programs.

## Kansas FSA Review Criteria

- Staffing Ceiling historic, current, and future expectations
- Budget Allocations payroll and non-payroll expenses
- Workload current, trends, and projections
- Dollars Delivered program payments and farm loans
- Efficiency cost of delivering programs and loans to producers
- Population agricultural, urban, expected changes
- Land Use cropland, grassland, livestock operations, government lands



## Kansas FSA Review Criteria


- Trade Centers agri-business, government services, medical facilities
- Distances between current and proposed consolidated offices
- Buildings condition, available space, costs, potential savings
- Partners NRCS, RD, Conservation Districts, RC&D's
- Transportation roads and highways including projected enhancements
- Demographics customer and employee

Reviewing Today . . . Positioning for the Future!

Sound judgments based upon common sense and good business sense.

## County Office Distances

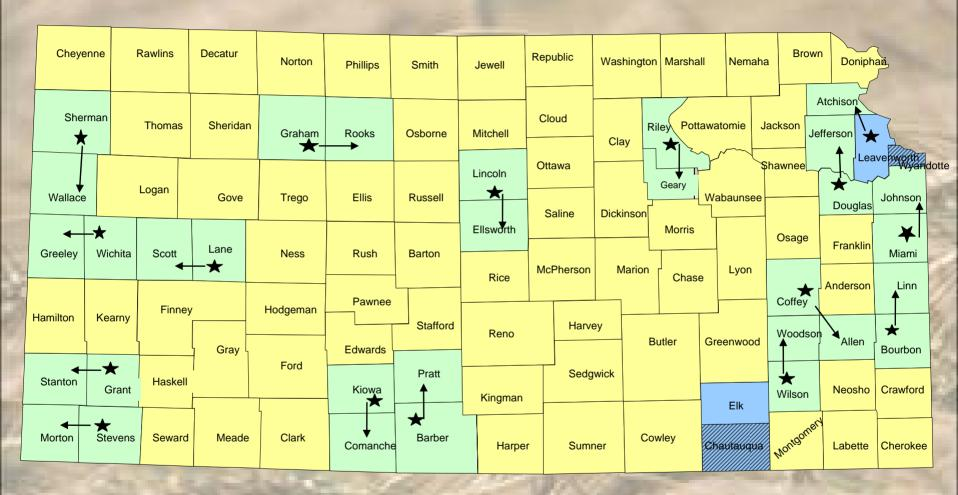
(Circles represent 30 mile radius)



## FSA County Offices

	2/			1
300	Counties	Offices*	Percent	1
Kansas	105	103	98%	7
Nebraska	93	81	87%	1
Missouri	114	98	86%	
Oklahoma	77	61	79%	
Colorado	59	38	64%	7
*Current number l	pefore State R	eview consoli	dations.	1

## County Office Structure

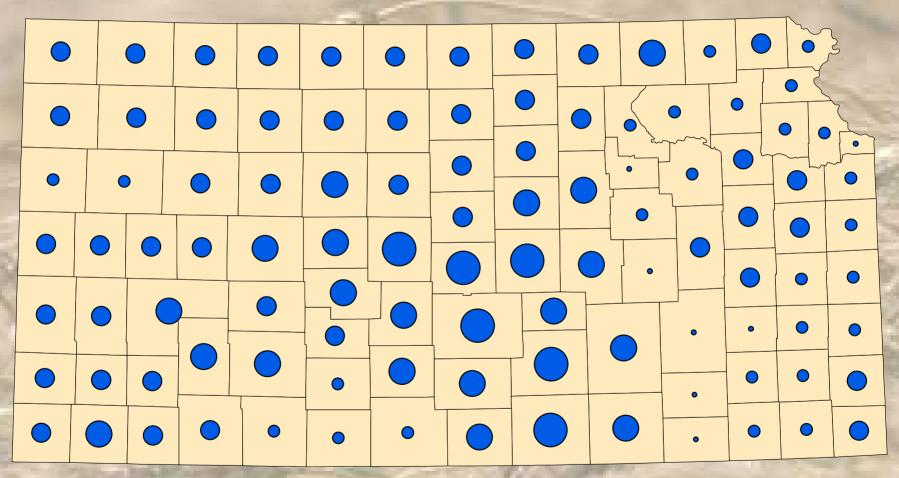


**Stand Alone Offices** 

**Shared Management Offices** 

**Combined Offices** 

## Number of Farm Operators (Based on County Office System 36 Query)



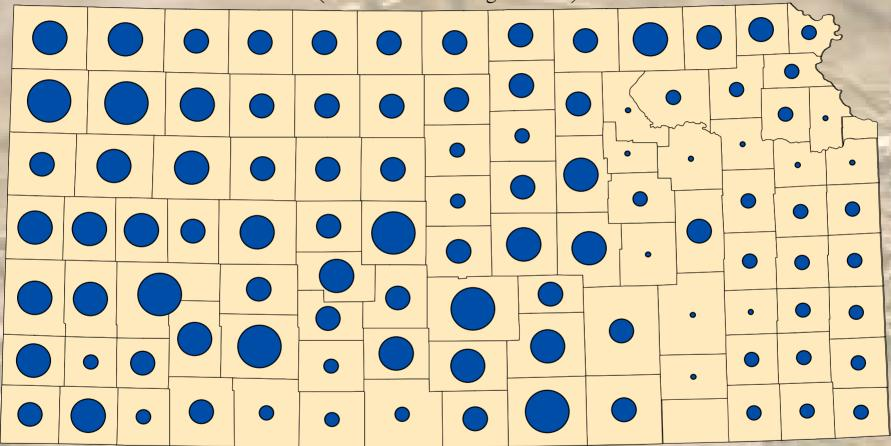
**Operators** 

501 - 750

751 - 1000

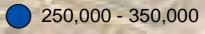
> 1000

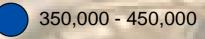
## Cropland by County (2002 Census of Agriculture)



#### Acres

• < 150,000 • 150,000 - 250,000

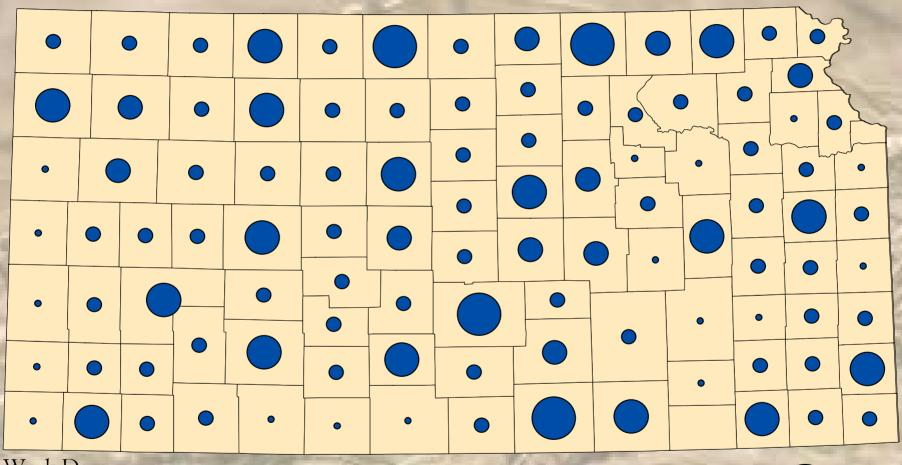






## FSA Workload by County

(Includes Farm Programs and Farm Loan Programs)



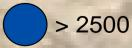
Work Days

· < 1000

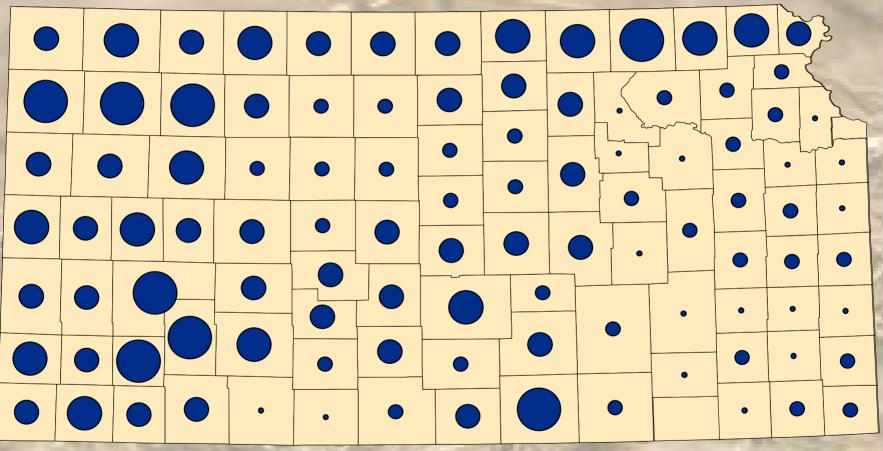
**1000 - 1500** 

1500 - 2000

2000 - 2500



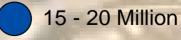
## FY2005 Program Payments and Farm Loans



Legend

• < 5 Million • 5 - 10 Million

10 - 15 Million



> 20 Million

## USDA Space Management

### All Service Center buildings are leased:

- Space is solicited by competitive bids.
- Lease agreements are entered into for 5 years.
- All leases have clause authorizing FSA to terminate the lease or decrease the amount of space by giving 120 days notice.

## USDA Buildings Expense

## 2006 Projected Rent:

- \$5,176,909 for the three Agencies, plus the utilities for the 37 Service Centers that are not full-service leases.
- \$2,956,956 is FSA's share...that's \$246,413 every month.

## Congressional Guidelines FSA Office Closings

- SED/STC present initial proposed state plan to DAFO
- DAFO will review and validate proposed changes
- Recommendations will be shared with potentially affected members of Congress
- FSA will hold public meetings in any county where there is a proposed closure
- SED/STC will consider information and submit a final proposed state plan to DAFO for approval
- Congressional Agriculture and Appropriations Committees will be sent notification letter

Pub. L. 109-97 Agriculture, Rural Development, Food and Drug Administration, and Related Agencies Appropriations Act, 2006 provided a process for FSA office closures that must be followed.

## Combined County Committees

- One new combined County Committee is elected to represent all producers in the new multi-county area.
- Responsibilities of the two current County Committees:
  - Determine whether the new combined Committee has
     3 or 5 members
  - Establish new Local Administrative Area boundaries for the new multi-county area.
- Serve three-year terms --- beginning terms will be 1-3 years to establish the three-year cycle for each area.

## Producer Choice

When an office is closed . . .

# Producers will be given the option to choose

... their administrative headquarters in any contiguous county.

## Kansas FSA . . . positioning for the future!

#### All FSA Stakeholders:

I encourage all stakeholders to join us in a candid, thorough, and realistic review of the Kansas FSA program delivery system. Time is critical!

FSA must prepare for the future in this era of diminishing resources.

Declining staffing levels, shrinking budget allocations, and increasing program responsibilities are challenges we must deal with today.

We all agree that providing a high level of support and service to our farmers and ranchers continues to be our highest priority, now and well into the 21<sup>st</sup> century.

Bill R. Fuller
State Executive Director
Kansas Farm Service Agency

E-mail to: state.review@ks.usda.gov

Mail to: Kansas FSA State Office, 3600 Anderson Ave., Manhattan, KS 66503