
Global Presence for Peace of Mind



Self Contained Electro-Hydraulic Power Packs For Valve Actuators



Superior Performance Throughout the Full Operational Range

- Continuous Power from 0.1W
- Lowest Cost Solution and Smallest Space Envelope
- Spring Return Holding Power from 0.5W
- High Operating Pressures up to 250 bar
- Configurable Output Functions
- Peak Motor Power from 40W

Innovative and Reliable Valve Solutions



bifold.co.uk

Energy Consumption

Bifold

Why Choose Bifold Electro-Hydraulic Valve Actuation over Conventional Valve Actuation Systems


Customers can select from a comprehensive list of 24Vdc and single or three phase AC drive motor options. The valve assembly blocks are configurable to suit the customer's system operational requirements and control method. The power units can be supplied with an electronic controller for valve actuator positioning control and reductions in consumed electrical power, also realised from reducing the current to the control block solenoid valves once they have been energised to as little as 0.5W in some cases. These reduced power capabilities serve to minimise the size of solar panels where these are used in remote locations, further facilitating and reducing installation infrastructure and costs.

Features & Benefits

- Bifold achieve low power consumption by having a balanced high pressure hydraulic spring return solenoid valve which requires less than 0.5W holding power.
- Full functionality of the equivalent electric actuator Partial Stroke Test (PST), Local / Remote Control, Comms Protocols, User Interface, Lockable).

Failsafe.

Overall Energy Consumption Comparison





Conventional Pneumatic Actuation

Single Actuator	
Power Consumption	70W
Leak Rate	500 L/hr
• CO ₂ /Year	200Kg
• Solar Panel Size	10 to 20m ²
Closing Time	1.5 secs
• True Fail Safe	YES
Infrastructure Cost	HIGH
Compressor	

- Power Generation
- Field Tubing

Conventional Electric Actuation

Single Actuator					
• Power Consumption	7W				
• Leak Rate	0				
• CO ₂ /Year	0				
Solar Panel Size	l to 2m ²				
Closing Time I5 see					
True Fail Safe NO					
Infrastructure Cost	MEDIUM				
Solar Panel Support Structure					
Large Battery Enclosure					

Bifold Electro-Hydraulic Actuation

Single Actuator

Power	Consumption	0).'	7	N	/

- Leak Rate 0 0
- CO₂/Year
- Solar Panel Size 0.1 to 0.2m²
- Closing Time 1.5 secs
- True Fail Safe YES
- Infrastructure Cost NONE

bifold.co.uk 2

BFD000 February '16






Features & Benefits

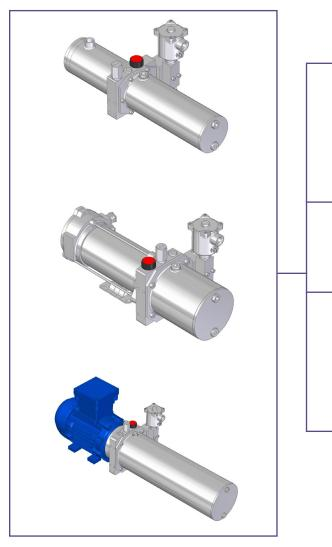
Worldwide Approvals



Solenoid Operator is Free to Rotate 360°







Standard Solenoid Operator Equipment Design & Build

- Solenoid Operator Worldwide Approvals
- Solenoid operator is free to rotate 360° allowing for an easy cable layout and ease of connection wiring. Solenoid operator internals rotate with the enclosure and prevent cables being pulled out of terminal block.
- Worldwide technical and field support.
- Standard solenoid valve can be mounted in any orientation to simplify installation due to all the components having enhanced rotational capabilities.

Electro-Hydraulic Power Pack

- Bifold has developed a compact Electro-Hydraulic Power Unit to control single or double acting actuators operating gate, ball or other types of process valve. In addition to the basic electric motor, hydraulic pump and fluid reservoir the units incorporate control blocks accommodating the associated control system directional, speed and pressure relief valves.
- Hydraulically actuated process valves present a fail-safe solution for safety critical process systems that electrically actuated valves either cannot do, or cannot do without significant size, weight and cost penalties.
- Bifold's fully self contained, compact units are a lowest cost solution for actuated process valves and associated installation costs are low. The very low power requirements permit these power packs to be used in remote locations in conjunction with small area, solar panels and rechargeable battery systems, with a consequential zero carbon footprint.
- The compact, modular design eliminates all control system tubing, apart from the interconnecting tube or flexible hose connecting the actuator to the power unit. The potential for fluid leakage from tube fitting connections is, therefore, virtually eliminated.

bifold.co.uk

Accuracy of information We take care to ensure that product information in this catalogue is reasonably accurate and up-to-date. However, our products are continually developed and updated so to ensure accurate and up-to-date information please refer to the product catalogue issue list on our web site or contact a member of our sales team.

When selecting a product, the applicable operating system design must be considered to ensure safe use. The products function, material compatibility, adequate ratings, correct installation, operation and maintenance are the responsibilities of the system designer and user. Quality Assurance QA programme to ensure that every product will give optimu porformance and realizability. We are thind party certified to 55 EN ISO 9001-2008. Functional test certificates, letter of conforming and couples of original mill certificates, provides and the source of the ensurement of the source of the where available. We reserve the right to make changes in the sourcefactors and deviae enzy exhibits and couples




Example System

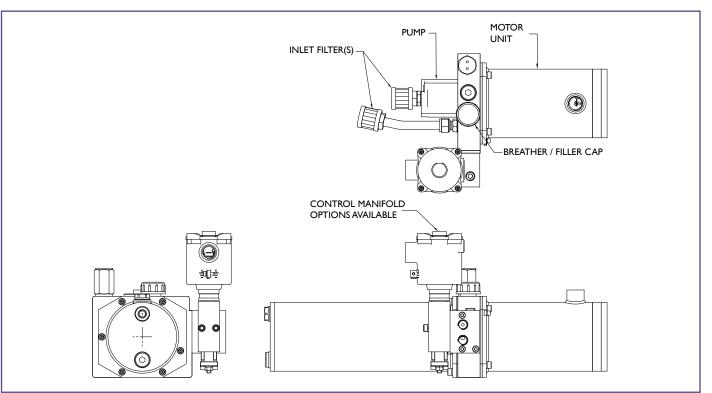
Features & Benefits

- Compact design.
- Ex d motor options.
- Low power consumption.
- Bifold controls manifold interface.

- Manual override cartridge hand pump available with the VA option.
- Up to and including 210 bar working pressure.
- Failsafe.



GA Drawing



bifold.co.uk 4

BFD000 February '16

Bifold Bifold Group

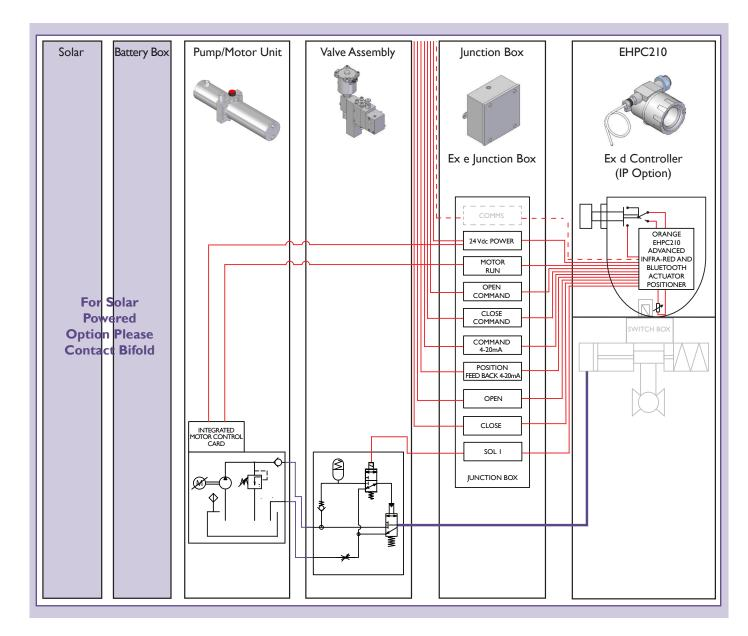


Example System





Bifold has developed a compact Electro Hydraulic Power Unit to control single or double acting actuators operating gate, ball or other types of process valve.



bifold.co.uk

BFD000 February '16

We take care to ensure that product information in this catalogue is reasonably accurate and up-to-date. Howev our products are continuably developed and updated so to ensure accurate and up-to-date information please refer to the product catalogue issue list on our web site contact a member of our sales team.

When selecting a product, the applicable operating system design must be considered to ensure safe use. The products function, material compatibility, adequate ratings, correct installation, operation and maintenance are the responsibilities of the system designer and user. Quality Assurance Al Biold products are manufactured to a most stringent QA programme to ensure that every product will give optimu performance and reliability. War entitid party certified to BS EN ISO 9001:2008. Functional test certificate, letter of conformity and course of original mill certificates, providing total straceability are subaliable on respects to BS EN 1026-31. Where available. We reserve the regits to make changes



© Bifold 2016

Instrument, Process, Directional Control Valves, Pumps and Actuator Electronic Control and Positioning

Bifold Group

Pneumatic and Instrumentation Valves Hydraulic Valves Subsea Valves Hydraulic Pumps, Intensifiers and Valves Actuator Electronic Control and Positioning

Bifold Bifold FluidPower Bifold Subsea Bifold Marshalsea Bifold Orange

Accuracy of Information

We take care to ensure that product information in this catalogue is reasonably accurate and up-to-date. However, our products are continually developed and updated so to ensure accurate and up-to-date information please refer to the product catalogue issue list on our web site or contact a member of our sales team.

Quality Assurance

All Bifold products are manufactured to a most stringent QA programme. Every care is taken at all stages of manufacture to ensure that every product will give optimum performance and reliability. We are third party certified to BS EN ISO 9001:2008. Functional test certificate, letter of conformity and copies of original mill certificates, providing total traceability are available on request to BS EN 10204 3.1 where available. We reserve the right to make changes to the specifications and design etc., without prior notice.

When selecting a product, the applicable operating system design must be considered to ensure safe use. The products function, material compatibility, adequate ratings, correct installation, operation, and maintenance are the responsibilities of the system designer and user.

Bifold, Bifold Fluidpower, Bifold Subsea, Marshalsea Hydraulics and Bifold Orang are all members of the Bifold Group.

Registered No. 1787729 in England. Registered Office: Broadgate, Oldham Broadway Business Park, Chadderton, Oldham, Greater Manchester, OL9 9XA Bifold Fluidpower Ltd Bifold Group Broadgate, Oldham Broadway Business Park, Chadderton, Greater Manchester, OL9 9XA. UK. Tel: +44 (0) 161 345 4777 Fax: +44 (0) 161 345 4780 Email: marketing@bifold.co.uk Web: bifold.co.uk

Bifold Orange Unit 7, CoSford Business Park Central Park, Lutterworth Leicestershire LE17 4QU, UK. Tel:+44 (0) 161 345 4777 Fax:+44 (0) 161 345 4780 Email: marketing@bifold.co.uk Web: bifold.co.uk Marshalsea Hydraulics Limited Marshalsea House, Venture Way Priorswood Industrial Estate Taunton, Somerset, TA2 8DE. UK. Tel: +44 (0) 1823 331081 Fax: +44 (0) 1823 323382 Email: info@marshalsea.co.uk Web: bifed to uk USA Office Bifold Fluidpower Ltd 11490 Westheimer, Suite 850, Houston, TX, 77077. Tel:+1 (713) 783 4253 Fax:+1 (713) 783 0067 Email: marketing@bifold.co. Web: bifold.co.uk Singapore Office Bifold Fluidpower Ltd 51 I Guillemard Road #02-03, Grandlink Square, Singapore 399849.

Mobile: +65 98245580 Email: marketing@bifold.co.uk Web: bifold.co.uk

bifold.co.uk

Innovative and Reliable Valve Solutions

