

SIMPLE STEPS TO CREATE YOUR OWN SCANLIFE 2D BARCODE



Table of Contents

- 1: Create an Account
- 2: Choose a Code
- 3: How to create a code
- 4. Download & Share
- 5: How to Scan a 2D Barcode
- 6: What can I do with a 2D barcode?

Introduction

The following provides information on how you can use ScanLife to create your own 2D barcodes.

1: Create an Account

Register for a Personal Account at www.scanlife.com/pregister

It's 100% free!!

- 1. Open an account
- 2. You will receive an email to confirm activation
- 3. You're done

Step 2: Choose a Code Action ____

ScanLife's 2D barcodes activate any major function on the mobile phone. Choose the codes that are best for you:



Web Code

The phone's browser will open to display a web page like a social networking profile or blog.



SMS

The user can send a pre-determined message, and receive a response.



Call Code

The user automatically makes a call to a pre-determined number.



Contact Code

Enter your contact info in a code so friends can save it in their phones' address book.



Menu Code

Multiple code actions can be combined into one menu to choose from.



Twitter Code

Posts a pre-programmed message to the user's existing Twitter account.

Step 3: Create Code

Creating Codes



Click one of the action icons within the "Create Codes" box.





That will take you directly to the data entry page for that action.
Enter your data.

URL Tip:

Try to use a mobile formatted URL for the best user experience. Mobile URL's link to a mobile version of a website.

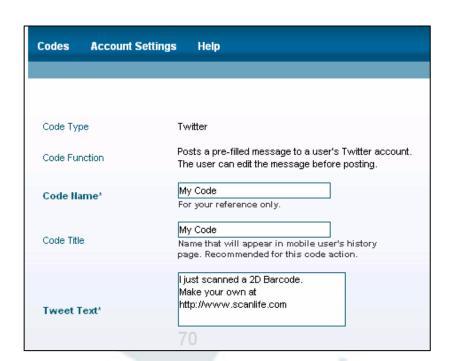
Example:

Standard:

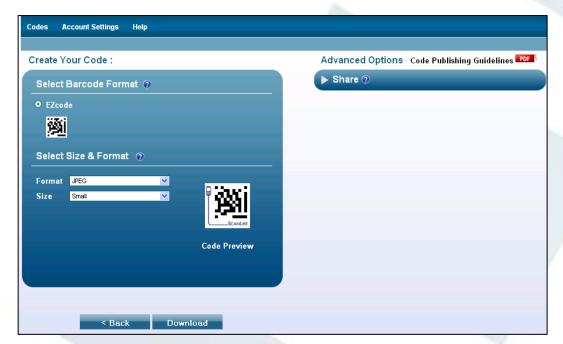
www.facebook.com/userinfo

Mobile-friendly:

m.facebook.com/userinfo



3 Download your code



Step 4: Download & Share

Image Format

There are three formats in which you can download your code; JPEG, PNG, or BMP.

- JPEGs and PNGs are suitable for both print and screen resolution.
- BMP has the most detail

Image Size

Choose the Image Size of the barcode:

- Large = 500 x 500
- Medium = 300 x 300
- Small = 130 x 130

You can also digitally share the URL with a friend or embed the image of a code into a website.



© Scanbuy, Inc. 2009

Step 6: How to Scan the code ____

Mobile Application Download Instructions

The ScanLife application is available on every major download portal, and there are two centralized download methods to easily get the ScanLife app.

- Go to www.getscanlife.com from the mobile browser
- Text 'SCAN' to 43588

Remember, the application is completely free, but standard data rates may apply.



© Scanbuy, Inc. 2009 Page 6 of 8

Step 6: What can I do with a 2D barcode? _



Create a Web
Code on a T-shirt

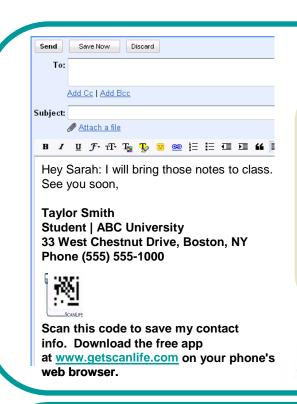


Create a Menu Code on an Invitation



Create a Contact code for a Social Networking Site.

© Scanbuy, Inc. 2009



Create a Contact Code for an E-mail Signature.

More Ideas for Personal 2D Barcodes:

- Business card
- Resume
- Email signature
- > Blog
- Social networking site
- Clothing and Accessories
- List of emergency contacts
- Private events
- Invitation
- Envelope
- Stickers
- Class: works cited
- Tattoo (not officially endorsed!)

To speak with someone from ScanLife, please e-mail us at support@scanlife.com.