


Dear Parent,

Your child has had a great year in Kindergarten! It is important that your child continue learning throughout the summer. We have provided this packet as a tool to help your child practice skills and concepts that are essential for first grade. In addition, please visit the Indiana State Department of Education's website to view the first grade Common Core Standards at http://www.doe.state.in.us/. We hope you enjoy your summer!


Kindergarten Teachers





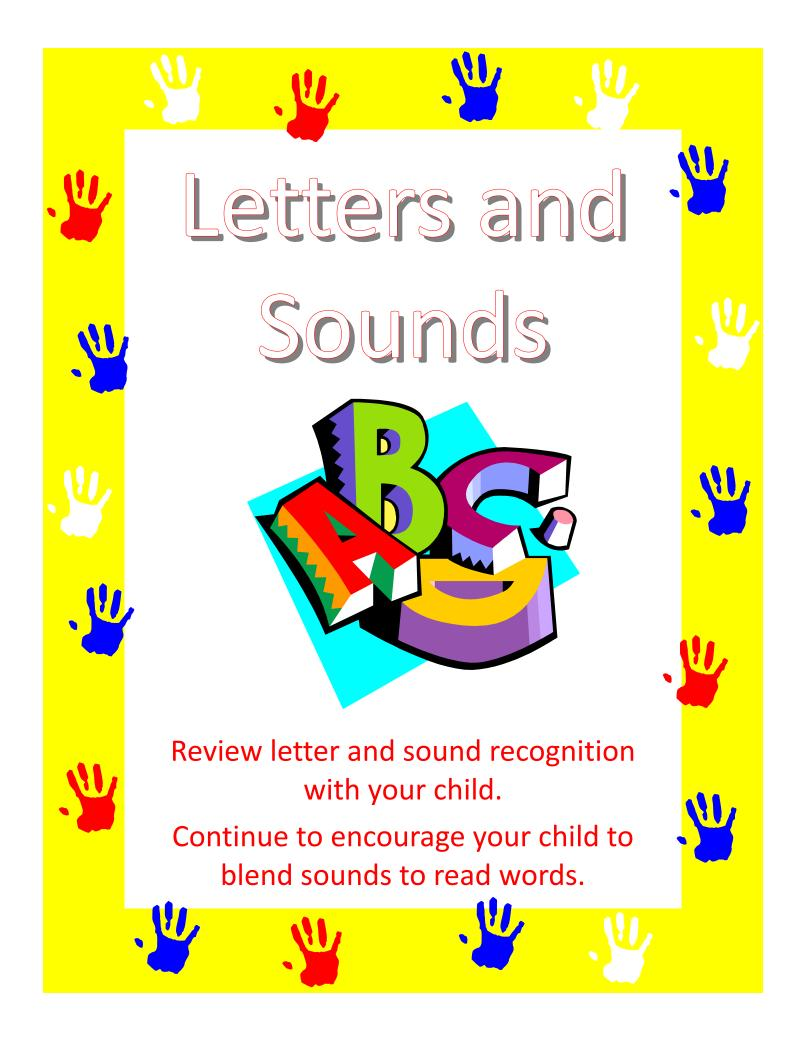
JUNE

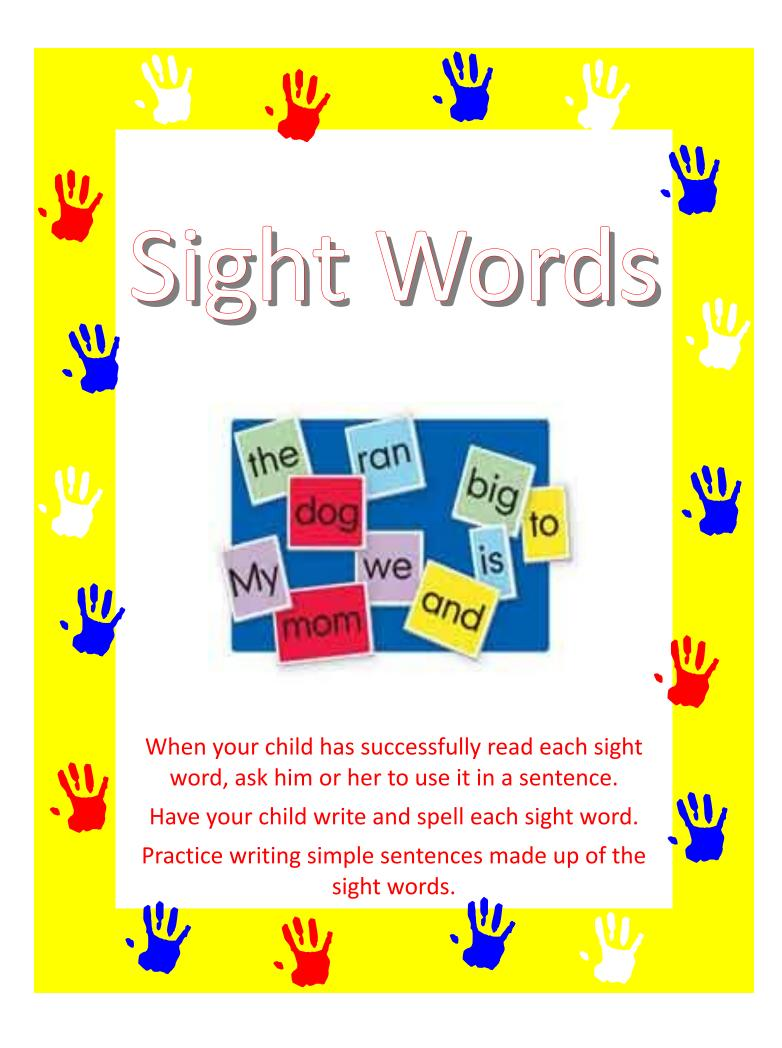
Sunday	Monday	Tuesday	Wednesday	Thursday	Friday	Saturday
					1 Do a puzzle today!	2
3	4 Put ABC flash- cards in order.	5 Use sidewalk chalk outside to draw shapes and numbers.	6 Write and spell your sight words.	7 Visit the library today. Join the summer reading program!	8 Use your sight words in sen- tences.	9
10	Write your color words with crayons.	Hunt for objects in your house that rhyme.	Read a story to a sibling or grandparent.	Go to the library today!	Play with money. Identify what each coin is.	16
17	Play and addition or subtraction game with pennies.	Write a letter to the tooth fairy. She may write you back!	20 Teach your family a song you know, or learn a new one!	21 It's library day today!	Help check the prices of fruits and veggies at the grocery store.	23
24	Get on the internet and listen to a story at www. nickjr.com.	26 Phonercise! Say each letter & it's sound while exercising.	Draw a picture to tell a story about a book you've read!	Don't forget to visit the library today!	Go outside and skip and gallop today!	30



JULY

Sunday	Monday	Tuesday	Wednesday	Thursday	Friday	Saturday
1	Practice telling time to the hour and half hour today!	Visit the zoo or visit www.indyzoo.c om to learn about animals.	Write the numbers from the page in your packet.	5 Library Day!	6 Make the digital and analog clock from your packet.	7
8	Find the state of Indiana on the U.S. map.	Take a nature walk. Discuss weather, seasons, and plant life.	Use spoons to show more, less, and equal groups.	Make a card for the librarian, and give it to her at the li- brary today.	Write and send a post card to a family member.	14
15	16 Read a book today!	Practice writing your first, last, and middle name.	Use coins and bills to play grocery store with a friend.	Get on the internet at the library. View www.nationalg eographic.com/kids/.	Practice writing and dialing your phone number.	21
22	Practice reciting your address, city and zip code.	24 Create a short poem that rhymes.	Find and circle your sight words in the newspaper.	26 Visit the library again today!	27 Write your #'s 1-100. Count to 100 by 2's, 5's, and 10's.	28
29	Go for a walk with your family and try to read the street signs.	Get a good night's sleep for school to- morrow!	First Day of School!			





Sight Word Practice Activities

Concentration:

This game is like the traditional Concentration or Memory games.

- Materials: You will need two sets of the high– frequency word cards.
- How to Play: Shuffle the cards and place them face down in rows. Players take turns flipping two cards over. If the words match, the player keeps the cards and takes another turn. As your child becomes more familiar with a set of words, add additional pairs of cards to challenge their recognition of high—frequency words.

Board Game:

This is a traditional board game played with high–frequency words.

- Materials: You will need a numbered spinner, button markers, and a simple oval or s—shaped "follow the path" grid. Write a high—frequency word on each square of the grid.
- How to Play: Players spin a number, move that many spaces, read the high-frequency word, and then use the word in a sentence. If successful, the player remains on that square. If not, he or she must return to the previous square.

High-Frequency Word Bingo:

This game is played like traditional Bingo.

- Materials: Cut out a set of high-frequency word cards, then make bingo cards with a grid of nine or twelve squares. You will also need button or bingo markers.
- How to Play: Write a list of high—frequency words on the board. Have players randomly write a word in each square on their bingo card. Shuffle the deck of word cards, and have the players take turns choosing a card and reading the word aloud. Players use a marker to cover the word on their bingo card. Play continues until someone gets a "bingo."

Say It! Match It!

In this game, children say and look for matches of high–frequency words.

- Materials: You will need two sets of the high–frequency word cards.
- How to Play: Choose two players and give each a set of word cards. Each player turns a card face up from his or her stack at the same time. If the words match, the first person to call out the word and say "Match!" gets the pair. Discard piles are reshuffled and play resumes until all the cards are gone.

Word Search

This game, children find matches of high-frequency words.

- Materials: Create a game board with a 5x5 boxed grid, then write a high—frequency word in each of the 25 boxes. Make a set of 25 cards with corresponding high—frequency words. You can use words more than once. You will also need 25 button markers.
- How to Play: The first player takes a card from the stack, and then places his or her marker on a corresponding space on the grid only if he or she correctly recognizes and reads the word.

the	a	and	is
you	on		this
we	can	are	see
here	in	said	my
Dad	look	go	at

High- Frequency Words Themes 1-5

car	am	for	me
do	big	how	it
his	had	to	her
Mom	get	red	school
be	home	over	he

High– Frequency Words Themes 6-10

many	baby	up	down
with	dog	help	like
no	play	she	they
walk	too	your	where
come	time	him	mother

High- Frequency Words Themes 11-15

all	ball	away	back
red	blue	yellow	orange
green	purple	brown	pink
gray	white	black	

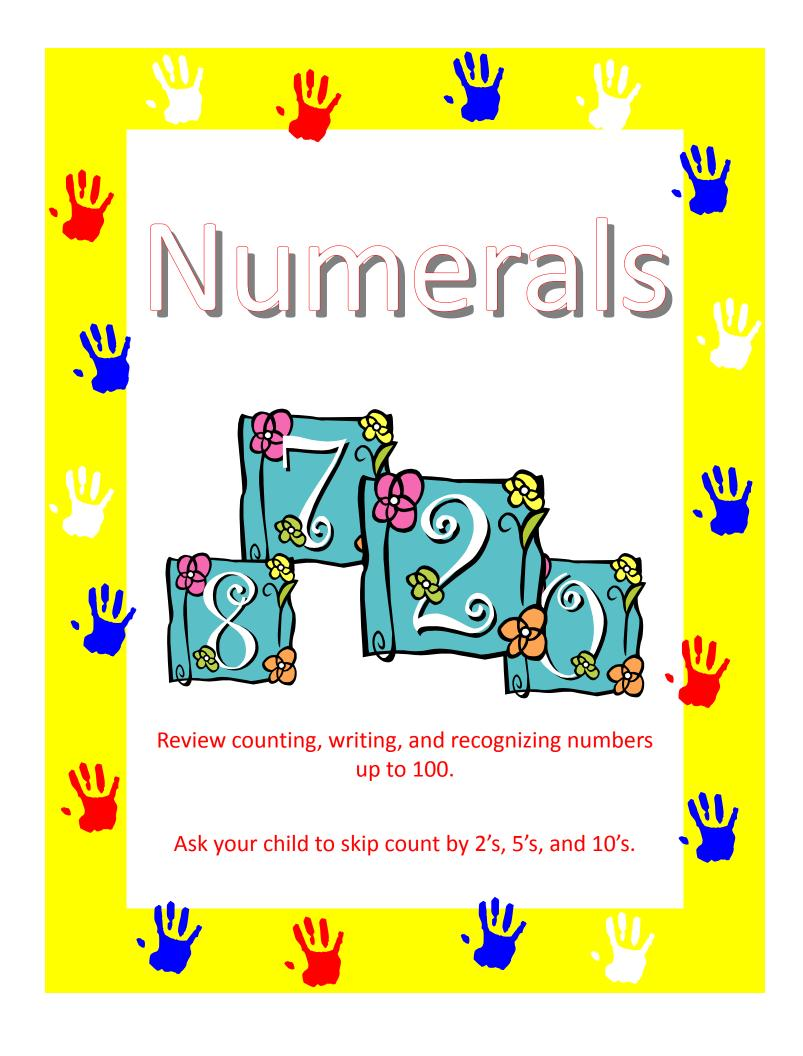
High- Frequency Words Themes 16 & Color Words

zero	one	two	three
four	five	six	seven
eight	nine	ten	

Number Words

Sunday	Monday
Tuesday	Wednesday
Thursday	Friday
Saturday	

Days of the Week

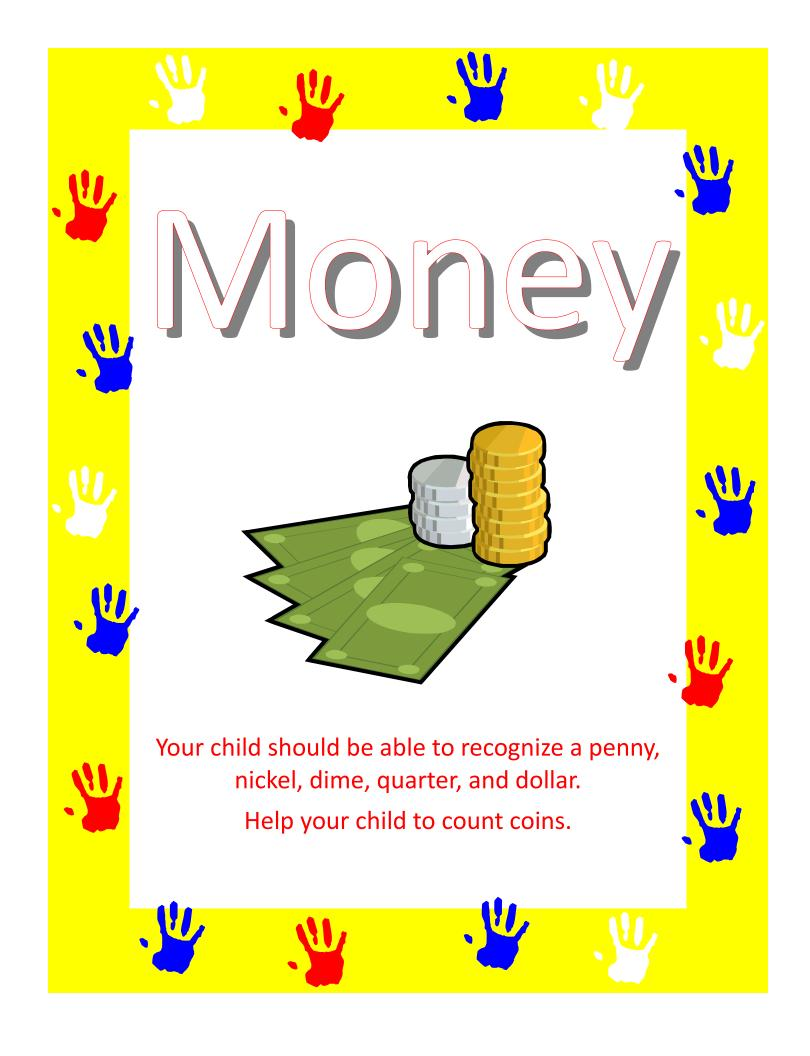


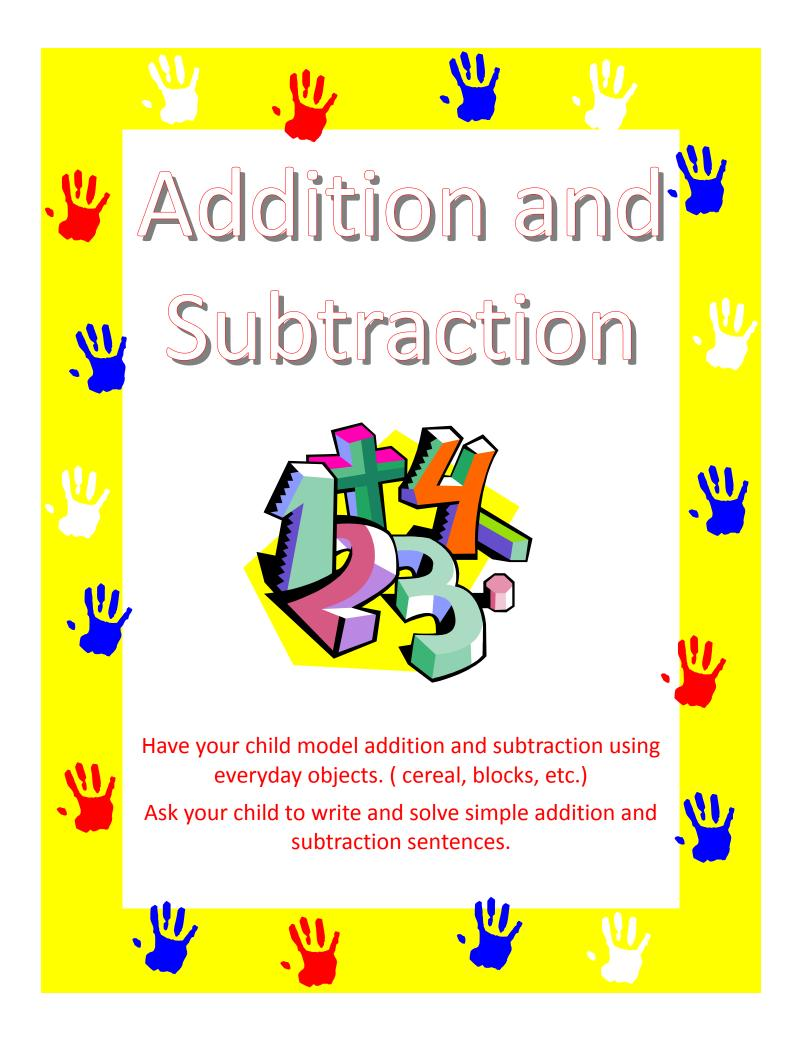
Small Number Grid

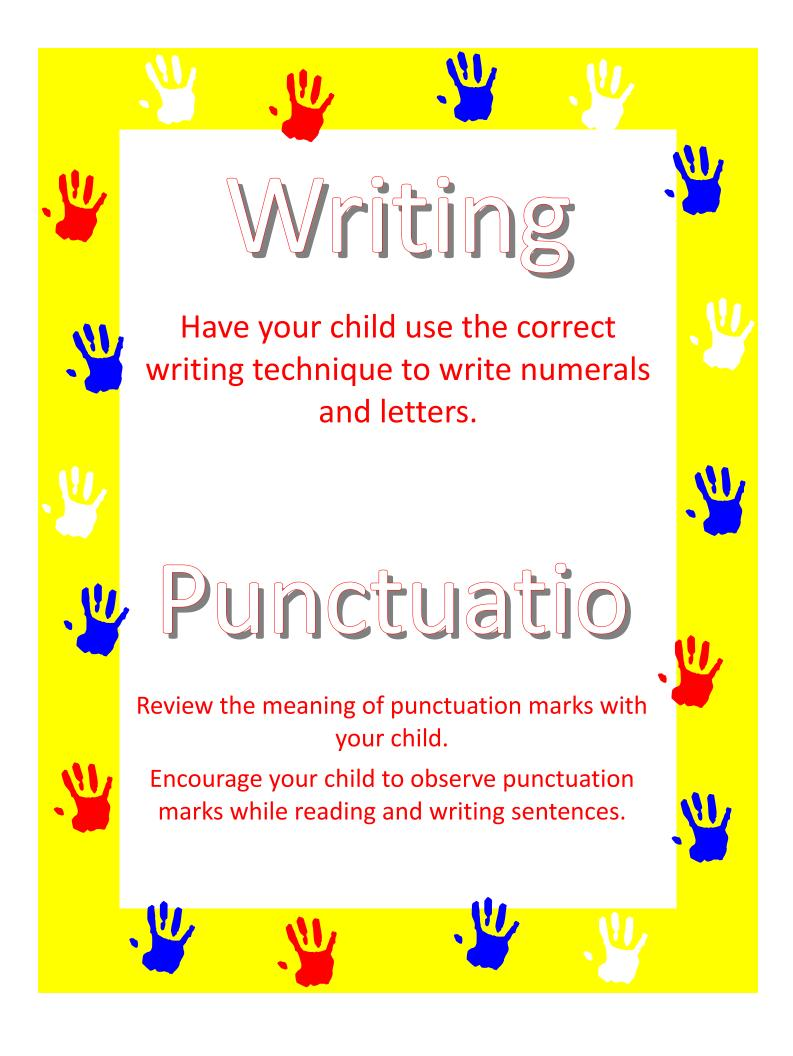


									0
1	2	3	4	5	6	7	8	9	10
11	12	13	14	15	16	17	18	19	20
21	22	23	24	25	26	27	28	29	30
31	32	33	34	35	36	37	38	39	40
41	42	43	44	45	46	47	48	49	50
51	52	53	54	55	56	57	58	59	60
61	62	63	64	65	66	67	68	69	70
71	72	73	74	75	76	77	78	79	80
81	82	83	84	85	86	87	88	89	90
91	92	93	94	95	96	97	98	99	100
101	102	103	104	105	106	107	108	109	110










Capitals, Lowercase Letters, and Numbers



Other things you can do over the summer with your child!

- Read to your child every day, to improve reading skills.
- Have your child read to you every day, to improve reading skills.
- Visit the local library and join the summer reading program, to improve reading skills.
- Take your child to local zoos, museums, and parks, to improve social studies and science skills.
- Make sure your child spends at least 60 minutes each day engaged in some kind of exercise, to promote health and improve gross motor skills.
- Encourage your child to read everyday material such as: cereal boxes, recipes, magazines, newspapers, billboards, and signs, to improve reading skills.
- Ask your child to help write birthday cards, grocery lists, and thank you notes, to improve writing skills.
- Have your child keep a journal of what he/she