

Songs and Fingerplays

Music Consultant Antonio Fermín, Ph.D.

No part of this publication may be reproduced in whole or in part, or stored in a retrieval system, or transmitted in any form or by any means, electronic, mechanical, photocopying, recording, or otherwise, without written permission of the publisher. For information regarding permission, write to Scholastic Inc., 557 Broadway, New York, NY 10012.

Acknowledgments and credits appear on pages 105–106, which constitute an extension of this copyright page.

Copyright © 2010 by Scholastic Inc.

All rights reserved. Published by Scholastic Inc. Printed in the U.S.A.

ISBN-13: 978-0-545-24897-6 ISBN-10: 0-545-24897-3

SCHOLASTIC, SCHOLASTIC BIG DAY FOR PREK, and associated logos and designs are trademarks and/or registered trademarks of Scholastic Inc.

1 2 3 4 5 6 7 8 9 10 10 18 17 16 15 14 13 12 11 10 09

Table of Contents

| Introduction | 4 |
|----------------------------------|---|
| Professional Development Article | 6 |
| The Alphabet Song | 8 |

| Look Who Came to School Today | 9 |
|---------------------------------|----|
| Ready for School | 10 |
| The More We Get Together | 11 |
| Apples and Bananas | 12 |
| Let's Wave Hello | |
| The Hokey Pokey | 14 |
| We'll Share a Treat | 15 |
| Oh, Little Playmate | |
| Me and You | 17 |
| Be a Friend | 18 |
| Bounce and Build | 19 |
| If You're Happy and You Know It | 20 |
| This Is My Family | 21 |
| Eat It Up! | 22 |
| This Is a Family | 23 |
| Mommy Took Me to the Store | 24 |
| My House | |
| Skidamarink | 26 |
| With My Family | 27 |
| On Our Camping Trip | |
| Ten in the Bed | |
| Grandma and Me | 30 |
| We're a Happy Family | 31 |
| Families | 32 |
| | |

| To Market, To Market | 33 |
|---|-----|
| Down at the Firehouse | 34 |
| Rig a Jig Jig | 35 |
| Who Am I? | |
| My Crossing Guard | 37 |
| Ten Little Firefighters | |
| I've Been Working on the Railroad | 39 |
| On the Go | |
| The Wheels on the Bus | .41 |
| Tips to Save the Earth | 42 |
| Reduce, Reuse, Recycle | |
| This Old Earth | |
| Baby Kangaroo | |
| Do You Know the Jungle Animals? | 46 |
| Rockin' Robin | 47 |
| Baby Koala | 48 |
| I Have a Little Kitten | 49 |
| There's a Hole in the Middle of the Pond. | 50 |
| Ladybug, Ladybug | .51 |
| Buzzy Bee | 52 |
| Over in the Meadow | |
| I'm a Little Frog | 54 |
| Lazy Little Caterpillar | |
| Five and Five Eggs | 56 |
| | |

2

| Making Mud Pies | 57 |
|--------------------------------|----|
| Cloud Pictures | 58 |
| Hey Diddle Diddle | |
| Let's Build a Home | |
| Here Are the Tools That We Use | 61 |
| The Hammer Song | 62 |
| What I'll Make | 63 |
| My Skyscraper | 64 |
| I Want to Be a Carpenter | 65 |
| Painting, Painting | |
| This Is My Paintbrush | |
| The Big Bass Drum | |
| Quiet Time | |
| I Have a Question | |
| Head and Shoulders | 71 |
| Let's Exercise! | 72 |
| Wash, Wash, Wash Your Hands | |
| Brush Your Teeth | 74 |
| Silly Sandwich | 75 |
| Carrots for Supper | |
| Apples | |
| We Buckle Up! | |
| 911 | |
| Traffic Light Song | |
| 2 0 | |

| Here Is My Garden | 81 |
|------------------------------|-----|
| Pick a Tomato | 82 |
| Ten Fat Peas | 83 |
| In the Sky | 84 |
| It's Raining | 85 |
| Mister Sun | 86 |
| Down in the Valley | 87 |
| Snowflake | 88 |
| Rain | 89 |
| Whether the Weather | 90 |
| Can We Go Out? | 91 |
| Seasons | |
| Take a Trip | 93 |
| I'm Moving Tomorrow | |
| Sally Go 'Round the Sun | 95 |
| The Swimming Lesson | |
| Oh, Yes I Can! | |
| Stepping Over Step Stones | 98 |
| See Me Do It! | |
| If You Know Your Letters Now | 100 |
| Just Keep Going On | 101 |
| This Is the Way I Do It! | |
| Here Are My Ten Fingers | |
| Small Packages | |
| 0 | |

Acknowledgments 105 Index 107



Introduction to Songs and Fingerplays

Promoting Learning Through Musical Experiences

Young children delight in expressing themselves through song, rhyme, and movement. When you incorporate songs and fingerplays in daily classroom activities, you engage children in a shared experience that builds learning, active participation, and enjoyment.

Integrating songs and fingerplays into daily instruction also enables learners to use their brains and bodies in meaningful and fun ways. These experiences contribute to the development of essential skills.

Oral Language

- Age-appropriate and theme-aligned selections introduce new words and build vocabulary.
- Recordings and teacher modeling present fluent language models for children to follow.

Auditory Discrimination

- Repetition of rhymes and motions improves auditory memory.
- Repeated listening helps children compare and contrast sounds.
- Frequent opportunities to participate develop children's sense of rhythm and rhyme.

Large and Small Motor Skills

- Practicing hand and finger movements develops precision of fine motor skills.
- Deliberate large body movements encourage children to explore their physical space as they develop gross motor skills.

Singing and Moving Throughout the Day

Songs and Fingerplays selections are theme-aligned and integrated throughout *Big Day* instruction and daily routines.

- Two selections each week are referenced in the *Teaching Guides* as part of alphabet knowledge Big Experiences. The word exemplars in these selections provide opportunities for children to hear, produce, and identify target letter-sounds.
- A third selection each week may be used after rest time in full-day classrooms, to help focus and energize children before their next activity.

Children will enjoy repetition of favorite songs and fingerplays during morning Meet and Greet routines, transition times, play time, or any time. Provide many opportunities to revisit children's favorite selections, and encourage them to experiment with music concepts, including volume, pitch, and tempo.

Flip Book Organization and Features

Songs and Fingerplays is a flip book; on one side you will find the collection of English songs and fingerplays. When you flip the book over, you will find the Spanish songs and fingerplays.

Song pages feature music notation with the vocal melody and chords to facilitate performance. Superscript letters in the notation correspond to related movement instructions below. Fingerplay pages feature art that depicts the movements.

Using the Recording

The songs in this collection are also available on the *Songs and Fingerplays* CD. Use the recording to introduce and teach songs, as well as to accompany children's singing. Recorded selections represent a diverse group of performers, instruments, and styles to build children's appreciation of many types of music.



5

Music in the Preschool Classroom

by Dr. Antonio Fermín

Nurturing a Love of Music

Integrating music throughout your children's PreK day provides experiences that help children build social skills, fine and gross motor skills, confidence, and enjoyment of school and each other. Through many opportunities to enjoy music with others, you nurture children's love of music-making and sharing.

You Can Teach Songs and Fingerplays

Many teachers approach music and movement with concerns about their ability to sing and to teach music. The good news is that the children are naturally drawn to participate in music and movement. If you display enthusiasm about song and fingerplay selections, children will tend to follow suit, and wholeheartedly join in. In addition, you can rely on the song recordings to introduce the melodies and rhythms to the class.

Developing Children's Musical Abilities

Begin early in the year by modeling for children the difference between speaking and singing. This simple contrast will support them in the early stages of their vocal development. To complement their efforts, play a recording of the song, and invite children to clap along.

You can help establish the building blocks of musical enjoyment and proficiency by building children's awareness of a few basic elements, and providing repeated opportunities for practice.

Steady Beat and Rhythm Preschoolers can keep a steady beat, and you can nurture this ability through having children identify and practice clapping the beat. Help children by gently patting the beat on their shoulders, or mirror you as you clap.

Encourage children to participate in "guess the song" by clapping a song's rhythm. Children should be able to recognize a familiar selection simply from hearing its clapped rhythm. Then, ask children to step the beat and clap the rhythm after you model an example:

| RHYTHM | |
|--------|--|
| | Mary had a little lamb, little lamb, little lamb |
| BEAT | |

Practice patterns by providing rhythm instruments and short rhythm patterns for children to echo. Let children invent their own patterns for you and others to echo.

Reflect Musical Elements and Expression Through Movement You can use movement to make children aware of musical elements and to help them show what they hear. Children can reflect *tempo*, or the speed of the beat, by moving slowly to a slow beat, and speeding up when they hear a change. Children can use their bodies to reflect how *melody* moves high and low. Engage them in movement, moving hands, arms, or whole bodies up when the melody rises, and low when it descends. Lastly, children love to show *loud* and *soft*. They can softly tiptoe when music is soft and make bold, spirited movements when music gets louder.

Most importantly, give children frequent opportunities to express themselves through music and movement. Try performing the same song in a range of dynamics, from soft to loud, or, for example, in the case of a march, step softly as if the parade were far away, then louder as it approaches, then very loud as it reaches the end of the parade. Working with such varieties of *loud-soft* dynamics can encourage children's emotional expression and sensory imagery. Let them experiment with the musical elements of fast/slow, loud/soft, and others, and encourage individuals to develop their own ideas and lead others in performance.

Teaching Songs and Fingerplays: A Five-Day Plan

Preparation: For best results, practice the selection and movements ahead of time, so you can be a consistent model for children. Use the song recordings to learn the melodies.

- **Day 1:** Model the fingerplay or play the song recording. Invite children to do some of the movements with you, and join in on repeated words or the chorus as they are ready. Explain meanings of words as needed.
- **Day 2:** Model again, reviewing the motions and inviting children to join in on the words and motions as they are able. Some selections will take longer for children to learn than others. Applaud their efforts and, if necessary, provide suggestions for focusing on repeated sections or the simplest parts of selections.
- Day 3: Continue having children practice putting words and motions together.
- **Day 4:** Children are becoming more expert. Work on performing with expression, varying loud/soft, clapping the beat, adding instruments, and expressive movement.
- **Day 5:** Invite small groups to lead the class in performing the selection. Repeat, giving all children an opportunity to be in the lead group.


The Alphabet Song





Look Who Came to School Today

Sing to the tune of "London Bridge"



Actions



Song

Fingerplay

Ready for School



Two little houses closed up tight. (*make two fists*)



Open the window and let in light. *(open fists)*



Ten little children tall and straight.

(hold up ten fingers)



Ready for school at half past eight. (*"walk" pointer and big finger on opposite arm*)

The More We Get Together

Song

Traditional



Actions

- a) sway from side to side
- **b)** point to self
- *c)* point outward

Additional Verses

The more we play together . . . The more we work together . . .



Apples and Bananas

Traditional



Action

a) tap head three times

Additional Verses and Actions

I like to ate, ate, ate ay-ples and ba-nay-nays . . . (*tap shoulders three times*)

I like to eat, eat, eat ee-ples and bee-nee-nees . . . *(clap hands three times)*

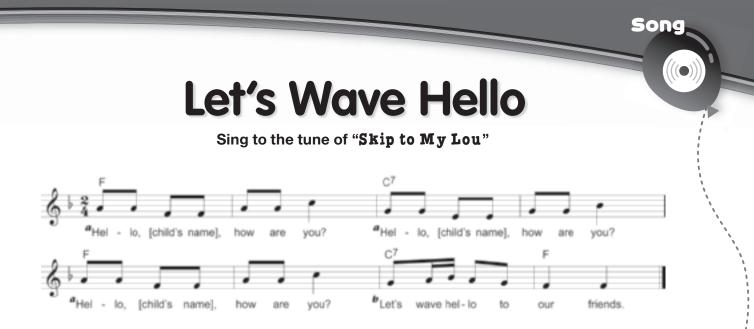
I like to ite, ite, ite i-ples and by-ny-nys . . . *(tap head three times)*

I like to ote, ote, ote oh-ples and bo-no-nos . . . *(tap shoulders three times)*

I like to oot, oot, oot oo-ples and boo-noo-noos . . . *(clap hands three times)*

I like to eat, eat, eat apples and bananas . . . *(tap head three times)*





Actions

a) pretend to shake someone's hand **b)** wave hello



The Hokey Pokey Traditional F7 You put your right hand in, right you put your right hand shake bout in and you ił, all а

Actions

Po

Song

Follow directions given in lyrics.

you

turn

your - self

Additional Verses

key, and



10

round.

à

That's

what

hand

12.

You

out.

do

You put

the Ho

B ø

bout.


your

key

.

We'll Share a Treat

Sing to the tune of "On Top of Old Smokey"



Actions

a) smile and hold hand out toward child whose name is sung

b) hold both palms up and shrug

Additional Verses and Actions

We'll peel a ripe orange.
(pretend to peel an orange)
It's easy to share.
We'll split it in slices
(pretend to pull apart orange slices and give the "slices" to children)
To show we all care.

σ

Then after our snack time We'll work and we'll play. We'll act out a story That we read today! (*pretend to read a book*) Song

Oh, Little Playmate



Actions

Song

- **a)** point to self
- **b)** hold up three fingers
- *c)* "walk" pointer and big finger up opposite arm
- *d)* slide fingers down arm
- *e)* hug self and sway from side to side



Me and You

Invite children to choose a partner with whom to play this game. Tell children to use the subject "he" if their partner is a boy or "she" if their partner is a girl. Partners face each other and mirror the actions of the other.

Who's that person in the mirror? (He/She) looks a lot like me!

(point to face)







A dest

If I lift my arm and wave, (wave)

(He/She) does, too, you see?

If I stomp my feet, one, two, (stomp feet)

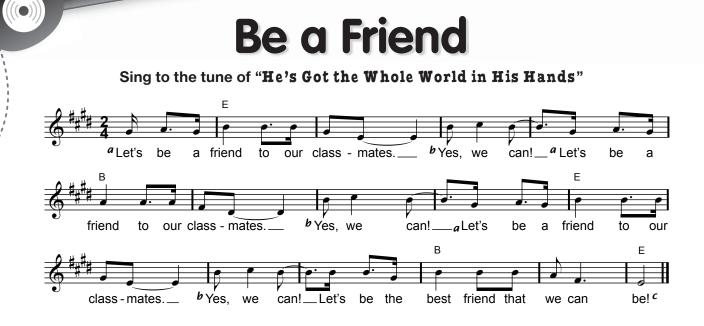
Look at what (he/she) will do!





If I turn, then (he/she) does, too. (turn in place)

Oh, that person must be YOU! (point to other person)



Actions

Song

a) hold arms out at sides with palms forward
b) nod head and smile
c) clap twice

Additional Verse and Actions

Let's read a book with our classmates. (*pretend to read*) Yes, we can! (*nod head and smile*)

(Repeat twice)

Let's be the best friend we can be! *(clap twice)*



Bounce and Build

Bounce the ball.

(pretend to bounce a ball)

Bounce with me. (point to self)

Bounce it, bounce it,

(pretend to bounce a ball twice)

1, 2, 3! (count from 1 to 3 on fingers)



Bounce and build

(pretend to bounce a ball, then pretend to place a brick)

You and me.

(point outward, then to self)

Bounce it, build it,

(pretend to bounce a ball, then pretend to place a brick)

1, 2, 3! (count from 1 to 3 on fingers)



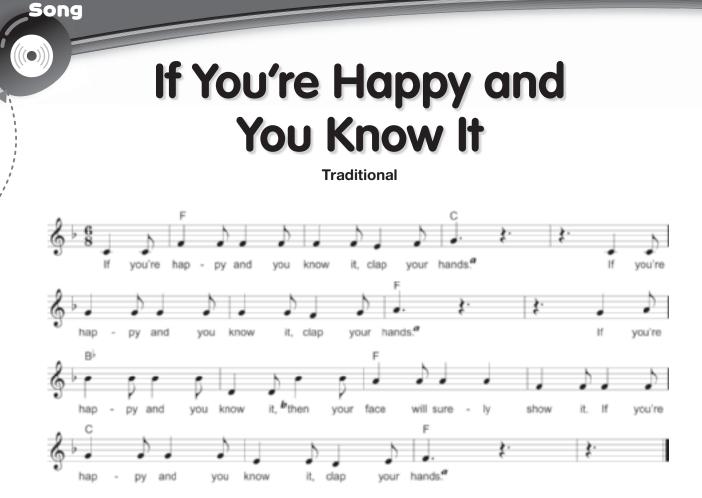
Build a house. (pretend to place a brick)

Build with me. (point to self)

Build it, build it, (pretend to place one brick, then another)

1, 2, 3! (count from 1 to 3 on fingers)





Actions

a) clap hands twice*b*) point to face

Additional Verses and Actions

If you're happy and you know it, stomp your feet . . . (*stomp feet twice*)

If you're happy and you know it, shout "Hurray!" . . . (*shout "Hurray!*")

If you're happy and you know it, do all three . . . (*clap hands, stomp feet, shout "Hurray!*")





Fingerplay

This Is My Family

by Linda Nuñez

This is my family

(open arms wide)

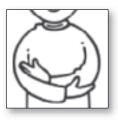
And this is my house. (draw a square in the air with both pointer fingers)

This is my cat

(pretend to hold and pet a cat)

And this is my mouse. (pretend to hold a mouse in the palm of one hand)





This is the baby

(pretend to cradle a baby)

And this is her cup. (pretend to drink from a cup)

This is my brother

(raise hand over head to show big brother)



And this is his pup. (make patting motion at waist level with hand)




This is my mom (hold out one hand, palm facing up)

And this is my dad. (hold out other hand, palm facing up)

> This is my family (open arms wide)

And I am glad. (point to mouth and smile)






Song

Eat It Up!

Sing to the tune of "Row, Row, Row Your Boat"



Actions


;;

a) pretend to stir a pot **b)** pretend to eat with a spoon *c)* pat belly

Additional Verse and Actions

Bake, bake, bake the bread, Daddy roll the dough. (pretend to use a rolling pin) Eat, eat, eat it up, (pretend to eat a piece of bread)

See how much I grow! (raise hand over head)



Fingerplay

This Is a Family

This is a family. Let's count them and see (hold up one hand and spread fingers)



How many there are (count each finger—1, 2, 3, 4, 5)

And who they can be.

This is the mother (touch pointer finger)





This is the father (touch big finger)

Who is lots of fun.

This is the sister. (touch ring finger) She helps and she plays.





This is the baby. (touch pinky)

He's growing each day.

Why it's Jackie, the dog.

But who is this one? (touch thumb)

He's out there alone.





He's chewing a bone. (wiggle thumb)

Who cares for everyone.




Song

Mommy Took Me to the Store

Sing to the tune of "Pop Goes the Weasel"

New Words by Fran Avni



Actions

a) hold up foot and point to it (*Repeat chorus*) **b)** pretend to put money in a bag c) hold up three fingers d) make a funny face *e)* run in place Can I get another pair **f)** pretend to tie shoelaces Of furry, fuzzy slippers? (hold out hands palms up) (Repeat chorus)

Additional Verse and Actions

How much are those rubber boots, The ones with shiny zippers? (pretend to zip boots on feet)

My House

Here are the windows

(draw a square in the air with both pointer fingers)

Here is the door. (make "U" shape with pointer fingers and thumbs)

Come on in, I'll show you more. (motion with hand for someone to follow)



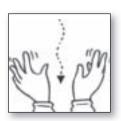
Fingerplay



Here is the kitchen, The living room, too. A bathroom, a hallway, and a room for you!

(count on fingers as you say "kitchen," "living room," "bathroom," and "hallway"; point outward on "you")





An attic, a chimney,

(point pointer finger toward sky; flutter fingers and move hands up to indicate smoke)

And a roof above. (touch fingertips over head)

My house is a home, 'cause it's filled with love! (point to self on "my," then hug self)





Song



Actions


- *a)* put right elbow in left hand, wiggle right-hand fingers
- *b)* put left elbow in right hand, wiggle left-hand fingers
- **c)** point to self
- **d)** hug self
- *e)* point outward
- *f)* form a circle above head with arms, lean left
- *g)* keep circle above head, stand straight
- *h)* keep circle above head, lean right

i) sweep arms around and form a new circle above head



With My Family

Sing to the tune of "The Muffin Man"



0

Actions

a) pretend to eat with a fork*b)* outstretch arms

Additional Verse and Actions

I read with my family every day, (pretend to read a book)

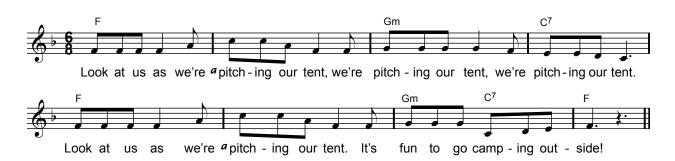
Every day, every day. I read with my family every day, (pretend to read a book)

That's what I like to do. (*outstretch arms*)

Song

On Our Camping Trip

Sing to the tune of "Here We Go 'Round the Mulberry Bush"



Action


a) make upside-down "V" by holding hands rigid and touching fingertips in front of chest


Additional Verses and Actions

Look at us as we're taking a hike . . . (*walk in place*)

Look at us as we're sleeping at night . . . (press hands together, close eyes, and tilt head on hands)

Look at us as we're cooking the eggs . . . (*pretend to scramble eggs in a pan*)

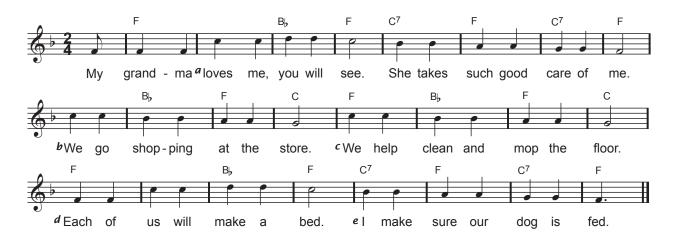




Song

Grandma and Me

Sing to the tune of "Twinkle, Twinkle Little Star"



Actions

- a) point to self
- **b**) pretend to push shopping cart
- *c)* pretend to mop the floor
- *d)* pretend to make a bed *e)* pretend to put dog food in a dish

Additional Verse and Actions

All our chores have just been done. Now it's time to have some fun. We read stories at the park. (*pretend to read a book*)

We play games until it's dark. (pretend to play a board game such as checkers)

My grandma loves me, as you see. (*point to self*)

She takes such good care of me.



We're a Happy Family

I love Mommy, she loves me. (point outward; point to self)

We love Daddy, yes siree. (nod head)

He loves us and so you see (outstretch arms) We're a happy family.

(hug self)





I love Baby, he loves me (point outward; point to self)

We love brother, yes siree. (nod head)

He loves us and so you see (outstretch arms)

We're a happy family. *(hug self)*

I love Auntie, she loves me

(point outward; point to self)

We love Uncle, yes siree. (nod head)

He loves us and so you see (outstretch arms)

We're a happy family. (hug self)



Fingerplay

Families

We all live in families,

(outstretch arms)

You and me.

(point outward on "you" and to self on "me")


What kinds of families?

(hold hands out with palms facing up)

Let me see!

(place pointer finger on cheek, and tilt head to side in "thinking pose")





Some are very small. (hold hands close together to show "small")

Some are mostly tall. (rotate hands and move them apart to show "tall")

Some serve guacamole.

(pretend to hold a fork in left hand and "eat" with it)

Some love ravioli!

(pretend to hold a fork in right hand and "eat" with it)





But no matter what, You have a family! (stretch arms up over head)

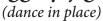
To Market, To Market

Mother Goose



To market, to market, to buy a fat pig, *(outline a large belly in front of stomach with hands and arms)*

Home again, home again, jiggety-jig;







To market, to market, to buy a fat hog, *(outline a large belly in front of stomach with hands and arms)*

Home again, home again, jiggety-jog;







To market, to market, to buy a plum bun, (pretend to hold a bun and bite into it)

Home again, home again, market is fun!


(jump and raise both fists in the air)



Down at the Firehouse

Sing to the tune of "**Down by the Station**," original words and music by Lee Ricks and Slim Gaillard.

New words by Jean Warren

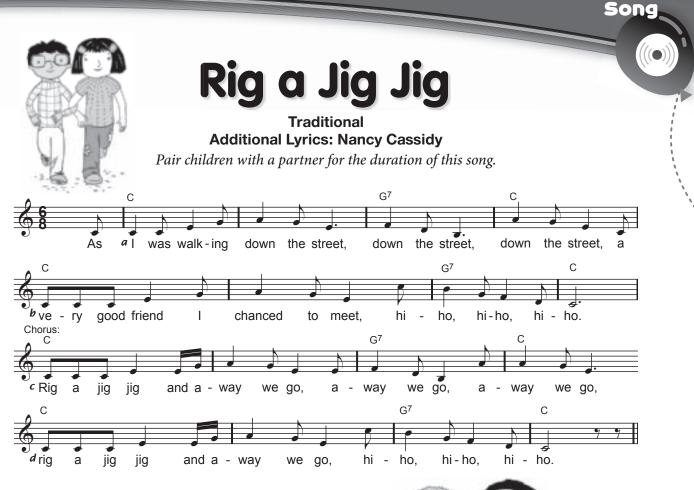


Actions

Song

- *a)* draw a square in the air with both pointer fingers
- **b)** pretend to rub sleep from eyes
- *c)* point to clothes
- *d)* pretend to hang up clothes
- e) look surprised, then pretend to dress quickly
- f) tap on boots, clothes, and head, then clap
- **g)** take three steps forward





Actions

- **a)** walk in place
- **b)** wave hand to say "hello"
- *c)* link arms with partner—walk in a counterclockwise circle
- *d)* unlink arm and link opposite arm with partner—walk in a clockwise circle until returning to starting place

Additional Verses and Actions

We clapped our hands and stomped our feet, *(clap hands and stomp feet)*

Stomped our feet, stomped our feet, *(stomp feet twice)*

We clapped our hands and stomped our feet, Hi-ho, hi-ho, hi-ho.

We jumped up high and came back down, *(jump)*

Came back down, came back down, We jumped up high and came back down, *(jump)*

Hi-ho, hi-ho, hi-ho. (*Repeat chorus*) We climbed on a train and tooted the horn,

(pretend to tug on a horn) Tooted the horn, tooted the horn, (pretend to tug on a horn twice more)

We climbed on a train and tooted the horn, Hi-ho, hi-ho, hi-ho.

Kissed my ma and hugged my pa, (blow a kiss and pretend to hug someone)

Hugged my pa, hugged my pa, Kissed my ma and hugged my pa, (blow a kiss and pretend to hug someone)

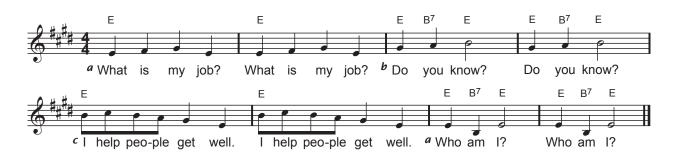
Hi-ho, hi-ho, hi-ho. (*Repeat chorus*)

Use with Theme 3, Week 1 35

Song

Who Am I?

Sing to the tune of "Are You Sleeping?"



Actions

- *a)* hold out hands in a questioning gesture and raise eyebrows
- **b)** point outward
- c) feel pulse on wrist

Additional Verse and Actions

... I help tend a garden ... (pretend to dig a hole)





My Crossing Guard

Gary is my crossing guard.

(hold hand up, pretending to stop cars)

He stands near my school gate.

(fold arms and stand still)





He helps the children cross the street (hold one hand up to "stop cars," and motion with the other for children to "cross the street")

While cars must stop and wait.

(pretend to hold a steering wheel still)





He always says, "Good morning." (pretend to nod head while holding the brim of a cap)

I smile and say, "Hello." (smile and wave)

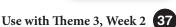




I safely walk across the street (walk in place)

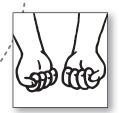
Then off to school I go!

(wave good-bye)



Ten Little Firefighters

Traditional



Ten little firefighters sleeping in a row.

(turn palms up, make fists with both hands)

Ding, ding goes the bell,

(pretend to ring a bell)





And down the pole they go. (pretend to hold a fire pole with both hands)

Off on the engine, oh, oh, oh.

(pretend to turn a steering wheel)





Using the big hose, so, so, so. (hold an imaginary hose and "spray" it from side to side)

When all the fire's out, home so slow.


(pretend to turn a steering wheel slowly)





Back in bed, all in a row. (turn palms up, make fists with both hands)





Actions

a) pretend to tug on an imaginary horn*b)* cup ear and pretend to listen

On the Go

Here are people on the go. They are walking to and fro!

("walk" pointer and big fingers on back of opposite arm)

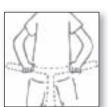




How can I get from here to there (point at feet, then point outward)

When there's traffic everywhere?

(turn up palms)



Should I ride a bike or bus (pretend to grab handlebars)

> Which can fit a group of us? (pretend to sit)



Here are people on the go. They are walking to and fro!

("walk" pointer and big fingers on back of opposite arm)





Helicopters in the air,

(twirl pointer finger in the air)

Trucks and cabs are everywhere. (swivel head from left to right)



Cars are honking in the street.

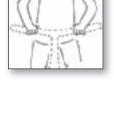
(pretend to honk a car horn with palm of hand)

Friends will stop to hug and meet!

(hug self)








The Wheels on the Bus

Traditional



Action

a) hold out pointer fingers and roll arms in a circular motion

Additional Verses and Actions

The money on the bus goes clink, clink, clink... (*move hand as if dropping a coin*)

The driver on the bus says, "Move on back!" . . . (*point thumb over shoulder*)

The doors on the bus go open and shut . . . (rotate forearms inward and outward to mimic bus doors)

The people on the bus go bumpety-bump . . . (move up and down with whole body)

The baby on the bus goes "Waaah, waaah, waaah, waaah!" . . .

(rub eyes as if crying)

The wipers on the bus go swish, swish, swish... (*arc hands left and right together*)

The wheels on the bus go round and round . . . (hold out pointer fingers and roll arms in a circular motion)



Song

Tips to Save the Earth



Here are tips to save the Earth:

(make a large horizontal circle with arms)

Don't let faucets drip.

(shake head and move pointer finger back and forth)



Walk more on a trip! (walk in place)



Turn off lights when leaving rooms. (pretend to turn off a light switch)



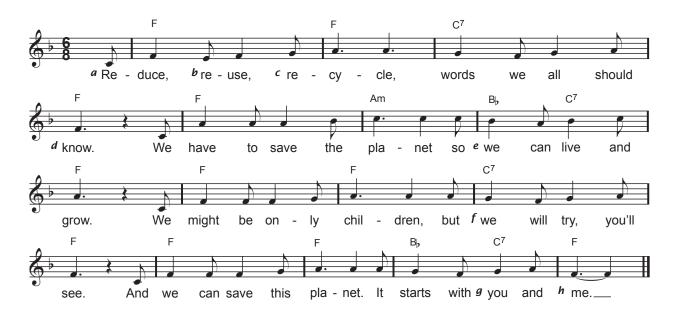
Pick up trash and throw it out. (pretend to pick up and throw out trash)

It's the only way. You can make a difference. (point outwards)

Each and every day! (outstretch arms)

Reduce, Reuse, Recycle

Sing to the tune of "The Eentsy, Weentsy Spider"



Actions

a) hold up one finger b) hold up two fingers c) hold up three fingers d) point to top of head with pointer finger e) crouch down and then rise up into a full stretch with hands over head f) put hands on hips and nod head g) point outward h) point to self TRASH CANS & BOTTLES PAPER

Song

Song

This Old Earth

Sing to the tune of "This Old Man"



Actions

TM & @ Scholastic Inc. All rights reserved.

a) make a large horizontal circle with arms *b)* pretend to pick up trash and dump it in a trash can *c)* clasp left hand with right and pretend to "shake hands"



Baby Kangaroo

Jump, jump, jump goes the big kangaroo.

(jump once for each "jump")






I thought there was one, but I see there are two.

(hold up one finger, then hold up two fingers)

In mother's pouch, the baby takes a ride. (hold pointer and big fingers behind closed fingers of opposite hand)




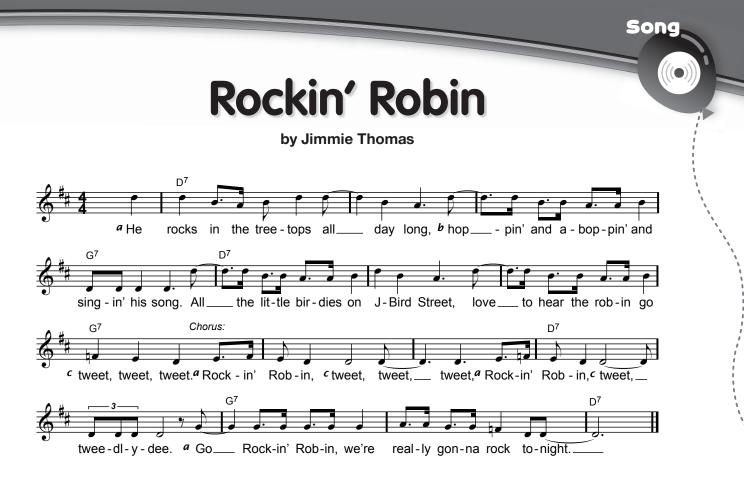


Song

Do You Know the Jungle Animals?

Sing to the tune of "London Bridge"





Actions

a) rock left and right **b)** hop forward, then backward *c)* hold hand next to mouth and open and close it like a beak


Additional Verse and Actions

Every little swallow, every chickadee, (hook thumbs and flap hands like a bird's wings)

Every little bird in the tall oak tree. The wise old owl, the big black crow, (use hands to make circles, or "eyeglasses," around eyes)

Flappin' their wings singin' go bird, go. (bend arms at elbows and flap them like wings)

(Repeat chorus)



Baby Koala



Here is baby Koala

(make a soft fist)

Resting in a tree. (place palm of other hand under fist)





This is Koala's home. (rock palm and fist back and forth)

It's where she likes to be. (pull palm and fist close to chest, near heart)





Now the sun is gone,

(raise arms in a circle overhead and then lower them)

And so she sleeps like this.

(roll hand into a soft fist)





Sleep, baby Koala.

(press hands together, close eyes, and tilt head against hands)


Here's a little kiss!

(make a soft fist and kiss it)



I Have a Little Kitten

Sing to the tune of "Sing a Song of Sixpence"



Actions

a) pretend to pet a kitten held in arms

b) run in place

c) shake hand over floor while moving it slowly from left to right


d) make mouse ears by holding pointer fingers against side of head; run in place

Use with Theme 4, Week 2 49

Song

There's a Hole in the Middle of the Pond

Traditional



Actions

5ong

a) use arms to make a large circle in front of body *b)* touch center of circle with one pointer finger *c)* re-form circle

Additional Verses and Actions

There's a log in the hole in the middle of the pond . . .

(bend one elbow and bring bent arm forward to show the "log"; repeat Actions a, b, and c)

There's a bump on the log in the hole in the middle of the pond . . .

(hold out one fist to show the "bump"; bring bent arm forward and place fist on top of the "log"; repeat Actions a, b, and c) There's a frog on the bump on the log in the hole in the middle of the pond . . .

(hold out one fist to show the "frog"; bring bent arm forward and make fist "hop" once before landing on the "log"; repeat Actions a, b, and c)

There's a hole, there's a hole, There's a hole in the middle of the pond. (*repeat Actions a, b, and c*)



Ladybug, Ladybug



Ladybug, Ladybug,

(make a fist with pointer and big fingers held out in a "V" shape)

Where will you land?

(hold hands palms up)






Will you rest on my nose?

(point to nose)

Will you rest on my hand?

(point to hand)





Ladybug, Ladybug, (make a fist with pointer and big fingers held out in a "V" shape)

Where did you go? (hold hands palms up)





Did you land on my head?

(place one hand on top of head)

No! You're on my toe!

(crouch down and point to toe)




Use with Theme 4, Week 3 51

Song

Buzzy Bee

Sing to the tune of "Do Your Ears Hang Low?"



Actions

a) rub each arm up and down with opposite hand
b) make a small oval shape in front of chest with hands
c) hold arms out by side; bend side-to-side from waist as if "flying"
d) pretend to eat honey with a spoon
e) trace a wavy stripe in the air from left to right with pointer finger





Song **Over in the Meadow** Traditional С G Ο the _ ver in mead - ow. in the sand. in the sun. lived an С G С tur - tle a one. tle lit - tle old mo - ther tur and her G 'Dig," said the mo - ther. "We the a one. So, they dig,' said С G С

Action

dug

a) hold up one finger

Additional Verses and Actions

all

(Hold up appropriate number of fingers when each number is sung.)

day.

in

the

sand.

in

the


- ...where the stream runs blue, lived an old mother fish and her little fishies two. "Swim,"... So they swam all day where the stream runs blue.
- 3. ...in the wide oak tree, lived an old mother owl and her little owls three. "Whoo,"...So they whooed all day in the wide oak tree.
- 4. ...by the old barn door, lived an old mother rat and her little ratties four. "Gnaw,"...So they gnawed all day by the old barn door.
- 5. ...in a snug beehive, lived an old mother bee and her little bees five. "Buzz,"...So they buzzed all day round the snug beehive.
- 6. ...in a nest made of sticks, lived an old mother crow and her little crows six. "Caw,"...So they cawed all day in the nest made of sticks.

7. ...where the grass grows so even, lived an old mother frog and her little froggies seven."Jump,"...

So they jumped all day where the grass grows so even.

sun.

- So they basked all day by the old mossy gate.
- ...in the pond by the pine, lived an old mother duck and her little ducklings nine. "Quack,"... So, they quacked all day in the pond by the pine.
- 10. ...in a cozy, wee den, lived an old mother beaver and her little beavers ten. "Build,"... So they built all day near the cozy, wee den.



TM & @ Scholastic Inc. All rights reserved.

Song

I'm a Little Frog


Sing to the tune of "I'm a Little Teapot"

Have children sit on the floor with their knees bent and feet on the floor in front of them.



Actions

a) wrap arms around knees and sway from side to side
b) lie on back and wriggle torso
c) sit up
d) one at a time, stretch legs out
e) move onto feet (in a crouching position)
f) pretend to hop like a frog



Lazy Little Caterpillar



Here is little caterpillar.

(wiggle pointer finger)

Look at how he creeps. (place pointer finger on opposite arm and inch it along)





He spins himself a blanket. (rotate pointer finger)

Look at how he sleeps!

(rest pointer finger on opposite palm and cup hand around it)





Lazy little caterpillar (press hands together, close eyes, and tilt head against hands)

Wakes up with a sigh. (open eyes, stretch, and take a deep breath)






Now he has two large wings. (hold up two fingers)

(place hands on waist and flutter arms as if a butterfly)




Five and Five Eggs



Five and five eggs,

(hold left hand by left shoulder with fingers spread, hold right hand by right shoulder with fingers spread)

That makes ten. (bring hands next to each other)






Sitting on top (make fists with both hands and place one over the other one)

Is mother hen.

Crack! Crack! Crack! (clap hands three times)





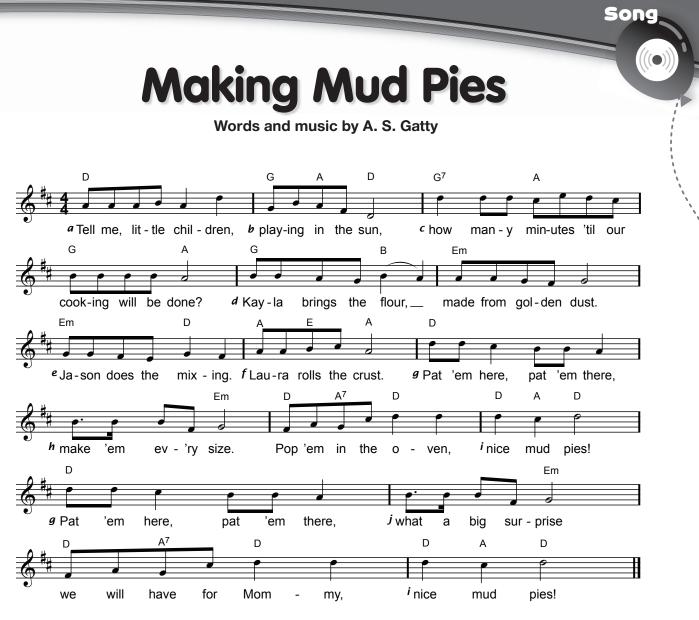
What do I see? *(circle pointer fingers and thumbs around eyes)*

Ten fluffy chickens

(wiggle all ten fingers)



As yellow as can be!



Actions

- *a)* cup ear
- *b*) *draw a circle overhead with pointer fingers*
- *c)* pretend to look at a watch
- *d)* pretend to carry something heavy
- e) make mixing movements with hands
- *f)* pretend to use a rolling pin
- g) pretend to pat "dough"
- h) move hands apart to show different sizes
- i) rub belly
- *j)* jump in place with hands over head and feet apart



Cloud Pictures





Fingerplay

Look up at the sky (look up and point to sky)

And what do you see? (point to eyes)

Clouds moving slowly Above you and me.

(move arm in an arc overhead)

Clouds shaped like puppies Are running so free. (slowly trot in place)

Clouds shaped like kittens (pretend to hold and pet a kitten)

Above you and me.

(move arm in an arc overhead)

Clouds shaped like muffins

(cup hands together, as if holding a muffin)

And ships on the sea.

(make an "ocean wave" motion with one hand)

Clouds shaped like faces

(point to face)

Above you and me.


(move arm in an arc overhead)






Actions

- *a)* jump once in place
- *b)* pretend to play a fiddle
- *c)* make a fist with one hand and move other hand up and over it
- *d*) hold stomach and pretend to laugh
- *e)* use pointer and big fingers on both hands to show "running away"



Let's Build a Home



Let's build a home

(draw a square in the air with both pointer fingers)

That's nice and new: A home for me.

(point to self)

A home for you.

(point outward)



We'll build with bricks,

(pretend to stack bricks on the floor)

We'll build with wood. (pretend to hammer a nail)

We'll build a home in Our neighborhood.





(hold hand flat, palm down, and arc it from left to right)



We'll talk and read (pretend to read a book and turn a page)

Or play all day (jump up and down with excitement)

In our new home

(hug self)

Where we will stay. (one at a time, plant feet firmly on ground)





Here Are the Tools That We Use

Sing to the tune of "Skip to My Lou"



Actions

a) pretend to hold a needle in one hand and thread in the other hand

b) hold up three fingers in quick successionc) pretend to sew

Additional Verse and Actions

Here's a hammer and some nails. (pretend to hold a nail and carefully hammer it)

We'll build a boat and sew sails. When done, we'll go look for whales! (hold hand above eyes like a visor as if looking for something)

Here are the tools that we use.



Song

Song

The Hammer Song Traditional F C7 F a one Jen - ny works with ham-mer, ham-mer, one ham - mer. one F F C7 F

ham - mer.

Then

she

works

with

b two.

Actions

TM & @ Scholastic Inc. All rights reserved.

Jen -

ny

a) move one fist up and down like a hammer*b)* hold up two fingers

with

one

Additional Verses and Actions

works

Jenny works with two hammers, (move both fists up and down like hammers)

Two hammers, two hammers. Jenny works with two hammers. Then she works with three. *(hold up three fingers)*

Jenny works with three hammers . . . (*move both fists and lift one foot up and down like hammers*) Then she works with four. (*hold up four fingers*)

Jenny works with four hammers . . . (*move both fists and lift both feet up and down like hammers*) Then she works with five. (*hold up five fingers*)

Jenny works with five hammers . . . (move both fists, lift both feet, and move head up and down like hammers) Then she goes to sleep. (press hands together, close eyes, and tilt head against hands)



What I'll Make



I'll make my house with this small box.

(make "U" shape with pointer fingers and thumbs)



I'll make my garden using rocks.

(cup one hand and pretend to pick rocks from it and place them on the ground)



I'll cut green paper for my tree.

(make cutting motion with pointer and big fingers)



I'll use some clay for making me!

(pretend to mold clay with hands and point to self on "me") **Song**



Actions

- *a)* hold hands flat and slowly move them up to show something getting bigger
- *b)* place hands on hips and nod head
- *c)* place one hand on top of the other hand, as if stacking blocks
- *d*) stand on tiptoe and reach up over head

Additional Verse and Actions

Can you see it? Can you see it? (hold one hand above eyes like a visor and look up)

Way up high. Way up high. (stand on tiptoe and reach up over head)

Up above the treetops. Up above the treetops.

(hold arms out at sides with elbows bent and hands above head, spread fingers to imitate tree branches)

Where birds fly. Where birds fly. (hook thumbs and flap hands like a bird's wings)

I Want to Be a Carpenter



I want to be a carpenter And work the whole day long. (pretend to hammer something)

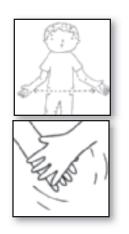
I'll use a great big box of tools, My arms are very strong.

(flex arms to show "muscles")



I'll saw and saw and saw the boards, And cut them all in two.

(make a sawing motion with hand and forearm)



Little, big, and medium-sized, All kinds of boards will do.

(hold palms facing inward—move them apart to show "big," then move closer to show "medium-sized")

I'll sand and smooth and work the boards, For every one is rough.

(place right palm on top of left palm and make a sanding motion)

Back and forth I will sand them all, Until they're smooth enough.

(continue sanding motion)

I'll measure them and measure them, Each one down to a T.

(pretend to use a tape measure)

And then I'll start to build a house, For me up in a tree!

(use both pointer fingers to trace the outline of roof and house)



Painting, Painting Sing to the tune of "Sailing, Sailing" F С С *a* Pain ting, pain - ting, I oh, how love to paint. I G7 G G7 С G D7 b paint_ clouds the sky and and sun, and cpaint_ the bir-dies, by one. one С F С Pain - ting, pain - ting, d pain - ting I the trees ground. and B7 С G7 Dm С С

Actions

to ^emix

the

love

Song

a) pretend to hold a paintbrush and move arm up and down

and watch f my

b) hold hand over head and pretend to paint the sky, including a circle for the sun

brush

swirl round

and

round.

c) pretend to paint small birds by tracing V's in the air

d) "paint" one stroke up high and one stroke down low

e) pretend to mix paint

f) hold out "paintbrush" and spin around once

paints



This Is My Paintbrush



This is my paintbrush, soft and new.

(pretend to hold a paintbrush in one hand and feel its tip with the other)



This is my easel, square and blue. (make "U" shape with hands)



Here are my paint cans in a row. (pretend to tap paint cans on a table)




Here is my smock— I'm ready to go! (pretend to put on a smock)

Song

The Big Bass Drum

Traditional



Actions

a) pretend to hit an imaginary drum in time with the music*b)* slap both hands on thighs three times

Additional Verses and Actions

Oh, we can play on the little flute And this is the way we do it. (*pretend to play a flute by side of mouth*) Toot, toot, toot (*tilt head right, left, then right again*) Goes the little flute And that is the way we do it!

(pretend to play a flute by side of mouth)

Oh, we can play on the tambourine And this is the way we do it. (*pretend to shake a tambourine in the air*)

Ting, ting (slap fingers against heel of opposite hand three times)

Goes the tambourine And that is the way we do it! (*pretend to shake a tambourine in the air*)





Actions

a) hold pointer finger in front of lips *b)* fold hands in front of belly *c)* cup hand behind ear *d*) *shake head "no" while holding pointer finger and thumb slightly apart*



I Have a Question

I have a question. (point to self)

What will it be? (hold both palms up)

What do we hear with? (*cup hands behind ears*)

Kindly tell me!

(*Repeat first stanza for each of the following senses.*)



Wh (point

What do we see with?

(point to eyes)


What do we smell with? (point to nose)



What do we taste with?

(point to mouth)

What do we touch with? (point to opposite hand)






Actions

Increase tempo for each repetition.

- *a)* place hands on top of head
- **b)** place hands on top of shoulders
- *c)* place hands on knees
- d) point to toes
- *e)* point to eyes
- **f)** point to ears
- **g)** point to mouth
- h) point to nose



Let's Exercise!



The sun is up. (raise arms and make a circle above head)

It's time to rise. (pretend to rub eyes and stretch)



It's a brand new day. (hold arms out at sides with palms facing forward)

Let's exercise! (run in place)

Let's hop and jump. (*hop on one foot, then jump in place*)

Let's not just sit. (move pointer finger from side to side)

We'll stretch and bend. (stretch high, then bend down at waist)

We'll keep so fit! (flex muscles in both arms)





Let's reach up high.

(reach arms above head)



Let's go for a run.

(run in place)

We'll drink some water (pretend to drink from a cup)

When we are done! (pat belly)

Aaah!



Wash, Wash, Wash Your Hands

Sing to the tune of "Row, Row, Row Your Boat"



Actions

- *a)* pretend to wash hands
- **b)** pretend to dry each hand against opposite hand, as if it is a towel
- *c)* pretend to hang up a towel

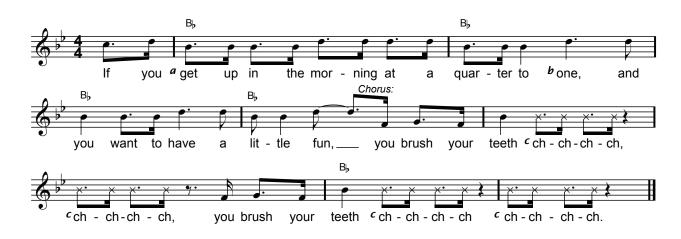


TM & @ Scholastic Inc. All rights reserved.

Song

Brush Your Teeth

Traditional



Actions

a) stretch arms out as if waking up
b) hold up one finger
c) pretend to brush teeth in time with music



Additional Verses and Actions

... at a quarter to two, (stretch arms out as if waking up, then hold up two fingers) And you want to find something to do ... (Repeat chorus)

... at a quarter to three, (stretch arms out as if waking up, then hold up three fingers)

And you want to hum a tweedle-dee-dee . . . (*Repeat chorus*)

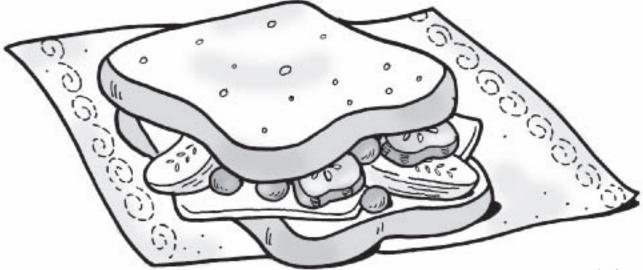
... at a quarter to four,

(stretch arms out as if waking up, then hold up four fingers) And you think you hear a knock at the door... (Repeat chorus)

... at a quarter to five, (stretch arms out as if waking up, then hold up five fingers) And you just can't wait to come alive ... (Repeat chorus twice)



- *a)* hold hands flat together
- **b**) pretend to place pickles on palm of opposite hand
- c) rub belly
- d) pretend to bring a sandwich toward mouth with both hands



Carrots for Supper



Here is my carrot. (hold hands flat against each other with fingers together)

Big and tall. My fav'rite veggie (point to self)


Of them all.





I wash it well (pretend to scrub side of one hand with opposite hand)

Before I eat. Then I taste it, (pretend to bite a carrot)



Fresh and sweet.



Carrots for supper, Lucky me. (*rub belly*)

Carrots for supper, Lucky me! (raise both fists in the air)



Way up high in the apple tree,

(stretch arms up high)




Fingerplay



Two little apples smiled at me. *(keep arms stretched, then form a circle with each hand)*

I shook that tree as hard as I could.

(pretend to shake a tree)

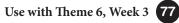





Down came the apples, (*drop hands, one at a time, down to lap*)

Mmm, were they good! (pat belly)







In case we stop, (hold out hand to signal "stop")

So we'll be safe and sound. (*hug self*)





a) make a "telephone" with hand and pretend to speak into it *b)* pretend to call 911 by pressing "numbers" in palm of opposite hand *c)* pretend to pick up a "child" with both hands and hold her against chest, slightly over shoulder



Song

Traffic Light Song


Sing to the tune of "Twinkle, Twinkle, Little Star"



Actions

TM & @ Scholastic Inc. All rights reserved.

- *a*) hold up both fists—open and close hands in time with music
- **b)** hold up hand to show "stop"

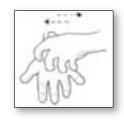


Here Is My Garden



Here is my garden. (extend one hand forward, palm up)

I'll rake it with care. (make raking motion on palm with fingers of opposite hand)





I'll choose some red tulips (bring second palm forward, palm up)

And plant them in there.

(pretend to plant bulbs in a row on first palm)





The sun will shine down. (raise arms and form a circle above head)

> The raindrops will fall. (let fingers flutter down)

And grow straight and tall.

(straighten body with arms over head and stand on tiptoes)





My tulips will blossom (cup hands together and slowly raise them)



Use with Theme 7, Week 1 81

Л

TM & @ Scholastic Inc. All rights reserved.




Pick a Tomato

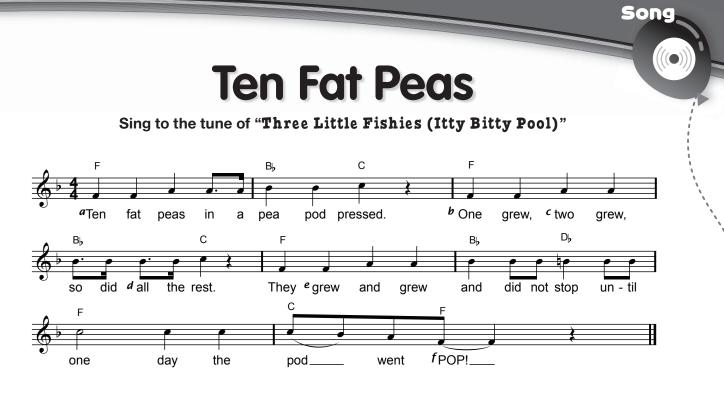
Sing to the tune of "Paw Paw Patch"



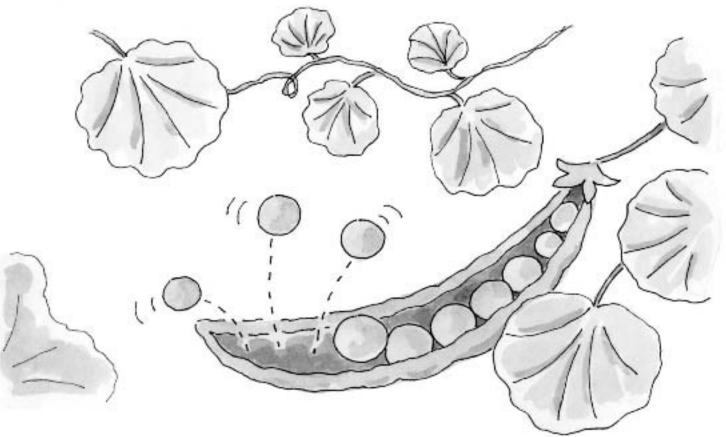
Actions

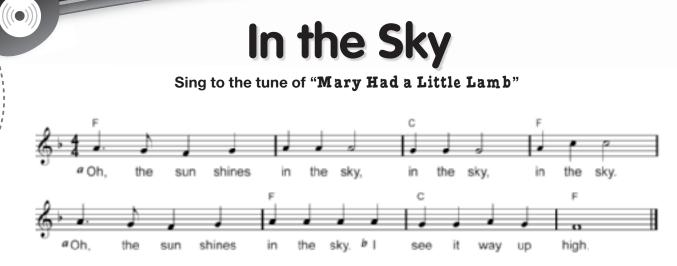
a) pretend to pick a tomato from a plant near the ground *b*) pretend to place tomato in an imaginary wagon *c)* pat knees in time with music





- a) hold both fists together in front of chest
- **b)** hold up one finger
- *c)* hold up two fingers
- *d*) hold up all ten fingers
- e) turn hands so that palms face forward, then raise them above head
- f) clap hands once above head





5ong

a) raise arms and form a circle above head*b)* look and point upward

Additional Verses and Actions


Soon the day will turn to night, *(turn once in place)*

Turn to night, turn to night. Soon the day will turn to night, *(turn once in place)*

And I will curl up tight. (press hands together, close eyes, and tilt head against hands) The stars are twinkling in the sky, *(hold hands up and wiggle fingers)*

In the sky, in the sky. The stars are twinkling in the sky. (hold hands up and wiggle fingers)

I see them way up high. *(look and point upward)*



It's Raining



It's raining, it's raining, (move hands down while wiggling fingers)



Oh me, oh my! (hold hands against cheeks)



But our umbrellas (bring hands up and then move them apart to outline an arc above head)



Will keep us dry! (pretend to dust off hands)

Mister Sun Traditional в♭ С F7 αOh, Sun, Sun, Mis-ter Gol-den Sun, Mis - ter ^b please shine down on в♭ F7 С • aOh, Mis - ter Sun, Sun, Mis-ter Gol-den Sun, ^c hi - ding be - hind me.



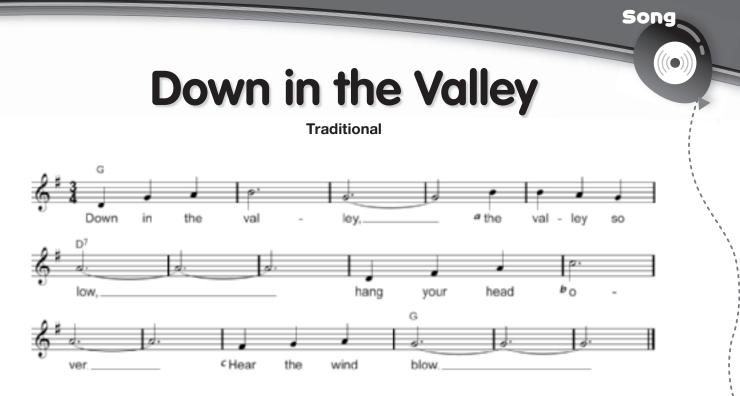
а

Actions

a) form a circle with hands by touching fingertips and thumbs
b) "stand" pointer and big finger on palm of opposite hand
c) hold up pointer and big finger and rest opposite palm on fingertips
d) hold arms out at sides with palms facing forward
e) point to sky
f) make a "come here" motion with arm



Song



a) crouch near the floor with hands held low *b*) tilt head once to each side *c*) cup hand behind ear



TM & @ Scholastic Inc. All rights reserved.

Snowflake



I think it's fun To open my hand (hold out open palm)



And let a tiny (hold tip of pointer finger above open palm)

Snowflake land. (slowly bring tip of pointer finger down to open palm)



Then I hold it (close open hand into a soft fist)

Very, very near (bring fist close to body)



And watch the snowflake disappear.

(slowly open palm and look down in surprise)

Rain

(Children should be seated on the floor.)

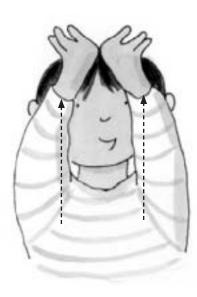


Pitter-pat, pitter-pat, (gently drum fingers on the floor) **The rain goes on for hours.** (continue drumming)

And though it keeps me in the house, It's very good

(hold hands in soft fists in front of body)





Forfl owers. (open hands and raise them palms-up above head)

Fingerplay

Whether the Weather




Whether the weather is cold,

(hug self and pretend to shiver)



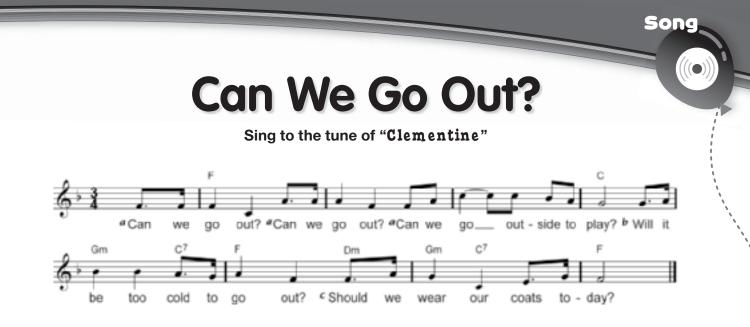
Whether the weather is hot, (wipe forehead with back of hand as if sweating)




We'll be together, whatever the weather, (clasp hands with person on each side)



Whether we like it or not! (swing arms up and release others' hands above head)



a) hold both palms up *b*) hug self and pretend to shiver *c*) pretend to put on a coat



| SUN | MON | TUE | ar wed | THU | FRI | SAT |
|--------------|---------|-----|-----------|-----|-----|-----|
| | 1 | 2 | 3 | 4 | 5 | 6 |
| 7 | 8 | 9 | 10 | 11 | 12 | 13 |
| 14 | 15 | 16 | 17 | 18 | 19 | 20 |
| SPRING 21 | G 22 | 23 | 24 | 25 | 2.6 | 27 |
| 28 | 29 | 30 | 31 | | | |

Seasons



Fingerplay

In the summer, leaves are rustling, (rub palms together to make a rustling sound)

Green, green leaves are rustling, In the summer, leaves are rustling, Rustling on the trees.

In the autumn, leaves are falling, (rock hands from side-to-side as you bring them to the ground)

Brown, brown leaves are falling, In the autumn, leaves are falling, Falling from the trees.





In the winter, leaves are resting, (crouch with both palms resting on the floor)

Brown, brown leaves are resting, In the winter, leaves are resting, Resting on the ground.

In the spring, leaves are growing, (slowly stand up and raise both hands above head)

Green, green leaves are growing, In the spring, leaves are growing, Growing from the branch.





- *a)* pretend to hold a pole on a bus
- **b)** pretend to tug on a train horn
- *c)* pretend to steer a steering wheel
- *d*) hold arms out like airplane wings
- e) move feet quickly up and down as if pedaling a bike
- *f)* hold arm out as if hailing a cab
- *g)* point toward feet
- h) point outward



Song

I'm Moving Tomorrow



I'm moving tomorrow. I've packed a big box. (draw a square in the air with pointer fingers)



It's filled with my clothing And my little toy fox.

(pretend to cradle a stuffed animal and pet it)




I'll miss my friend, Alex, And my neighbor, Joy. (hug self)



Will I meet a new friend, A girl or a boy? (hold both palms up)

Sally Go 'Round the Sun

Traditional




Actions

- *a)* raise arms and form a circle above head by touching fingertips
- *b)* keep arms above head with fingertips touching and bring thumbs together to form a smaller circle
- *c) draw a circle on the floor*
- *d) dance in a circle*

Additional Verses

Perform actions previously given for each additional verse.

- Sally go 'round the sun, Sally go 'round the moon, Sally go 'round the chimney pots On a Tuesday afternoon.
- ... On a Wednesday afternoon.
- ... On a Thursday afternoon.
- ... On a Friday afternoon.
- ... On a Saturday afternoon.
- ... On a Sunday afternoon.



Song

The Swimming Lesson



I'm going to the pool today. *(walk in place)*

I've just learned how to swim.



I love to jump into the pool *(make a swimming motion with arms)*

The water cools my skin.



Today I dive under. (pinch nose and squat down)

I count from one to three.

(maintain previous position and count from one to three with free hand)



"Yes!" I say, "I did it!" (raise fists in the air)

It's so much fun for me. *(smile and point to self)*

Oh, Yes I Can!

Sing to the tune of "Little Liza Jane"




Actions

a) pretend to write
b) march in place
c) pretend to count on fingers
d) put hands on hips and nod


Additional Verse and Actions

I can write a brand new word. (pretend to write) Oh, yes I can! (march in place) I can draw a hummingbird. (hold hands out flat at sides and flap them quickly up and down) Oh, yes I can! (march in place) (Repeat chorus)



Song


Stepping Over Step Stones




Stepping over step stones,

(step forward with left foot, then bring right foot to meet it)

One, two, three. (count one, two, three on fingers)





Stepping over step stones, (step forward with left foot, then bring right foot to meet it)

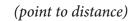
Come with me. (*motion for someone to come along*)






The river's very wide; (hold both arms out at sides to show "wide")

To reach the other side,








We'll step across on step stones, (*step forward with left foot, then bring right foot to meet it*)


One, two, three, four, five.

(count one, two, three, four, five on fingers)




Use with Theme 8, Week 2

See Me Do It!



Zipper, snap, and button, too, (pretend to pull up a zipper, close a snap, and button a button)

Here are more things I can do:







Play a game! (clap once)

Wash my toes,

(reach down and touch toes)

Write my name,

(pretend to print name in the air)

Wash my face,

Go on a slide,

(hold both arms up in the air)

Put books away,

(pretend to place a book on a shelf)

Brush my teeth, (pretend to brush teeth)





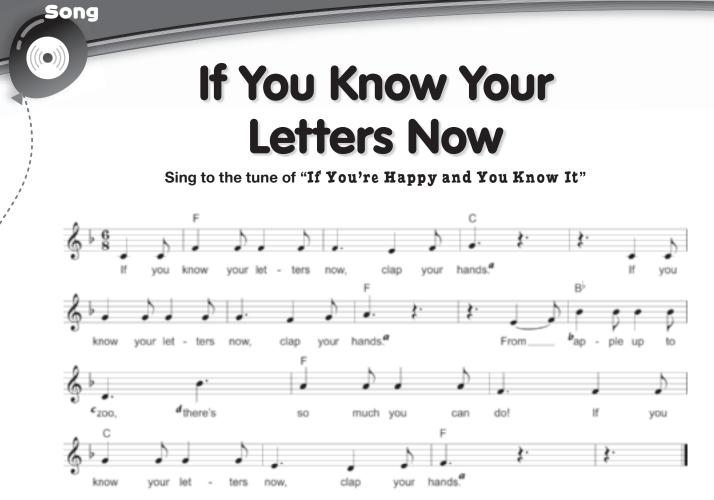


And choose my clothes! (pull shirt outward)


> See me do these things today. I'm growing up in every way! (hold hand flat, palm down, by top of head)

(rub face gently)





a) clap hands
b) pretend to hold an apple in both hands
c) scratch armpits like a monkey
d) hold arms out at sides with palms up






TOUTO

a) bend arms and move them forward and back
b) jump
c) march with knees high
d) lift head up

This Is the Way I Do It!

Sing to the tune of "Here We Go 'Round the Mulberry Bush"



Action

a) pretend to tie shoelaces

Additional Verses and Actions


This is the way I walk to school . . . (*"walk" pointer and big finger along opposite arm*)

This is the way I ride my bike . . . (*pretend to hold handlebars and pedal a bike*)

This is the way I wave "hello" . . . (*wave hello*)



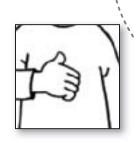
Here Are My Ten Fingers




Here are my ten fingers. (hold up both hands, fingers spread)

> They all belong to me. (point to self)


I can make them do things. Would you like to see? (point to eye)






I can shut them tight (make fists)



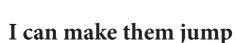


Or open them wide. (open hands)

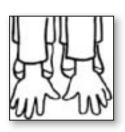
> I can put them together (press palms together)



Or make them hide. (place hands behind back)



(raise hands above head)



Or make them go low. (touch floor)

> I can fold them quietly (fold hands in lap)

And hold them all just so.











Song

Small Packages

Words and Music by Jim Rule



Actions

a) hold arms out at sides with palms forward
b) hold hands close together with palms facing
c) point to head
d) gesture upward with left hand
e) gesture upward with right hand
f) cup hand behind ear
g) shake head
h) hold both palms up
i) point to self
j) nod

Additional Verse and Actions

(Repeat chorus)

You can illustrate a book. (pretend to draw in the air) You can set the table. Help mom cook! (pretend to place a dish on a table; pretend to mix a bowl) If you're little, here's a clue. (hold hands close together with palms facing; hold up a pointer finger) You are lucky to be you. Who? Me? It's true! (hold both palms up; point to self; nod) (Repeat chorus)



Acknowledgments

Grateful acknowledgment is made to the following sources for permission to reprint from previously published material. The publisher has made diligent efforts to trace the ownership of all copyrighted material in this volume and believes that all necessary permissions have been secured. If any errors or omissions have inadvertently been made, proper corrections will gladly be made in future editions.

"Mommy Took Me to the Store" and "Mami me llevó a la tienda" lyrics by Fran Avni from *Building Language for Literacy: Store*. Copyright © 2001 by Fran Avni. Reprinted by permission of Scholastic Inc.

"Down at the Firehouse" and "Somos bomberos" lyrics by Liz Ryerson. Copyright © by Jean Warren. Reprinted by permission of Jean Warren.

"Rig a Jig Jig" lyrics by Nancy Cassidy. Copyright © by Nancy Cassidy. Reprinted by permission of Twitter Twatter Music. All rights reserved.

"I'm a Little Frog" and "Soy una ranita" adapted from "I'm a Little Teapot" written by Clarence Kelley and George Sanders. Copyright © 1939, renewed 1967 by Marilyn Sanders Music LLC. Protected under international copyright conventions. Reprinted by permission. All rights reserved.

"Making Mud Pies" and "Pasteles de lodo" by A.S. Gatty, adapted by Terry Kluytmans. Copyright © 2009 by KIDiddles.com. All rights reserved. "Just Keep Going On" and "Sigue adelante" by Dan J. Smith. Copyright © Never Say Never Songs (ASCAP). Reprinted by permission of Alfred Publishing Co., Inc. All rights reserved.

"Small Packages" and "Ser pequeño" by Jim Rule. Copyright © by Jim Rule. Reprinted by permission of PNO Tuna Music.

"La marcha de las vocales" by Francisco Gabilondo Soler. Copyright © 1934 by Francisco Gabilondo Soler. Reprinted by permission of Universal Polygram International Publishing Inc. All rights reserved.

"Me gusta la escuela" by Rafael Lara-Alecio from The Bilingual Book Of Rнумеs, Songs, Stories, And Fingerplays by Pam Schiller, Rafael Lara-Alecio, and Beverly J. Irby. Copyright © 2004 by Pam Schiller, Rafael Lara-Alecio, and Beverly J. Irby. Reprinted by permission of Gryphon House, Inc. All rights reserved.

"¡Yo puedo, tú puedes!" by Pam Schiller and Rafael Lara-Alecio from THE BILINGUAL BOOK OF RHYMES, SONGS, STORIES, AND FINGERPLAYS by Pam Schiller, Rafael Lara-Alecio, and Beverly J. Irby. Copyright © 2004 by Pam Schiller, Rafael Lara-Alecio, and Beverly J. Irby. Reprinted by permission of Gryphon House, Inc. All rights reserved.

"Mi familia es lo mejor" by Alejandro and Christine Abrora. Copyright © EMI April Music Inc. Reprinted by permission of EMI April Music Inc. All rights reserved.

Acknowledgments

"El avión" from THE BILINGUAL BOOK OF RHYMES, SONGS, STORIES, AND FINGERPLAYS by Pam Schiller, Rafael Lara-Alecio, and Beverly J. Irby. Copyright © 2004 by Pam Schiller, Rafael Lara-Alecio, and Beverly J. Irby. Reprinted by permission of Gryphon House, Inc. All rights reserved.

"La semillita" by Beverly J. Irby and Rafael Lara-Alecio from THE BILINGUAL BOOK OF RHYMES, SONGS, STORIES, AND FINGERPLAYS by Pam Schiller, Rafael Lara-Alecio, and Beverly J. Irby. Copyright © 2004 by Pam Schiller, Rafael Lara-Alecio, and Beverly J. Irby. Reprinted by permission of Gryphon House, Inc. All rights reserved.

"La danza" by Julie Sopetrán. Copyright © by Julie Sopetrán. Reprinted by permission of the author. All rights reserved.

"Invierno" by Rafael Lara-Alecio and Beverly J. Irby from THE BILINGUAL BOOK OF RHYMES, SONGS, STORIES, AND FINGERPLAYS by Pam Schiller, Rafael Lara-Alecio, and Beverly J. Irby. Copyright © 2004 by Pam Schiller, Rafael Lara-Alecio, and Beverly J. Irby. Reprinted by permission of Gryphon House, Inc. All rights reserved.

"Yo te miro" excerpt from "Caricia" from TENURA by Gabriela Mistral. Copyright © by Gabriela Mistral. Originally published in 1924. Reprinted by permission of Editorial Universitaria, S.A. All rights reserved. "El zoológico de Joaquín" from EL ZOO DE JOAQUÍN by Pablo Bernasconi. Copyright © 2006 by Pablo Bernasconi. Reprinted by permission of Editorial Kalandraka. All rights reserved.

"Rima de movimiento" by Pam Schiller and Rafael Lara-Alecio from THE BILINGUAL BOOK OF RHYMES, SONGS, STORIES, AND FINGERPLAYS by Pam Schiller, Rafael Lara-Alecio, and Beverly J. Irby. Copyright © 2004 by Pam Schiller, Rafael Lara-Alecio, and Beverly J. Irby. Reprinted by permission of Gryphon House, Inc. All rights reserved.

Illustration Credits

Alphabet Song: p. 8 Chris Reed © Scholastic Inc. Theme 1: pp. 7-17 Ellen Sasaki © Scholastic Inc. Theme 2: pp. 19-30 Chris Reed © Scholastic Inc. Theme 3: pp. 31-42 Kathy Weller © Scholastic Inc. Theme 4: pp. 43-54 Chris Reed © Scholastic Inc. Theme 5: pp. 55-66 Kathy Weller © Scholastic Inc. Theme 6: pp. 67-78 Ann Iosa © Scholastic Inc. Theme 7: pp. 79-90 Ellen Sasaki © Scholastic Inc. Theme 8: pp. 91-102 Ann Iosa © Scholastic Inc.

INDEX

Fingerplays

Apples, 77 Baby Kangaroo, 45 Baby Koala, **48** Bounce and Build, 19 Carrots for Supper, 76 Cloud Pictures, 58 Families, 32 Five and Five Eggs, 56 Here Are My Ten Fingers, 103 Here Is My Garden, 81 I Have a Question, 70 I Want to Be a Carpenter, 65 I'm Moving Tomorrow, 94 It's Raining, 85 Ladybug, Ladybug, 51 Lazy Little Caterpillar, 55 Let's Build a Home, 60 Let's Exercise!, 72 Me and You, 17

My Crossing Guard, 37 My House, 25 On the Go, 40 Rain, 89 Ready for School, 10 Seasons, 92 See Me Do It!, 99 Snowflake, 88 Stepping Over Step Stones, 98 Swimming Lesson, The, 96 Ten Little Firefighters, 38 This Is a Family, 23 This Is My Family, 21 This Is My Paintbrush, 67 Tips to Save the Earth, 42 To Market, To Market, 33 We Buckle Up!, 78 We're a Happy Family, 31 What I'll Make, 63 Whether the Weather, 90

107



Songs

911, **79** Alphabet Song, The, 8 Apples and Bananas, 12 Be a Friend, 18 Big Bass Drum, The, 68 Brush Your Teeth, 74 Buzzy Bee, 52 Can We Go Out?, 91 Do You Know the Jungle Animals?, 46 Down at the Firehouse, 34 Down in the Valley, **87** Eat It Up!, 22 Grandma and Me, 30 Hammer Song, The, 62 Head and Shoulders, 71 Here Are the Tools That We Use, 61 Hey Diddle Diddle, 59 Hokey Pokey, The, 14 I Have a Little Kitten, 49 I'm a Little Frog, 54 I've Been Working on the Railroad, 39 If You Know Your Letters Now, 100 If You're Happy and You Know It, 20 In the Sky, **84** Just Keep Going On, 101 Let's Wave Hello, 13 Look Who Came to School Today, 9 Making Mud Pies, 57 Mister Sun, 86

Mommy Took Me to the Store, 24 More We Get Together, The, **11** My Skyscraper, 64 Oh, Little Playmate, 16 Oh, Yes I Can!, 97 On Our Camping Trip, 28 Over in the Meadow, 53 Painting, Painting, 66 Pick a Tomato, 82 Quiet Time, 69 Reduce, Reuse, Recycle, 43 Rig a Jig Jig, 35 Rockin' Robin, 47 Sally Go 'Round the Sun, 95 Silly Sandwich, 75 Skidamarink, 26 Small Packages, 104 Take a Trip, 93 Ten Fat Peas, 83 Ten in the Bed, 29 There's a Hole in the Middle of the Pond, 50 This Is the Way I Do It!, 102 This Old Earth, 44 Traffic Light Song, 80 Wash, Wash, Wash Your Hands, 73 We'll Share a Treat, 15 Wheels on the Bus, The, 41 Who Am I?, 36 With My Family, 27