# STAINLESS STEEL PRODUCTS

# **Stainless Steel Product Features**

### Universal

- Suitable solutions for concrete floors with or without tile, flexible sheet flooring, circular frame profiles and epoxy/composite floors. 1.
- Wide range of hygienic stainless steel gratings suited for any load class.
- 0.787 inch frame height suitable for all types of tiled floors.
- Concrete anchor tabs assist in leveling and ensure a secure concrete installation.

### **Excellent Hygienic Properties**

- Designed without corners or cavities inside, thus preventing bacteria growth.
- Smooth surface finish without burrs or sharp edges.
- For optimum strength and hygiene the underside of our square frame is reinforced with synthetic resin infill. Round frames are solid.

### Filter Basket and Sediment Bucket

- Both have swing lift handles and can be removed for cleaning without touching the dirt in the bottom.
- Most drains can include both a water trap and filter basket 1. . & 9. See the current Josam Stainless steel Drain Catalog for updated detailed information 3. 7.

### Water Trap Design

- **10.** Excellent self-cleaning properties.
- 11. Small water surface minimizes bacterial growth
- 12. Easily removed for cleaning.



SQUARE FLOOR SINKS	KETTLE DRAIN
See the current Josam Stainless steel Drain Catalog for updated detailed informat	

<b>ROUND FLOOR SINK</b>	CLEANOUT
See the curren Stainless steel for updated de	56670-SS Spanner-Type Cleanout
	Page 157

# STAINLESS STEEL PRODUCTS

Josam Company manufactures a complete line of cast and fabricated stainless steel floor drains and cleanouts. Stainless steel is a sanitary, durable, corrosion-resistant, long-lasting material ideally suited for building applications designed for a life expectancy in excess of fifty years. All stainless steels have inherent corrosion resistance, but the austenitic groups of stainless steels have greater resistance. Josam products are manufactured from high-grade austenitic stainless steel in grades 304, suitable for most environments such as food service, health care, pharmaceutical and power generating plants and 316L, suitable for more corrosive environments commonly found in laboratories. Josam cast stainless steel products meet the requirements of ASTM A-351-Grade CF8 and Josam fabricated stainless steel products meet the requirements of ASME A-112.3.1-93.

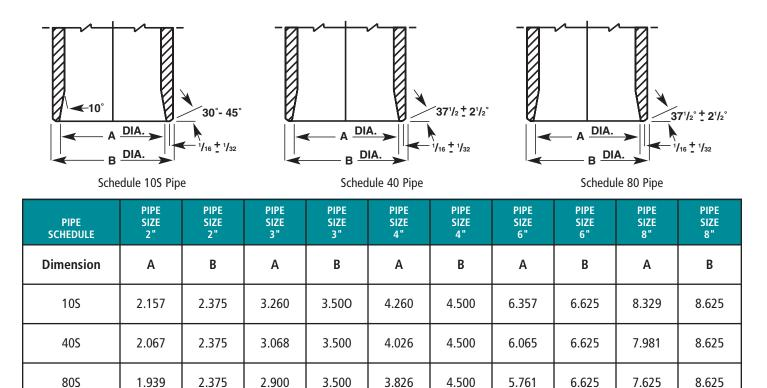
Chemical	316L	304	Chemical DATA SHOULD BE	316L	304
Acetic Acid, 100%	316L A	304 A	Lead acetate	A	304 A
Acetic Acid, (dilute ) 50%	A	A	Magnesium chloride	B	В
Acetic anhydride	A A	A A	Magnesium sulfate	A	A A
Acetone Aluminum chloride	A F	A F	Mercury Methanol	A	
				A	A
Aluminum sulfate	A	F	Methylona shlorida	A	A
Ammonium carbonate	A	A	Methylene chloride	В	В
Ammonium chloride	В	В	Natphtalene Nickel chloride	A	A
Ammonium fluoride	A	A	Nickel chloride Nickel sulfate	В	В
Ammonium hydroxide	A	A A	Nitric acid	A	A C
Amyl chloride Aniline	A		Oxalic acid	C	C
	A F	A F	Perchloric acid	F	F
Aniline hydrochloride					
Barium chloride	В	В	Phosphoric acid	A	A
Barium hydroxide	A	A	Picric acid	A	A
Benzalhude	A	A	Potassium bromide	A	A
Senzene	A	A	Potassium carbonate	A	A
Benzoic acid	A	A	Potassium chlorate Potassium chloride	A	A
Boria	A	A		В	В
Boric acid	A	A	Potassium cyanide	A	A
Bromine	F	F	Potassium hydroxide	A	A
Butane	A	A	Potassium nitrate	A	A
Butyl acetate	A	A	Potassium permaganate	A	A
Butyric acid	A	A	Potassium sulfate	A	A
Calcium bisulfate	A	A	Potassium sulfide	A	A
Calcium chloride	В	В	Propylene dichloride	A	A
Calcium hydroxide	A	A	Silver nitrate	A	A
Calcium hypochlorite	В	C	Sodium acetate	A	A
Carbon disulfide	A	A	Sodium bicarbonate	A	A
Carbon tetrachloride	A	A	Sodium bisulfate	A	C
Chloroacetic acid (mono)	F	F	Sodium bisulfite	A	A
Chloril acid	F	F	Sodium bromide	В	В
Chlorine (dry)	A	A	Sodium carbonate	A	A
Chlorobenzene	A	A	Sodium chlorate	A	A
Chloroform	В	В	Sodium cyanide	A	A
Chlorosulfonic acid	В	С	Sodium fluoride	A	A
Copper chloride	В	В	Sodium hydroxide	A	A
Copper nitrate	A	A	Sodium hypochlorite	F	F
Copper sulfate	A	A	Sodium nitrate	A	A
ther	A	A	Sodium sulfate	A	A
thylene bromide	A	A	Sodium sulfide	A	A
thyl chloride	A	A	Sodium sulfite	A	A
thylene chloride	A	A	Standus chloride	В	C
atty acids	A	A	Sulfur	A	A
luorine	A	A	Sulfur chloride	A	A
formaldehyde	A	A	Sulfur dioxide	A	В
ormic acid	A	A	Sulfuric acid	F	F
urfural	A	A	Sulfurous acid	A	C
Gallic acid	A	A	Thionyl chloride	A	A
lydro bromic acid	F	F	Toluene	A	Α
lydro chloric acid	F	F	Trichloroethylene	A	A
lydrofluoric acid	F	F	Turpentine	A	Α
lydrogen peroxide	А	А	Xylene	А	А
odine wet	F	F	Zinc sulfate	A	Α

Note: Temperature concentration levels and duration of contact have a direct affect on the resistance of stainless steel to certain chemicals. Flushing small amounts of corrosive chemicals with adequate amounts of water will improve the resistance of stainless steel corrosion from harmful chemicals. Each application should be carefully reviewed to determine the suitability of stainless steel for the project conditions.

# STAINLESS STEEL PRODUCTS


# Cast Stainless Steel Butt-Weld Outlet Connection Data

Josam cast stainless steel drains and cleanouts are regularly furnished with Schedule 40S butt-weld outlet connections. Butt-weld outlet connections can also be furnished in Schedule 10S and 80S as specified.



# **How To Order Stainless Steel Products**

Unless optional materials are specified, standard material shown in Specification will be provided.





### 30000-A-SS-T SERIES

### ADJUSTABLE FLOOR DRAIN WITH ROUND STRAINER

### **APPLICATION**

For use in corrosive environments in finished floor areas with pedestrian traffic, such as toilet or shower rooms. Wide flange anchors drain body in concrete and works in conjunction with the clamp collar to redirect waste through the collar's weepholes if seepage occurs around the strainer. The WEJLOC® clamp provides a non-puncturing positive bond of the waterproofing membrane to the drain body for applications where floors with standing water are to be sealed off from areas below. The collar is also invertible for extra vertical strainer adjustment to meet finished floor level.

### **SPECIFICATION**

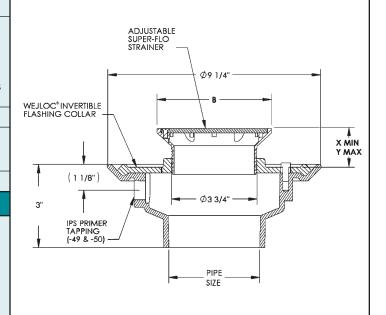
JOSAM 30000-A-SS-T Series Type 316 cast stainless steel Floor Drain, two-piece body with double drainage flange, WEJLOC® invertible flashing collar, weepholes, bottom outlet threaded connection and adjustable round SUPER-FLO® strainer.

## Available Options

- Secured Grate, Vandal-Proof Screws
- -49 3/4" Primer Tap
- -50 1/2" Primer Tap
- Perforated Stainless Steel Basket -80

#### **OUTLET:**

Threaded Outlet -T



	PIPE	ADJUSTABLE STRAINER ADJUSTMENT FREE				
TYPE NO.	SIZE	В	Х	Υ	AREA	LBS.†
30002, 3, 4-5A-SS-T	2, 3, 4	5	3/4	2-1/8	7.8	14
30002, 3, 4-6A-SS-T	2, 3, 4	6	1-1/4	2-3/8	11.0	15
30002, 3, 4-7A-SS-T	2, 3, 4	7	1-1/8	2-7/8	13.2	16
30002, 3, 4-8A-SS-T	2, 3, 4	8	1-5/8	2-5/8	16.2	17
† STRAINER WITH BODY						

#### 30000-S-SS-T SERIES ADJUSTABLE FLOOR DRAIN WITH SQUARE STRAINER

### **APPLICATION**

For use in corrosive environments in finished floor areas with pedestrian traffic, such as toilet or shower rooms. Wide flange anchors drain body in concrete and works in conjunction with the clamp collar to redirect waste through the collar's weepholes if seepage occurs around the strainer. The WEJLOC® clamp provides a non-puncturing positive bond of the waterproofing membrane to the drain body for applications where floors with standing water are to be sealed off from areas below. The collar is also invertible for extra vertical strainer adjustment to meet finished floor level.

### **SPECIFICATION**

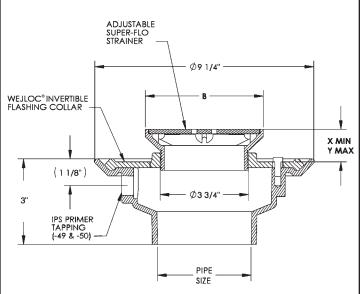
JOSAM 30000-S-SS-T Series Type 316 cast stainless steel Floor Drain, two-piece body with double drainage flange, WEJLOC® invertible flashing collar, weepholes, bottom outlet connection and adjustable square SUPER-FLO® strainer.

# Available Options

- -VP Secured Grate, Vandal-Proof Screws
- -49 3/4" Primer Tap
- -50 1/2" Primer Tap
- -80 Perforated Stainless Steel Basket

#### **OUTLET:**

-T Threaded Outlet



		ADJUSTABLE STRAINER				
	PIPE		ADJUSTMENT FREE		FREE	
TYPE NO.	SIZE	В	Х	Υ	AREA	LBS.†
30002, 3, 4-5S-SS-T	2, 3, 4	5	7/8	1-7/8	9.1	15
30002, 3, 4-6S-SS-T	2, 3, 4	6	7/8	2-1/4	13.8	16
30002, 3, 4-8S-SS-T	2, 3, 4	8	1-1/4	2-1/2	24.5	21
† STRAINER WITH BODY						



# 32100-SS-AE SERIES

### **APPLICATION**

For use in corrosive environments in moderate traffic areas, such as power plants, food processing plants, dairies, chemical plants, pharmaceutical research facilities or laboratories for any type of floor construction where a medium flow of liquid is anticipated. LEVELEZE® adjustable collar permits accurate positioning of grate to meet finished floor level.

### **SPECIFICATION**

JOSAM 32100-SS-AE Series Type 316 cast stainless steel LEVELEZE® Floor Drain with double drainage flange, weepholes, round top, adjustable collar with rolled thread and loose-set anti-tilting SUPER-FLO® grate with perimeter drainage slots, bottom outlet and butt weld connection for schedule 40 pipe.

### **Available Options**

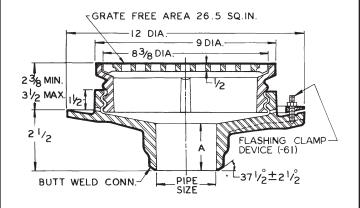
- ▼ -81 Shallow Stainless Steel Sediment Bucket
  - -1 Satin Finish Nikaloy Grate
  - -8 Solid Cover
  - -9 Stainless Steel Mesh Screen on Underside of Grate
  - -21 4" Diameter Funnel
  - -22 6" Diameter Funnel
  - -23 9" x 3" Oval Funnel
  - -25 Stainless Steel Recessed Closure Plug
  - -26 Molded ABS Recessed Closure Plug
  - -34 "T" Handle for Recessed Plug
  - -61 Flashing Clamp Device

#### **OUTLET:**

-69 Schedule 10 S Butt Weld Connection

### LEVELEZE® SUPER-FLO® FLOOR DRAIN

**SLOT WIDTH 15/32**"



FOR OUTLET TYPE, SPECIFY BUTT WELD					
TYPE NO. PIPE SIZE A LBS.					
32102-SS-AE	2	1-7/8	35		
32103-SS-AE	3	2	36		
32104-SS-AE	4	2-1/8	37		

### **32100-SS-AE-81 SERIES**

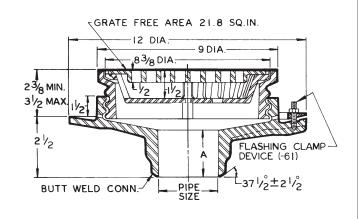
### **APPLICATION**

For use in corrosive environments in moderate traffic areas, such as power plants, food processing plants, dairies, chemical plants, pharmaceutical research facilities or laboratories for any type of floor construction where a medium flow of liquid is anticipated and a bucket is necessary to collect debris, which may clog the waste line. LEVELEZE® adjustable collar permits accurate positioning of grate to meet finished floor level.

#### **SPECIFICATION**

JOSAM 32100-SS-AE-81 Series Type 316 cast stainless steel LEVELEZE® Floor Drain with double drainage flange, weepholes, round top, adjustable collar with rolled thread and loose-set anti-tilting SUPER-FLO® grate with perimeter drainage slots, shallow sediment bucket, bottom outlet and butt weld connection for schedule 40 pipe.

## LEVELEZE® SUPER-FLO® with -81 Bucket



FOR OUTLET TYPE, SPECIFY BUTT WELD					
TYPE NO.	PIPE SIZE	Α	LBS.		
32102-SS-AE-81	2	1-7/8	38		
32103-SS-AE-81	3	2	38		
32104-SS-AE-81	4	2-1/8	38		



**32200-SS SERIES FLOOR DRAIN** 

### **APPLICATION**

For use in corrosive environments in moderate to heavy traffic areas, such as power plants, food processing plants, dairies, chemical plants, pharmaceutical research facilities or laboratories for any type of floor construction where a medium to heavy flow of liquid is anticipated.

### **SPECIFICATION**

JOSAM 32200-SS Series Type 316 cast stainless steel Floor Drain with double drainage flange, weepholes, round top, loose-set anti-tilting grate, bottom outlet, butt weld connection for schedule 40 pipe.

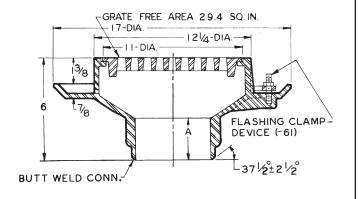
# **Available Options**

- -8 Solid Cover
- -9 S.S. Mesh Screen on Underside of Grate
- -22 6" Diameter Funnel
- -25 Stainless Steel Recessed Closure Plug
- -26 Molded ABS Recessed Closure Plug
- -34 "T" Handle for Recessed Plug
- -61 Flashing Clamp Device

#### OUTLET:

-69 Schedule 10 S Butt Weld Connection





FOR OUTLET TYPE, SPECIFY BUTT WELD						
TYPE NO.	LBS.					
32203-SS	3	2-1/8	47			
32204-SS	4	2-1/4	48			
32206-55	6	2-5/8	50			



**56670-SS SERIES CLEANOUT** 

### **APPLICATION**

For use in corrosive environments for floors subject to pedestrian or light wheel traffic where direct access to drain or waste line is desired. A threaded flanged plug maintains the gas and watertight seal and is removable by the use of a spanner wrench.

### **SPECIFICATION**

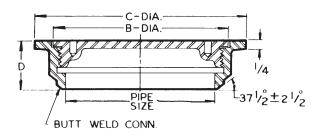
JOSAM 56670-SS Series Type 316 cast stainless steel round flush Cleanout with flanged ring and scoriated spanner type flanged screw plug, bottom outlet, butt weld connection for schedule 40 pipe.

## **Available Options**

-45 Spanner Wrench

### **OUTLET:**

-69 Schedule 10 S Butt Weld Connection



FOR OUTLET TYPE, SPECIFY BUTT WELD							
TYPE NO.	PIPE SIZE	В	С	D	LBS.		
56672-SS	2	2-7/8	3-3/4	1-1/2	3		
56673-SS	3	4	4-7/8	1-1/2	7		
56674-SS	4	5	6	1-5/8	7		
56676 55	6	7 1//	0 2/0	1 5/0	10		