

# Strategic Equity Capital plc (SEC.LN)

**Introduction presentation** 



April 2021

### **IMPORTANT INFORMATION**



- The value of the fund and the income from it is not guaranteed and may fall as well as rise. As your capital is at risk you may get back less than you originally invested
- Past performance is not a reliable indicator of future performance
- Funds investing in smaller companies may carry a higher degree of risk than funds investing in larger companies. The shares of smaller companies may be less liquid than securities in larger companies
- This fund may experience high volatility due to the composition of the portfolio or the portfolio management techniques used

# **STRATEGIC EQUITY CAPITAL PLC (SEC)**



Application of private equity techniques to public small companies

- Differentiated strategy with highly-concentrated portfolio, deep research focus and engaged approach
- **Genuine small cap** a structurally overlooked part of the market
- Long term investment horizon, low portfolio turnover with a quality company focus
- Small-cap specialists with significant public and private equity expertise leveraging Gresham House's broader platform and network
- Recent team changes with objective to drive performance and close discount to NAV leveraging track record of Ken Wotton and the Gresham House equities team

Specialist equity fund targeting absolute returns (15% IRR)<sup>1</sup> over the medium term. Low correlation to market and peers.

Defensive characteristics. Tendency to outperform in weaker markets.<sup>2</sup>

1. Internal target only, not guaranteed

Past performance is not necessarily a guide to future performance.

Portfolio investments in smaller companies typically involve a higher degree of risk.

<sup>2. &</sup>lt;u>http://performance.morningstar.com/funds/cef/ratings-risk.action?t=SEC&region=gbr&culture=en-US&ownerCountry=USA</u>

### **OUR TEAM**

### Investment team led by Ken Wotton



### **Ken Wotton**

Managing Director, Public Equity

- Over 20 years' experience in AIM and other listed investments
- Fund Manager for LF Gresham House UK Micro Cap Fund and LF Gresham House UK Multi Cap Income Fund
- Previously at Livingbridge



#### Adam Khanbhai Investment Director

- Over 13 years' investment experience
- Previously at GVQ and OC&C Strategy Consultants н.
- Joined Gresham House in 2020 н.



**Brendan Gulston** Investment Director





**Richard Staveley** Laurence Hulse Managing Director Investment Manager Corporate Finance



**Investment Committee Chair** 

- Started Gresham House Asset Management in 2015 н.
- CEO of Gresham House plc
- 25 years' experience in public and private equity н.
- Previously CEO of SVG Advisers and SVGIM



**Paul Dudley** 



#### **Resource platform**



#### Wider Strategic Equity team

Bevan Duncan	James Hendry
Steve Cordiner	Mackenzie Travers
Thomas Makey	Maya Ward
Henry Alty	Rupesh Patel

#### **Operating partners**

Hazel Cameron Head of Portfolio Talent

Tamer Ozmen Technology **Operating Partner** 

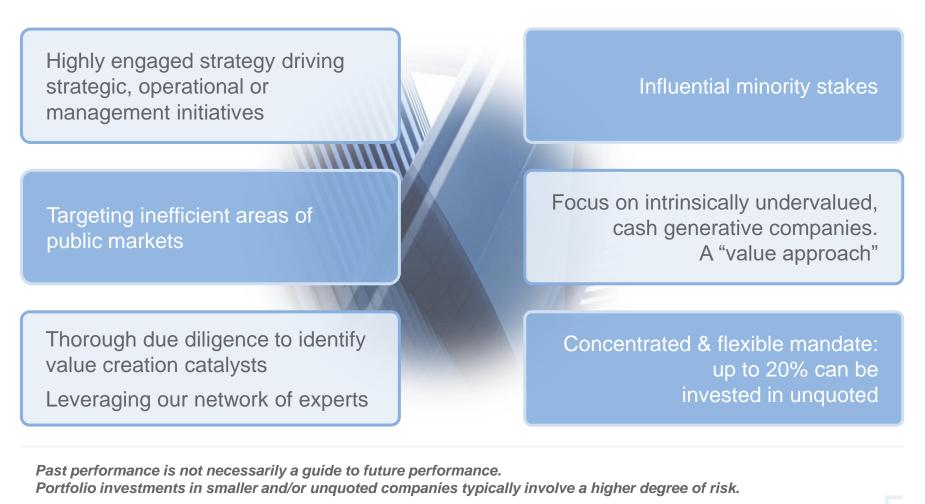
#### **Investment Committee**

Anthony Dalwood (Chair)	Graham Bird
Ken Wotton	<b>Richard Staveley</b>
Bruce Carnegie-Brown	Tom Teichman

# **INTRODUCING STRATEGIC PUBLIC EQUITY**



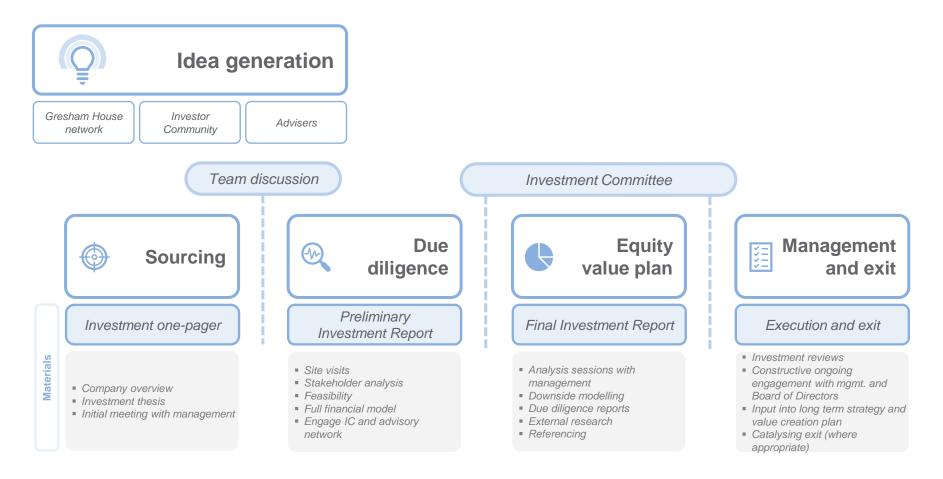
An alternative investment strategy that applies private equity investment processes to public companies



# **PROCESS MODELLED ON PRIVATE EQUITY**



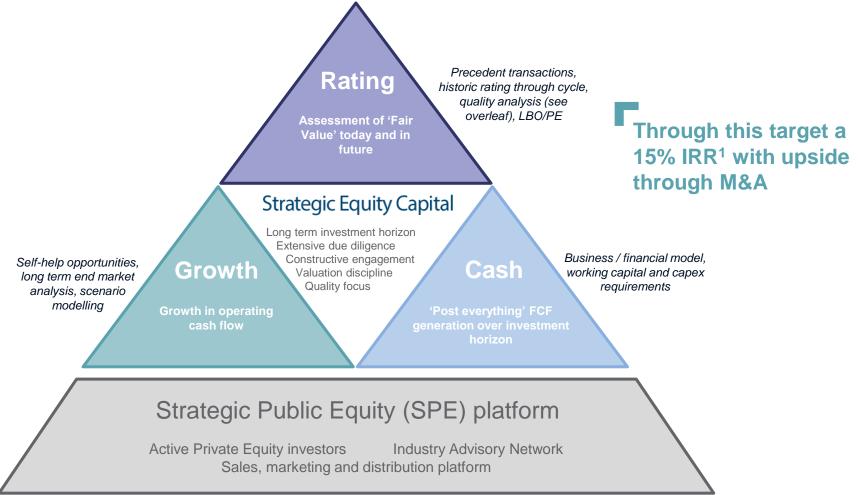
Four stage investment process, with multiple touchpoints and Investment Committee input



# FOCUS ON LONG TERM DRIVERS OF VALUE



Identifying multiple drivers of returns gives a stronger likelihood of achieving target investment returns



1. Internal target only, not guaranteed

Past performance is not necessarily a guide to future performance. Portfolio investments in smaller companies typically involve a higher degree of risk.

# **OUTPUTS OF INVESTMENT PROCESS**



Applying a private equity approach to public markets

### What do we look at?

#### Market characteristics

Structural growth, sizeable and attractive niches, rational competitive dynamics

### Strategic value

Strong and sustainable IP, competitive position, transaction dynamics

### Operational and financial profile

High quality of earnings, operating margins, historic cash generation, ROCE

### **Qualitative aspects**

Quality management, appropriate strategy, ESG considerations, aligned shareholder register

Increasing value-add of engagement

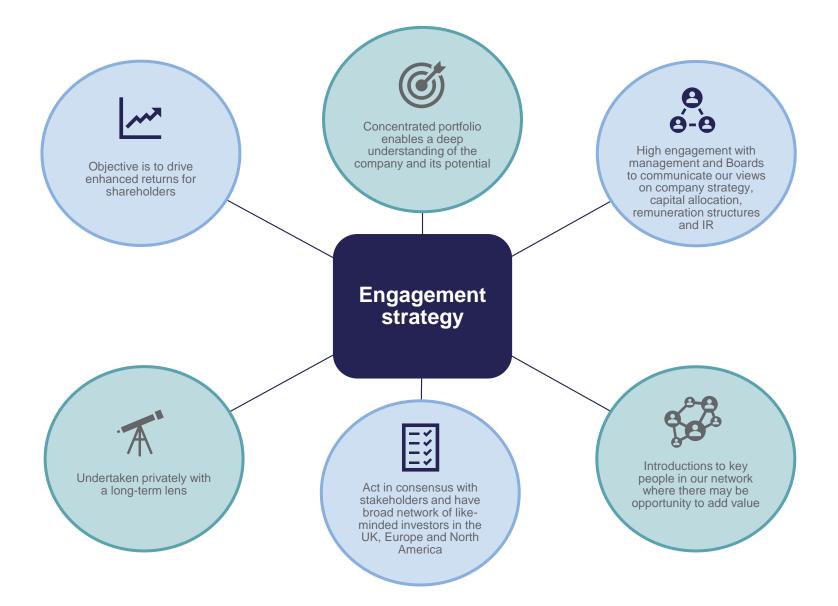


#### Speculative growth

- Binary outcomes
- Distress / turnaround
- Inherently low margins
- Over-reliance on external factors
- Controlling shareholders and poor governance
- Weak financial systems and oversight

### **ENGAGEMENT STRATEGY**





# ESG FOCUS: PUBLIC EQUITY



As long-term investors with a focus on small and micro-cap companies in the UK equity market, we are active stock pickers applying a private equity approach to quoted equities. We offer a range of investments including our open-ended equity funds, listed strategic public equity investment trusts and limited partnership vehicles.

Our public equity philosophy revolves around taking a hands-on approach to engaging with our investee company stakeholders, including management, shareholders, customers and suppliers, in order to capitalise on market inefficiencies and identify value creation and recovery opportunities.

**ESG** Implementation



vears weighted average holding period as at 31 December 2020


We are proud signatories to the following member organisations:











1. Initial Public Offering 2. Holding across all Gresham House funds as at 31 March 2021

INSPIRED

### **ESG IN ACTION**

#### Case study

### Changing the way businesses purchase and use energy

#### The business

Inspired Energy plc is a leading UK corporate energy services and procurement specialist. They are energy management experts and work with corporate energy consumers to optimise their energy costs. The company provides three key services:

Specialises in end-to-end solutions

for investors and Corporate

Businesses to make effective ESG

Disclosures and transform them into

ESG Impacts

We invested in the company when it first listed in 2011 but worked with the management team before this point on areas such as Board composition and management incentives prior to IPO.<sup>1</sup> Since 2011 we have regularly engaged with the management team on various projects, most notably:

- 1. Business strategy
- 2. Raising capital for expansion

Delivers energy, water and

sustainability assurance and

optimisation services, so Corporate

Businesses can manage their costs

better, reduce their carbon efficiently

and meet their net zero targets.

3. Board composition and planning

INSPIRED

Now We own 19.8%<sup>2</sup>

INSPIRED

11

Delivers technology and software solutions that underpin the services provided by Inspired PLC and makes them available to third parties.



Initially we took a

9.4% stake

2011





## ERGOMED PORTFOLIO REALISATION CASE STUDY



12

### Background

- Ergomed is a specialist pharmaceuticals company. It has two services businesses; Clinical Research Services and Pharmacovigilance (drug safety monitoring). It also has a products division co-developing early stage pharma assets
- Following a period of diligence, our interest grew following engagement with the new Chairman, Peter George who we knew well from Clinigen. We purchased our initial stake in a founder placing at 190p in April 2018 and scaled the position over the following months
- The two service businesses are high quality in our view with structural growth given the trend towards outsourcing in pharmaceuticals and attractive financial characteristics. Our view was the company should focus on these two divisions and cease co-development activities which delivered a low return on investment
- In the two years following investment, after initial challenges in managing growth, the company has upskilled management and the Board with strong sector experience from Chiltern, a CRO which was sold to Covance in 2017
- Earnings momentum has been strong as the company has focused on its core capabilities with strong cash generation allowing bolt-on M&A. This has led to a re-rating more in line with similar companies in the industry
- Realisations on strong share price performance; final sale at 875p. IRR over investment period of 72%

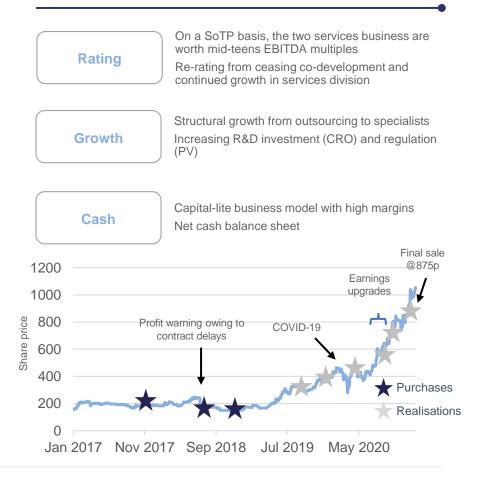
#### Active Ownership and Value Creation



#### Chart source: Bloomberg, as at 31 Dec 2020

Case studies selected for illustrative purposes only to demonstrate investment strategy and are not investment recommendations. Past performance is not necessarily a guide to future performance. Portfolio investments in smaller companies typically involve a higher degree of risk.

### Investment thesis



## IFG GROUP TAKEOVER CASE STUDY



### Background

- On 25 March 2019, a recommended cash offer was made by Epiris Funds at 193p, a 46% premium to the closing share price, a trailing PE valuation of 21.4x. SEC owned 9.9% of the shares in issue
- The company's rating had been impacted by the aborted sale of Saunderson House in early 2018 and the emergence of a legacy issue (Elysian Fuels) and potential financial liability. Both were discrete and, in our view, didn't affect the long-term quality of the business and its end markets
- We commented as such in our FY18 Annual Report: 'Our view remains that the individual businesses... are independently more valuable than in the current group structure and than the prevailing share price suggests. Ongoing consolidation and an increasing incidence of listed peers in both the wealth management and platform industries demonstrate considerable valuation upside in our view.'
- We presented our analysis and views to new management shortly after they joined in April 2018 and have been heavily engaged with the company's executive management team and Board with a view to maximising shareholder value



### Investment thesis

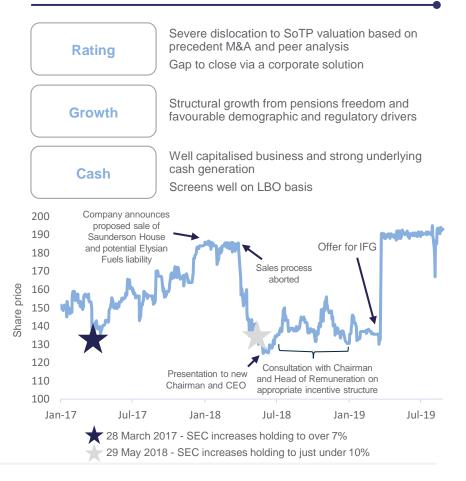


Chart source: Bloomberg, as at 30 September 2019

Case studies selected for illustrative purposes only to demonstrate investment strategy and are not investment recommendations. Past performance is not necessarily a guide to future performance. Portfolio investments in smaller companies typically involve a higher degree of risk.

## OXFORD METRICS GROUP PORTFOLIO REALISATION CASE STUDY



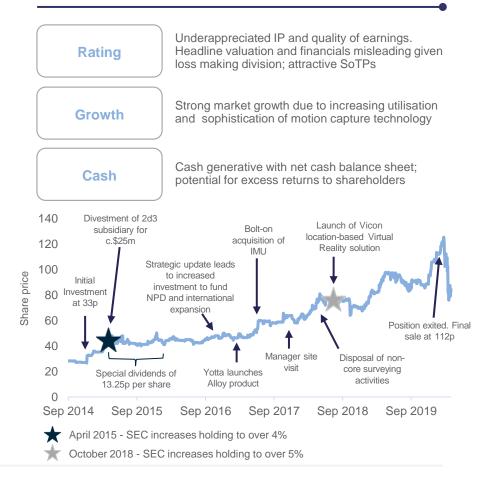
### Background

- Oxford Metrics plc (ticker: OMG-LN) focuses on developing and commercialising image processing and location data technologies
- The company's IP is regarded as industry leading, particularly in its Vicon subsidiary that enables 3D motion capture for the entertainment, engineering and life sciences industries
- Due diligence process initiated in August 2014, and accelerated following the company's decision to focus on profitable divisions and monetise IP in loss making areas. Initial investment December 2014
- Ongoing engagement with management and the Board. Scope for strategic improvement though divestment of sub-scale business units and focus on core activities
- Significant organic growth, rerating and cash generation over five year investment horizon. Sale of stake into market in Q4 2019 and Q1 2020 based on share price reaching our view of fair value
- We commend the management team and Board of the company for consistently strong operational and strategic performance. An exceptional investment for SEC, generating an IRR of 34% and 2.3x money multiple over the course of 5+years

#### Active Ownership and Value Creation



### Investment thesis



Source: Bloomberg, as at 31 March 2020

Case studies selected for illustrative purposes only to demonstrate investment strategy and are not investment recommendations. Past performance is not necessarily a guide to future performance. Portfolio investments in smaller companies typically involve a higher degree of risk.

## **TOP 10 HOLDINGS<sup>1 -</sup> INVESTMENT THESES**



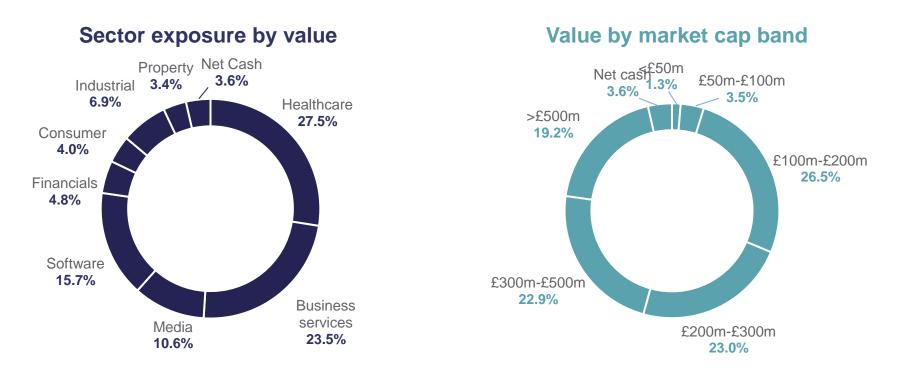
Company and % of NAV	Investment thesis	Company and % of NAV	Investment thesis
MEDICA 10.8% Healthcare	<ul> <li>A niche market leader in the UK teleradiology sector which is acyclical and is growing rapidly driven by increasing healthcare requirements and a structural shortage of radiologists</li> <li>Above market organic growth and underappreciated cash generation characteristics</li> </ul>	Wilmington plc 6.4% Media	<ul> <li>International provider of B2B data and training in the compliance, insurance, financial and healthcare sectors</li> <li>New Chair, CEO and CFO incentivised to re-focus the business and deliver a return to organic growth</li> </ul>
T R I B A L 9.7% Software	<ul> <li>International provider of student administration software with market leading positions in the UK, Australia and NZ</li> <li>Strong defensive characteristics with high visibility of earnings</li> <li>Transition to cloud-based platform</li> </ul>	EQUINITI 6.0% Business Services	<ul> <li>Market leader in defensive share services and regulated technology markets</li> <li>De-gearing and cash flow demonstration required to drive a re-rating</li> <li>Precedent M&amp;A in this sector given financial characteristics</li> </ul>
<b>CLINIGEN</b> 9.2% Healthcare	<ul> <li>Leading positions in unlicensed medicines and territories without access to healthcare</li> <li>High barriers to entry built through M&amp;A and organic investment</li> <li>Attractive growth and cash flow potential</li> <li>Significant potential medium-term upside</li> </ul>	<b>INSPIRED</b> ENERGY PLC <b>5.5%</b> Business Services	<ul> <li>UK B2B corporate energy services and procurement specialist. Strong ESG credentials</li> <li>Leading playing in fragmented industry; significant opportunity to gain market share through client wins, proposition extension and M&amp;A</li> </ul>
XPS Pensions 7.3% Business services	<ul> <li>Leading 'challenger' brand in the pensions administration and advice market with organic market share opportunity following industry consolidation</li> <li>Highly defensive - high degree of revenue visibility and largely non-discretionary, regulation driven client activity</li> <li>Below market rating despite favourable cash flow characteristics</li> </ul>	BROOKS MACDONALD 4.8% Financials	<ul> <li>UK focused wealth management platform; structural growth given continuing transition to self-investment</li> <li>Opportunity to leverage operational investments to grow margin and continue strong cash flow generation</li> <li>A consolidating market; opportunity for Brooks as both predator and prey</li> </ul>
C TYMAN PLC 6.9%	<ul> <li>Market leader in residential and commercial window and door manufacturing</li> <li>Multiple self-help opportunities under new management to improve ROCE; de-gearing should drive a re-rating</li> </ul>	FINTEL 4.7% Business Services	<ul> <li>Leading UK provider of technology enabled regulatory solutions and services to IFAs, financial institutions and other intermediaries</li> <li>Strategically valuable technology platform with opportunity to drive material growth in revenues and margins through supporting customers' digitisation journeys</li> </ul>

As at 31 March 2021

1. Top 10 holdings representing c.69% of NAV

Case studies selected for illustrative purposes only to demonstrate investment strategy and are not investment recommendations. Past performance is not necessarily a guide to future performance. Portfolio investments in smaller companies typically involve a higher degree of risk.

## HIGHLY CONCENTRATED & UNCONSTRAINED PORTFOLIO



- Sector exposure is an output rather than input. We favour industries with strong structural growth features and companies with attractive business models and financial characteristics
- A highly concentrated portfolio with a <u>focus on smaller companies</u>. We believe this part of the market remains underresearched, accentuated by MiFID II, with good opportunities for active managers

Source: Bloomberg, PATAC as at 31 March 2021


Past performance is not necessarily a guide to future performance. Portfolio investments in smaller companies typically involve a higher degree of risk.

## **SPECIALISTS IN ALTERNATIVES**



Gresham House is a London Stock Exchange-quoted specialist alternative asset management group (GHE.LN), providing funds, direct investments and tailored investment solutions, including co-investment.

- → Specialists in five areas of alternative investment
- → Growing organically and through acquisition, expanding our shareholder base, and developing our investment pipeline
- → Committed to operating responsibly and sustainably, building long-term value across our portfolio



### **INVESTMENT COMMITTEE**



#### **Anthony Dalwood**

#### **Investment Committee Chairman**

- Started Gresham House Asset Management in 2015
- CEO of Gresham House plc
- 25 years' experience in public and private equity
- Previously CEO of SVG Advisers and SVGIM



#### **Graham Bird**

 Over 26 years' experience in public and private equity fund management and advisory

Gresham House

Specialist asset management

- CFO at Escape Hunt
- Previously at Gresham House and SVGIM



#### Ken Wotton

- Over 20 years' experience in AIM and other listed investments
- Fund Manager for Gresham House UK Micro and Multi Cap funds
- Previously at Livingbridge



#### **Richard Staveley**

- Over 23 years' experience in public equity
- Previously at Majedie Asset Management, River & Mercantile Asset Management (Founder) and Société Générale Asset Management



#### **Bruce Carnegie-Brown**

- Over 30 years' experience in private equity
- Chairman of Lloyd's of London
- Previously at Banco Santander, Aon UK Ltd, and Catlin Group Ltd



#### **Tom Teichman**

- 30 years' experience in VC and banking
- Co-founder of The Garage
- Previously CEO of Gresham House Strategic plc (formerly Spark Ventures)

### DISCLAIMER



This presentation (the Presentation) is issued by Gresham House Asset Management Ltd (GHAM), Investment Manager for Strategic Equity Capital plc (SEC) for information purposes only. This Presentation, its contents and any information provided or discussed in connection with it are strictly private and confidential and may not be reproduced, redistributed or passed on, directly or indirectly, to any other person or published, in whole or in part, for any purpose, without the consent of GHAM (provided that you may disclose this Presentation on a confidential basis to your legal, tax or investment advisers (if any) for the purposes of obtaining advice). Acceptance of delivery of any part of the Presentation by you constitutes unconditional acceptance of the terms and conditions of this notice.

This Presentation does not itself constitute an offer to subscribe for or purchase any interests or other securities. This Presentation is not intended to be relied upon as the basis for an investment decision, and is not, and should not be assumed to be, complete. It is provided for information purposes only. Any investment is subject to various risks, none of which are outlined herein. All such risks should be carefully considered by prospective investors before they make any investment decision.

You are not entitled to rely on this Presentation and no responsibility is accepted by GHAM, SEC or any of its directors, officers, partners, members, employees, agents or advisers or any other person for any action taken on the basis of the content of this Presentation. Neither GHAM, SEC or any other person undertakes to provide the recipient with access to any additional information or to update this Presentation or to correct any inaccuracies therein which may become apparent.

No undertaking, representation, warranty or other assurance, express or implied, is made or given by or on behalf of GHAM, SEC or any of its respective directors, officers, partners, members, employees, agents or advisers or any other person as to the accuracy or completeness of the information or opinions contained in this Presentation and no responsibility or liability is accepted by any of them for any such information or opinions. Past performance is not indicative of future results. The value of investments may fall as well as rise and investors may not get back the amount invested. Changes in rates of foreign exchange may cause the value of investments to go up or down. No representation is being made that any investment will or is likely to achieve profits or losses similar to those achieved in the past, or that significant losses will be avoided. Prospective investors should seek their own independent financial, tax, legal and other advice before making a decision to invest.

The internal rates of return or IRRs presented on a gross basis do not reflect any management fees, carried interest, taxes and allocable expenses of the kind that will be borne by investors in a fund, which in the aggregate may be substantial.

Prospective investors are reminded that the actual performance realised will depend on numerous factors and circumstances some of which will be personal to the investor. Statements contained in this Presentation that are not historical facts are based on current expectations, estimates, projections, opinions and beliefs of GHAM.

Such statements involve known and unknown risks, uncertainties and other factors, and undue reliance should not be placed thereon. In addition, this Presentation contains forward-looking statements. Actual events or results or the actual performance of the Fund may differ materially from those reflected or contemplated in such forward-looking statements.

Certain economic and market information contained herein has been obtained from published sources prepared by third parties and in certain cases has not been updated to the date hereof. While such sources are believed to be reliable, neither GHAM, SEC nor any of its directors, partners, members, officers, employees, advisers or agents assumes any responsibility for the accuracy or completeness of such information.

No person, especially those who do not have professional experience in matters relating to investments, must rely on the contents of this Presentation. If you are in any doubt as to the matters contained in this Presentation you should seek independent advice where necessary. This Presentation has not been submitted to or approved by the securities regulatory authority of any state or jurisdiction.

#### For the Attention of United Kingdom Investors

This Presentation is intended for distribution in the United Kingdom only to persons who: (i) have professional experience in matters relating to investments, (ii) who are investment professionals, high net worth companies, high net worth unincorporated associations or partnerships or trustees of high value trusts, and (iii) investment personnel of any of the foregoing (each within the meaning of the Financial Services and Markets Act 2000 (Financial Promotion) Order 2005).

#### For the Attention of Investors outside the United Kingdom

This Presentation relates to an Alternative Investment Fund within the meaning of the Alternative Investment Fund Managers Directive and the availability of this Presentation will be subject to registration in relevant jurisdictions as described in the documents relating thereto. Any dissemination or unauthorised use of this Presentation outside the United Kingdom by any person or entity is strictly prohibited.

Please contact a member of the Gresham House team if you wish to discuss your investment or provide feedback on this document. Gresham House is committed to meeting the needs and expectations of all stakeholders and welcomes any suggestions to improve its service delivery. <u>www.greshamhouse.com</u>