







In Structural Steel Fabrication, the **Lowest Cost Per Ton Producer** usually wins.

But if you pay about the same as your competitor for steel and labor, how do you get the lowest cost per ton?

You Get Lean. PythonX™ is the lean machine that lets you do more with less:

- » Less Time per Piece
- » Less Material Handling
- » Less Inventory
- » Less Waiting
- » Less Waste
- » Less Space
- » Less Overhead
- » Less Programming
- » Less Errors
- » Less Scrap



15 YEARS OF EXPERIENCE & OVER 300 MACHINES IN SERVICE WORLDWIDE

PythonX is the robotic CNC plasma cutting system that has revolutionized structural steel fabrication. More than a machine, **PythonX** has created a <u>NEW STANDARD</u> in the way you think about running a fabrication shop.

Compared to traditional machines, **PythonX**:

- » Uses just a fraction of the floorspace
- » Needs only a fraction of processing time
- » Requires only One Operator and No Programming
- » Offers complete fabricating capability for a fraction of the price



PythonX users are processing steel at the lowest cost per ton in the following industries:

» Buildings

» Stadiums

» Oil and Gas

» Elevators

» Industrial

» Trailers

» Bridges

» Mining

» Shipbuilding

» Off Shore Rigs

» Pipe Racks

» Transmission

» Equipment

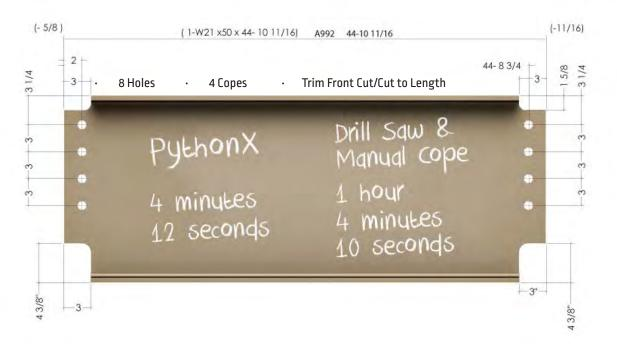
Manufacturers

Towers

LEAN MANUFACTURING

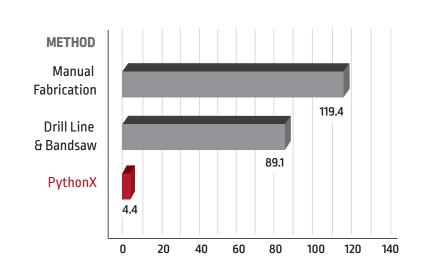
THINK YOU ARE AUTOMATED WITH A DRILL & SAW?

Let's analyze a common beam in structural fabrication.



HOW LONG TO FABRICATE THIS BEAM IN YOUR SHOP?





4 MINUTES 26 SECONDS

Total time it took **PythonX** to make all these features, start to finish, with unmatched location accuracy.

How does traditional fabrication compare?

Not too well. Considering time needed for reading the drawing, measuring/marking the piece, and actually making the cuts, this same beam took 89 minutes in a shop using a combination CNC drill line/bandsaw unit and manual coping/torching. It took two hours in an all-manual shop. And in those cases, time to move the beam between operations wasn't counted in the total.

The chart on the left shows where time was consumed. Or, with **PythonX**, where it was saved.



ONLY AVAILABLE WITH PYTHONX

1mm≈1/32in - ACCURACY GUARANTEE

PythonX is the only Structural Fabrication machine that has a written guarantee of 1mm accuracy over 12m or about 1/32in over 40ft.



A single **PythonX** machine replaces all traditional equipment:

- » Beam Drill Line
- » Bandsaw
- » Angle Line» Plate/Bar Line
- » Coping Machine/ Torch
- » Marking Machine

1. MEASURING CART



The measuring cart relays the exact position of the work piece to the robot.

- Superior accuracy and measurement compared to pinch roll systems, which can slip
- Initially measures and displays the full length of the beam, which is not possible on pinch roll systems

2. INFEED/OUTFEED CONVEYORS



Precision machined rollers with no flat spots for ultimate accuracy.

- 4in (101.6mm) diameter on heavy duty welded frames
- Built to last with oversized 7.5hp motors, compared to most others using 2.0hp

3. HIGH DEFINITION TORCH



High Definition Plasma technology aligns and focuses the plasma arc, improving arc stability and energy for more powerful precision cutting.

- · Completely automatic gas and kerf control
- PATENTED hole taper compensation and advanced bevel tuning

4. MULTI-AXIS ROBOTIC ARM



Tuned twice for absolute best in class accuracy and least cut-path following error.

- Complete with collision detection
- Stronger with a higher payload, further reducing vibration and sway

5. NEW! OPERATOR CONTROL SYSTEM



New features and capabilities let you get more done, more quickly and easily.

- 24in (60.96 cm) HMI with ergonomic/industrial designed handles that allow ease of movement into optimum positions for any Operator.
- Intuitive touch screen


6. CROSS TRANSFERS



Accumulate and transfer material for Infeed and Outfeed conveyors (optional feature).

- · Reduces material handling, increases output
- Heavy duty motor and gear reducer controlled by a variable frequency drive
- Separate Operator Station





MATERIAL CAPACITY CUTTING CAPABILITIES



CUT HOLE REFERENCING ACCESS HOLES/ RAT HOLES FASTEST CUT TO LENGTH SHALLOW COPE STAIR STRINGER — FLUSH CUT **DEEP COPES** SLOTS FOR BOLTED CONNECTIONS SLOTS FOR BRACING CONNECTIONS MITER CUTS AISC COMPLIANT 4 SIDE TUBE COMPOUND CUTTING **NEARLY TAPERLESS*** ANGLES STRUCTURAL **BOLT HOLES** *PATENTED PROCESS

PART LENGTH:

A standard system accommodates 40ft (12m) lengths. Can increase up to 80ft (24m) by increments of 4ft (1.2m) at a time.

MATERIAL THICKNESS:

Max pierce thickness is 1.5in (38 mm); Edge start max thickness is 2in (51mm), Upgrade Available: 2in (50 mm) pierce, 3in (75 mm) edge

OTHER MATERIALS:

Bulb, Flatbar, Strip Plate, Aluminum, Stainless

	Minimum Capacity		Maximum Capacit	
	Width in (mm)	Height in (mm)	Width in (mm)	Height in (mm
BEAM	4 (101)	4 (101)	48 (1219)	18 (457
CHANNEL	3 (76)	1 (25)	36 (914)	4 (101)
HSS TUBE	2 (51)	1 (25)	12 (308)	18 (457
ANGLE	2 (51)	2 (51)	10 (254)	10 (254

*36in (914mm) is standard and most popular size. 48in (1219mm) is an upgrade



NOTCHES










SHALLOW

BLOCK COPE

BEST IN CLASS CUT QUALITY AND ACCURACY



1. ONE PIECE WELDED BOX FRAME

Heavy, strong and designed to be extremely rigid. The uni-body welded frame provides the most stable vibration free foundation for the cutting system.

2. FIXED STATIONARY ROBOT BASE

A fixed non-moving base welded to the box frame lets the **PythonX** use only the robot motion to perform cutting. There are no additional axes of motion which add vibration, backlash and sway leading to poor cut quality.

3. UNDERSIDE CUTTING

The underside cuts are performed in a separate zone where no scrap pieces fall and no crash can occur.

4. CUTS AND SEVER

All sever operations occur in this zone, which allows ample room for endcuts and scrap to accumulate without having to worry about crashes since no underside cutting is performed here.

Poor hole quality and cut finish can lead to failed inspections, lost jobs and a damaged reputation. Due to its stable, stationary base the **PythonX** pioneered robotic plasma hole technology and has been producing the <u>undisputed best bolt holes</u> and cuts in the industry for many years. The bolt holes have been lab tested and AISC compliant.

PythonX automatically tilts the cutting torch using a patented process resulting in a perfectly straight through hole that is NEARLY TAPERLESS.

BEST BOLT HOLES



PythonX

Competitors



SLOTS

PythonX cuts slots and other shapes to the exact specified dimensions allowing for perfect fitup.





COPES

Copes are produced with a mirror like finish and a smooth corner radius on the **PythonX**. No touch-up is required.





NOTCHES

Notches, cutouts and flush cuts are smooth and do not require additional grinding or shaping. A perfect fitup also results in less welding.







REFINED FEATURES

After years of field testing, the **PythonX** Structural Steel Fabrication System is faster, more accurate and more reliable, further strengthening it as the #1 choice with structural steel fabricators.

1. 4-SIDE TUBE CUTTING WITH BEVEL/MITER

With one stationary robotic arm the machine cuts the underside of square or rectangular tubes and processes all 4 sides in 1 error free pass. The first and only robotic plasma to achieve 4-side cutting without mounting the robot on a moving or rotational base, which greatly sacrifices cut quality.

2. PART TABBING

Part tabbing allows for shorter structural steel parts to remain attached to the main beam for easier handling and storage. The type of tab and tab length is programmable by the operator.



3. SHORTER PIECE TRANSFER

Advanced software combined with closer roller spacing allows for short parts to be transferred from the cutting area after a cut to length operation.



4. LARGER WORK ENVELOPE

Expanded robot cutting area allows for more features to be cut at once, reducing material indexing, leading to even lower total time per piece.

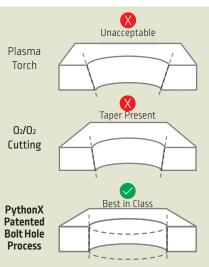


ONLY AVAILABLE WITH PYTHONX



PATENTED BOLT HOLE PROCESS

PythonX tilts the torch, instantaneously changes speeds and uses sophisticated software to produce straight through holes that are NEARLY TAPERLESS.

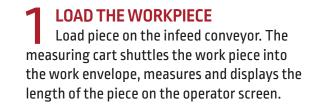


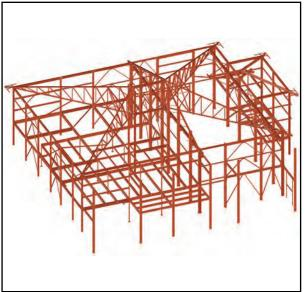
NEXT GENERATION SOFTWARE



EASY AS 1, 2, 3 WITH PYTHONX

Advanced CNC robotics and high-definition plasma cutting, equipped with software so sophisticated it programs all the cuts by itself.





OPEN A PART FILE

The **PythonX** is capable of reading DSTV files from 3D detailing software such as TEKLA, SDS/2, AceCAD, ProSTEEL and others. 2D DXF AutoCAD files can also be read by the **PythonX**.





A new standard for what is already the world's most advanced structural steel fabrication system. It makes PythonX better than before. It makes PythonX more capable than ever. And now it opens up amazing possibilities for your structural steel fabrication business. PythonX is the most PROFITABLE, powerful, productive and time saving equipment that you will ever own.



FEATURES

- 24in (60.96 cm) Operator Control System with ergonomic/industrial designed handles that allow ease of movement into optimum positions for any Operator
- 3D Part visualization with our NEW intuitive touch screen
- Rotate, zoom in and out of cut features with the touch of your fingers
- Tool Path Simulations further enhancing our collision avoidance portfolio
- Consumable Arc and Start Display and Monitoring that helps to ensure optimum cut quality
- Production Queue display that shows a Production Run in sequence
- **Production Reporting**
- **Laser Measuring**
- Regularly scheduled release of software enhancements and NEW innovations





New features and capabilites let you get more done, more quickly and easily, making the PythonX phenomenally powerful. Now more than ever, PythonX is the single most important **PROFIT CENTER** for any Fabricator.



MACHINE CAPABILITY COMPARISONS

	1		
Machine Capability	Single Spindle Beam Drill Line	Three Spindle Beam Drill Line with Band Saw	PythonX
Produces Quality Bolt Holes (Approved for Structural Joints)	YES	YES	YES
Maximum Hole Diameter	2 in (50mm)	2 in (50mm)	24 in (609mm)
Produce Layout Marks for Clips & Stiffeners	LIMITED	LIMITED	YES
Downloads from Design / Detailing Software (TEKLA, SDS/2, StruCAD, ProSTEEL, AUTOCAD)	YES	YES	ANY SHAPE
Time to Cut-to-Length one W24 x100	INCAPABLE	5 MINUTES	1 MIN 15 SEC
Automatic Part Handling (set it and forget it)	FLIP MANUALLY	YES	YES
Cut Copes with CNC Accuracy	INCAPABLE	INCAPABLE	YES
Make Cutouts for Bracing & Knife Connections	INCAPABLE	INCAPABLE	YES
Text Scribing (any size)	INCAPABLE	INCAPABLE	YES
Fabricate Complete Stair Stringers (including Tread Layout)	INCAPABLE	INCAPABLE	YES
Miter Cut	INCAPABLE	COSTLY OPTION	YES
Cut Slots & Any Other Shapes	INCAPABLE	INCAPABLE	YES
Weld Prep Bevel Cut	INCAPABLE	INCAPABLE	YES
Rip I-Beams into T-Beams	INCAPABLE	INCAPABLE	YES
Tool Change Required	YES	YES	NEVER
Overall Production Output	SLOW	AVERAGE	FASTEST
Price	LOWEST	HIGHEST	MID RANGE





BECOME THE LOWEST COST STRUCTURAL FABRICATOR



ONLY AVAILABLE WITH PYTHONX

LONGEST WARRANTY

Have peace of mind with the industry leading and most comprehensive warranty; **PythonX** offers 3 years.



BURLINGTON AUTOMATION

Burlington Automation, a Lincoln Electric Company, is focused on applying LEAN Manufacturing and Automation Principles to structural steel industries through the implementation of the **PythonX** Structural Fabrication System. The drive to improve the capabilities of our clients, to ensure they are better than their competitors, is a passion our employees embrace every day. We are dedicated to making our clients as good as they can be, better tomorrow than today, by committing to continued Research and Development, providing value added industry leading upgrades as well as real-time & interactive remote support on the **PythonX** system.

Connect with PythonX

facebook.com/PythonXrobot twitter.com/PythonXrobot linkedin.com/company/pythonx---burlington-automation

CUSTOMER ASSISTANCE POLICY

The business of The Lincoln Electric Company is manufacturing and selling high quality welding equipment, consumables, and cutting equipment. Our challenge is to meet the needs of our customers and to exceed their expectations. On occasion, purchasers may ask Lincoln Electric for information or advice about their use of our products. Our employees respond to inquiries to the best of their ability based on information provided to them by the customers and the knowledge they may have concerning the application. Our employees, however, are not in a position to verify the information provided or to evaluate the engineering requirements for the particular weldment. Accordingly, Lincoln Electric does not warrant or guarantee or assume any liability with respect to such information or advice. Moreover, the provision of such information or advice does not create, expand, or alter any warranty on our products. Any express or implied warranty that might arise from the information or advice, including any implied warranty of merchantability or any warranty of fitness for any customers' particular purpose is specifically disclaimed.

Lincoln Electric is a responsive manufacturer, but the selection and use of specific products sold by Lincoln Electric is solely within the control of, and remains the sole responsibility of the customer. Many variables beyond the control of Lincoln Electric affect the results obtained in applying these types of fabrication methods and service requirements.

Subject to Change — This information is accurate to the best of our knowledge at the time of printing. Please refer to www.lincolnelectric.com for any updated information. 02/2018 © Lincoln Global, Inc. All Rights Reserved.



PythonX Headquarters:

Burlington Automation 63 Innovation Drive Hamilton, ON Canada L9H 7L8

Toll Free: 1-833-PYTHONX Tel: 905-689-7771 Fax: 905-689-7773 info@pythonx.com

www.PythonX.com

The Lincoln Electric Company

22800 Saint Claire Avenue Cleveland, OH 44117-1199 USA