

General Equipment list - North America

GENERAL SPECIFICATIONS_

Overall Length (L.O.A)*:	14,99 m	49'2"
Hull length:	13,33 m	43'9"
Hull Beam:	4,65 m	15'3"
 Light displacement (EC): 	16 000 kg	35,264 lbs
Air draft**:	6,64 m	21'9"
Air draft***:	5,74 m	18'10"
Draft:	1,05 m	3'5"
Fuel tank:	2 x 1 350 L	2 x 357 US Gal
Water tank:	2 x 400 L	2 x 106 US Gal
 Maximum engine power: 	2 x 435 HP	2 x 435 HP
Sewage	150 L	40 US Gal

- * (with aft swim platform)
- ** (With polyester arch bar on flying bridge, Samson post with cockpit lighting and radar support) Hulls nbr 1 to 3 :6,82 m/22'5"
- *** (With polyester arch bar on flying bridge, without samson post) -Hulls nbr 1 to 3 : 5,90 m/19'4"




- Naval Architect: BENETEAU POWER
- Naval Architect: Michel JOUBERT & Bernard NIVELT
- Design: P. FRUTSCHI

CE CERTIFICATION

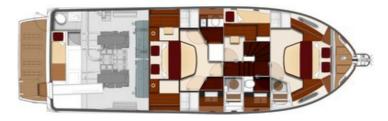
Category B: 14 peopleCategory C: 18 people













General Equipment list - North America

STANDARD EQUIPMENT

CONSTRUCTION

шпп

Composition:

- Sandwich (polyester resin fiberglass / balsa core)
- · White gel coat
- Structural hull counter molding in monolithic laminate

Profile:

· Semi-planning hull

DECK

Composition:

- Sandwich (polyester resin fiberglass / balsa core)
- White gel coat
- Diamond tip type non-slip surface
- · Structural counter molding in monolithic laminate

AMBIANT LIGHTING

- · Alpi teak woodwork
- Doors to units for improved fresh air circulation
- Parquet type laminated floors
- · Timeless carpet in cabins
- efficiency ® fabric Libra 07 settee interior cushions
- PVC pilot bench Nuance Coffee Bean
- · Hitch Avalanche/Seashell PVC Exterior upholstery
- LED lighting

DECK EQUIPMENT_

- · Teak toerails
- · Gangway door to starboard, Stainless steel handrail
- · Water filling drain plug
- Fuel filler
- · Wastebin access hatch

MOORING - ANCHORING GEAR

- Dolphin nose, stainless steel structure with teak plank
- Swivel bow fitting in stainless steel
- Electric windlass Lewmar 24V 2000W

(chain grab for 12mm chain and gipsy head for buoy line) (peel strength of windlass 1500kg)

(speed 27m/min)

- Remote control in mooring locker + Windlass control from wheelhouse and flybridge helm stations
- 2 Mooring lockers
- 6 Aluminum mooring cleats (400 mm) (2 forward 2 amidships 2 aft), Stainless steel gunwale guards
- · 2 Stainless steel fairleads to aft of cockpit

SAFETY ON DECK

- High bulwarks (65 cm) ensuring protection right around the deck
- Stainless steel bow pulpit
- · Stainless steel and teak cockpit surround
- On flybridge: stainless steel pulpit completely surrounding aft of flying bridge with stainless steel guardrails on snap shackles to facilitate launching of dinghy and life raft

COCKPIT

- · Teak slatted self-draining cockpit
- 1 Gangway door to protect cockpit against wind and spray
- Stainless steel stanchion on flybridge
- Teak-slatted L-shaped cockpit bench seat
- Access hatch to lazarette or crew cabin (according to the layout)
- Access hatch to engine compartment
- · Access stairway to flybridge with propane bottle storage position
- · Access door to aft swim platform
- · Sunbathing platform with solid wood slats and stainless steel protection
- Retractable ladder in swimming platform with solid wood steps and stainless steel handrails

FLY BRIDGE

- Grey tinted windscreen in PMMA
- Steering console with: Steering compass Steering wheel Electrical engine controls, Rudder angle indicator - Rev counter - Fuel gauges -Joystick
- Controls for bow and stern thruster, windlass, trim tab, lighting, navigation lights and foghorn (depending on options)
- · Adjustable pilot seat, Adjustable co-driver's seat to port
- · Sliding flybridge salon table with extensions
- · Bench seat on portside with access to built-in serving hatch
- · Starboard bench seat, Storage
- · Stainless steel handrail
- Fly console convers + Fly seat covers, to starboard
- Galley unit with sink and hot and cold pressurized mixer tap, Flybridge garbage, Compartment for refrigerator (optional), Electric grill (optional)
- · Removable extra lighting
- · Storage unit to starboard
- · Polyester hoop bar with fitted spotlights and speakers
- · Quarterdeck for storing dinghy or for use as terrace
- Space for life raft with stainless steel fixing bolt plates
- Flag pole bracket on starboard aft pulpit
- GRP door with retaining bar to close off access to stairway
- Cup holder recessed Fly (5)
- · Console cover and white Flybridge bench seat

INTERIOR

SALON

- 2 Leaf aft sliding door with black lacquered aluminium frame, Tinted glass, Blackout curtain
- Sliding, opening side windows in black aluminium and tinted glass, with blinds
- Storage under bench seats
- Salon table in varnished wood, on removable foot, with extension. Tilting for better storage
- 2 Removable armchairs
- Cabinet on portside: bar with storage space and location provided for retractable 32 LED TV (locally installed) as well as for the on-board glasswore (optional)
- Illuminated storage recess
- Storage unit with location for Radio/CD/DVD player
- Leather covered stainless steel handrail on ceiling
- · Access step to wheelhouse, Courtesy lighting
- Radio/CD/MP3 USB,AUX with 2 speakers in salon and 4 exterior watertight speakers (2 in the cockpit - 2 in flybridge)
- Precabling TV + DVD (DVD Player Fusion® S700, TV not included) with Speakers Bose acoutimass 2 1



General Equipment list - North America

GALLEY (U-SHAPED ON STARBOARD)

- Tinted glass sliding window in front of sink with wood blinds)
- Resin countertop with stainless steel 2 basin sink, garbage access
- · Mixer tap with hot/cold water under pressure
- · 3 Burner gas stove with pot-holder and protective glass cover
- Gas oven
- Garbage locker accessed from gangway
- · Exhaust fan
- · Plentiful storage with cubbyholes and cutlery drawer
- Polished glass hanging unit with built-in lighting beneath countertop between galley and salon
- · Serving hatch unit with "serving tray"
- 2 x 130 L(4,6 cu.ft) refrigerators built into unit to port. (It is possible to have one of the two replaced by a drawer refrigerator with 60 L (2,1 cu.ft) cooling space and 84 L (2,9 cu.ft) freezer compartment as an option)
- Spotlight LED, Sockets
- · Stacking storage on fridge unit to store small electrical goods
- Medium size 110 V microwave-oven (1,4 cu ft) to install (galley unit on portside)

DINETTE / SEA BERTH

- · Alpi table with adjustable foot, convertible to bench seat/berth
- Storage for extra seat
- Storage for extra backrest
- · Sliding window in non-tinted glass
- Storage under bench seats (depending on options)

STEERING STATION

- · Raised steering station
- Fresh air intake for salon that can be shut off manually from the helm station, (electrical) with controller on dash board
- Cup holder (2)
- · Ergonomic helm console can be raised on gas struts for access to the connections / Space for navigation electronics (up to 2 Raymarine® GS12 navigation displays), Engine instrumentation
- Storage under bench seats (depending on options)
- Lighting for night sailing
- · Windscreen in non-tinted glass with defogger
- 3 Windscreen wipers with washer and synchronization system
- · Sliding door for access to main side deck with latching system to hold it partially open
- 2 Fixed windows on both sides of the wheelhouse, non-tinted
- Cupboard for 24 V and 220/110 V electrical circuit management
- · Pilot bench on storage unit
- Leather covered steering wheel in stainless steel, diameter 70 cm
- · Electric steering
- engine repeaters with rev counters, pressure and temperature indicators fuel gauges
- Volvo EVC screen (with additional software as an option)
- · Rudder angle indicator
- Trim tab indicators
- Electric engine control levers
- · IPS joystick control
- · Steering compass
- · Functional controls: wiper, defogging, Fog horn, Navigation lights, Windlass
- · Shelving for stowage to port with 3 sockets

FULL WIDTH OWNER'S CABIN

- · 2 Panoramic opening porthole-fitted windows with blinds
- · Central double berth with slatted base and marine mattress, mounted on gas strut with storage
- · LED deckhead lights, indirect LED lighting, night lights to steps and bedside lights
- Two large, illuminated wardrobes with hanging locker and shelving
- Drawers
- Full height mirror on door
- · Leather covered stainless steel handrail
- Desk and seat to port with socket
- · Access door to private head
- · Access door to private toilets
- Socket
- Precabling TV+ DVD (DVD Player Fusion® S700, TV not included)

MASTER'S TOILET

- Electric Vacu-flush toilet with holding tank in cockpit
- · Hand basin
- · Magazine storage console, Towel rail

2 HEADS

- Shower compartment with full inner molding
- 80 L water heater / 21 Us Gal
- Teak slatted, built-in seat
- Sockets
- · Aluminum strip blinds
- Opening hull porthole
- Waste water drained by gravity to buffer tank (50 L / 13 US Gal)
- Electric Vacu-flush toilet with holding tank in cockpit (Guests head compartment)
- Opening hull porthole
- Thermostatic mixer tap with hot/cold pressurized water supply, in showers area
- · Mirror with back lighting
- · Toilet accessory rack
- · Hooks for towel/mitt
- Towel rail (owner's head)

GUEST CABINS (FORWARD)

- · Central Island bed berth mounted on strut for storage
- · Slatted bed base
- Marine mattress
- · Storage, Hanging locker, Drawers
- Lighting and reading spotlights
- 1 Opening hatch Lewmar[®] T44 with blind Mosquito screen
 2 Opening hull portholes with curtains
- Full height mirror on door
- Precabling TV+ DVD (DVD Player Fusion® S700, TV not included)

GUEST CABINS (PORTSIDE)

(Other layout versions available (see Optional extras))

- 2 Individual bunk berths
- · Marine mattress
- · Hanging locker, Storage space and reading lamps
- Large storage space with sliding tablet (washing machine and dryer with external venting as an option)
- · 2 Opening hull portholes with curtains



General Equipment list - North America

ENGINE

- 2 Engines 2 x D6 IPS 600 2 x 435 CV/HP Diesel (2 x 320 kW)
- · Propellers jackshaft DP
- Fuel tanks: 2 x 1 350 L / 2 x 357 US Gal, inter-connected and pre-fitted for FPS connection system (Fuel Polishing System)
- · Foam soundproofing in engine compartment
- · Side air intakes
- 2 Electric engine hold ventilators
- · Extinguishers in engine hold with remote controls
- · Inert gas system for engine protection
- · Batteries centred beneath slatted floor
- Electrical boxes
- Bow thruster

Softs Volvo:

- · Trip computer
- · Cruise control
- Single lever
- · Low speed

ELECTRICITY

- 24/110 V Electrical panel
- · Electrical battery switches
- · Radio-controlled wireless switches (without battery)
- 2 220 V 60 Hz 50A shore supply with 15 m cable
- · sockets in salon, galley, wheelhouse and cabins
- Inverter 12 V / 24 V
- 12V Sockets in wheelhouse
- 4 140 Ah service batteries and 4 x 50 Ah starter batteries
- Windlass
- Electric trim tabs Lenco®
- · Stainless steel navigation lights
- · Mooring light
- 3 Electric windscreen wipers with synchronizing system
- 2 Automatic electric bilge pumps
- 2 Engine compartment ventilators
- Electric water heater on shore supply or on engine heat exchanger (80 L / 21 US Gal)
- Inside lighting, cockpit, alleyways and flybridge
- 13.5 kVA 220 V/ 60 Hz Generator + Cocoon
- Electric winder "type Glendinning" shore power cord reel with remote control

TRIM LEVEL & PACKS

GREAT LOOP EDITION TRIM PACKAGE

- Pump for deck washing (fresh water 1 forward exit)
- · Shore freshwater supply
- Deck searchlight with remote control
- Fridge (42 L/1,4 Cu.ft) on flybridge
- Drawer refrigerator (replacing one of the two 130 L refrigerators)
- Curtains in wheelhouse
- Inverter 2 KVA 24-220 V or 110-220 V
- Thermal camera (AX8), Engine room
- Aft camera
- 2 Multifunction Raymarine[®] 9" screens + Remote control, on flybridge
- 2 Multifunction Raymarine[®] 12" screens + Remote control, in wheelhouse
- Windvane anemometer
- Autopilot p70RS
- Raymarine AIS 650 Class B transceiver
- Dual-station Raymarine 260 VHF

OPTIONAL LAYOUT VERSIONS

- cabin (portside) Office version
 - Desk with plenty of storage space
 - Possibility of a berth on the upper part: Marine mattress
 - 2 Opening portholes
- · Crew cabin accessible from cockpit
 - Single bed under cockpit bench seat
 - Shower with tray
 - VacuFlush toilet
 - Water washbasin with hot and cold water mixer tap under pressure
 - 2 Opening portholes
- · Oak strip version
 - Brown oak laminated floors
- · Alpi Mahogany version
- Parquet type laminated floors



General Equipment list - North America

OPTIONS

EXTERIOR

- Complete mooring/anchoring kit: Anchor CGR 32 kg + Chain 12 mm diameter (Length 85 m) + Cable 22 mm diameter (Length 4 m) + 4 Docklines 18 mm (Length 15 m) - 6 Fenders (290 mm diameter - Length 1,09 m)
- Exterior guards: Oyster or Flanelle
 - Cockpit aft enclosure
 - Flybridge bimini + Dodger
 - Flybridge closing
- Hydraulic swim platform (BH[®] max load 400Kg)
- Dinghy cradle integrated to the platform
- Sealift[®] foldable dinghy support
 Hydraulic gangway (Bezenzoni[®], retractable under cockpit, Length 2,90 m / 9'6')
- Access door to lazarette (or crew cabin) from the platform, lockable with key
- Electric windshields in cockpit (2)
- 3rd Engine control and Thrusters, in the cockpit
- Third camera (portside)
- Raymarine 12" exterior display (replacing the 9")
- Underwater lights under transom (2)
- Pearl Grev hull
- · Solid wood decking on aft quarter deck on flybridge
- Solid wood slatted deck (forward part)
- Cockpit seat cushions to match flybridge upholstery
- · Outside wheelhouse curtains in Sunworker black
- · Fabric covering sunbed in Sunworker black
- · Windlass control with chain counter
- Quantum Radar

INTERIOR

- Chilled water air conditioning, (with Ventilators Brushless or Offset compressor) 60kBTU (18kBTU in salon, 18kBTU in wheelhouse, 12kBTU Owner's cabin, 9kBTU Port forward cabin + Forward head, 4kBTU cabin or office on portside)
- Chilled water air conditioning 4kBTU in Crew cabin (if crew cabin option)
- Water maker 95 L/h / 25 US Gal/hr
- Volvo: DPS (digital anchor) + low speed
- · Ice maker in salon
- Wine cellar in companionway (23 bottles)
- 4 burner induction stove (replacing gas stove)
- · Dishwasher for 6 sets (Under the sink)
- Yacht Case ELLE DECO® table setting
- Stacking washing machine + Splendide[®] dryer with external venting (110 V)
- Option to replace one fresh water tank with grey water tank (400 L/106 US Gal USG)
- · Convertible settee in salon
- Headboard in forecabin and owner's cabin in Devon Chocolate leather
- · Mosquito screens to aft glazed picture window and sliding side door to wheelhouse
- · Mosquito screens to round potholes
- · Curtains in wheelhouse
- · Safe in master cabin
- · Pre-wiring for satellite TV reception
- · White-lacquered doors in salon (Cabinet on portside)

AMBIANT LIGHTING

- · Oak strip version
- · Brown oak laminated floors
- African Spirit Ebony carpet (wheelhouse + Salon)
- ZIP Trendy Grey unpholstery (Salon + Dinette)
- Lounge Robust unpholstery (Salon + Dinette)
- Libra 45 Efficiency ® unpholstery (Salon + Dinette)
- PVC Nuance White upholstery (Salon+ Dinette)
- Leather upholstery (Salon+ Dinette, includes pilot bench seat) • Ultraleather Promessa upholstery (Salon+ Dinette, includes pilot bench seat)
- Hitch Avalanche/Java PVC Exterior upholstery
- · Hitch Avalanche/Indigo PVC Exterior upholstery
- Ultraleather Promessa upholstery (Convertible sofa)
- Leather upholstery Promessa
- Libra 45 unpholstery Promessa
- ZJP Trendy Grey unpholstery Promessa
- Libra 075 unpholstery Promessa
- PVC Nuance White upholstery Promessa

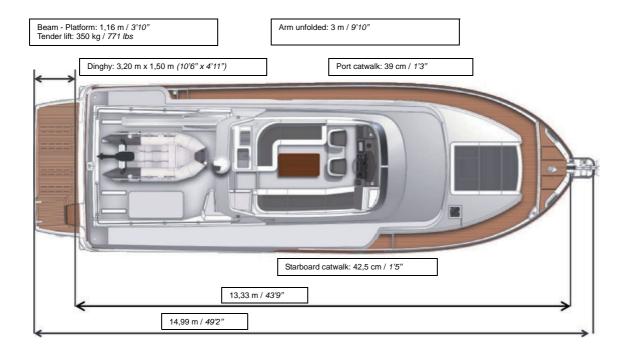


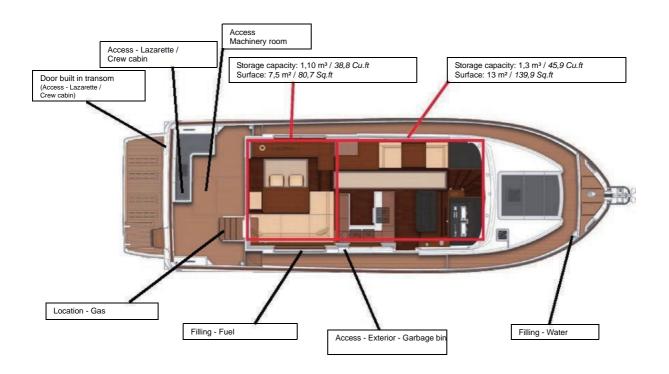
General Equipment list - North America





General Equipment list - North America







General Equipment list - North America

