

ST. JOHNS RIVER STATE COLLEGE FLORIDA SCHOOL OF THE ARTS

2020-21 DISTRICT BOARD OF TRUSTEES

Samuel Garrison, J.D., Chairman Wendell D. Davis, Vice Chairman

Bobby Crum Brian Keith Leslie Dougher James Reid

Jan Conrad

Board Attorney – Ron Brown, J.D. Executive Secretary – Joe H. Pickens, J.D.

2020-21 EXECUTIVE MANAGEMENT COUNCIL

Joe H. Pickens, J.D. – President (Chairman)

Melissa C. Miller, J.D. – Senior Vice President/General Counsel & Executive Director, PAC Gilbert L. Evans, Jr., J.D., Ph.D. – Vice President, Student Affairs/Assistant General Counsel Melanie A. Brown, Ph.D. – Vice President, Academic Affairs/CAO & Executive Director, SAC Lynn Powers, Ed.D., C.P.A. – Vice President, Finance & Administration/CFO Caroline D. Tingle, M.P.A. – Vice President, Development & External Affairs/Director Clay County Community Relations

Rosalind M. Humerick, Ph.D. – Vice President, Assessment, Research & Technology David Campbell, Ph.D. – Vice President, Workforce Development/CTE

Accreditation

St. Johns River State College is accredited by the Southern Association of Colleges and Schools Commission on Colleges to award associate and baccalaureate degrees. Contact the Southern Association of Colleges and Schools Commission on Colleges at 1866 Southern Lane, Decatur, Georgia 30033-4097 or call 404-679-4500 for questions about the accreditation of St. Johns River State College.

ST. JOHNS RIVER STATE COLLEGE

FLORIDA SCHOOL OF THE ARTS



283 College Drive * Orange Park, FL 32065 * (904) 276-6800



5001 St. Johns Avenue • Palatka, FL 32177 • (386) 312-4200



2990 College Drive ***** St. Augustine, FL 32084 ***** (904) 808-7400

NON-DISCRIMINATION STATEMENT

St. Johns River State College does not discriminate against any person in its programs, activities, policies or procedures on the basis of race, ethnicity, color, national origin, marital status, religion, age, gender, sex, pregnancy, sexual orientation, gender identity, genetic information, disability, or veteran status. All questions or inquiries regarding compliance with laws relating to non-discrimination and all complaints regarding sexual misconduct or discrimination, may be directed to the Title IX Coordinator/Equity Officer, St. Johns River State College, 5001 St. Johns Avenue, Palatka, Florida, 32177; 386-312-4070.

TABLE OF CONTENTS

INTRODUCTION	1
History of St. Johns River State College	1
Mission Statement	3
Strategic Goals 2016-2021	3
ST. JOHNS RIVER STATE COLLEGE SERVICE DISTRICT	4
Service District Population	5
Population by Gender	5
Population by Age	5
Population by Race/Ethnicity	6
Economic Status by County	6
Educational Attainment by County	6
Public High School Graduates	7
Public High School Graduates with Standard Diploma	7
OVERVIEW OF THE COLLEGE	8
Academic Programs	8
Baccalaureate Degrees	8
Associate in Arts Degree	8
Associate in Science/Associate in Applied Science Degrees	8
College Credit Certificates	9
Career Certificates (formerly PSAV)	10
Adult Education	10
Educator Preparation Institute	10
Continuing and Community Education	10
Institutional Profile	11
Annual Unduplicated Student Headcount	11
Unduplicated Headcount by Predominant Campus	11
Enrollment by County	12
Annual FTE by Instructional Campus	13
Fundable FTE by Category of Instruction	13

FTE Enrollment History	14
FTE Enrollment by Time of Day	14
Student Financial Aid	15
Number of Students Receiving Financial Aid	15
Average Aid Disbursed per Student	15
Total Dollars Disbursed	16
STUDENT PROFILE	17
Demographic Information	17
Enrollment by Race/Ethnicity	17
Full-time vs. Part-time Status	18
Full-time vs. Part-time Students by Gender	18
Full-time vs. Part-time Students by Age	19
Average & Median Age by Full-time vs. Part-time Status	19
Academic Goal	20
Headcount Enrollment by Primary Degree	20
Total Headcount for A.S. Degrees & Credit Certificates	21
Headcount by Primary Program of Study	22
SPECIAL PROGRAMS	24
Distance Learning	24
Total Distance Learning Credit Hours Taught by Term	24
Online vs. Hybrid Courses	25
Dual Enrollment	26
Total Student Credit Hours	26
Unduplicated Headcount	26
Dual Enrollment Students Attending Class on a High School Site	27
Dual Enrollment Students by SJR State Campus	27
Dual Enrollment by Gender	28
STUDENT COMPLETIONS	29
Completers by Program of Study	29
Program Completers by Gender	29
Program Completers by Ethnicity	30

Baccalaureate Degree Completers	30
A.A. Degree Completers	30
A.S./A.A.S. Degree Completers	31
College Credit Certificate Completers	31
Career Certificate Completers	31
STUDENT ACCOMPLISHMENTS	32
General Education Outcomes	32
ETS® Proficiency Profile Results	32
Information Literacy	33
Information Literacy Classes Taught by Campus	33
SAILS Results	33
Post SJR State Achievement	34
University Transfers	34
GPAs of Student Transfers	36
Vocational Placement Rates	37
COLLEGE OPERATIONS	39
Learning Resources	39
Library Resources and Services	39
Academic Support Centers	40
College Personnel	40
Full-time Employees by Gender	40
Full-time Employees by Classification, Gender, & Race/Ethnicity	41
College Finances	42
Expenditures by College Function	42
Facilities	42
General Information: Campus Wide	42
Facilities, Land, & Buildings by Campus	42
Campus Safety	43
SJR State Crime Statistics for On-Campus Property	43

INTRODUCTION

Each year, St. Johns River State College issues the College Fact Book to provide accurate and consistent data for administration, faculty, staff, and the media. It is designed to provide a comprehensive overview of the College's service district, students, and various College functions using a number of data sources.

Every effort has been made to include the most accurate and recent data available. The primary sources of information for the Fact Book include the Florida College System Articulation Reports and Student Data Base, U.S. Department of Education Institute of Education Sciences, Economic Modeling Specialists, Inc. (EMSI), and internal college databases. Sources are cited for each table or graph, and more information may be available upon request.

The Fact Book was prepared by the staff in the Office of Research and Institutional Effectiveness. The Office of Research and Institutional Effectiveness aids the College in reaching its goals by facilitating an institutional effectiveness program that is based on systematic planning and assessment as well as providing data and analysis that supports institutional improvement. The Department supports the College's accreditation, planning, research, and grants functions.

History of St. Johns River State College

Named for the geographically and historically significant river that winds through its district, St. Johns River Junior College was established as a public institution in 1958 to serve the counties of Clay, Putnam, and St. Johns. It was one of several public junior colleges founded in accordance with legislation enacted by the 1957 session of the Florida Legislature. The College officially opened on February 25, 1958 with an inaugural class of 191 students. Dr. B. R. Tilley was appointed as the first president.

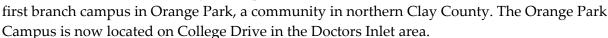
Dr. Tilley resigned his position in July 1965, and C. L. Overturf, Jr. was appointed interim

president until Dr. Charles W. LaPradd was inaugurated as the second president on January 1, 1966. After six years of service, Dr. LaPradd resigned in April 1972, and Dr. Robert L. McLendon, Jr., former Vice President and Dean of Academic Affairs, was appointed president. The College's third president, Dr. Robert L. McLendon, Jr., announced his retirement in 2008 after serving 36 years as president. On November 1, 2008, Joe H. Pickens, J.D., a Putnam County native and former state legislator, was appointed as the College's fourth president.

St. Johns River State College Presidents

B.R. Tilley 1958-1965 Charles W. LaPradd 1966-1972 Robert L. McLendon, Jr. 1972-2008 Joe H. Pickens 2008-pres. The Florida School of the Arts began full operation as a part of St. Johns River Junior College with a charter class of 51 students in August of 1976. The first state-supported professional arts school for high school and college students in Florida, the school has continued to grow as its curriculum has expanded. The Florida School of the Arts serves the entire state of Florida.

In 1977, the College was officially renamed St. Johns River Community College and opened its





In July 1986, the College opened its second branch campus, this time in St. Augustine in the Fullerwood School, a site made available by the St. Johns County School Board. In January 1996, the St. Augustine faculty, staff, and students moved to the newly constructed campus located on State Road 16.

The 1997 Senate Bill 1688 authorized St. Johns River Community College to become a fully comprehensive community college by offering workforce development programs. Two years later, the College offered the inaugural programs in this area including law enforcement, corrections, and apprenticeship programs in

carpentry, electrical, and heating and air conditioning.

The College opened the Thrasher-Horne Center for the Arts on the Orange Park Campus in 2004. This complex hosts traveling art exhibits, Broadway-type shows and community events, and serves as a meeting site for business conferences and events.

In March 2010, the State Board of Education approved St. Johns River Community College's



proposal to offer two baccalaureate degrees: Early Childhood Education and Organizational Management. Receiving its accreditation from the Southern Association of Colleges and Schools in June 2010, the College held its inaugural baccalaureate classes in January 2011. The College has since added another baccalaureate degree in Nursing.

The College community voted on a new name that would appropriately reflect the institution's level change. In September 2010, the Board approved the College's new name, St. Johns River State College.

Mission Statement

St. Johns River State College, an open-access, public institution of higher education in Northeast Florida, promotes excellence in teaching and learning to enrich the lives of its students and strengthen its community. The College offers certificates, associate and baccalaureate degrees, and provides high-quality education, training, and cultural opportunities to encourage scholarly achievement. St. Johns River State College creates a supportive learning environment that includes services and resources to enable students to meet their educational goals.

Strategic Goals 2016-2021

St. Johns River State College (SJR State) meets its mission through the following goals:

Goal 1: Strengthen the student experience in intake and onboarding.

Goal 2: Increase student achievement and success.

Goal 3: Contribute to community enrichment and economic development.

Goal 4: Invest in effective college-wide operations.









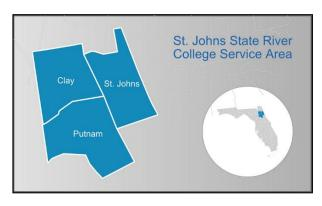
ST. JOHNS RIVER STATE COLLEGE SERVICE DISTRICT



St. Johns River State College (SJR State or the College) is located in Northeast Florida. Since 1958, the College has operated as an open access institution providing a broad range of educational opportunities to the region including college credit certificates; associate degrees; and, in response to incredible need for the place-bound students in the district, limited, workforce-targeted baccalaureate degrees.

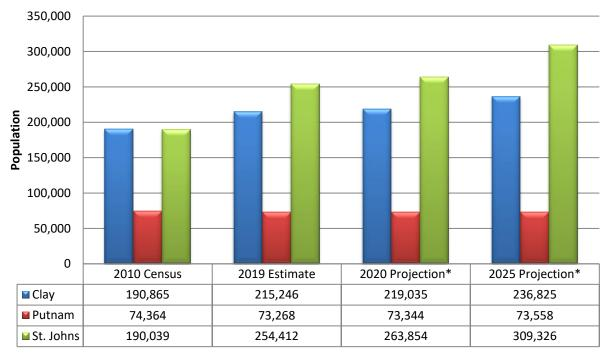
More than 10,000 students attend SJR State annually. Many are the first in their families to go to college. Many come with the aspirations of gaining the knowledge and skills for careers. Students come to be professionals in health care, business, law enforcement, and information technology. Some students will continue on for bachelor's degree at SJR State; others transfer to one of the public universities in Florida.

St. Johns River State College provides a vital role in the community by providing educational opportunities to a traditionally economically and educationally disadvantaged region. Rich, strong ties to the cities, businesses, and K12 schools in the district have helped SJR State to be a strong educational leader in this community. SJR State graduates empower the region in critical economic development.



© Economic Modeling System, Inc 2014

Service District Population



^{*} Projection based on 2019 estimate

Source: Florida Legislature Office of Economic & Demographic Research Retrieved from: http://edr.state.fl.us/Content/area-profiles/county/index.cfm

Population by Gender (2019)

Gender	Clay	Putnam	St. Johns	Florida
Females	111,519	37,592	134,214	11,053,513
Males	108,544	36,816	127,830	10,571,301
Total	220,063	74,409	262,044	21,624,814

Source: EMSI 2020.2

Population by Age (2019)

Age	Clay	Putnam	St. Johns	Florida
Age 0-14	41,412 (19%)	13,335 (18%)	46,146 (18%)	3,557,656 (17%)
Age 15-24	26,483 (12%)	7,727 (10%)	29,010 (11%)	2,487,951 (12%)
Age 25-44	56,345 (26%)	15,811 (21%)	59,232 (23%)	5,448,924 (25%)
Age 45-64	60,126 (27%)	20,028 (27%)	73,736 (28%)	5,650,284 (26%)
Age 65+	35,696 (16%)	17,508 (24%)	53,920 (21%)	4,479,999 (21%)

Source: EMSI 2020.2

Population by Race/Ethnicity (2019)

Race/Ethnicity	Clay	Putnam	St. Johns	Florida
American Indian or Alaska Native	0.40%	0.27%	0.23%	0.25%
Asian	3.05%	0.62%	3.21%	2.89%
Black or African American	11.55%	15.80%	5.19%	15.55%
Native Hawaiian and other Pacific Islander	0.11%	0.05%	0.07%	0.06%
Non-White Hispanic	1.88%	1.42%	0.78%	2.35%
White Hispanic	8.71%	9.19%	6.60%	24.14%
White, Non-Hispanic	71.53%	71.12%	82.60%	53.06%
Two or more races	2.77%	1.53%	1.87%	1.69%

Source: EMSI 2020.2

Economic Status by County

Economic Status	Clay	Putnam	St. Johns	Florida
Per Capita Personal Income (2018)	\$42,909	\$31,773	\$68,149	\$50,070
Median Household Income (2018)	\$62,653	\$35,649	\$77,323	\$53,267
Unemployment Rate (2019) ¹	3.0%	4.3%	2.6%	3.1%

Source: US Department of Commerce, Bureau of Economic Analysis; QuickFacts U.S. Census Bureau

Unemployment Rates Retrieved from: http://freida.labormarketinfo.com

Educational Attainment by County (2019)1

Education Level	Clay	Putnam	St. Johns	Florida
Less Than 9th Grade	3%	9%	2%	6%
9th Grade to 12th Grade	6%	12%	4%	7%
High School Diploma	31%	42%	22%	29%
Some College	25%	19%	20%	20%
Associate's Degree	11%	6%	9%	10%
Bachelor's Degree	16%	8%	27%	18%
Graduate Degree and Higher	8%	5%	16%	10%

Source: EMSI 2020.2

¹Not Seasonally Adjusted Annual Rate

 $^{^{1}}$ Percentage of 2019 population age 25 and over; + or – 1% due to rounding in the source.

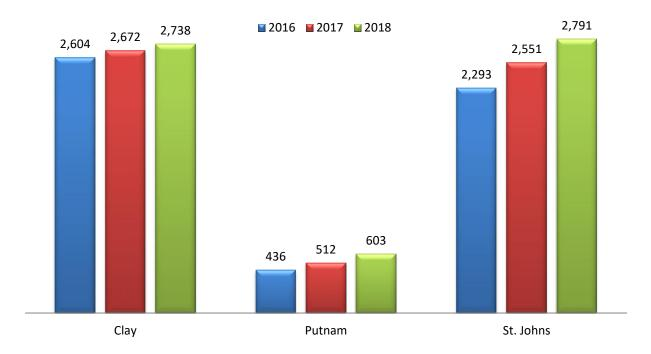
Public High School Graduates (2018)

District	Clay	Putnam	St. Johns	Florida
Number of graduates with standard high				
school diploma	2,738	603	2,791	180,059
Enrolled in a Florida public postsecondary				
institution in fall 2018	48.1%	35.9%	58.4%	54.6%
Enrolled in Independent Colleges and				
Universities of Florida (ICUF) in fall 2018	3.0%	1.6%	4.5%	3.8%
Attending a Florida College System				
institution during fall 2018	29.6%	26.6%	26.9%	35.4%
Attending a state university in Florida				
during fall 2018	19.1%	6.7%	32.7%	19.5%
Attending a technical education center in				
Florida during fall 2018	0.5%	3.3%	1.0%	1.6%

Source: Florida Department of Education Retrieved from: http://web05.fldoe.org/readiness/

Public High School Graduates with Standard Diploma

Three-Year Trend



Source: Florida Department of Education Retrieved from: http://web05.fldoe.org/readiness/

OVERVIEW OF THE COLLEGE

Academic Programs

St. Johns River State College provides an array of academic programs to meet the needs of the community at locations in Clay, Putnam, and St. Johns Counties. College programs include Bachelor of Applied Science, Bachelor of Science, Associate in Arts, Associate in Science, Associate in Applied Science degrees as well as a number of college credit certificate and career certificate (vocational) programs. The College also offers adult education programs for residents of Putnam County who wish to attain their GED® credential. St. Johns River State College provides a number of lifelong learning opportunities in the form of community and continuing education courses.

Baccalaureate Degrees

St. Johns River State College began offering baccalaureate degree programs in January 2011. The degrees were selected based on specific workforce driven data, and economic need. A bachelor's degree is awarded for successful completion of an undergraduate curriculum in a 2+2 manner such that a completed associate's degree is required of applicants.

The College offers three baccalaureate degrees: A Bachelor of Applied Science (B.A.S.) in Organizational Management, a Bachelor of Science (B.S.) degree in Early Childhood Education, and a Bachelor of Science in Nursing (B.S.N.). All require a minimum of 120 college-level credit hours, which includes 36 credit hours in general education as well as program specific courses.

Associate in Arts Degree

The Associate in Arts (A.A.) degree is the legally recognized transfer degree for the Florida College System and is specifically designed for the student who wishes to transfer into the state university system as a university junior. The A.A. degree requires a minimum of 60 college-level credit hours, which includes 36 credit hours in general education and 24 hours of university transfer program prerequisites/electives.

Associate in Science/Associate in Applied Science Degrees

The Associate in Science (A.S.) and Associate in Applied Science (A.A.S.) degrees are for students planning to enter a career at the semi-professional level upon completion of the program of study. The A.S. and A.A.S. degree programs provide instruction in two areas: general education and program specific education related to specific careers. General education courses are designed to help develop a well-rounded individual and enhance employment potential.

A.S./A.A.S. DEGREE PROGRAMS

Accounting Technology
Applied Management
Business Administration
Computer Information Technology
Medical Office Administration
Computer Programming and Analysis
Health Information Technology
Health Information Technology
Medical Office Administration
Network Systems Technology

Criminal Justice Technology Nursing

Data Science and Analysis

Nursing: LPN Bridge to ASN
Emergency Medical Services

Radiologic Technology
Engineering Technology

Respiratory Care

In addition to the A.S./A.A.S. programs listed above, the Florida School of the Arts awards the Associate of Science degree in a number of visual or performing arts related areas.

FLORIDA SCHOOL OF THE ARTS A.S. DEGREE PROGRAMS

Acting Stage Management
Dance Studies/Dance Performance Theater Technology
Musical Theater Visual Art

College Credit Certificates

The college credit certificate programs are designed to prepare students for immediate entry into a career in the workforce. These programs may be completed in as little as one year and are an intermediate step toward the related Associate in Science (A.S.) degree in that area of study.

COLLEGE CREDIT CERTIFICATES				
Accounting Technology Management	Information Technology Analysis			
Accounting Technology Operations	Information Technology Support Specialist			
Accounting Technology Specialist	Logistics and Transportation Specialist			
Business Management	Mechatronics			
Business Operations	Mobile Device Technology			
Business Specialist	Network Infrastructure – CISCO			
Computer Programmer	Network Security			
Computer Programming Specialist	Network Server Administration			
Criminal Justice Technology Specialist	Office Management – Medical Office			
Digital Marketing Management	Paramedic			
Emergency Medical Technician	Risk Management and Insurance Management			
Engineering Technology Support Specialist	Risk Management and Insurance Operations			
Health Care Services	Robotics and Simulation Technician			
Help Desk Support Technician	Stage Technology			
Human Resource Administrator	Web Development Specialist			
Information Technology Administration				

Career Certificates (formerly PSAV)

Postsecondary job training programs prepare students for entry into a given career or vocation. Each of these programs prepares students for a specific occupation or one of a cluster of related occupations.

CAREER CERTIFICATE PROGRAMS

Correctional Officer – Crossover to Law

Enforcement Academy

Corrections Probation Officer Crossover to

Corrections Academy

Corrections Probation Officer Crossover to

Law Enforcement Academy

Florida Corrections Officer Academy

Florida Law Enforcement Academy

Law Enforcement Officer – Crossover training

to Florida CMS Correctional

Medical Assisting

Nursing Assistant

Practical Nursing

Adult Education

Adult Education classes are offered in Putnam County. In 2012-2013, St. Johns River State College became the sole educational provider for adult education in Putnam County, through an arrangement with the Putnam County School District. Adult Education classes are offered for Putnam County students who wish to improve their basic educational skills and/or prepare to earn a Florida High School Diploma through the GED® program. The program is open entry.

Educator Preparation Institute

Through the Educator Preparation Institute (EPI), the College provides quality training for both current and future educators. The EPI's alternative teacher certification prepares non-education bachelor degree holders for teacher certification. In addition, the institute provides professional development instruction to assist current teachers in meeting re-certification requirements.

Continuing and Community Education

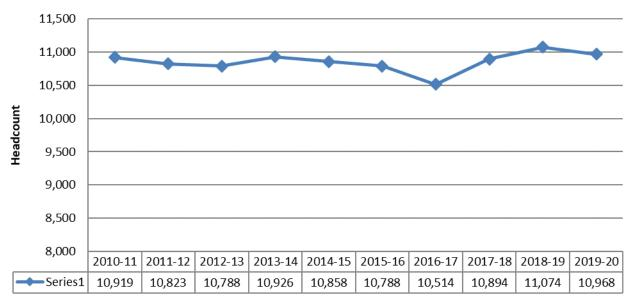
St. Johns River State College is committed to extending the College beyond its traditional course offerings and campuses into the community through a variety of non-credit programs. These programs include childcare training, continuing education courses, contract customized training for business and industry, non-credit job enhancement courses, and non-credit recreation and leisure courses.

In addition, the College has developed a number of initiatives to support College Access and Readiness. Programs include the 12th Grade Tours and College and Career Readiness Rallies for middle school students.

Institutional Profile

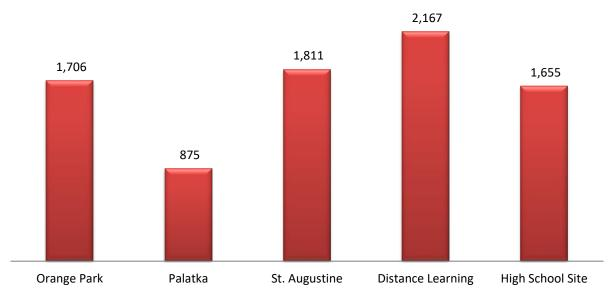
Annual Unduplicated Student Headcount

St. Johns River State College's annual unduplicated headcount for the past 10 years is shown below. From 2010-11 through 2015-16, headcount was relatively flat. After a drop experienced in 2016-17, headcount in 2017-18 returned to 2014-15 levels and increased for both 2018-19 and 2019-20.

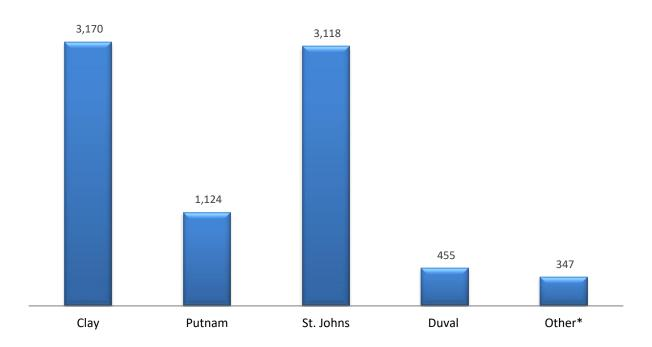


Source: Internal SJR State Database

Unduplicated Headcount by Predominant Campus (Fall 2019)



Enrollment by County (Fall 2019)



Source: Internal SJR State Database

*Note: includes approximately 99 students who did not identify a county



Annual FTE* by Instructional Campus

Campus	2016-17	2017-18	2018-19	2019-20
Orange Park	1,154.9	1,047.1	985.1	1,049.7
Palatka	499.2	508.0	453.5	421.9
St. Augustine	1,004.1	957.7	967.6	943.5
Distance Learning**	1,255.8	1,453.3	1,573.8	1,709.0
Other∆	488.6	556.3	608.7	544.9
Total	4,402.6	4,522.4	4,588.7	4,669.0

Source: Internal SJR State Database

Fundable FTE by Category of Instruction*

Category of Instruction*	2016-17	2017-18	2018-19	2019-20
Advanced & Professional – lower division (A&P)	3,054.4	3,207.4	3,247.8	3,268.1
Postsecondary Vocational (PSV)	899.7	892.2	873.8	923.0
Developmental Education (DE)	98.7	79.7	59.5	50.7
Educator Preparation Institute (EPI)	31.8	28.2	30.8	33.2
Postsecondary Adult Vocational (PSAV)	101.0	83.1	121.4	116.3
Adult Basic Education	32.5	30.2	29.4	25.8
Adult Sec./GED Prep	23.9	19.1	13.0	6.3
Upper Division	180.4	195.2	213.4	234.0
Total	4,422.4	4,535.1	4,589.1	4,657.4

Source: Florida College System FTECOLF (FTE-3) Reports 2016-17, 2017-18, 2018-19, 2019-20

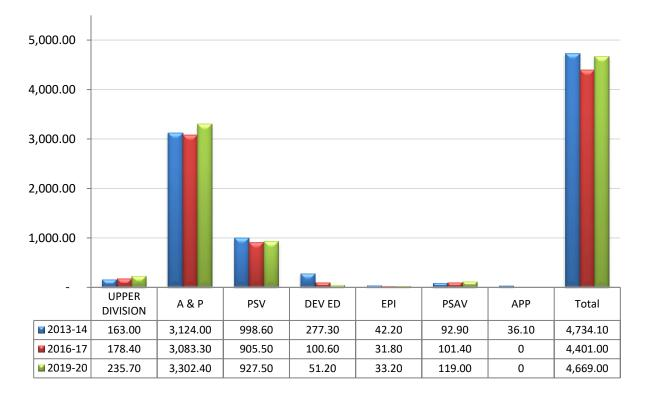
^{*} Fundable FTE (excluding Adult Education) by report year.

^{**} Does not include hybrid courses. These are assigned to the campus where 50% of the course is taught.

 $^{^{\}Delta}$ Most of these courses are taught on a high school site to dual enrollment students.

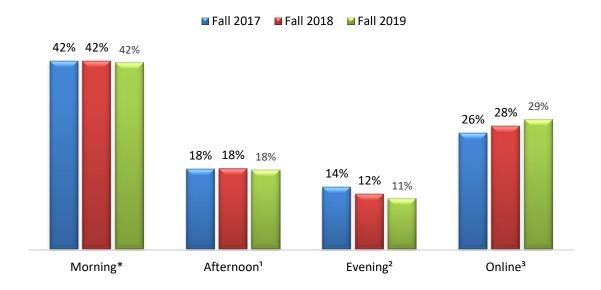
^{*}Note: A&P, PSV, DE, & EPI are calculated as credit FTE where 1 FTE = 30 credit hours. One non-credit FTE = 900 contact/clock hours.

FTE Enrollment History*



Source: Internal SJR State Database

FTE Enrollment by Time of Day (Fall Term)



Source: Internal SJR State Database

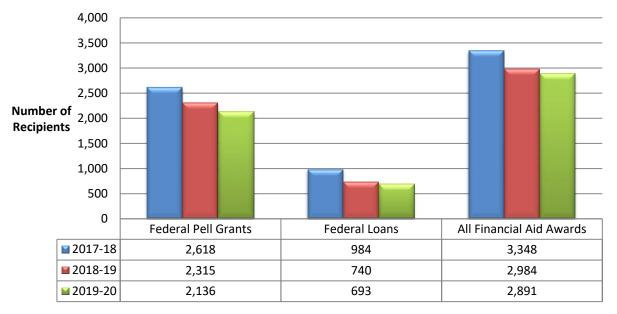
Class start times: *Between 8:00 a.m. and noon; 1 between noon and 4:00 p.m.; 2 after 4:00 p.m. (93.5% \geq 5:30 p.m.); 3 no time specified (93% are online courses)

^{*}Reporting Year FTE. Does <u>not</u> include Adult Education or Non-FTE generating courses.

Student Financial Aid

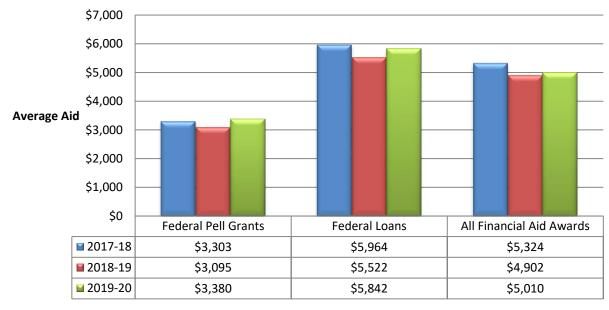
Students who qualify for financial assistance may be able to obtain help through scholarships, loans, grants, and part-time work. These programs are funded by state and federal funds. Awards are made on an academic year basis, and the amount of the assistance is determined by individual need, student eligibility, program regulations, and availability of funds.

Number of Students Receiving Financial Aid



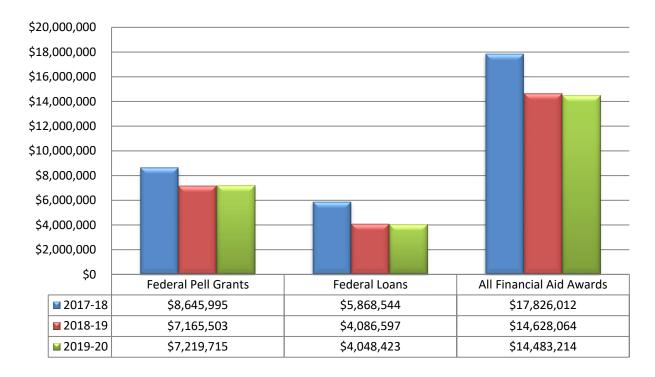
Source: St. Johns River State College Financial Aid Reports

Average Aid Disbursed per Student



Source: St. Johns River State College Financial Aid Reports

Total Dollars Disbursed



Source: St. Johns River State College Financial Aid Reports

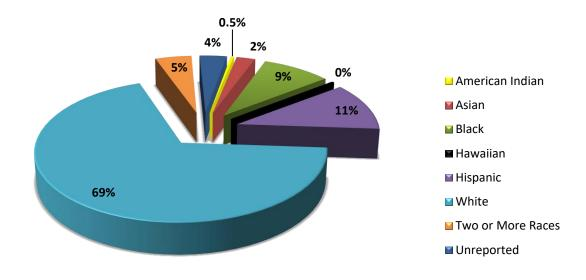


FALL 2019 STUDENT PROFILE

Demographic Information

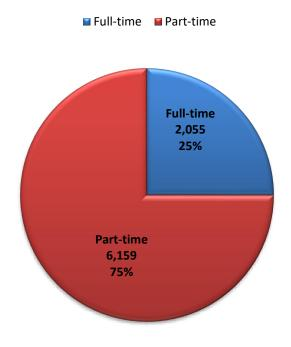
The following information is a summary of the fall 2019 student population (unduplicated headcount):

Enrollment by Race/Ethnicity (Fall 2019)



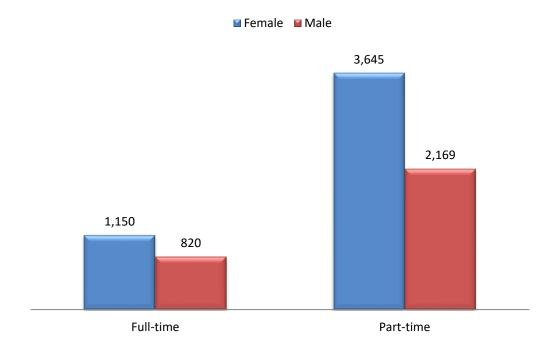
Race/Ethnicity	Headcount	Percent
American Indian	34	0.4%
Asian	198	2.4%
Black	727	8.9%
Hawaiian	18	0.2%
Hispanic	938	11.4%
White	5,626	68.5%
Two or More Races	385	4.7%
Unreported	288	3.5%

Full-time vs. Part-time Status (Fall 2019)



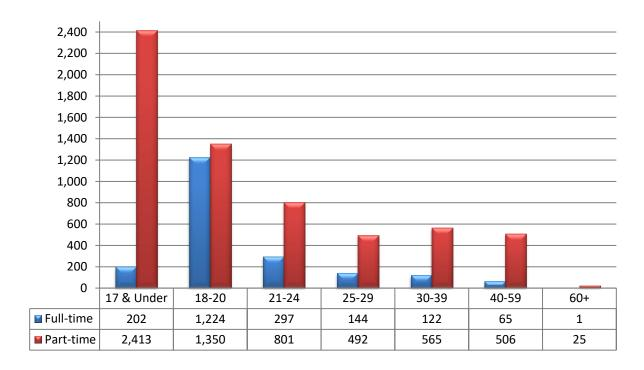
Source: Internal SJR State Database

Full-time vs. Part-time Students by Gender* (Fall 2019)



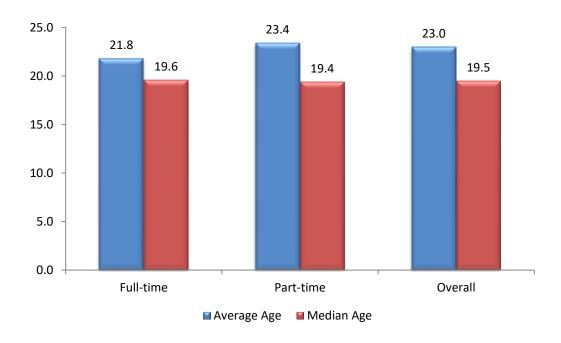
^{*} Does not include 430 students who did not declare a gender

Full-time vs. Part-time Students by Age (Fall 2019)



Source: Internal SJR State Database

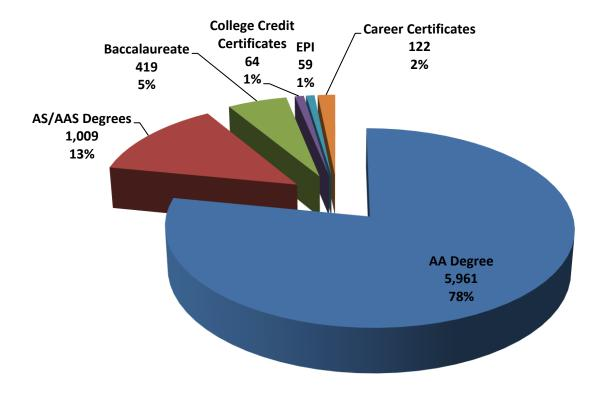
Average & Median Age by Full-time vs. Part-time Status (Fall 2019)



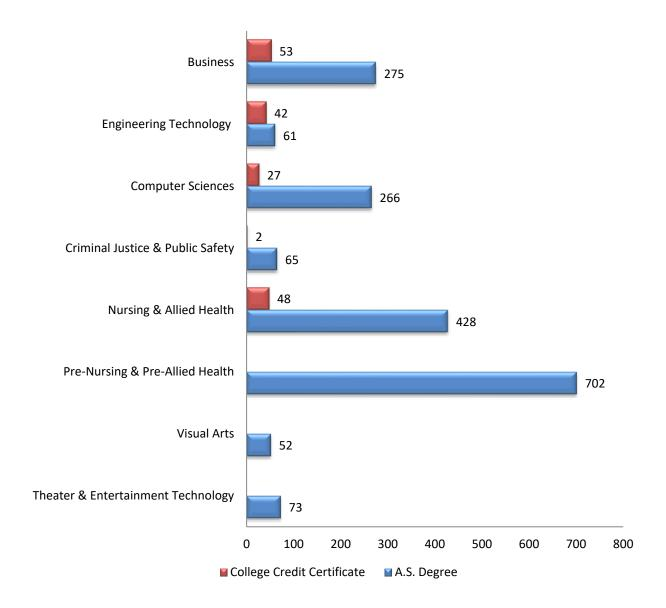
Academic Goal

According to fall 2019 semester data, seventy-eight percent (78%) of St. Johns River State College degree and certificate seeking students are pursuing an Associate in Arts (A.A.) Degree, which is transferrable to the State University System (SUS). The data further show that 13% of students are seeking an Associate in Science (A.S.) or Associate in Applied Science (A.A.S.) degree, which prepares students to enter the workforce. The number of students pursuing a baccalaureate degree was 419 in fall 2019.

Headcount Enrollment by Primary Degree (Fall 2019)



Total Headcount* for A.S. Degrees & Credit Certificates (Fall 2019)



^{*} Includes both primary and secondary programs of study; 17% of students had a secondary program of study so headcount is duplicated between primary and secondary programs in these instances.

Headcount by Primary Program of Study (Fall 2019)

The following tables provide a headcount by primary program of study for associate in science (A.S.), associate in applied science (A.A.S.), college credit certificate (CCC), career and technical certificate (CTC), or baccalaureate (B.S./B.A.S.) programs for the fall 2019 semester.

Allied Health	
Program	Headcount
Emergency Medical Services	27
Emergency Medical Technician (CCC)	22
Health Information Technology	12
Pre-Health Information Technology	13
Health Services Management	18
Health Care Services (CCC)	4
Paramedic (CCC)	12
Medical Assisting (CTC)	12
Medical Office Administration	21
Radiologic Technology	37
Pre-Radiologic Technology	23
Respiratory Care	11
Pre-Respiratory Care	3

Baccalaureate Degrees	
Program	Headcount
Early Childhood Education (B.S.)	41
Nursing (B.S.)	158
Organizational Management (B.A.S.)	
Supervision and Management Concentration	138
Health Care Administration Concentration	58
Computer Information Systems Concentration	22

Business	
Program	Headcount
Accounting Technology	17
Accounting Technology Management (CCC)	4
Applied Management	3
Business Administration	119
Business Management (CCC)	3
Business Operations (CCC)	1
Business Specialist (CCC)	1
Human Resource Administrator (CCC)	1
Logistics and Transportation Management (CCC)	1

Computer Science and Information Technology	
Program	Headcount
Computer Information Technology	65
Information Technology Support Specialist (CCC)	1
Computer Programing and Analysis	70
Computer Programmer (CCC)	4
Computer Programming Specialist (CCC)	2
Internet Services Technology	11
Internet Technology Administration	1
Web Development Specialist	2
Network Systems Technology	37
Network Infrastructure (CCC))	1
Network Security (CCC)	2

Criminal Justice & Public Safety	
Program	Headcount
Criminal Justice Technology (A.S.)	35
Law Enforcement Officer (CTC)	65
Correctional to Law Enforcement Officer (CTC)	3
Correctional Officer (CTC)	5
Law Enforcement to Correctional Officer (CTC)	4
Probation Officer to Law Enforcement Officer (CTC)	1

Engineering Technology	
Program	Headcount
Engineering Technology	52

Florida School of the Arts	
Program	Headcount
Visual Art	41
Acting	16
Dance Performance	10
Musical Theater	28
Theater Technology	5
Stage Management	6

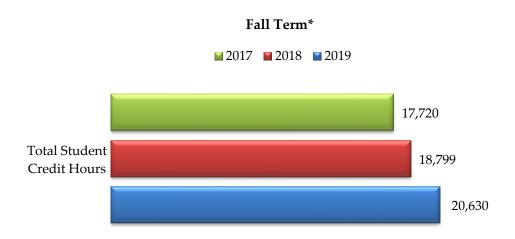
Nursing & Allied Health	
Program	Headcount
Nursing – accepted	212
Pre-Nursing	117
Nursing Assistant (CTC)	9
Practical Nursing (CTC)	25

SPECIAL PROGRAMS

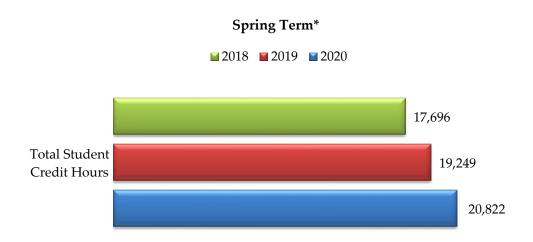
Distance Learning

St. Johns River State College is committed to offering quality distance learning courses. All of SJR State's distance learning courses are instructor-led and use the same schedule as on-campus courses. The College offers both online and hybrid courses. Online courses are taught completely online, although some courses require on-campus tests, labs, or other meetings. In comparison, hybrid courses consist of some coursework online and some coursework on-campus. Distance learning allows students to take college courses from home and accommodates students who have work or home schedules that would prevent them from attending a traditional on-campus class.

Total Distance Learning Credit Hours Taught by Term

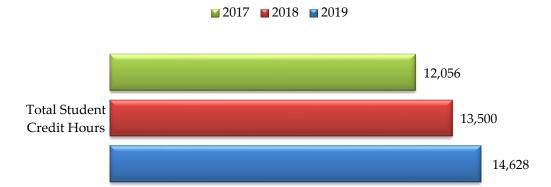


*PSV, A&P, and Dev Ed Courses Source: Internal SJR State Database



*PSV, A&P, and Dev Ed Courses Source: Internal SJR State Database

Summer Terms*



*PSV, A&P, and Dev Ed Courses Source: Internal SJR State Database

Online vs. Hybrid Courses*

	Fall 2017		Fall 2018		Fall 2019	
	Hybrid	Online	Hybrid	Online	Hybrid	Online
Number of sections taught	55	249	53	264	46	296
Total student credit hours	2,382	15,338	2,625	16,174	2,250	18,239

	Spring 2018		Spring 2019		Spring 2020	
	Hybrid	Online	Hybrid	Online	Hybrid	Online
Number of sections taught	52	255	61	270	57	300
Total student credit hours	2,183	15,513	2,472	16,777	2,174	18,483

	Summer 2017		Summer 2018		Summer 2019	
	Hybrid	Online	Hybrid	Online	Hybrid	Online
Number of sections taught	29	191	34	213	30	229
Total student credit hours	1,073	10,983	1,371	12,129	1,244	13,384

^{*}PSV, A&P, and Developmental Education Courses

Dual Enrollment

Dual Enrollment at St. Johns River State College provides eligible high school students the opportunity to earn college credit while earning credit toward a high school diploma. Students can take dual enrollment courses that will lead to an Associate in Arts or Associate in Science degree. This program serves public and private high school students, as well as home-schooled students. Students may take courses either on the high school site or on one of SJR State's campuses, with most students enrolled on a high school site.

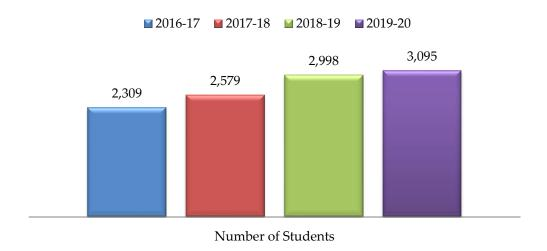
Total Student Credit Hours



Total Student Credit Hours

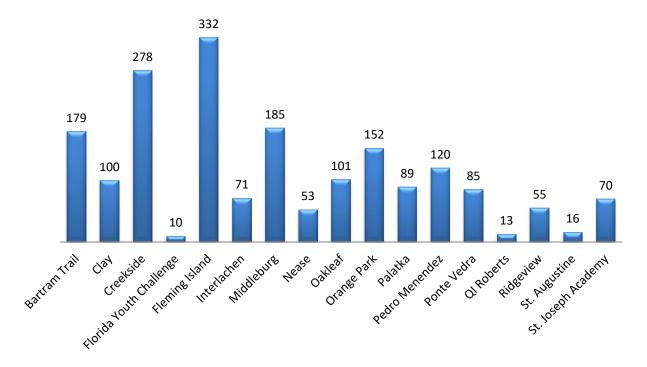
Source: Internal SJR State Database (Report Year)

Unduplicated Headcount



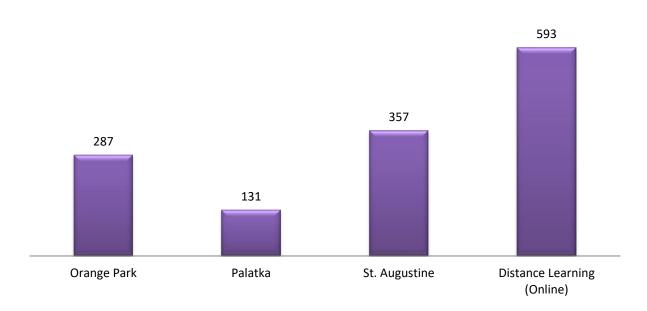
Source: Internal SJR State Database (Report Year)

Dual Enrollment Students Attending Class on a High School Site (Fall 2019)

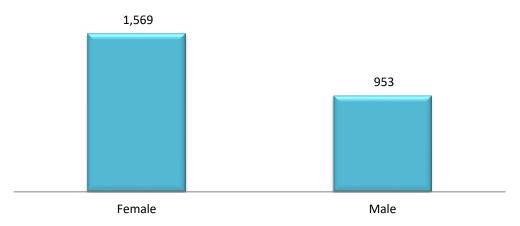


Source: Internal SJR State Database

Dual Enrollment Students by SJR State Campus (Fall 2019)



Dual Enrollment by Gender* (Fall 2019)

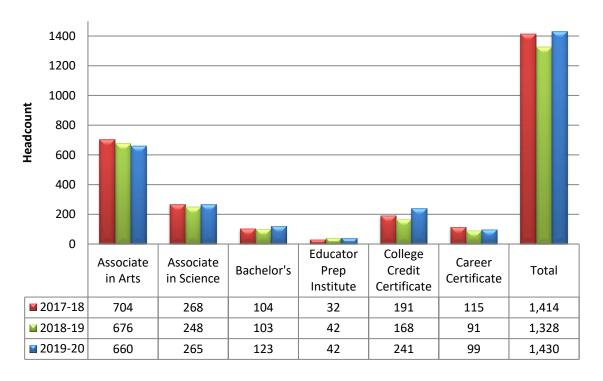


*Does not include 224 who had an unreported gender Source: Internal SJR State Database



STUDENT COMPLETIONS

Completers by Program of Study



Source: Florida College System Student Database Reports AA1AREPT Term 1E-3E

Program Completers by Gender

	2017-18			2018-19			2019-20		
Degree	Female	Male	Unkn.*	Female	Male	Unkn.*	Female	Male	Unkn.*
Associate in									
Arts	432	240	32	401	237	38	385	239	36
Associate in									
Science	189	67	12	185	52	11	182	75	8
Bachelor's	<i>7</i> 5	26	3	78	24	0	98	25	0
Educator									
Prep									
Institute	19	11	2	28	9	5	20	19	3
College									
Credit									
Certificate	123	65	3	103	57	8	98	130	13
Career									
Certificate	50	62	3	29	59	3	51	45	3
Total	888	471	55	824	438	65	834	533	63

^{*}Unknown race and/or gender

Source: Florida College System Student Database Reports AA1AREPT Term 1E-3E

Program Completers by Ethnicity

Baccalaureate Degree Completers

Ethnicity	2017-18	2018-19	2019-20
Alien	0	1	0
Asian	1	0	2
American Indian	1	0	0
Black	11	11	8
Hispanic	5	4	9
Pacific	1	1	0
Two or More Races	4	3	5
White	78	83	99
Unknown*	3	0	0
Total	104	103	123

^{*}Unknown race and/or gender

Source: Florida College System Student Database Reports AA1AREPT Term 1E-3E

A.A. Degree Completers

Ethnicity	2017-18	2018-19	2019-20	
Alien	4	0	3	
Asian	14	11	17	
American Indian	5	2	0	
Black	44	42	42	
Hispanic	64	75	73	
Pacific	1	1	1	
Two or More Races	17	32	40	
White	523	475	448	
Unknown*	32	38	36	
Total	704	676	660	

^{*}Unknown race and/or gender

Source: Florida College System Student Database Reports AA1AREPT Term 1E-3E

A.S./A.A.S. Degree Completers

Ethnicity	2017-18	2018-19	2019-20
Alien	0	0	0
Asian	8	5	6
American Indian	3	2	0
Black	21	28	23
Hispanic	21	19	27
Pacific	0	0	2
Two or More Races	6	6	8
White	197	177	191
Unknown*	12	11	8
Total	268	248	265

^{*}Unknown race and/or gender

Source: Florida College System Student Database Reports AA1AREPT Term 1E-3E

College Credit Certificate Completers

Ethnicity	2017-18	2018-19	2019-20
Alien	0	0	0
Asian	1	3	9
American Indian	0	0	0
Black	18	16	20
Hispanic	19	9	23
Pacific	0	0	1
Two or More Races	1	5	12
White	149	127	163
Unknown*	3	8	13
Total	191	168	241

^{*}Unknown race and/or gender

Source: Florida College System Student Database Reports AA1AREPT Term 1E-3E

Career Certificate Completers

Ethnicity	2017-18	2018-19	2019-20
Alien	0	0	1
Asian	1	0	1
American Indian	0	0	2
Black	18	11	16
Hispanic	15	9	11
Pacific	0	0	1
Two or More Races	3	3	4
White	75	65	60
Unknown*	3	3	3
Total	115	91	99

^{*}Unknown race and/or gender

Source: Florida College System Student Database Reports AA1AREPT Term 1E-3E

STUDENT ACCOMPLISHMENTS

General Education Outcomes

All degree programs at St. Johns River State College include a general education component that ensures that each degree graduate achieves a breadth of knowledge in areas such as humanities, science, and social sciences and develops key skills in critical thinking, reading, writing and mathematics. In addition to measuring learning outcomes in general education courses, the College assesses its general education program by asking selected students to take the *ETS*® Proficiency Profile. As shown below, the total score for SJR State students was higher than the cohort on this norm-referenced instrument in 2020. This was also true for the majority of sub-scores for individual skills/context-based areas.

ETS® Proficiency Profile Results, 2020

Skill/Context	SJR State SJR State Associate Baccalaureate Students¹ Students²		Students at all Institutions ³
Critical Thinking	111.09	111.58	110.2
Reading	117.14	119.03	116.5
Writing	113.45	114.41	113.0
Mathematics	112.79	112.43	112.1
Humanities	113.72	114.45	113.2
Social Science	113.03	113.10	112.0
Natural Sciences	114.82	116.79	114.2
Total Score	441.56	444.25	438.6

Source: ETS® Proficiency Profile Results for 2019-2020 academic year

³All 2 year institutions



¹Administered to associate degree students in third English course

²Administered to baccalaureate students in capstone course

Information Literacy

Upon request of a faculty member, librarians offer classroom and reference lectures and tours designed to meet the particular needs of an academic program. Evaluation tools are provided for each of these sessions to measure classroom effectiveness and student outcomes for this service.

Information Literacy Classes Taught by Campus

	Orange Park		Palatka		St. Augustine		Total	
	Classes	# of	Classes	# of	Classes	# of	Classes	# of
Year	Taught	Patrons	Taught	Patrons	Taught	Patrons	Taught	Patrons
2017-18	45	865	26	370	62	1273	133	2,508
2018-19	51	904	26	480	49	1112	126	2,496
2019-20	41	976	14	208	35	795	90*	1,979

Source: SJR State Department of Library Resources

St. Johns River State College also administers the Standardized Assessment of Information Literacy Skills (SAILS) to ENC 1102: Composition II students. This assessment is a nationally normed test on information literacy skills. The results below are for spring 2020 students. Scores for the comparison group (peer institutions) as well as for all students who took the SAILS test are also included.

SAILS Results, Spring 2020

SAILS Skill Set	SJR State Students	Comparison Group	All Institutions
Davidonina a Dassanda Stratagra	492	505	516
Developing a Research Strategy	±10	±2	±1
Colocting Finding Tools	476	496	492
Selecting Finding Tools	±14	±3	±1
Coordina	459	476	481
Searching	±12	±2	±1
Heine Eindine Teel Feetung	512	530	538
Using Finding Tool Features	±19	±4	±1
Datriaria a Carraga	456	497	510
Retrieving Sources	±17	±4	±1
Esselve time Courses	460	461	472
Evaluating Sources	±14	±3	±1
Do num on tin a Course	416	454	445
Documenting Sources	±17	±4	±1
Understanding Economic, Legal,	440	462	482
and Social Issues	±14	±3	±1

Source: SAILS Results - Spring 2020 ENC 1102

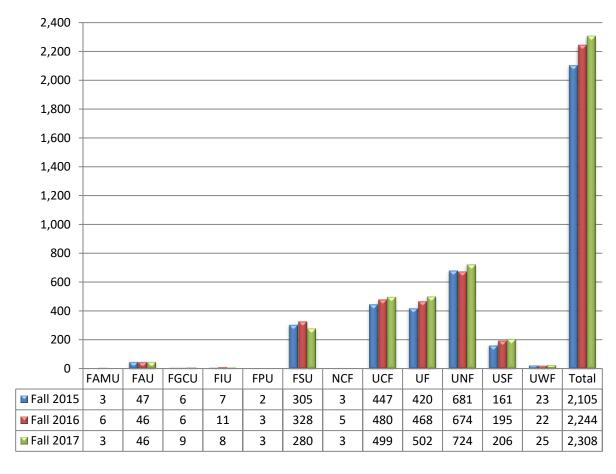
^{*}Information Literacy classes also occurred off campus

Post SJR State Achievement

University Transfers

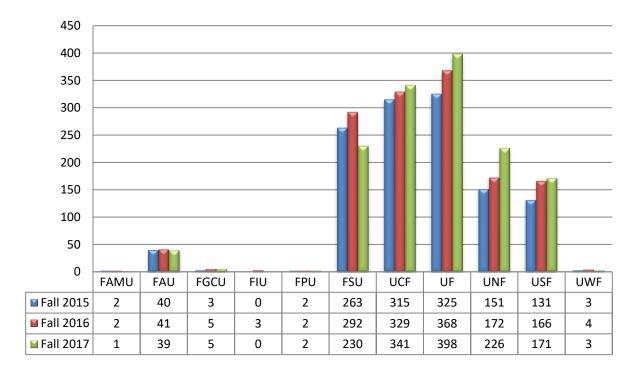
The graph below depicts that the majority of St. Johns River State College students who transfer to a Florida public university attend the University of North Florida (UNF). In 2010, recognizing this trend, St. Johns River State College formalized an articulation agreement with UNF with the "Gateway Program." The Gateway Program facilitates a transition from an Associate in Arts degree at St. Johns River State College to one of UNF's baccalaureate programs.

SJR State AA Transfers by Public University*



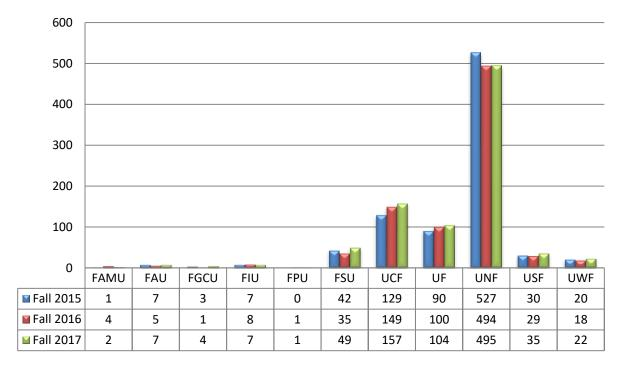
^{*}Includes students who did <u>not</u> graduate from St. Johns River State College Source: Florida College System Articulation Report 2015-2017

SJR State Students Transferring prior to Earning 60 Credit Hours



Source: Florida College System Articulation Report 2015-2017

SJR State Students Transferring after Earning 60 Credit Hours

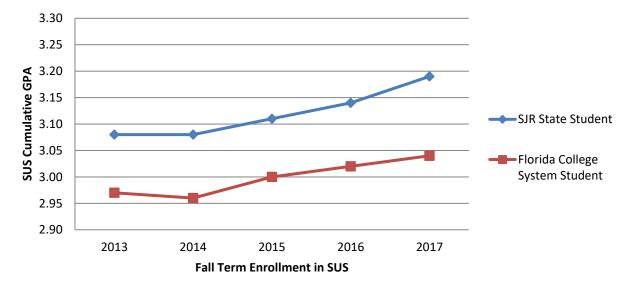


Source: Florida College System Articulation Report 2015-2017

GPAs of Student Transfers

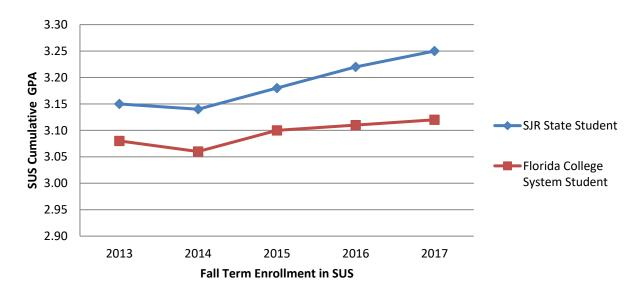
Students from St. Johns River State College tend to achieve higher GPAs at State University System (SUS) institutions than other Florida College System transfers. This is true whether they transfer before earning 60 hours at SJR State or after earning 60 hours (the length of the an A.A. degree) at SJR State.

Cumulative GPAs of SJR State Transfers*



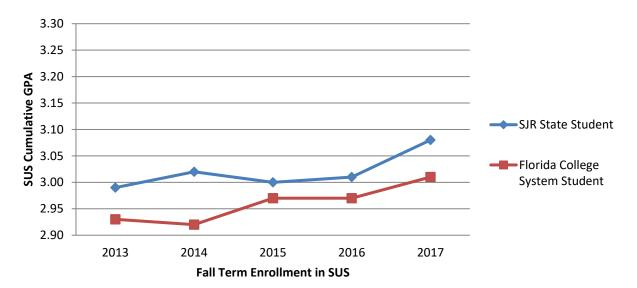
^{*}Only includes students who did <u>not</u> graduate from St. Johns River State College Source: Florida College System Articulation Report 2013-2017

GPAs of Students Transferring Prior to Earning 60 Hours



Source: Florida College System Articulation Report 2013-2017

GPAs of Students Transferring After Earning 60 Hours



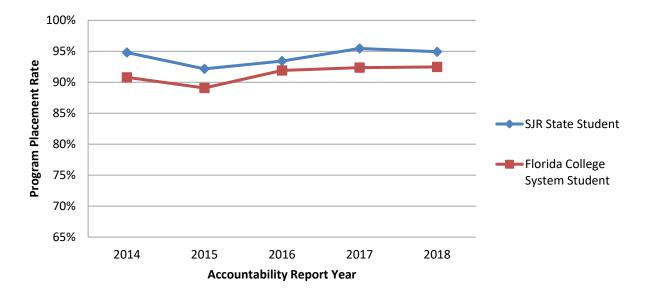
Source: Florida College System Articulation Report 2013-2017

Vocational Placement Rates

Another measure of post SJR State student achievement is that of placement rate where placement refers to whether or not a former student is employed in an occupation that relates to their instruction at SJR State. Placement rates are calculated for students who were enrolled in Associate in Science/Applied Science degrees, college credit certificates, post-secondary adult vocational certificates and apprenticeship programs. Those who go into the military or continue their education are also included in this rate. Placement information is provided by the Florida Education and Training Placement Information Program (FETPIP).

Placement rates for students from SJR State are higher than those for the Florida College System as a whole. This is true whether they completed the program at SJR State or left before completing the program.

Vocational Placement Rates for Program Completers



Source: Florida College System Accountability Reports 2014-18

Vocational Placement Rates for Program Leavers



Source: Florida College System Accountability Reports 2014-18

COLLEGE OPERATIONS

Learning Resources

Each SJR State campus has a library and computer lab that provides a comfortable environment designed to offer faculty, students, and staff a wide variety of services, resources, and facilities to meet their informational and research needs. The libraries and computer labs each offer 63 ½ hours of service per week while classes are in session and provide additional weekend hours during final exams week. Each campus library is staffed by a qualified group of full-time and part-time professional librarians and support staff who are available to assist students and faculty during hours of operation.

Each SJR State campus has an Academic Support Center (ASC) that provides professional tutoring services in math and peer-tutoring in math and other subjects. Each ASC offers services for 40 hours per week while classes are in session.

The figures for the Learning Resources' divisions below are through May 31, 2020.

Library Resources and Services 2019 – 2020

Resources	63,157 books
	161,860 eBooks
	11,373 DVDs
	134 online databases & digital services
Use	11,701 physical items loaned
	7,366 eBooks loaned
	13,787 eVideo views
	110,012 full-text articles read
	49,009 LibGuide views
Research &	6,534 people received answers to 10,842 directional & reference questions
Instructional	77 people received online help via chat*; average duration – 8 min. 49 sec.
Services	1,979 students attended Library's 90 instructional sessions (5 off-site)
	516 people attended the 65 Library-sponsored events held on campus
	47 College-sponsored outreach events held with Library representatives
Circulation &	30,012 circulation transactions completed
Technical Services	13,063 items acquired, catalogued, & processed from physical collections

^{*}Chat service began March 16, 2020

Source: SJR State Department of Library Services

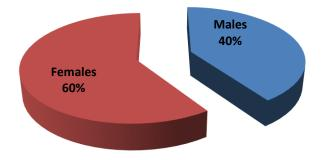
Academic Support Centers

- 8,924 student visits to the Academic Support Centers (ASCs)
- 145 people received online help via chat*; average duration 15 min. 30 sec.
- 229 students attended the ASC's 99 workshops
- 174 classroom visits conducted
- 23 College-sponsored outreach events held with ASC representatives
- 2,758 Smartthinking sessions logged totaling 1,737 hours

Source: SJR State Department of Library Services

College Personnel

Full-time Employees by Gender (2019)



Source: 2019 IPEDS Data

^{*}Chat service began March 16, 2020

Full-time Employees by Classification, Gender, & Race/Ethnicity (Fall 2019)

	Black, Non-	American			White, Non-	Two or More		
Classification	Hispanic	Indian	Asian	Hispanic	Hispanic	Races	Unknown	Total
Males		T		ī				
Management	3	0	1	0	6	0	2	12
Instructional	6	1	0	1	55	0	7	70
Business & Financial	0	0	0	0	0	0	0	0
Computer,								
Engineering, & Science	0	0	0	0	13	0	1	14
Community Service,					_			_
Legal, Arts, & Media	0	0	0	0	7	0	0	7
Librarian	0	0	0	0	2	0	0	2
Library Technician	0	0	0	0	0	0	0	0
Natural Resource,								
Construction, and	0	0	0	0	3	0	0	3
Maintenance Office & Admin	0	0	U	U	3	0	0	3
Support	2	0	0	1	11	0	0	14
Service	4	1	1	2	11	0	1	20
Other Educ. Services	0	0	0	0	0	0	0	0
Total Males	15	2	2	4	108	0	11	139
Females				<u> </u>	100	v	11	107
Management	0	0	0	0	16	0	0	16
Instructional	5	0	3	1	59	0	1	69
Business & Financial	1	0	0	1	8	0	0	10
Computer,	1	0	0	1	U	0	0	10
Engineering, & Science	0	0	0	0	5	0	1	6
Community Service,								
Legal, Arts, & Media	1	0	0	1	8	0	0	10
Librarian	1	0	0	0	1	0	0	2
Library Technician	0	0	0	0	5	0	0	5
Natural Resource,								
Construction, and								
Maintenance	0	0	0	0	0	0	0	0
Office & Admin	4-					_		
Support	12	1	0	1	70	2	1	87
Service	1	0	0	1	0	0	0	2
Other Educ. Services	0	0	0	0	4	0	0	4
Total Females	20	1	3	4	176	2	3	211
Males + Females	35	3	5	8	284	2	14	350

Source: 2019 IPEDS Data

College Finances

Expenditures by College Function

	Percent of Total Core Expense								
Fiscal Year	Instruction	Public Academic Student Institutional Other Core nstruction Service Support Services Support Expenses							
2016-17	43%	2%	9%	11%	19%	16%			
2017-18	42%	1%	9%	11%	19%	17%			
2018-19	39%	1%	9%	10%	18%	23%			

Source: 2017, 2018, 2019 IPEDS Data

Facilities

General Information: Campus Wide

Campus Information	Total
Number of Campuses	3
Total Acreage of All Property	353.88

Source: SJR State Facilities Report

Facilities, Land, & Buildings by Campus

		Number of	Gross
Campus	Acres	Buildings	Square Feet
Orange Park	95.68	9	208,577
Palatka	93	21	240,781
St. Augustine	165.2	8	112,598

Source: SJR State Facilities Report

Campus Safety

The mission of St. Johns River State College's Department of Campus Safety and Security is to provide a safe, secure, and productive college learning environment for students, faculty, staff, and visitors.

St. Johns River State College security officers are licensed by the State of Florida and armed. Contract security officers are also licensed and consist of both armed and unarmed officers. College and contract security officers work closely with local law enforcement agencies on reporting and follow-up actions or investigations related to criminal activities on campus. In order to facilitate this relationship and to assist in crime prevention, all employees and students are encouraged to promptly report all criminal or suspicious activity to the security officer on duty on the campus.

The 2019 Crime Statistics listed below indicate that SJR State continues to be a very safe college with an extremely low crime rate.

SJR State Crime Statistics for On-Campus Property (2019)

Campus	Orange Park	Palatka	St. Augustine
Murder/Non Negligent Manslaughter	0	0	0
Negligent Manslaughter	0	0	0
Rape	0	0	0
Fondling	0	0	0
Statutory Rape	0	0	0
Incest	0	0	0
Robbery	0	0	0
Aggravated Assault	0	0	0
Burglary	0	1	0
Motor Vehicle Theft	0	0	0
Arson	0	0	0
Arrests: Weapons (Carrying, Possessing, etc,)	0	0	0
Disciplinary Referrals: Weapons (Carrying, Possessing, etc.	0	0	0
Arrests: Drug Abuse Violations	0	1	0
Disciplinary Referrals: Drug Abuse Violation	0	0	0
Arrests: Liquor Law Violation	0	0	0
Disciplinary Referrals: Liquor Law Violations	0	0	0
Domestic Violence	0	0	0
Dating Violence	0	0	0
Stalking	0	0	0

Source: SJR State Department of Public Safety/Security



