

FOOTBALL

2021 SCHEDULE / RESULTS

DATE	OPPONENT	TV	TIME (MT)/RESULT
Sept. 2 (THUR)	@ UCF	ESPN	L, 31-36
Sept. 10 (FRI)	UTEP	FS1	W, 54-13
Sept. 18 (SAT)	OKLAHOMA STATE	FS1	L, 20-21
Sept. 25 (SAT)	@ Utah State *	CBS	W, 27-3
Oct. 2 (SAT)	NEVADA *	FS1	L, 31-41
Oct. 9 (SAT)	@ BYU	ABC	1:30 p.m.
Oct. 16 (SAT)	AIR FORCE *	FOX/FS1/FS2	2 TBA
Oct. 30 (SAT)	@ Colorado State *	CBS SN	5 p.m.
Nov. 6 (SAT)	@ Fresno State *	CBS SN	5 p.m.
Nov. 12 (FRI)	WYOMING *	FS1	7 p.m.
Nov. 20 (SAT)	NEW MEXICO *	FOX/FS1/FS2	2 TBA
Nov. 26 (FRI)	@ San Diego State *	CBS	10 a.m.

HOME GAMES IN BOLD // * - Mountain West Game

BRONCO GAME NOTES

GAME 6 | @ BYU





#10 AP /

BOISE STATE

..... 2-3, 1-1 MW

LEADERS

PASSING H. Bachmeier (305.8 YPG) RUSHING G. Holani(30.8 YPG) RECEIVING K. Shakir(103.6 YPG) TACKLES

. JL Skinner (10.2 TPG) SACKS I. Bagnah (5.0) INTERCEPTIONS

. . . . T. LeBeauf (3)

#10 COACHES

. 5-0

LEADERS PASSING J. Hall (187.0 YPG) RUSHINGT. Allgeier

. (112.8 YPG) RECEIVING N. Pau'u (56.2 YPG) TACKLES K. Pili (10.3 TPG) SACKS

. U. Leiataua (2.5) INTERCEPTIONS M. Moore (2)

SERIES HISTORY

OVERALL RECORD:7-4
HOME RECORD:
ROAD RECORD:
STREAK:
LONGEST STREAK:
MOST POINTS SCORED:
55; 55-30 (Oct. 24, 2014)
WIDEST MARGIN OF VICTORY:

DATE: Saturday, Oct. 9 **TIME:** 1:30 p.m. (MT) LOCATION: Provo, Utah

STADIUM: ... LaVell Edwards Stadium

TV:.....ABC Dave Pasch (Play-by-Play) Dusty Dvoracek (Analyst)Tom Luginbill (Field Analyst)

RADIO: Bronco Radio Network Bob Behler (Play-by-Play)Pete Cavender (Analyst)

THE GAME

The Boise State football team will travel to Provo, Utah, to square off against 10th-ranked BYU in the team's final nonconference game of the 2021 regular season, Saturday (Oct. 9). The Broncos and Cougars are slated to kick at 1:30 p.m. at LaVell Edwards Stadium, and the game will be nationally televised on ABC.

This week's game will be the first regular-season broadcast on ABC since the Broncos' road match-up at Nevada, Dec. 1, 2012. The Broncos defeated the Wolf Pack, 27-21, that day.

TABLE OF CONTENTS

							Weekly Schedule /
							Notes /
							Quick Facts
							ise State University
							National Polls /
		٠.					Poll Notes
5 .		٠.					.National Rankings
6.		٠.					MW Standings /
							MW Schedule
							Series History
7.		٠.			(Opi	ponent Schedules ,
		٠.					. Future Schedules
							Depth Char
							Game Notes /
		٠.					Record When
10.		٠.					Game Notes /
							Graduates
							Game Notes /
							Drive Summary
12.		٠.					. Offensive Notes ,
		٠.					Explosive Plays
							. Offensive Notes ,
							Broncos in the NFL
							. Defensive Notes /
		٠.					The Hammer
							. Defensive Notes
							Debuts
							ecial Teams Notes ,
							2021 Watch Lists
17.		٠.					. Individual Notes /
		٠.					Captains . Individual Notes /
18.		• •					Lyle Smith
							. Individual Notes
							nco Radio Network
							Sacks For Hunger
20		٠.				 	mes Against the As
							The Against the As
							Uniforms
							Coach Andy Avalos
							Assistant Coaches
26		• •	٠.	. ا	٥١	Sta	itistical Comparisor
							rters / Participation
27 28.	 . 20	• •				rtai	Ranking History
							on-Saturday Games
							National TV Games
							Blocked Kicks
							anked Opponents /
 34	 -36						OT Games
							y-Game Summaries
							Rosters /
							Pronunciation
							umulative Statistics

THIS WEEK'S SCHEDULE

SUN

1-1:30 p.m. Press Conference w/ Andy Avalos (Zoom)

1:30-1:45 p.m.

w/ Tim Plough (Zoom)

Press Conference

11:30 a.m. Student-Athlete/ Assistant Coach Interviews (Zoom)

9-11:15 a.m.

Practice (Open)

12:15 p.m. Student-Athlete/ Assistant Coach Interviews (Zoom)

8:50-11 a.m.

Practice (Open)

11:30 a.m. Student-Athlete Interviews (Zoom)

9:50-11:10 a.m.

Practice (Closed)

9:50-11:00 a.m. Practice (Closed)

1:30 p.m. (MT) **Boise State** @ BYU (ABC)

Avalos/Plavers Following Game (Zoom)

1:45-2 p.m.

Press Conference Spencer Danielson (Zoom)

QUICK FACTS

LOCATION:..... Boise, Idaho **FOUNDED:**1932 NICKNAME: Broncos COLORS: Blue and Orange **STADIUM:** Albertsons Stadium (36,387) SURFACE: Blue Field Turf **CONFERENCE:....** Mountain West PRESIDENT: Dr. Marlene Tromp **DIRECTOR OF ATHLETICS:** Jeramiah Dickey **HEAD COACH:** Andy Avalos

RECORD AT BOISE STATE: 2-3, First Year OVERALL RECORD: . . . 2-3, First Year

SID STAFF ASSOCIATE AD/ STRATEGIC COMMUNICATIONS

. Joe Nickell joenickell@boisestate.edu(208) 631-5483

ASSOCIATE DIRECTOR/ STRATEGIC COMMUNICATIONS

.....Craig Lawson craiglawson@boisestate.edu(509) 432-9063

GRADUATE ASSISTANT/ STRATEGIC COMMUNICATIONS

.....sarahjoram@boisestate.edu

ADDRESS

..... 1910 University Dr. MS 1020 Boise, ID 83725

BRONCO GAME NOTES

THE SERIES

Despite being just 380 miles apart, Saturday's meeting is just the 12th all-time between Boise State and BYU. This week's game is also the 10th of a 12-year series that began in 2012 and will end in 2023. The schools announced a series extension last season - after a one-year hiatus in 2024, the rivalry will resume in Boise in 2025 for the first of a 10-year scheduling home-and-home agreement.

The Broncos are 7-4 against the Cougars all-time, including a 2-3 mark on the road. The Broncos' last road victory came Oct. 6, 2017 (24-7).

WHIMPEY UP FOR THE ACADEMIC HEISMAN

Fifth-year linebacker Riley Whimpey was named a semifinalist for the 2021 William V. Campbell Trophy, Sept. 29. The award recognizes the nation's top scholar-athlete. focusing on academic success, football performance and exemplary leadership. Whimpey joins fifth-year nickel Kekaula Kaniho and former Boise State center Mason Hampton as semifinalists for the award in recent years. Kaniho was named a finalist in 2020, earning an \$18,000 postgraduate scholarship, while Hampton earned the same honor in 2017.

VS RANKED OPPONENTS

Boise State is 15-21 all-time against ranked opponents, but has lost each of its last four games against teams in the top 25. Against top-10 opponents, Boise State is 5-3 all-time. The Broncos dropped last year's meeting with BYU, ranked No. 9 in each poll, which ended a streak of four-straight wins over top-10 teams.

Boise State will be looking for its first victory over a top-10 opponent as an unranked team since knocking off No. 8 Fresno State on the road in 2001 (35-30).

TWO WOULD BE A STREAK AROUND HERE

Boise State has not dropped consecutive games throughout the course of a single season since falling in the final two contests of 2016 - the regular-season finale against Air Force (27-20; Nov. 25) and against Baylor in the Cactus Bowl (31-12; Dec. 27).

IN INNOVATION U.S. News and World Report

We love Bronco Nation, and their engagement with us helps us achieve new heights at a university. Just as they cheer us on in athletic competition, they support us in trail-blazing teaching, research and service. The 'Blue Turf Thinking' they help us produce has earned us recognition as one of the **Top 50 Most Innovative National Universities**, according to U.S. News & World Report.

Our iconic blue football field is a powerful metaphor for our community's pathbreaking approaches to solving complex problems. Boise State has developed new strategies for how we do the work of a public university — serving our communities, engaging with industry, and supporting the thriving of Idaho and Idahoans.



(Oct. 3)

CONSECUTIVE YEARS IN THE RANKINGS

Boise State carries a streak of 19-straight seasons in the national rankings into 2021, tied with USC for the seventh-longest active streak in the country entering the season.

Boise State has been ranked for at least one week in either the AP or the Coaches Poll every season from 2002-20.

PRESEASON RANKINGS

Boise State enters its 2020 season receiving votes, but unranked in both the AP and Coaches Poll.

Over the course of the last 19 seasons, the Broncos opened a season unranked on 10 occasions, but finished the year ranked eight times - 2002, 2003, 2004, 2006, 2008, 2014, 2017 and 2019. In two of those seasons, 2006 and 2014, the Broncos capped the year with a victory in the Fiesta Bowl.

SUCCESS WHEN RANKED

Boise State has an all-time record of 119-22 (.844) when ranked in the top 25 of the AP Poll, the Coaches Poll or the College Football Playoff Poll. A complete history of the Broncos in the rankings can be found on pages 30-31.

	(Oct	. 3)		
Te	am R	ecor	d Pts	Pvs.
1	Alabama (53)	5-0	1541	1
2	Georgia (9)	5-0	1497	2
3	lowa	5-0	1381	5
4	Penn State	5-0	1360	4
5	Cincinnati	4-0	1320	7
6	Oklahoma	5-0	1248	6
7	Ohio State	4-1	1094	11
8	Oregon	4-1	1069	3
9	Michigan	5-0	1053	14
10	BYU	5-0	990	13
11	Mich. State	5-0	852	17
12	Okla. State	5-0	749	19
13	Arkansas	4-1	745	8
14	Notre Dame	4-1	701	9
15	Coastal Car.	5-0	694	16
16	Kentucky	5-0	662	NR
17	Ole Miss	3-1	601	12
18	Auburn	4-1	448	22
19	Wake Forest	5-0	412	24

Dropped from rankings: Texas A&M 15, Fresno State 18, UCLA 20, Baylor 21, Clemson 25

3-2 343

303

297

279

136

111

4-1

4-1

5-0

10

NR

NR

23

NR

NR

21 Clemson

22 NC State

25 Arizona State 4-1

23 Texas

24 SMU

20 Florida

23 NC State

22 Arizona State 4-1

25 San Diego St 4-0

21 Texas

24 SMU

Others receiving votes: Clemson 96, Texas A&M 41, Oregon State 27, Baylor 24, Mississippi State 18, Virginia Tech 13, Stanford 11, UTSA 10, Pittsburgh 6, Fresno State 5, Tennessee Tech 4, Western Michigan 3, Kansas State 2, Appalachian State 2, Boston College 1, UCLA 1

Te	am	Recor	d Pts	Pvs.
1	Alabama (63	5-0	1623	1
2	Georgia (2)	5-0	1562	2
3	Iowa	5-0	1429	5
4	Penn State	5-0	1397	6
5	Oklahoma	5-0	1380	4
6	Cincinnati	4-0	1358	8
7	Ohio State	4-1	1172	10
8	Michigan	5-0	1125	14
9	Oregon	4-1	1000	3
10	BYU	5-0	968	15
11	Mich. State	5-0	911	16
12	Okla. State	5-0	798	18
13	Notre Dame	4-1	777	7
14	Kentucky	5-0	758	23
15	Coastal Car.	5-0	699	16
16	Arkansas	4-1	652	11
17	Ole Miss	3-1	629	12
18	Florida	3-2	464	9
19	Auburn	4-1	463	22
20	Wake Forest	5-0	441	25

Dropped from rankings: Texas A&M 13, UCLA 20, Fresno State 21, Baylor 24

3-2

4-1

4-1

5-0

288

257

256

142

141

19

NR

NR

NR

NR

Others receiving votes: Texas A&M 105, San Diego State 103, Baylor 40, Pittsburgh 34, Oregon State 27, Iowa State 27, Virginia Tech 24, Boston College 14, UTSA 13, Appalachian State 11, Fresno State 8, Liberty 7, Mississippi State 6, North Carolina 5, Maryland 5, Western Michigan 2, Texas Tech 2, Nevada 1, Louisiana 1

ALL-TIME WINNING PERCENTAGE

TE.	AM	W	L	T	PCT
1.	Ohio State	935	328	53	.7306
2.	Alabama	934	331	43	.7305
3.	Notre Dame	922	329	42	.729
4.	Michigan	969	350	36	.728
5.	Oklahoma	922	329	53	.7273
6 .	Boise State	467	175	2	.7267
7.	Texas	927	379	33	.705
8.	USC	855	354	54	.698
9.	Penn State	907	398	41	.689
10.	Nebraska	908	403	40	.687
11.	Tennessee	852	404	53	.671
12.	Florida State	554	274	17	.666
13.	Georgia	844	427	54	.657
14.	LSU	820	422	47	.654

CONFERENCE WINNING % (SINCE 2000)

TE.	AM	RECORD	PCT
1.	Boise State	145-18	.890
2.	Ohio State	145-26	.847
3.	Oklahoma	153-32	.827
4.	Alabama	124-45	.734
5.	Clemson	125-47	.727
6.	Georgia	125-50	.714
7.	USC	123-51	.707
8.	Oregon	128-54	.703
9.	LSU	120-54	.690
10.	Florida	121-55	.688
11.	Texas	123-57	.683
12.	TCU	119-57	.676
13.	Virginia Tech	114-56	.671
14.	Florida State	114-57	.667
15.	Wisconsin	112-60	.651
*Mil	nimum 100 Games in l	FBS	

HOME WINNING % (SINCE 2000)

340

29

.650

33.39

643

TE.	AM	RECORD	РСТ
1.	Oklahoma	121-11	.917
2 .	Boise State	123-12	.911
3.	Ohio State	132-15	.898
4.	LSU	125-22	.850
5.	Georgia	114-21	.844
6.	Oregon	114-23	.832
7.	Clemson	126-28	.818
8.	Alabama	116-26	.817
9.	Wisconsin	117-28	.807
10.	Florida	110-28	.797
11.	Auburn	122-32	.792
12.	USC	97-28	.776
13.	TCU	101-28	.783
14.	Michigan	114-32	.781
15.	Texas	99-31	.762

OVERALL WINNING % (SINCE 2000)

TEAM	RECORD	РСТ
1. Ohio State	230-45	.836
2. Boise State	226-48	.825
3. Oklahoma	233-51	.820
4. Alabama	210-63	.769
5. LSU	209-66	.760
6. Georgia	211-69	.754
7. Clemson	209-74	.739
8. Oregon	196-74	.726
9. TCU	190-77	.712
10. USC	182-74	.711
11. Texas	192-80	.706
12. Florida	192-82	.701
13. Wisconsin	192-83	.698
14. Virginia Tech	191-88	.685
15. Florida State	185-91	.670
*Minimum 100 Games in F	BS	

15. App. State

HIGHEST-SCORING TEAMS (SINCE 2000)

TE	AM	GMS	PTS	AVG
1.	Oklahoma	284	11,063	38.95
2.	Boise State	274	10,429	38.06
3.	Oregon	279	10,122	37.49
4.	Texas Tech	268	9,725	36.29
5.	Texas	272	9,466	34.80
6.	Ohio State	275	9,517	34.61
7.	Okla. State	269	9,296	34.56
8.	Clemson	283	9,470	33.46
9.	Alabama	273	9,117	33.40

8,848

265

10. Houston

WINS BY WEST COAST TEAMS (SINCE 2000)

TE	AM	WINS
1.	Boise State	226
2.	Oregon	196
3.	USC	182
4.	BYU	174
	Utah	174
6.	Fresno State	156
7.	Stanford	152
8.	Arizona State	144
9.	Hawai'i	143
10.	. Washington	139

^{*}Minimum 100 Games in FBS

^{*}Minimum 100 Games in FBS

MOUNTAIN WEST STANDINGS

MOUNTAIN	MW	PCT	OVERALL	PCT
Boise State	1-1	.500	2-3	.400
Utah State	1-1	.500	3-2	.600
Air Force	1-1	.500	4-1	.500
Wyoming	0-0	.000	4-0	1.000
Colorado State	0-0	.000	1-3	.250
New Mexico	O-1	.000	2-3	.400
WEST	MW	PCT	OVERALL	PCT
WEST Nevada	MW 1-0	PCT 1.000	OVERALL 3-1	PCT .750
			• • • • • • • • • • • • • • • • • • • •	
Nevada	1-0	1.000	3-1	.750
Nevada San Jose State	1-0 1-0	1.000	3-1 3-2	.750
Nevada San Jose State Hawai'i	1-0 1-0 1-1	1.000 1.000 .500	3-1 3-2 3-3	.750 .600 .500

SERIES HISTORY

BYU						
DATE	LOC	W/L	SCORE	ATT	BSU	OPP
Oct. 30, 2003	Α	W	50-12	60,554		
Sept. 24, 2004		Н	W	28-27	30,601	21/21
Sept. 20, 2012	Н	W	7-6	36,864	24/NR	
Oct. 25, 2013	Α	L	20-37	62,954		
Oct. 24, 2014	Н	W	55-30	36,752		
Sept. 12, 2015	Α	L	24-35	63,470	20/22	
Oct. 20, 2016	Н	W	28-27	34.575	14/14	
Oct. 6, 2017	Α	W	24-7	59,753		
Nov. 3, 2018	Н	W	21-16	35,241		
Oct. 19, 2019	Α	L	25-28	58,930	14/13	
Nov. 6, 2020	Н	L	17-51	1,100	21/23	9/9

MOUNTAIN WEST SCHEDULE

THIS WEEK

DATE		TIME (MT)
Oct. 9 (Saturday)		
Boise State at BYU	ABC	1:30 p.m.
San Jose State at Colorado State*	FS1	1:30 p.m.
Wyoming at Air Force*	CBS SN	5 p.m.
New Mexico at San Diego State*	FS1	7 p.m.
New Mexcio State at Nevada	CBS SN	8:30 p.m.

LAST WEEK

DAIE	RESULI
Oct. 1 (Friday)	
BYU at Utah State	BYU, 34-20
Oct. 2 (Saturday)	
Nevada at Boise State*	NEV, 41-21
UNLV at UTSA	UTSA, 24-17
Air Force at New Mexico*	AFA, 38-10
N.M. State at San Jose State	SJSU, 37-31
Fresno State at Hawai'i*	UH, 27-24

FUTURE SCHEDULES

A look at Boise State's future nonconference schedules by year can be found below:

2022

Sept. 3 - @ Oregon State Sept. 17 - UT Martin Sept. 24 - @ UTEP Nov. 5 - BYU

Sept. 2 - @ Washington Sept. 9 - UCF Sept. 16 - North Dakota Oct. 21 - @ BYU

2024

Aug. 31 - @ Georgia Southern Sept. 7 - Oregon State Sept. 14 - @ Oregon Sept. 21 - Houston

2025

Aug. 30 - @ USF Sept. 13 - Oregon Sept. 20 - @ Houston Oct. 25 - BYU

2026

Sept. 5 - @ Oregon Sept. 12 - East Carolina Nov. 7 - @ BYU

2027

Sept. 4 - @ Rice Sept. 11 - USF Sept. 18 - @ Marshall Sept. 25 - BYU

2028

Sept. 2 - Cincinnati Sept. 9 - @ East Carolina Sept. 16 - Georgia Southern Sept. 23 - @ BYU

2029

Sept. 1 - @ Cincinnati Sept. 8 - @ Washington Sept. 15 - Rice Sept. 22 - BYU

2030

Aug. 31 - @ Memphis Sept. 21 - @ BYU

2031

Sept. 13 - Memphis Sept. 27 - BYU

Sept. 11 - Washington State Sept. 25 - @ BYU

2033

Sept. 10 - @ Washington State Sept. 24 - BYU

10/30 11/6

11/20

11/27

at USC

IDAHO STATE

at Georgia Southern

2034

Sept. 23 - @ BYU

2021 OPPONENT SCHEDULES

TIME (MT)

W, 35-14 W, 23-3 **L, 49-45**

W, 31-7 W, 38-10

5 p.m.

5 p.m. 10:30 a.m.

5 p.m. TBA

1:30 p.m.

TIME (MT) L, 42-23 L, 24-21

Ŵ, 22-6 L, 24-14

1:30 p.m.

5 p.m. 7:30 p.m.

1:30 p.m. 5 p.m. 10 p.m.

5 p.m.

7 p.m.

TIME (MT) W, 45-0 L, 31-24

W, 63-10

L, 27-24 TBA

TBA 8:30 p.m.

5 p.m.

5 p.m.

TIME (MT) W, 19-16 W, 50-43

W, 45-12

W, 24-22 5 p.m.

1:30 a.m.

TBA

TRA 1:30 p.m.

7 p.m. 6 p.m.

1 p.m.

TIME (MT) W, 27-17 W, 34-23

L, 34-0 L, 20-13

L, 38-10 7 p.m.

1:30 p.m.

TIME (MT)

W, 33-31 (3OT)

W, 28-10 W, 38-14

W, 48-21 7 p.m.

8:30 p.m. 5 p.m.

8:30 p.m.

. TBA **8:30 p.m.** 9:30 p.m.

10 a.m.

5 p.m.

5 p.m. 5 p.m. TBA

Noon

TBA

40-37 W, 38-30

 TBA

	20	21 OPPONE	VI SCF	1EDULES	
	at UCE Sout 2			AID FORCE* Oct :	16
	at UCF - Sept. 2 (AAC)		DATE	AIR FORCE* - Oct.	TIME
DATE	OPP	TIME (MT)	9/4	LAFAYETTE	W,
9/2 9/11	BOISE STATE BETHUNE-COOKMAN	W, 36-31 W, 63-14	9/11 9/18	at Navy UTAH STATE *	W
9/17	at Louisville	L, 42-35	9/25	FLORIDA ATLANTIC	L, 4 W
10/2	at Navy*	L, 34-30	10/2	at New Mexico*	W,
10/9 10/16	EAST CAROLINA* at Cincinnati*	4 p.m. TBA	10/9 10/16	WYOMING* at Boise State*	:
10/22	MEMPHIS*	5 p.m.	10/23	SAN DIEGO STATE*	!
10/30	at Temple* TULANE*	TBA TBA	11/6 11/17	vs. Army at Colorado State*	10:30
11/6 11/13	at SMU*	TBA	11/13 11/19	at Nevada*	
11/20	CONNECTICUT*	TBA	11/26	UNLV*	1:30
11/27	SOUTH FLORIDA*	1:30/5 p.m.		COLORADO STATE* - O	ct. 30
	UTEP - Sept. 10		DATE	OPP	TIME
DATE	(C-USA) OPP	TIME (MT)	9/3 9/11	SOUTH DAKOTA STATE VANDERBILT	L, -
8/28	at New Mexico State	W, 30-3	9/18	at Toledo	Ĺ,
9/4	BETHUNE-COOKMAN	W, 38-28	9/25	at Iowa	Ĺ,
9/10 9/25	at Boise State NEW MEXICO	Ĺ, 54-13 W, 20-13	10/9 10/16	SAN JOSE STATE* at New Mexico*	1:30
10/2	OLD DOMINION*	W, 28-21	10/22	at Utah State*	7:30
10/9	at Southern Miss* LOUISIANA TECH*	5 p.m.	10/30	BOISE STATE*	1:30
10/16 10/30	at Florida Atlantic*	7 p.m. 4 p.m.	11/6 11/13	at Wyoming* AIR FORCE*	1.50
11/6	UTSA*	2 p.m.	11/20	at Hawai'i*	10
11/13 11/20	at North Texas* RICE*	2 p.m. 2 p.m.	11/27	NEVADA*	7
11/26	at UAB*	Noon		at FRESNO STATE* - N	
	OVI AHOMA STATE S	omt 10	DATE 8/28	OPP	TIME
	OKLAHOMA STATE - S (Big 12)	ері іо	9/4	CONNECTICUT at Oregon	W , L,
DATE	OPP	TIME (MT)	9/11	CAL PÖLY	W,
9/4 9/11	MISSOURI STATE TULSA	W, 23-16 W, 28-23	9/18 9/24	at UCLA UNLV *	W, ∶ W, ∶
9/18	at Boise State	W, 21-20	10/2	at Hawai'i*	L,
9/25	KANSAS STATE*	W, 31-20	10/16	at Wyoming*	
10/2 10/16	BAYLOR* at Texas*	W, 24-14 TBA	10/23 10/30	NEVADA* at San Diego State*	8:30
10/23	at Iowa State*	TBA	11/6	BOISE STATE*	0.0
1 0/30 11/6	KANSAS* at West Virginia*	TBA TBA	11/13 11/25	NEW MEXICO* at San Jose State*	:
11/13	TCU*	TBA	11/23	at Sall Jose State	
11/20	at Texas Tech*	TBA		WYOMING* - Nov. 1	
11/27	OKLAHOMA*	TBA	<u>DATE</u> 9/4	OPP MONTANA STATE	TIME W,
	at UTAH STATE* - Sep		9/11	at Northern Illinois	W
DATE 9/4	opp at Washington State	TIME (MT) W, 26-23	9/18 9/25	BALL STATE at Connecticut	W, W,
9/10	NORTH DAKOTA	W, 48-24	10/9	at Air Force*	٧٧,
9/18	at Air Force*	W, 49-45	10/16	FRESNO STATE*	1.7
9/25 10/1	BOISE STATE* BYU	L, 27-3 L, 34-20	10/23 10/30	NEW MEXICO* at San Jose State*	1:30
10/16	at UNLV*	5 p.m.	11/6	COLORADO STATE*	1:30
10/22 10/30	COLORADO STATE* HAWAI'I*	7:30 p.m. 1 p.m.	11/12 11/20	at Boise State* at Utah State*	
11/6	at New Mexico State	TBA	11/27		
11/13	at San Jose State*	TBA	•		20
11/20 11/26	WYOMING* at New Mexico*	6 p.m. 11 a.m.	DATE	NEW MEXICO* - Nov.	. 20 TIME
,			9/2	HOUSTON BAPTIST	W,
DATE	NEVADA* - Oct. 2	2 TIME (MT)	9/11 9/18	NEW MEXICO STATE at Texas A&M	W,
9/4	at California	W, 22-17	9/18 9/25	at UTEP	Ľ,
9/11	IDAHO STATE	W, 49-10	10/2	AIR FORCE*	L,
9/18 10/2	at Kansas State at Boise State*	L, 38-17 W, 41-31	10/9 10/16	at San Diego State* COLORADO STATE*	
10/9	NEW MEXICO STATE	8:30 p.m.	10/23	at Wyoming*	1:30
10/16 10/23	HAWAI'I* at Fresno State*	8:30 p.m. TBA	11/6 11/17	UNLV* at Fresno State*	
10/23	UNLV*	8 p.m.	11/13 11/20	at Boise State	:
11/6	SAN JOSE STATE*	TBA	11/26	UTAH STATE*	
11/13 11/20	at San Diego State * AIR FORCE*	8:30 p.m. 7/7:30/8 p.m.		at SAN DIEGO STATE* - I	Nov. 26
11/27	at Colorado State*	7 p.m.	DATE	OPP	TIME
	at BYU - Oct. 9		9/4 9/11	NEW MEXICO STATE at Arizona	W, W,
DATE	OPP at BYO - Oct. 9	TIME (MT)	9/18	UTAH V	V, 33-31
9/4	vs. Arizona	W, 24-16	9/25	TOWSON	, W,
9/11 9/18	UTAH ARIZONA STATE	W, 26-17 W, 27-17	10/9 10/15	NEW MEXICO* at San Jose State*	8:30
9/25	SOUTH FLORIDA	W, 35-27	10/23	at Air Force*	
10/1 10/9	at Utah State BOISE STATE	W, 34-20 1:30 pm.	10/30 11/6	FRESNO STATE* at Hawai'i*	8:30
10/16	at Baylor	TBA	11/13	NEVADA*	8:30
10/23	at Washington State	TBA	11/19	at UNLV*	9:30
10/50	VIRGINIA	TBA	11/26	BOISE STATE*	10

TBA

TRA

TBA

2021 DEPTH CHART

DEFENSE

OFFENSE					
Χ	1	Octavius Evans	RS-SR	6-1	210
	18	Billy Bowens	RS-JR	6-1	202
Н	2	Khalil Shakir	SR	6-0	190
	6	CT Thomas	5Y-SR	5-8	175
Z	5	Stefan Cobbs	RS-JR	6-0	185
	17	Davis Koetter	RS-SR	6-2	195
LT	70	John Ojukwu	RS-SR	6-6	303
	74	Jacob Golden	RS-SO	6-5	300
LG	75	Will Farrar	RS-SR	6-5	322
OR	69	Garrett Curran	RS-JR	6-5	305
С	71	Donte Harrington	6Y-SR	6-2	305
	55	Kekaniokoa Holomalia-Gonzalez	RS-JR	6-2	300
RG	68	Jake Stetz	6Y-SR	6-2	311
	72	Dallas Holliday	RS-JR	6-3	318
RT	66	Ben Dooley	RS-SO	6-5	305
	77	Uzo Osuji	6Y-SR	6-8	305
TE	3	Riley Smith	RS-JR	6-5	238
	88	Tyneil Hopper	RS-JR	6-2	242
	87	Kurt Rafdal	RS-SR	6-7	240
	86	Tyler Eiguren	RS-SO	6-3	245
QB	19	Hank Bachmeier	JR	6-1	210
	16	Jack Sears	RS-SR	6-2	213
	10	Taylen Green	FR	6-6	215
RB	24	George Holani	RS-SO	5-11	205
	4	Cyrus Habibi-Likio	RS-SR	6-1	210
	21	Andrew Van Buren	SR	6-0	240

DE	55	Shane Irwin	RS-SR	6-3	260
	56	Casey Kline	RS-SO	6-4	248
NT	94	Jackson Cravens	RS-JR	6-2	305
	95	Divine Obichere	SR	6-3	295
DT	99	Scott Matlock	RS-JR	6-4	295
	92	Michael Callahan	RS-SO	6-3	280
	91	Ahmed Hassanein	FR	6-3	270
EDGE	38	Demitri Washington	RS-JR	6-3	270
	30	Isaiah Bagnah	RS-SO	6-4	225
MIKE	7	Ezekiel Noa	RS-SR	5-11	240
MIKE	7 52	Ezekiel Noa D.J. Schramm	RS-SR RS-JR	5-11 6-0	240 231
MIKE	•				
	52	D.J. Schramm	RS-JR	6-0	231
	52	D.J. Schramm Riley Whimpey	RS-JR 5Y-SR	6-0	231
WILL	52 44 3	D.J. Schramm Riley Whimpey Brandon Hawkins	RS-JR 5Y-SR RS-JR	6-0 6-1 6-2	231 231 220
WILL	52 44 3 28	D.J. Schramm Riley Whimpey Brandon Hawkins Kekaula Kaniho	RS-JR 5Y-SR RS-JR 5Y-SR	6-0 6-1 6-2 5-11	231 231 220 188
WILL	52 44 3 28 4	D.J. Schramm Riley Whimpey Brandon Hawkins Kekaula Kaniho Rodney Robinson	RS-JR 5Y-SR RS-JR 5Y-SR RS-FR	6-0 6-1 6-2 5-11 5-8	231 231 220 188 177

34 Alexander Teubner

21 Tyreque Jones

23 Seyi Oladipo

22 Tyric LeBeauf

26 Caleb Biggers

OR 41 Jaylen Clark

194

198

205

194

185

196

5-11

6-2

6-2

5-11

6-2

5-11

RS-SO

RS-FR

RS-SR

FR

RS-JR

SR

SPECIALISTS

FS

FCB

	pel Velazquez	6Y-SR	6-0	220
46 Jo	201 //010704407			
	oel Velazquez	6Y-SR	6-0	220
35 Jo	onah Dalmas	SO	5-8	161
AP 42 D	aniel Cantrell	RS-SR	6-0	241
65 M	ason Hutton	FR	6-6	217
AP 42 D	aniel Cantrell	RS-SR	6-0	

HOLD	89	Connor Riddle	RS-JR	6-1	220
	28	Kekaula Kaniho	5Y-SR	5-11	188
КО	46	Joel Velazquez	6Y-SR	6-0	220
KOR	2	Khalil Shakir	SR	6-0	190
	5	Stefan Cobbs	RS-JR	6-0	185
PR	2	Khalil Shakir	SR	6-0	190
	5	Stefan Cobbs	RS-JR	6-0	185

BRONCOS WHEN...

OVERALI	2-3
OVERALL MOUNTAIN WEST	11
MOUNTAIN WEST	1-1
NONCONFERENCE	
HOME	1-2
AWAY	1-1
NEUTRAL	
CURRENT STREAK	
CURRENT HOME STREAK	LI
CURRENT ROAD STREAK	
LAST WIN Sept. 25, 2021 (at Utah :	State)
LAST LOSSOct. 2, 2021 (Ne	vada)
DAY GAME	1_1
NIGHT GAME	1 2
NIGHT GAME	1-2
ON TELEVISION	
CBS	
ESPN	0-1
FS1	
SEPTEMBER	2-2
OCTOBER	2-2
OCTOBER	
NOVEMBER	
DECEMBER	0-0
VS TOP 25	0-1
VS UNRANKED	2-2
ON GRASS	0 1
ON TURF	2-2
SCORING FIRST	1-2
LEADING AFTER 1Q	2-3
TRAILING AFTER 1Q	0-0
TIED AFTER 1Q	
LEADING AFTER 2Q	
TRAILING AFTER 2Q	2-2
TRAILING AFTER 2Q	0-1
TIED AFTER 2Q	0-0
LEADING AFTER 3Q	2-0
TRAILING AFTER 3Q	0-3
TIED AFTER 3Q	
OVERTIMESCORING <20 PTS	0-0
SCORING <20 PTS	0-0
SCORING 20+	2-3
SCORING 30+	1-2
ALLOWING <20 PTS	2-0
ALLOWING 20+	
ALLOWING 30+	
100-YARD RUSHER	
ALLOWING 100-YARD RUSHER.	1-3
300-YARD PASSER	1-1
ALLOWING 300-YARD PASSER.	
OUTGAIN OPPONENT	
TOTAL OFF 400+	!-!
ALLOWING TOTAL OFF 400+	
WIN TURNOVER MARGIN	2-1
EQUAL TURNOVER MARGIN	0-0
LOSE TURNOVER MARGIN	
NO TURNOVERS	
<3 TURNOVERS	
3+ TURNOVERS	
NO TAKEAWAYS	0-1
<3 TAKEAWAYS	
3+ TAKEAWAYS	
WIN TIME OF POSSESSION	
LOSE TIME OF POSSESSION	1-2

GAME NOTES

COLLEGEPRESSBOX.COM

CollegePressBox.com is the official media website for Division I football. Access and download weekly game notes, quotes, statistics, media guides, headshots, logos and more for each conference and its member schools. Register for access at collegepressbox.com.

THE FAVORITE SON RETURNS

Boise State is in its first season with Andy Avalos at the helm of the program. As a Bronco student-athlete, Avalos was a four-year letterwinner, served as team captain, earned a pair of first-team all-conference accolades at linebacker and was a member of the All-Blue Team – a selection of the 30 greatest players in school history, as voted on by the Bronco fanbase, in the 30th anniversary season of the world-famous turf. Avalos initially returned to The Blue in a coaching capacity in 2012 as defensive line coach, took over as linebackers coach in 2014 and was then promoted to defensive coordinator in 2016. After three seasons leading the Bronco defense, Avalos left for Oregon, where the Ducks captured a Rose Bowl victory in his first season and earned a spot in the Fiesta Bowl in his second.

PLAYING SMART

The Broncos have been penalized just 24 times through five games, tied for the 19th-fewest in the country. The 4.8 penalties per game ranks tied for 15th nationally.

FIRST-TIME STARTERS

Boise State has had nine players make their first starts as Broncos this season, including six against UCF during the opening week of the 2021 season. Included against the Knights were three student-athletes that transferred to Boise State – left guard Will Farrar (Texas Tech) and running back Cyrus Habibi-Likio (Oregon) transferred this past offseason, and nose tackle Jackson Cravens (Utah) transferred to Boise State prior to the 2019 season. Four of the first-time starters were on offense – Farrar, Habibi-Likio, right tackle Ben Dooley and wide receiver Stefan Cobbs. Cravens and cornerback Tyric LeBeauf also made their first-career starts for the Broncos on defense.

True freshman Rodney Robinson made his first-career start against UTEP (Sept. 10), getting the call in place of Kekaula Kaniho, who missed the first half against the Miners following a targeting call in the second half of the UCF game. Wide receiver Davis Koetter, a transfer from Portland State, then made his first-career start for the Broncos against Oklahoma State (Sept. 18), and transfer cornerback Caleb Biggers made his first-career start for the Broncos against Utah State, Sept. 25.

CONFERENCE OPENERS

With last week's victory over Utah State, Boise State has now won 22-consecutive conference openers since a loss in 1999, when the Broncos fell 17-10 to North Texas (Oct. 16) as a member of the Big West. The Broncos are 39-13 all-time in conference openers.

PRESEASON AWARDS

Boise State boasted 15 preseason all-conference honorees in both Athlon and Phil Steele, tied for the most in the Mountain West in each publication. The Broncos' four Preseason All-Mountain West selections in a poll of the league's media were also tied for the most in the conference. Senior wide receiver Khalil Shakir is one of only 11 players in the Mountain West to appear on the preseason first-team all-conference lists for Athlon, Pro Football Focus, Phil Steele and the Mountain West.

CHAMPIONSHIP GAMES

Boise State will be looking to make its fifth-consecutive appearance in the Mountain West Championship Game in 2021, and its sixth such appearance in the nine-year history of the game. The MW moved to its current format in the 2013 season. The Broncos' five appearance thus far are the most in the league, and its four-consecutive appearances from 2017-20 is also a conference record. The Broncos' current active streak of four-straight championship game appearances is tied with Ohio State for the third-longest in the country. Only Clemson (six; ACC) and Oklahoma (five; Big 12) have a longer current streak of conference championship game appearances.

MOST MW CHAMPIONSHIPS

Boise State will be looking for its fifth MW Championship in 2021, which would be the most in the history of the league - despite the Broncos being a member for just 11 of the conference's 23 seasons. The Broncos' four championships are the most by a current member of the league, and tied with BYU, Utah and TCU for the most in conference history.

MOUNTAIN WEST GRADUATES



Mountain West student-athletes who already hold a degree will have a little something extra on their jerseys this season. In conjunction with a program that started in 2019, student-athletes who have earned a degree, but have remaining eligibility will see the MW logo on their jersey replaced with one that incorporates both the MW mark and the word "GRADUATE."

Those from Boise State that have already graduated are listed below:

Daniel Cantrell
Will Farrar
Brandon Hawkins
Donte Harrington
Shane Irwin
Kekaula Kaniho
Davis Koetter
Uzo Osuji
Kurt Rafdal
Jared Reed
Jack Sears
Jake Stetz
Joel Velazquez

GAME NOTES

CONSECUTIVE CLASSES WITH A CHAMPIONSHIP

The Broncos' 2021 senior class is already the 23rd-straight group that will leave Boise State with at least one conference title. Of the 22 previous senior classes, 19 left with multiple championships, including 11 with three-or-more. This year's seniors already boast a title in 2019.

The last senior class without a league championship was the 1998 group.

The streak of 23-straight classes is the longest active streak in the country, and the third-longest in NCAA history. BYU (30; 975-2004) and Nebraska (28; 1975-2002) boast the longest streaks in NCAA history.

UNDEFEATED IN MW PLAY (AGAIN)

Boise State concluded the 2020 regular season with a perfect 5-0 record in Mountain West games, the second-straight undefeated season in conference play. The Broncos are the first school in the league to post back-to-back undefeated seasons since TCU did it three-consecutive years from 2009-11.

Last season also marked Boise State's 13th unbeaten conference season in program history.

BEST UNIFORMS

In a tournament-style Twitter poll conducted by the Mountain West, the Boise State football team earned the title of best uniforms in the league. The Broncos defeated Air Force and Fresno State to reach the title round, then earned the championship with a win over Wyoming.

CAPTAINS

The embodiment of Blue Collar Mentality. Super senior defensive back Kekaula Kaniho and senior wide receiver Khalil Shakir were selected as team captains for the Boise State football team's 2021 season. The Broncos will also select a pair of captains on a game-by-game basis throughout the season. Shakir also served as a captain during the 2021 season.

CONFERENCE RECORD

Since 2000, Boise State is a national-best 145-18 (.890) in conference regular-season play. Since joining the FBS in 1996, the Broncos have played in three leagues: the Big West (1996-2000), WAC (2001-10) and Mountain West (2011-Present). Over the campaigns in those three conferences, the Broncos have posted an all-time record of 155-27 (.852).

MW SUCCESS

In its 11 seasons in the Mountain West, Boise State has lost just 14 games against conference opponents. Only four of those losses have come by more than seven points. Additionally, no Mountain West team has a winning record against the Broncos, although San Diego State is 3-3 against Boise State.

PRESEASON FAVORITES ONCE AGAIN

For the 11th time in their 11 seasons in the Mountain West, the Broncos found themselves atop the predicted order of finish in a poll of media members that cover the league. The Broncos were predicted to win the Mountain Division in 2021 for the ninth-straight season, and were also predicted to win the league in 2011 and 2012 before the conference moved to a division format in 2013.

The Broncos received 23 of 25 first-place votes with a Mountain Division-best total of 148 points. Wyoming received the remaining two first-place votes and 115 points, followed by Air Force (104), Colorado State (72), Utah State (47) and New Mexico (39).

Nevada topped the West Division poll, garnering 19 first-place votes and 141 points. San José State notched five first-place votes and 121 points, followed by San Diego State (96), Fresno State (one first-place vote, 85), Hawai'i (56) and UNLV (26).

CONFERENCE TITLES

Boise State will be looking for its 15th conference championship since joining what is now known as the Football Bowl Subdivision in 1996. The Broncos currently have 14 league titles since 1996, tied with Oklahoma for the most in the country during that time. Ohio State (13) and Florida State (11) are the only other schools in the country to win double-digit conference titles during that time.

The Broncos have won 20 conference championships all-time, including four in the Mountain West, eight in the WAC, two in the Big West and six in the Big Sky.

GAME NOTES

BOISE STATE	
TOTAL	SCORING
DRIVES	DRIVES
8	0
11	2
9	2
9	0
7	5
5	4
3	2
6	4
6	6
2	2
0	0
	TOTAL DRIVES 8 11 9 7 5 3 6 6

POSSESSIONS WITH PLAYS					
INSIDE THE	:	TD	FG		
30-yd line	27	15	10		
20-yd line	23	13	8		
15-yd line	19	11	7		
10-yd line	14	11	2		
5-yd line	10	9	0		
RED ZONE		TD	FG		
		13-23	8-23		
		.565	.348		

TOTAL: 21-for-23 (.913)

	OPPONENT	•
DRIVE	TOTAL	SCORING
YARDS	DRIVES	DRIVES
<0	6	0
0-9	20	1
10-19	9	1
20-29	6	1
30-39	1	0
40-49	5	0
50-59	6	5
60-69	4	2
70-79	8	8
80-89	3	2
90-99	0	0

POSSESSIONS WITH PLAYS			
INSIDE THE	:	TD	FG
30-yd line	26	11	7
20-yd line	19	8	5
15-yd line	12	8	2
10-yd line	11	7	2
5-yd line	5	3	2
RED ZONE		TD	FG
		8-19	5-19
		.421	.263

TOTAL: 13-for-19 (.684)

BOWL ELIGIBILITY STREAK

Boise State has reached bowl-eligible status in each of the last 23 seasons. The Broncos elected to not participate in a bowl game in 2020, ending a streak of 18-straight seasons resulting in a bowl game. The streak was tied with Wisconsin for the fifth-longest in the country. Outside of 2020, the only other season the Broncos did not participate in a bowl game was in 2001, when the team was not selected despite having a record of 8-4.

SCORING STREAK

Boise State's season-opening game against UCF was its 300th-consecutive tilt without being shut out. The Broncos are one of only nine schools in the history of college football to put a streak together of at least 300-straight such games. The current streak, which now stands at 304, is the sixth-longest active streak in the country and the ninth-longest in NCAA history. The nation's longest active streaks also include Florida (415; 1988-present), which is the longest in NCAA history, TCU (358; 1991-present), Virginia Tech (337; 1995-present), Georgia (333; 1995-present) and Nebraska (319; 1996-present). The Broncos could pass Air Force (306; 1992-2017), which currently ranks eighth in FBS history, in 2021.

ESTABLISHING A LEGACY

The Broncos are the second-winningest football program by percentage in the country since 2000 (226-48; .825), trailing only Ohio State (230-45; .836). Oklahoma (233-51; .820), Alabama (210-63; .769) and LSU (209-66; .760) round out the top five. For the complete top 15, see page four.

The Broncos have 226 wins since 2000, the third-most in college football during that time. Only Oklahoma (233) and Ohio State (230) have more victories over that span.

NATIONAL RANKINGS

Boise State carries a streak of 19-straight seasons being ranked in the top 25 into the 2021 season. The streak is tied for 25th in NCAA history (Texas; 1967-85), and Boise State is the only Group of Five school in NCAA history on the list of 25-longest streaks in college football history. The only schools entering this season with an active streak of at least 15-straight years of being ranked in the top 25 can be found below (the list does not include rankings for 2021).

1. Ohio State (53) T2. Georgia (24) T2. Wisconsin (24) 4. Oregon (23) 5 Oklahoma (22) 6. LSU (21) T7. Boise State (19) T7. USC (19) 9. TCU (15)

PRESEASON NATIONAL AWARD LISTS

The Broncos were well represented on preseason national awards watch lists, with 10 different players earning a nod to at least one list. Hank Bachmeier (Johnny Unitas Golden Arm Award), Donte Harrington (AFCA Good Works Team), George Holani (Doak Walker Award and Polynesian College Football Player of the Year), Kekaniokoa Holomalia-Gonzalez (Polynesian College Football Player of the Year), Kekaula Kaniho (Jim Thorpe Award, Lott IMPACT Trophy, Polynesian College Football Player of the Year and Wuerffel Award), Ezekiel Noa (Polynesian College Football Player of the Year), Khalil Shakir (Biletnikoff Award, Maxwell Award, Polynesian College Football Player of the Year and Reese's Senior Bowl), Jake Stetz (Outland Trophy and Reese's Senior Bowl) and CT Thomas (Earl Campbell Tyler Rose Award) were all named to at least one watch list prior to the start of the season.

BREAKFAST WITH THE BRONCOS

Boise State kicked off its Mountain West opener against Utah State (Sept. 25) at 10:07 a.m., the earliest local start time for the Broncos since Nov. 13, 2004, when the team traveled to San Jose State for a 9:02 a.m. PT/10:02 a.m. MT kickoff. The Broncos won that game, 56-49 (OT).

The 10 a.m. MT kick was the first for the Broncos since opening the 2019 season against Florida State, Aug. 31. The game against the Seminoles was initially slated for 5 p.m. MT, but was moved as a result of Hurricane Dorian. The Broncos also kicked at 10 a.m. MT to open the 2016 season at Louisiana, at Connecticut in 2014 and at Southern Miss in 2012. The common themes? All in the Central or Eastern Time Zones, and all Bronco victories.

Boise State is also slated for a 9 a.m. PT/10 a.m. MT kick time against San Diego State, Nov. 26.

GAME NOTES

A complete game-by-game breakdown of explosive plays by both Boise State and its opponents during the 2021 season can be found below. For Boise State, explosive plays are defined as runs of 12-plus yards and passes of 15-plus.

OPPONENT @UCF UTEP OKLA. ST. @UTAH ST.* NEVADA* @BYU AIR FORCE* @COLO. ST.* @FRESNO ST* WYOMING* NEW MEXICO* @SDSU* TOTAL	RUN 1 2 1 3 2	PASS 7 9 5 6 9 9	**TOT*** 8
H. Bachmeier S. Cobbs T. Crowe O. Evans C. Habibi-Likio G. Holani T. Hopper K. Rafdal D. Koetter R. Smith K. Shakir C. Thomas T. Tyler A. Van Buren	3 0 1 0 0 2 0 0 0 0 0 0 0 0	O 7 O 5 3 O 1 1 2 1 15 1 O O	3 7 1 5 3 2 1 1 2 1 15 1 1 2

A complete game-by-game breakdown of opponent explosive plays can be found below:

OPPONENT	RUN	PASS	TOT
@UCF	7	4	11
UTEP	2	4	6
OKLA. ST.	4	3	7
@UTAH ST.*	6	6	12
NEVADA*	5	5	10
@BYU			
AIR FORCE*			
@COLO. ST.*			
@FRESNO ST*			
WYOMING*			
NEW MEXICO*			
@SDSU*			
TOTAL	24	22	46

OFFENSIVE NOTES

HANK AMONG NATIONAL LEADERS

Junior quarterback Hank Bachmeier has thrown for 1,529 yards through five games, eighth-most nationally, and his 305.8 passing yards per game ranks ninth in the country. His 11 passing touchdowns are tied for 14th nationally, his 24.20 completions per game ranks tied for 12th and his 298.6 yards of total offense per game ranks 19th.

SHAKIR DOES IT ALL

Senior wide receiver and team captain Khalil Shakir, who entered the 2021 season on the Biletnikoff Award Watch List, now has 162 career receptions, tied for the eighthmost in school history. His 2,279 yards receiving are 75 away from cracking the Broncos' career top-10 list, and his 17 touchdown catches are three away from the all-time top 10. Additionally, Shakir now has eight-career 100-yard receiving games, tied for the seventh-most in school history. He had four such games in a COVID-shortened 2020 season, which was limited to seven contests.

This season, Shakir ranks in the top 25 nationally in each of the three major receiving categories - receptions (6.2 per game; tied for 25th), yards (103.6 per game; 11th) and touchdowns (4; tied for 22nd).

Shakir led the Broncos in receptions (52), receiving yards (719) and receiving touchdowns (six) in 2020, earning first-team All-Mountain West honors. The senior team captain isn't just a threat as a receiver, as he has 58 career rush attempts for 308 yards and four touchdowns, and is also 4-for-4 in pass attempts for 20 yards and a touchdown.

SHUFFLING ALONG THE LINE

This past week against Nevada the Broncos started their fourth different combination along the offensive line in five games this season. Against the Wolf Pack, from left to right, Boise State started redshirt senior John Ojukwu, sixth-year senior Jake Stetz, redshirt senior Will Farrar, redshirt sophomore Ben Dooley and sixth year senior Uzo Osuji. For Stetz, it was his third-career start at left guard, and his first since Nov. 2, 2019 (San Jose State). For Osuji, the start was his second as a Bronco, both at right tackle (2020 at Hawai'i). For both Farrar and Dooley, the start marked the first of their Bronco careers at their center and right guard, respectively.

WHEN HOLANI FINDS THE END ZONE, GOOD THINGS HAPPEN

When George Holani rushes for a touchdown, Boise State is 5-0. He had one against UTEP earlier this season, one against Utah State in 2020, one against Hawaii in 2019, four against San Jose State in 2019 and two against Utah State in 2019.

BIG PERFORMANCES FOR COBBS

Redshirt junior wide receiver Stefan Cobbs returned a punt 81 yards for a score in the first quarter against UTEP (Sept. 10), tied with Avery Williams for sixth-longest return in school history. The return was the first for a score since Williams' 69-yarder against San Jose State in the 2020 Mountain West Championship. Cobbs added a 61-yard receiving touchdown in the second quarter to become the first Bronco since John Hightower (2018 vs. Connecticut) to have two 50-plus yard touchdowns in the same game.

Against Nevada (Oct. 2), Cobbs recorded his first-career 100-yard receiving game, finishing with a career-high 10 catches for 132 yards and a career-best two touchdowns.

A FAMILIAR NAME

Redshirt senior wide receiver Davis Koetter, a transfer from Portland State, got his first start as a Bronco against Oklahoma State (Sept. 18). He went on to record his first catch as a Bronco on the squad's first drive, and also caught his first touchdown as a Bronco against the Cowboys.

Davis's father, Dirk, was the Broncos' head coach from 1998-2000, and went on to become head coach at Arizona State (2001-06) before spending 2007-20 in the National Football League as an offensive coordinator (Jacksonville Jaguars, Atlanta Falcons and Tampa Bay Buccaneers) and head coach (Tampa Bay Buccaneers, 2016-18).

MULTIPLE RECEIVERS

Junior quarterback Hank Bachmeier connected with 11 different targets against UCF in the Broncos' season opener. The total is the highest by a Bronco quarterback since Brett Rypien also hit 11 receivers against Nevada, Nov. 4, 2017. Bachmeier then hit 10 different players in Week 2 against UTEP.

Against UCF, Bachmeier's first nine completions went to nine different players.

BRONCOS IN THE NFL

Entering Week 4 of the National Football League regular season, there were 18 Broncos on National Football League rosters, and 13 teams had at least one former member of the Boise State football team on their roster. At least one Bronco has been selected in the NFL Draft in each of the last 12 seasons, and 28 players have been drafted during that time - including nine in the first two rounds.

A complete list of Broncos in the NFL can be found below:

Arizona Cardinals
Tanner Vallejo (LB)
Atlanta Falcons
Avery Williams (CB)
Carolina Panthers
Matt Paradis (OL)
Cleveland Browns
Curtis Weaver (DE; PS)
Dallas Cowboys
DeMarcus Lawrence (DE; IR)
Darian Thompson (S; PS)Leighton Vander Esch (LB)
Cedric Wilson (WR)
Denver Broncos
Brett Rypien (QB)
Los Angeles Rams
Donte Deayon (CB; PS)
Minnesota Vikings
Ezra Cleveland (OL)
Alexander Mattison (RB)
New York Giants
David Moa (DT; PS)
Philadelphia Eagles John Hightower (WR; PS)
Tampa Bay Buccaneers
John Molchon (OL; IR)
Tennessee Titans
Jeremy McNichols (RB)
Washington Football Team
John Bates (TE)
Charles Leno, Jr. (OL)

IR = Injured Reserve PS = Practice Squad

GAME NOTES

SET AT QB

Junior quarterback Hank Bachmeier was named the Broncos' starting quarterback entering the 2021 season, but the Broncos have multiple quarterbacks on the roster with starting experience. Bachmeier and redshirt senior Jack Sears, who transferred from USC prior to the 2020 season, have each started for the Broncos, and Sears also had a start under his belt for the Trojans.

Additionally, each received preseason all-conference recognition entering 2021. Sears picked up an honorable mention nod from Pro Football Focus, and Bachmeier picked up fourth-team honors from Athlon and Phil Steele.

Bachmeier entered 2021 with 13 starts for the Broncos, completing 233-of-375 pass attempts for 3,029 yards, 15 touchdowns and eight interceptions. Sears completed 23-of-27 pass attempts for the Broncos in 2020, for 332 yards and three touchdowns.

THOMAS'S RECEPTIONS STREAK

Super senior CT Thomas, a veteran in the Broncos' receiving corps, did not catch a pass against Oklahoma State, snapping a streak of 39-consecutive games with a catch. The streak was the second-longest in the country, trailing only Justin Hall of Ball State. He has been back in the catch column the last two weeks, hauling in three receptions against both Utah State and Nevada.

Thomas has 125-career receptions for 1,595 yards and 10 touchdowns in his five seasons as a Bronco, and also has 16-career rushes for 108 yards and a score. He is also 2-for-4 in the pass game, throwing for 24 yards and a touchdown. His four 100-yard receiving games are the second-most on the team (Shakir; eight).

A PLETHORA OF RICHES

Of the 12 Broncos to catch a pass in 2020, 11 return in 2021. The only departure is tight end John Bates (12 receptions), a fourth-round selection of the Washington Football Team in the National Football League Draft. Of the remaining 11, six wide receivers, three running backs and a pair of tight ends that caught a pass in 2020 return for 2021.

WR TO WR TD

Wide receivers Khalil Shakir and CT Thomas have each proven to be multidimensional threats in the Broncos' pass game. In addition to combining for 23 receiving touchdowns entering 2021, each has also thrown for a score. The list of Bronco wide receivers to throw for a touchdown over the years includes several names, including the current duo and the Broncos' current wide receivers' coach and all-time receptions leader (244), Matt Miller.

SMITH POISED TO LEAD TIGHT ENDS

John Bates, a fourth-round selection of the Washington Football Team in the 2021 National Football League Draft, is no longer a member of the Broncos' tight end group. But the unit's top passing target from a year ago returns for 2021. Riley Smith, a former Bronco quarterback turned tight end, led Boise State tight ends in receptions in 2020, catching 15 passes for 155 yards and a touchdown.

1,000-YARD RUSHERS

Boise State carried a streak of 11-consecutive seasons with a 1,000-yard rusher into the 2020 season, a feat most recently accomplished by George Holani in 2019 (1,014). Although the streak was not extended this past year, we're going to put an asterisk on it as a result of a seven-game, pandemic-shortened 2020 campaign. As such, the 11-straight seasons is the longest active streak in the county, and is tied for the second-longest in the history of college football with Texas (11; 1995-2005). Only North Carolina (12; 1973-84) has put together a longer streak in college football history.

OFFENSIVE LINE

Of the Broncos' 35 starts along the offensive line in 2020, 29 were made by student-athletes returning for the 2021 season. The only departure is Nick Crabtree, who started six games at right tackle this past season. John Ojukwu, Garett Curran and Jake Stetz started all seven games in 2020 at left tackle, left guard and right guard, respectively, while Kekaniokoa Holomalia-Gonzalez started six games at center. Donte Harrington and Uzo Osuji each picked up one start in 2020, at center and right tackle, respectively. Ojukwu and Stetz each picked up second-team all-conference accolades this past season, and were preseason All-Mountain West honorees entering 2021, and Curran was honorable mention selection in 2020.

GAME NOTES



Boise State selects one player to lead the team onto the field with The Dan Paul Hammer each game. The Hammer was renamed prior to the Hawai'i game, Oct. 12, 2019. Dan Paul, a former fullback from 2009-12, passed away in July of 2019, and symbolized the blue collar culture of the Boise State football team. Traditionally, the honor has gone to the individual that made the best special teams play the week prior. However, the offensive line has been selected in the past, and the entire team entered the field with The Hammer in the MW Championship Games from 2017-20.

@ UCF Daniel Cantrel
UTEP Brandon Hawkins
OKLAHOMA STATE DJ Schramm
@ Utah State* JL Skinner
NEVADA* Scott Matlock
@ BYU
AIR FORCE*
@ Colorado State*
@ Fresno State*
WYOMING*
NEW MEXICO*
@ San Diego State*

PREVIOUS WINNERS ON THE 2020 ROSTER

Daniel Cantrell
Hawai'i, 2019
Utah State, 2019
Octavius Evans
Marshall, 2019
Utah State, 2020
Donte Harrington
Colorado State, 2020
Dylan Herberg
Portland State, 2019
BYU, 2020
Roman Kafentzis
Air Force, 2019
Kekaula Kaniho
Colorado State, 2019
Markel Reed
Wyoming, 2020
DJ Schramm
Hawai'i, 2020
Riley Whimpey
• • •
Utah State, 2017

DEFENSIVE NOTES

YOUTHFUL SPIRIT

Boise State defensive coordinator Spencer Danielson (32) is the seventh-youngest coordinator in the country, and the third-youngest defensive coordinator nationally. Austin Armstrong, defensive coordinator at Southern Miss, is the youngest coordinator in the country.

HUNKERING DOWN

Opponents may have reached the red zone 19 times thus far this season, but getting there is only 68.4 percent of the battle. Of the 19 attempts, Boise State opponents have scored 13 times, eight of which have been touchdowns. The Broncos' red zone defense (.684) ranks tied for 14th nationally.

TURNOVER PARTY

With 12 turnovers forced in five games, the Broncos rank tied for eighth nationally in the statistical category. The mark includes five fumble recoveries (tied for 16th-most in the country) and seven interceptions (tied for 10th-most nationally).

The team's turnover margin (plus-0.80 per game) ranks tied for 25th nationally.

In the Broncos' home opener against UTEP (Sept. 10), Boise State forced six turnovers for the first time since also recording six against UT Martin, Sept. 7, 2013. The Broncos intercepted three passes against the Miners, the first such occurrence since Nov. 4, 2017, against Nevada, and picked off multiple passes in consecutive games for the first time since 2019 (at Colorado State/at Utah State).

Boise State also had three fumble recoveries against UTEP, the first such occurrence since Oct. 12, 2019 against Hawai'i.

Individually, linebacker Ezekiel Noa is one of only 27 players nationally with multiple fumble recoveries.

STOPPING ON FOURTH DOWN

This past week Nevada became the first team to convert a fourth down against the Bronco defense. Opponents are now 1-for-5 on fourth down, and the Broncos' defensive conversion percentage of .200 ranks tied for fifth nationally.

BECOMING A FORCE

Junior safety JL Skinner has 51 tackles (41 solo) through the first five games of the 2021 season, the most in the country among defensive backs. His 10.2 tackles per game ranks tied for eighth nationally and leads the Mountain West. Skinner also forced a pair of fumbles against UTEP (Sept. 10), each of which were recovered by the Broncos.

BREAKOUTS SECONDARY PERFORMANCES

Redshirt junior Tyric LeBeauf, in his first-career start, registered two interceptions in the Broncos' season opener at UCF (Sept. 2), and he added his team-leading third against Utah State (Sept. 25). True freshman safety Seyi Oladipo followed LeBeauf's breakout performance with one of his own, registering a pair of interceptions in his first extensive action on defense against UTEP, Sept. 10. For each, their single-game interception total was more than any single player had in all of 2020.

LeBeauf returned his first interception against the Knights 100 yards for a touchdown, and his 127 interception return yards on the game established a school record. His 128 interception return yards on the season are the most in the country in 2021. The 100-yard return for a score tied the Broncos' school record, initially set by Jamar Taylor against Arizona State in the 2011 MAACO Bowl Las Vegas. LeBeauf is the first Bronco to record multiple interceptions in a game since current Los Angeles Ram Donte Deayon did it against BYU, Sept. 12, 2015.

SACK ATTACK

Since the beginning of the 2010 season, Boise State ranks eighth nationally in sacks. Only Clemson (474), Alabama (416), Ohio State (405), Virginia Tech (398), Texas A&M (396), Pittsburgh (395) and Stanford (395) have more sacks during that time than Boise State (393).

IRWIN A HIDDEN GEM

Defensive end Shane Irwin made a name for himself in 2020, his first season as a Bronco. A transfer after stops at San Diego State and Long Beach City College, Irwin led the Broncos with 6.0 sacks in his debut season, earning second-team All-Mountain West accolades. His per-game sack total (0.86) this past season ranked 15th nationally. He had back-to-back two-sack performances against Colorado State (Nov. 12) and at Hawai'i (Nov. 21) in 2020, the only time a Bronco has accomplished the feat since the NCAA began tracking the statistic in 2000.

BRONCO DEBUTS

The following players have made their Bronco debuts during the 2021 season. True freshmen are denoted by an asterisk:

@ UCF Caleb Biggers (DB)
Will Farrar (OL) Cyrus Habibi-Likio (RB)
Davis Koetter (WR)
UTEP Latrell Caples (WR)
OKLAHOMA STATE
@ Utah State* Will Ferrin (P) *
Taylen Green (QB) *Ahmed Hassanein (DL) *
Zion Washington (S) * NEVADA*
AIR FORCE*
@ Colorado State*
@ Fresno State*
WYOMING*
NEW MEXICO*
@ San Diego State*

GAME NOTES

Irwin had a sack in back-to-back games against UTEP (Sept. 10) and Oklahoma State (Sept. 18), including a strip sack against UTEP, which was recovered by Broncos' defensive tackle Scott Matlock at the Miners' 3-yard line. Boise State scored on the first play of the ensuing possession, a 3-yard run from running back Andrew Van Buren.

BAGNAH'S PRODUCTION

No matter his role, redshirt sophomore EDGE Isaiah Bagnah is producing for the Broncos. Bagnah, who has three-career starts, has eight sacks over his last seven games. He started the final two games of the 2020 season, and this past week against Nevada (Oct. 2), in his first start of the season, registered three sacks. The total was the most by a Bronco since MW career sack king Curtis Weaver also had three against UNLV in 2019.

DEPTH UP FRONT

A deep defensive line returns for the Broncos in 2020. Seven different student-athletes that started a game in 2020 return to the Broncos for the 2021 season, and 10 different players that registered a tackle last year are also back this season. Those returning with starting experience from a year ago include defensive tackle Scott Matlock (seven starts in 2020), defensive end Shane Irwin (five), Scale Igiehon (four), EDGE Isaiah Bagnah (two), defensive tackle Divine Obichere (two), EDGE Demitri Washington (two) and nose tackle Keeghan Freeborn (one).

Of the Broncos' 18 sacks from 2020, 15 come from returning defensive linemen.

BLUE-COLLAR 'BACKERS

Boise State's linebacker corps is an apt representation of the Blue Collar Mindset of the program. The two returning starters, super senior Riley Whimpey and redshirt senior Ezekiel Noa, have each suffered season-ending knee injuries, with Whimpey having his 2018 season cut short, and Noa having his 2019 season abruptly ended by the injury. Whimpey rebounded in 2019 to be named to the All-Mountain West Second Team, leading Boise State with 83 tackles while making 7.0 tackles-for-loss, a pair of sacks, and breaking up seven passes in coverage. He garnered second-team honors again this past season. Noa, meanwhile, was off to a great start in 2019, making 28 tackles, with 3.0 for loss, before suffering his season-ending knee injury in the fourth contest. He was named honorable mention All-Mountain West in 2020.

TACKLING MACHINE

Senior linebacker Riley Whimpey has been the Broncos' tackling machine the last few seasons, leading the team in tackles in both 2019 (83) and 2020 (61). He also led Boise State in tackles-for-loss this past season (7.5). Whimpey was also the Broncos' leading tackle through nine games in 2018 (49), before an injury ended his season.

FUTURE PRESIDENT KANIHO

Super senior defensive back Kekaula Kaniho has made a name for himself on the football field, earning myriad accolades. But his off-field accolades may outshine his in-uniform production. A first-team Academic All-American in 2020, Kaniho was also named one of 12 members of the National Football Foundation's 2020 Scholar-Athlete Class, and a finalist for the William V. Campbell Trophy, which earned him a postgraduate scholarship worth \$18,000.

Kaniho was also college football's Senior CLASS Award winner in 2020. The award, chosen by a nationwide vote of Division I FBS football coaches, national football media and fans, is given annually to the most outstanding senior student-athlete in Division I football.

SAFETY TANDEM BACK

The Broncos' starting safeties from 2020, redshirt senior Tyreque Jones and junior JL Skinner, who boasted a combined 20 starts in the backfield entering this season, return in 2021. Skinner started each of his six games played last year, and Jones has started at least four games in each of the last three seasons – five in both 2018 and 2020, and four in 2019. Jones has 71-career tackles (51 solo), including 4.5 for-loss and a sack, in addition to an interception, six pass break-ups, a forced fumble and two fumble recoveries. Skinner has 51-career tackles (31 solo), including 2.0 for-loss, in addition to an interception and five pass break-ups.

THE REPLACEMENTS

While both starting safeties from a year ago are back for 2021, Boise State must replace each of its starting cornerbacks. Avery Williams, a fifth-round selection of the Atlanta Falcons in the National Football League Draft, and Jalen Walker combined for 68 starts during their Bronco careers. There was exactly one returning start at cornerback on the Broncos' roster entering 2021, made by Markel Reed against Air Force on Halloween in 2020.

2021 WATCH LISTS

Hank Bachmeier

Johnny Unitas Golden Arm Award

Donte Harrington

AFCA Good Works Team

George Holani

Doak Walker Award Polynesian College Football Player of the Year

Kekaniokoa Holomalia- Gonzalez

Polynesian College Football Player of the Year

Kekaula Kaniho

Jim Thorpe Award Lott IMPACT Trophy Polynesian College Football Player of the Year Wuerffel Award

Ezekiel Noa

Polynesian College Football Player of the Year

Khalil Shakir

Biletnikoff Award Maxwell Award Polynesian College Football Player of the Year Reese's Senior Bowl

Jake Stetz

Outland Trophy Reese's Senior Bowl

CT Thomas

Earl Campbell Tyler Rose Award

GAME NOTES

SPECIAL TEAMS NOTES

MAKING THE MOST OF THE OPPORTUNITIES

The Broncos have returned just four punts in 2021, but are averaging 29.25 yards per return. The mark ranks second nationally, trailing only Michigan State (32.83).

KEEP YOUR HEAD UP

Prior to his fourth-quarter field goal attempt against Oklahoma State being blocked, sophomore kicker Jonah Dalmas had made two field goals against the Cowboys, pushing his start as a Bronco to 14-for-15. The mark tied Kyle Brotzman (2007-10) and Haden Hoggarth (2017) for best start for a kicker in school history.

Dalmas ranks tied for third nationally in field goals per game (2.00) in 2021, and is 23rd nationally in scoring (9.8 points per game). His career field goal percentage of .850 (17-of-20) ranks 10th nationally amongst active kickers.

GAME-CHANGING SPECIAL TEAMS

Boise State is one of only two schools nationally (San Diego State) to have a punt return for a touchdown in each of the last five seasons. Kansas State, Pittsburgh and TCU each carry a streak of four-straight seasons into 2021, but have yet to accomplish the feat this year.

FLIPPING THE FIELD

Sixth-year senior punter Joel Velazquez was one of only six student-athletes in the country to average more than 50 yards per attempt the first week of the season. Velazquez booted six punts against UCF (Sept. 2), averaging 50.7 yards per attempt.

Velazquez is averaging 44.8 yards per punt this season, ranking 27th nationally. Of his 20 punts on the year, seven have been downed inside the 20 (35 percent) and six have gone for 50-plus yards.

ALL THE SPECIALISTS ARE BACK

The Broncos' kicker, punter, long snapper, holder and kickoff specialist are all back in 2021. Sophomore kicker Jonah Dalmas, an honorable mention All-Mountain West selection in 2020, went 7-for-8 on field goals during his debut season, including a long of 51 yards. Sixth-year senior punter Joel Velazquez has spent three of the past four seasons serving as the Broncos' starter, averaging 39.9 yards on 102 punts. This past season he averaged a career-best 41.0 yards per punt, including a long of 71 yards. He has also served as the Broncos' kickoff specialist each of the last four seasons, putting 164 of 266 kickoffs into the end zone for a touchback. Daniel Cantrell has 34 games in three seasons under his belt as Boise State's long snapper, and Connor Riddle, the son of tight ends coach Kent Riddle, has been the Broncos' holder in 20 games the past two seasons.

REPLACING AVERY

Avery Williams, the two-time Mountain West Special Teams Player of the Year and the 2020 Mountain West Male Athlete of the Year, is now a member of the Atlanta Falcons after being selected in the fifth round of 2021 National Football League Draft. The 2020 Consensus All-American and Jet Award Winner, given to the nation's best return specialist, departed college football with nine-career return touchdowns, tied for the most in NCAA history.

BLOCK PARTY

The Broncos blocked five kicks in 2020, tied for the second-most in the country and the team's highest total since 2011. Since-departed Avery Williams had two of the blocks, as did returning defensive tackle Scott Matlock. Cornerback Tyric LeBeauf also blocked a punt this past season, one of three such blocks on the season for the Broncos, tied for the most in college football.

Matlock also blocked a field goal attempt against Utah State, Sept. 25.

CAPTAINS

Boise State named senior wide receiver Khalil Shakir and super senior defensive back Kekaula Kaniho captains for the 2021 season.





Boise State will also select two additional captains on a week-by-week basis, and a list of those individuals from this year can be found below:

@ UCF Riley Smith
UTEP Hank Bachmeier
Ezekiel Noa
OKLAHOMA STATE . Scott Matlock
John Ojukwu
@ Utah State* Shane Irwin
NEVADA* Octavius Evans
Demitri Washington
@ BYU
AIR FORCE*
@ Colorado State*@ Fresno State*
WYOMING*
NEW MEXICO*
@ San Diego State*

GAME NOTES

HANK BACHMEIER // QB

- >> Named to the preseason watch list for the 2021 Johnny Unitas Golden Arm Award.
- >> Holds a 13-5 record as the starting quarterback and has completed 64% of his passes.
- >> Threw for three touchdowns in the 2020 season-opening win against Utah State (Oct. 24), going 20-for-28 for 263 yards passing.
- >> First true freshman to start a Boise State season opener in the team's FBS Era (1996-present).
- >> Passed for over 13,000 yards, rushed for over 2,000 over his prep career.
- >> Set the CIF Southern Section career record with 156 touchdown passes, eclipsing the previous mark held by JT Daniels.
- >> Threw for two touchdowns in the 2021 season-opener at UCF (Sept. 2), marking his first game with multiple touchdown passes since throwing three in the 2020 season-opening win over Utah State.
- >> Recorded his second-career 300-yard game against UTEP (Sept. 10), throwing for 340 yards. He first accomplished this feat in his collegiate debut at Florida State (Aug. 31, 2019).
- >> Became the 13th quarterback in school history to reach 4,000-career yards passing after finishing 23-34 for 242 yards against Oklahoma State (Sept. 18).
- >> Posted career bests in both completions and touchdowns against Nevada (Oct. 2), finishing 34-for-47 for 388 yards, four touchdowns and one interception. >> Notched his third-career 300-yard game against Nevada (Oct. 2), tied for 10th in Boise State history.
- >> Has registered 15-career games with at least 200 yards passing, tied for seventh in program history.

DONTE HARRINGTON // OL

- >> Named a 2021 preseason candidate for the AFCA Good Works Team.
- >> Notched 2020 CoSIDA Academic All-District 7 honors.

GEORGE HOLANI // RB

- >> Voted Mountain West Freshman of the Year and to the All-Mountain West Second Team in 2019.
- >> Named a 2021 preseason candidate for the Doak Walker Award and Polynesian College Football Player of the Year.
- >> Posted his fourth-career 100-yard game, going for exactly that total on 14 carries, with a touchdown, against Utah State (Oct. 24, 2020).
- >> Ran for 1,014 yards and seven touchdowns in 2019.
- >> Scored 10 touchdowns in 2019, adding three receiving scores on 26 catches.
- >> Posted three 100-yard rushing games and three multi-touchdown games in 2019.
- >> Ran for a season-high 178 yards on just 16 carries (11.1 ypc) at Utah State on Nov. 23.
- >> Scored a touchdown on his first rushing attempt of the 2021 season against UTEP (Sept. 10).

SHANE IRWIN // DE

- >> All-Mountain West Second Team in 2020.
- >> Led Boise State with six sacks and was second with seven TFL in 2020.
- >> Appeared in all seven games in 2020, including starting each of the last five.
- >> Made eight tackles (four solo) at Air Force (Oct. 31).
- >> Notched two sacks among his six tackles, and a forced fumble, against Colorado State (Nov. 12).
- >> Had two sacks for a second-straight game against Hawai'i (Nov. 21).
- >> Forced a fumble to set up a Bronco touchdown and had two tackles, including one TFL and a sack against UTEP (Sept. 10).
- >> Registered his second sack of the season against Oklahoma State (Sept. 19).

LYLE SMITH



Lyle Smith, the "Father of Boise State Football," head football coach from 1947-67 and Boise State Athletics Director from 1967-81, passed away the morning of July 26, 2017, at the age of 101.

Smith came to Boise Junior College in 1946 as basketball coach and assistant football coach. In 1947, he became head coach of the BJC football program and didn't lose a game until his fourth season.

His 1958 team won the National Junior College championship.

Smith retired from coaching after the 1967 season. In his 20 years as the head football coach at BJC; he compiled a 156-25-6 record, a winning percentage of .850.

Smith continued to lead Boise State as AD until his retirement after the 1980-81 academic year. Smith guided Boise State's transition from a junior college power to a highly-successful NCAA Division I athletic program.

In his honor, a statue was erected at the southwest corner of Albertsons Stadium. He was present for its unveiling prior to the 2016 season.

INDIVIDUAL NOTES

KEKAULA KANIHO // N

- >> William V. Campbell Trophy Finalist, recipient of an \$18,000 postgraduate scholarship.
- >> Named to 2020-21 CoSIDA Academic All-America Division I Football First Team.
- >> Winner of the 2020 Football Senior CLASS Award.
- >> Has registered 189 tackles, including 24.5 tackles-for-loss (five sacks), five interceptions, 28 pass break-ups, three forced fumbles and three fumble recoveries in his career.
- >> Returned a blocked field goal 91 yards for a touchdown against Colorado State (Nov. 12).
- >> Had 32 tackles (22 solo) and team-high seven pass-breakups in 2020.
- >> Named to All-Mountain West First Team in 2019 and All-MW Second Team in 2020.
- >> 2021 Preseason All-Mountain West selection.
- >> Named to four 2021 preseason award watch lists: Jim Thorpe Award, Lott IMPACT Trophy, Polynesian College Football Player of the Year, Wuerffel Award.
- >> Finished fourth on the team with 61 tackles in 2019, third with 11.0 tackles-for-loss.
- >> Also recorded 3.0 sacks, intercepted a pass, and broke up six more in 2019.
- >> Believed to be the only Bronco in program history to score touchdowns via interception return, fumble return, and punt return.
- >> Recorded six solo tackles for the fourth time as a Bronco in the 2021 seasonopener at UCF (Sept. 2). The last time he had six solo tackles was Nov. 2, 2019, at San Jose State.
- >> Registered a career-best seven solo tackles against Oklahoma State (Sept. 18). He also notched two tackles-for-loss, his most since Oct. 5, 2019, at UNLV (2.5).

JOHN OJUKWU // OL

- >> 2020 All-Mountain West Second Team.
- >> 2021 Preseason All-Mountain West selection.
- >> Started all seven games in 2020.
- >> Has made 22 consecutive starts on the offensive line.

KHALIL SHAKIR // WR

- >> 2021 Pro Football Focus Preseason Third Team All-American.
- >> Polynesian College Football Player of the Year Finalist in 2020.
- >> All-Mountain West First Team in 2020.
- >> 2021 Preseason All-Mountain West selection.
- >> 2021 preseason watch list for the Biletnikoff Award, Maxwell Award, Polynesian College Football Player of the Year and Reese's Senior Bowl.
- >> One of 11 players in the conference to appear on the following four preseason first-team lists: Athlon Preseason All-MW Team, PFF Preseason All-MW Team, Phil Steele Preseason All-MW Team and Preseason All-MW.
- >> Notched 2020 CoSIDA Academic All-District 7 honors.
- >> Recorded 52 receptions for 719 yards and six touchdowns in 2020.
- >> Led the Mountain West (10th nationally) with 7.43 receptions per game in 2020.
- >> Added 148 rushing yards last season, averaging 8.7 yards per attempt.
- >> One of only two players nationally with 700 yards receiving and 100 yards rushing in 2020.
- >> Had four 100-yard receiving games, and three two-touchdown games, in 2020.
- >> Grabbed a career-best 11 receptions at Hawai'i, going for 130 yards and two scores.
- >> Posted a career night Nov. 6 against BYU, finishing with career highs in receptions (10; later surpassed), receiving yards (139), and touchdown catches (two).
- >> Led Boise State receivers in catches (63) in 2019 while finishing second in receiving yards (872) and touchdown catches (six).
- >> All-around threat also rushed 19 times for 66 yards and three touchdowns and went 2-for-2 passing for 10 yards and another score.

BRONCO RADIO NETWORK

The Bronco Radio Network is comprised of 11 stations in Idaho and eastern Oregon, with KBOI 670 AM in Boise serving as the flagship.

The Bronco Sports Network includes the following stations:

Boise	Salmon
KBOI 670 AM	KSRA 960 AM
KTIK 93.1 FM	
KTIK 1350 AM	

Idaho Falls	St. Maries
KSPZ 98.7 FM	KOFE 1240 AM
KSPZ 980 AM	

McCall	Twin Falls
KDZY 98.3 FM	KSNQ 98.3 FM
KDZY 102.3 FM	

OREGON

LaGrande	Baker City
KLBM 1450 AM	KBKR 1490 AM

The broadcasts are also available worldwide on The Varsity Network.



Bob Behler (left), a five-time Idaho Sportscaster of the Year, is in his 14th season calling play-by-play for the Broncos.

Former Boise State offensive lineman Pete Cavender is in his 13th season providing commentary.

GAME NOTES

- >> Overall, had a hand in 10 Bronco touchdowns in 2019.
- >> Registered his fourth game in the last eight with two touchdowns receiving in the 2021 season-opener at UCF (Sept. 2).
- >> Recorded six receptions for 161 yards in the first half against UTEP (Sept. 10) the most yards receiving by intermissions since Sean Modster also had six catches for 161 yards at Troy (Sept. 1, 2018).
- >> Notched his eighth-career 100-yard game, tied for seventh in school history, after catching seven passes for 113 yards and a touchdown at Utah State (Sept. 25).
- >> Caught four passes against Nevada (Oct. 2) to raise his career total to 162, tied for eighth in Bronco history.

JAKE STETZ // OL

- >> Named to a pair of preseason award watch lists: Outland Trophy, Reese's Senior Bowl.
- >> All-Mountain West Second Team in 2020.
- >> 2021 Preseason All-Mountain West selection.
- >> One of three Broncos to start every game on the offensive line last season.
- >> Appeared in all 14 games in 2019, including four starts.
- >> Started at left guard for just the third time in his career against Nevada (Oct.
- 2), and his first time since Nov. 2, 2019 (San Jose State).

CT THOMAS // WR

- >> Named a 2021 preseason candidate for the Earl Campbell Tyler Rose Award.
- >> 2020 All-Mountain West Honorable Mention.
- >> Posted two 100-yard games in 2020 (Oct. 31 at Air Force, Nov. 12 against Colorado State).
- >> Second on the team in catches (20) and receiving yards (347), and tied for second in receiving touchdowns (two) in 2020.
- >> Grabbed six passes for 103 yards against Colorado State (Nov. 12).
- >> Caught two passes for 101 yards, with both going for touchdowns, at Air Force (Oct. 31). His first score at Air Force was a career-long 75-yard reception on the game's first play from scrimmage.
- >> Threw a three-yard touchdown pass against Hawai'i (Nov. 21) and had three catches for 56 yards.
- >> Finished 2019 with 41 receptions for 522 yards and five touchdowns, all ranking third on the team.
- >> Rushed twice for 22 yards and another touchdown in 2019.
- >> Had three receptions for 35 yards and added 25 yards on three rushing attempts at Utah State (Sept. 25).

RILEY WHIMPEY // WLB

- >> Named to 2020-21 CoSIDA Academic All-America Division I Football First Team.
- >> Named a semifinalist for the 2021 William V. Campbell Trophy
- >> All-Mountain West Second Team in 2019 and 2020.
- >> 2020 Preseason All-Mountain West selection.
- >> Led Boise State with 61 tackles (33 solo) and 7.5 TFL in 2020.
- >> Made a career-high 14 tackles against Colorado State (Nov. 12).
- >> Made seven tackles, including a sack, against Utah State (Oct. 24).
- >> Started all 14 games in 2019, leading the Broncos in tackles (83).
- >> Made 7.0 tackles-for-loss, 2.0 sacks, and broke up seven passes in coverage.
- >> Forced a fumble against Oklahoma State (Sept. 18) for the first time since the 2019 season-opening win over Florida State. He also recorded six tackles, including three solo.

SACKS FOR HUNGER

SACKS FOR HUNGER BENEFITTING THE IDAHO FOODBANK

Boise State has once again teamed up with Albertsons and the Idaho Foodbank to tackle hunger in the Treasure Valley.

For every sack by a member of the Boise State football team, Albertsons will donate \$500 to the Idaho Foodbank.

For every \$1 received, the Idaho Foodbank can provide five meals. Thus, every sack is worth the equivalent of 2,500 meals.

The Broncos' game-by-game sack totals, how much money has been raised and how many meals that equates to can be found below:

	3
	. 1
	2
	3
	4

TOTAL SACKS: 13

TOTAL DONATION: \$6,500 TOTAL MEALS: 32,500


GAMES AGAINST THE AUTONOMOUS FIVE

The Broncos are 16-10 against schools from conferences that comprise the Autonomous Five since the start of the 2006 season.

Since notching its first such victory, a 34-16 win over lowa State in the 2002 Humanitarian Bowl, the Broncos have gone 18-14. Boise State is 18-26 all-time in such games.

SEASON	OPPONENT	LOC	W/L	SCORE
1986	Oregon State	Α	L	3-34
1989	Oregon State	Н	L	30-37
1996	Arizona State	Α	L	7-56
1997	Wisconsin	Α	L	24-28
1997	Washington State	Α	L	0-58
1998	Washington State	Н	L	21-33
1999	UCLA	A	L	7-38
2000	Arkansas	A	L	31-38
2000	Washington State	A	L	35-42
2001	South Carolina	A	L	13-32
2001	Washington State	Н	L	20-41
2002	Arkansas	A	L	14-41
2002	Iowa State	Н	W	34-16
2002	Oregon State	A	L	24-26
2003		Н	W	53-34
2004	Oregon State	A		13-48
	Georgia		L	
2005	Oregon State	А	L	27-30
2005	Boston College	H	L	21-27
2006	Oregon State	Н	W	42-14
2006 (07)	Oklahoma	N	W	43-42 (OT)
2007	Washington	Α	L	10-24
2008	Oregon	Α	W	37-32
2009	Oregon	Н	W	19-8
2010	Virginia Tech	Ν	W	33-30
2010	Oregon State	Н	W	37-24
2011	Georgia	Ν	W	35-21
2011	Arizona State	Ν	W	56-24
2012	Michigan State	Α	L	13-17
2012	Washington	Ν	W	28-26
2013	Washington	Α	L	6-38
2013	Oregon State	Ν	L	23-38
2014	Ole Miss	Ν	L	13-35
2014	Arizona	Ν	W	38-30
2015	Washington	Н	W	16-13
2015	Virginia	Α	W	56-14
2016	Washington State	Н	W	31-28
2016	Oregon State	Α	W	38-24
2016	Baylor	Ν	L	12-31
2017	Washington State	A	L	44-47 (3OT)
2017	Virginia	Н	L	23-42
2017	Oregon	N	W	38-28
2018	Oklahoma State	A	L	21-44
2018	Boston College	N	_	NO CONTEST
2019	Florida State	A	W	36-31
2019	Washington	N	L	7-38
2021	Oklahoma STate	Н	L	20-21
2021	Chianonia State	1.1	_	20-21

ALBERTSONS STADIUM / THE BLUE



Albertsons Stadium - and Lyle Smith Field - is the home of Boise State football and the annual Famous Idaho Potato Bowl.

Smith, who passed away in July of 2017 at the age of 101, is the undisputed father of Bronco football, who from 1946-67 built one of the top junior college programs in the country. When he retired from his head coaching position to become the athletic director, Smith had a record of 156-25-6 (.850).

Completed during the summer of 1970 at a cost of \$2.2 million, what was originally known as Bronco Stadium had a seating capacity of 14,500. Since that time the stadium has expanded four times to its current capacity of 36,387.

Boise State established a first in 1986 by installing the first blue AstroTurf in the country. The second blue AstroTurf field was installed in 1995, with the third going in prior to the 2002 season. The first Blue FieldTurf surface was installed in 2008. A second Blue FieldTurf field was installed prior to the 2010 season, and the most recent edition was installed prior to the 2019 season - making a total of six different blue fields at the stadium.

Boise State's was the first collegiate stadium to have the entire field produced in a special color.

Since 1986, Boise State is a combined 192-42 on The Blue, a winning percentage of .821. And since 2000, Boise State has gone 123-12 at home (.911), the highest winning percentage in the country during that time.

Overall, since the construction of Albertsons Stadium in 1970, Boise State is 275-59 (.823), the third-highest winning percentage of any stadium in the country currently in use. Only Alabama's Bryant-Denny Stadium (280-54-3; .835), built in 1929, and Georgia Southern's Paulson Stadium (206-42; .831), built in 1984, have higher winning percentages for its tenants.

UNIFORM COMBINATIONS





We're so blue collar that our blue collars say "BLUE COLLAR."

Boise State unveiled a new look for the 2017 season, the first time the Broncos had overhauled their Nike uniforms since 2011.

Included in the new slate were blue, orange and white, and the jerseys featured new stripes on the sleeves and "Blue Collar" on the inside of the neck. The Broncos added a black set of uniforms that were unveiled against Air Force, Sept. 20, 2019.

The uniforms are from the Nike Vapor Untouchable line, with stretch woven material, a seamless front and shoulders and laser perforation fabric instead of mesh. The uniforms combine materials and science designed for speed and comfort for the players, based on four core principles – fit, durability, weight and core body temperature.

A look at the Broncos' 2021 combinations for each game can be found below:

HELMET/JERSEY/PANTS

White / White / Orange White / Blue / White Blue / Blue / Blue White / White / White Orange (RETRO) / Orange / Orange

<u>OPP</u>

@ UCF UTEP OKLAHOMA STATE @ Utah State* NEVADA* @ BYU

AIR FORCE*

@ Colorado State*

@ Fresno State*

WYOMING*

NEW MEXICO*

@ San Diego State*





THE FILE HEAD COACH ANDY AVALOS



ANDY AVALOS FILE

Coaching Experience
Boise State
Head Coach 2021
Oregon
Def. Coordinator/
Inside Linebackers 2019-20
Boise State
Def. Coordinator/
Linebackers2016-18
Linebackers2014-15
Defensive Line 2012-13
Sacramento State
Linebackers2011
Nebraska-Kearney
Defensive Line 2009-10
Colorado
Graduate Assistant 2006-08

Coaching Record

SCHOOL	YEAR	RECORD
Boise State	2021	2-3
OVERALL		2-3

Boise State University named Andy Avalos, a former Bronco student-athlete, assistant coach and defensive coordinator, the 11th football head coach in the program's history as a four-year institution, Director of Athletics Jeramiah Dickey announced Jan. 9, 2021.

Avalos, a team captain and all-conference linebacker during his playing career (2000-04) under head coaches Dirk Koetter and Dan Hawkins, is just the second graduate of Boise State to lead the Broncos' football program (Bryan Harsin). He previously coached at Boise State from 2012-18 under head coaches Chris Petersen and Harsin, ascending to defensive coordinator for the 2016-18 seasons before accepting the same role at Oregon for the last two seasons (2018-19) under head coach Mario Cristobal.

In addition to coaching stops at Boise State (2012-18) and Oregon (2019-20), Avalos also spent time working under Hawkins at Colorado (2006-08), at Sacramento State (2011) and at Nebraska-Kearney (2009-10).

During his five seasons as a defensive coordinator, Avalos established himself as one of college football's premier coordinators. He was named a semifinalist for the Broyles Award, which honors college football's top assistant coach, during his first season at Oregon in 2019.

The Ducks won Pac-12 championships each season with Avalos in charge of the defense, adding to three Mountain West Championships the Broncos captured with Avalos on staff (2012, 2014 and 2017) and two Rocky Mountain Athletic Conference championships while at Nebraska-Kearney (2009-10). As a student-athlete, Avalos won three Western Athletic Conference championships (2002, 2003, 2004) in his four years as a starting linebacker.

In Avalos' two seasons at Oregon, the Ducks earned a victory in the 2020 Rose Bowl and played in the 2021 Fiesta Bowl, a game the Broncos also appeared in during the 2014 season, defeating Arizona (38-30) for Boise State's third victory in the game. With Avalos on staff, Boise State also appeared in the Las Vegas Bowl (2012 and 2017), the Hawai'i Bowl (2013), the Poinsettia Bowl (2015) and the Cactus Bowl (2016), and was selected to play in the First Responder Bowl (2018). While Avalos was playing for the Broncos, Boise State appeared in the 2002 Humanitarian Bowl, the 2003 Fort Worth Bowl and the 2004 Liberty Bowl, a game in which he returned an interception 92 yards for a touchdown.

Avalos has overseen the development of 50 student-athletes that have garnered all-conference honors, and multiple All-Americans, of whom several will be familiar to Bronco Nation - DeMarcus Lawrence, Curtis Weaver and Leighton Vander Esch. Ducks defensive end Kayvon Thibodeaux picked up All-America accolades this past season, in addition to being one of four student-athletes to earn Freshman All-America honors in Avalos' two seasons with Oregon (linebacker Noah Seweill in 2020, and Thibodeaux, defensive back Verone McKinley III and linebacker Mase Funa in 2019). Thibodeaux and Sewell were named Pac-12 Freshman Defensive Player of the Year in back-to-back seasons (2019-20).

Vander Esch was named MW Defensive Player of the Year for the Broncos in 2017 before declaring early for the National Football League Draft and ultimately being selected in the first round by the Dallas Cowboys. Lawrence and Weaver also opted to forego their final seasons of eligibility with the Broncos, being selected in the second and fifth rounds, respectively.

Oregon led the Pac-12 in sacks over the course of his two seasons as coordinator, and ranked third in the conference in both rush defense and total defense. Oregon finished the 2019 season ninth in the nation in scoring defense, allowing just 16.5 points per game. The Ducks ranked 13th nationally in rushing defense (108.93 yards per game) and 22nd in total defense (329.1 YPG). Avalos' defense disrupted opposing offenses, finishing second in the country in interceptions (20), sixth in passes defended (76), 13th in sacks (41.0) and 21st in tackles-forloss (97.0).

Prior to joining the Oregon staff, Avalos spent seven seasons coaching at Boise State, including the final three as defensive coordinator. During his time as coordinator the Broncos led the MW in sacks, ranked second in rush defense and

THE FILE

Bowl Experience

2021 Fiesta Bowl
2020 Rose Bowl
2018 First Responder Bowl
2017 Las Vegas Bowl
2016 Cactus Bowl
2015 Poinsettia Bowl
2014 Fiesta Bowl
2013 Hawaii Bowl
2012 MAACO Bowl Las Vegas
2007 Independence Bowl
2004 Liberty Bowl ^
2003 Fort Worth Bowl ^
2002 Humanitarian Bowl ^

^ - Denotes Bowl Games as a Student-Athlete


HEAD COACH ANDY AVALOS

third in total defense. While at his alma mater he also served as defensive line coach (2012-13) and linebackers coach (2014-15).

Avalos started his coaching career in his hometown of Corona, Calif., where he coached linebackers at Corona High School. He then spent three seasons as a graduate assistant at Colorado before coaching two seasons at Nebraska-Kearney and one at Sacramento State.

A four-year letterwinner for the Broncos, Avalos earned first-team All-WAC honors at outside linebacker in each of his final two seasons. He completed his career ranked fourth all-time with 355 tackles, and led the Broncos in the statistical category in each of his final three seasons. He was named to the All-Blue Team during the 2016 season, a list of the 30 greatest players at Boise State since the inception of The Blue in 1986.

Avalos and his wife Summer had their first child, a daughter named Paityn, Jan. 31, 2014, and added a second daughter, Paige, April 12, 2016.



ONCE A BRONCO...

Entering the 2021 season, the Boise State coaching staff - including graduate assistants - boasts nearly five decades of experience with the Broncos, including 22 years in the program as student-athletes and 26 in a coaching role.

The full-time staff features four alumni (Avalos, Johnson, Miller and Venable). A complete breakdown can be found below:

COACH	YRS/S-A	YRS/C
A. Avalos	5	7
S. Danielson		4
J. Johnson	5	
M. Miller	5	1
K. Riddle		12
W. Venable	2	1

GRADUATE ASSISTANTS

TOTAL	22	26
J. Frazier	5	1



FRANK MAILE

ASST HC /



JERON JOHNSON

СВ



SPENCER DANIELSON

DC / ILB



TIM KEANE

 OL



TIM PLOUGH

OC/QB



MATT MILLER

WR




STACY COLLINS

ST COORD/ EDGE



KENT RIDDLE

ΤE



KANE IOANE

Co-DC /



WINSTON VENABLE

RB /
PLAYER
DEVELOPMENT

NATIONAL STATISTICAL COMPARISON

STATISTIC	BOISE STATE	MW	FBS	BYU	FBS
Rushing Offense	74.6	12	127	177.8	47
Passing Offense (YPG)	305.8	4	17	224.6	74
Total Offense	380.4	6	76	402.4	64
Scoring Offense	32.6	5	45	29.2	65
Rushing Defense	191.2	11	106	127.4	53
Pass Efficiency Defense	125.65	7	54	126.74	56
Total Defense	411.8	9	95	378.8	72
Scoring Defense	22.8	5	56	19.4	35
Net Punting	41.90	4	34	41.95	31
Punt Returns	29.25	1	2	11.00	35
Kickoff Returns	20.92	7	66	17.67	98
Turnover Margin	0.80	4	25	1.80	5
Pass Defense (YPG)	220.6	6	63	251.4	98
Passing Efficiency	148.52	3	43	158.40	26
Sacks	2.60	7	40	2.40	55
Tackles for Loss	6.0	6	62	6.4	50
Sacks Allowed	2.60	10	93	1.00	11
3rd Down Conv. Off %	.447	5	43	.450	40
3rd Down Conv. Def %	.444	9	106	.413	91
Red Zone Offense %	.913	4	35	.947	14
Red Zone Defense %	.684	1	14	.733	29

BOISE STATE INDIVIDUAL

CATEGORY	INDIVIDUAL	STAT	CONF	NATL
RUSH YDS				
PASS EFF	H. Bachmeier	150.1	2	42
TOTAL OFF	H. Bachmeier	298.6	3	19
REC	K. Shakir	6.2	4	25
REC YDS	K. Shakir	103.6	2	11
	S. Cobbs	64.0	10	84
INTs	T. LeBeauf	0.6	2	7
	2 Players	0.4	7	24
PUNTING	J. Velazquez	44.8	4	27
PUNT RET				
KO RET	CT Thomas	22.4	5	38
FGs	J. Dalmas	2.00	1	3
SCORING	J. Dalmas	9.8	2	23
PTS RESP FOR	H. Bachmeier	13.2	2	37
	J. Dalmas	9.8	9	89
ALL-PURPOSE	K. Shakir	115.60	5	43
	S. Cobbs	97.50	12	90
SACKS	I. Bagnah	1.00	4	14
	S. Matlock	0.60	15	89
TACKLES	JL Skinner	10.2	1	8

26_{FLs}

BYU INDIVIDUAL

	-		-	-
CATEGORY	INDIVIDUAL	STAT	CONF	NATL
RUSH YDS	T. Allgeier	112.8		9
PASS EFF				
TOTAL OFF	T. Allgeier	112.8		128
REC	N. Pau'u	4.4		98
REC YDS	N. Pau'u	56.2		122
INTs	M. Moore	0.4		24
	M. Tooley	0.2		88
PUNTING	R. Rehkow	50.6		4
PUNT RET	H. Nyberg	11.0		16
KO RET				
FGs				
SCORING	T. Allgeier	8.4		46
PTS RESP FOR	T. Allgeier	8.4		125
ALL-PURPOSE	T. Allgeier	121.40		31
SACKS	U. Leiataua	0.50		127
TACKLES	B. Bywater	7.0		120
TFLs				

STARTERS/PARTICIPATION

STAR	STARTING LINEUPS: OFFENSE											
DATE	OPPONENT	LT	LG	С	RG	RT	TE	WR	WR	WR	QB	RB
9/2	@ UCF	Ojukwu	Farrar	Harringt	on Stetz	Dooley	Smith	Thomas	Evans	Cobbs	Bachmeier	HLikio
9/10	UTEP	Ojukwu	Curran	Harringt	on Farrar	Dooley	Smith	Shakir	Evans	Cobbs	Bachmeier	HLikio
9/18	OKLAHOMA ST	Ojukwu	Curran	Harringt	on Stetz	Dooley	Smith	Shakir	Evans	Koetter	Bachmeier	Holani
9/25	@ Utah State*	Ojukwu	Curran	Harringt	on Stetz	Dooley	Smith	Shakir	Evans	Koetter	Bachmeier	Holani
10/2	NEVADA*	Ojukwu	Stetz	Farrar	Dooley	Osuji	Hopper	Shakir	Evans	Cobbs	Bachmeier	Holani
10/9	@ BYU											
STARTING LINEUPS: DEFENSE												
<u>Date</u>	Opponent	DE	NT	DT	STUD	WLB/D	MLB	N	СВ	S	S	CB
9/2	@ UCF	Irwin	Cravens	Matlock	Washington	Whimpey	Noa	Kaniho	Reed	Skinner	Jones	LeBeauf
9/10	UTEP	Irwin	Cravens	Matlock	Washington	Whimpey	Noa	Robinson	Reed	Skinner	Jones	LeBeauf
9/18	OKLAHOMA ST	Irwin	Cravens	Matlock	Washington	Robinson	Noa	Kaniho	Reed	Skinner	Jones	LeBeauf
9/25	@ Utah State*	Irwin	Cravens	Matlock	Washington	Whimpey	Noa	Kaniho	Biggers	Skinner	Jones	LeBeauf
10/2	NEVADA* W	ashington	Cravens	Matlock	Bagnah	Robinson	Noa	Kaniho	Reed	Skinner	Jones	LeBeauf
10/9	@ BYU											

PARTICIPATION (GAMES PLAYED-STARTS)

Hank Bachmei	er	Russell Corrig	an	Taylen Gree	n	Tyneil Hopper		Tyric LeBeauf		Connor Riddle		CT Thomas	
2019	8-8	2020	2-0	2021	1-0	2019	13-0	2019	12-0	2019	13-0	2017	14-0
2020	5-5	2021	1-0	TOTAL	1-0	2020	7-4	2020	5-0	2020	7-0	2018	13-6
2021	5-5	TOTAL	2-0	Maclaine Gr	iffin	2021	5-1	2021	5-5	2021	5-0	2019	13-2
TOTAL	18-18	Jackson Crave	ens	2019	9-0	TOTAL	25-5	TOTAL	22-5	TOTAL	25-0	2020	7-5
Isaiah Bagnah		2020	5-0	2020	4-1	Scale Igiehon		Riden Leong		Rodney Robins	son	2021	5-1
2019	1-0	2021	5-5	2021	4-0	2018	11-3	2020	1-0	2021	5-3	TOTAL	52-14
2020	6-2	TOTAL	10-5	TOTAL	17-1	2019	14-2	2021	0-0	TOTAL	5-3	Taequan Tyle	er
2021	5-1	Tyler Crowe		Herbert Gui	ms, Jr.	2020	6-4	TOTAL	1-0	D.J. Schramm		2021	1-0
TOTAL	12-3	2019	1-0	2020	1-0	2021	1-0	Dalton Lins		2019	9-0	TOTAL	1-0
Caleb Biggers		2020	6-0	2021	0-0	TOTAL	32-9	2021	4-0	2020	7-0	Andrew Van	Buren
2021	5-1	2021	5-0	TOTAL	1-0	Shane Irwin		TOTAL	4-0	2021	5-0	2018	12-0
TOTAL	<u>5-1</u>	TOTAL	12-0	Cyrus Habik	oi-Likio	2020	7-5	Scott Matlock		TOTAL	21-0	2019	14-0
Austin Bolt		Garrett Currar	n	2021	5-2	2021	4-4	2018	2-0	Jack Sears		2020	7-5
2020	2-0	2019	14-1	TOTAL	5-2	TOTAL	11-9	2019	12-0	2020	3-2	2021	5-0
2021	5-0	2020	7-7	Donte Harri	ngton	Tyreque Jones		2020	7-7	2021	1-0	TOTAL	38-5
TOTAL	7-0	2021	4-3	2017	8-0	2018	12-5	2021	5-5	TOTAL	4-2	Joel Velazqu	ez
Billy Bowens		TOTAL	25-11	2018	6-3	2019	14-4	TOTAL	26-12	Khalil Shakir		2017	14-0
2018	3-1	Jonah Dalmas		2019	0-0	2020	6-5	Ezekiel Noa		2018	10-1	2018	11-0
2019	1-0	2020	7-0	2020	3-1	2021	5-5	2018	10-3	2019	14-5	2019	14-0
2020	6-0	2021	5-0	2021	5-4	TOTAL	37-19	2019	4-4	2020	7-7	2020	5-0
2021	5-0	TOTAL	12-0	TOTAL	22-8	Roman Kafenta		2020	7-7	2021	5-4	2021	5-0
TOTAL	15-1	Ben Dooley		Ahmed Has		2018	7-0	2021	5-5	TOTAL	36-17	TOTAL	49-0
Michael Callah		2020	3-0	2021	2-0	2019	13-0	TOTAL	26-19	JL Skinner		Tyler Visser	
2019	1-0	2021	5-5	TOTAL	2-0	2020	5-0	Divine Obiche		2019	14-1	2020	4-0
2020	7-0	TOTAL	<u>8-5</u>	Brandon Ha		2021	0-0	2020	7-2	2020	6-6	2021	0-0
2021	5-0	Tyler Eiguren		2019	14-0	TOTAL	25-0	2021	3-0	2021	5-5	TOTAL	4-0
TOTAL	13-0	2020	5-0	2020	5-0	Kaonohi Kanih		TOTAL	10-2	TOTAL	25-12	Gavin Wale	
Daniel Cantrell		2021	5-0	2021	5-0	2020	4-0	John Ojukwu		Danny Smith		2020	1-0
2018	13-0	TOTAL	10-0	TOTAL	24-0	2021	3-0	2018	12-7	2019	3-0	2021	0-0
2019	14-0	Octavius Evan		Dylan Herb		TOTAL	7-0	2019	11-11	2020	2-0	TOTAL	1-0
2020	7-0	2017	14-1	2019	12-0	Kekaula Kaniho		2020	7-7	2021	2-0	Demitri Wasi	
2021	5-0	2018	5-1	2020	7-0	2017	14-5	2021	5-5	TOTAL	7-0	2018	1-0
TOTAL	39-0	2019	14-2	2021	3-0	2018	13-9	TOTAL	35-30	Riley Smith		2019	14-0
Latrell Caples		2020	2-2	TOTAL	22-0	2019	14-14	Seyi Oladipo		2019	10-0	2020	2-2
2021	2-0	2021	5-5	George Hol		2020	7-7	2021	5-0	2020	7-5	2021	5-5
TOTAL	2-0	TOTAL	40-11	2019	14-7	2021	5-4	TOTAL	5-0	2021	4-4	TOTAL	22-7
Jaylen Clark		Will Farrar		2020	3-2	TOTAL	53-39	Uzo Osuji		TOTAL	21-9	Zion Washin	
2020	4-0	2021	5-3	2021	4-3	Aisa Kelemete		2020	7-1	Jake Stetz	17.0	2021	1-0
2021	2-0	TOTAL	<u>5-3</u>	TOTAL	21-12	2019	3-0	2021	5-1	2018	13-0	TOTAL	1-0
TOTAL	6-0	Will Ferrin		Dallas Holli		2020	0-0	TOTAL	12-2	2019	14-4	Riley Whimp	
Stefan Cobbs		2021	2-0	2019	12-0 5-0	2021	3-0	Andy Peters	1-0	2020	7-7	2017	12-0 9-9
2019	6-0	TOTAL	2-0	2020		TOTAL	6-0	2020		2021	4-4	2018	
2020	7-0	Keegan Freeb		2021	0-0	Casey Kline	- 0	2021	0-0	TOTAL	38-1 <u>5</u>	2019	14-14
2021	4-3	2019	3-0	TOTAL	17-0	2020	5-0	TOTAL	1-0	Alexander Teu		2020	7-7
TOTAL	17-3	2020	3-1	Kekaniokoa		2021	4-0	Kurt Rafdal	5-0	2019	2-0 5-0	2021	5-3
Damon Cole	1.0	2021	0-0	Holomalia-0		TOTAL	9-0	2021		2020		TOTAL	47-33
2018	1-0	TOTAL	6-1	2018	2-0	Davis Koetter	- 0	TOTAL	5-0	2021	5-0	Shea Whiting	
2019	0-0	Jacob Golden		2019	5-2	2021	5-2	Markel Reed	11.0	TOTAL	12-0	2019	3-0
2020	6-0	2020	3-0	2020	6-6	TOTAL	5-2	2019	11-0			2020	2-0
2021	5-0	2021	3-0	2021	0-0			2020	7-1			2021	3-0
TOTAL	12-0	TOTAL	6-0	TOTAL	13-8			2021	5-4			TOTAL	8-0
								TOTAL	23-5				

GAMES PLAYED WHEN RANKED (119-22)

SEASON	OPPONENT	СОАСН	AP	W/L	SCORE
2002	Louisiana Tech	22		W	36-10
2002	Nevada	21	23	W	44-7
2002	Iowa State	15	18	W	34-16
<i>Final Ran</i> 2003	<i>King</i> UTEP	12 23	15 24	W	51-21
2003	Fresno State	20	20	W	31-21
2003	Nevada	18	18	W	56-3
2003	Hawaii	17	18	W	45-28
2003	TCU	16	18	W	34-31
Final Ran		15	16	\ A /	47.71
2004 2004	UTEP BYU	23 21	23 21	W	47-31 28-27
2004	SMU	21	23	W	38-20
2004	Tulsa	18	21	W	45-42
2004	Fresno State	16	19	W	33-16
2004	Hawaii	15	18	W	69-3
2004	San Jose State	13	14	W	56-49
2004	Louisiana Tech	12	13	W	55-14
2004 2004	Nevada Louisville	10 10	10 10	W L	58-21 40-44
Final Ran		13	12	_	40-44
2005	Georgia	19	18	L	13-48
Final Ran		-	-		
2006	Hawaii	25	25	W	41-34
2006	Utah Louisiana Tech	22 21	22	W	36-3 55-14
2006 2006	New Mexico St.	21 19	20 20	W	55-14 40-28
2006	Idaho	17	18	W	42-26
2006	Fresno State	14	14	W	45-21
2006	San Jose State	13	14	W	23-20
2006	Utah State	13	13	W	49-10
2006	Nevada	12	12	W	38-7
2006	Oklahoma Vina	9	9 5	W 4	3-42 OT
<i>Final Ran</i> 2007	Weber State	6 23	_ 5 24	W	56-7
2007	Washington	20	22	L	10-24
2007	San Jose State	22	21	W	42-7
2007	Utah State	19	19	W	52-0
2007	Idaho	15	17	W	58-14
2007	Hawai'i	17	17	L	27-39
2007 Final Ran	East Carolina	22 -	24 -	L	38-41
2008	Louisiana Tech	18	17	W	38-3
2008	Southern Miss	16	15	W	24-7
2008	Hawai'i	16	15	W	27-7
2008	San Jose State	13	13	W	33-16
2008	New Mexico St.	11	11	W	49-0
2008 2008	Utah State Idaho	10 9	9 9	W	49-14 49-10
2008	Nevada	9	9	W	41-34
2008	Fresno State	9	9	W	61-10
2008	TCU	9	9	L	16-17
Final Ran		13	11		10.0
2009	Oregon	16	14	W	19-8
2009 2009	Miami (OH) Fresno State	11 10	12 10	W	48-0 51-34
2009	Bowling Green	8	8	W	49-14
2009	UC Davis	5	5	W	34-16
2009	Tulsa	6	5	W	28-21
2009	Hawai'i	5	6	W	54-9
2009	San Jose State	5	6	W	45-7
2009	Louisiana Tech	5	5	W	45-35 67-25
2009 2009	Idaho Utah State	6 6	6 6	W	63-25 52-21
2009	Nevada	6	6	W	44-33
2009	New Mexico St.	6	6	W	42-7
2009	TCU	6	6	W	17-10
<u> ភ្វម្លាal Ran</u>	king	4	4	_	

SEASON	OPPONENT	USAT	AP	CFP	W/L	SCORE
2010	Virginia Tech	5	3		W	33-30
2010	Wyoming	3			W	51-6
2010	Oregon State	3	3		W	37-24
2010	New Mexico St.	3	3 3 3		W	59-0
2010	Toledo	4	4		W	57-14
2010	San Jose State	3	3		W	48-0
2010	Louisiana Tech	2	2		W	49-20
2010	Hawai'i	3	2		W	42-7
2010	Idaho	4	4		W	52-14
2010	Fresno State	3	3		W	51-0
2010	Nevada	3	3			-34 OT
2010	Utah State	10	9		W	50-14
2010	Utah	10	10		W	26-3
Final Rani		<i>7</i>	9		VV	20 3
2011	Georgia	7	5		W	35-21
2011	Toledo	4	4		W	40-15
2011	Tulsa	4	4		W	41-21
2011	Nevada	5	4		W	30-10
2011	Fresno State	6	5		W	57-7
2011	Colorado State	6			W	63-13
2011	Air Force	7	5 5		W	37-26
2011	UNLV	5	5		W	48-21
2011	TCU	5	5		L	35-36
2011	San Diego State	11	10		W	52-35
2011		8	7		W	36-14
2011	Wyoming New Mexico	8	7 T9		W	
2011	Arizona State	6	8		W	45-0 56-24
Final Rank		6	° 8		VV	30-24
2012	Michigan State	22	24		L	13-17
2012	BYU	22	24		W	7-6
2012	New Mexico		24		W	32-29
2012	Southern Miss	25	24		W	40-14
2012	Fresno State	22	24		W	20-10
2012	UNLV	22	24		W	32-7
2012	Wyoming	18	21		W	45-14
2012	San Diego State	14	19		L	19-21
2012	Hawai'i	24	19		W	49-14
2012	Colorado State	22			W	42-14
2012	Nevada	15	25		W	27-21
2012	Washington	15	20		W	28-26
Final Rani		14	18		VV	20-20
2013	Washington Washington	19	19		L	6-38
Final Rank					_	0 00
2014	Utah State	25	25	23	W	50-19
2014	Fresno State	22	22	22	W	28-14
2014	Arizona	21	21	20	W	38-30
Final Rani		16	16		• •	00 00
2015	Washington	24	23		W	16-13
2015	BYU	22	20		Ĺ	24-35
2015	Colorado State	24	25		W	41-10
2015	Utah State	20	21		Ĺ	26-52
Final Rani		NR	NR		_	~-
		•				

CONTINUED ON NEXT PAGE

GAMES PLAYED WHEN RANKED (119-22)

SEASON	OPPONENT	USAT	AP	CFP	W/L	SCORE
2016	Utah State		24		W	21-10
2016	New Mexico	19	19		W	49-21
2016	Colorado State	15	15		W	28-23
2016	BYU	14	14		W	28-27
2016	Wyoming	13	13		L	28-30
2016	San Jose State	24	24		W	45-31
2016	Hawaii	24	24	22	W	52-16
2016	UNLV	23	22	20	W	42-25
2016	Air Force	19	20	19	L	20-27
Final Rank	king	NR	NR			
2017	Air Force			25	W	44-19
2017	Fresno State	24	25	23	L	17-28
2017	Oregon	25	25	25	W	38-28
Final Rank	king	22	22			
2018	Troy	22	22		W	56-20
2018	Connecticut	19	20		W	62-7
2018	Oklahoma St	17	17		L	21-44
2018	Wyoming	25			W	34-14
2018	San Diego St	24			L	13-19
2018	New Mexico	24	23	25	W	45-14
2018	Utah State	22	21	23	W	33-24
2018	Fresno State	20	19	22	L 16	-19 (OT)
2018	Boston College	24	23	25	NO C	CONTEST
Final Rani	king	24	23	<i>25</i>		
2019	Marshall	24	24		W	14-7
2019	Portland State	22	22		W	45-10
2019	Air Force	20	20		W	30-19
2019	UNLV	15	16		W	38-13
2019	Hawaii	14	14		W	59-37
2019	BYU	13	14		L	25-28
2019	San Jose State	21	21		W	52-42
2019	Wyoming	21	21	22	W	20-17
(OT)						
2019	New Mexico	19	19	21	W	42-9
2019	Utah State	19	20	20	W	56-21
2019	Colorado State	19	20	20	W	31-24
2019	Hawaii	17	19	19	W	31-10
2019	Washington	18	18	19	L	7-38
<u>Final Rani</u>		22	23	19	_	
2020	Air Force		25		W	49-30
2020	BYU	23	21		L	17-51

NON-SATURDAY GAMES

DATE	OPPONENT	DAY	W/L	SCORE
10/19/01	@ (8) Fresno State	FRI	W	35-30
10/18/02	Fresno State	FRI	W	67-21
12/31/02	vs. Iowa State*	TUE	W	34-16
10/30/03	@ BYU	THUR	W	50-21
11/21/03	@ Fresno State	FRI	W	31-17
12/23/03	vs. (19) TCU*	TUE	W	<u>34-31</u>
09/10/04	Oregon State	FRI	W	53-34
09/24/04	BYU	FRI	W	28-27
10/29/04	Hawaii	FRI	W	69-3
12/31/04	vs. Louisville*	FRI	L	40-44
09/21/05	Bowling Green	WED	W	48-20
11/10/05	@ Fresno State	THUR	L	7-27
12/28/05	vs. Boston College*	WED	L	21-27
08/31/06	Sacramento State	THUR	W	45-0
09/07/06	Oregon State	THUR	W	42-14
10/15/06	@ New Mexico State	SUN	W	40-28
11/01/06	Fresno State	WED	W	45-21
			W	
01/01/07	vs. (7) Oklahoma*	MON	VV	43-42
00/71/07	\\/- C+-+-	EDI	\ A /	(OT)
08/31/07	Weber State	FRI	W	56-7
09/27/07	Southern Miss	THUR	W	38-16
10/07/07	New Mexico State	SUN	W	58-0
10/14/07	Nevada	SUN	W	69-67
				(4 OT)
10/26/07	@ Fresno State	FRI	W	34-21
11/23/07	@ (13) Hawaii	FRI	L	27-39
12/23/07	vs. East Carolina*	FRI	L	38-41
10/01/08	Louisiana Tech	WED	W	38-3
10/17/08	Hawaii	FRI	W	27-7
10/24/08	@ San Jose State	FRI	W	33-16
11/28/08	Fresno State	FRI	W	61-10
12/23/08	vs. (11) TCU*	TUE	L	<u> 16-17</u>
09/03/09	(16) Oregon	THUR	W	19-8
09/18/09	@ Fresno State	FRI	W	51-34
10/14/09	@ Tulsa	WED	W	28-21
11/06/09	@ Louisiana Tech	FRI	W	45-35
11/20/09	@ Utah State	FRI	W	52-21
11/27/09	Nevada	FRI	W	44-33
01/04/10	(4) TCU*	MON	W	17-10
09/06/10	vs. (10) Virginia Tech	MON	W	33-30
09/26/10	Louisiana Tech	TUE	W	49-20
11/12/10	@ Idaho	FRI	W	52-14
11/19/10	Fresno State	FRI	W	51-0
11/26/10	@ (19) Nevada	FRI	L	31-34
., ,			_	(OT)
12/22/10	vs. (19) Utah*	WED	W	26-3
09/16/11	@ Toledo	FRI	W	40-15
10/07/11	@ Fresno State	FRI	W	57-7
12/22/11	vs. Arizona State*	THUR	W	<u>56-24</u>
08/31/12	@ Michigan State	FRI	L	13-17
09/20/12	BYU	THUR	W	7-6
09/13/13	Air Force	FRI	W	42-20
09/13/13	@ Fresno State	FRI	L	40-41
10/25/13	@ BYU	FRI	L	20-37
10/25/13	vs. Oregon State *	TUE	L	20-37
12/24/13	vs. Oregon state	IUE		<u> </u>

DATE	OPPONENT	DAY	W/L	SCORE
08/28/14	vs. Ole Miss	THUR	Ĺ	13-35
10/17/14	Fresno State	FRI	W	37-27
10/24/14	BYU	FRI	W	55-30
12/31/14	Arizona *	WED	W	38-30
09/04/15	Washington	FRI	W	16-13
09/18/15	Idaho State	FRI	W	52-0
09/25/15	@ Virginia	FRI	W	56-14
10/16/15	@ Utah State	FRI	L	26-52
11/20/15	Air Force	FRI	L	30-37
11/27/15	@ San Jose State	FRI	W	40-23
12/23/15	vs. Northern Illinois *	WED	W	<u>55-7</u>
10/07/16	@ New Mexico	FRI	W	49-21
10/20/16	BYU	THUR	W	28-27
11/04/16	San Jose State	FRI	W	45-31
11/18/16	UNLV	FRI	W	42-25
11/25/16	@ Air Force	FRI	L	20-27
<u>12/27/16</u>	vs. Baylor *	TUE	L	12-31
09/14/17	New Mexico	THUR	W	28-14
09/22/17	Virginia	FRI	L	23-42
<u>10/06/17</u>	BYU	FRI	W	24-7
10/19/18	Colorado State	FRI	W	56-28
11/09/18	Fresno State	FRI	W	24-17
11/16/18	@ New Mexico	FRI	W	45-14
<u>12/26/18</u>	Boston College *	WED	NC	O CONTEST
09/06/19	Marshall	FRI	W	14-7
09/20/19	Air Force	FRI	W	30-19
<u>11/29/19</u>	Colorado State	FRI	W	31-24
11/06/20	BYU	FRI	L	17-51
11/12/20	Colorado State	THU	W	52-21
12/04/20	@ UNLV	FRI	CAN	CELLED
09/02/21	@ UCF	THU	L	31-36
09/10/21	UTEP	FRI	W	54-13
11/12/21	WYOMING*	FRI		
11/26/21	@ San Diego State*	FRI		

^{*} Bowl Game

Broken Down by Day of the Week:

DAY	REGULAR SEASON	BOWL
Monday	1-0	2-0
Tuesday	1-0	2-3
Wednesday	4-0	3-1
Thursday	9-3	1-0
Friday	37-10	0-2
Sunday	3-0	
TOTAL	55-13	8-6

ALL-TIME RECORD: 63-19

NATIONALLY TELEVISED GAMES (145-37)

DATE	OPPONENT	LOC	W/L	SCORE	TV	DATE	OPPONENT	LOC	W/L	SCORE	<u>TV</u>
12/30/99	Louisville	Н	W	34-31	<u>ESPN</u>	09/06/10	Virginia Tech	Ν	W	33-30	ESPN
12/28/00	UTEP	Н	W	38-23	<u>ESPN</u>	09/18/10	Wyoming	Α	W	51-6	CBS CTV
10/19/01	Fresno State	A	W	35-30	<u>ESPN</u>	09/25/10	Oregon State	Н	W	37-24	ABC
10/18/02	Fresno State	Н	W	67-21	ESPN	10/26/10	Louisiana Tech	Н	W	49-20	ESPN2
12/31/02	Iowa State	Н	W	34-16	<u>ESPN</u>	11/06/10	Hawaii	Н	W	42-7 E	SPNU/3D
10/30/03	BYU	Α	W	50-12	ESPN	11/12/10	Idaho	Α	W	52-14 E	ESPN2/3D
11/02/03	Fresno State	A	W	31-17	ESPN2	11/19/10	Fresno State	Н	W	51-0	ESPN2
12/06/03	Hawaii	Α	W	45-28	ESPN2	11/26/10	Nevada	Α	L	31-34 (C	T) ESPN
12/23/03	TCU	Ν	W	34-31	<u>ESPN</u>	12/22/10	Utah	Ν	W	26-3	ESPN
09/10/04	Oregon State	Н	W	53-34	ESPN	09/03/11	Georgia	Ν	W	35-21	ESPN
09/24/04	BYU	Н	W	28-27	ESPN	09/16/11	Toledo	Α	W	40-15	ESPN
10/23/04	Fresno State	Н	W	33-16	ESPN2	09/24/11	Tulsa	Н	W	41-21	CBS SN
10/29/04	Hawaii	Н	W	69-3	ESPN2	10/01/11	Nevada	Н	W	30-10	VERSUS
11/13/04	San Jose State	Α	W	56-49 (2OT	ESPN2	10/07/11	Fresno State	Α	W	57-7	ESPN
11/22/04	Nevada	Α	W	58-21	ESPN	10/15/11	Colorado State	Α	W	63-13	The Mtn.
12/31/04	Louisville	Ν	L	41-44	<u>ESPN</u>	10/22/11	Air Force	Н	W	37-26	VERSUS
09/03/05	Georgia	Α	L	13-48	ESPN	11/05/11	UNLV	Α	W	48-21	CBS SN
09/21/05	Bowling Green	Н	W	48-20	ESPN2	11/12/11	TCU	Н	L	35-36	VERSUS
11/10/05	Fresno State	A	L	7-27	ESPN	11/19/11	San Diego State	Α	W	52-35	CBS SN
12/28/05	Boston College	Н	L	20-27	<u>ESPN</u>	11/26/11	Wyoming	Н	W	36-14	The Mtn.
09/07/06	Oregon State	Н	W	42-14	ESPN	12/03/11	New Mexico	Н	W	45-0	The Mtn.
10/15/06	New Mexico St.	Α	W	40-28	ESPN	12/22/11	Arizona State	Ν	W	56-24	ESPN
11/01/06	Fresno State	Н	W	45-21	ESPN2	08/31/12	Michigan State	eΑ	L	13-17	ESPN
11/25/06	Nevada	Α	W	38-7	ESPN2	09/15/12	Miami (Ohio)	Н	W	39-12	NBC SN
01/01/07	Oklahoma	Ν	W	43-42 (O	T) FOX	09/20/12	BYU	Н	W	7-6	ESPN
09/27/07	Southern Miss	Н	W	38-16	ESPN	10/13/12	Fresno State	Н	W	20-10	NBC SN
10/07/07	New Mexico St.	Н	W	58-0	ESPN	10/20/12	UNLV	Н	W	32-7	NBC SN
10/14/07	Nevada	Н	W	69-67 (4OT) ESPN	10/27/12	Wyoming	Α	W	45-14	CBS SN
10/26/07	Fresno State	A	W	34-21	ESPN2	11/03/12	San Diego State	Н	L	19-21	CBS SN
11/23/07	Hawaii	Α	L	27-39	ESPN2	11/10/12	Hawai'i	Α	W	49-14	NBC SN
12/23/07	East Carolina	N	L	38-41	<u>ESPN</u>	11/17/12	Colorado State	Н	W	42-14	NBC SN
10/01/08	Louisiana Tech	Н	W	38-3	ESPN	12/01/12	Nevada	Α	W	27-21	ABC
10/11/08	Southern Miss	Α	W	24-7 C	BS CTV	12/22/12	Washington	N	W	28-26	ESPN
10/17/08	Hawaii	Н	W	27-7	ESPN	08/31/13	Washington	Α	L	6-38	FS1
10/24/08	San Jose State	Α	W	33-16	ESPN2	09/13/13	Air Force	Н	W	42-20	ESPN
11/21/08	Nevada	Α	W	41-34	ESPN2	09/20/13	Fresno State	Α	L	40-41	ESPN
11/28/08	Fresno State	H	W	61-10	ESPN2	09/28/13	Southern Miss	Н	W	60-7	ESPNU
12/23/08	TCU	Ν	L	16-17	<u>ESPN</u>	10/12/13	Utah State	Α	W	34-23	CBS SN
09/03/09	Oregon	Н	W	19-8	ESPN	10/19/13	Nevada	Н	W	34-17	CBS SN
09/9/09	Fresno State	A	W	51-34	ESPN	10/25/13	BYU	Α	L	20-37	ESPN
10/14/09	Tulsa	Α	W	28-21	ESPN	11/02/13	Colorado State	Α	W	42-30	CBS SN
11/06/09	Louisiana Tech	Α	W	45-35	ESPN2	11/16/13	Wyoming	Н	W	48-7	ESPN2
11/14/09	Idaho	Н	W	63-25	ESPNU	11/23/13	San Diego State	Α	L	31-34 (OT	CBS SN
11/20/09	Utah State	Α	W	52-21	ESPN2	11/30/13	New Mexico		W	45-17	ESPN2
11/27/09	Nevada	Α	W	44-33	ESPN2	12/24/13	Oregon State	N	L	23-38	<u>ESPN</u>
01/04/10	TCU	Ν	W	17-10	FOX						
						CONTINUE	D ON NEXT D	AGE			

CONTINUED ON NEXT PAGE

NATIONALLY TELEVISED GAMES (145-37)

DATE	OPPONENT	LOC	W/L	SCORE	TV	DATE	OPPONENT	LOC	W/L	SCORE	TV
08/28/14	Ole Miss	Ν	L	13-35	ESPN	09/01/18	Troy	Α	W	56-20	ESPNEWS
09/06/14	Colorado State	Н	W	37-24	ESPN2	09/08/18	Connecticut	Н	W	62-7	ESPNU
09/13/14	Connecticut	Α	W	38-21 A	BC/ESPN2	09/15/18	Oklahoma St	: A	L	21-44	ESPN
09/20/14	Louisiana	Н	W	34-9	CBS SN	09/29/18	Wyoming	Α	W	34-14	CBS SN
09/27/14	Air Force	Α	L	14-28	CBS SN	10/06/18	San Diego St	: H	L	13-19	ESPNU
10/04/14	Nevada	Α	W	51-46	CBS SN	10/13/18	Nevada	Α	W	31-27	CBS SN
10/17/14	Fresno State		W	37-27	ESPN	10/19/18	Colorado St	Н	W	56-28	ESPN2
10/24/14	BYU	Н	W	55-30	ESPN	10/27/18	Air Force	Α	W	48-38	CBS SN
11/08/14	New Mexico	Α	W	60-49	CBS SN	11/03/18	BYU	Н	W	21-16	ESPN2
11/15/14	San Diego State		W	38-29	ESPNU	11/09/18	Fresno St	Н	W	24-17	ESPN2
11/22/14	Wyoming	Α	W	63-14	ESPN2	11/16/18	New Mexico	Α	W	45-14	CBS SN
11/29/14	Utah State	Н	W	50-19	ESPN2	11/24/18	Utah State	Н	W	33-24	ESPN
12/06/14	Fresno State		W	28-14	CBS	12/01/18	Fresno State		L		T) ESPN
12/31/14	Arizona	N	W	38-30	ESPN	12/26/18	Boston Coll	N		CONTES	
09/04/15	Washington		W	16-13	ESPN	08/31/19	Florida St	A	W	36-31	ESPNEWS
09/12/15	BYU	A	L	24-35	ESPN2	09/06/19	Marshall	Н	W	14-7	ESPN2
9/18/15	Idaho State	H	W	52-0	CBS SN	09/14/19	Portland St	Н	W	45-10	ESPN2
9/25/15	Virginia	A	W	56-12	ESPN	09/20/19	Air Force	Н	W	30-19	ESPN2
10/03/15	Hawai'i	Н	W	55-0	ESPN2	10/05/19	UNLV	A	W	38-13	CBS SN
10/03/13		А	W	41-10	CBS SN	10/03/19	Hawai'i	Н	W	59-37	ESPN2
	Colorado State			26-52	CBS SN		BYU	А		25-28	ESPN2
10/16/15	Utah State	А	L \^/	34-14	ESPN2	10/19/19 11/02/19			L W	52-42	
10/24/15	Wyoming	H	W				San Jose St	А			CBS SN
10/31/15	UNLV	А	W	55-27	ESPNU	11/09/19	Wyoming	Н	W		OT) ESPN
11/14/15	New Mexico	Н	L	24-31	ESPNU	11/16/19	New Mexico	Н	W	42-9	ESPN2
11/20/15	Air Force	Н	L	30-37	ESPN2	11/23/19	Utah State	A	W	56-21	CBS SN
11/27/15	San Jose State	A	W	40-27	CBS SN	11/29/19	Colorado St	А	W	31-24	CBS SN
12/23/15	N. Illinois	<u>N</u>	W	55-7	ESPN	12/07/19	Hawai'i	Н	W	31-10	ESPN
09/03/16	Louisiana	А	W	45-10	ASN	12/21/19	Washington	<u>N</u>		7-38	ABC
09/10/16	Washington St.		W	31-28	ESPN2	10/24/20	Utah State	Н	W	42-13	FS1
09/24/16	Oregon State		W	38-24	FS1	10/31/20	Air Force	А	W	49-30	CBS SN
10/01/16	Utah State	Н	W	21-10	ESPN2	11/06/20	BYU	Н	L	17-51	FS1
10/07/16	New Mexico	А	W	49-21	CBS SN	11/12/20	Colorado St	Н	W	52-21	FS1
10/15/16	Colorado State	Н	W	28-23	ESPN2	11/21/20	Hawai'i	А	W	40-32	CBS SN
10/20/16	BYU	Н	W	28-27	ESPN	11/28/20	San Jose St	Н		CELLED	FOX
10/29/16	Wyoming	A	L	28-30	CBS SN	12/04/20	UNLV	A		CELLED	
11/04/16	San Jose State	Н	W	45-31	ESPN2	12/12/20	Wyoming	A	W	17-9	CBS SN
11/12/16	Hawaii	А	W	52-16	CBS SN	12/19/20	San Jose St	Α		71 70	FOX
11/18/16	UNLV	Н	W	42-25	ESPN2	09/02/21	UCF	A	L	31-36	ESPN
11/25/16	Air Force	A	L	20-27	CBS SN	09/10/21	UTEP	H	W	54-13	FS1
12/27/16	Baylor -	N		12-31	ESPN	09/18/21	Oklahoma St		L	20-21	FS1
09/02/17	Troy	Н	W	24-13	ESPNU	09/25/21	Utah State	Α	W	27-3	CBS
09/09/17	Washington St.		L		ESPN	10/02/21	Nevada	Н	L	31-41	FS1
09/14/17	New Mexico	Н	W	28-14	ESPN	10/09/21	BYU	А		FOV	ABC
09/22/17	Virginia	Н	L	23-42	ESPN2	10/16/21	Air Force	Н		FOX,	FS1/FS2
10/06/17	BYU	A	W	24-7	ESPN	10/30/21	Colorado St	A			CBS SN
10/14/17	San Diego State		W	31-14	CBS SN	11/06/21	Fresno St	A			CBS SN
10/21/17	Wyoming	H	W	24-14	ESPN2	11/12/21	Wyoming	Н		===	FS1
10/28/17	Utah State	A	W	41-14	CBS SN	11/20/21	New Mexico			FOX,	FS1/FS2
11/04/17	Nevada	Н	W	41-14	ESPNU	11/26/21	San Diego St	: A			CBS
11/11/17	Colorado St	A	W		CBS SN						
11/18/17	Air Force	Н	W	44-19	ESPN2						
11/25/17	Fresno St	A	L	17-28	CBS SN						
12/02/17	Fresno St	Н	W	17-14	ESPN						
12/16/17	Oregon	Ν	W	38-28	ABC						

BLOCKED KICKS

The following is a breakdown of blocked kicks since 1990:

SEASON	PAT	FG	PUNT	TOTAL
1990	2	5	5	12
1991	0	2	1	3
1992	0	0	2	2
1993	3	3	1	7
1994	2	2	0	4
1995	1	1	0	2
1996	0	1	1	2
1997	0	2	1	3
1998	0	0	0	0
1999	0	2	3	5
2000	0	0	3	3
2001	0	0	1	1
2002	0	1	4	5
2003	0	1	4	5
2004	1	1	2	4
2005	1	1	1	3
2006	0	2	0	2
2007	3	4	4	11
2008	0	2	2	4
2009	0	0	1	1
2010	0	2	2	4
2011	3	0	4	7
2012	0	1	0	1
2013	0	3	0	3
2014	0	2	1	3
2015	0	1	1	3 2
2016	0	2	1	3
2017	0	0	1	1
2018	0	1	1	2
2019	1	0	1	2
2020	1	1	3	5
2021	0	1	0	1

RANKED OPPONENTS

The following is a list of ranked opponents the Broncos have faced since joining the Football Bowl Subdivision in 1996:

SEASON	OPPONENT	BSU	LOC	W/L	. RES
1996	(5) Arizona State		Α	Ĺ	7-56
1997	(15) Washington State		Α	L	0-58
1999	(17) UCLA		Α	L	7-38
2001	(21) South Carolina		Α	L	13-32
2001	(8) Fresno State		Α	W	35-30
2003	(19) TCU	(18)	Α	W	34-31
2004	(8) Louisville		Ν	L	40-44
2005	(13) Georgia	(18)	Α	L	13-48
2005	(20) Fresno State		Α	L	7-27
2005	(19) Boston College		Н	L	21-27
2006 ('07)	(7) Oklahoma	(9)	Ν	W	43-42 (OT)
2007	(13) Hawaii	(17)	Α	L	29-39
2008	(12) Oregon		Α	W	37-32
2008	(11) TCU	(9)	Ν	L	16-17
2009	(16) Oregon	(14)	Н	W	19-8
2009 ('10)	(4) TCU	(6)	Ν	W	17-10
2010	(10) Virginia Tech	(3)	Ν	W	33-30
2010	(24) Oregon State	(3)	Н	W	37-24
2010	(19) Nevada	(4)	Α	L	31-34 (OT)
2010	(20) Utah	(10)	Ν	W	26-3
2011	(19) Georgia	(5)	Ν	W	35-21
2011	(24) TCU	(5)	Н	L	35-36
2012	(13) Michigan State	(24)	Α	L	13-17
2013	(25) Fresno State		Α	L	40-41
2014	(18) Ole Miss		Ν	L	13-35
2014	(10) Arizona	(20)	Ν	W	38-30
2017	(20) Washington State		Α	L	44-47 (3OT)
2017	(18) San Diego State		Α	W	31-14
2017	(25) Fresno State		Н	W	17-14
2018	(19) Oklahoma St	(17)	Α	L	21-44
2018	(16) Fresno State		Н	W	24-17
2018	(14) Utah State	(21)	Н	W	33-24
2018	(23) Fresno State	(19)	Н	L	16-19 (OT)
2020	(9) BYU	(21)	Н	L	17-51
2020	(25) San Jose State		Α	L	20-34
2021	(22) Oklahoma State		Н	L	20-21

ALL-TIME RECORD: 15-21

OVERTIME GAMES					
YEAR	OPPONENT	LOC	W/L	SCORE	# OT
1988	N. Arizona	Α	W	24-21	1
1990	Nevada	Α	L	52-59	3
1997	Idaho	Α	W	30-23	1
1998	Idaho	Н	L	35-36	1
2004	San Jose State	Α	W	56-49	2
2006	Oklahoma	Ν	W	43-42	1
2007	Nevada	Н	W	69-67	4
2010	Nevada	Α	L	31-34	1
2013	San Diego State	Α	L	31-34	1
2017	Washington State	Α	L	44-47	3
2017	Colorado State	Α	W	59-52	1
2018	Fresno State	Н	L	16-19	1
2019	Wyoming	Н	W	20-17	1

ALL-TIME RECORD: 7-6

THE LAST TIME (INDIVIDUAL)

TOTAL OFFENSE Yards 500+	Passes Had Intercepted 5+	Longest Run From Scrimmage 80+
	100 Yards by Halftime	
	Attempts 35+	Yards 250+Thomas Sperbeck (281)Nov. 14, 2015; New Mexico 200+Dec. 16, 2017; Oregon 150+Khalil Shakir (166)Sept. 10, 2021; UTEP 100+Stefan Cobbs (132)Oct. 2, 2021; Nevada
Pass Percentage (Min. 15 Attempts) .800+		Khalil Shakir (6 rec. 161 yds.)Sept. 10, 2021; UTEP Multiple Receivers w/ 10-plus RecShane Williams-Rhodes (14)/Jay Ajayi (12)Aug. 28, 2014; Ole Miss Multiple 100-yard ReceiversKhalil Shakir (7-111)/John Hightower (4-105)John Hightower (4-105)Oct. 5, 2019; UNLV Yards Per Catch (Min. Five Rec.) 40.0+Al Marshall (40.8/5-204)Nov. 4, 1972; Portland State 30.0+. Thomas Sperbeck (35.6/5-178)Oct. 10, 2015; Colorado State 20.0+Khalil Shakir (27.7/7-166 yds.)Sept. 10, 2021; UTEP

THE LAST TIME (INDIVIDUAL)

Touchdowns	Interception Return for a TD	Dunt Daturn Vardage
Touchdowns Austin Pottis (4)		Punt Return Yardage 150+ Quinton Jones (151)
4+ Austin Pettis (4)	Tyric LeBeauf (100 yards)	
Nov. 14, 2009; Idaho	Sept. 2, 2021; UCF	Dec. 28, 2005; Boston College
3+ Sean Modster (3)		100+ Avery Williams (124)
Nov. 16, 2018; New Mexico	Total Tackles	Sept. 2, 2017; Troy
2+	25+ Scott Russell (28)	1
Oct. 2, 2021; Nevada	Sept. 17, 1988; Northern Arizona	Longest Punt Return
	20+ Scott Russell (28)	90+Kyle Wilson (90)
Longest Reception	Sept. 17, 1988; Northern Arizona	Nov. 28, 2008; Fresno State
90+Lawrence Bady (98)	15+ Sonatane Lui (16)	80+ Stefan Cobbs (81)
Oct. 18, 2003; SMU	Sept. 20, 2019; Air Force	Sept. 10, 2021; UTEP
80+A.J. Richardson (87)	12+JL Skinner (13)	70+ Stefan Cobbs (81)
Nov. 18, 2017; Air Force	Sept. 25, 2021; Utah State	Sept. 10, 2021; UTEP
70+CT Thomas (75)	6.1. = .11.	60+ Stefan Cobbs (81)
Oct. 31, 2020; Air Force	Solo Tackles	Sept. 10, 2021; UTEP
60+ Khalil Shakir (69)	10+	50+ Stefan Cobbs (81)
Sept. 25, 2021; Utah State	Sept. 25, 2021; Utah State	Sept. 10, 2021; UTEP
50+ Khalil Shakir (69)		D 4 D 4 4 6 4 7D
Sept. 25, 2021; Utah State	Sacks	Punt Return for a TD
	4+ Curtis Weaver (4.0)	Stefan Cobbs (81)
MISC.	Sept. 14, 2019; Portland State	Sept. 10, 2021; UTEP
100+ Yard Rush/Receiving	3+ Isaiah Bagnah (3.0)	
Jeremy McNichols	Oct. 2, 2021; Nevada	Punts
140 rushing/109 receiving	2+ Isaiah Bagnah (3.0)	10+ Danny Weeks (11)
Oct. 20, 2016; BYU	Oct. 2, 2021; Nevada	Oct. 26, 1991; Nevada
		8+ Joel Velazquez (8)
Threw and Caught a TD Pass	Tackles For Loss	Oct. 5, 2019; UNLV
Khalil Shakir	4+	6+ Joel Velazquez (6)
(2-yd pass/18-yd catch)	Dec. 21, 2019; Washington	Sept. 2, 2021; UCF
Nov. 16, 2019; New Mexico	3+ Isaiah Bagnah (3.0)	Don't Assess of (Miss Elect Don'ts)
Frenchis December 150 - TD	Oct. 2, 2021; Nevada	Punt Average (Min. Five Punts)
Fumble Recovered for a TD	CDECIAL TEAMS	50.0+ Joel Velazquez (50.7/6-304)
Sonatane Lui (24 yards)	SPECIAL TEAMS	Sept. 2, 2021; UCF
Nov. 16, 2019; New Mexico	Kickoff Returns	48.0+ Joel Velazquez (50.7/6-304)
Multiple Players Threw for TDs	7+ Jeremy McNichols (7) Nov. 15, 2014; San Diego State	Sept. 2, 2021; UCF 45.0+ Joel Velazquez (50.7/6-304)
4+ Kellen Moore (2) /	6+	Sept. 2, 2021; UCF
	Oct. 2, 2021; Nevada	
. Mike Coughlin (1) / Vinny Perretta (1)	5+	Field Goals
	Oct. 2, 2021; Nevada	5+ Eric Sachse (5)
3+		Aug. 31, 2019; Florida State
Hank Bachmeier (1) /	Longest Kickoff Return	4+ Jonah Dalmas (4)
Jaylon Henderson (1)	90+ Avery Williams (99)	Sept. 10, 2021; UTEP
Oct. 12, 2019; Hawai'i		3+ Jonah Dalmas (4)
2+	80+	
CT Thomas (1)		, 2021, 01L1
Nov. 21, 2020; Hawai'i	70+ Avery Williams (99)	Long Field Goals
		55+ Roberto Moran (56)
2-Point Conversion	60+	Sept. 14, 1985; UC Davis
Chase Cord Pass	Nov. 21, 2020; Hawai'i	50+ Jonah Dalmas (51/50)
to Garrett Collingham	50+ Avery Williams (99)	Dec. 19, 2020; San Jose State
Oct. 19, 2019; BYU		45+ Jonah Dalmas (51/50)
		Dec. 19, 2020; San Jose State
DEFENSE	Kickoff Return for a TD	
Interceptions	Avery Williams (99)	Points After Touchdown
4+ Steve Forrey (4)		10+ Anthony Montgomery (10)
1968; Idaho State	, , , , , , , , , , , , , , , , , , , ,	Nov. 19, 2005; Idaho
3+ Brandyn Thompson (3)	Punt Returns	9+ Dan Goodale (9)
Oct. 17, 2008; Hawai'i	9+ Rick Woods (9)	Sept. 7, 2013; UT Martin
2+ Seyi Oladipo (2)	Oct. 20, 1979; Idaho State	8+ Eric Sachse (8)
Sept. 10, 2021; UTEP	7+ Avery Williams (7)	Nov. 23, 2019; Utah State
. , ,	Nov. 12, 2020; Colorado State	7+ Jonah Dalmas (7)
	6+ Avery Williams (7)	Nov. 12, 2020; Colorado State
	Nov. 12, 2020; Colorado State	35

THE LAST TIME (TEAM)

OFFENSE - TEAM	Rushing Touchdowns	Most Total Yards Allowed
Yards of Total Offense	8+ San Jose State (8)	600+ Air Force (607)
700+		Nov. 20, 2015 500+
600+ Florida State (621)	Aug. 30, 2007	Sept. 2, 2021
Aug. 31, 2019	6+ San Jose State (6)	400+
500+ New Mexico (509)	Nov. 2, 2019	Sept. 25, 2021
Nov. 16, 2019	5+ San Jose State (6)	
Fewest Yards of Total Offense	Nov. 2, 2019	Fewest Passing Yards Allowed
100 Fresno State (69)	Points Scored	0
Sept. 17, 1977	70+ Idaho (70)	50 Air Force (45)
200	Nov. 19, 2005	Nov. 25, 2016
Oct. 12, 1991	60+Connecticut (62)	100 Oklahoma State (82)
300 San Jose State State (233) Dec. 19, 2020	Sept. 8, 2018 50+UTEP (54)	Sept. 18, 2021
	Sept. 10, 2021	Most Passing Yards Allowed
Passing Yards	40+UTEP (54)	600+ Louisiana Tech (602)
500+ New Mexico (503)	Sept. 10, 2021	Oct. 3, 1998
	Farmert Ballinta Carried	500+ New Mexico State (526)
Aug. 31, 2019	Fewest Points Scored O	Oct. 15, 2006 400+ San Jose State (453)
300+Nevada (388)		Dec. 19, 2020
Oct. 2, 2021	7 Washington (7)	, 2020
Fourset Bossins Vouds	Dec. 21, 2019	Fewest Rushing Yards Allowed
Fewest Passing Yards 50Northern Arizona (49)	14	0Northern Illinois (-5)
	Dec. 21, 2019	Dec. 23, 2015 50 San Jose State (45)
100 North Texas (78)	Scoring Differential (+)	Dec. 19, 2020
Oct. 18, 1997	50+ Connecticut (62-7; +55)	100 San Jose State (45)
150Fresno State (125) Dec. 1, 2018	Sept. 8, 2018	Dec. 19, 2020
	40+UTEP (54-13; +41) Sept. 10, 2021	Most Dushing Vards Allowed
Passing Touchdowns	30+UTEP (54-13; +41)	Most Rushing Yards Allowed 400+Air Force (415)
6+	Sept. 10, 2021	Oct. 31, 2020
	20+ Utah State (27-3; +24)	300+Air Force (415)
Oct. 12, 2019	Sept. 25, 2021	Oct. 31, 2020
4+ Nevada (4)	DEFENSE - TEAM	200+
Oct. 2, 2021	Fumbles Recovered	sept. 25, 2021
B. H. W. H	6+ Northeastern Louisiana (6)	Fewest Points Allowed
Rushing Yards 500+	Nov. 15, 1986	0 Hawai'i (0)
Oct. 27, 1973	5+	Oct. 3, 2015
400+ Connecticut (400)		3
Sept. 8, 2018	Interceptions	7 Marshall (7)
300+ Connecticut (400)	7+ Cal Poly (7)	Sept. 6, 2019
Sept. 8, 2018		Most Points Allowed
Fewest Rushing Yards		60+Nevada (67)
0 Northern Arizona (-11)	5+	Oct. 14, 2007
Oct. 9, 1993 50 Nevada (22)		50+ BYU (51)
Oct. 2, 2021	4+	Nov. 6, 2020
100 Nevada (22)	3+	40+
Oct. 2, 2021		Oct. 2, 2021
	Fewest Yards Allowed	
	50 Northern Illinois (33) Dec. 23, 2015	
	100 Northern Illinois (33)	
	Dec. 23, 2015	
	150 Wyoming (146)	
	Dec. 12, 2020	

GAME-BY-GAME SUMMARIES

GAME ONE Boise State @ **UCF**

Sept. 2, 2021

Bounce House • Orlando, Fla. Att.: 43,928 • TV: ESPN

ORLANDO, Fla. -- UCF rallied from a 21-0 deficit to beat visting Boise State 36-31. Hank Bachmeier threw for 263 yards and a pair of scores. Both touchdown tosses went to Khalil Shakir, who finished with a team-high 91 yards receiving on five catches.

Tyric LeBeauf returned an interception 100 yards for a touchdown in the first quarter to tie a school record. He added a 27-yard interception return to set up a go-ahead touchdown in the fourth quarter.



SCORE BY QUART	ER 1	2	3	4	F
Boise State	14	10	0	7	31
UCF	0	14	14	8	36

SCORING SUMMARY

FIRST	Quar	TFR	
9:58	BSU	LeBeauf 100-yd interception return (Dalmas kick)	-
4:00	BSU	Van Buren 3-yd run (Dalmas kick)	10-78-3:46
Seco	ND QU	ARTER	
12:50	BSU	Shakir 19-yd pass from Bachmeier (Dalmas kick)	12-73-4:17
11:23	UCF	Holler 23-yd pass from Gabriel (Obarski kick)	4-75-1:27
5:06	BSU	Dalmas 31-yd field goal	9-32-3:35
0:06	UCF	Mokiao-Atimalala 8-yd pass from Gabriel (Obarski kick)	7-74-1:21
THIRD	QUAR	TER	
11:37	UCF	B. Johnson 11-yd pass from Gabriel (Obarski kick)	8-84-3:17
0:56	UCF	Robinson 21-yd pass from Gabriel (Obarski kick)	10-78-4:24
Four	TH QU	ARTER	
14:55	UCF	Safety	-
8:02	BSU	Shakir 7-yd pass from Bachmeier (Dalmas kick)	2-31-0:38
4:16	UCF	Bowswer 8-yd run (run failed)	10-75-3:46

TEAM STATISTICS

	BOISE STATE	UCF
First Downs	17	29
Net Yards Rushing	20	255
Net Yards Passing	263	318
Completions-Attempts-Int.	25-39-1	25-37-2
Total Offense (plays-yards)	65-283 (4.4)	85-573 (6.7)
Fumbles: Number-Lost	3-0	2-0
Penalties: Number-Yards	6-49	7-50
Punts-Yards	6-304 (50.7)	6-255 (31.2)
Kickoff returns-Yds-TD	2-34-0 (17.0)	3-69-0 (23.0)
Punt returns-Yards-TD	0-0-0 (0.0)	3-9-0 (3.0)
Interceptions-Yds-TD	2-127-1	1-0-0
Time of Possession	25:14	34:46
Third-Down Conversions	4-of-14	10-of-17
Fourth-Down Conversions	1-of-2	0-of-1
Red-Zone Scores-Chances	4-for-4	3-for-4
Sacks By: Number-Yards	3-16	0-0

INDIVIDUAL STATISTICS

Boise State

Rushing (Rushes-Yards-TDs): Van Buren (10-26-1), Habibi-Likio (12-23-0), Shakir (1-7-0), Bachmier (1-{-7}-0), Team (2-{-29}-0)

Passing (Comp.-Att.-TD-Int.-Yards): Bachmier (25-39-2-1-263)

Receiving (Receptions-Yards-TDs): Shakir (5-91-2), Cobbs (4-63-0), Evans (4-32-0), Bowens (3-31-0), Habibi-Likio (3-3-0), Rafdal (2-13-0), Thomas (1-12-0), R. Smith (1-11-0), Hopper (1-6-0), Van Buren (1-0-0)

Interceptions: LeBeauf (2-127-1)

Sacks: Baghnah (2-12), Matlock (1-4)

UCF

Rushing (Rushes-Yards-TDs): Bowser (33-172-1), Gabriel (12-64-0), Richardson

Passing (Comp.-Att.-TD-Int.-Yards): Gabriel (25-37-318-4-2)

Receiving (Receptions-Yards-TDs): Robinson (6-140-1), B. Johnson (5-47-1), Bowser (4-29-0), O'Keefe (3-45-0), Mokiao-Atimalala (3-19-1), Holler 2-29-1), A. Johnson (2-9)

Interceptions: Lester (1-0)

Sacks: None

GAME TWO UTEP@

Boise State

Sept. 10, 2021

Albertsons Stadium • Boise, Idaho

Att.: 35,518 • TV: FS1

BOISE, Idaho -- Hank Bachmeier threw for 340 yards and Boise State forced six turnover in a 54-13 rout of UTEP.

The attendance of 35,518 was the thirdlargest crowd for a Bronco home opener. Khalil Shakir caught seven passes for 166 yards and Stefan Cobbs scored on a 81yard punt return and 61-yard pass play.



SCORE BY QUARTER	1	2	3	4	F	
UTEP	3	10	0	0	13	
Boise State	10	31	10	3	54	

SCORING SUMMARY

FIRST	QUART	FER .	
10:36	UTEP	Baechle 33-yd field goal	9-59-4:24
9:08	BSU	Dalmas 39-yd field goal	6-58-1:21
6:42	BSU	Cobbs 81-yd punt return (Dalmas kick)	-
SECO	ND QUA	ARTER	
13:26	UTEP	Baechle 21-yd field goal	15-72-8:16
11:33	BSU	Holani 10-yd run (Dalmas kick)	6-75-1:53
11:15	BSU	Van Buren 3-yd run (Dalmas kick)	1-3-0:04
8:43	BSU	Cobbs 61-yd pass from Bachmeier (Dalmas kick)	1-61-0:10
6:21	UTEP	Cowing 48-yd pass from Hardison (Baechle kick)	5-75-2:22
3:00	BSU	Dalmas 27-yd field goal	9-69-3:15
0:14	BSU	Van Buren 1-yd run (Dalmas kick)	5-48-0:33
THIRD	QUAR	TER	
13:50	BSU	Hopper 23-yd pass from Bachmeier (Dalmas kick)	3-38-1:02
4:19	BSU	Dalmas 29-yd field goal	4-7-1:52
Four	TH QUA	ARTER	
4:20	BSU	Dalmas 34-yd field goal	8-33-3:23

LITED

DOICE CTATE

TEAM STATISTICS

	UTEP	BOISE STATE
First Downs	20	21
Net Yards Rushing	104	121
Net Yards Passing	232	340
Completions-Attempts-Int.	16-26-3	17-25-0
Total Offense (plays-yards)	66-336 (5.1)	62-461 (7.4)
Fumbles: Number-Lost	3-3	2-1
Penalties: Number-Yards	8-80	7-103
Punts-Yards	5-212 (42.4)	2-74 (37.0)
Kickoff returns-Yds-TD	4-73-0 (18.2)	3-85-0 (28.3)
Punt returns-Yards-TD	0-0-0 (0.0)	2-81-1 (40.5)
Interceptions-Yds-TD	0-0-0	3-89-0
Time of Possession	34:36	25:24
Third-Down Conversions	5-of-13	5-of-12
Fourth-Down Conversions	0-of-0	0-of-1
Red-Zone Scores-Chances	2-for-3	6-for-7
Sacks By: Number-Yards	1-6	1-9

INDIVIDUAL STATISTICS

UTEP

Rushing (Rushes-Yards-TD): Awatt (15-44-0), Flores (5-38-0), Joseph (3-11-0), Bronwholz (5-0-0), Tupou (3-7-0), Eldridge (5-1-0), Team 1-{-1}-0, Hardison (3-{-6}-0)

Passing (Comp.-Att.-TD-Int.-Yards): Hardison (15-24-1-3-223), Brownholz (1-2-0-0-9)

Receiving (Receptions-Yards-TDs): Cowing (6-112-1), Cowing (2-35-0), Dawn, Jr. (2-21-0), Smith (2-17-0), McKee (1-18-0), Thompson (1-11-0), Ast (1-9-0), Flores (1-9-0)

Interceptions: None Sacks: Stewart (1-6)

Boise State

Rushing (Rushes-Yards-TD): Crowe (7-45-0), Tyler (3-28-0), Holani (5-22-1), Habibi-Likio (3-11-0), Sears (2-10-0), D. Smith (3-7-0), Van Buren (5-3-2), Cobbs (1-{-1}-0), Bachmier (3-{-1}-0), Team (3-{-3}-0)

Passing (Comp.-Att.-TD-Int.-Yards): Bachmier (17-24-2-0-340), Sears (0-1-0-0-0) Receiving (Receptions-Yards-TDs): Shakir (7-166-0), Evans (3-51-0), Habibi-Likio (3-28-0), Cobbs (1-61-1), Hopper (1-23-1), R. Smith (1-7-0), Thomas (1-4-0 Interceptions: Oladipo (2-83), Jones (1-6)

Sacks: Irwin (1-9)

GAME-BY-GAME SUMMARIES

GAME THREE Oklahoma State @

Boise State

Sept. 18, 2021

Albertsons Stadium • Boise, Idaho

Att.: 36,702 • TV: FS1

BOISE, Idaho -- Jaylen Warren gained 218 yards on the ground and scored a pair of touchdowns and Oklahoma State, ranked 22nd in the coaches poll, edges Boise

The Cowboys erased a 20-7 deficit with a pair of touchdowns in a span of 2:04 late in the first half.

Neither team scored in the second half and Jason Taylor II blocked a fourth quarter field goal attempt to preserve the win.



SCORE BY QUARTE	R 1	2	3	4	F
Oklahoma State	7	14	0	0	21
Boise State	10	10	0	0	20

SCORING SUMMARY

EIRST	Quar	TER	
10:41	BSU	Dalmas 40-yd field goal	12-52-4:19
5:10	BSU	Koetter 28-yd pass from Bachmeier (Dalmas kick)	10-70-3:33
4:59	OSU	Warren 75-yd run (Hale kick)	1-75-0:11
SECON	ND QU	ARTER	
10:07	BSU	Habibi-Likio 5-yd run (Dalmas kick)	9-43-3:22
6:26	BSU	Dalmas 36-yd field goal (Dalmas kick)	8-35-2:32
2:10	OSU	Warren 6-yd run (Hale kick)	10-75-4:16
0:06	OSU	Sanders 1-yd run (Hale kick)	5-21-1:52
THIRD	QUAR	TER	
NONE			
FOURT	тн Ош	ARTER	

TEAM STATISTICS

NONE

	OSU	BOISE STATE
First Downs	15	19
Net Yards Rushing	246	61
Net Yards Passing	82	242
Completions-Attempts-Int.	6-13-0	22-35-1
Total Offense (plays-yards)	70-328 (4.7)	70-303 (4.3)
Fumbles: Number-Lost	1-1	2-1
Penalties: Number-Yards	5-40	2-20
Punts-Yards	7-268 (38.3)	5-210 (42.0)
Kickoff returns-Yds-TD	1-16-0 (16.0)	1-13-0 (13.0)
Punt returns-Yards-TD	0-0-0 (0.0)	0-0-0 (0.0)
Interceptions-Yds-TD	1-0-0	0-0-0
Time of Possession	33:18	26:42
Third-Down Conversions	9-of-19	7-of-16
Fourth-Down Conversions	0-of-0	1-of-1
Red-Zone Scores-Chances	2-for-3	2-for-3
Sacks By: Number-Yards	4-27	2-10

INDIVIDUAL STATISTICS

Oklahoma State

Rushing (Rushes-Yards-TD): Warren (32-218-2), Sanders (15-40-1), Richardson (2-4-0), Brown 4-11-0), Presley (1-{-4}-0), Team (3-{-14}-0) Passing (Comp.-Att.-TD-Int.-Yards): Sanders (6-13-0-0-82)

Receiving (Receptions-Yards-TDs): Owens (2-34-0), Cabbiness (1-24-0), Presley (1-22-0), Brown (1-7-0), Richardson (1-{-5}-0)

Interceptions: Harvell-Peel (1-0)

Sacks: Martin (2-14), Bishop (1-7), Jernigan (1-6)

Boise State

Rushing (Rushes-Yards-TD): Holani (12-28-0), Habibi-Likio (8-27-1), Van Buren (3-8-0), Team (1-{-1}-0), Bachmier (10-{-2}-0)

Passing (Comp.-Att.-TD-Int.-Yards): Bachmier (22-34-1-1-242), Koetter (0-1-0-0-0) Receiving (Receptions-Yards-TDs): Shakir (8-78-0), Koetter (4-56-1), Evans (3-33-0), Holani (2-26-0), Bowens (2-11-0), Habibi-Likio (1-20-0), Capless (1-11-0), R. Smith (1-7-0)

Interceptions: None

Sacks: Matlock (1-8), Irwin (1-2)

GAME FOUR

Boise State @

Utah State

Sept. 25, 2021

Maverik Stadium • Logan, Utah

Att.: 23,715 • TV: CBS

LOGAN, Utah -- Hank Bachmeier threw for 287 yards and a pair of touchdowns as Boise State romped past Utah State in its Mountain West opener.

The Broncos' defense yieled three points, its fewest against a divisional opponent since the conference starting using the format in 2013.

Khalil Shakir caught seven passes for 113 yards and one score.

Boise State rushed for 148 yards.



SCORE BY QUAR	TER 1	2	3	4	F	
Boise State	10	0	7	10	27	
Utah State	0	Ο	Ο	3	3	

Boise State	10	0	7	10	27	
Utah State	0	0	0	3	3	

SCORING	SUMMARY	
FIRST QUAR	TER .	
10:17 BSU	Dalmas 28-yd field goal	9-47-3:48
0:56 BSU	Van Buren 2-yd run (Dalmas kick)	3-76-0:56
SECOND QUA	ARTER	
NONE		
Third Quar	TER	
9:32 BSU	Shakir 3-yd pass from Bachmeier (Dalmas kick)	3-18-1:21
FOURTH QUA	ARTER	
14:03 USU	Coles 20-yd field goal	8-85-2:54
10:29 BSU	Dalmas 32-yd field goal	8-60-3:34
5:09 BSU	Matlock 3-yd pass from Bachmeier (Dalmas kick)	9-15-4:23

TEAM STATISTICS

	BOISE STATE	UTAH STATE
First Downs	25	18
Net Yards Rushing	148	235
Net Yards Passing	287	208
Completions-Attempts-Int.	22-39-1	13-31-2
Total Offense (plays-yards)	81-435 (5.4)	73-343 (6.1)
Fumbles: Number-Lost	0-0	1-1
Penalties: Number-Yards	5-40	13-86
Punts-Yards	5-167 (33.4)	5-238 (47.6)
Kickoff returns-Yds-TD	0-0-0 (0.0)	3-44-0 (14.7)
Punt returns-Yards-TD	1-{-4}-0 (-4.0)	1-28-0 (28.0)
Interceptions-Yds-TD	2-16-0	1-0-0
Time of Possession	35:00	25:00
Third-Down Conversions	6-of-15	6-of-17
Fourth-Down Conversions	0-of-0	0-of-2
Red-Zone Scores-Chances	5-for-5	1-for-4
Sacks By: Number-Yards	3-28	2-10

INDIVIDUAL STATISTICS

Boise State

Rushing (Rushes-Yards-TD): Holani (13-46-0), Bachmeier (7-44-0), Thomas (3-25-0), Crowe (3-20-0), Shakir (6-16-0), Evans (1-1-0), Green (1-1-0), Van Buren (2-0-1), Habibi-Likio (3-{-1}-0), Team (3-{-4}-0)

Passing (Comp.-Att.-TD-Int.-Yards): Bachmier (22-39-2-1-287) Receiving (Receptions-Yards-TDs): Shakir (7-113-1), Thomas (3-35-0), Koetter

(3-12-0), R. Smith (2-26-0), Evans (2-21-0), Holani (2-11-0), Habibi-Likio (1-55-0), Bowens (1-11-0), Matlock (1-3-1)

Interceptions: Jones (1-15), LeBeauf (1-1)

Sacks: Matlock (1-14), Cravens (1-9), Noa (1-5)

Utah State

Rushing (Rushes-Yards-TD): Tyler, Jr. (20-126-0), Gentry (7-57-0), Noa (4-48-0), Peasley (6-9-0), Makakona (1-4-0), Bonner (3-{-1}-0), Kotsanlee $(1-\{-8\}-0)$

Passing (Comp.-Att.-TD-Int.-Yards): Bonner (11-25-0-2-173), Peasley (2-6-0-0-35)

Receiving (Receptions-Yards-TDs): Bowling (4-62-0), Thompkins (4-60-0), McGriff (2-29-0), Wright (1-44-0), Gentry (1-12-0), Terrell (1-1-0) Interceptions: Carter (1-0)

Sacks: Heninger (1-9), Gilliams (1-1)

GAME-BY-GAME SUMMARIES

GAME FIVE

Nevada @

Boise State

Oct. 2, 2021

Albertsons Stadium • Boise, Idaho

Att.: 37,426 • TV: FS1

BOISE, Idaho -- Hank Bachmeier threw for 388 yards and a career-best four scores in a loss to Nevada.

The Wolf Pack sacked Bachmeier six times and forced three turnovers.

Stefan Cobbs posted career highs in receptions (10) and yards receiving (132) to go along with a pair of touchdown catches.



SCORE BY QUARTER	1	2	3	4	F	
Nevada	10	10	18	3	41	
Boise State	14	7	3	7	31	

SCORING SUMMARY

EIRST	QUART	TER	
10:36	NEV	Turner 7-yd pass from Strong (Talton kick)	12-67-4:17
7:47	BSU	Cobbs 25-pass from Bachmeier (Dalmas kick)	9-81-2:43
4:54	NEV	Talton 38-yd field goal	9-54-2:53
0:53	BSU	Shakir 23-yd pass from Bachmeier (Dalmas kick)	8-73-3:55
SECO	ND QUA	ARTER	
12:26	NEV	Lee 2-yd run (Talton kick)	10-57-3:21
2:28	BSU	Cobbs 5-yd pass from Bachmeier (Dalmas kick)	3-40-1:19
0:00	NEV	Talton 37-yd field goal	11-56-2:22
THIRD	QUAR	TER	
12:55	NEV	Taua 12-yd run (Doubs pass from Strong)	3-18-1:55
8:59	BSU	Dalmas 31-yd field goal	9-61-3:56
6:01	NEV	Talton 33-yd field goal	6-59-2:08
2:40	NEV	Taua 22-yd run (Talton kick)	3-60-0:48
Four	TH QUA	ARTER	
10:42	NEV	Talton 38-yd field goal	4-8-1:55
3:15	BSU	Evans 4-yd pass from Bachmeier (Dalmas kick)	15-80-4:54

TEAM STATISTICS

TEAM STATISTICS		
	NEVADA	BOISE STATE
First Downs	18	24
Net Yards Rushing	130	22
Net Yards Passing	263	388
Completions-Attempts-Int.	25-38-0	34-47-1
Total Offense (plays-yards)	68-393 (5.8)	81-410 (5.1)
Fumbles: Number-Lost	0-0	4-2
Penalties: Number-Yards	11-75	4-21
Punts-Yards	3-154 (51.3)	2-84 (42.0)
Kickoff returns-Yds-TD	3-93-0 (31.0)	6-119-0 (19.8)
Punt returns-Yards-TD	0-0-0 (0.0)	1-40-0 (40.0)
Interceptions-Yds-TD	1-9-0	0-0-0
Time of Possession	28:01	31:59
Third-Down Conversions	6-of-14	12-of-19
Fourth-Down Conversions	1-of-2	1-of-3
Red-Zone Scores-Chances	5-for-5	4-for-4
Sacks By: Number-Yards	6-57	4-18

INDIVIDUAL STATISTICS

Nevada

Rushing (Rushes-Yards-TD): Taua (12-124-2), Lee (10-24-1), Doubs (1-4-0), Morrow (1-0-0), Team (1-{-2}-0), Strong (5-{-20}-0)
Passing (Comp.-Att.-TD-Int.-Yards): Strong (25-38-1-0-263)

Receiving (Receptions-Yards-TD): Taua (7-44-0), Turner (6-67-1), Lockhart (5-94-0), Doubs (5-45-0), Stovall (2-13-0)

Interceptions: Henley (1-9)
Sacks: Peterson (2-14), Nichols (2-12), Hammond (1-21), King (1-10)

Rushing (Rushes-Yards-TD): Habibi-Likio (10-46-0), Van Buren (8-34-0), Holani (4-27-0), Thomas (1-4-0), Team (2-{-40}-0), Bachmeier (8-{-49}-0) Passing (Comp.-Att.-TD-Int.-Yards): Bachmier (34-47-4-1-388)

Receiving (Receptions-Yards-TD): Cobbs (10-132-2), Evans (6-85-1), Habibi-Likio (5-22-0), Shakir (4-70-1), Rafdal (4-43-0), Thomas (3-19-0), Hopper (1-11-0), Van Buren (1-6-0)

Interceptions: None

Sacks: Bagnah (3-15), Herberg (1-3)

NUMERICAL

ALPHABETICAL

NO.	NAME	DOS.		NAME	DOS	UT	\A/T	CI	FV	HOMETOWN (US/IC)
NO	NAME JL Skinner	POS S	73	NAME Joseph Amos	POS OL	HT 6-6	WT 335	CL FR	EX HS	HOMETOWN (HS/JC) Lancaster, Texas (Lancaster HS)
1	Octavius Evans	WR	19	Hank Bachmeier	QB	6-1	210	JR	2L	Murrieta, Calif. (Murrieta Valley HS)
2	Khalil Shakir	WR	30	Isaiah Bagnah	EDGE		225	RS-SO		ethbridge, Alberta, Canada (Lethbridge Collegiate Institute)
3	Brandon Hawkins	WLB	26	Caleb Biggers	СВ	5-11	196	SR	TR	Baltimore, Md. (Calvert Hall College HS / Bowling Green)
3	Riley Smith	TE	81	Austin Bolt	TE	6-3	215	RS-FR	RS	Boise, Idaho (Borah HS)
4	Cyrus Habibi-Likio	RB	18	Billy Bowens	WR	6-1	202	RS-JR	1L	Redlands, Calif. (Redlands East Valley HS)
4	Rodney Robinson	S	25	Isaiah Bradford	CB	6-0	165	FR	HS	Redlands, Calif. (Redlands East Valley HS)
5	Stefan Cobbs	WR	92	Michael Callahan	DT	6-3	280	RS-SO	1L	Yorba Linda, Calif. (Yorba Linda HS)
6	CT Thomas	WR	42	Daniel Cantrell	LS	6-0	241	RS-SR	3L	Boise, Idaho (Bishop Kelly HS)
7	Latrell Caples	WR	7	Latrell Caples	WR	6-1	190	RS-FR	RS	Lancaster, Texas (Lancaster HS)
7	Ezekiel Noa	MLB	57	Nathan Cardona	OL	6-3	272	RS-FR RS-FR	RS	Yorba Linda, Calif. (Yorba Linda HS)
8 8	Markel Reed Colt Fulton	CB QB	41 5	Jaylen Clark Stefan Cobbs	S WR	6-2 6-0	198 185	RS-FR RS-JR	RS 2L	Tacoma, Wash. (Lincoln HS) Fort Worth, Texas (Fossil Ridge HS)
9	Colton FitzGerald	QB	24	Damon Cole	CB	6-0	185	RS-SR	1L	Richmond, Calif. (El Cerrito HS)
10	Taylen Green	QB	40	Russell Corrigan	TE	6-3	245	RS-FR	RS	Hutchinson, Minn. (Hutchinson HS)
10	Andrew Simpson	WLB	94	Jackson Cravens	DT	6-2	305	RS-JR	1L	Provo, Utah (Timpview HS/Utah)
13	Jalen Richmond	WR	33	Tyler Crowe	RB	5-11	220	RS-SO	1L	Nampa, Idaho (Skyview HS)
14	Kaonohi Kaniho	СВ	69	Garrett Curran	OL	6-5	305	RS-JR	2L	El Cajon, Calif. (Granite Hills HS)
14	Andy Peters	QB	35	Jonah Dalmas	K/P	5-8	161	SO	1L	Meridian, Idaho (Rocky Mountain HS)
15	Maclaine Griffin	WR	66	Ben Dooley	OL	6-5	305	RS-SO	SQ	Fallon, Nev. (Churchill County HS)
16	Jared Reed	СВ	82	Kaden Dudley	WR	5-11	197	FR	HS	Monument, Colo. (Palmer Ridge HS)
16	Jack Sears	QB	86	Tyler Eiguren	TE	6-3	245	RS-SO	1L	Fruitland, Idaho (Fruitland HS)
17	Davis Koetter	WR	48	Jordan Erickson	S	5-11	201	FR	HS	Meridian, Idaho (Rocky Mountain HS)
18	Billy Bowens	WR	1	Octavius Evans	WR	6-1	210	RS-SR	3L	Center, Texas (Center HS)
19 19	Hank Bachmeier Aisa Kelemete	QB DE	75 45	Will Farrar Will Ferrin	OL K/P	6-5	322 172	RS-SR FR	TR HS	Richmond, Texas (Travis HS / Texas Tech)
20	Roman Kafentzis	N	9	Colton FitzGerald	QB	6-3 6-1	194	FR	нS	Kaysville, Utah (Davis HS) Santa Clarita, Calif. (Saugus HS)
21	Tyreque Jones	S	29	Ben Ford	WR	5-11	190	FR	HS	Eagle, Idaho (Eagle HS)
21	Andrew Van Buren	RB	97	Keeghan Freeborn		6-1	320	RS-JR	1L	Meridian, Idaho (Rocky Mountain HS)
22	Tyric LeBeauf	СВ	8	Colt Fulton	QB	6-4	180	FR		Rancho Santa Margarita, Calif. (Santa Margarita HS)
23	Seyi Oladipo	S	74	Jacob Golden	OL	6-5	300	RS-SO	SQ	Peoria, Ariz. (Peoria HS)
24	Damon Cole	СВ	10	Taylen Green	QB	6-6	215	FR	HS	Lewisville, Texas (Lewisville HS)
24	George Holani	RB	84	Matt Greenwald	WR	6-0	196	RS-FR	RS	Boulder, Colo. (Fairview HS)
25	Isaiah Bradford	СВ	15	Maclaine Griffin	WR	6-2	200	RS-JR	2L	Westlake Village, Calif. (Chaminade Prep)
25	Taequan Tyler	RB	98	Herbert Gums	NT	6-1	303	RS-FR	RS	Diboll, Texas (Diboll HS)
26	Caleb Biggers	CB	4	•	RB	6-1	210	RS-SR	TR	Palo Alto, Calif. (St. Francis HS / Oregon)
27 28	Shea Whiting	WR	71 91	Donte Harrington	OL	6-2	305	6Y-SR FR	2L HS	San Clemente, Calif. (San Clemente HS)
29	Kekaula Kaniho Ben Ford	N WR	3	Ahmed Hassanein Brandon Hawkins	DT WLB	6-3 6-2	270 220	RS-JR	пэ 2L	Cairo, Egypt (Loara HS <anaheim, calif.="">) Georgetown, Texas (Georgetown HS)</anaheim,>
30	Isaiah Bagnah	EDGE	49	Dylan Herberg	EDGE		232	RS-JR	2L	Boise, Idaho (Timberline HS)
31	Zion Washington	S	24	George Holani	RB	5-11	205	RS-SO	2L	Bellflower, Calif. (St. John Bosco HS)
32	Tyler Visser	WLB	72	Dallas Holliday	OL	6-3	318	RS-JR	2L	Sherman Oaks, Calif. (Oaks Christian HS)
33	Tyler Crowe	RB	55	Kekaniokoa Holomalia-Gonzalez	OL	6-2	300	RS-JR	2L	Santa Ana, Calif. (Mater Dei HS)
34	Alexander Teubner	S	88	Tyneil Hopper	TE	6-2	242	RS-JR	2L	Roswell, Ga. (Roswell HS)
35	Jonah Dalmas	K/P	54	Gabe Hunter	EDGE	6-3	238	RS-FR	RS	Pflugerville, Texas (Hendrickson HS)
36	Semaj Verner	S	65	Mason Hutton	LS	6-6	217	FR	HS	Riverside, Calif. (Hillcrest HS)
37	Danny Smith	RB	90	Scale Igiehon	NT	6-2	290	SR	3L	Del Valle, Texas (Del Valle HS)
38	Demitri Washington	EDGE	55	Shane Irwin	DE	6-3	260	RS-SR		Palos Verdes Estates, Calif.
39	Jalen Neal	CB	47	lai lanaa	MLD	F 10				S/San Diego State/Long Beach City College)
40 41	Russell Corrigan Jaylen Clark	TE S	47 21	Jai Jones Tyreque Jones	MLB S	5-10 6-2	235 205	FR RS-SR	HS 3L	Dallas, Texas (South Oak Cliff HS) San Bernardino, Calif. (San Gorgonio HS)
42	Daniel Cantrell	LS	62	Kyle Juergens	OL	6-5	265	RS-FR		an Juan Capistrano, Calif. (St. Margaret's Episcopal School)
43	Gavin Wale	P	20	Roman Kafentzis	N	6-1	214	RS-SR		Rancho Santa Margarita, Calif. (Mater Dei HS)
44	Riley Whimpey	WLB	14	Kaonohi Kaniho	СВ	6-0	178	RS-FR	RS	Kahuku, Hawaii (Kahuku HS)
45	Will Ferrin	K/P	28	Kekaula Kaniho	N	5-11	188	5Y-SR	4L	Kahuku, Hawaii (Kahuku HS)
45	James Wilborn, Jr.		19	Aisa Kelemete	DE	6-4	250	RS-SR	SQ	Pocatello, Idaho (Highland HS)
46	Joel Velazquez	K/P	67	Bryson Kievit	DT	6-4	281	FR	HS	Salem, Ore. (Sprague HS)
47	Jai Jones	MLB	56	Casey Kline	DE	6-4	248	RS-SO	1L	Brawley, Calif. (Brawley Union HS)
48	Jordan Erickson	S	17	Davis Koetter	WR	6-2	195	RS-SR	TR	Tampa, Fla. (Berkeley Prep/Portland State)
49	Dylan Herberg	EDGE	79	Cord Kringlen	OL	6-4	265	FR	HS	Broomfield, Colo. (Holy Family HS)
50	Riden Leong	OL	85	Matt Lauter	TE	6-4	230	FR	HS	San Diego, Calif. (Torrey Pines HS)
51	Dalton Lins	OL	22	Tyric LeBeauf	CB	6-2	185	RS-JR	2L	Long Beach, Calif. (Long Beach Poly HS)
52 53	DJ Schramm Marco Notarainni	MLB WLB	50 51	Riden Leong Dalton Lins	OL OL	6-3 6-1	310 295	RS-JR RS-JR	RS SQ	Waimanalo, Hawaii (Maryknoll HS/Orange Coast City College) Lahaina, Hawaii (Lahainalune HS)
53 54	Gabe Hunter	EDGE	99	Scott Matlock	DT	6-4	295 295	RS-JR RS-JR	2L	Homedale, Idaho (Homedale HS)
J-T	Cabe Hariter		55	Joott i latiock	٥,	U T	233	110 011		Homedale, Idano (Homedale 115)

2021 ROSTERS

ALPHABETICAL

NUMERICAL

NO.	NAME	POS	нт	wT	CL	EX
80	Eric McAlister	WR	6-3	193	FR	HS
39	Jalen Neal	CB	5-10	172	FR	HS
7	Ezekiel Noa	MLB	5-11	240	RS-SR	2L
53	Marco Notarainni	WLB	6-3	225	FR	HS
93	Andy Nwaoko	DE	6-3	242	RS-FR	RS
95	Divine Obichere	DT	6-3	295	SR	1L
70	John Ojukwu	OL	6-6	303	RS-SR	3L
23	Seyi Oladipo	S	5-11	194	FR	HS
77	Uzo Osuji	OL	6-8	305	6Y-SR	1L
14	Andy Peters	QB	6-2	207	RS-FR	RS
87	Kurt Rafdal	TE	6-7	240	RS-SR	TR
63	Mason Randolph	OL	6-4	320	FR	HS
16	Jared Reed	CB	6-0	193	RS-SR	TR
8	Markel Reed	CB	6-0	190	JR	2L
13	Jalen Richmond	WR	6-0	188	FR	HS
89 4	Connor Riddle Rodney Robinson	WR S	6-1 5-8	220 177	RS-JR RS-FR	2L RS
4 52	DJ Schramm	S MLB	5-8 6-0	231	RS-FR RS-JR	2L
16	Jack Sears	QB	6-2	213	RS-SR	2L 1L
2	Khalil Shakir	WR	6-0	190	SR	3L
10	Andrew Simpson	WLB	6-0	218	FR	HS
78	Julian Simpson	OL	6-1	322	RS-SO	SQ
0	JL Skinner	S	6-4	218	JR	2L
37	Danny Smith	RB	6-0	215	RS-JR	SQ
3	Riley Smith	TE	6-5	238	RS-JR	2L
68	Jake Stetz	OL	6-2	311	6Y-SR	3L
58	Ty Tanner	MLB	6-1	217	FR	HS
59	Rejhan Tatum	MLB	6-0	225	FR	HS
34	Alexander Teubner	S	5-11	194	RS-SO	1L
6	CT Thomas	WR	5-8	175	5Y-SR	4L
25	Taequan Tyler	RB	5-9	210	RS-SO	RS
21	Andrew Van Buren		6-0	240	SR	3L
46	Joel Velazquez	K/P	6-0	220	6Y-SR	4L
36	Semaj Verner	S	6-0	190	RS-FR	RS
32	Tyler Visser	WLB	6-0	220	RS-SR	1L
96	Luke Voorhees	TE	6-3	225	FR	HS
43	Gavin Wale	P	6-2	167	RS-SO	SQ
38	Demitri Washington	EDGE	6-3	270	RS-JR	2L
31	Zion Washington	S	6-2	204	FR	HS
44 27	Riley Whimpey	WLB WR	6-1	231	5Y-SR RS-SO	4L
27 45	Shea Whiting James Wilborn, Jr.	EDGE	6-2 6-2	198 225	RS-50 FR	1L HS
45 83	Cole Wright	WR	6-0	225 175	RS-FR	RS
00	COIC WINGIN	441/		17.5		110

HOMETOWN (HS/JC)
Azle, Texas (Azle HS)
Atlanta, Ga. (San Bernardino CC)
Spring Valley, Calif. (Helix HS)
San Diego, Calif. (Torrey Pines HS)
Saint George, Va. (Blue Ridge School)
Los Angeles, Calif. (Westchester HS/Long Beach City College)
Boise, Idaho (Boise HS)
Centennial, Colo. (Eaglecrest HS)
Coppell, Texas (Coppell HS/Rice)
Boise, Idaho (Timberline HS)
Carmel, Ind. (Carmel HS / Nebraska)
Yorba Linda, Calif. (Yorba Linda HS)
Portland, Ore. (Central Catholic HS / Portland State / Utah State)
Temple, Texas (Temple HS)
Chandler, Ariz. (Chandler HS) Boise, Idaho (Timberline HS)
San Bernardino, Calif. (Cajon HS)
Fresno, Calif. (Clovis West HS)
San Clemente, Calif. (San Clemente HS/USC)
Murrieta, Calif. (Vista Murrieta HS)
Norwalk, Calif. (St. John Bosco HS)
San Jose, Calif. (Gunderson HS)
San Diego, Calif. (Point Loma HS)
Oxnard, Calif. (Oxnard HS)
St. Augustine, Fla. (Bartram Trail HS)
San Marcos, Calif. (Mission Hills HS)
Meridian, Idaho (Rocky Mountain HS)
Del City, Okla. (Del City HS)
Seaside, Ore. (Seaside HS)
Lancaster, Texas (Lancaster HS)
Waco, Texas (La Vega HS/Tyler JC)
West Hills, Calif. (Chaminade Prep)
Mission Viejo, Calif. (Trabuco Hills HS)
Lakewood, Calif. (Mayfair HS)
Meridian, Idaho (Rocky Mountain HS/Sierra College)
Arbuckle, Calif. (Pierce HS)
Henderson, Nev. (Coronado HS)
Solana Beach, Calif. (Santa Fe Christian HS)
Frisco, Texas (Reedy HS)
San Clemente, Calif. (San Clemente HS)
Houston, Texas (Alief Taylor HS)
Flint, Mich. (Avon Old Farms School <conn.>)</conn.>
Carlsbad, Calif. (Carlsbad HS)

NO	NAME	POS
55	Shane Irwin	DE
55	K. Holomalia-Gonzalez	OL
56	Casey Kline	DE
57	Nathan Cardona	OL
58	Ty Tanner	MLE
59	Rejhan Tatum	MLE
62	Kyle Juergens	OL
63	Mason Randolph	OL
65	Mason Hutton	LS
66	Ben Dooley	OL
67	Bryson Kievit	DΊ
68	Jake Stetz	OL
69	Garrett Curran	OL
70	John Ojukwu	OL
71	Donte Harrington	OL
72	Dallas Holliday	OL
73	Joseph Amos	OL
74	Jacob Golden	OL
75	Will Farrar	OL
77	Uzo Osuji	OL
78	Julian Simpson	OL
79	Cord Kringlen	OL
80	Eric McAlister	WF
81	Austin Bolt	TE
82	Kaden Dudley	WF
83	Cole Wright	WF
84	Matt Greenwald	WF
85	Matt Lauter	TE
86	Tyler Eiguren	TE
87	Kurt Rafdal	TE
88	Tyneil Hopper	TE
89	Connor Riddle	WF
90	Scale Igiehon	NΊ
91	Ahmed Hassanein	DI
92	Michael Callahan	DI
93	Andy Nwaoko	DE
94	Jackson Cravens	DI
95	Divine Obichere	DI
96	Luke Voorhees	TE
97	Keeghan Freeborn	NI
98	Herbert Gums	N1
99	Scott Matlock	Dī

PRONUNCIATION GUIDE

Hank BachmeierBOCK-my-uhr Isaiah BagnahEYE-zay-uh / BAN-yuh Latrell CaplesIuh-TRELL / CAPE-uhls Nathan Cardonacar-DOH-nuh Stefan Cobbsstef-ON Russell CorriganCORE-ih-gen Jackson CravensCRAY-vehns Tyler Crowecrow Garrett CurranCUHR-en
Jonah DalmasDAHL-muss
Tyler EigurenEE-guhr-en
Octavius Evans ock-TAY-vee-us
Will Farrar FARE-uh
Cyrus Habibi-Likio
hah-BEE-bee LEE-key-oh

Ahmed Hassanein
Kekaniokoa Holomalia-Gonzalez
kay-kah-nee-uh-KO-uh /
ho-lo-muh-LEE-uh
Tyneil Hopperty-NEEL
Scale Igiehon ee-GAY-hon
Roman Kafentzis kuh-FENCE-iss
Kaonohi Kaniho kah-oh-NO-he /
kuh-NEE-ho
Kekaula Kanihokay-COW-luh /
kuh-NEE-ho
Aisa Kelemete ICE-uh /
kell-uh-MET-ay
Davis Koetter

Tyric LeBeauf ty-REEK / luh-BUFF
Riden Leong LEE-ong
Ezekiel Noa ee-ZEE-keel / NO-uh
Andy Nwaokonuh-WO-ko
Divine Obichere oh-buh-CHAIR-ee
John Ojukwuoh-JOO-koo
Seyi Oladipo shay / oh-lah-DEEP-oh
Uzo OsujiOO-zo / OH-soo-jee
Khalil Shakir kuh-LEEL / shuh-KEER
Alexander Teubner TUBE-nuhr
Taequan Tyler TAY-kwon
Semaj Verner seh-MAH-zhay
Shea Whiting WHITE-ing

Boise State Overall Team Statistics (as of Oct 03, 2021) All games

Team Statistics	BSU	OPP
SCORING	163	114
Points Per Game	32.6	22.8
Points Off Turnovers	41	21
FIRST DOWNS	106	101
Rushing	35	45
Passing	61	46
Penalty	10	10
RUSHING YARDAGE	373	956
Yards gained rushing	597	1103
Yards lost rushing	224	147
Rushing Attempts	175	217
Average Per Rush	2.1	4.4
Average Per Game	74.6	191.2
TDs Rushing	74.0	7
PASSING YARDAGE	1519	1103
Comp-Att-Int	120-185-4	85-146-7
Average Per Pass	8.2	7.6
Average Per Catch	12.7	13.0
Average Per Game	303.8	220.6
TDs Passing	11	6
TOTAL OFFENSE	1892	2059
Total Plays	360	363
Average Per Play	5.3	5.7
Average Per Game	378.4	411.8
KICK RETURNS: #-Yards	12-251	14-297
PUNT RETURNS: #-Yards	4-117	5-37
INT RETURNS: #-Yards	7-232	4-9
KICK RETURN AVERAGE	20.9	21.2
PUNT RETURN AVERAGE	29.2	7.4
INT RETURN AVERAGE	33.1	2.2
FUMBLES-LOST	10-4	7-5
PENALTIES-Yards	24-233	45-347
Average Per Game	46.6	69.4
PUNTS-Yards	20-895	26-1127
Average Per Punt	44.8	43.3
Net punt average	41.9	37.3
KICKOFFS-Yards	34-2190	24-1493
Average Per Kick	64.4	62.2
Net kick average	41.0	40.3
TIME OF POSSESSION/Game	28:52	31:08
3RD-DOWN Conversions	34/76	36/81
3rd-Down Pct	45%	44%
4TH-DOWN Conversions	3/7	1/5
4th-Down Pct	43%	20%
SACKS BY-Yards	13-81	13-100
MISC YARDS	0	0
TOUCHDOWNS SCORED	19	13
FIELD GOALS-ATTEMPTS	10-12	7-10
ON-SIDE KICKS	0-1	0-0
RED-ZONE SCORES	(21-23) 91%	(13-19) 68%
	(13-23) 57%	(8-19) 42%
RED-ZONE TOUCHDOWNS	(19-19) 100%	(8-19) 42%
PAT-ATTEMPTS ATTEMPANCE		
ATTENDANCE	109646	67643
Games/Avg Per Game	3/36549	2/33822
Neutral Site Games		0/0

Score by Quarters	1st	2nd	3rd	4th	OT	<u>Total</u>
Boise State	58	58	20	27	0	163
Opponents	20	48	32	14	0	114

Boise State Overall Team Statistics (as of Oct 03, 2021) All games

Team Statistics	BSU	OPP
SCORING	163	114
Points Per Game	32.6	22.8
Points Off Turnovers	41	21
FIRST DOWNS	106	101
Rushing	35	45
Passing	61	46
Penalty	10	10
RUSHING YARDAGE	373	956
Yards gained rushing	597	1103
Yards lost rushing	224	147
Rushing Attempts	175	217
Average Per Rush	2.1	4.4
Average Per Game	74.6	191.2
TDs Rushing	74.0	7
PASSING YARDAGE	1519	1103
Comp-Att-Int	120-185-4	85-146-7
Average Per Pass	8.2	7.6
Average Per Catch	12.7	13.0
Average Per Game	303.8	220.6
TDs Passing	11	6
TOTAL OFFENSE	1892	2059
Total Plays	360	363
Average Per Play	5.3	5.7
Average Per Game	378.4	411.8
KICK RETURNS: #-Yards	12-251	14-297
PUNT RETURNS: #-Yards	4-117	5-37
INT RETURNS: #-Yards	7-232	4-9
KICK RETURN AVERAGE	20.9	21.2
PUNT RETURN AVERAGE	29.2	7.4
INT RETURN AVERAGE	33.1	2.2
FUMBLES-LOST	10-4	7-5
PENALTIES-Yards	24-233	45-347
Average Per Game	46.6	69.4
PUNTS-Yards	20-895	26-1127
Average Per Punt	44.8	43.3
Net punt average	41.9	37.3
KICKOFFS-Yards	34-2190	24-1493
Average Per Kick	64.4	62.2
Net kick average	41.0	40.3
TIME OF POSSESSION/Game	28:52	31:08
3RD-DOWN Conversions	34/76	36/81
3rd-Down Pct	45%	44%
4TH-DOWN Conversions	3/7	1/5
4th-Down Pct	43%	20%
SACKS BY-Yards	13-81	13-100
MISC YARDS	0	0
TOUCHDOWNS SCORED	19	13
FIELD GOALS-ATTEMPTS	10-12	7-10
ON-SIDE KICKS	0-1	0-0
RED-ZONE SCORES	(21-23) 91%	(13-19) 68%
	(13-23) 57%	(8-19) 42%
RED-ZONE TOUCHDOWNS	(19-19) 100%	(8-19) 42%
PAT-ATTEMPTS ATTEMPANCE		
ATTENDANCE	109646	67643
Games/Avg Per Game	3/36549	2/33822
Neutral Site Games		0/0

Score by Quarters	1st	2nd	3rd	4th	OT	<u>Total</u>
Boise State	58	58	20	27	0	163
Opponents	20	48	32	14	0	114

Boise State Overall Individual Statistics (as of Oct 03, 2021) All games

Rushing	g	att	gain	loss	net	avg	td	lg	avg/g	
Holani, George	4	34	132	9	123	3.6	1	19	30.8	
Habibi-Likio, C	5	36	119	13	106	2.9	1	10	21.2	
Van Buren, Andr	5	29	85	13	72	2.5	4	22	14.4	
Crowe, Tyler	4	10	65	0	65	6.5	0	16	16.2	
Thomas, CT	5	4	29	0	29	7.2	0	10	5.8	
Tyler, Taequan	1	5	31	3	28	5.6	0	21	28.0	
Shakir, Khalil	5	8	25	1	24	3.0	0	7	4.8	
Sears, Jack	1	2	10	0	10	5.0	0	5	10.0	
Smith, Danny	1	3	7	0	7	2.3	0	4	7.0	
Evans, Octavius	5	1	1	0	1	1.0	0	1	0.2	
Green, Taylen	1	1	1	0	1	1.0	0	1	1.0	
Cobbs, Stefan	3	1	0	1		-1.0	0	0	-0.3	
Bachmeier, Hank	5	30	92	107	-15	-0.5	0	20	-3.0	
TEAM	5	11	0	77	-77		0		-15.4	
Total		175	597		373	2.1	6	22	74.6	
Opponents	5	217	1103	147	956	4.4	7	75	191.2	
Passing	g		ic com				/ds	td	lg av	
Bachmeier, Hank			6 120					11	6930	
Sears, Jack	1	0.0)-1-0	0.		0	0		0.0
Koetter, Davis	5	0.0)-1-0	0.		0	0		0.0
Total			3 120						6930	
Opponents	51	25.6	5 85	-146-	7 58.	.2 11	03	6	4822	0.6
Decelotes					4-1	1		·		
Receiving Chalir Khalil	<u>g</u>	no.	yds	avg			avg/			
Shakir, Khalil	5	31 18	518	16.7	4		103.			
Evans, Octavius	5		222	12.3	1		44.			
Cobbs, Stefan	3 5	15 13	256 128	17.1	3	61 55	85.			
Habibi-Likio, C	5 5	8		9.8			25.			
Thomas, CT	5 5	7	70 68	8.8 9.7		24 28	14. 13.			
Koetter, Davis	5 5	6	56	9.7		20	13. 11.			
Rafdal, Kurt	5 5					13				
Bowens, Billy	5 4	6	53	8.8			10.			
Smith, Riley		5	50	10.0		17	12.			
Holani, George	4	4	37	9.2		14	9.			
Hopper, Tyneil	5	3	40	13.3		23	8.			
Van Buren, Andr	5	2	7	3.5		6	1.			
Caples, Latrell	2	1	11	11.0		11	5.			
Matlock, Scott	5	120	3	3.0		3	0.	_		
Total			1519	12.7	11		303.			
Opponents	5	85	1103	13.0	6	482	220.	6		

Punt Returns	no.	yds avg	td	lg
Shakir, Khalil	2	3618.0	0	40
Caples, Latrell	1	0.0	0	0
Cobbs, Stefan	1	8181.0	1	81
Total	4	11729.2	1	81
Opponents	5	37 7.4	0	28
Interceptions	no.	yds avg	td	lg
LeBeauf, Tyric	3	128 42.7	1	100
Jones, Tyreque	2	2110.5	0	15
Oladipo, Seyi	<u>2</u> 7	83 41.5		52
Total	7	23233.1	1	100
Opponents	4	9 2.2	0	9
Kick Returns	no.	yds avg	td	lg
Thomas, CT	8	17922.4	0	47
Cobbs, Stefan	3	54 18.0	0	21
Smith, Riley	1	1818.0	0	18
Total	12	251 20.9	0	47
Opponents	14	297 21.2	0	38
Fumble Returns	no.	yds avg	td	Ig
Noa, Ezekiel	2	3216.0	0	25
Matlock, Scott	1	2 2.0	0	2
Washington, Dem	1	5 5.0		5
Total	4	39 9.8	0	25
Opponents	3	3 1.0	0	3
Opponomo	3	3 1.0	U	3

Boise State Overall Individual Statistics (as of Oct 03, 2021) All games

			PAT						
Scoring	td	fg	kick	rush	rcv	oass	dx s	saf	pts
Dalmas, Jonah	-	10-12	19-19	-	-	-	-	-	49
Cobbs, Stefan	4	-	-	-	-	-	-	-	24
Van Buren, Andr	4	-	-	-	-	-	-	-	24
Shakir, Khalil	4	-	-	-	-	-	-	-	24
Matlock, Scott	1	-	-	-	-	-	-	-	6
Evans, Octavius	1	-	-	-	-	-	-	-	6
Habibi-Likio, C	1	-	-	-	-	-	-	-	6
Koetter, Davis	1	-	-	-	-	-	-	-	6
LeBeauf, Tyric	1	-	-	-	-	-	-	-	6
Holani, George	1	-	-	-	-	-	-	-	6
Hopper, Tyneil	1	-	-	-	-	-	-	-	6
Total	19	10-12	19-19	-	-	-	-	-	163
Opponents	13	7-10	11-11	0-1	1	1-1	-	1	114

а	nlavs	rush	nass	total	ava/a
Ξ.					
			Ū		
-			_		
-			_		16.2
			•		
5	4	29	Ü	29	5.8
1	5	28	0	28	28.0
5	8	24	0	24	4.8
1	3	10	0	10	10.0
1	3	7	0	7	7.0
1	1	1	0	1	1.0
5	1	1	0	1	0.2
3	1	-1	0	-1	-0.3
5	11	-77	0	-77	-15.4
5	360	373	1519	1892	378.4
5	363	956	1103	2059	411.8
	5 4 5 5 4 5 1 5 1 1 5 3 5 5 5	5 213 4 34 5 36 5 29 4 10 5 4 1 5 5 8 1 3 1 1 5 1 5 1 5 11 5 360	5 213 -15 4 34 123 5 36 106 5 29 72 4 10 65 5 4 29 1 5 28 5 8 24 1 3 10 1 3 7 1 1 1 5 1 1 3 1 -1 5 11 -77 5 360 373	5 213 -15 1519 4 34 123 0 5 36 106 0 5 29 72 0 4 10 65 0 5 4 29 0 1 5 28 0 5 8 24 0 1 3 7 0 1 1 1 0 5 1 1 0 5 1 -1 0 5 11 -77 0 5 360 373 1519	5 213 -15 1519 1504 4 34 123 0 123 5 36 106 0 106 5 29 72 0 72 4 10 65 0 65 5 4 29 0 29 1 5 28 0 28 5 8 24 0 24 1 3 10 0 10 1 3 7 0 7 1 1 1 0 1 5 1 1 0 1 5 1 -1 0 -1 5 11 -77 0 -77 5 360 373 1519 1892

Field Goals	fg pct. 01-19 20-	29 30-39 40-49 50-99 lg blk
Dalmas, Jonah	10-1283.3 0-0 3-	3 6-7 1-1 0-1 40 1
FG Sequence	Boise State	Opponents
UCF	(31)	-
UTEP	(39),(27),(29),(34)	(33),(21)
Oklahoma State	(40),(36),36	41
Utah State	(28),50,(32)	41,36,(20)
Nevada	(31)	(38),(37),(33),(38)

Punting	no.	yds avg	lg	tb	fc	i205	0+	blk
Velazquez, Joel	20	89544.8	62	1	8	7	6	0
Total	20	89544.8	62	1	8	7	6	0
Opponents	26	11243.3	55	2	13	8	8	0
Kickoffs	no.	yds avg	tb	ob	retn	n ne	et y	dln
Kickoffs Velazquez, Joel		yds avg 18664.4			retn	n ne	et y	dln
	29		17	0	retn	n ne	et y	<u>dln</u>
Velazquez, Joel	29 5	18664.4	17 3	0 0				
Velazquez, Joel Ferrin, Will	29 5 34	18664.4 32364.6	17 3 20	0 0 0	21.2	241.	0	24

Numbers in (parentheses) indicate field goal was made.

Boise State Overall Individual Statistics (as of Oct 03, 2021) All games

All Purpose	g	rush	rcv	pr	kr	ir	total a	avg/g
Shakir, Khalil	5	24	518	36	0	0	5781	15.6
Cobbs, Stefa	3	-1	256	81	54	0	3901	30.0
Thomas, CT	5	29	70	0	179	0	278	55.6
Habibi-Likio,	5	106	128	0	0	0	234	46.8
Evans, Octavi	5	1	222	0	0	0	223	44.6
Holani, Georg	4	123	37	0	0	0	160	40.0
LeBeauf, Tyri	5	0	0	0	0	128	128	25.6
Oladipo, Seyi	5	0	0	0	0	83	83	16.6
Van Buren, A	5	72	7	0	0	0	79	15.8
Smith, Riley	4	0	50	0	18	0	68	17.0
Koetter, Davi	5	0	68	0	0	0	68	13.6
Crowe, Tyler	4	65	0	0	0	0	65	16.2
Rafdal, Kurt	5	0	56	0	0	0	56	11.2
Bowens, Billy	5	0	53	0	0	0	53	10.6
Hopper, Tyne	5	0	40	0	0	0	40	8.0
Tyler, Taequa	1	28	0	0	0	0	28	28.0
Jones, Tyreq	5	0	0	0	0	21	21	4.2
Caples, Latrel	2	0	11	0	0	0	11	5.5
Sears, Jack	1	10	0	0	0	0	10	10.0
Smith, Danny	1	7	0	0	0	0	7	7.0
Matlock, Scot	5	0	3	0	0	0	3	0.6
Green, Tayle	1	1	0	0	0	0	1	1.0
Bachmeier, H	5	-15	0	0	0	0	-15	-3.0
TEAM	5	-77	0	0	0	0		·15.4
Total	5		1519	117	251		24924	
Opponents	5	956	1103	37	297	9	24024	80.4

Boise State Overall Defensive Statistics (as of Oct 03, 2021) All games

			Ta	ickles		Sacks	Pass o	defens	se .	Fumbles		blkd	
# Defensive Leaders	gp	ua	а	tot	tfl/yds	no-yds	int-yds	brup	qbh	rcv-yds	ff	kick	saf
0 Skinner, JL	5	41	10	51	2.5-7			4		1-0	2		
44 Whimpey, Riley	5	19	14	33	0.5-1			1	1		1		
7 Noa, Ezekiel	5	14	18	32	3.5-11	1.0-5				2-32			
28 Kaniho, Kekaula	5	19	5	24	2.0-2			2					
21 Jones, Tyreque	5	20	4	24	2.0-9		2-21	3					
8 Reed, Markel	5	16	5	21	1.5-1			1					
94 Cravens, Jackso	5	11	8	19	1.0-9	1.0-9			1		1		
99 Matlock, Scott	5	14	5	19	3.0-26	3.0-26			1	1-2	1	1	
OD Robinson, Rodne	5	7	8	15				1	1				
38 Washington, Dem	5	7	6	13	0.5-1					1-5			
52 Schramm, DJ	5	7	6	13	1.0-2								
30 Bagnah, Isaiah	5	10	3	13	5.5-28	5.0-27			1				
55 Irwin, Shane	4	7	5	12	3.0-12	2.0-11			2		1		
22 LeBeauf, Tyric	5	7	3	10			3-128	1					
95 Obichere, Divin	3	1	6	7	0.5-2								
92 Callahan, Micha	4	1	5	6									
2D Cole, Damon	5	3	2	5									
81 Bolt, Austin	5	3	2	5	0.5-4								
23 Oladipo, Seyi	5	4	1	5	1.0-5		2-83	3					
46 Velazquez, Joel	5	4		4									
26 Biggers, Caleb	5	2	1	3				2					
OC Hawkins, Brando	5	1	2	3									
1 Evans, Octavius	5	2		2									
49 Herberg, Dylan	4	1	1	2	1.0-3	1.0-3		1					
91 Hassanein, Ahme	2	2		2					1				
11 Kelemete, Aisa	3	1	1	2	0.5-2								
15 Griffin, Maclai	3		1	1	0.5-4								
56 Kline, Casey	3		1	1									
17 Koetter, Davis	5	1		1									
34 Teubner, Alexan	5		1	1									
90 Igiehon, Scale	1	1		1									<u>.</u>
Total	5	226	124	350	30-129	13-81	7-232	19	8	5-39	6	1	
Opponents	5	218	120	338	36-156	13-100	4-9	11	26	4-3	6	1	1