Teaching Mathematics Through Student Worked Examples

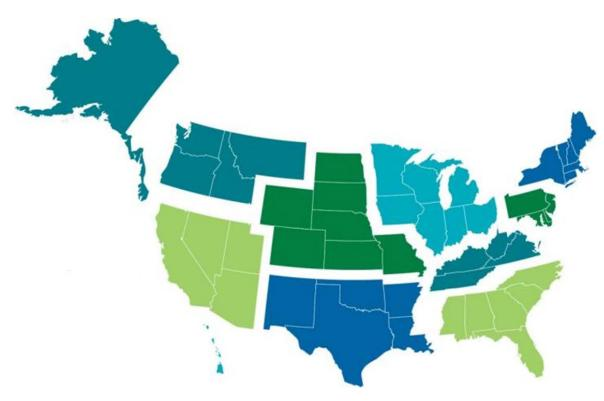
November 1, 2016





The Regional Educational Laboratory (REL) Program

- 10 Regions
- Bridging research, policy, and practice







Presenters



Cathy Carroll, WestEd

Senior Research Associate and Project Director



Dr. Julie Booth, Temple University Associate Dean of Undergraduate Education

Associate Professor of Educational Psychology



Dr. Jodi Davenport, WestEd

Director, National Center for Cognition and Learning



NATIONAL RESEARCH © DEVELOPMENT CENTER ON COGNITION © MATHEMATICS INSTRUCTION



About the Math Center

Applying findings from research on how people learn to improve classroom materials and instruction

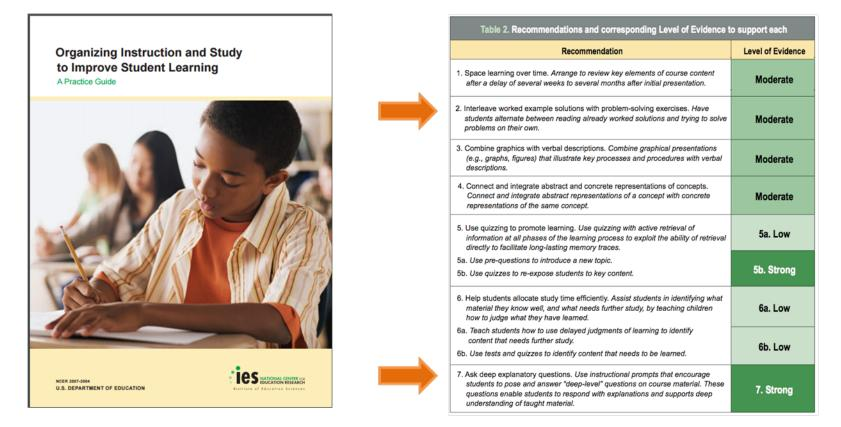




NATIONAL RESEARCH & DEVELOPMENT CENTER ON COGNITION & MATHEMATICS INSTRUCTION



Organizing Instruction and Study to Improve Student Learning



http://ies.ed.gov/ncee/wwc/PracticeGuide/1

NATIONAL RESEARCH & DEVELOPMENT CENTER ON COGNITION & MATHEMATICS INSTRUCTION



Learning goals

- Learn about what worked examples are, and the research that supports their use in classroom settings.
- Identify when worked examples may be particularly effective
- Understand how to use worked examples in math instruction



ATIONAL RESEARCH & DEVELOPMENT CENTER ON



Worked Examples

Worked Example Principle Self-Explanation Principle





Worked Example Principle (e.g., Sweller, 1999)

(y-1) = -3(x+5)y-1 = -3x-15y = -3x-14

Replacing some problems in a practice session with an example of how to solve a problem

- Reduces working memory load (compared with long strings of practice problems), so learners can focus on learning the steps in problem solving
- Allows students to process the information more deeply when not just routinely applying procedures
- May naturally generate more self-explanations





Self-Explanation Principle

(e.g., Chi et al., 1994)

Prompting learners to explain information as they read or study

- Facilitates integration of new information with prior knowledge
- Forces learners to make their knowledge explicit
- Prompts learners to generate inferences to fill gaps in ${}^{\bullet}$ their knowledge

Also applicable in problem solving:

How did you get your answer?

ATIONAL RESEARCH & DEVELOPMENT CENTER ON



The research reported here was supported by the Institute of Education Sciences, U.S. Department of Education, through Grant R305C100024 to WestEd. The opinions expressed are those of the authors and do not represent views of the Institute or the U.S. Department of Education



"What does

this mean?"

Three Kinds of Worked Examples

- Examining Correct Work
- Examining Partially Completed Work
- Examining Incorrect Work





Implementing **Correct** Worked Examples

Students might be asked to:

- Explain the work shown for a particular task
- Extend the work to a second part
- Answer a question about the response
- Offer an alternative approach
- Explain how they know it is correct
- Determine how the correct response might have been found



NATIONAL RESEARCH & DEVELOPMENT CENTER ON COGNITION & MATHEMATICS INSTRUCTION



Examining Correct Worked Examples

 Draw a diagram to show how to find the solution to 2.6 ÷ 0.4. Explain what the quotient means.

Gary drew a correct diagram and provided a good explanation. Look at his work, and then answer the questions below.

 2.6 ± 0.4 can be thought of as how many 0.4s are in 2.6. The diagram shows that there are 6 whole 0.4s in 2.6, with a remainder of 0.2, which is half of the divisor (0.4). The solution means that there are 6.5 sets of 0.4 in 2.6.

How does the number line show Gary's answer of 6.5? Where is the 6? Where is the .5?

 Without doing any calculations, determine whether each number sentence is true. Explain. Then check your answer.

a. $50 \times 432 = (50 \times 400) + (50 \times 32)$

Nala solved this problem in a correct way. Look at her work. and then answer the question below:

True. Using the Distributive Property, 432 groups of 50 is the same as 400 groups of 50 plus 32 groups of 50.

50 x 432 = 50 x (400 + 32) = (50 x 400) + (50 x 32)

Is the following number sentence also true:

 $50 \times 432 = (50 \times 400) + (50 \times 30) + (50 \times 2)?$

Explain why or why not.



NATIONAL RESEARCH @ DEVELOPMENT CENTER ON COGNITION & MATHEMATICS INSTRUCTION REL WestEd .

Implementing **Partially Completed** Worked Examples

Students might be asked to:

- Complete work where a student was stuck and explain the reasoning behind the steps to complete the work
- Complete a student's work and answer a question about the work



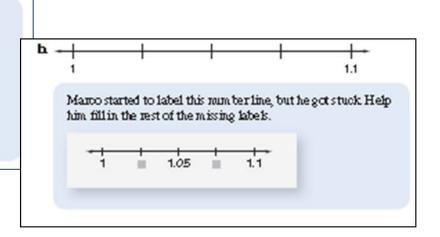


Examining **Partially Completed** Worked Examples

5. Guests at a pizza party are seated at 3 tables. The small table has 5 seats and 2 pizzas. The medium table has 7 seats and 3 pizzas. The large table has 12 seats and 5 pizzas. The pizzas at each table are shared equally. At which table does a guest get the most pizza?

Denise started to solve this problem, but she got stuck. Complete the problem, and then explain your reasoning to Denise.

Small table	Medium table	Large table
2 pizzas	3 pizzas	5 pizzas
5 seats	7 seats	12 seats

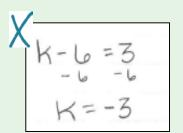






Incorrect Worked Examples

(e.g., Siegler, 2002)



Showing students common **incorrect** ways to solve problems, and having them explain why the procedure is inappropriate

- Provides negative feedback, which reduces the relative strength of incorrect strategies
 - Helps them accept that the procedure is wrong
- Forces students to see the differences between the presented problem and others where a procedure does work
 - Exposes and fixes misconceptions



ONAL RESEARCH & DEVELOPMENT CENTER

COGNITION & MATHEMATICS INSTRUCTION



Implementing Incorrect Worked Examples

Students might be asked to:

- Find the error, fix it, and explain the fix
- Fix the incorrect response and complete the work
- Explain why an incorrect response is incorrect
- Explain why the item is incorrect; then complete it correctly
- Answer a question about the incorrect work on the item





Examining Incorrect Worked Examples

30. The greatest one-day temperature change in world records occurred at Browning, Montana (bordering Glacier National Park), from January 23-24 in 1916. The temperature fell from 44°F to -56°F in less than 24 hours. a. What was the temperature change that day? 4. The organizers of an environmental conference order buttons for Syneef tried to solve this problem, but he didn't do it correctly. the participants. They pay \$18 for 12 dozen buttons. Write and Look at his work, and then answer the question below. solve proportions to answer each question. Assume that price is proportional to the size of the order. 44 to 56 c. How many dozens can the organizers buy for \$27? 44-56=⁻12 X Anthony tried to set up a proportion, but he didn't do it What is Syneef's error, and why is it a mistake? correctly. Look at his work, and then follow the directions below. $\frac{18}{12} = \frac{d}{27}$ Explain one way that you could fix Anthony's proportion to make it correct. Then, complete the problem.



NATIONAL RESEARCH © DEVELOPMENT CENTER ON COGNITION © MATHEMATICS INSTRUCTION



From the Lab to the Classroom

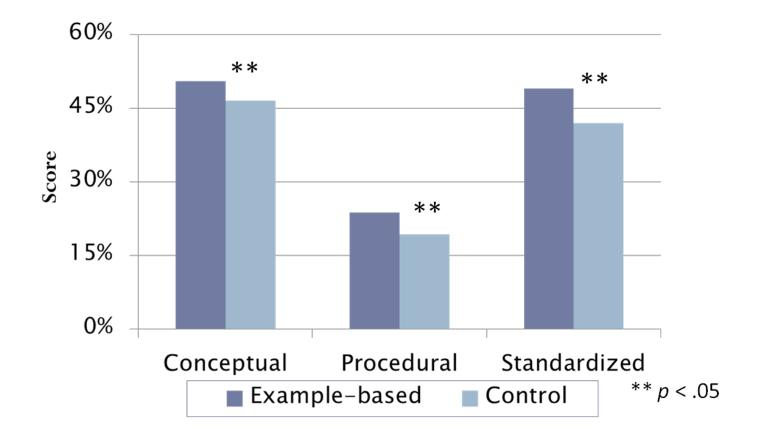
There is ample evidence that this approach works in laboratory settings, but will it make a meaningful difference in real-world classrooms?



NATIONAL RESEARCH © DEVELOPMENT CENTER ON COGNITION © MATHEMATICS INSTRUCTION



Example-based condition outscored control on all measures



Booth, J. L., Cooper, L., Donovan, M. S., Huyghe, A., Koedinger, K. R., & Paré-Blagoev, E. J. (2015). Design-based research within the constraints of practice: AlgebraByExample. *Journal of Education for Students Placed at Risk, 20*(1–2), 79–100.

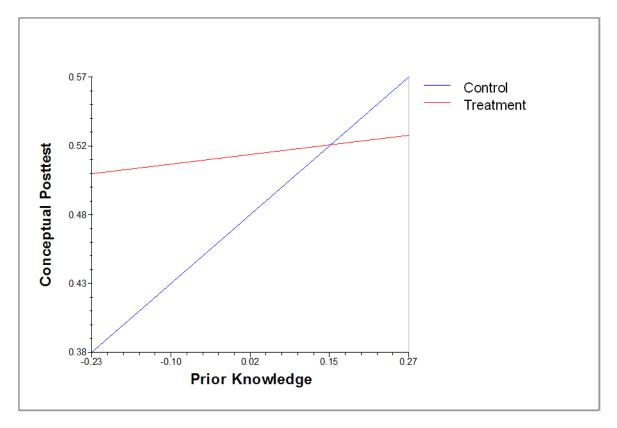


 NATIONAL RESEARCH & DEVELOPMENT CENTER ON
 The research reported here was

 COGNITION & MATHEMATICS INSTRUCTION
 Education, through Grant R305C10



Gains in conceptual knowledge even greater for struggling students (up to 10 percentage points)!

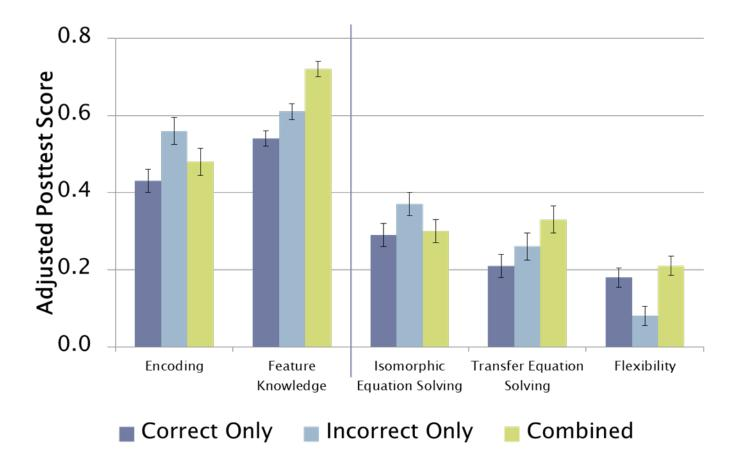


Booth et al., (2015), Journal of Education for Students Placed at Risk (JESPAR)





Inclusion of incorrect examples appears especially important



Booth, J. L., Lange, K. E., Koedinger, K. R., & Newton, K. J. (2013). Example problems that improve student learning in algebra: Differentiating between correct and incorrect examples. *Learning and Instruction*, *25*, 24–34.

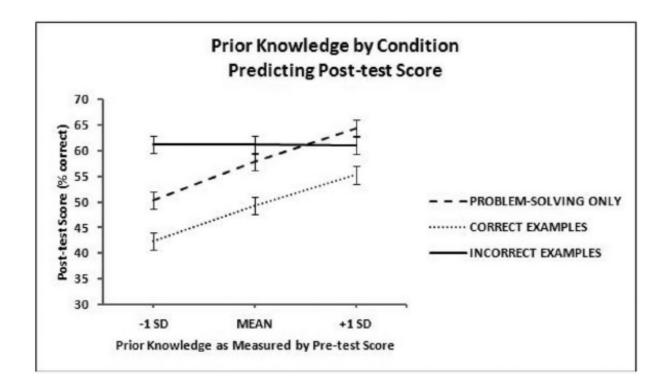


NATIONAL RESEARCH & DEVELOPMENT CENTER ON

COGNITION & MATHEMATICS INSTRUCTION



Incorrect examples are particularly beneficial for struggling students



Barbieri, C., & Booth, J. L. (in press). Support for struggling students in algebra: Contributions of incorrect worked examples. *Learning and Individual Differences.*



NATIONAL RESEARCH & DEVELOPMENT CENTER ON

COGNITION & MATHEMATICS INSTRUCTION



Hands-on: How to Create Incorrect Examples

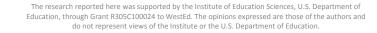
1. Write the objective.

ATIONAL RESEARCH & DEVELOPMENT CENTER ON

COGNITION & MATHEMATICS INSTRUCTION

- 2. List a few common misconceptions associated with this objective.
- 3. Choose **one misconception** for each example.
- 4. Create the incorrect worked example using that misconception.
 - a) Clearly mark the problem as incorrect.
 - b) Use a student name remember to be gender and culturally diverse.
- 5. Write the self-explanation prompt focusing on the misconception.







Self-Explanation Prompt Tips

Do...

- Ask the "why" questions.
- Have students explain their reasoning.
- Call students attention to the features of the problem you think are important.

Don't just ...

ATIONAL RESEARCH & DEVELOPMENT CENTER ON

COGNITION & MATHEMATICS INSTRUCTION

- Ask questions that instruct students to state the procedure.
- Ask "what is wrong with the example", "what mistake was made," or "what is the correct answer."





Let's Practice: Step 1

Step 1: Write the objective.

Students will be able to simplify an expression by combining like terms



NATIONAL RESEARCH & DEVELOPMENT CENTER ON COGNITION & MATHEMATICS INSTRUCTION



Let's Practice: Steps 2 and 3

Step 2: List a few common misconceptions associated with this objective.

Step 3: Choose **one misconception** for each example.

"Students do not move negative sign with the term"



ATIONAL RESEARCH & DEVELOPMENT CENTER ON

COGNITION & MATHEMATICS INSTRUCTION



Let's Practice: Step 4

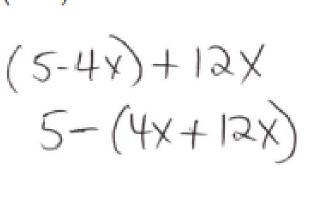
Step 4: Create the incorrect worked example using that misconception.

- 1. Clearly mark the problem as incorrect.
- Use a student name remember to be gender and culturally diverse.



Joseph tried to simplify this problem but. didn't do it correctly. Here is his first step:

(5-4x)+12x





NATIONAL RESEARCH & DEVELOPMENT CENTER ON The COGNITION & MATHEMATICS INSTRUCTION



Let's Practice: Step 5

Step 5: Write the self-explanation prompt focusing on the misconception.



Joseph tried to simplify this problem but didn't do it correctly. Here is his first step: Why can't Joseph just move the parentheses in this problem?

(5-4x)+12x(5-4x)+12x5-(4x+12x)

What should Joseph have written in order to write the answer in simplest form?



NATIONAL RESEARCH © DEVELOPMENT CENTER ON COGNITION & MATHEMATICS INSTRUCTION



Activity

Use the worksheet to create an incorrect workedexample with a self-explanation prompt.

Things to remember...

- ✓ Remember to focus on a specific misconception.
- \checkmark Ask students to explain their reasoning.
- Avoid simply asking students what is wrong with the example.





Instructions

- 1. Write the objective.
- 2. List a few common misconceptions associated with this objective.
- 3. Choose **one misconception** for each example.
- 4. Create the incorrect worked example using that misconception.
 - a) Clearly mark the problem as incorrect.
 - b) Use a student name remember to be gender and culturally diverse.
- 5. Write the self-explanation prompt focusing on the misconception.



ATIONAL RESEARCH & DEVELOPMENT CENTER ON

COGNITION & MATHEMATICS INSTRUCTION



REL West Resources

- Follow us on Twitter
 - <u>@REL West</u>
- Ask A REL: <u>http://ies.ed.gov/ncee/edlabs/askarel/index.asp</u>
- This webinar will be archived in the coming weeks at <u>https://relwest.wested.org/events/341</u>



NATIONAL RESEARCH © DEVELOPMENT CENTER ON COGNITION & MATHEMATICS INSTRUCTION



Math Center Resources

- Website: http://iesmathcenter.org
- A Worked Example for Creating Worked Examples: <u>http://www.nctm.org/Publications/Mathematics-</u> <u>Teaching-in-Middle-School/2015/Vol21/Issue1/A-</u> <u>Worked-Example-for-Creating-Worked-Examples/</u>



NATIONAL RESEARCH & DEVELOPMENT CENTER ON COGNITION & MATHEMATICS INSTRUCTION



The research reported here was supported by the Institute of Education Sciences, U.S. Department of Education, through Grant R305C100024 to WestEd. The opinions expressed are those of the authors and do not represent views of the Institute or the U.S. Department of Education.

This webinar was developed for the Institute of Education Sciences (IES) under Contract ED-IES-12-C-002 by Regional Educational Laboratory West administered by WestEd. The content of the webinar does not necessarily reflect the views or policies of IES or the U.S. Department of Education nor does mention of trade names, commercial products, or organizations imply endorsement by the U.S. Government.

This REL webinar is in the public domain.

