# TECHNOLOGY ASSESSMENT GARTNER BEST PRACTICES DRIVEN

INFORMATION TECHNOLOGY DEPARTMENT

CITY OF PALM COAST

JULY 2019

#### Gartner.

"Together with our clients, we fuel the future of business so that a more successful world takes shape."

# GARTNER ASSESSMENT PROCESS FOUNDED ON CITY STRATEGIC PRIORITIES

**Enhance & Expand Citizen Experience** 

Increase Efficiency & Access

**Ensure Security** 

**Enhance Digital Capabilities** 

# THIS PRESENTATION IN PARTNERSHIP WITH GARTNER CONSULTING WILL PROVIDE

Gartner Consulting & Analysis Model Used for Assessment

**Application Portfolio Inventory & Yearly Investment** 

Assessment of Business Applications Fit/Health & Futures

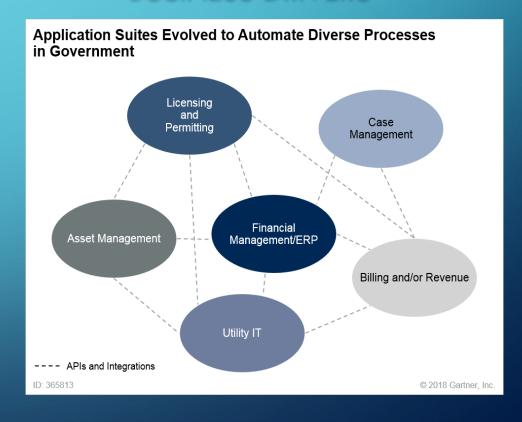
Short and Long Term Direction & Investment Strategy

### GARTNER ASSESSMENT OF THE LANDSCAPE

#### POSITION RESEARCH

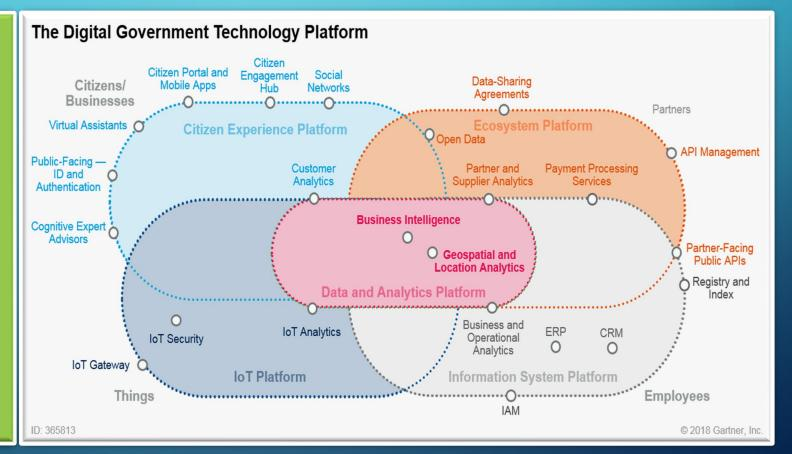
- "Select Applications That Further Your Digital Government Technology Platform Priorities" – Dec 2018
  - What are DGTP?
  - What are the core platforms to be considered?
  - What are the opportunities & constraints in building a successful DGTP?
  - What strategy does Gartner recommend building?

#### **BUSINESS DRIVERS**



### WHAT ARE DGTP AS DEFINED BY GARTNER?

Digital government technology platforms are a set of crosscutting, integrated, horizontal capabilities that enable government services across multiple applications, such as citizen experience, ecosystem, Internet of Things (IoT), information systems, and data and analytics



#### WHAT ARE THE CORE PLATFORMS TO BE CONSIDERED?

Citizen
Engagement
Platforms

**Eco-Systems**Platforms

Information System Platforms **IoT Platform** 

Business Intelligence HUB

Provides interfaces and technologies that facilitates for citizen and business engagement via User Friendly Services.

Measures the user experience.

Provides digital interfaces for partners to exchange data and services in the cloud.

Provides the heart of Government backoffice processes, record keeping & compliance via technology processes.

Provides gateway to access services, information & data collecting processes via internet & intranet web services.

Provides analytics, geospatial and decision making data that is collected or stored from any area of the platform. This is the HUB of the DGTP

# TODAYS OPPORTUNITIES & CONSTRAINTS IN BUILDING A SUCCESSFUL DGTP?

# **Opportunities**

Constraints

**GROWTH** 

Enterprise providers have expanded or acquired applications beyond core finance & human resource functions.

**EXPANSION** 

Vendors have expanded into citizen experience, BI, Cloud Hosting, self-service features and community development.

**EFFICIENCY** 

Larger singular data repositories provide more real time BI; Singularity technology approaches offer cost efficiencies Vendors focus on the integration of their applications and not interoperability with competing products.

COMPLEX

**WALLED** 

Proprietary platform create a lock-in that is complex and expensive to replace.

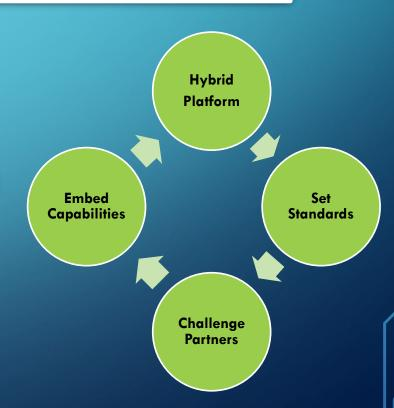
New services by Enterprise providers offer best practices, but not always leading edge

MIDDLE ROAD

### WHAT STRATEGY DOES GARTNER RECOMMEND BUILDING?

# BALANCE SHORT-TERM BUSINESS REQUIREMENTS WITH LONGER-TERM APPLICATION ARCHITECTURE GOALS

- Multi-Application Platform Approach
- Institute Cross Platform Technology Standards
- Proactively Embed Application Functions in Cloud
- Challenge Vendors To Demonstrate Ability to Interact with Other Applications



# GARTNER ASSESSMENT MODEL & DECISION MATRIX SELECTED

# Application Review Using Fitness & Value Processes

- How well does this application fit current and emerging business needs & technical requirements
- Assess Application Value & Fit to Mission with Operational & Technical Risk [Now/Future]

# TIME Decision Placement Matrix

Applications Placement

Tolerate	Invest/ Integrate
Migrate/ Modernize	Eliminate

### THREE PHASED APPROACH TO ASSESSMENT

One

- Identify Technology Portfolios
- Highlight Specializations & Cost Leaders

Two

- Apply Gartner Model & Decision Matrix
- Focus on Enterprise Application Portfolio
- Highlight Pressing Issues & Decisions

Three

- Demonstrate Alignment to Strategic Priorities
- Propose Roadmap
- Set Next Steps & Future Governance

### CORE TECHNOLOGY PORTFOLIOS

Enterprise Applications

Annual Cost \$505K

22 Systems

Office Operations

Annual Cost \$181K

15 Systems & Tools

Infrastructure Support

> Annual Cost \$248K

16 Systems & Tools

## ENTERPRISE PORTFOLIO COMPONENTS

Customer & Business Applications

- Annual Cost \$408K
- 12 Singular or Multi-Functional Systems
  - Local Custom Solutions

**GIS** Applications

- Annual Cost \$51K
- 2 Multi-Functional Systems

Fire —Specialized

Life Safety
Applications

- Annual Cost \$44K
- 8 Systems

Top Three Expenses

**Munis \$145** 

Salesforce \$98K

CD-PLUS \$68K

## OFFICE OPERATIONS PORTFOLIO

Office Functional Applications

- Annual Cost \$120K
- 10 Systems

**Support Tools** 

- Annual Cost \$61K
- 6 Systems & Tools

Top Three Expenses

Verizon Fleet \$58

Target LMS \$48K

IT Service Desk \$14K

## INFRASTRUCTURE SUPPORT PORTFOLIO

Foundational Systems & Tools

- Annual Cost \$223K
- 12 Systems

Specialized Utility
Systems

- Annual Cost \$25K
- 4 Systems

Top Three Expenses

Desktop VM \$60

**Phone Sys 40K** 

SAN Strg \$22K

# **NEXT PHASE STEPS**

Two

- Apply Gartner Model & Decision Matrix
- Focus on Enterprise Application Portfolio
- Highlight Pressing Issues & Decisions

Gartner

Portfolio Review Using Fitness & Value Processes

TIME Decision
Placement Matrix



Enterprise Applications

> Annual Cost \$505K

22 Systems

# PORTFOLIO REVIEW USING FITNESS & VALUE MEASUREMENTS

1-Poor 3-Fair 5-Good

#### FIT TO MISSION

- ☐ Mission Fit
- Data Quality
- Utilization
- ☐ Future Role

Max Score 20

#### OPERATIONAL RISK

- Complexity
- ☐ Reliance of SME
- Maintenance Change Factor
- ☐ Supportability
- Availability & Cost of Support

Max Score 25

#### **TECHNICAL RISK**

- ☐ Architectural Alignment
- Base Technology
  Alignment
- Extensibility & Scalability
- ☐ Technical Execution

Max Score 20

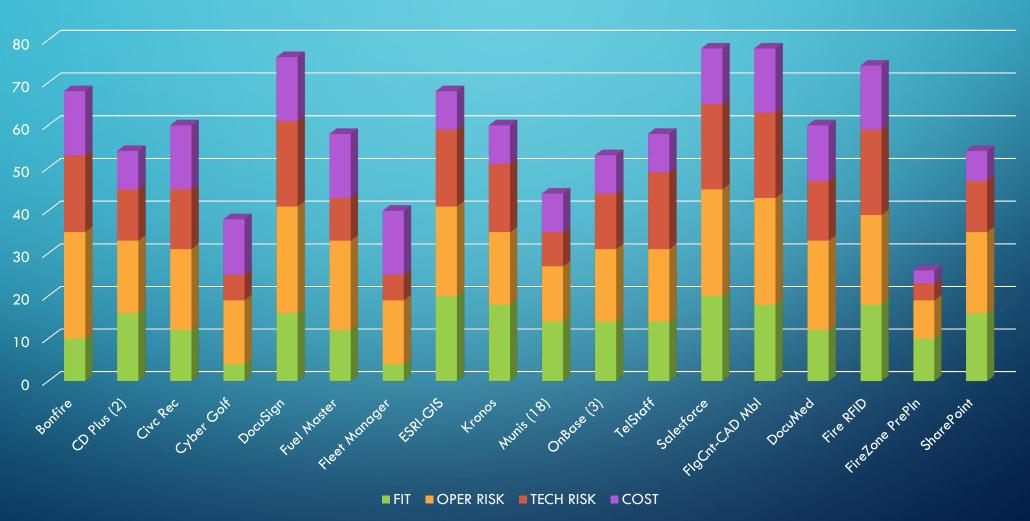
#### COST

- ☐ License & Support Cost
- Service, Maintenance
  Enhancement Cost
- Total Application Life
  Cost

Max Score 15

# **APPLICATION MEASUREMENTS OUTCOMES**

**CORE APPLICATIONS – AVG SCORE 51.9** 



#### PRESSING ISSUES & DECISION FOCUS

#### Fleet Manager (Enterprise Asset Management)

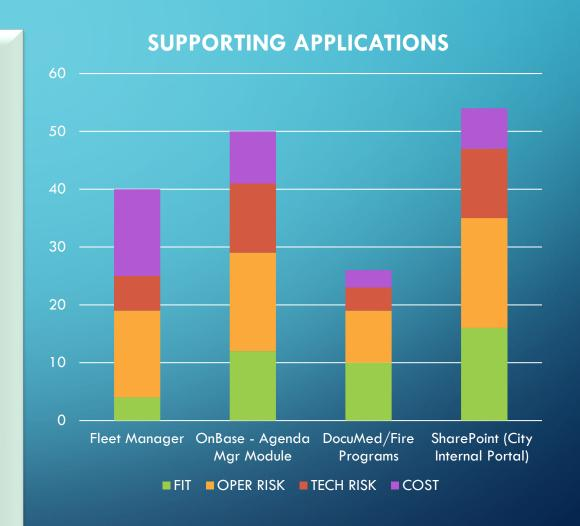
Issues – poor fit; no integration; single user,
 old technology; no planning/mgt reporting

#### Agenda Manager

Issues – difficult to administer; poor tracking;
 cumbersome for end users, part OnBase 3
 releases behind

#### DocuMed/Fire Programs

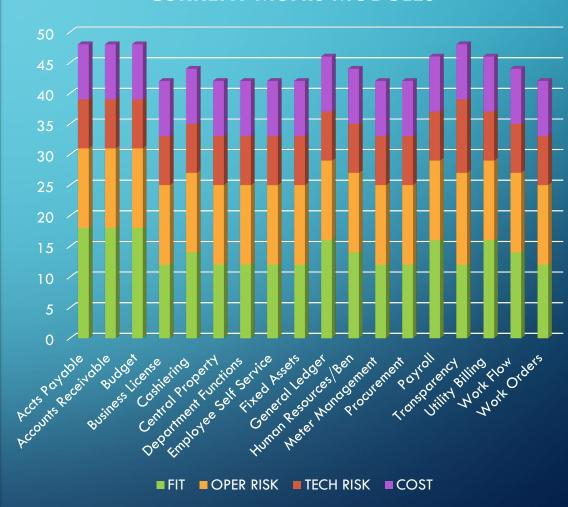
- Issues fragments applications; not cloud based/limited access; non agency standard for County
- SharePoint (City Internal Portal)
  - Issues 10 yrs old version; No Mission; IT
     Resource Support Challenges



#### PRESSING ISSUES & DECISION FOCUS - MUNIS

- NO INVESTMENT IN NEW OR ENHANCED MODULES SINCE PURCHASE 10 YRS
- SOME MODULES NEVER FULLY IMPLEMENTED
- MISSING MODULES/SUPPORT FUTURE VERSIONS
  - > TYLER CONTENT MANAGER
  - OUTDATED UTILITY BILLING
- > TWO MAJOR RELEASES BEHIND
- > CLOUD BASED MODULES AVAILABLE
  - > TYLER 311 CSS/INCIDENT MANAGER & NOTIFY
- MULTIPLE CITIZEN, BUSINESS & EMPLOYEE SELF SERVICE FEATURES NOT IMPLEMENTED
  - REAL TIME BILL PAY
  - ONLINE DOCUMENT SUBMITTAL
  - BUSINESS LICENSE REGISTRATION & PAYMENT
  - > EMPLOYEE APPLICATION/TRACKING
- NO MULTI YEAR ADVANCEMENT PLAN

#### **CURRENT MUNIS MODULES**



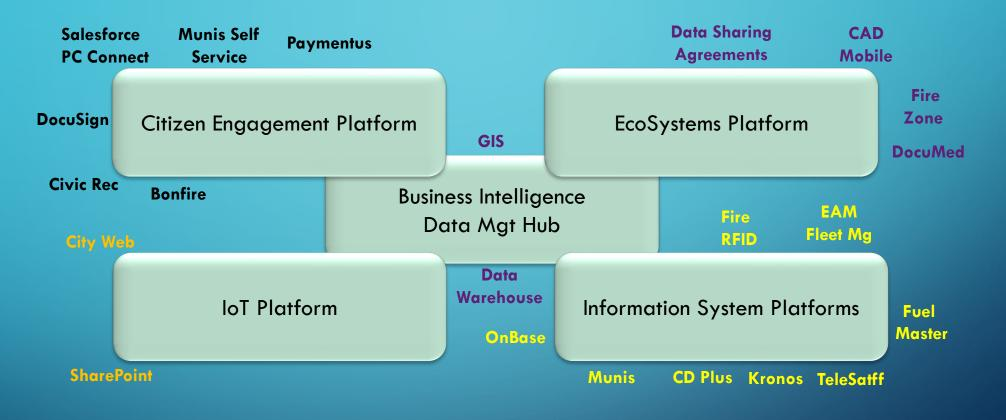
### PHASE THREE

Three

- Demonstrate Alignment to Strategic Priorities
- Propose Roadmap
- Set Next Steps & Future Governance

#### **CITY PRIORITIES ROADMAP GUIDELINES FUTURES** ■ Enhance & Expand Solution Choices Fit New Solutions Needs Citizen Experience Hybrid DGTP Model FIT/GAP Solution Choices (Fit 2 Purpose) Increase Efficiency & Set Two Year Road Map Access Enact Product Update Requirements **Develop Investment Plan** Ensure Security Greater Vendor Engagement Renew Every Two Years **Enhance Digital** Capabilities

### PALM COAST DIGITAL GOVERNMENT TECHNOLOGY PLATFORM



Gartner Recomm	ended Strategies
Multi-Application Platform Approach	Institute Cross Platform Technology Standards
Proactively Embed Application Functions in Cloud	Challenge Vendors To Interact with Other Applications

#### TIME DECISION MATRIX APPROACH

#### **Tolerate**

- ✓ Bonfire
- ✓ CAD
- ✓ Civic Rec
- Mobile

- ✓ Fuel
- ✓ Fire RFID
- Master
- ✓ CD Plus

#### Invest/Integrate

- \$ Salesforce \$ TeleStaff
- \$ ESRI/GIS \$ DocuSign
- \$ Kronos

#### New Tools

- \$ Business Intelligence
- \$ Data Warehouse Manger

#### Migrate/Modernize

- \$ Munis
- \$ Fire ESO
- \$ OnBase
- \$ SharePoint
- \$ Agenda Manager
- \$ Fire Scene
- Fleet Manager
  - (EAM)

#### Eliminate

- \$ DocUMed
- \$ Fire Zone
- \$ Fleet Manager

### **NEXT STEPS FOR MOVING FORWARD**

# LEADERSHIP CONCURRENCE

- Analysis Feedback
- City Council & Executive Leadership Support

# STRATEGIC DIRECTION

- Agreement on DGTP Future
- Set Direction & Priorities Short/Long Term

#### INVESTMENT PLANS

- Determine Fiscal Needs Short Term
- Fit/Gap Solutions for Long Term Fiscal Plans

### PROPOSED ROADMAP SEGMENT ACTIONS

# New Solutions & Next Phases

#### Solution Replacements

- Fire Applications
- Agenda Manager
- New Solutions
  - Business Intelligence
  - Data Warehouse
- Salesforce
  - Phase Two Palm Coast Connect

# Fit/Gap To Purpose Evaluations

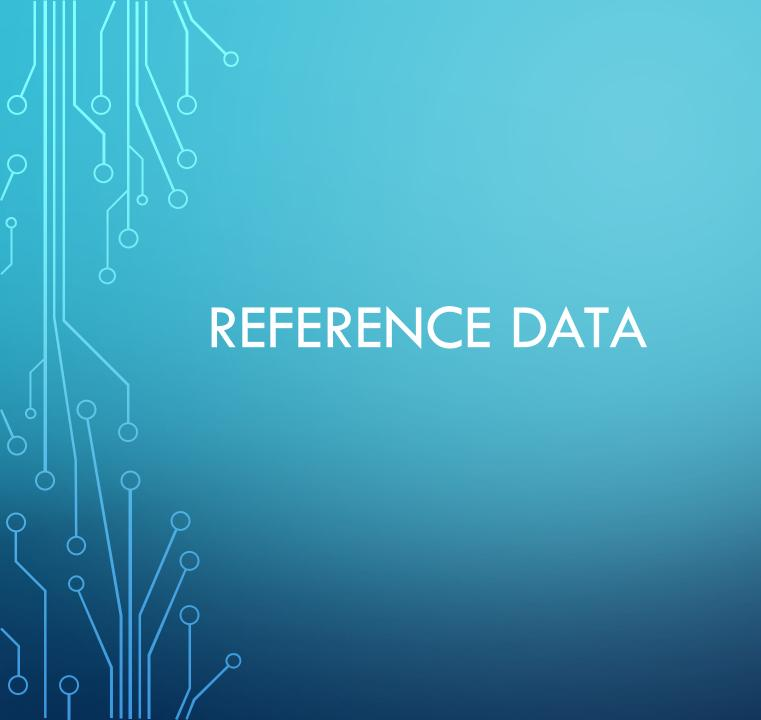
#### **Alignment Strategic Priorities**

- Munis VS Other Product Solutions
  - Self Service Modules
  - Fleet Management (EAM)
  - Cloud Based 311 Systems
  - HR Applicant Tracking
- SharePoint
  - Internal City Portal Fit To Purpose

#### Product Update Requirements

#### **Munis Actions**

- Advance Versions
- Obtain Foundational Modules
  - Tyler Content
     Management
  - Utility Billing
  - Evaluate Core Modules
     Not Implemented



# **ENTERPRISE PORTFOLIO COSTING DETAILS**

Software	Core Usage	Annual Cost	Renewal Date	
Red-Sky	911 Call Locates Traffic	1.6K	5/25/2019	
CAE Healthcare, Inc.	Fire - Mannequin Software	3.8K	11/2019	
DocuMed	Fire - Medical Records Software	13.2K	9/3/2019	
Fire RFID	Pilot Program (Quadmed)	7.5K	01/2020	
Fire Programs	Various Fire Applications	4.1K	10/22/2019	
FireZone Preplan	Fire Deployment Support	1K	10/01/2019	
Flagler Co. BOC	Public Safety Sfw Licensing for Dispatch	11.6K	02/2020	
TeleStaff	Fire Dept. Scheduling Application	3.2K	8/5/2019	
Blue Marble Global Mapper for GIS	GIS Mapping Software	1.5K	01/2020	
ESRI	Mapping and Geo Sfw (GIS)	50K	11/20/2019	
Salesforce	Carahsoft - Citizen Portal Sfw.	98K	01/2020	

Software	Core Usage	Annual Cost	Renewal Date
Bonfire	Procurement & Bidding	9K	2/27/2022
CDPlus	Permitting, Bldg, Comm Dev & Code Enf.	68K	9/30/2019
CivicRec (CivicPlus)	Parks & Req	10.3K	7/26/2019
CyberGolf	Golf Course Point of Sale System	1.5K	11/30/2019
DocuSign	Secure Document Signage	5K	4/27/2019
Engagement ProFX	Finance	2.4K	9/1/2019
Feul Master	Fuel Management/Usage Application	5.5K	10/01/2019
Kronos	Staff Work/Time Management App.	24.7K	11/1/2019
Land-FX	Building Depart Fax App	1.5K	10/01/2019
Munis	ERP - Core Business Functions	145K	01/2020
OnBase	Records Management	36K	11/1/2019
Portfolio Total		505K	

## OFFICE OPERATIONS PORTFOLIO COSTING DETAILS

Software	Core Usage	Annual Cost	Renewal Date
Adobe PDF	.pdf Doc Reader/Editor	20K	4/1/2019
Archive Social	Auto Archival of Social Media Accts.	4.8K	10/2/2019
Auto Desk/Auto Cad	DLT Solutions	5K	10/8/2019
Constant Contact	CRM Used by Mktg & Communications	2.7K	10/1/2019
Exclaimer	Email Sfw	1.1K	5/5/2021
GovQuote (SmartProcure)	Gov't Quote System for approved vendors	3K	10/24/2019
Jaguar	Check Processing	2.2K	11/30/2019
LogMeIn	Remote Control	6K	3/16/2020

Software	Core Usage	Annual Cost	Renewal Date
MSDS Online	Material Safety Data Sheets	2.2K	8/30/2019
Netmotion	Mobile VPN	7.8K	10/2019
ServiceDesk (ManageEngine)	IT Svc Desk Ticket Management	13.5K	8/23/2019
Target Solutions	Training Tracking LMS (Fire & City Wide)	47.6K	9/30/2019
WebEx	Conferencing	3.8K	12/12/2019
Verizon Fleet Monitoring GPS	Fleet Location Monitoring/Tracking	58K	10/1/2019
Konica/Pagescope	Printer scan/fax/print software	3.2K	4/1/2019
Portfolio Total		180.9K	

## INFRASTRUCTURE SUPPORT PORTFOLIO COSTING DETAILS

Software	Software Core Usage		Renewal Date
Inframap	Utility Infrastructure Mapping	9K	6/30/2019
Rockwell SCADA	Water Plant Control Unit Software	13.8K	1/30/2019
Sensus	Water Meter Wireless Reading	2K	10/24/2019
AppAssure	Data Backup Software	6.7K	9/1/2019
Barracuda	Spam Filter	3.3K	8/14/2019
Dell	SAN Maintenance Renewal	21.4K	03/2019
Genetec	Camera & Access Control	9K	8/31/2019
Virtual Machines	Virtual Machines Env	60K	Various
Patch Manager	Fiber Tracer	4.3K	8/2/2019

Software	Core Usage	Annual Cost	Renewal Date
Phone System	City Wide Phone System Mnt Cost	40.1K	June 2020
Teradici	Server Software	3K	8/28/2019
Thales	Data Security Software	3.5K	3/31/2019
Trend Micro	Anti-virus (replaces Kaspersky) 5.7K		1/10/2020
VMWare	Virtual Server Environment Software	13K	12/2019
Whats Up Gold	Server Monitoring	5.5K	5/20/2019
800 MHz Radios	Fire Radio Support	48K	10/01/2019
Portfolio Total		248.3K	

# APPLICATION FITNESS & VALUE RAW DATA

Application Fitness and Value Review - Gartner City of Palm Coast - ERP Application Portfolio Fitness Scale for Component Grading

Poor 3 Fair
Good

APPLICATION	MODULE		
Bonfire	Bid Management		
CD Plus	Building Permitting		
CDTIGS	Code Enforcement		
Civic Rec	Activities		
CIVIC NCC	Facilities		
Cyber Golf	Course Resr/Payment		
DocuSign	Secure Signage		
Fuel Master	Fuel Management		
Fleet Manager	Vehicle Repair/Tracking		
ESRI	City Wide GIS Mapping		
Kronos	Employee Time Rept		
Munis	Accts Payable		
	Accounts Receivable		
	Budget		
	Business License		
	Cashiering		
	Central Property		
	Department Functions		
	Employee Self Service		
	Fixed Assets		
	General Ledger		
	Human Resources/Ben		
	Meter Management		
	Procurement		
	Payroll		
	Transparency		
	Utility Billing		
	Work Flow		
	Work Orders		
OnBase	Document Imaging		
	Agenda Manager		
	Work Flow		
TeleStaff	Fire Employee Schedule		
Salesforce	CRM		
Flagler Cnt-CAD Mo	blie		
DocuMed			
Fire RFID			
FireZone PrePlan			
SharePoint	City Intranet		

Fit				
Mission Fit	Data Quality	Utilization	Future Role	Scoring Max 20
3	3	1	3	10
3	5	5	3	16
3	5	5	3	16
3	3	3	3	12
3	3	3	3	12
1	1	1	1	4
5	5	3	3	16
3	3	3	3	12
1	1	1	1	4
5	5	5	5	20
5	3	5	5	18
5	3	5	5	18
5	3	5	5	18
5	3	5	5	18
3	3	3	3	12
3	3	5	3	14
3	3	3	3	12
3	3	3	3	12
3	3	3	3	12
3	3	3	3	12
3	3	5	5	16
3	3	3	5	14
3	3	3	3	12
3	3	3	3	12
5	3	3	5	16
3	3	3	3	12
3	3	5	5	16
3	3	5	3	14
3	3	3	3	12
3	3	5	5	16
3	3	3	3	12
3	3	5	5	16
5	3	3	3	14
5	5	5	5	20
5	3	5	5	18
3	3	3	3	12
5	5	5	3	18
3	3	3	1	10
5	3	5	3	16

		5 G000			l	
	Оре	erational F	Risk			Γ
Complexity	Reliance of SME	Mnt Change Factor	Supportability	Availability & Cost Support	Scoring Max 25	
5	5	5	5	5	25	Г
3	5	3	3	3	17	1
3	5	3	3	3	17	ı
3	5	5	3	3	19	
3	5	5	3	3	19	
3	3	5	1	3	15	
5	5	5	5	5	25	
5	3	5	3	5	21	
1	1	5	3	5	15	
3	3	5	5	5	21	
3	3	5	3	3	17	
3	3	3	1	3	13	
3	3	3	1	3	13	
3	3	3	1	3	13	
3	3	3	1	3	13	
3	3	3	1	3	13	-
3	3	3	1	3	13	
3	3	3	1	3	13	-
3	3	3	1	3	13	
3	3	3	1	3	13	
3	3	3	1	3	13	-
3	3	3	1	3	13	-
3	3	3	1	3	13	L
3	3	3	1	3	13	-
3	3	3	1	3	13	-
5	3	3	1	3	15	-
3	3	3	1	3	13	-
3	3	3	1	3	13	ŀ
3	3	3	1	3	13	-
3	3	5	3	3	17	-
3	3	5	3	3	17	-
3	3	5	3	3	17	-
3	3	5	3	3	17	-
5	5	5	5	5	25	-
5	5	5	5	5	25	1
3	5		5	5	21	-
3	5	3	5	5	21	-
3	1	3	1	1	9	-
3	3	5	3	5	19	

	Technic	cal Risk		
Architectural Alignment	Base Tech Alignment	Extensibility & Scalability	Technical Execution	Max 20
5	5	3	5	18
3	3	3	3	12
3	3	3	3	12
3	3	3	5	14
3	3	3	5	14
1	1	1	3	6
5	5	5	5	20
1	3	1	5	10
1	1	1	3	6
5	5		3	18
3	5	5	5	16
1	1	3	3	8
1	1	3	3	8
1	1	3	3	8
1	1	3	3	8
1	1	3	3	8
1	1	3	3	8
1	1	3	3	8
1	1	3	3	8
1	1	3	3	8
1	1	3	3	8
1	1	3	3	8
1	1	3	3	8
1	1	3	3	8
1	1	3	3	8
3	1	3	5	12
1	1	3	3	8
1	1	3	3	8
1	1	3	3	8
5	3	3	3	14
3	3	3	3	12
3	3	3	3	12
5	5	3	5	18
5	5	5	5	20
5	5	5	5	20
3	3	5	3	14
5	5	5	5	20
1	1	1	1	4
3	3	3	3	12

	Cost			
License & Support Cost	Service, Mnt & Enhancement Cost	TALC Cost	Scoring Max 15	(Max 80)
5	5	5	15	68
3	3	3	9	54
3	3	3	9	54
5	5		15	60
5	5	5 5 5	15	60
3	5	5	13	38
5	5	5	15	76
5	5	5 5	15	58
5	5	5	15	40
3	3	3	9	68
3	3	3	9	60
3	3	3	9	48
3	3	3	9	48
3	3	3	9	48
3	3	3	9	42
3	3	3	9	44
3	3	3	9	42
3	3	3	9	42
3	3	3	9	42
3	3	3	9	42
3	3	3	9	46
3	3	3	9	44
3	3	3	9	42
3	3	3	9	42
3	3	3	9	46
3	3	3	9	48
3	3	3	9	46
3	3	3	9	44
3	3	3	9	42
3	3	3	9	56
3	3	3	9	50
3	3	3	9	54
3	3	3	9	58
3	5	5	13	78
5	5	5	15	78
5	5	3	13	60
5	5	5	15	74
1	1	1	3 7	26
1	3	3	7	54

# CURRENT APPLICATION SYSTEMS OVERVIEW

