The AL Series Air and Vacuum Valves

Sizes 1/2" thru 24" available Peripheral Guide System • Drip Tight Closure





Crispin Multiplex Manufacturing Co. • 600 Fowler Avenue • Berwick, PA 18603 • 1-800-247-VALV T: (570) 752-4524 • F: (570) 752-4962 • www.crispinvalve.com • info@crispinvalve.com



AL SERIES

2

Air and Vacuum Valves

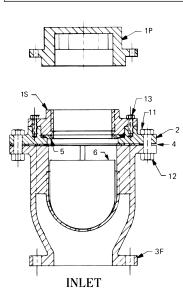
Crispin Air and Vacuum Valves

Valve Function

- Allows large quantities of air to be vented from systems being filled with liquid
- Features Vacuum
 Function

Features

- Meets AWWA C-512
- Peripheral guide system for unobstructed closure
- Drip tight closure
- Standard Buna-N seating material
- Available in sizes 1/2" thru 24"



With Stainless Steel Trim

he Crispin Air and Vacuum Unit, with its orifice the same diameter as its inlet, allows large quantities of air to be vented from systems being filled with liquid. The same holds true in reverse for vacuum conditions when the system is drained.

Its design is such that the velocity of air passing through the valve will not blow the float shut at normal design volumes. It will not close until the arrival of liquid in the valve, and will not open to vent accumulating air as long as the system is under pressure and in operation.

Air and Vacuum Valves are available with stainless steel floats and either standard top or protectop in sizes up to and including 24." All CRISPIN Air and Vacuum Valves also have guides which direct the float onto the seat upon closure. These guides are peripheral to the float, and fixed to the body or the cup and hanger assembly.

This peripheral guide system allows unobstructed closure because there are no guide bushings to collect dirt and then bind, and there are no shafts to bend or deform, which would prevent a drip tight seal.

Parts List for Air & Vacuum 1" – 24"

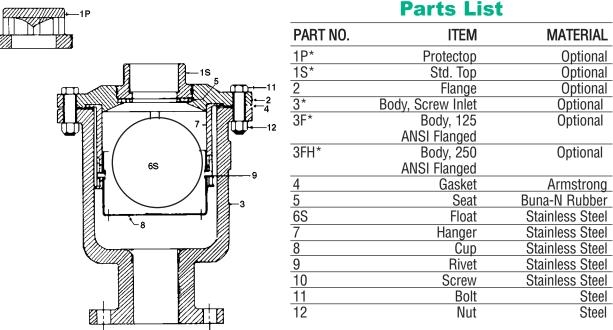
PART NO.	ITEM	MATERIAL (standard)
1S*	Тор	Cast Iron
1P*	Protectop	Cast Iron
2	Flange	Cast Iron
3	Body, Screwed	Cast Iron
3F*	Body, 125 (1"-4" Threaded)	Cast Iron
	ANSI Flanged	
3FH*	Body, 250 ANSI Flanged	Cast Iron
4	Gasket	Armstrong
5	Seat	Buna-N Rubber
6S	Float	Stainless Steel
11	Bolt	Steel
12	Nut	Steel
13	Bolt	Steel
14* (not s	hown)Domed Screened Hood	HRCQ Steel

* Part No.'s 1P, 1S, 3F, 3H and 14 are at customer's option For ease of maintenance, some of the above parts are provided as kits or assemblies. Note: Prices and Materials are Subject to Change Without Notice

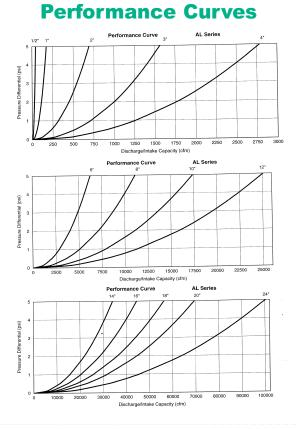
Air and Vacuum Valves

Crispin Air and Vacuum Valves

"A" Series With Bronze, Brass, Stainless Steel or Alloy Body



*Part No's 1P, 1S, 3, 3F and 3H are at customer's option. **For ease of maintenance, some of the above parts are provided as kits or assemblies. ***Note: Prices and Materials are Subject to Change Without Notice



All CRISPIN Air and Vacuum Valves have standard Buna-N seating material with a Shore durometer of 70-80. This standard seat allows drip tight closure beyond 4-5 PSIG. Occasionally, a gravity system operates at pressures less than 10 PSIG. These applications require a soft seating material which will prevent leakage down to 2 PSIG. This soft seating material should not be applied to systems with operating pressures greater than 50 PSIG, or high pressure leaks may occur around the seat.



AL SERIES

Air and Vacuum Valves

Crispin Air and Vacuum Valves

MODEL INLET OUTLET TRIM HEIGHT WIDTH WEIGHT (lbs) IBBT A5 1/2" NPT 1/2" NPT 4 7/8" 4 3/4" 7 AL10 1" NPT 1" NPT S/S 6 1/8" 6 1/4" 16 AL20 2" NPT 2" NPT S/S 9 1/2" 8 3/4" 42 AL21 2" 125# Flg. 2" NPT S/S 13 1/8" 8 3/4" 48 AL 22 2" 250# Flg. 2" NPT S/S 13 3/8" 8 3/4" 48 92 AL30 3" NPT 3" NPT S/S 11 5/8" 11 1/2" AL31 3" 125# Flg. 3" NPT S/S 15 3/4" 11 1/2" 112 AL32 3" 250# Flg. 3" NPT S/S 15 15/16" 11 1/2" 120 AL40 4" NPT 4" NPT S/S 14 1/2" 14" 154 AL41 4" 125# Flg. 4" NPT S/S 17 5/16" 14" 170 AL42 4" 250# Flg. 4" NPT S/S 17 13/16" 181 14" AL61 6" 125# Flg. 6" NPT S/S 15 13/16" 15" 174 AL62 6" 250# Flg. 6" NPT S/S 16 1/4" 15" 195 AL81 8" 125# Flg. 8" NPT S/S 18 1/16" 17 3/4" 265 AL82 8" 250# Flg. 8" NPT S/S 17 3/4" 295 18 9/16" AL101 10" 125# Flg. 10" NPT S/S 22 1/16" 21" 500 AL102 10" 250# Flg. 10" NPT S/S 22 3/4" 21" 550 12" hooded AL121 12" 125# Flg. S/S 28 1/2" 28" 725 AL122 12" 250# Flg. 12" hooded S/S 30" 28" 778 AL141 14" 125# Flg. 14" hooded S/S 31 1/2" 30" 970 AL142 14" 250# Flg. 14" hooded S/S 32 1/4" 30" 1,157 AL161 16" 125# Flg. 16" hooded S/S 1,025 36 1/2" 32 3/4" AL162 16" 250# Fla. 16" hooded S/S 37 1/2" 32 3/4" 1,115

Air and Vacuum Valve Detail*

Crispin valves are hydrostatically tested at 150% of their maximum working pressure. *Consult factory for sizes above 16".



Δ AL

Crispin Valve, 600 Fowler Ave., Berwick, PA 18603 • 1-800-AIR-VALV • T: (570) 752-4524 • F: (570) 752-4962 • WWW.CRISPINVALVE.COM • info@crispinvalve.com

1/2" Air & Vacuum Valve

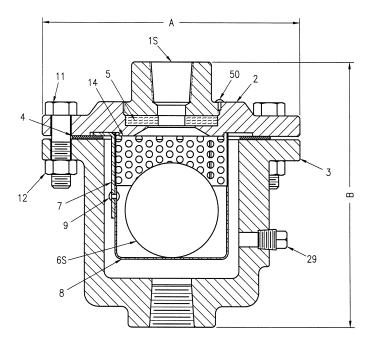
Manufactured in compliance with ANSI/AWWA C512

Date: October, 2001

Specifications

Air & Vacuum Valve(s) shall be installed at high points in the main line or as directed by the engineer to release the air in the main during filling, or allow it to enter the system when draining, or when the system is subject to negative pressure.

The valve(s) shall operate by sealing the Buna-N rubber outlet seat with a peripheral float as the liquid enters the valve chamber to raise the float. All Crispin Valves are hydrostatically tested at 150% of their maximum working pressure.



Size Specifications

MODEL	INLET SIZE	OUTLET SIZE	Α	В	WEIGHT
A5	1/2" NPT	1/2" NPT	4.75	5.00	8

1/2"—The valve(s) shall be constructed with a cast iron body, and top flange with stainless steel and shall have a______" NPT screwed inlet and outlet, or ANSI Class (125, 250) flanged inlet with NPT screwed outlet. The peripheral guided float shall be stainless steel.

The valve(s) shall be Crispin Model ______, as manufactured by Crispin-Multiplex Manufacturing Co., Berwick, PA.

Option: A vent cap shall be supplied to prevent debris from entering the outlet of the valve.

Option: [Where pressures are greater than 300 PSIG.] the valves shall be ANSI Class

______flanged inlet connection and shall have a (steel, stainless steel, or ductile iron) body, top and inlet flange.

Standard operating pressure for Crispin Air Valves is 20 to 150 PSIG. Please check one of the following if your operating needs differ:

_____ 2 to 40 PSIG _____ 151 to 300 PSIG

Air & Vacuum Parts List

ITEM	DESCRIPTION	MATERIAL	ASTM
1S	ТОР	CAST IRON	A126 CL. B
2	FLANGE	CAST IRON	A126 CL. B
3	BODY	CAST IRON	A126 CL. B
4	GASKET	ARMSTRONG N—8092	N/A
5	SEAT	BUNA—N RUBBER	D2000
6S	FLOAT	STAINLESS STEEL	A240
7	HANGER	STAINLESS STEEL	A240
8	CUP	STAINLESS STEEL	A240
9	RIVET	STAINLESS STEEL	A582
11	BOLT	STEEL	A307
12	NUT	STEEL	A563
14	DIFFUSER	STAINLESS STEEL	A240
29	PLUG	BRASS	B505
50	INTERFERENCE PIN	STAINLESS STEEL	A582



Crispin Valve, 600 Fowler Ave., Berwick, PA 18603 • 1-800-AIR-VALV • T: (570) 752-4524 • F: (570) 752-4962 • WWW.CRISPINVALVE.COM • info@crispinvalve.com

5 AL



1"-4" Air & Vacuum Valve

Manufactured in compliance with ANSI/AWWA C512

Date: October, 2001

Specifications

Air & Vacuum Valve(s) shall be installed at high points in the main line or as directed by the engineer to release the air in the main during filling, or allow it to enter the system when draining, or when the system is subject to negative pressure.

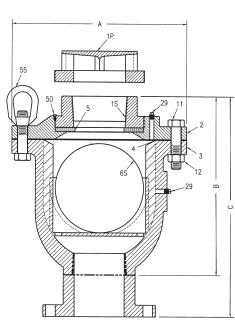
The valve(s) shall operate by sealing the Buna-N rubber outlet seat with a peripheral float as the liquid enters the valve chamber to raise the float. All Crispin Valves are hydrostatically tested at 150% of their maximum working pressure.

1"-4"—The valve(s) shall be constructed with a cast iron body, and top flange with stainless steel trim, and shall have a______" NPT screwed inlet and outlet, or ANSI Class (125, 250) flanged inlet with NPT screwed outlet. The peripheral guided float shall be stainless steel.

The valve(s) shall be Crispin Model______, as manufactured by Crispin-Multiplex Manufacturing Co., Berwick, PA.

Option: A protectop shall be supplied to prevent debris from entering the outlet of the valve.

Option: [Where pressures are greater than 300 PSIG.] the valves shall be ANSI Class_______flanged inlet connection and shall have a (steel, stainless steel, or ductile iron) body, top and inlet flange.



Standard operating pressure for Crispin Air Valves is 20 to 150 PSIG. Please check one of the following if your operating needs differ: 2 to 40 PSIG

_____ 2 to 40 PSIG

Size Specifications

MODEL	INLET SIZE	OUTLET SIZE	Α	В	С	WEIGHT
*AL10	1" NPT	1" NPT	6.25	6.25		16
AL20	2" NPT	2" NPT	8.75	9.75		44
**AL21	2" 125# FLG	2" NPT	8.75		13.25	50
**AL22	2" 250# FLG	2" NPT	8.75		13.50	52
AL30	3" NPT	3" NPT	11.50	11.75		92
AL31	3" 125# FLG	3" NPT	11.50		15.75	112
AL32	3" 250# FLG	3" NPT	11.50		16.00	120
AL40	4" NPT	4" NPT	14.00	14.50		154
AL41	4" 125# FLG	4" NPT	14.00		17.50	170
AL42	4" 250# FLG	4" NPT	14.00		18.00	181

* Protectop not available ** Includes ANSI CL. 125 or 250 companion FLG & NPL *** Parts are interchangeable and optional at customer's request

Air & Vacuum Parts List

ITEM	DESCRIPTION	MATERIAL	ASTM
***1S	ТОР	CAST IRON	A126 CL. B
**1P	PROTECTOP	CAST IRON	A126 CL. B
2	FLANGE	CAST IRON	A126 CL. B
3F	BODY	CAST IRON	A126 CL. B
4	GASKET	ARMSTRONG N—8092	N/A
5	SEAT	BUNA—N RUBBER	D2000
6S	FLOAT	STAINLESS STEEL	A240
11	BOLT	STEEL	A307
12	NUT	STEEL	A563
29	PLUG	BRASS	B505
50	INTERFERENCE PIN	STAINLESS STEEL	A582
55	EYE BOLT	STEEL	A563

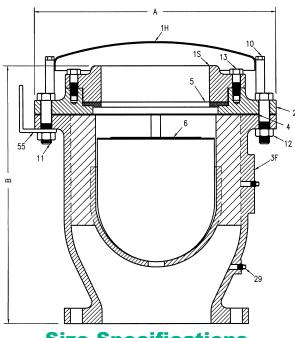
6"-10" Air & Vacuum Valve

Manufactured in compliance with ANSI/AWWA C512

Date: October, 2001



Specifications



Size Specifications

MODEL	INLET SIZE	OUTLET SIZE	Α	В	WEIGHT
AL61	6" 125# FLG	6" NPT	15.00	16.00	174
AL62	6" 250# FLG	6" NPT	15.00	16.25	197
AL81	8" 125# FLG	8" NPT	17.75	18.25	265
AL82	8" 250# FLG	8" NPT	17.75	18.75	295
AL101	10" 125# FLG	10" NPT	21.25	22.25	500
AL102	10" 250# FLG	10" NPT	21.25	22.75	550

Air & Vacuum Valve(s) shall be installed at high points in the main line or as directed by the engineer to release the air in the main during filling, or allow it to enter the system when draining, or when the system is subject to negative pressure.

The valve(s) shall operate by sealing the Buna-N rubber outlet seat with a peripheral float as the liguid enters the valve chamber to raise the float. All Crispin Valves are hydrostatically tested at 150% of their maximum working pressure.

6"-10"-The valve(s) shall be constructed with a cast iron body, and cover flange, stainless steel trim and and shall be ANSI Class (125, 250) flanged inlet.

The valve(s) shall be Crispin Model as manufactured by Crispin-Multiplex Manufacturing Co., Berwick, PA.

Option: A protectop shall be supplied to prevent debris from entering the outlet of the valve.

Option: [Where pressures are greater than 300 PSIG.] the valves shall be ANSI Class flanged inlet connection and shall have a (steel, stainless steel, or ductile iron) body, top and inlet flange.

Standard operating pressure for Crispin Air Valves is 20 to 150 PSIG. Please check one of the following if your operating needs differ:

2 to 40 PSIG

151 to 300 PSIG

Air & Vacuum Parts List

ITEM	DESCRIPTION	MATERIAL	ASTM
1H	HOOD	HRCQ STEEL	N/A
1S	ТОР	CAST IRON	A126 CL. B
2	FLANGE	CAST IRON	A126 CL. B
3F	BODY	CAST IRON	A126 CL. B
4	GASKET	ARMSTRONG N—8092	N/A
5	SEAT	BUNA—N RUBBER	D2000
6	FLOAT	STAINLESS STEEL	A240
10	BOLT	STEEL	A307
11	BOLT	STEEL	A307
12	NUT	STEEL	A563
13	BOLT	STEEL	A307
29	PLUG	BRASS	B505
55	LUG	STEEL	A36

Crispin Valve, 600 Fowler Ave., Berwick, PA 18603 • 1-800-AIR-VALV • T: (570) 752-4524 • F: (570) 752-4962 • WWW.CRISPINVALVE.COM • info@crispinvalve.com

7 AL



12"-24" Air & Vacuum Valve

Manufactured in compliance with ANSI/AWWA C512

Date: October, 2001

Specifications

Air & Vacuum Valve(s) shall be installed at high points in the main line or as directed by the engineer to release the air in the main during filling, or allow it to enter the system when draining, or when the system is subject to negative pressure.

The valve(s) shall operate by sealing the Buna-N rubber outlet seat with a peripheral float as the liquid enters the valve chamber to raise the float. All Crispin Valves are hydrostatically tested at 150% of their maximum working pressure.

12"-24"-The valve(s) shall be constructed with a cast iron body, cover flange, and stainless steel trim, and shall be______ANSI Class (125, 250) flanged inlet.

The valve(s) shall be Crispin Model_____, as manufactured by Crispin-Multiplex Manufacturing Co., Berwick, PA.

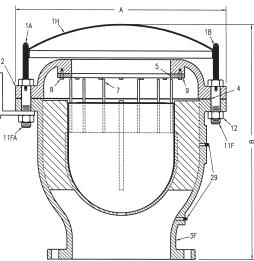
Option: A hood shall be supplied to prevent debris from entering the outlet of the valve.

Option: [Where pressures are greater than 300 PSIG.] the valves shall be ANSI Class_______flanged inlet connection and shall have a (steel, stainless steel, or ductile iron) body, top and inlet flange.

Standard operating pressure for Crispin Air Valves is 20 to 150 PSIG. Please check one of the following if your operating needs differ: _____ 2 to 40 PSIG _____ 151 to 300 PSIG

Size Specifications

MODEL	INLET SIZE	OUTLET SIZE	Α	В	WEIGHT
AL121	12" 125# FLG	12"	28.00	28.50	725
AL122	12" 250# FLG	12"	28.00	30.00	778
AL141	14" 125# FLG	14"	30.00	31.50	970
AL142	14" 250# FLG	14"	30.00	32.25	1157
AL161	16" 125# FLG	16"	32.75	36.50	1093
AL162	16" 250# FLG	16"	32.75	37.50	1276
AL181	18" 125# FLG	18"	35.00	44.50	1725
AL182	18" 250# FLG	18"	35.00	46.50	1925
*AL201	20' 125# FLG	20"	43.00	72.00	2625
*AL202	20" 250# FLG	20"	43.00	74.00	2773
	24" 125# FLG	24"	51.00	76.25	3474
*AL242	24" 250# FLG	24"	51.00	78.75	3559



* Please consult factory for details.

Air & Vacuum Parts List

ITEM	DESCRIPTION	MATERIAL	ASTM
1H	HOOD	HRCQ STEEL	N/A
1A	STUD	STEEL	A307
1B	FLANGE NUT	STEEL	A563
2F	FLANGE	CAST IRON	A126 CL. B
3F	BODY	CAST IRON	A126 CL. B
4	GASKET	ARMSTRONG N—8092	N/A
5	SEAT	BUNA—N RUBBER	D2000
6	FLOAT	STAINLESS STEEL	A240
7	FLOAT ROD GUIDE	STAINLESS STEEL	A582
8	SEAT BOLTS	STAINLESS STEEL	A193
9	WASHER	STAINLESS STEEL	A240
11F	BOLT	STEEL	A307
11FA	BOLT	STEEL	A307
12	NUT	STEEL	A563
29	PLUG	BRASS	B505
55	LUG	STEEL	A36