

NATIONAL ASIAN PACIFIC CENTER ON AGING

The Asian American and Pacific Islander (AAPI) Aging Population

Presented by Heather Chun, MSW Director of Technical Assistance

National Resource Center on AAPI Aging



National Resource Center on AAPI Aging

The National Resource Center on AAPI Aging is the first and only technical assistance resource center with a goal of improving both access to, and the quality of long-term services and supports for Asian American and Pacific Islander (AAPI) older adults.



National Resource Center on AAPI Aging

Through technical assistance, training, and educational resources, the National Resource Center on AAPI Aging works with aging organizations to accomplish this goal, thereby improving the quality of life of AAPI older adults nationwide.

http://napca.org/resource/



Why Prioritize AAPI Cultural Competency?

- Population increasing and diversifying
- Increase satisfaction, improve health outcomes, and strengthen service equity
- Increase awareness, competence, and confidence
- Efficient spending/ resource allocation
- Stronger organizational viability for grants and contracts
- Protecting your organization from liability
- Meeting state and federal requirements



Cultural competence is a quality indicator of I&R/A services and a requirement of the Older Americans Act (OAA)



Content

Section 1: Key Terms

Section 2: AAPI Older Adult Demographics

Section 3: AAPI Culture

Supports & Resources for I&R/A Professionals

Section 5: Key Takeaways and Next Steps

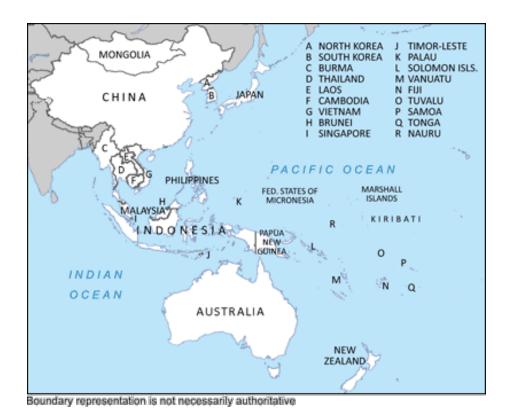


Section 1 Key Terms



Key Terms

- Cultural Competence
- Cultural Humility
- Linguistic Competence
- AAPI
 - Asian American
 - Native Hawaiian and Pacific Islander





Section 2 AAPI Older Adult Demographics



AAPIs are the fastest growing minority group in the US...



Geographic Distribution of AAPI 60+ Growth Rate¹

Top States (# Persons)		Top States (Percent)	
California	328k	North Dakota	116%
New York	83k	Montana	102%
Texas	63k	South Dakota	90%
New Jersey	44k	Vermont	88%
Florida	40k	North Carolina	87%
Illinois	37k	Tennessee	86%
Washington	33k	Georgia	83%
Hawaii	29k	Florida	82%
Virginia	27k	Wyoming	81%
Maryland	20k	Indiana	80%
Georgia	20k	Texas	80%



Between 2010 and 2030, the AAPI older adult population is projected to increase by 145%¹



Section 3 AAPI Families and Culture



Disclaimer

- Using cultural-based generalizations
- We are **not** asking you to profile or stereotype
- Each AAPI subgroup differs in sociocultural traits
- Individuals will deviate from these cultural norms.



AAPI Families and Culture

Filial Piety (noun) the important virtue and primary duty of respect, obedience, and care for one's parents and elderly family members.





Section 4 Barriers to Accessing Long-Term Services and Supports & Resources for I&R/A Professionals



The Older American's Act of 1965, as amended, requires states to give preference to older adults with the greatest economic and social need.

Targeting requires states to prioritize older adults who are minorities, low-income, and also those with Limited-English proficiency (LEP).

Although these provisions exist, **AAPI older** adults do not have equitable access to the services and supports they need.



In 2013, 3% of AAPI older adults received Older Americans Act, Title III services nationally²




Limited English Proficiency (LEP)

- Individuals who do not speak English as their primary language and who have a limited ability to read, write, speak or understand English, may be limited English proficient.
- LEP is also defined as a person's selfassessed ability to speak English less than "Very Well".

NATIONAL ASIAN PACIFIC CENTER ON AGING

In 2010, only 15% of **AAPI older** adults spoke **English** at $home^{1}...$



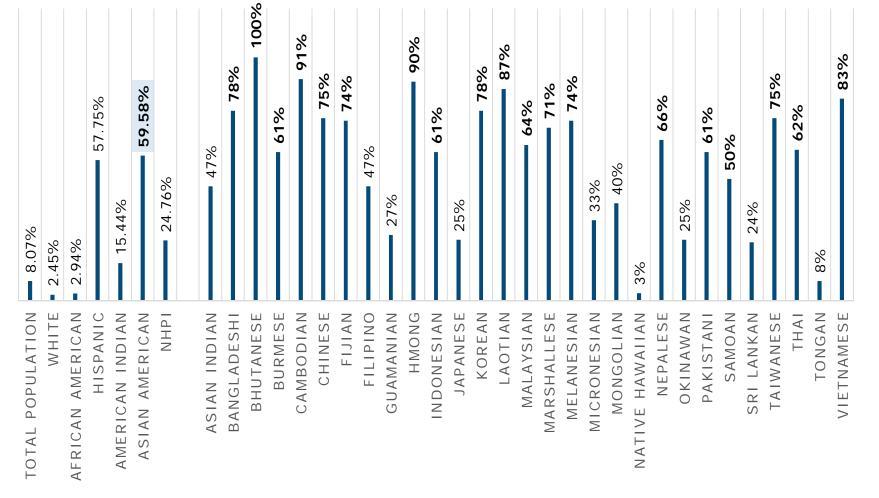


More than 2 out of every 3

Chinese, Korean, Vietnamese, Laotian, Hmong, Fijian, Marshallese, Nepalese, Taiwanese, Bangladeshi, and Burmese older adults **are LEP**¹



Limited English Proficiency (LEP) of Older Adults (65+)¹





Resources for I&R/A Professionals:

Interpreters

- Fact Sheet: 4 Strategies to Identify an Interpreter <u>http://napca.org/resource/national-resource-center-on-aapi-aging-3/</u>
- AAPI- Serving Community-Based Organizations
- Local Universities
- National, Regional and State Interpreter Associations
 - <u>https://www.lep.gov/interp_translation/trans</u> <u>interpret.html</u>

NATIONAL ASIAN PACIFIC CENTER ON AGING

Resources for I&R/A Professionals:

- Translation of Resources
 - American Translation
 Association
 <u>http://www.atanet.org/</u>
- Environmental Scan... many resources exist!
 - Example -----→
 - Appendix B

alzheimer's R association





Strengthening Community-Based Services for Asian American and Pacific Islanders Affected by Dementia





Immigration Status

- Not recognized as a vulnerability factor for Title III services
- 80% of AAPI elders are immigrants¹



More than 2 out of 3

Chinese, Filipino, Korean, Vietnamese, Asian Indian, Bangladeshi, Burmese, Indonesian, Nepalese, Pakistani, Taiwanese, and Thai older adults

are immigrants¹



Resources for I&R/A Professionals:

- Community-Based Organizations
- Department of Justice List of Pro Bono Legal Service Providers: <u>https://www.justice.g</u> <u>ov/eoir/list-pro-bono-</u> <u>legal-service-</u> providers





"Having... folks on the Vietnamese side – friends, family, people [my Mom] interacts with – not understand [Alzheimer's] disease, but then on the other side, having the system – the mainstream providers – not understand [our] cultural needs, it's like this double whammy and it's exhausting to be [a caregiver] in the middle."

GAPS: <u>https://vimeo.com/268811803/6745380c62</u> A short film by Peter Trinh, an independent filmmaker and documentarian in Seattle, Washington



How Culture Impacts AAPI Communication and Engagement

- AAPI older adults may:
 - Be reluctant to complain or ask for clarification
 - Value group consensus more so than other ethnically-diverse families
 - Prioritize family harmony, and fear "family shame"
 - Vary in level of acculturation
 - Be impacted by historical trauma



Communication and Engagement Strategies

- Build trust by prioritizing culture!
- Establish the professional's role and assume authority
- Self-disclose to build social/ cultural connection



Communication and Engagement Strategies

Tips to help comprehension:

- Notify LEP AAPI clients of availability of inlanguage services.
- Use open-ended questions.
- Be attentive to non-verbal cues.
- Check for understanding regularly.



Section 5 Key Takeaways and Next Steps



When Working With AAPI Older Adults...

- Remember that cultural identity impacts communication and engagement
- Utilize person-centered approaches
- Build trust by prioritizing culture
- Include AAPI older adults and the communities that support them (i.e. community-based organizations, community leaders)



Commit to Cultural Humility!

- NASUAD IO Course, Strengthening Cultural Competence in I&R/A Work with AAPI Older Adults <u>http://www.nasuadiq.org</u>
- Stanford University self-paced, ethnogeriatric cultural competence training for care of several AAPI populations

http://geriatrics.stanford.edu/ethnomed.html

 The National Resource Center on AAPI Aging <u>www.napca.org/resource</u>



Thank You!



References

- 1. U.S. Census Bureau. (2010). 2010 Census. February 2016.
- 2. Administration for Community Living. (2013). *Aging Integrated Database: State Program Reports Custom Tables.* August 2016.



Please complete the evaluation to help us strengthen our TA!

https://www.surveymonkey.com/r/KV3XRRP



Contact Us For Technical Assistance

National Resource Center on AAPI Aging

A Technical Assistance Resource Center Partially Funded by the U.S. Administration on Community Living

> www.napca.org/resource 202-624-1221 heatherc@napca.org