

# The Deep End: Serious, Violent, Chronic Female Offenders

# Data Report, SFY 2017

(July 1, 2016-June 30, 2017)

Released March 2018

**Primary Author: K. Nesteby, Executive Officer** Contributor: J. Regula, Statistical Research Analyst

> Iowa Department of Human Rights, Division of Criminal & Juvenile Justice Planning Steve Michael, Administrator 321 E. 12th Street Des Moines, Iowa 50319 (515) 242-5823 https://humanrights.iowa.gov



This report was made possible through the US Office of Juvenile Justice and Delinquency Prevention (OJJDP) Part B of Title II, under 42 USC 5631-5633, 5781. Points of view or opinions expressed in this report are those of the Division of Criminal and Juvenile Justice Planning, and do not necessarily reflect official positions of OJJDP or the U.S. Department of Justice.



## The Deep End: Serious, Violent, Chronic Female Offenders Data Report, SFY 2017 (July 1, 2016-June 30, 2017)

This report contains a variety of data regarding females under the supervision of Juvenile Court who would have been eligible for placement in a state training school (STS) setting in accordance with Iowa Code §232.52(2) between July 1, 2016 and June 30, 2017. It is intended to further contribute to informed decision-making related to this population of young women to ensure they receive appropriate, female-responsive services and supervision while providing for public safety.

It is also intended that a similar data report will be produced periodically, as resources allow.

## BACKGROUND

In February 2017, the Iowa Girls Justice Initiative (IGJI) planning group, an Ad Hoc committee of the Iowa Task Force for Young Women (ITFYW), issued a report, *Serious, Violent and Chronic Juvenile Female Offenders: Service and System Recommendations for Iowa,* which detailed recommendations related to females who have serious, violent and chronic offense histories in Iowa. The full report can be found at the following link:

#### https://humanrights.iowa.gov/criminal-juvenile-justice-planning/females-and-juvenile-justice

For purposes of the IGJI planning group, "serious, violent and chronic" related back to eligibility for placement in a state training school setting as defined in Iowa Code 232.52(2), regardless of whether a placement occurred. Although the IGJI planning group recommended this section of Iowa Code be revisited to "ensure that the eligibility criteria are suitably narrow and appropriate for only serious, violent and chronic offenders," it is currently the agreed upon standard for youth who have exhausted the options available in the juvenile justice system and are the greatest risk to public safety.

The ITFYW, a sub-committee of the Juvenile Justice Advisory Council (JJAC), served as the collaborative core for the IGJI Ad Hoc committee and expanded its membership to include a broader range of juvenile justice system officials and stakeholders necessary to the development of the recommendations. The ITFYW and JJAC have continued to pursue implementation of the IGJI recommendations. An abbreviated list of the IGJI recommendations can be found in Appendix H.

The Deep End: Serious, Violent and Chronic Female Offenders Data Report is also a continuation of that work.

# Table of Contents

ackground	<u>)</u>
election process	5
ohort	5
Females Who Met 3 of 4 STS Eligibility Criteria and Which Criteria Were Met	7
emographics	7
Race/Ethnicity Age at End of Period	7
lisk	3
Age at Time of First Complaint	
ervices and Placements	)
Number of Services and Placements Received	) )
upervision1	1
Number of Informal Agreements	1
Total Number of Complaints Received       12         Total Number of Complaints by Race/Ethnicity       12         Highest Charge in First Complaint       13         Race/Ethnicity and Total Number of Felony Charges       14         Race/Ethnicity and Highest Offense Severity ever Received       15         Charge Type and Volume       14         Race/Ethnicity and Number of Violent Charges       14         Race/Ethnicity and Number of Property Charges       14	2 3 3 1 1
Race/Ethnicity and Number of Property Charges14 Race/Ethnicity and Number of Drug Charges	

Race/Ethnicity and Number of Public Order Charges15
Top Five Charge Sub Types by Race/Ethnicity15
Detention and Shelter Care16
Number of Detention Holds and Shelter Care Placements16
Total Time Spent in Detention and Shelter Care16
Group Care and Psychiatric Medical Institutes for Children (PMIC)17
Number of Group Care and PMIC Placements17
Total Time Spent in Group Care and PMIC Placements17
Adult Waivers and Adult Charges
Race/Ethnicity and Waiver to Adult Court
Number of Adult Charges
STS Eligible Females with Adult Charges by Waiver Status and Total Number of Juvenile Charges
STS Eligible Females with Adult Charges by Waiver Status and Race/Ethnicity
Key Findings
Appendices
Appendix A: Case Processing Definitions21
Appendix B: Additional Risk Related Data
Appendix C: Additional Service and Placement Related Data
APPENDIX D: Additional Supervision Related Data
APPENDIX E: Additional Complaint and Charge Data
APPENDIX F: Additional Detention and Shelter Care Data
APPENDIX G: Additional Group Care and PMIC Data
Appendix H: Serious, Violent and Chronic Juvenile Female Offenders: Service and System
Recommendations for Iowa, from the February 2017 Iowa Girls Justice Initiative Report

## **SELECTION PROCESS**

The data for all girls who were receiving services during state fiscal year 2017 (July 1, 2016-June 30, 2017) was examined to determine if the criteria for a deep end girl was met. The criteria used were developed to closely reflect IA Code §232.52.

#### IA Code §232.52(2)

e. An order transferring the guardianship of the child, subject to the continuing jurisdiction and custody of the court for the purposes of section 232.54, to the director of the department of human services for purposes of placement in the state training school or other facility, provided that the child is at least twelve years of age and the court finds the placement to be in the best interests of the child or necessary for the protection of the public, and that the child has been found to have committed an act which is a forcible felony, as defined in section §702.11, or a felony violation of §124.401 or §707, or the court finds any three of the following conditions exist:

(1) The child is at least fifteen years of age and the court finds the placement to be in the best interests of the child or necessary to the protection of the public.

(2) The child has committed an act which is a crime against a person and which would be an aggravated misdemeanor or a felony if the act were committed by an adult.

(3) The child has previously been found to have committed a delinquent act.

(4) The child has previously been placed in a treatment facility outside the child's home or in a supervised community treatment program established pursuant to §232.191, subsection 4, as a result of a prior delinquency adjudication.

The Case Initiation Date, Disposition Status, Disposition Status Date, Case Reopen Dates Milestone status and Milestone status date from the Justice Data Warehouse (JDW) were examined to determine whether a person had an open Juvenile Court Services case<sup>1</sup>. Records were ordered by case id, case initiation date and disposition status date and then records were walked through to identify episodes. For example, consider the following two records:

Case Initiation Date	Disposition Status Date	Case Reopen Date
1/1/2016	6/1/2016	1/1/2017
1/1/2016	5/1/2017	null

The case was first opened on January first of 2016 and closed on June first of the same year. It was reopened on January first of 2017 and closed again on May first of 2017. This person had two episodes of service one from 1/1/2016 to 6/1/2016 and a second from 1/1/2017 to 5/1/2017. Once the episodes were created by Case Identification number, they were examined to determine if they should be eliminated due to data entry errors. This process was able to identify approximately 7,000 service episodes, regardless of gender, during SFY 2017. A youth may be counted more than once if one episode ended and another one started in the fiscal year.

<sup>&</sup>lt;sup>1</sup> After additional review and coordination with JCS staff it was determined that the original selection process used for the report of the same name released January 2018 was not properly accounting for cases that were still open at the end of the fiscal year.

Once the universe of active service cases was determined, data was examined to see if the criteria established in Iowa Code §232.52(2) were met. Both the universe determination and the meeting of the requirements for inclusion are approximations because the data does not explicitly identify which criteria are met; instead they are inferred from the data.

Criteria 1: Youth was 12 or older and was found to have committed a forcible felony<sup>2</sup> during SFY2017.

- a. The complaint had to have occurred during the reporting period (SFY2017).
- b. The child had to have been 12 or older at the time of the complaint.
- c. The child had to have been convicted of a forcible felony.

Criteria 2: Youth met three out of four of the following:

- a. IA Code  $\S_{232.52(2)(1)}$  The youth was 15 years of age or older at some point during SFY2017 and under age 18 at the beginning of the period.
- b. IA Code §232.52(2)(2) The youth was adjudicated of an aggravated misdemeanor or higher and offense type= "Violent" or Offense subtype= "Weapon".<sup>3</sup>
- c. IA Code  $\S_{232.52(2)(3)}$  The youth had at least 2 separate adjudications .
- d. IA Code §232.52(2)(4) The youth was placed in a treatment facility during a prior episode of service or the child was placed in two separate treatment facilities during the current episode of services. Group care, hospitals, PMIC's, the highly structured program, and the Boys or Girls State training school were all considered treatment facilities.

## **COHORT**

All data included in this report represent a cohort of 68 young women under juvenile court jurisdiction determined to be eligible for placement in a state training school setting, as outlined in Iowa Code §232.52 (2), between July 1, 2016 and June 30, 2017. It is important to note that the process by which this cohort was identified has been improved for accuracy and cannot be directly compared to previous years data related to state training school eligibility. Additionally, for comparison, approximately 450 males<sup>4</sup> were identified using the same criteria during the same time frame.

Of the 68 girls identified in this cohort as eligible for placement in a state training school setting, five met the "at least 12 years of age + forcible felony" criteria as noted in the Iowa Code section above. The remaining 63 girls met at least three of the four criteria enumerated in that same Code section. Sixteen of those 63 girls met all four criteria (with one dually represented in the "at least 12 years of age + forcible felony" group). The remaining 48 met three out of four criteria. The criteria met by that group of 48 is as follows:

<sup>&</sup>lt;sup>2</sup> https://www.legis.iowa.gov/docs/code/702.11.pdf

<sup>&</sup>lt;sup>3</sup> In the report of the same name released in January 2018, any conviction of aggravated misdemeanor or above was included. CJJP included weapons offenses due to concerns for public safety.

<sup>&</sup>lt;sup>4</sup> The cohort of males still requires validation.

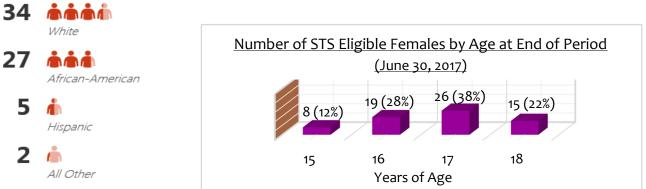
Code Criteria	Number of Females Who Met Criteria (N=48)
At least 15 years of age	48
Aggravated misdemeanor or higher against a person	15
Previously adjudicated delinquent	37
Prior placement	44

Females Who Met 3 of 4 STS Eligibility Criteria and Which Criteria Were Met

Unless otherwise noted, all data included in this report were extracted in November 2017 for the July 1, 2016 - June 30, 2017 time frame from the Iowa Justice Data Warehouse, a repository of key criminal justice data, from the Iowa Court Information System (ICIS). ICIS is the Iowa Judicial Branch case management system containing both adult and juvenile case information.

## **DEMOGRAPHICS**

Number of STS Eligible Females by Race/Ethnicity

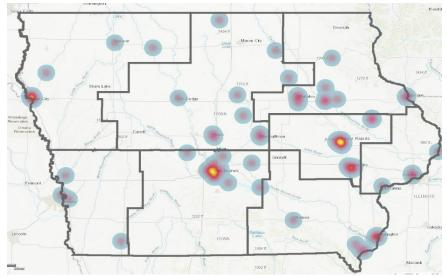


Note: All females in the cohort, regardless of age, had an open juvenile court case during SFY2017.

African-American females are disproportionately represented (39.7% of the cohort), as the general population of African-American females age 10 to 17 in Iowa is approximately 6%. The distribution across age varied with White girls being strongly represented among the 17 year olds and African-American girls strongly represented among the 17 or 18 years old.

The comparative group of males also showed overrepresentation (25%) among African-American youth.

Of the five females who met the "at least 12 years of age + forcible felony" criteria noted within Iowa Code  $\S_{232.52}(2)$ , four were White and one was Hispanic. Of the 15 unduplicated females who met all four enumerated criteria within the Code section, 7 were White, 7 were African-American and 1 was Hispanic. Of the 48 girls who met 3 of the 4 enumerated criteria within the Code section, 23 were White, 21 were African-American and 3 were Hispanic. The remaining girl fell into the "All Other" race/ethnicity category.



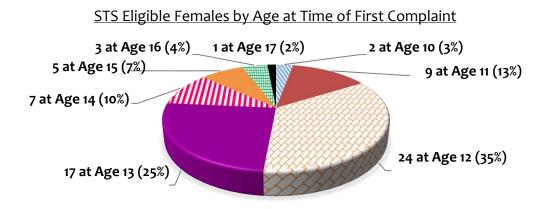
STS Eligible Females Location by Most Recent Home Address

Note: Red and yellow areas of the map indicate the greatest concentration of state training school eligible females, while blue areas indicate lower or singular concentrations. "Home Address" does not include out of home placement facilities.

It is noteworthy that this population of girls eligible for placement in a STS setting are from all areas of Iowa.

## **R**ISK

Age at first offense is one of a limited number of static factors that can predict likely recidivism. Other static risk factors include a history of violent behavior, age of first substance use and parental criminality<sup>5</sup>.



In this cohort, 52 of the 68 females (76%) were 13 or younger when they received their first complaint. Of those 52 girls age 13 or younger, 23 (44%) were African-American, 24 (46%) were White, 3 (6%) were Hispanic and two (4%) were in the "Other" category (see also Appendix B: Additional Risk Related Data).

<sup>&</sup>lt;sup>5</sup> Vincent, G. G. (2012). Risk Assessment in Juvenile Justice: A Guidebook for Implementation. Chicago: John D. and Catherine T. MacArthur Foundation, Models for Change Initiative.

The Iowa Delinquency Assessment (IDA) is a validated risk assessment tool utilized by juvenile court staff to assess the criminal and social history of youth to identify risk (short form) and assist with case planning (long form). The IDA short-form is scored and entered into the ICIS. It provides separate scores for criminal and social history and combines them to obtain an overall risk level for recidivism. The table below provides three different types of risk level information for this cohort.

First Assess	nent	Ν	%	Highest Assessme	nt Found	Ν	%	Final Assessment		Ν	%
IDA Level:	UNK	2	3%	IDA Level:	UNK	2	3%	IDA Level:	UNK	2	3%
	LOW	28	41%		LOW	2	3%		LOW	3	4%
	MOD	17	25%		MOD	5	7%		MOD	10	15%
	HIGH	21	31%		HIGH	59	87%		HIGH	53	78%

STS Eligible Females Iowa Delinquency Assessments

Note: "UNK" indicates that no short form IDA was found in ICIS.

By the time they have moved to being eligible for a STS placement, most of these girls were high risk, it is noteworthy that within the "First Assessment" group, the majority (14 of 28) of the low risk group were African-American (see also Appendix B: Additional Risk Related Data).

## **SERVICES AND PLACEMENTS**

#### STS Eligible Females by Number of Services and Placements Received

Number of Services and Placements	N	%
o/None	0	0%
1 to 5	6	9%
6 to 10	17	25%
11 to 15	15	22%
16 to 20	16	24%
Over 20	14	21%
TOTAL	68	100%

Whether taken separately or together, the data reflect this cohort of females has received both community-based services and out-of-home placements (including shelter stays and detention holds).

Consistent with their over-representation in the overall cohort, African-American girls are disproportionately represented in each category. They are most disproportionately represented in the "11 to 15" (9 of the 15 girls) and "Over 20" (6 of the 14 girls) categories (see also Appendix C: Additional Service and Placement Related Data).

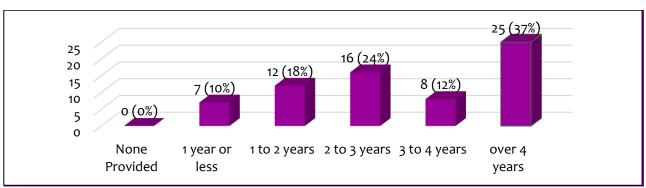
## STS Eligible Females by Number of Services Received Only

Number of Services	N	%
o/None	4	6%
1 to 5	26	38%
6 to 10	26	38%
11 or more	12	18%
TOTAL	68	100%

## STS Eligible Females by Number of Placements Received Only

Number of Placements	N	%
o/None	3	4%
1 to 5	16	24%
6 to 10	31	46%
11 or more	18	27%
TOTAL	68	100%

When the history of services and placements received are viewed separately, 94% of the cohort received services and 96% received out-of-home placements. The "o/None" services only category was comprised of 3 White and 1 African-American girls. The "o/None" placements only category was comprised of 2 White and 1 Hispanic girls (see also Appendix C: Additional Service and Placement Related Data).



#### Number of STS Eligible Females by Total Duration of Services and Placements Received

Note: The sum of days for all services and placements received. Serves as an indicator of service intensity. The duration of services for open services is calculated as of the end of the fiscal year. Services may or may not be provided in full day increments. Placements are provided in full day increments.

The majority (45 of the 68 females in the cohort) spent two years or less in an out of home placement. The rest of their service duration occurred in community-based service settings. The highest category of duration for services and placements was "Over 4 years". Forty four percent (11 of 25 girls) in this category were African-American and 52% were White (13 of 25 girls) (see also Appendix C: Additional Service and Placement Related Data).

## **SUPERVISION**

Note: Appendix A contains a variety of case processing definitions.

#### STS Eligible Females by Number of Informal Agreements

Number of Informal Agreements	N	%
o/None	31	46%
1	27	40%
2	8	12%
3	2	3%
TOTAL	68	100%

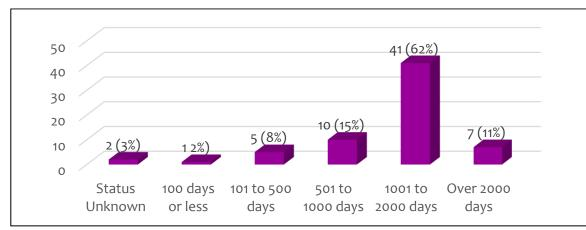
#### STS Eligible Females by Number of Formal Probations Started

Number of Formal Probations	Ν	%
o/None	17	25%
1	30	44%
2	18	27%
3	3	4%
TOTAL	68	100%

Note: As indicated by the presence of formal probation start dates in ICIS.

The largest single category of Informal Agreements was "o/None" and was comprised of 15 White, 14 African-American, 1 Hispanic and one "Other" girls. The largest single category of Formal Probations was "1" and was comprised of 14 White, 13 African-American, 2 Hispanic and one "Other" girls (see also Appendix D: Additional Supervision Related Data).

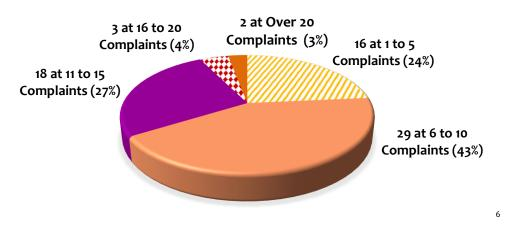
#### Number of STS Eligible Females by Total Time in Days from Initial Case Initiation to Final Case Status



Note: Total time in days from the first Case Initiation date to the last Milestone Status entered.

The "1001 to 2000 days" category was comprised of 21 White, 15 African-American, 4 Hispanic and one "Other" girls. The "Over 2000 days" category was comprised of 5 African-American, 1 White and 1 Hispanic girls (see also Appendix D: Additional Supervision Related Data).

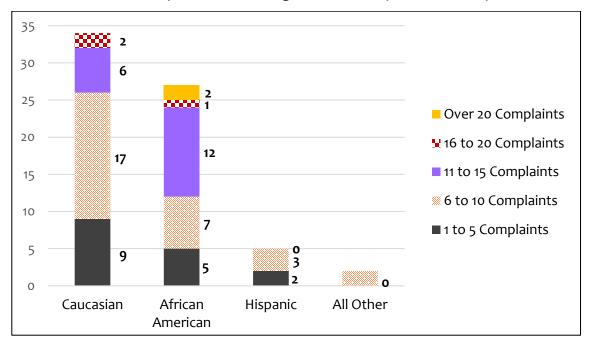
## **COMPLAINTS AND CHARGES**



Number of STS Eligible Females by Total Number of Complaints

Note: Complaints may contain one or more charges.

The greatest racial disparity was in the "11 to 15 Complaints" category which was comprised of 12 African-American and 6 White girls.



Total Number of Complaints for STS Eligible Females by Race/Ethnicity

Twenty-six of the 34 (76%) White girls in the cohort had 10 complaints or less, while 15 of the 27 (56%) African-American girls in the cohort had 11 or more complaints.

<sup>&</sup>lt;sup>6</sup> Count of all juvenile complaints received by the end of the state fiscal year.

OFFENSE SEVERITY	Ν	%
Felony Violent	3	4%
Felony Non-Violent	4	6%
Serious and Aggravated Misdemeanors	23	34%
Simple Misdemeanor or Below	38	56%
TOTAL	68	100%

Number of STS Eligible Females by Highest Charge in First Complaint

Note: "Below" encompasses all charges not rising to the level of a simple misdemeanor and a large portion are Possession/Purchase of Alcohol by a Person under 18.

The largest single category "Simple Misdemeanor or Below" was comprised of nearly equal numbers of White (18) and African-American (16) girls, plus 3 Hispanic and one "Other" girls (see also Appendix E: Additional Complaint and Charge Data).

		RACE/ETHNICITY								
NUMBER OF FELONY	W	White		White African-American Hispa		spanic All Other		Other	Total	
CHARGES	N	%	N	%	N	%	N	%	N	%
o/None	12	44%	12	44%	2	7%	1	4%	27	100%
1	13	62%	4	19%	3	14%	1	5%	21	100%
2	6	40%	9	60%	0	0%	0	0%	15	100%
3	1	50%	1	50%	0	0%	0	0%	2	100%
4	2	67%	1	33%	0	0%	0	0%	3	100%
TOTAL	34	50%	27	40%	5	7%	2	3%	68	100%

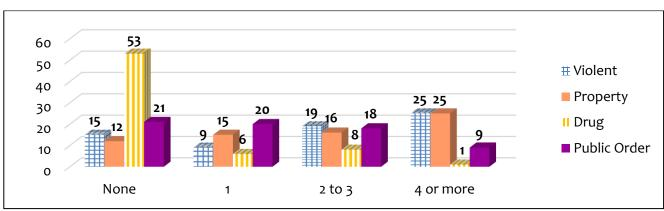
## Number of STS Eligible Females by Race/Ethnicity and Total Number of Felony Charges

The largest single category of those charged with a felony was "1" and was comprised of 13 white, 4 African-American, 3 Hispanic and 1 "All Other" girls (See also Appendix E).

#### Number of STS Eligible Females by Race/Ethnicity and Highest Offense Severity ever Received

	RACE/ETHNICITY												
	Wł	White Af		African-American		Hispanic		All Other		tal			
OFFENSE SEVERITY	N	%	N	%	N	%	N	%	Ν	%			
Felony Violent	10	50%	9	45%	0	0%	1	5%	20	100%			
Felony Non-Violent	12	57%	6	29%	3	14%	0	0%	21	100%			
Serious and Aggravated Misdemeanors	12	44%	12	44%	2	7%	1	4%	27	100%			
TOTAL	34	50%	27	40%	5	7%	2	3%	68	100%			

The majority (41 of 68) of the females in the cohort had a felony as their highest offense severity ever received and an approximately equal number of those felonies were violent or "person" offenses and non-violent offenses.



#### STS Eligible Females by Charge Type and Volume

Note: Each respective charge types totals the 66 females in the cohort.

The number of girls committing property offenses trend from the lowest volume in the "None" category to the highest volume in the "4 or more" category. The opposite is true for drug and public order offenses, which trend from highest volume in the "None" category to lowest volume in the "4 or more" category. Alternately, the number of girls committing violent offenses was clustered at the high end of the scale ("2 to 3" and "4 or more").

	RACE/ETHNICITY													
NUMBER OF	White		African-A	merican	His	panic	All C	ther	Total					
CHARGES	Ν	%	Ν	%	N	%	N	%	N	%				
o/None	9	60%	4	27%	2	13%	0	0%	15	100%				
1	8	89%	1	11%	0	0%	0	0%	9	100%				
2 to 3	5	26%	12	63%	1	5%	1	5%	19	100%				
4 or more	12	48%	10	40%	2	8%	1	4%	25	100%				
TOTAL	34	50%	27	40%	5	7%	2	3%	68	100%				

#### Number of STS Eligible Females by Race/Ethnicity and Number of Violent Charges

Of the 68 females in the cohort, 53 (78%) had at least one violent or "person" charge. African-American girls were most over-represented in the "2 to 3" and "4 or more" categories.

#### Number of STS Eligible Females by Race/Ethnicity and Number of Property Charges

		RACE/ETHNICITY													
NUMBER OF	W	'hite	African-	American	Hisp	anic	All C	Other	Total						
CHARGES	Ν	%	N	%	N	%	N	%	Ν	%					
o/None	6	50%	4	33%	2	17%	0	0%	12	100%					
1	9	60%	4	27%	2	13%	0	0%	15	100%					
2 to 3	8	50%	6	38%	0	0%	2	13%	16	100%					
4 or more	11	44%	13	52%	1	4%	0	0%	25	100%					
TOTAL	34	50%	27	40%	5	7%	2	3%	68	100%					

Of the 68 females in the cohort, 56 (82%) had at least one property charge. The largest single category of property charges was "4 or more" and was comprised of 11 white, 13 African-American and 1 Hispanic girls.

		RACE/ETHNICITY													
NUMBER OF	W	hite	African-	American	Hisp	banic	All C	Other	Total						
CHARGES	N	%	N	%	N	%	N	%	N	%					
o/None	23	41%	26	49%	2	4%	2	4%	53	100%					
1	4	77%	1	17%	1	17%	0	0%	6	100%					
2 to 3	6	67%	0	0%	2	25%	0	0%	8	100%					
4 or more	1	100%	0	0%	0	0%	0	0%	1	100%					
TOTAL	34	50%	27	40%	5	7%	2	3%	68	100%					

#### Number of STS Eligible Females by Race/Ethnicity and Number of Drug Charges

Of the 66 females in the cohort, 53 had "o/None" drug charges. Of the 15 girls (22%) who did have drug charges, 11 were White.

#### Number of STS Eligible Females by Race/Ethnicity and Number of Public Order Charges

	RACE/ETHNICITY													
NUMBER OF	W	hite	African-	African-American		oanic	All C	ther	Total					
CHARGES	N	%	N	%	Ν	%	N	%	Ν	%				
o/None	11	52%	8	38%	1	5%	1	5%	21	100%				
1	11	55%	6	30%	3	15%	0	0%	20	100%				
2 to 3	7	39%	9	50%	1	6%	1	6%	18	100%				
4 or more	5	56%	4	44%	0	0%	0	0%	9	100%				
TOTAL	34	50%	27	40%	5	7%	2	3%	68	100%				

Of the 68 females in the cohort, 47 (69%) had at least one public order charge. As the number of public order charges increased, the volume of girls in those categories decreased.

#### Top Five Charge Sub Types by Race/Ethnicity

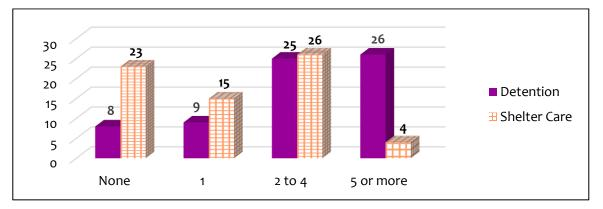
Top 5 Charge Sub Types ever Received by White STS Eligible Females (N=34)	Top 5 Charge Sub Types ever Received by African-American STS Eligible Females (N=27)	Top 5 Charge Sub Types ever Received by Hispanic STS Eligible Females (N=5)
Assault	Assault	Assault
Theft	Theft	Public Order
Public Order	Public Order	Theft
Vandalism	Vandalism	Drug Possession
Drug Possession	Property	*

Note: Charge sub-types for the two STS Eligible female in the "All Other" category: Assault, Theft, Alcohol and Burglary. \* Three sub-types were equally represented at this level: Alcohol, Drug Trafficking and Vandalism.

Assault is the top charge subtype regardless of race/ethnicity, while drug possession appears only in the top five of White and Hispanic girls and property appears only in the top five of African-American girls.

## **DETENTION AND SHELTER CARE**

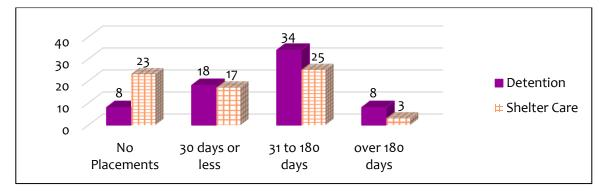
Holding a juvenile in detention is used in the juvenile justice system to manage young offenders for public safety and assuring court appearances. It is the most secure option available to the juvenile court. Shelter care has more broad application and is less secure. Both are intended to be short term.



STS Eligible Females by Number of Detention Holds and Shelter Care Placements

The "None" group in detention was comprised primarily of White girls (6) plus 2 Hispanic girls, while the "5 or more" detention category was comprised of a disproportionate number of girls of color (12 African-American and 1 Hispanic).

The "None" group in shelter care was comprised primarily of girls of color (11 African-American and 3 Hispanic). The largest shelter care group was "2 to 4" and was comprised of 14 White, 10 African-American, 1 Hispanic and 1 "All Other" girls (see also Appendix F: Additional Detention and Shelter Care Data).



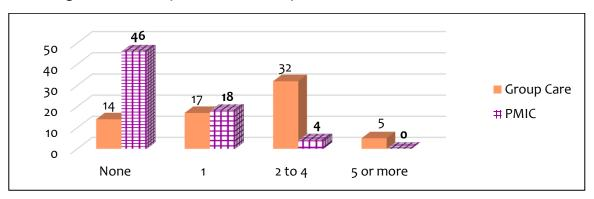
STS Eligible Females by Total Time Spent in Detention and Shelter Care

The "No Placements" group in detention was comprised of primarily White girls (6) plus 2 Hispanic girls. The single largest detention category "31 to 180 days" was comprised of 17 White, 14 African-American and 1 Hispanic and 2 "All Other" girls and had the highest level of over-representation of African-American girls (52%).

The "No Placements" group in shelter care was comprised primarily of girls of color (11 African-American and 3 Hispanic). The largest shelter care group was "31 to 180 days" and was comprised of 14 White, 9 African-American and 2 Hispanic girls (see also Appendix F: Additional Detention and Shelter Care Data).

## **GROUP CARE AND PSYCHIATRIC MEDICAL INSTITUTES FOR CHILDREN (PMIC)**

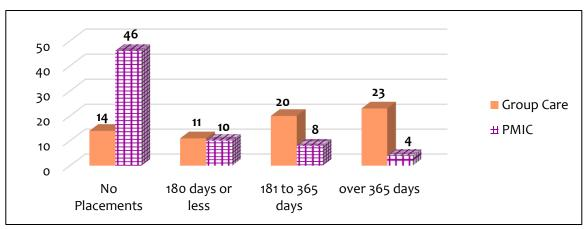
Both group care and PMIC placements are therapeutically oriented and longer term than detention holds and shelter care placements.



STS Eligible Females by Number of Group Care and PMIC Placements

The "None" category in group care was comprised of primarily White girls (8) plus 3 African-American and 3 Hispanic girls, while the largest category for group care ("2 to 4") was comprised of 14 White girls, 17 African-American girls and 1 "All Other" girls.

Of the 22 girls who had a PMIC placement(s), 10 were White, 8 were African-American, 3 were Hispanic and 1 was "All Other" girls (see also Appendix G: Additional Group Care and PMIC Data).



STS Eligible Females by Total Time Spent in Group Care and PMIC Placements

The "No Placements" category in group care was comprised primarily of White girls (8) plus 3 African-American and 3 Hispanic girls. The "over 365 days" group care category was comprised of 10 White, 11 African-American, 1 Hispanic and 1 "All Other" girls and had the highest level of over-representation of African-American girls (41%).

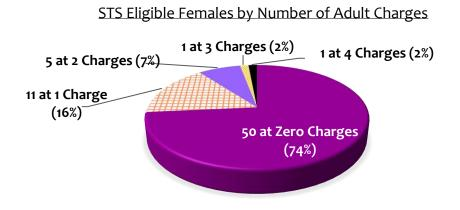
Among the 22 girls who had a PMIC placement(s), the majority were there 180 days or less and consisted of 2 White, 4 African-American, 3 Hispanic and 1 "All Other" girls (see also Appendix G: Additional Group Care and PMIC Data).

## **ADULT WAIVERS AND ADULT CHARGES**

		RACE/ETHNICITY											
	White		African-A	merican	Hispanic		All Other		Total				
WAIVER STATUS	N	%	N	%	Ν	%	Ν	%	Ν	%			
No Waivers Found	28	48%	24	41%	5	9%	2	3%	59	100%			
Waiver to Adult Court	6	67%	3	33%	0	0%	0	0%	9	100%			
TOTAL	34	50%	27	40%	5	7%	2	3%	68	100%			

#### Number of STS Eligible Females by Race/Ethnicity and Waiver to Adult Court

Of the 68 females in the cohort, 59 (87%) did not have a waiver to adult court, six of the nine who did were White (see Appendix A for case processing definitions including adult court waivers).



Eighteen (26%) of the 68 STS Eligible females had one or more adult charges, with the majority of those falling in the one or two charge categories.

NUMBER OF	No Waiv	ers Found	Waiver to	Adult Court	Тс	otal
JUVENILE CHARGES	Ν	%	N	%	N	%
1	0	0%	1	11.1%	1	5.6%
3	1	11.1%	1	11.1%	2	11.1%
4	1	11.1%	1	11.1%	2	11.1%
5	0	0.0%	1	11.1%	1	5.6%
7	1	11.1%	1	11.1%	2	11.1%
9	2	22.2%	0	0%	2	11.1%
11	0	0%	2	22.2%	2	11.1%
13	3	33.3%	1	11.1%	4	22.2%
15	0	0.0%	1	11.1%	1	5.6%
18	1	11.1%	0	0%	1	5.6%
TOTAL	9	100%	9	100%	18	100%

STS Eligible Females with Adult Charges by Waiver Status and Total Number of Juvenile Charges

For the 18 STS Eligible females who had one or more adult charges, the number of juvenile charges they had ranged from one to 18 with relative balance within that range regardless of waiver status.

	No Waiv	ers Found	Waiver to	Adult Court	Тс	otal
RACE/ETHNICITY	Ν	%	N	%	N	%
White	3	33.3%	6	66.7%	9	50.0%
African-American	3	33.3%	3	33.3%	6	33.3%
Hispanic	2	22.2%	0	0.0%	2	11.1%
All Other	1	11.1%	0	0.0%	1	5.6%
TOTAL	9	100%	9	100%	18	100%

#### STS Eligible Females with Adult Charges by Waiver Status and Race/Ethnicity

White STS Eligible females made up the bulk of those with adult charges (9 of 18) as well as those who received a waiver to adult court (6 of 9), yet African-American females remain over-represented.

## **KEY FINDINGS**

- Over-representation of African-American females was pervasive in the data for this cohort. The general population of African-American females age 10 to 17 in Iowa is approximately 6%. In their first contact with the system, African-American females made up 44% of the girls whose first complaint came at age thirteen or younger. In addition, they experienced a higher amount and duration of secure detention and waiver to adult court. Recent research showing that adults view African-American girls as "less innocent and more adult-like than their white peers, especially in the age range of 5-14",<sup>7</sup> is relevant to any discussion around these girls first contact with the justice system.
- Community-based services and residential placement services were used extensively within this group of justice-involved females. Those services and placements were also generally extended in duration.
- While a majority (38 girls) of the cohort first came into contact with the justice system under a complaint with the highest charge of a Simple Misdemeanor or below, a comparable number (41) had at least one felony charge over the course of their involvement in the juvenile justice system.
- Among juvenile charges, the property charge type had the highest volume, followed by violent, public order and then drug charge types. A minority (15 girls) of the cohort were charged with a drug charge type as juveniles and they were predominantly white girls (11).
- Detention, the most secure option available to the juvenile court, showed an over-representation of African-American females among those who had at least one detention hold. All of the African-American females in the cohort experienced at least one detention hold unlike their White and Hispanic peers, and they experienced the greatest number of detention holds for the longest duration.
- > A majority (46 girls) of the cohort had no placement in a PMIC facility.
- Approximately one quarter (18 of 68) of the females in the cohort had charges originating within the adult system. Those charges resulted in waiver to the adult criminal court system half the time, while the other half were maintained under the supervision of the juvenile court.

<sup>&</sup>lt;sup>7</sup> Epstein, R. B. (2017). Girlhood Interrupted: The Erasure of Black Girls' Childhood. Washington D.C.: Georgetown Law.

## **APPENDICES**

#### Appendix A: Case Processing Definitions

- Complaint/Referral A juvenile complaint is an official claim by a number of sources, including law enforcement, schools, social service agency, etc. that initiates court processing. All complaints are referred to JCS, which provides juvenile intake and probation services. Once the complaint is received by JCS, all available case information is entered into the Iowa Court Information System (ICIS). A juvenile court officer (JCO) reviews the charge or charges and makes a decision to:
  - Dismiss the matter without further action,
  - o Refer the youth for participation in diversion programming, or
  - Schedule an intake interview.
- Intake interview A JCO conducts the initial review of all complaints filed against the youth. An intake interview is a face-to-face meeting between the JCO, the youth and the youth's parent/s/guardian. At the intake, a JCO attempts to determine the needs of the youth and family and potential issues related to public safety. The short-form Iowa Delinquency Assessment (IDA) is a standardized risk assessment instrument completed at intake to inform delinquency case planning. At the intake step, JCOs typically direct youth into one of two tracks:
  - Diversion: JCOs provide informal adjustments for a substantial percentage of youth referred to JCS at the intake stage. This option allows a youth to avoid having an official delinquency record created for the alleged delinquent acts. Informal adjustments are diversion contracts that youth enter into with JCOs, typically for youth who are younger, youth alleged with less serious offenses, and first-time offenders. JCS provides a number of options for youth who are diverted from formal system processing such as restitution, community service, prohibiting a youth from driving, referral to a private agency for targeted services (e.g. life skills, alcohol/drug education, shoplifting prevention), etc.
  - Petition: If a JCO determines that the youth is in need of more formal intervention, the JCO refers the youth to the county attorney with a request that a delinquency petition be filed. The county attorney may file a petition initiating the formal involvement of the court. After a petition is filed there are a number of options available to the court:
    - Consent Decree A juvenile court judge may decide to offer a youth the option of a consent decree. A consent decree is similar in nature to an informal adjustment and allows the youth an opportunity to avoid adjudication and more intensive sanctions.
    - Adjudication Hearing The juvenile court conducts an adjudication hearing for the purpose of determining whether a youth committed an alleged delinquent offense. This hearing occurs after a reasonable period for fact-finding by the youth's defense attorney and the county attorney. For cases in which the court concludes the youth did commit the alleged delinquent act(s), the court will adjudicate the youth as a delinquent and order an appropriate disposition. JCS staff completes the long-form IDA for youth who are adjudicated delinquent. The long-form of the IDA is a more comprehensive version of that instrument with greater focus on social elements and needs of the youth.

If a youth is adjudicated as a delinquent or is granted a consent decree, the court conducts a dispositional hearing to determine the rehabilitative services and treatment the youth will receive. The court often conducts a dispositional hearing as part of the adjudication hearing. Dispositions from the juvenile court include one of two general outcomes:

- ✓ Probation This is the most common type of disposition in juvenile court. It provides for community-based, ongoing court supervision of the youth for a period of time. It is likely to include one or more of the following: victim restitution, community service, driving suspension or revocation, a juvenile detention facility hold, community-based delinquency services, and tracking and electronic monitoring.
- ✓ Assignment to a juvenile treatment facility. This type of disposition is typically applied to youth with higher risk factors. This can include services such as: day treatment programs, family foster care, group foster care, supervised apartment living, in-patient psychiatric care, or placement at the state training school.
- Youthful Offender Status: In a very small number of cases involving youth, ages 15 and younger, whom have been alleged to commit a serious, violent offense, there is the option for the adult criminal court to exercise judicial jurisdiction while accessing programming and services in the delinquency system.
- Wavier of youth to adult criminal court: In a relatively small number of cases involving very serious offenses, a county attorney may request that the juvenile court grant a waiver (i.e. transfer) of a juvenile delinquency case to the adult criminal court where more severe sanctions may be imposed.

## Appendix B: Additional Risk Related Data

AGE OF				RA	CE/ETH	NICITY				
FIRST	V	Vhite	Africar	n-American	His	panic	All	Other	Total	
COMPLAINT	Ν	%	Ν	%	Ν	%	Ν	%	Ν	%
10 years	1	50.0%	1	50.0%	0	0.0%	0	0.0%	2	100%
11 years	4	44.4%	4	44.4%	1	11.1%	0	0.0%	9	100%
12 years	11	45.8%	11	45.8%	1	4.2%	1	4.2%	24	100%
13 years	8	47.1%	7	41.2%	1	5.9%	1	5.9%	17	100%
14 years	5	71.4%	2	28.6%	0	0%	0	0.0%	7	100%
15 years	3	60.0%	2	40%	0	0%	0	0.0%	5	100%
16 years	2	66.7%	0	0.0%	1	33.3%	0	0.0%	3	100%
17 years	0	0.0%	0	0.0%	1	100%	0	0.0%	1	100%
Total	34	50.0%	27	39.7%	5	7.4%	2	2.9%	68	100%

#### Number of STS Eligible Females by Race/Ethnicity and Age of First Complaint

SOURCE: Iowa Justice Data Warehouse

Prepared: February 2018

#### STS Eligible Females by Race/Ethnicity and IDA Risk Level

					R	ACE/E	THNICITY	,			
		V	/hite		rican- ierican	His	spanic	All	Other	T	otal
IDA RISK LEV	EL	Ν	%	Ν	%	Ν	%	Ν	%	Ν	%
First Risk	Unknown	2	100%	0	0.0%	0	0.0%	0	0.0%	2	100%
Assessment	LOW	10	35.7%	14	50.0%	4	14.3%	0	0.0%	28	100%
	MOD	12	70.6%	5	29.4%	0	0.0%	0	0.0%	17	100%
	HIGH	10	47.6%	8	38.1%	1	4.8%	2	9.5%	21	100%
	Total	34	50.0%	27	39.7%	5	7.4%	2	2.9%	68	100%
Highest	Unknown	2	100%	0	0.0%	0	0.0%	0	0.0%	2	100%
Risk Assessment	LOW	0	0.0%	1	50.0%	1	50.0%	0	0.0%	2	100%
Found	MOD	2	40.0%	3	60.0%	0	0.0%	0	0.0%	5	100%
	HIGH	30	50.8%	23	39.0%	4	6.8%	2	3.4%	59	100%
	Total	34	50.0%	27	39.7%	5	7.4%	2	2.9%	68	100%
Final Risk	Unknown	2	100%	0	0.0%	0	0.0%	0	0.0%	2	100%
Assessment	LOW	0	0.0%	2	66.7%	1	33.3%	0	0.0%	3	100%
	MOD	4	40.0%	6	60.0%	0	0.0%	0	0.0%	10	100%
	HIGH	28	52.8%	19	35.8%	4	7.5%	2	3.8%	53	100%
	Total	34	50.0%	27	39.7%	5	7.4%	2	2.9%	68	100%

SOURCE: Iowa Justice Data Warehouse

### Appendix C: Additional Service and Placement Related Data

NUMBER OF		RACE/ETHNICITY												
SERVICES AND	ID White		African-American Hispanic			spanic	All	Other	Total					
PLACEMENTS	Ν	%	Ν	%	Ν	%	Ν	%	Ν	%				
1 to 5	4	66.7%	1	16.7%	1	16.7%	0	0.0%	6	100%				
6 to 10	9	52.9%	7	41.2%	0	0.0%	1	5.9%	17	100%				
11 to 15	3	20.0%	9	60.0%	3	20.0%	0	0.0%	15	100%				
16 to 20	10	62.5%	4	25.0%	1	6.3%	1	6.3%	16	100%				
Over 20	8	57.1%	6	42.9%	0	0.0%	0	0.0%	14	100%				
Total	34	50.0%	27	39.7%	5	7.4%	2	2.9%	68	100%				

#### Number of STS Eligible Females by Race/Ethnicity and Total Number of Services and Placements Received

SOURCE: Iowa Justice Data Warehouse

Prepared: February 2018

#### Number of STS Eligible Females by Race/Ethnicity and Total Number of Services Received

		RACE/ETHNICITY											
NUMBER OF	W	'hite	African	American	Hi	spanic	All	Other	Total				
SERVICES	Ν	%	Ν	%	Ν	%	Ν	%	Ν	%			
None	3	8.8%	1	3.7%	0	0.0%	0	0.0%	4	5.9%			
1 to 5	13	38.2%	10	37.0%	2	40.0%	1	50.0%	26	38.2%			
6 to 10	10	29.4%	13	48.1%	2	40.0%	1	50.0%	26	38.2%			
11 or more	8	23.5%	3	11.1%	1	20.0%	0	0.0%	12	17.6%			
Total	34	100.0%	27	100.0%	5	100.0%	2	100.0%	68	100.0%			

SOURCE: Iowa Justice Data Warehouse

Prepared: February 2018

#### Number of STS Eligible Females by Race/Ethnicity and Total Number of Placements Received

		RACE/ETHNICITY											
NUMBER OF	W	hite	African-A	American	Hisp	anic	All C	ther	То	tal			
PLACEMENTS	Ν	%	Ν	%	Ν	%	Ν	%	Ν	%			
None	2	5.9%	0	0.0%	1	20.0%	0	0.0%	3	4.4%			
1 to 5	7	20.6%	7	25.9%	2	40.0%	0	0.0%	16	23.5%			
6 to 10	16	47.1%	12	44.4%	1	20.0%	2	100%	31	45.6%			
11 or more	9	26.5%	8	29.6%	1	20.0%	0	0.0%	18	26.5%			
Total	34	100%	27	100%	5	100%	2	100%	68	100%			

SOURCE: Iowa Justice Data Warehouse

		RACE/ETHNICITY										
DURATION OF	W	'hite	African-	His	panic	All	Other	Total				
SERVICES	Ν	%	Ν	%	Ν	%	Ν	%	Ν	%		
1 year or less	5	71.4%	1	14.3%	1	14.3%	0	0.0%	7	100%		
1 to 2 years	8	66.7%	4	33.3%	0	0.0%	0	0.0%	12	100%		
2 to 3 years	8	50.0%	6	37.5%	1	6.3%	1	6.3%	16	100%		
3 to 4 years	0	0.0%	5	62.5%	2	25.0%	1	12.5%	8	100%		
over 4 years	13	52.0%	11	44.4%	1	4.0%	0	0.0%	25	100%		
Total	34	50.0%	27	39.7%	5	7.4%	2	2.9%	68	100%		

Number of STS Eligible Females by Race/Ethnicity and Total Duration of Services and Placements

The sum of days for all services and placements received. Serves as an indicator of service intensity.

The duration of services for open services is calculated as of the end of the fiscal year.

Services may or may not be provided in full day increments. Placements are provided in full day increments. SOURCE: Iowa Justice Data Warehouse Prepared: February 2018

#### Number of STS Eligible Females by Race/Ethnicity and Total Duration of Services

		RACE/ETHNICITY										
DURATION OF	W	hite	African-	American	Hispanic		All	Other	Total			
SERVICES	Ν	%	Ν	%	Ν	%	Ν	%	Ν	%		
No Services Provided	3	75.0%	1	25.0%	0	0.0%	0	0.0%	3	100%		
1 year or less	12	54.5%	8	36.4%	2	9.1%	0	0.0%	23	100%		
1 to 2 years	9	47.4%	8	42.1%	0	0.0%	2	10.5%	18	100%		
2 to 3 years	2	28.6%	3	42.9%	2	28.6%	0	0.0%	9	100%		
3 to 4 years	4	66.7%	2	33.3%	0	0.0%	0	0.0%	9	100%		
over 4 years	4	40.0%	5	50.0%	1	10.0%	0	0.0%	4	100%		
Total	34	50.0%	27	39.7%	5	7.4%	2	1.5%	66	100%		

The sum of days for all services received. Serves as an indicator of service intensity.

The duration of services for open services is calculated as of the end of the fiscal year.

Services may or may not be provided in full day increments.

SOURCE: Iowa Justice Data Warehouse

Prepared: February 2018

#### Number of STS Eligible Females by Race/Ethnicity and Total Duration of Placements

				RACE	E/ETHN	NICITY				
DURATION OF	V	/hite	African- A	merican	His	Hispanic		All Other		otal
PLACEMENTS	Ν	%	Ν	%	Ν	%	Ν	%	Ν	%
No Placements Provided	2	66.7%	0	0.0%	1	33.3%	0	0.0%	3	100%
1 year or less	10	50.0%	7	35.0%	3	15.0%	0	0.0%	20	100%
1 to 2 years	9	40.9%	12	54.5%	0	0.0%	1	4.5%	22	100%
2 to 3 years	9	56.3%	5	31.3%	1	6.3%	1	6.3%	16	100%
3 to 4 years	3	75.0%	1	25.0%	0	0.0%	0	0.0%	4	100%
over 4 years	1	33.3%	2	66.7%	0	0.0%	0	0.0%	3	100%
Total	34	50.0%	27	39.7%	5	7.4%	2	2.9%	68	100%

The sum of days for all placements received. Serves as an indicator of service intensity.

The duration of services for open placements is calculated as of the end of the fiscal year.

Placements are provided in full day increments.

SOURCE: Iowa Justice Data Warehouse

#### APPENDIX D: Additional Supervision Related Data

	RACE/ETHNICITY													
NUMBER OF INFORMAL	Cauc	asian	sian African- American			panic	All C	Other	Total					
AGREEMENTS	Ν	%	Ν	%	Ν	%	Ν	%	Ν	%				
0	15	48.4%	14	45.2%	1	3.2%	1	3.2%	31	100%				
1	12	44.4%	10	37.0%	4	14.8%	1	3.7%	27	100%				
2	5	62.5%	3	37.5%	0	0.0%	0	0.0%	8	100%				
3	2	100%	0	0.0%	0	0.0%	0	0.0%	2	100%				
Total	34	50.0%	27	39.7%	5	7.4%	2	2.9%	68	100%				

#### Number of STS Eligible Females by Race/Ethnicity and Number of Informal Agreements Received

SOURCE: Iowa Justice Data Warehouse

Prepared: February 2018

#### Number of STS Eligible Females by Race/Ethnicity and Number of Formal Probations

NUMBER OF		RACE/ETHNICITY												
FORMAL	Cauc	Caucasian		African-American		Hispanic		Other	Total					
PROBATIONS	Ν	%	Ν	%	Ν	%	Ν	%	Ν	%				
0	10	58.8%	6	35.3%	1	5.9%	0	0.0%	17	100%				
1	14	46.7%	13	43•3%	2	6.7%	1	3.3%	30	100%				
2	9	50.0%	6	33.3%	2	11.1%	1	5.6%	18	100%				
3	1	33.3%	2	66.7%	0	0.0%	0	0.0%	3	100%				
Total	34	50.0%	27	39.7%	5	7.4%	2	2.9%	68	100%				

SOURCE: Iowa Justice Data Warehouse

Prepared: February 2018

#### STS Eligible Females by Race/Ethnicity and Time from Case Initiation to Final Case Status

	RACE/ETHNICITY												
TIME FROM INITIATION TO	Cai	ucasian	African-American		Hispanic		All Other		-	Fotal			
FINAL STATUS	Ν	%	Ν	%	Ν	%	Ν	%	Ν	%			
Status Unknown	1	20%	3	60.0%	0	0.0%	1	20.0%	5	100%			
100 Days or Less	0	0.0%	0	0.0%	0	0.0%	0	0.0%	0	0.0%			
101 to 500 Days	3	75.0%	0	0.0%	1	25.0%	0	0.0%	4	100%			
501 to 1000 Days	6	54.5%	3	27.3%	1	9.1%	1	9.1%	11	100%			
1001 to 2000 Days	22	50.0%	19	43.2%	3	6.8%	0	0.0%	44	100%			
Over 2000 Days	2	50.0%	2	50.0%	0	0.0%	0	0.0%	4	100%			
Total	34	50.0%	27	39.7%	5	7.4%	2	2.9%	68	100%			

Total Time in Days from the first Case Initiation date to the last Milestone Status entered. SOURCE: Iowa Justice Data Warehouse

## APPENDIX E: Additional Complaint and Charge Data

				RA	CE/ET	HNICITY				
	W	/hite	African- American		Hispanic		All Other		T	otal
SEVERITY OF OFFENSE	Ν	%	Ν	%	Ν	%	Ν	%	Ν	%
Felony Violent	1	33.3%	2	66.7%	0	0.0%	0	0.0%	3	100%
Felony Non-Violent	2	50.0%	1	25.0%	1	25.0%	0	0.0%	4	100%
Serious and Aggravated Misdemeanors	13	56.5%	8	34.8%	1	4.3%	1	4.3%	23	100%
Simple Misdemeanor or Below	18	47.4%	16	42.1%	3	7.9%	1	2.6%	38	100%
Total	34	50.0%	27	39.7%	5	7.4%	2	2.9%	68	100%

#### Number of STS Eligible Females by Race/Ethnicity and Highest Charge in First Complaint

SOURCE: Iowa Justice Data Warehouse

Prepared: February 2018

#### Number of STS Eligible Females by Race/Ethnicity and Number of Aggravated Misdemeanor Charges

		RACE/ETHNICITY									
NUMBER OF	W	'hite	African	-American	His	panic	All	Other	Т	otal	
CHARGES	Ν	%	N	%	Ν	%	Ν	%	Ν	%	
0	12	54.5%	7	31.8%	3	13.6%	0	0.0%	22	100%	
1	7	35.0%	10	50.0%	2	10.0%	1	5.0%	20	100%	
2	6	75.0%	2	25.0%	0	0.0%	0	0.0%	8	100%	
3	3	37.5%	4	50.0%	0	0.0%	1	0.0%	8	100%	
4	2	50.0%	2	50.0%	0	0.0%	0	0.0%	4	100%	
5	2	100%	0	0.0%	0	0.0%	0	0.0%	2	100%	
6	0	0.0%	1	100%	0	0.0%	0	0.0%	1	100%	
7	1	100%	0	0.0%	0	0.0%	0	0.0%	1	100%	
11	1	100%	0	0.0%	0	0.0%	0	0.0%	1	100%	
17	0	0.0%	1	100%	0	0.0%	0	0.0%	1	100%	
Total	34	50.0%	27	39.7%	5	7.4%	2	2.9%	68	100%	

SOURCE: Iowa Justice Data Warehouse

		RACE/ETHNICITY									
	W	hite	African-	American	His	panic	All	Other	Total		
NUMBER OF CHARGES	Ν	%	Ν	%	Ν	%	Ν	%	Ν	%	
0	6	50.0%	5	41.7%	1	8.3%	0	0.0 %	12	100%	
1	7	46.7%	5	33.3%	1	6.7%	2	0.0%	15	100%	
2	7	46.7%	8	53.3%	0	0.0%	0	0.0%	15	100%	
3	3	37.5%	3	37.5%	2	25.0%	0	0.0%	8	100%	
4	5	62.5%	2	25.0%	1	12.5%	0	0.0%	8	100%	
5	3	50.0%	3	50.0%	0	0.0%	0	0.0%	6	100%	
6	1	100%	0	0.0%	0	0.0%	0	0.0%	1	100%	
7	1	100%	0	0.0%	0	0.0%	0	0.0%	1	100%	
8	1	100%	0	0.0%	0	0.0%	0	0.0%	1	100%	
14	0	0.0%	1	100%	0	0.0%	0	0.0%	1	100%	
Total	34	50.0%	27	39.7%	5	7.4%	2	2.9%	68	100%	

### Number of STS Eligible Females by Race/Ethnicity and Number of Serious Misdemeanor Charges

SOURCE: Iowa Justice Data Warehouse

Prepared: February 2018

Number of STS Eligible Females by	v Race/Ethnicity	v and Number of Sim	ple Misdemeanor Charges
	,	,	

				RACE	/ETHN	ICITY				
	Wł	nite	African	-American	Hispanic		All	Other	Total	
NUMBER OF CHARGES	Ν	%	Ν	%	Ν	%	Ν	%	Ν	%
0	3	60.0%	2	40.0%	0	0.0%	0	0.0%	5	100%
1	3	50.0%	1	16.7%	2	33.3%	0	0.0%	6	100%
2	3	60.0%	2	40.0%	0	0.0%	0	0.0%	5	100%
3	5	62.5%	3	37.5%	0	0.0%	0	0.0%	8	100%
4	3	75.0%	1	25.0%	0	0.0%	0	0.0%	4	100%
5	3	50.0%	1	16.7%	1	16.7%	1	16.7%	6	100%
6	2	50.0%	1	25.0%	1	25.0%	0	0.0%	4	100%
7	2	50.0%	1	25.0%	1	25.0%	0	0.0%	4	100%
8	2	40.0%	2	40.0%	0	0.0%	1	20.0%	5	100%
9	2	50.0%	2	50.0%	0	0.0%	0	0.0%	4	100%
10	1	33.3%	2	66.7%	0	0.0%	0	0.0%	3	100%
11	1	20.0%	4	80%	0	0.0%	0	0.0%	5	100%
13	0	0.0%	1	100%	0	0.0%	0	0.0%	1	100%
14	2	100%	0	0.0%	0	0.0%	0	0.0%	2	100%
15	1	50.0%	1	50.0%	0	0.0%	0	0.0%	2	100%
17	1	50.0%	1	50.0%	0	0.0%	0	0.0%	2	100%
19	0	0.0%	1	100%	0	0.0%	0	0.0%	1	100%
23	0	0.0%	1	100%	0	0.0%	0	0.0%	1	100%
Total	34	50.0%	27	39.7%	5	7.4%	2	2.9%	68	100%

SOURCE: Iowa Justice Data Warehouse

#### APPENDIX F: Additional Detention and Shelter Care Data

		RACE/ETHNICITY										
NUMBER OF	W	nite	African	-American	Hispanic		All	Other	Total			
HOLDS	Ν	%	N	%	Ν	%	Ν	%	Ν	%		
None	6	17.6%	0	0.0%	2	40.0%	0	0.0%	8	22.7%		
1	4	11.8%	5	18.5%	0	0.0%	0	0.0%	9	10.6%		
2 to 4	12	35.3%	10	37.0%	2	40.0%	1	50.0%	25	37.9%		
5 or more	12	35.3%	12	44.4%	1	20.0%	1	50.0%	26	28.8%		
Total	34	100%	27	100%	5	100%	2	100%	68	100%		

#### Number of STS Eligible Females by Race/Ethnicity and Number of Detention Holds

SOURCE: Iowa Justice Data Warehouse

Prepared: February 2018

#### Number of STS Eligible Females by Race/Ethnicity and Number of Shelter Care Placements

		RACE/ETHNICITY										
NUMBER OF	Wł	White		African-American		Hispanic		All Other		otal		
PLACEMENTS	Ν	%	Ν	%	Ν	%	Ν	%	Ν	%		
None	9	26.5%	11	40.7%	3	60.0%	0	0.0%	23	43.9%		
1	9	26.5%	4	14.8%	1	20.0%	1	50.0%	15	21.2%		
2 to 4	14	41.2%	10	37.0%	1	20.0%	1	50.0%	26	28.8%		
5 or more	2	5.9%	2	7.4%	0	0.0%	0	0.0%	4	6.1%		
Total	34	100%	27	100%	5	100%	2	100%	68	100%		
COLIDCE Laws Instia		nah auraa						Dueneus				

SOURCE: Iowa Justice Data Warehouse

Prepared: February 2018

#### Number of STS Eligible Females by Race/Ethnicity and Total Time Spent in Detention

		RACE/ETHNICITY										
	W	'hite	African	-American	His	Hispanic		Other	Total			
DURATION	Ν	%	Ν	%	Ν	%	Ν	%	Ν	%		
No Placements	6	17.6%	0	0.0%	2	40.0%	0	0.0%	8	11.8%		
30 days or less	9	26 <b>.</b> 5%	8	29.6%	1	20.0%	0	0.0%	18	26.5%		
31 to 180 days	17	50.0%	14	51.9%	1	20.0%	2	100%	34	50.0%		
over 180 days	2	5.9%	5	18.5%	1	20.0%	0	0.0%	8	11.8%		
Total	34	100%	27	100%	5	100%	2	100%	68	100%		

SOURCE: Iowa Justice Data Warehouse

Prepared: February 2018

#### Number of STS Eligible Females by Race/Ethnicity and Total Time Spent in Shelter Care Placements

		RACE/ETHNICITY										
	Wh	ite	Africa	African-American		Hispanic		All Other		otal		
DURATION	N	%	Ν	%	Ν	%	Ν	%	Ν	%		
No Placements	9	26.5%	11	40.7%	3	60.0%	0	0.0%	23	33.8%		
30 days or less	10	29.4%	6	22.2%	0	0.0%	1	50.0%	17	25.0%		
31 to 180 days	14	41.2%	9	33.3%	2	40.0%	0	0.0%	25	36.8%		
over 180 days	1	2.9%	1	3.7%	0	0.0%	1	50.0%	3	4.4%		
Total	34	100%	27	100%	5	100%	2	100%	68	100%		

SOURCE: Iowa Justice Data Warehouse

#### APPENDIX G: Additional Group Care and PMIC Data

		RACE/ETHNICITY										
NUMBER OF	W	White A		African-American		Hispanic		Other	Total			
PLACEMENTS	Ν	%	N	%	Ν	%	Ν	%	Ν	%		
None	8	23.5%	3	11.1%	3	60.0%	0	0.0%	14	20.6%		
1	10	29.4%	5	18.5%	1	20.0%	1	50.0%	17	25.0%		
2 to 4	14	41.2%	17	63.0%	0	0.0%	1	50.0%	32	47.1%		
5 or more	2	5.9%	2	7.4%	1	20.0%	0	0.0%	5	7.4%		
Total	34	100%	27	100%	5	100%	2	100%	68	100%		

#### Number of STS Eligible Females by Race/Ethnicity and Number of Group Care Placements

SOURCE: Iowa Justice Data Warehouse

Prepared: February 2018

#### Number of STS Eligible Females by Race/Ethnicity and Number of PMIC Placements

		RACE/ETHNICITY										
NUMBER OF	W	White A		African-American			All Other		Total			
PLACEMENTS	Ν	%	Ν	%	Ν	%	Ν	%	Ν	%		
0	24	70.6%	19	70.4%	2	40.0%	1	50.0%	46	67.6%		
1	6	17.6%	8	29.6%	3	60.0%	1	50.0%	18	26 <b>.</b> 5%		
2	4	11.8%	0	0.0%	0	0.0%	0	0.0%	4	5.9%		
Total	34	100%	27	100%	5	100%	2	100%	68	100%		

SOURCE: Iowa Justice Data Warehouse

Prepared: February 2018

#### Number of STS Eligible Females by Race/Ethnicity and Total Time Spent in Group Care

		RACE/ETHNICITY										
	W	hite	Africa	African-American		Hispanic		Other	То	tal		
DURATION	Ν	%	Ν	%	Ν	%	Ν	%	Ν	%		
No Placements	8	23.5%	3	11.1%	3	60.0%	0	0.0%	14	20.6%		
180 days or less	6	17.6%	4	14.8%	0	0.0%	1	50.0%	11	16.2%		
181 to 365 days	10	29.4%	9	33.3%	1	20.0%	0	0.0%	20	29.4%		
over 365 days	10	29.4%	11	40.7%	1	20.0%	1	50.0%	23	33.8%		
Total	34	100%	27	100%	5	100%	2	100%	68	100%		

SOURCE: Iowa Justice Data Warehouse

Prepared: February 2018

#### Number of STS Eligible Females by Race/Ethnicity and Total Time Spent in PMIC Placements

		RACE/ETHNICITY										
	Ν	/hite	African-American		Hispanic		All Other		То	tal		
DURATION	Ν	%	Ν	%	Ν	%	Ν	%	Ν	%		
No Placements	24	70.6%	19	70.4%	2	40.0%	1	50.0%	46	67.6%		
180 days or less	2	5.9%	4	14.8%	3	60.0%	1	50.0%	10	14.7%		
181 to 365 days	6	17.6%	2	7.4%	0	0.0%	0	0%	8	11.8%		
over 365 days	2	5.9%	2	7.4%	0	0.0%	0	0%	4	5.9%		
Total	34	100%	27	100%	5	100%	2	100%	68	100%		

SOURCE: Iowa Justice Data Warehouse

## Appendix H: Serious, Violent and Chronic Juvenile Female Offenders: Service and System Recommendations for Iowa, from the February 2017 Iowa Girls Justice Initiative Report

These recommendations to create effective service and system elements for the small number of serious, violent, and chronic juvenile female offenders are interconnected and should be considered as a whole. All recommendations that follow are predicated on implementing practices and approaches that are effective for girls involved in the juvenile justice system. It is a foundational premise inherent in these recommendations that they be developed and provided applying these principles:

- •Female responsive approach in a single-gender environment
- Trauma-informed
- •Culturally responsive
- Developmentally appropriate
- •Criminogenic risk/need factors

To be clear, these recommendations do NOT support creation or construction of an institution like the Iowa Juvenile Home and State Training School for Girls. Likewise, the principles above strongly dictate against creation of a facility that mirrors or is present on the campus of the Boy's State Training School.

These recommendations are straightforward in their approach, seeking to achieve the service – a placement of last resort – and system that many in the state have long sought for girls. Critically, this includes meeting the needs of this small group of high risk, high need girls using a unique setting that combines best practices for girls with the lowest level of security necessary to provide for community protection.

The service described guards against the "peer contagion" effect, that is, the co-mingling of high risk delinquent youth with low risk youth resulting in negative effects for the low risk youth. Girls who do not need the highest level of service and supervision, assuming community safety is not an issue, would be better served in a lower level setting appropriate for their needs, preferably one that is community based.

Girls who do need the highest level of service should have access to a placement of last resort that provides a balance of therapeutic services with protection of the safety of the girl, those around her, and the public when necessary. This service could be private and/or public. Keeping the girl close to home is a priority; more than one setting could aid in achieving that aim.

The recommendations are of two types: service and system. Service recommendations cover only the placement of last resort for the serious, violent, and chronic female juvenile offenders. System recommendations more broadly address the needs of "deep end" girls that may not require a placement of last resort. Recommendations are not prioritized, but rather appear alphabetically.

#### SERVICE RECOMMENDATIONS

A placement(s) of last resort is necessary for young women involved in the juvenile justice system. This level of residential setting could be in one location or in multiple locations, but should not mix low and high risk girls. The primary benefit of multiple locations would be in easing connection between young women, their families, and the communities to which they will be returning.

This setting must be single gender to be at its most effective. Female pathways into delinquency, their abuse and trauma histories, as well as broader gender-based experiences and expectations are among the variations that distinguish them from their male counterparts and make single-gender environments optimal

for this highest level of care. All recommendations in this section apply to that single-gender type residential setting for serious, violent, and chronic female offenders.

#### 1 ACCESS AND ELIGIBILITY

•No reject, no eject policy. This setting will allow extended placement up to age 19½ using Iowa Code section 232.53(4). Use the current criteria detailed in Iowa Code section 232.52(2)e to establish eligibility for placement in this setting. Further screening by Juvenile Court Services using the Iowa Delinquency Assessment and other tools, as is current practice, will assist the court in determining who, of those eligible, require placement.

•The Iowa Legislature directs the Division of Criminal and Juvenile Justice Planning to convene a group to write language revising Iowa Code 232.52(2)e to accommodate for the placement of last resort for girls and ensure that the eligibility criteria are suitably narrow and appropriate for only serious, violent, and chronic offenders. This new language should be written with consideration of any potential impact on the State Training School for Boys.

#### 2 ASSESSMENT

•Require a current (within 30 days) lowa Delinquency Assessment showing a moderate or high level of risk (with exceptions for female sex offenders) and identified primary need areas prior to admission.

•Once admitted, use one or more validated tools for further assessment that are female and culturally responsive, trauma informed, and developmentally appropriate.

•Use only assessment tools that have been validated by race and gender.

#### 3 EDUCATION

•Access to commensurate curricula available to students in non-facility settings. Integrate the treatment and education structures to ensure that girls' access to education while in this setting is sufficient to get them to or keep them at grade level.

•Assessment that goes beyond determining current grade level to include other educational needs (e.g., whether they do well in a classroom setting or respond better to individual instruction.)

•Education should be provided through the local school district or Area Education Agency, which would include Special Education programs and services.

•Access to higher level and college entrance level classes, and more equitable and marketable vocational programs that lead to certification. Increase the level and quality of connection between the treatment/education structure within this setting and the educational settings immediately before and after placement in this setting.

•The residential setting should maintain a connection with the local public school to facilitate involvement in extra-curricular activities and to expand vocational opportunities.

#### 4 FAMILY/SUPPORT SYSTEM ENGAGEMENT

•Use a combination of Family Team Decision-Making meetings, Youth Transition Decision-Making meetings, tele-family therapy, Multi-Dimensional Family Therapy, and related best practices to maximize family/support system engagement.

• Provide housing accommodations on-site and transportation for family visits/therapy sessions. Incorporate proactive family after care components (e.g., check-ins and support at intervals for a minimum of 90 days after the end of placement).

#### 5 FUNDING

•Resources proportionally equivalent to the same level of care afforded to young men with similar risks and needs using a budget structure that does not rely upon filling a certain number of beds.

•Build in sufficient resources to allow for ongoing exploration of programmatic innovations and continuous quality improvement.

#### 6 MENTAL HEALTH

•Counseling/therapy by licensed professionals, individual psychiatric and psychological services are provided on-site or are available without delay, and a contracted hospital stabilization unit for acute mental health episodes is readily available and in close proximity to the facility.

#### 7 OVERSIGHT AND SECURITY

•Apply third-party oversight using the structure currently applied to group foster care through the Department of Inspections and Appeals with regulations/standards specific to it as a unique setting. Particular emphasis should be placed on standards related to youth, professional, and public safety, including best practices related to isolation and restraint, which curtails their use.

•Use a combination of secure and staff secure (see Definitions) options but with a primary emphasis on staff secure as much it is safely possible. Hands-off approaches, de-escalation techniques, and trauma-informed security practices should be standard operating procedure.

•This setting for girls should provide an annual facility report and individual discharge reports that, at a minimum, reflect:

-- Hours of educational instruction provided; Hours of therapeutic intervention provided; Number

and amount of isolation/seclusion incidents and Number, type, and length of restraints used •Seek regular outside evaluation and employ a specialist to research, operationalize, and conduct further internal evaluation related to female and culturally responsive service provision and environmental functioning that is trauma-informed, developmentally appropriate, and addresses criminogenic risk/need factors. This specialist should also be responsible for conducting continuous quality improvement activities that become an integrated part of the setting structure.

#### 8 PROFESSIONAL TRAINING & EDUCATION

• Minimum education and experience standards for all levels of direct service, staff, who work with young women: BA degree in a related field plus two years experience working with delinquent girls.

Female responsive, trauma-informed, culturally responsive, and developmentally appropriate best practice training is provided to all employees, not just direct service staff. It should be research-based, progressive, ongoing, result in an implementation plan, and be supported with additional funding.
Employees should be evaluated for demonstration of these learned capacities, and fidelity to those training models should be measured.

#### 9 TREATMENT & THERAPEUTIC APPROACHES

•Single-gender environment that uses proven therapeutic rather than control-oriented types of services with an emphasis on female responsive types of programming and which targets criminogenic risk/need factors.

•Use research and/or evidence-based services within this setting whenever possible and with fidelity to the specified standards. For all services offered, access the Standardized Program Evaluation Protocol process, the Gender-Responsive Program Assessment Tool or another appropriate tool to evaluate the effectiveness of the services being offered. (See Resources section.)

•The entire environment and all of its operations are created using a female and culturally responsive lens which is trauma-informed and developmentally appropriate. (See Resources section.)

#### SYSTEM RECOMMENDATIONS

All recommendations within this section relate to the larger system beyond a specific setting, but still relate to serious, violent, and chronic female offenders.

#### 1 ACCESS AND ELIGIBILITY

•Support current Iowa Code 232.8(5)a which allows for ongoing involvement (follow-up services and guidance from a JCO) with Juvenile Court Services up to age 21 on a voluntary basis.

• Provide additional funding to Juvenile Court Services to supplement the work done with youth who continue to access services up to age 21.

#### 2 ASSESSMENT

• Validate all assessment tools by race and gender.

•Use multiple tools in order to ensure any assessment is gender and culturally responsive, traumainformed, and developmentally appropriate until such time as a single tool exists that encompasses all of these elements.

#### 3 COURT PROCESSING

• Support "one family, one judge" for all girls formally involved in the juvenile justice system.

•Require court-appointed attorneys to provide a report detailing time spent with the client and whether he/she visited the client in placement (if applicable) to the judge at the adjudication and disposition hearings. Allow the judge to appoint the juvenile another attorney if, based on the report, the attorney has not visited with the client, other than a few minutes before the hearing, and/or has not visited the client while in placement (if applicable).

•Provide fully funded Girls Court (see Definitions) for all high risk and/or high need girls and girls with moderate risk levels as appropriate. Areas that do not have a sufficient volume of girls to sustain a formal Girls Court should institutionalize the following practices: Explain all court processes until the young woman clearly indicates understanding, allow the young woman to introduce the people who have accompanied her to Court, help the young woman identify "safe" places and people, use consequences that are therapeutic and meaningful instead of simply punitive, and give the young woman a real role in the decision-making process.

#### 4 EDUCATION

• Make education credits easily identifiable and transferable.

•Establish universal standards for the number and type of credits required for graduation.

•Existing planning groups (e.g., Education Collaborative, Juvenile Reentry Task Force) that are addressing issues around delinquency and education must consider gender as they seek to improve policy and practice.

#### 5 FAMILY FOSTER CARE

•Establish contracted homes with foster parents who have the capacity and willingness to work with moderate and high risk delinquent girls as well as low risk girls who are high need. These homes should receive higher levels of funding as well as targeted training, services, and support that is female and culturally responsive, trauma-informed, and developmentally appropriate. Also, respite care should be readily available and provided in the home where the girl is residing.

#### 6 FUNDING

• Move from a fluctuating per diem rate budget to a predetermined annual budget structure in all group care settings and increase the reimbursement rate for service providers related to raised expectations and

to incentivize an increase in their capacity and competencies related to young women with moderate to high risk and needs.

#### 7 PROFESSIONAL TRAINING & EDUCATION

• Minimum education and experience standards for all levels of direct service, staff, who work with moderate to high risk and high need delinquent females: BA degree in a related field or equivalent experience.

• Make female responsive, trauma-informed, culturally responsive, and developmentally appropriate best practices training and technical assistance available for those working with girls in the juvenile justice system by creating a State level position to coordinate and/or provide this assistance.

•Require regularly scheduled female responsive, trauma-informed, culturally responsive, and developmentally appropriate best practice training for programs/agencies that receive State funding and are tasked with working directly with serious, violent, and chronic juvenile female offenders. Training should be research-based, progressive, ongoing, result in an implementation plan, and be supported with additional funding.