The Effect of Game-Assisted Mathematics Education on Academic Achievement in Turkey: A Meta-Analysis Study

Sedat Turgut a,*, Özlem Dogan Temur b

Received: 14 August 2017
Revised: 20 October 2017
Accepted: 2 November 2017

ISSN: 1307-9298 Copyright © IEJEE www.iejee.com

DOI: 10.26822/iejee.2017236115

Abstract

In this research, the effects of using game in mathematics teaching process on academic achievement in Turkey were examined by metaanalysis method. For this purpose, the average effect size value and the average effect size values of the moderator variables (education level, the field of education, game type, implementation period and sample size) were calculated. MetaWin and Comprehensive Meta-Analysis (CMA) statistical programs were used for the analysis. Based on the inclusion criteria, 31 effect size values for 26 studies were calculated. Hedges's g coefficient was used when the effect sizes were calculated and the confidence level was accepted as 95%. The average effect size value was 0.792 with 0.077 standard error which was calculated by random-effects model. As a result, the effects of using game on academic achievement is medium and positive in mathematics teaching process.

Keywords: Game, mathematics, academic achievement, meta-analysis.

Introduction

It is the game itself which facilitates the child's interaction with the environment, completely opens the channels related to the communication. The teachers' use of games affects the perspectives of the children towards school and mathematics. The game has an important place in children's thinking on the numbers and initiating and maintaining mathematical communication (Trawick-Smith, Swaminathan, & Liu, 2016). The game improves oral communication, top-level social interaction skills, creative thinking skills, imaginary and divergent thinking skills and problem solving skills of the children (Wood & Attfield, 2005). It can be said that the game presents an environment to the children in which the communication process is practiced densely. From the social point of view, children's speaking, getting feedback to their questions in this process, communicating with their friends and teachers have importance in mathematics learning. The children comprehend the mathematical concepts before they use because mathematical thinking develops before language. Therefore, the proper use of mathematical words can help children to acquire the mathematical concepts. Using a clear and explanatory language during acquisition of mathematical knowledge and skills process of children is crucial (Presser, Clements, Ginsburg, & Ertle, 2015). The game can increase the effectiveness of teaching by generating a collaborative learning environment and creating discussion platforms. It also helps the students having less knowledge to improve their understanding (Ke, 2008).

In game process, the communication set by the children might increase their consciousness about mathematics. The more the variety of the scenarios and situations in

educational environments are extended, the more the children gain consciousness about not only about their own but also the other children's mathematics. As long as the game based approaches are used in classrooms, the mathematical consciousness of children is expected to increase (Marcus, Perry, Dockett, & MacDonald, 2016). The students might not be relaxed if they perceive mathematics course as difficult. The game can change the students' perceptions that the mathematics is difficult and contribute them to feel relaxed in the course. The children can improve the informal mathematical knowledge they have acquired in game activities if they attend problem solving process (Brandth, 2013). It can be said that there is a relationship between the children's creating new structures with various materials during the game and their cognitive development. For instance, Wolfgang, Stannard, and Jones (2003) have stated that playing legos and making constructions with them improve cognitive development of children, moreover contribute learning the subjects requiring abstract thinking such as geometry, arithmetic, trigonometry in mathematics learning process.

With the development of the technology, the computer games have been involved in children's game world and the educators started using technology and technology-assisted games in learning process. Real life situations and experiences are learned in the best way in technology education. The students are able to both learn and maintain their learnings by practicing; the teachers are able to teach complex concepts more easily in technological setting (Bellamy & Mativo, 2010). Mind games are also used in learning-instruction process like computer games. Kazemi, Yektayar, and Abad (2012) stated that teaching chess improves the mathematical

a.* Corresponding author: Sedat Turgut, Bartin University, Faculty of Education, Bartin, Turkey. E-mail: sdtturgut42@hotmail.com

^b Dumlupinar University, Faculty of Education, Turkey. E-mail: ozlemdtemur@gmail.com



problem solving abilities of students at different educational level considerably and contribute increasing the students' meta-cognitive abilities. The problem solving ability is a complex interaction between cognition and meta-cognition. The main source of troubles about problem solving might be that the students cannot follow their cognitive activities actively, cannot control them or do not have opportunity to supervise (Artzt & Armour-Thomas, 1992). The children learn new concepts, corroborate them by practicing, strengthen their mathematical skills and develop their problem solving strategies when they play games during the process of learning mathematics (Ernest, 1986). The teachers' use of games and creative pedagogical applications might be helpful for enhancing students' attitudes towards mathematics (Afari, Aldridge, Fraser, & Khine, 2013).

Reviewing the literature, there has not been found any researches examining the effect of using games in mathematics education by meta-analysis method. Therefore, it is thought that this research will provide a holistic perspective towards how teaching mathematics with games affect academic achievement. Thus, the current situation can be interpreted and some suggestions can be presented to future researches. It is aimed to statistically reveal the effect of using games in the process of teaching mathematics on academic achievement of the students. Additionally, it is tried to be determined whether the academic achievement gained as a consequence of using games in mathematics teaching process differs in terms of educational level, learning domain, type of the game, implementation period and sample size.

Methodology

Research Model

The effect of using games in the process of teaching mathematics on academic achievement has been examined through combining the findings obtained from primary studies. Meta-analysis technique has been used for this purpose. Meta-analysis is the statistical analysis of the quantitative data obtained from a number of independent studies on a specific subject and a method of overall evaluation about these studies (Glass, 1976; Lipsey & Wilson, 2001). The average effect sizes related to primary studies are identified, the relationship among these effect sizes and the relationship among study characteristics are evaluated with meta-analysis (Card. 2012). The effect size refers the degree of the relationship between two related variables, the size of the score emerging or to be found between the groups in an experimental implementation (Ellis, 2010). Meta-analysis includes standardization of various effect size statistics used in order to code different types of quantitative studies (Lipsey & Wilson, 2001). Thus, the numerical findings obtained from primary studies can be interpreted in a statistically coherent way. Moreover, various statistical errors of primary studies can be demonstrated. It can be commented that meta-analysis is a secondary analysis format.

As the findings about a certain research subject are interpreted by being combined in meta-analysis, it can be

stated that meta-analysis also provides a basis to theory development (Hunter & Schmidt, 2004). Therefore, it can be determined what kind of researches are needed by making overall evaluations about the existing studies associated with the subject as well.

A series of phases that should be followed exists in metaanalysis studies. First of all, the problem is determined. Then the literature is scanned in accordance with the problem. As a consequence of this, the attained studies are coded in terms of the determined criteria. The statistical analysis of the data is done after this phase. Finally, the findings obtained as a result of the analysis are interpreted (Pigott, 2012; Sánchez-Meca & Marín-Martínez, 2010). The effect of using games in teaching mathematics on academic achievement has been examined within the frame of mentioned phases in this research.

Data Collection

The research data were collected in April 2017. The studies examining the effect of using games in teaching mathematics on academic achievement in Turkey established the data resources. YOK (Higher Education Council), ULAKBIM (National Academic Network and Information Center), Google Scholar databases were used so as to access the studies. For this purpose, the mentioned databases were scanned with the keywords "game and mathematics, mathematics and game, teaching mathematics with game". As a result, 60 works were reached. The studies to be included in the metaanalysis were determined according to the following criteria:

- 1. Studies should be prepared between the years of 2000-2017.
- 2. Studies should be written either in Turkish or in English.
- 3. Studies should be open to access in YOK, ULAKBIM and Google Academic databases.
- 4. Studies should be related to preschool, primary school, middle school, high school and university students who are studying in Turkey.
- 5. The studies should be experimental and the pretest-posttest control group model should be used in the studies.
- 6. In the studies, the experimental group should be taught with game(s) and the control group should be taught based on the traditional methods.
- 7. In the studies, statistical values such as sample sizes, arithmetic means, standard deviation etc. of both the experimental and the control groups should be given to calculate effect size.

30 studies were selected in accordance with these criteria. It has been noticed that 4 of the studies were the articles generated from dissertations or thesis and the articles were included in the study while 4 dissertations or thesis owning an article were ignored. Consequently, totally 26 studies, 4 articles and 22 dissertations, were included in the meta-analysis. As two different achievement tests

were implemented to the same group in a master's thesis from these studies, 2 effect size values of this study were calculated. As three different control groups were found in one of the master's thesis, 3 effect size values of this study were calculated. As there were also 2 different experimental groups in a doctoral dissertation, 2 effect size values were calculated for this study. In order that there is not a confusion, the letters a, b, c were added next to the study year of this type of studies when the analysis results were stated. Eventually, 31 effect size values were calculated related to 26 studies included in the meta-analysis.

Coding the Data

A coding form was constituted in accordance with the inclusion criteria to use at the phases of meta-analysis study. This form includes information about study number, study name, author name, study type, study year, sample size, educational level of sample, learning domain, implementation period, and sample size, arithmetic mean, standard deviation of the experimental and control groups, and validity and reliability information of the utilized assessment instruments. The information about the studies, to be included in the analysis, were coded by the two researchers in order to determine correctly and transfer the data without any error. After the coding, the two researchers compared the forms. As a result of the comparison, there was not found any difference between two researchers' coding. Consequently, the analysis phases were started.

Data Analysis

There are two main statistical approaches, fixed effect model and random effect model, in meta-analysis process (Borenstein, Hedges, Higgins, & Rothstein, 2009; Hunter & Schmidt, 2004). The distribution of the effect sizes of the studies included in meta-analysis is considered when the model to be used in analysis process is determined. In order to determine whether the distributions are homogenous, Q statistics can be used. Zero hypothesis indicating that all the studies included in meta-analysis share a mutual effect size with Q statistics is tested using chi-square distribution (Borenstein, Hedges, Higgins, & Rothstein, 2009). If the value obtained as a result of Qstatistics is lower than p significance value and the value of degree of freedom (df) corresponding in chi-square (X^2) table, homogenous distribution is provided (Borenstein et. al. 2009). Otherwise (if it is higher than the value corresponding in chi-square table), it can be said that the distribution is heterogonous. If the effect sizes of the studies included in meta-analysis show homogenous distribution according to Q statistics, fixed effect model and if they show heterogonous distribution random effect model is preferred (Ellis, 2010). Another statistics that can be used for determining the distribution is \mathcal{F} . \mathcal{F} statistics

provides a ratio independent from size effect scale and its interpretation is heuristic (Higgins, Thompson, Deeks, & Altman, 2003). ℓ explains the heterogeneity effect in the analysis (Petticrew & Roberts, 2006). If the value calculated as a result of ℓ statistics is higher than 25%, it indicates heterogeneity; if it is 50%, it indicates medium heterogeneity and if it is 75%, it indicates high-level heterogeneity (Cooper, Hedges, & Valentine, 2009; Higgins, Thompson, Deeks, & Altman, 2003). Random effect model was used depending on the results of Q statistics and ℓ statistics (see Table 3) in this study.

Comprehensive Meta-Analysis (CMA) statistical programs were used for MetaWin, forest plot, funnel plot, publication bias, effect sizes and sub-group analysis for determining whether the effect sizes of the studies included in the study show normal distribution.

Funnel plot and Rosenthal's fail-safe N statistics were examined in finding publication bias associated with the studies. The fact that the effect sizes of the studies distribute around overall effect size symmetrically in funnel plot indicates lack of publication bias (Borenstein et. al., 2009). But an asymmetrical distribution might also remark a real heterogeneity (Tang & Liu, 2000). Therefore, it might not mean an absolute publication bias if the distribution is not completely symmetrical. Rosenthal's fail-safe N (FSN) statistics refers the number of new studies that should be added to the analysis in order to zero the effect size reached as a result of meta-analysis (Borenstein et. al., 2009). If FSN value (N) in the analysis is relatively higher than the observed studies, the results are enough resistant to publication bias (Rosenthal, 1991). In addition this, Mullen, Muellerleile, and Bryant (2001) produced N/(5k+10) (k is the number of included studies in meta-analysis) considering Rosenthal's fail-safe N statistics. In case that the value to be reached is higher than 1, they stated that the results are enough resistant to publication bias.

Hedge's g coefficient was used to calculate the effect sizes of the studies. Reliability degree was accepted as 95% in the calculations related to effect sizes. The criteria was taken into consideration that if it is between 0-0.20, it is weak; between 0.21-0.50, it is small; between 0.51-1.00, it is medium; and if it is higher than 1, it is large effect (Cohen, Manion, & Morrison, 2007, p. 521) while the effect sizes were interpreted. Educational level, learning domain, type of game, implementation period and sample size were identified as moderators in the study. Analog ANOVA test was utilized in the analysis of moderators.

The descriptive statistics of the studies examining the effect of game in the process of mathematics teaching on academic achievement in Turkey is presented in Table 1.



Table 1. The Descriptive Statistics of the Studies Examining the Effects of Game on Academic Achievement in Mathematics

		Frequency	Percentage (%)
	Article	4	15.38%
Study Type	Master's Thesis	19	73.07%
	Doctoral Dissertation	3	11.53%
	2004	2	7.69%
	2006	1	3.84%
	2007	2	7.69%
	2008	2	7.69%
	2009	1	3.84%
Church Warn	2010	2	7.69%
Study Year	2011	1	3.84%
	2012	3	11.53%
	2013	2	7.69%
	2014	1	3.84%
	2015	3	11.53%
	2016	6	23.07%
	Preschool	2	7.69%
=1 11 1	Elementary School	10	38.46%
Educational Level	Middle School	13	50%
	Higher School	1	3.84%
	Mathematics	16	61.53%
Learning Domain	Geometry	5	19.23%
	Mathematics and Geometry	5	19.23%
	Computer-Assisted	7	26.92%
Game Type	Musical Game	1	3.84%
	Pedagogical Game	18	69.23%
	1 -20 persons	-	-
Cample Cine	21-40 persons	6	23.07%
Sample Size	41-60 persons	15	57.69%
	61 or more persons	5	19.23%
	1 -5 hours	2	7.69%
	6-10 hours	5	19.23%
	11-15 hours	3	11.53%
Incolous and all the Desired	16-20 hours	4	15.38%
Implementation Period	21-25 hours	-	-
	26-30 hours	1	3.84%
	31 or more hours	2	7.69%
	Unidentified	9	34.61%
Total		26	100

Observing Table 1, it is seen that four of the studies included in meta-analysis are articles (15.38%), 19 are master's theses (73.07%), and three are doctoral dissertations (23.07%). The largest number of the studies were done in 2016 (6 studies, 23.07%). It is seen that middle schools (13 studies, 50%) and elementary schools (10 studies, 38.46%) were focused in the studies in terms of educational levels. Within the aspect of learning domain, 16 of the studies are related to mathematics (61.33%), five are related to geometry (19.23%), five are related to both mathematics and geometry (19.23%). seven of the games used in the studies are computer-assisted (26.92%), one is musical (3.84%) and 18 are various pedagogical games (64.23%). It is seen that the largest number of studies were done in the range of 41-

60 persons (15 studies, 57.69%), no study was done in the range of 1-20 persons. Among the identified studies, it is seen that most of the studies were implemented for 6-10 hours period (5 studies, 19.23%), there are nine studies (34.61%) in which the implementation period is not mentioned as hours.

Findings

Findings about the Effect of Game on Academic Achievement in Mathematics

Normal distribution plot has been observed in order to determine the convenience of combining effect sizes of 26 studies by meta-analysis. Normal distribution of the effect sizes of the studies is presented in Figure 1.

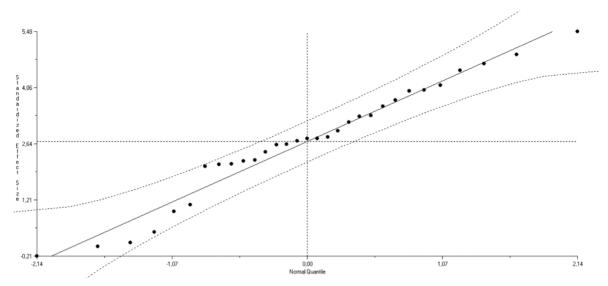
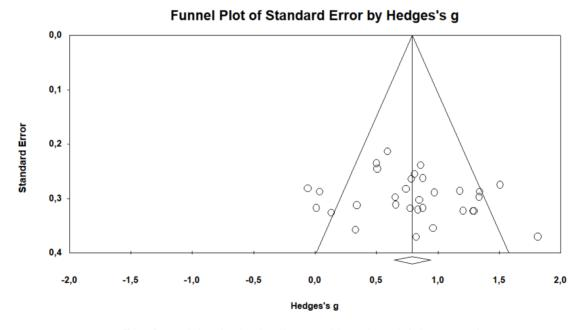


Figure 1. Normal distribution plot of the effect sizes of the studies included in meta-analysis

Looking at Figure 1, it is seen that the effect sizes of the studies distribute on the right and left sides of the normal distribution line and within the borders of confidence interval showed by dotted lines. Accordingly, it can be said that the effect sizes show normal distribution and they can be combined statistically by meta-analysis.

Before the effect sizes were calculated for the purpose of determining the effect of teaching by using games on academic achievement in mathematics, funnel plot of publication bias probability related to the studies included in meta-analysis was created and it is given in Figure 2.



 $\textit{Figure 2.} \ \text{Funnel plot related to the effect sizes of the studies included in meta-analysis}$

Looking at Figure 2, it is seen that the effect sizes generally show an almost symmetrical distribution at the middle part of the funnel plot and at the right and left sizes of the line indicating combined effect size. In case of publication bias, it would be asymmetrical. In addition to

this, the fact that the distribution is not completely symmetrical indicates publication bias. Therefore, Rosenthal's fail-safe N (FSN) was examined in addition to funnel plot. The related statistical information is given in Table 2.



Table 2. Calculated Rosenthal FSN Statistics Results Related to Meta-analysis Examining the Effect of Using Game on Academic Achievement in Mathematics

Bias Condition	
Zvalue for observed studies	15.02209
Pvalue for observed studies	0.00000
Alpha	0.05
Direction	2
Zvalue for Alpha	1.95996
Number of Observed Studies	31
FSN	1791

Investigating Table 2, it is seen that N (FSN) value was calculated as 1791. According to N/(5k+10) formula suggested by Mullen, Muellerleile, and Bryant (2001), the result 1791/(5*31+10) is 10.8545. In terms of this result, it can be stated that the studies included in meta-analysis are resistant to publication bias.

Calculating the effect sizes of the studies to be included in meta-analysis; homogeneity value, average effect sizes and confidence intervals according to fixed effect and random effect models are presented in Table 3 in order to determine the model to be selected.

Table 3. Average Effect Sizes and Lower and Upper Values of Confidence Interval According to Effect Model

Model	Average Effect Size Value (ES)	95% Confidence Interval for Effect Size		Standard Error (SE)	Homogeneity Value (Q)	Degree of Freedom	p	p
		Lower Bound	Upper Bound	. ,				
Fixed	0.781	0.679	0.884	0.052	64.579	30	53.545	0.000
Random	0.792	0.641	0.944	0.077				

Looking at Table 3, homogeneity value of the studies in meta-analysis is calculated as Q= 64.579 in terms of fixed effect model. Critical value of 30 degree of freedom is 43.773 at 95% confidence level in chi-square table. According to this result, it is seen that Q value (64.579) is higher than the critical value corresponding 30 degree of freedom in chi-square table (x^2 = 43.773 for df= 30). Depending on these findings, it can be stated that the analysed through meta-analysis heterogeneous distribution. Additionally, P value with 53.545% indicates heterogeneity over medium. Therefore, random effect model was chosen when the average effect sizes of the studies analysed through meta-analysis were calculated. The average effect size value was calculated as 0.792 with 0.077 standard error according to random effect model. The fact that the calculated effect size is positive indicates that treatment effect is on behalf of experimental groups. 0.792 effect size value reflects medium effect according to Cohen et. al. (2007). Depending on this reference, it can be inferred that using games in mathematics teaching affects academic achievement positively and this effect is at medium level.

Forest plot demonstrating the distribution of effect size values of primary studies examined through meta-

analysis according to random effect model is presented in Figure 3. The squares seen in Figure 3 reflect the effect sizes of primary studies, the areas of the squares reflect the weight of the effect size of the study it belongs within the overall effect size. The numerical values of these weights are demonstrated at the righmost part of the figure. The lines appearing at two sides of the squares represent upper and lower bounds of these effect sizes within 95% confidence interval. The equilateral quadrangle found at the lowest part of the squares indicates overall effect size. Investigating the effect sizes calculated, it is observed that the lowest effect value is -0.059 and the highest effect value is 1.815. Only 1 effect size value is negative among 31 effect sizes. Consequently, using games in the process of mathematics teaching affected on behalf of experimental groups in 30 studies.

Findings about Effect Sizes in Terms of Educational Level

Calculated effect sizes of the effect of using game in teaching mathematics on academic achievement in terms of educational level are presented in Table 4.

Table 4. Effect Size Differences in Terms of Educational Level

Variable	Homogeneity Value Between Groups (Q _B)	p	n Effec	Average Effect Size		nfidence r Effect Size	Standard
				Value (ES)	Lower Bound	Opper	Error (SE)
Educational Level	7.830	0.050					
Preschool			3	1.162	0.780	1.544	0.195
Elementary School			11	0.868	0.556	1.181	0.159
Middle School			16	0.661	0.492	0.829	0.086
Higher School			1	1.207	0.574	1.840	0.323

Meta Analysis

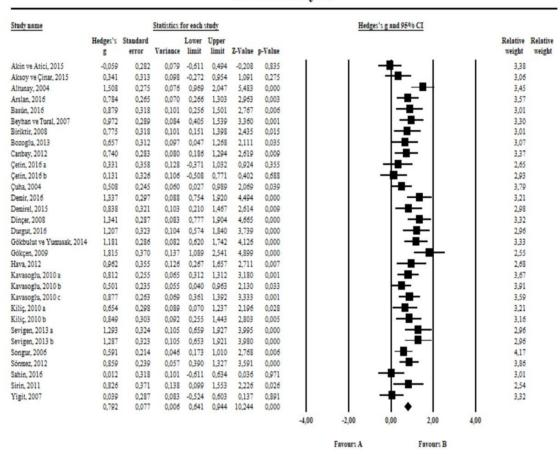


Figure 3. Forest plot of studies' effect sizes according to random effects model

Homogeneity value between groups in terms of educational level was calculated as (Q_B) 7.830. Critical value of 3 degree of freedom is 7.815 at 95% significance level in chi-square. It is seen that Q value is higher than the critical value corresponding to 3 degree of freedom in chi-square table (Q_B = 7.830, p= 0.050). Accordingly, a statistically significant difference between groups in terms of educational level is found. Regarding findings, using games in mathematics teaching has maximum effect on higher school and minimum effect on middle school in

terms of educational level. According to Cohen et. al. (2007), the effect sizes calculated for higher school and preschool are large, the effect sizes calculated for primary school and middle school are medium-sized.

Findings about Effect Sizes in Terms of Learning Domain

Calculated effect sizes of the effect of using game in teaching mathematics on academic achievement in terms of learning domains are presented in Table 5.



 Table 5. Effect Size Differences in Terms of Learning Domain

Variable	Homogeneity Value Between Groups (Q _B)	ρ	n	Average Effect Size	95% Confidence Interval for Effect Size		Standard
variable				Value (ES)	Lower Bound	Upper Bound	Error (SE)
Learning Domain	0.618	0.734					
Mathematics			20	0.787	0.595	0.979	0.098
Geometry			5	0.905	0.591	1.219	0.160
Mathematics and Geometry			6	0.712	0.299	1.125	0.211

Homogeneity value between groups in terms of learning domain was calculated as (Q_B) 0.6188. Critical value of 2 degree of freedom is 5.991 at 95% significance level in chisquare table. It is seen that Q value is lower than the critical value corresponding to 2 degree of freedom in chisquare table (Q_B = 0.618, p= 0.734). Accordingly, a statistically significant difference between groups in terms of learning domain is not found. Therefore, the academic achievement attained by using games does not show a statistically significant differentiation in terms of different learning domains. According to Cohen et. al. (2007), the

effect sizes calculated for learning domains have medium effect.

Findings about the Effect Sizes in Terms of Game Types

Calculated effect sizes of the effect of using game in teaching mathematics on academic achievement in terms of game types are presented in Table 6.

Homogeneity value between groups in terms of game types was calculated as (Q_B) 6.667. Critical value of 2 degree of freedom is 5.991 at 95% significance level in chisquare.

Table 6. Effect Size Differences in Terms of Game Types

Variable	Homogeneity Value Between Groups (Q _B)		n	Average Effect Size		ence Interval ect Size	Standard - Error (SE)
				Value (ES)	Lower Bound	Upper Bound	
Game Type	6.667	0.036					
Computer-Assisted			7	0.472	0.091	0.854	0.195
Pedagogical Game			23	0.859	0.711	1.008	0.076
Musical Game			1	1.341	0.777	1.904	0.287

It is seen that Q value is higher than the critical value corresponding to 2 degree of freedom in chi-square table (Q_B = 6.667, p= 0.036). Accordingly, a statistically significant difference between groups in terms of game types is found. Regarding the findings, musical games have maximum effect on academic achievement in mathematics teaching. According to Cohen et. al. (2007), the effect sizes calculated for computer-assisted games are low, the effect sizes calculated for pedagogical games

are medium, and the effect sizes calculated for musical games are large.

Findings about the Effect Sizes in Terms of Implementation Period

Calculated effect sizes of the effect of using game in teaching mathematics on academic achievement in terms of implementation period are presented in Table 7.

 Table 7. Effect Size Differences in Terms of Implementation Period

Variable	Homogeneity Value Between Groups (Q _B)	p	п	Average Effect Size Value (ES)	95% Confidence Interval for Effect Size		Standard
					Lower Bound	Upper Bound	Error (SE)
Implementation	8.313	0.216					
Period		0.2.0					
1-5 hours			2	0.337	-0.269	0.942	0.309
6-10 hours			7	1.010	0.655	1.365	0.181
11-15 hours			3	0.797	0.460	1.134	0.172
16-20 hours			4	0.849	0.566	1.132	0.145
21-25 hours			-	-	-	-	-
26-30 hours			1	0.341	-0.272	0.954	0.313
31 or more hours			2	0.349	-0.211	0.910	0.286
Unidentified			12	0.837	0.560	1.115	0.142

Looking at Table 7, it is seen that there is not a study in 21-25 hours implementation period range whereas implementation period is not identified in 9 studies. Homogeneity value between groups in terms of implementation period was calculated as (Q_B) 8.313. Critical value of 6 degree of freedom is 12.592 at 95% significance level in chi-square table. It is seen that Q value is lower than the critical value corresponding to 6 degree of freedom in chi-square table $(Q_B = 8.313, p = 0.216)$. Accordingly, a statistically significant difference between groups in terms of implementation period is not found. Therefore, the academic achievement attained by using games in different implementation periods does

not show a statistically significant differentiation. According to Cohen et. al. (2007), the effect sizes calculated for implementation periods of 1-5 hours, 26-30 hours and 31 or more hours are low, implementation periods of 11-15 hours, 16-20 hours and unidentified ones are medium, and the effect sizes calculated for implementation periods of 6-10 hours are large.

Findings about the Effect Sizes in Terms of Sample Size

Calculated effect sizes of the effect of using game in teaching mathematics on academic achievement in terms of sample size are presented in Table 8.

Table 8. Effect Size Differences in Terms of Sample Size

Variable	Homogeneity Value Between Groups (Q _B)	p	n	Average Effect Size	95% Confidence Interval for Effect Size		Standard
				Value (ES)	Lower Bound	Upper Bound	Error (SE)
Sample Size	1.016	0.602					
1-20 persons			-	-	-	-	-
21-40 persons			7	0.612	0.162	1.063	0.230
41-60 persons			17	0.861	0.661	1.061	0.102
61 or more persons			7	0.788	0.545	1.030	0.124

Investigating Table 8, it is seen that there is not a study in 1-20 persons sample size. Homogeneity value between groups in terms of implementation period was calculated as (Q_B) 1.016. Critical value of 2 degree of freedom is 5.991 at 95% significance level in chi-square table. It is seen that Q value is lower than the critical value corresponding to 2 degree of freedom in chi-square table $(Q_B=1.016, p=0.602)$. Accordingly, a statistically significant difference between groups in terms of implementation period is not found. Therefore, the academic achievement attained by using games with different sample sizes does not show a statistically significant differentiation. According to Cohen et al. (2007), the effect sizes calculated for sample size are low.

Discussion, Conclusion and Recommendations

In this meta-analysis study examining the effect of using games in the process of teaching mathematics, 31 effect sizes of individual studies was calculated. 30 of these values are positive while 1 of them is negative. The average effect value calculated according to random effect model is 0.792. This value reflects a low effect according to Cohen et. al. (2007). It has been observed that 4 studies (Akın & Atıcı, 2015; Çetin, 2016b; Şahin, 2016; Yiğit, 2007) have low effect, 4 studies (Aksoy & Çınar, 2015, Cetin, 2016a; Cuha, 2004; Kavasoğlu, 2010b) have small effect, 15 studies (Arslan, 2016; Basün, 2016; Beyhan & Tural, 2007; Biriktir, 2008; Bozoğlu, 2013; Canbay, 2012; Demirel, 2015; Hava, 2012; Kavasoğlu, 2010a; Kavasoğlu, 2010c; Kılıç, 2010a; Kılıç, 2010b; Songur, 2006; Sönmez, 2012; Şirin, 2011) have medium level of effect, and 8 studies (Altunay, 2004; Demir, 2016; Dinçer, 2008; Durgut, 2016; Gökbulut & Yumuşak, 2014; Gökçen, 2009; Sevigen 2013a; Sevigen 2013b) have large effect according to the calculated effect size values related to primary studies analysed through meta-analysis.

Accordingly, it can be inferred that using game in mathematics teaching process generally effects academic achievement positively. This result shows similarity with the literature. Ku, Chen, Wu, Lao, & Chan (2014) stated that game based learning is more effective than pencilpaper based (traditional) learning processes and the students feel more comfortable and their performances enhance in mathematics courses assisted by game based learnings. Uğurel (2003) remarked that mathematics teaching by using games and activities increases interest, provides motivation, offers the opportunity of active participation and permanent learning by providing use of all sense organs in learning process. Yılmaz (2014) expressed that teaching through games positively effects the students' academic achievement and their attitudes towards mathematics course. Özgenç (2010) stated that game based mathematics activities affect the interest of the students in the course and their participation positively, enhance their interaction with both their teachers and friends. Firat (2011) reported that mathematics teaching maintained by computer-assisted educational games has a positive effect on students' learning the concept of probability.

Educational level, learning domain, game type, sample size and implementation period related to the primary studies were determined as moderators and the effect sizes in terms of these values were calculated. Thus, it was examined whether the academic achievement attained by using game in the process of teaching mathematics differs statistically according to moderators.

The effect sizes of four different groups including preschool, primary school, middle school, higher school were calculated in terms of educational level in the analysis. Consequently, it was found out that maximum effect of using game in mathematics teaching process on



academic achievement is at higher school while minimum effect is at middle school level. The fact that there is only one study at higher school level might be effective in existence of a result like this.

The effect sizes of three different groups including mathematics, geometry and mathematics and geometry were calculated in terms of learning domains. Consequently, it was found out that the effect of using game in mathematics teaching does not differentiate according to learning domains, has similar effects in all three groups.

The effect sizes of three different groups including computer-assisted, pedagogical and musical games were calculated in terms of game type. Consequently, it was found out that using musical games has the maximum effect on achievement. The fact that there is only one musical game among the studies done by meta-analysis might have effected this result. However, some studies supporting this finding are encountered in the literature. For instance, Yılmaz (2006) stated that musical game activities are effective on 5-6 aged students' acquisition of number and operation concepts in his study.

The effect sizes of seven groups including 1-5 hours, 6-10 hours, 11-15 hours, 16-20 hours, 26-30 hours, 31 or more hours and unidentified were calculated in terms of implication period. Consequently, it was observed that the effect of using game in mathematics teaching does not differentiate according to implementation period.

The effect sizes of three groups including 21-40 persons, 41-60 persons, 61 or more persons were calculated in terms of sample size. Consequently, it was observed that the effect of using game in mathematics teaching does not differentiate according to sample size.

The effect of using game in the process of mathematics education on only academic achievement was examined in terms of different variables in this study. The effect of using game on motivation, attitude, achievement motive, achievement permanency and acquisition of concepts can be investigated in further researches.

The effect size of only one study at higher school level was calculated in terms of educational level in the analysis. No effect size at high school or faculty level was calculated. The effect size of only one study including musical game was calculated in terms of game type, as well. Accordingly, it can be argued that mentioned types of studies are needed to entirely determine the effect of using game in mathematics teaching. Additionally, it can be pointed out that the statistical values needed for meta-analysis should be given completely both in existing and future studies.

References

The references marked with asterisk (*) demonstrate the studies included in meta-analysis.

Afari, E., Aldridge, J. M., Fraser, B. J., & Khine, M. S. (2013). Students' perceptions of the learning environment and attitudes in game-based mathematics classrooms. *Learning Environments Research*, *16*(1), 131-150.

- *Akkuş-Sevigen, F. (2013). *Oyun Temelli Matematik Eğitim Programı'nın çocuğun matematik gelişimine etkisinin incelenmesi* (Unpublished master's thesis). Gazi University, Ankara.
- *Aksoy, N. C. ve Çınar, C. (2015). Dijital oyun tabanlı matematik öğretiminin 6. sınıf öğrencilerinin başarı ve başarı güdüsüne etkisi. *Journal of Educational Sciences*, 167-177.*Altunay, D. (2004). *Oyunla desteklenmiş matematik öğretiminin öğrenci erişişine ve kalıcılığa etkisi* (Unpublished master's thesis). Gazi University, Ankara.
- *Altunay, D. (2004). *Oyunla desteklenmiş matematik* öğretiminin öğrenci erişişine ve kalıcılığa etkisi (Unpublished master's thesis). Gazi University, Ankara.
- *Arslan, N. (2016). Oyun destekli öğretimin 5. sınıf temel geometrik kavramlar ve çizimler konusunun öğretiminde öğrencilerin başarısına etkisi (Unpublished master's thesis). Sakarya University, Sakarya.
- Artzt, A., & Armour-Thomas, E. (1992). Development of a cognitive-meta-cognitive framework for protocol analysis of mathematical problem solving in small groups. *Cognition and Instruction*, *9*(2), 137-175.
- *Aslan-Akın, F. ve Atıcı, B. (2015). Oyun tabanlı öğrenme ortamlarının öğrenci başarısına ve görüşlerine etkisi. Turkish Journal of Educational Sciences, 2(2), 75-102.
- *Başün, A. R. (2016). *Oyunla öğretimin çarpanlar ve katlar* alt öğrenme alanında başarı ve kalıcılığa etkisi (Unpublished master's thesis). Ondokuz Mayıs University. Samsun.
- Bellamy, J. S., & Mativo, J. M. (2010). A different angle for teaching math. *Technology Teacher*, *69*(7), 26-28.
- *Beyhan, N. ve Tural, H. (2007). İlköğretim matematik öğretiminde oyunla öğretimin erişiye etkisi. *Dokuz Eylül Üniversitesi Buca Eğitim Fakültesi Dergisi, 21,* 37-48.
- *Biriktir, A. (2008). İlköğretim 5. sınıf matematik dersi geometri konularının verilmesinde oyun yönteminin erişiye etkisi (Unpublished master's thesis). Selçuk University, Konya.
- Borenstein, M., Hedges, L. V., Higgins, J. P. T., & Rothstein, H. R. (2009). *Introduction to meta-analysis.* UK: John Wiley & Sons, Ltd., Publications.
- *Bozoğlu, U. (2013). *Ortaokul 7. sınıf matematik dersi alan-çevre ilişkisi konusunda oyun temelli öğretimin öğrenci başarısına etkisi* (Unpublished master's thesis). Ondokuz Mayıs University, Samsun.
- Brandt, B. (2013). Everyday pedagogical practices in mathematical play situations in German "kindergarten". *Educational Studies in Mathematics,* 84(2), 227-248.
- *Canbay, İ. (2012). *Matematikte eğitsel oyunların 7. sınıf* öğrencilerinin öz-düzenleyici öğrenme stratejileri, motivasyonel inançları ve akademik başarılarına etkisinin incelenmesi (Unpublished master's thesis). Marmara University, İstanbul.

- Card, N. A. (2012). *Applied meta-analysis for social science researh*. London: The Guilford Press.
- Cohen, L., Manion, L., & Morrison, K. (2007). *Research methods in education*. New York: Routledge.
- Cooper, H., Hedges, L. V., & Valentine, J. C. (2009). *The handbook of research synthesis and meta-analysis*. New York: Russell Sage Publication.
- *Çetin, Ö. (2016). Ortaokul öğrencilerinin matematiksel oyun geliştirme süreçlerinin başarı, tutum ve problem çözme stratejilerine etkisi (Unpublished doctoral dissertation). Necmettin Erbakan University, Konya.
- *Çuha, S. S. (2004). *Matematik öğretiminde eğitsel* oyunların başarı, akademik benlik, başarı güdüsü ve kalıcılık üzerindeki etkisi (Unpublished master's thesis). Hacettepe University, Ankara.
- *Demir, M. R. (2016). Farklı oyun türlerine dayalı matematik öğretiminin 1. sınıf öğrencilerinin erişi ve kalıcılık düzeylerine etkisi (Unpublished doctoral dissertation). Necmettin Erbakan University, Konya.
- *Demirel, T. (2015). Zekâ oyunlarının Türkçe ve matematik derslerinde kullanılmasının ortaokul öğrencileri üzerindeki bilişsel ve duyuşsal etkilerinin değerlendirilmesi (Unpublished doctoral dissertation). Atatürk University, Erzurum.
- *Dinçer, M. (2008). İlköğretim okullarında müziklendirilmiş matematik oyunlarıyla yapılan öğretimin akademik başarı ve tutuma etkisi (Unpublished master's thesis). Abant İzzet Baysal University, Bolu.
- *Durgut, A. (2016). *Meslek yüksekokulu öğrencileri için eğitsel matematik oyunu geliştirilmesi ve başarıya etkisinin incelenmesi* (Unpublished master's thesis). Balıkesir University, Balıkesir.
- Ellis, P. D. (2010). *The essential guide to effect sizes.*Statistical power, meta-analysis, and the interpretation of research result. New York: Cambridge University Press.
- *Erkin-Kavasoğlu, B. (2010). İlköğretim 6, 7 ve 8. Sınıf matematik dersinde olasılık konusunun oyuna dayalı öğretiminin öğrenci başarısına etkisi (Unpublished master's thesis). Gazi University, Ankara.
- Ernest, P. (1986). Games. A rationale for their use in the teaching of mathematics in school. *Mathematics in School, 15*(1), 2-5.
- Fırat, S. (2011). *Bilgisayar destekli eğitsel oyunlarla* gerçekleştirilen matematik öğretiminin kavramsal öğrenmeye etkisi (Unpublished master's thesis). Adıyaman University, Adıyaman.
- Glass, G. V. (1976). Primary, secondary, and meta-analysis of researh. *Educational Researcher*, *5*(10), 3-8.
- *Gökbulut, Y. ve Yücel-Yumuşak, E. (2014). Oyun destekli matematik öğretiminin 4. sınıf kesirler konusundaki erişi ve kalıcılığa etkisi. *Turkish Studies, 9*(2), 673-689.
- *Gökçen, E. (2009). *Ortak bölenler ve katlar konusunun oyun ile öğretiminin başarıya etkisi* (Unpublished

- master's thesis). Çanakkale Onsekiz Mart University, Çanakkale.
- *Hava, K. (2012). *Eğitsel bilgisayar oyunu tasarlama yönteminin, ilköğretim 4. sınıf öğrencilerinin akademik başarısına etkisi* (Unpublished master's thesis). Gazi University, Ankara.
- Higgins, J. P. T., Thompson, S. G., Deeks, J. J., & Altman, D. G. (2003). Measuring inconsistency in meta-analyses. *British Medical Journal*, *327*(7414), 557-560.
- Hunter, J. E., & Schmidt, F. L. (2004). *Methods of meta-analysis. Correcting error and bias in research findings.* Thousand Oaks, CA: Sage publications.
- Kazemi, F., Yektayar, M., & Abad, A. M. B. (2012). Investigation the impact of chess play on developing meta-cognitive ability and math problem-solving power of students at different levels of education. *Procedia-Social and Behavioral Sciences*, 32, 372-379.
- Ke, F. (2008). Alternative goal structures for computer gamebased learning. *International Journal of Computer-Supported Collaborative Learning, 3*(4), 429-445.
- Ku, O., Chen, S. Y., Wu, D. H., Lao, A. C. C., & Chan, T.-W. (2014). The effects of game-based learning on mathematical confidence and performance: High ability vs. low ability. *Journal of Educational Technology & Society*, 17(3), 65-78.
- Lipsey, M. W.. & Wilson, D. B. (2001). *Practical meta-analysis*. Thousand Oaks, CA: Sage publications.
- Marcus, A., Perry, B., Dockett, S., & MacDonald, A. (2016). Children noticing their own and others' mathematics in play. In B. White, M. Chinnappan, & S. Trenholm (Eds.). *Opening up mathematics education research* (Proceedings of the 39th annual conference of the Mathematics Education Research Group of Australasia) (pp. 439-446). Adelaide: MERGA.
- Mullen, B., Muellerleile, P., & Bryant, B. (2001). Cumulative meta-analysis: A consideration of indicators of sufficiency and stability. *Personality and Social Psychology Bulletin, 27*(11), 1450-1462.
- Özgenç, N. (2010). *Oyun temelli matematik etkinlikleriyle* yürütülen öğrenme ortamlarından yansımalar (Unpublished master's thesis). Karadeniz Teknik University, Trabzon.
- Petticrew, M., & Roberts, H. (2006). *Systematic reviews in the social sciences. A practical guide.* Malden, MA: Blackwell Publishing.
- Pigott, T. (2012). *Advances in meta-analysis*. New York: Springer Science & Business Media.
- Presser, A. L., Clements, M., Ginsburg, H., & Ertle, B. (2015). Big math for little kids: The effectiveness of a preschool and kindergarten mathematics curriculum. *Early Education and Development*, *26*(3), 399-426.
- Rosenthal, R. (1991). *Meta-analytic procedures for social research*. California: Sage Publication.



- Sánchez-Meca, J., & Marín-Martínez, F. (2010). Meta analysis. In P. Peterson, E. Baker, & B. McGaw (Eds.), *International encyclopedia of education* (Vol. 7, pp. 274-282). Oxford: Elsevier.
- *Songur, A. (2006). *Harfli ifadeler ve denklemler konusunun oyun ve bulmacalarla öğrenilmesinin öğrencilerin matematik başarı düzeylerine etkisi* (Unpublished master's thesis). Marmara University, İstanbul.
- *Şahin, H. B. (2016). *Eğitsel bilgisayar oyunlarıyla destekli* matematik öğretiminin öğrencilerin akademik başarılarına ve duyuşsal özelliklerine etkisi (Unpublished master's thesis). Eskişehir Osmangazi University, Eskişehir.
- *Şirin, S. (2011). Anaokuluna devam eden beş yaş grubu çocuklara sayı ve işlem kavramlarını kazandırmada oyun yönteminin etkisi (Unpublished master's thesis). Uludağ University, Bursa.
- Tang, J. L., & Liu, J. L. Y. (2000). Misleading funnel plot for detection of bias in meta-analysis. *Journal of Clinical Epidemiology*, *53*(5), 477-484.
- Trawick-Smith, J., Swaminathan S., & Liu, X. (2016) The relationship of teacher-child play interactions to mathematics learning in preschool. *Early Child Development and Care, 186*(5), 716-733.
- *Tural-Sönmez, M. (2012). *6. sınıf matematik derslerinde web üzerinden sunulan eğitsel matematik oyunlarının öğrenci başarısına etkisi* (Unpublished master's thesis). Çukurova University, Adana.
- Uğurel, I. (2003). *Ortaöğretimde oyunlar ve etkinlikler ile matematik öğretimine ilişkin öğretmen adayları ve öğretmenlerin görüşleri* (Unpublished master's thesis). Dokuz Eylül University, İzmir.
- Wolfgang, C., Stannard, L., & Jones, I. (2003). Advanced constructional play with LEGOs among preschoolers as a predictor of later school achievement in mathematics. *Early Child Development and Care*, *173*(5), 467-475.
- Wood, E., & Attfield, J. (2005). *Play, learning and the early childhood curriculum*. London: Paul Chapman Publishing.
- Yılmaz, E. (2006). Okul öncesi eğitim kurumlarına devam eden 6 yaş çocuklarının sayı ve işlem kavramlarını kazanmalarında oyun etkinliklerinin kullanılmasının etkisi (Unpublished doctoral dissertation). Çukurova University, Adana.
- Yılmaz, D. (2014). *Ortaokul 5. sınıf matematik dersi* geometrik cisimler öğretiminde, matematik oyunları kullanımının öğrenci başarısı ve tutumuna etkisi (Unpublished master's thesis). Gazi University, Ankara.
- *Yiğit, A. (2007). İlköğretim 2. sınıf seviyesinde bilgisayar destekli eğitici matematik oyunlarının başarıya ve kalıcılığa etkisi (Unpublished master's thesis). Çukurova University, Adana.
- *Zaif-Kılıç, A. (2010). İlköğretim 1. sınıf matematik dersindeki işlem becerilerinin kazandırılmasında

oyunla öğretimin başarıya etkisi (Unpublished master's thesis). Celal Bayar University, Manisa.