



The Giraffe Family

Helping to send babies home healthy



Every Step of the Way

From delivery to discharge, the Giraffe Family provides continuity across the product platform which makes it easier for the user to learn and use multiple products, and reduces staff training time.

Streamlined workflow

Because every patient is different, the Giraffe Family enables a **personalized approach to care** helping to closely monitor patient progress. The enhanced user interface offers a more intuitive and efficient interaction with the equipment while the alarm management minimizes alarm fatigue so clinicians remain focused on patient care.



Away screen: large numerics to get quick update on care

The care station enabler One Baby. One Bed.

When combined with the Giraffe Shuttle, Giraffe beds' convert into a mobile NICU care station providing continuity of care, uninterrupted warmth for the smallest patients and an efficient workflow for caregivers during intra-hospital transport.



The Giraffe Family has **connectivity capabilities** which enable communication to electronic healthcare records and hospital information systems; it is also equipped for future updates and upgrades.

Infection control

With advanced features and a hands-free alarm silence, the Giraffe Family is designed not to promote bacterial or fungal growth.



Hands-free alarm

Promoting healthy growth, development and Family Centered Care

The innovative Giraffe Family delivers exceptional thermoregulation and creates a protected environment for the optimal deployment of neurodevelopmental care by reducing unnecessary distractions and disruptions from touch, light and sound, while supporting family centered care to accelerate parental-baby bonding.



Full 360° rotation pressure-diffusing mattress.



Family Centered Care

Peace of mind and reduced total cost of ownership (TCO)

Leveraging the Giraffe common platform, GE supports your clinical and technical teams over the long run with backward compatibility and few upgradeable features so your fleet remains up-to date. Moreover, with the Giraffe Family you benefit from a tailored service offering maximum operational safety.

A Clinical Commitment

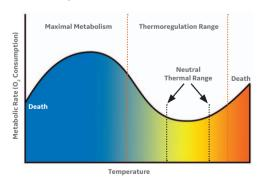
The management of premature infants has evolved over the past three decades to the point where infants now born as early as 22 weeks' gestation have a chance of survival.

Neuro-developmental Care approach

These tiny patients are at high risk of a variety of developmental problems including motor impairments, cognitive deficits, poor achievement, and behavioral disorders. For GE, promoting neuro-developmental care involves supporting the behavioral organization for each individual infant, enhancing physiological stability, protecting sleep rhythms, and promoting growth and maturation. These interventions include handling and positioning measures, reducing noxious environmental stimuli, and cue-based care. Educating and involving parents, acknowledging that they are the most important people in the infant's life and are critical to the infant's emotional, social and physical wellbeing, is a crucial part of Family Centered Care.

Thermoregulation

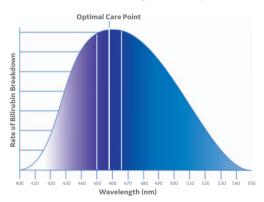
In premature infants, temperature regulation by the central nervous system control is not fully developed. The brain is unable to regulate the metabolism in order to adjust heat production in response to environmental temperature changes¹. Therefore, when environmental temperature changes occur, the premature infant is unable to maintain thermal stability.



Cold stress and hyperthermia may have serious consequences for all newborns. In small-gestational-age and preterm infants (<2500 g) these consequences may be devastating and may increase both morbidity and mortality rates.² Therefore it is extremely important that the microenvironment³ is able to maintain a Neutral Environmental Temperature (NTE) at which: oxygen consumption and metabolic rate are at a minimum, no additional calories are used for heat production and there is no heat loss.

Jaundice treatment

Elevated bilirubin levels can be toxic to the infant's central nervous system. 60% of all newborns become clinically jaundiced (up to 80% of preterms). It is the number one reason for hospital readmissions during the first week of life. The primary purpose for treating hyperbilirubinemia with phototherapy is to avoid the development of kernicterus, a condition with devastating long-term neurologic sequelae. Advances in technology offer the clinician choices about light intensity and delivery methods. There are couple of factors which influence the performance of phototherapy: the wavelength of light (nm), the irradiance level or intensity, the body surface area (cm²), the duration of phototherapy exposure and distance of the light to the patient.



Resuscitation

When it comes to infant resuscitation, time is as precious as your patient. Accurate assessment and rapid responses are necessary to help achieve positive outcomes in compliance with the latest neonatal resuscitation guidelines. Immediate access to everything you need right where you need it is essential to quickly and safely delivering neonatal resuscitation therapy.



Giraffe OmniBed Carestation

Healthy Growth and Development is a Journey

The Giraffe OmniBed Carestation is a full-featured incubator and radiant warmer in one, making its patient micro-environment very special. It was designed to bring babies one step closer to caregivers' expertise and their parents' embrace, and to going home healthy.





The Best of Both Worlds

Giraffe OmniBed Carestation allows thermal and physiological stability by delivering a 0.49°C temperature higher than conventional incubators⁴ thanks to:

double-wall design

cascade heating algorithm minimizing temperature swings **Comfort Zone**⁵ coach to set the NTE

active air boost

Using Giraffe OmniBed appears to deliver "improvements of at least 15% in clinical outcomes such as body temperature, growth velocity, ventilator use, chronic lung disease, weight stabilization, and electrolyte balance." 6





Comfort Zone

Active Air Boost

- A versatile bed: Its ability to smartly convert from a close incubator to an open warmer system offers the major advantage of an unrestricted patient access while helping to reduce the risk of infant stress as a result of bed transitions."³ The Giraffe OmniBed Carestation delivers appropriate thermoregulation needed during most clinical procedures from resuscitation to the surgery or any other NICU procedures such as intubation.
- Safe intra-hospital transports: From the delivery room to the NICU and beyond, the combination of the Giraffe OmniBed Carestation and the Giraffe[™] Shuttle[™] founds
 One Baby. One Bed. solution. The solution enhances the continuity of care by eliminating bed transfers and provides the power necessary for thermal and physiologic stability⁶ during intra-hospital transport.
- Hands-free silence alarm and hand-free canopy lift allows continuous sterile environment.

- Less negative touch: While some handling is necessary, the
 Giraffe OmniBed Carestation minimizes stressful touches as
 it helps reduce bed transfers in the first critical 10 days and
 ensures the best position of the patient during procedures
 thanks to the full 360° rotating, pressure diffusing Baby
 Susan mattress. Furthermore, the bed design encourages
 clinicians to provide positive touches and secure patient
 (bed tilting, XRay, canopy lift).
- The humidifier is designed with universal precautions of sterility in mind to protect against infection by boiling small amounts of water and directly inject the steam into the environment (ability to drain the system, no dedicated cleaning mode for humidifier). Easy to change and refill water reservoir on the go. 2 weeks cleaning cycle*.
- A quiet micro environment: Giraffe OmniBed Carestation operates at 40 dBA sound level which is below the AAP recommendation (45 dBA). In addition, its designs attenuates the outside noise level by about 12 dBA⁷ (double wall design, hood cover, loudspeaker position).
- Easy Kangaroo care: designed specifically to support parental bonding and contact as adjustable height, passthrough drawer, removable side wall panels. The patented mattress makes easy the first contact of the mother and the establishment of bonding to the child through barrier-free access no disturbing components in the mother seating area. Furthermore, the Giraffe OmniBed Carestation helps create the needed cosy environment with adapted alarm management during skin to skin procedure, simplified screen for parents.



Bonding to the child through barrier-free access

• Secure additional equipments from both sides' rails and customize your own care station.

Giraffe Incubator Carestation

Newborns in the NICU need extra special care from clinicians and their families. As one of the most advanced, neurodevelopmentally supportive closed microenvironments, the Giraffe Incubator Carestation is specially designed to give babies the comfort and stability they need to grow, heal and go home healthy. Features include:

- Air boost protects the baby from heat loss when either panel is opened to support thermal stability.
- Large color display (10.4") and touchscreen user interface helps clinicians streamline their workflow while monitoring and controlling the baby's environment.
- Customized screens contribute to the personalized, patient and family-friendly care environment while providing continued visual monitoring.
- Hands free alarm silence allows clinicians to quickly silence the alarms while providing care and maintaining a quiet environment
- Patented Baby Susan 360 ° rotating mattress enhances productivity by allowing the clinician to easily position the baby for clinical procedures, optimizing their efforts to get it right the first time and minimizing unnecessary baby stimulation.
- Pressure diffusing mattress reacts to the impact of the baby's body, reducing pressure points while minimizing motion, and disruption and maximizing comfort.

- In Whisper Quiet Mode, the Giraffe
 Carestation delivers a quiet acoustic environment. As the Giraffe Carestation provides
 a low noise level (40 dBA), the ambient
 noise in the NICU room becomes the major
 factor affecting neonate noise exposure in
 incubators.
- Smart Graphics trends help closely monitor changes in weight, thermo-regulation, humidity & servo oxygen.
- Connectivity capabilities enables communication with electronic healthcare records and hospital information systems; it is equipped for future updates and upgrades.



Giraffe Warmer

The Giraffe Warmer delivers powerful, uninterrupted thermal performance with fully-integrated features and options.

The result? A warm, comfortable, and developmentally-supportive environment for the baby. Complete access, visibility and control for the caregiver.

- Recessed Heater provides exceptional access and consistent, focused heat therapy during interventions.
- Warm up with no nuisance alarms prepares the surface for the baby without interrupting your caregiver activities – heater warmup time at 100% power is less than 3 minutes
- **Hands-Free Alarm Silence** allows you to control alarms without touching any surfaces during procedures.
- **Full-color Display** was designed to be easy to read nearby or from far. Full color trends track temperature, pulse rate, SpO₂, and weight.

- **Integrated Resuscitation option** helps to standardize the resuscitation practice.
- Built-in, dimmable observation lights and adjustable procedure light provide the lighting you need, when and where you need it.
- **Tall wall configuration** available to accommodate term babies.
- Giraffe Shuttle compatibility for One Baby. One Bed. workflow



Heat where you need it

The patented Hourglass Heat Profile provides uniform heat coverage across the mattress and the baby without warming the caregivers.



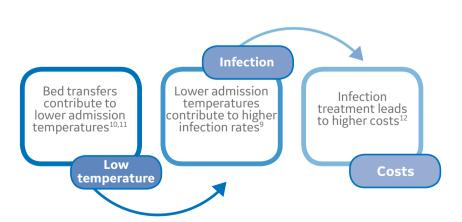


Giraffe Shuttle

The Giraffe Shuttle converts any Giraffe bed into a mobile NICU care station. It offers up to 45 minutes of electrical power⁸ to Giraffe beds, allowing you to provide continuity of care for sick babies while helping to provide a simplified and efficient intra-hospital transport for the infant. Fewer bed transfers and a simpler & guicker patient move – staff and patient stress reduction.

- Reduce the need for bed-to-bed transfers thanks to the One Baby. One Bed. solution
 - The Giraffe Shuttle, in combination with the Giraffe bed, helps reduce the potential clinical problems that can result from interrupted patient thermal regulation, patient touch, handling and movement, potentially challenging physiological stability when moving babies to and from a transport incubator.
- Customize your intra-hospital transport system.
 The Giraffe Shuttle provides the capability of mounting various accessories and auxiliary equipment.
- **Enjoy maneuverability.** The Giraffe Shuttle connects smoothly with any Giraffe; designed to make it easier for you to steer the bed in tight spaces, through doorways, down hallways, and around corners.
- Achieve workflow efficiency. In addition to all of its clinical advantages, the Giraffe Shuttle can help save time spent on transferring a baby from one bed to another and reduce the number of pieces of equipment to clean.

For every 1°C decrease in NICU admission temperature, the odds of late-onset sepsis were increased by 11% and the odds of dying were increased by 28%9







one bed to another.

Phototherapy solutions







Giraffe Blue Spot PT Lite – Offers high-intensity spot phototherapy for effective treatment of hyperbilirubinemia.

- Developmental care focus: Phototherapeutic Blue LED Light in one bulb only with a high irradiance and a narrow wavelength.
 Since the light source is tucked safely away in a box well removed from your patients, it protects the baby from ambient noise and heat.
- Lightweight package, innovative gooseneck design: focused light therapy directed at the patient minimizing undesired exposure, full integration with the Giraffe devices to save valuable NICU space.
- Lower Total Cost of Ownership: significant bulb cost savings, lasts up to 10,000hrs, significantly lower in-service costs (device downtime) than halogen and fluorescent bulbs.

BiliSoft™ LED Phototherapy System – Intensive therapy¹³ as easy as wrapping a baby in a blanket – while promoting developmental care and parent-infant bonding.

- A flexible LED pad brings light to the patient for a soft treatment maintaining skin integrity and allowing swaddling wherever baby is.
- High Output Intensity depending on the size of pad chosen, short and focus wavelength, long lasting light source (8,000 to 10.000 hours).
- Designed for developmental care and family-centered care allows parents to bond with the child, does not block access to the bed, non-interruptive therapy.

Combined together, the Giraffe Blue Spot PT Lite and BiliSoft LED Phototherapy System deliver healing phototherapy that meets and exceeds the recommendations of the American Academy of Pediatrics¹⁴ to provide intensive phototherapy treatment: high irradiance while maximizing surface treatment coverage.

BiliBlanket Light Meter II – Provides a reliable measure of light emission performance from phototherapy systems.

Resuscitation solutions

The **Giraffe Stand-alone Infant Resuscitation System** puts the life-saving capabilities your patients need right at your fingertips.

Clinical Efficacy

- Improved transition time for adjustment of the T-Piece system results in an approximately 3x faster transition to the desired pressure and correspondingly fewer breaths within the transition time.^{15,16}
- Easy to use with single knob to adjust PIP combined with a PIP override release knob to safely control the delivery of pressure > 30 cm H_3O .

All-in-one system

- Combines all critical features (as per ERC guidelines) to deliver a complete solution.
- Supports both T-piece and bag and mask configurations, suction, blended air/O₂ gas delivery, precise pressure and flow controls.

Streamlined design

- Quick, convenient, and unobstructed access to suction, blended gases, and monitored positive pressure capability.
- Innovative T-piece circuit promotes comfortable hand positioning and single-handed control of breathing.

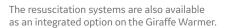
Compact and portable

- · Accepts both wall and tank gas inputs.
- Priority valve conserves tanks so they are available for transport.
- Quick and easy set-up at the bedside or on the go.
- Flexible mounting options on the Giraffe Shuttle, from roll-stands to GCX arms.



T-piece Resuscitation System

Bag-and-Mask Resuscitation System







Accessories



Giraffe OmniBed hood cover 6600-0825-800

Giraffe Incubator hood cover 6600-0846-800



Corner trays SE & NW 6600-1793-500 SW & NE 6600-1794-500



Giraffe tubing management arm 6600-0837-800



Giraffe silo support 6600-0853-800



Dovetail basket assembly M1187887



Swivel instrument shelf (12 in x 12 in) 90° / 6600-0865-700 360° / 6600-0513-801 attached



Giraffe Shuttle center shelf with shelf restraints M1171297



IV pole dual hook IV pump **12**" 0217-5378-800 mounting post **24"** 6600-0491-801



(20 in x 1 in) 0217-5376-800



GCX articulating arm with channel monitor/ display mount **16"** M1235864 **8"** M1236833



North end dovetail handle M1159084



Utility post $(3.5 \times 1 \text{ in})$ dovetail 0217-5374-800



Cord wrap holders (2) M1151830



Ventilator mounting pole 0217-5357-800



Retaining clips (6) 6600-0055-851



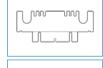
Giraffe easyload E-cylinder holder 6600-0836-800



Dovetail rail mount and slide bracket (female) 6600-0031-900

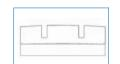


South end DIN rail M1181783





Tubing management North 6600-2146-500 South M1092337



HFOV side walls (2) east/west Giraffe M1092332



Higher side wall kit Includes: (2) east/west and (1) south wall M1179223

Giraffe Family options	Part Numbers
Giraffe Pressure Diffusing mattress	M1046467
Foam mattress	6600-1116-500
Humidification reservoir	6600-0216-850
Air filter (10 pcs.)	6600-0207-850
Disposable patient probe (box of 10)	2074816-001
Disposable patient probe (box of 50)	2074817-001
Reusable patient probe	2075796-001
Heat reflecting patch (box of 50)	2044385-001

Giraffe Family options	Part Numbers
T-piece, disposable (10 pack)	M1091335VS
T-piece, disposable with mask size 0 (10 pack)	M1091316VS
T-piece, disposable with mask size 1 (10 pack)	M1091365VS
Suction canister – 800 cc (box of 100)	M1154789
Canister Hydnophobic (1 pcs)	M1064655
Giraffe Exam Light IEC Plug	6600-0832-803
Giraffe OmniBed Retrofit Kit for Enhanced Canopy Sea	l M1208286
RS-232 Service Kit	6600-0257-850



BLUE connector for Giraffe Warmer (GE Masimo/Masimo SET1)	Part Numbers
LNCS	
Masimo interface cable, rectangular connector, 3.6 m	2017002-001
Masimo interface cable, rectangular connector, 1.2 m	2017002-002
Masimo interface cable, rectangular connector, 2.4 m	2017002-003
Masimo LNCS Infant Adhesive Sensor, 20/box	2051068-001
Masimo LNCS Neonatal Adhesive Sensor, 20/box	2051069-001
Masimo LNCS Neonatal PT Adhesive Sensor, 20/box	2051070-001
RD	
RD Set GE-05, Patient cable, 1.5 m	MASIMO-RD-4084
RD Set GE-12, Patient cable, 3.6 m	MASIMO-RD-4085
RD Set PDT, Adhesive Sensor, Box 20	MASIMO-RD-4001
RD Set INF, Adhesive Sensor, Box 20	MASIMO-RD-4002
RD Set NEO, Adhesive Sensor, Box 20	MASIMO-RD-4003
RD Set NEO PT, Adhesive Sensor, Box 20	MASIMO-RD-4004

RED connector for Giraffe Warmer (Masimo Rainbow/Masimo SET2)	Part Numbers
LNCS	
Masimo MX-3 LNCS-10 GE Cable, 3.0 m	2059006-001
Masimo LNCS Infant Adhesive Sensor, 20/box	2051068-001
Masimo LNCS Neonatal Adhesive Sensor, 20/box	2051069-001
Masimo LNCS Neonatal PT Adhesive Sensor, 20/box	2051070-001
RD	
RD Set MD20-05, Patient cable, 1.5 m	MASIMO-RD-4103
RD Set MD20-12, Patient cable, 3.6 m	MASIMO-RD-4104
RD Set PDT, Adhesive Sensor, Box 20	MASIMO-RD-4001
RD Set INF, Adhesive Sensor, Box 20	MASIMO-RD-4002
RD Set NEO, Adhesive Sensor, Box 20	MASIMO-RD-4003
RD Set NEO PT, Adhesive Sensor, Box 20	MASIMO-RD-4004

©2018 General Electric Company

GE Healthcare provides transformational medical technologies and services to meet the demand for increased access, enhanced quality, and more affordable healthcare around the world. GE (NYSE: GE) works on things that matter – great people and great technologies taking on tough challenges. From medical imaging, software & IT, patient monitoring, and diagnostics to drug discovery, biopharmaceutical manufacturing technologies, and performance improvement solutions, GE Healthcare helps medical professionals deliver great healthcare to their patients.

GE and GE Monogram are trademarks of General Electric Company.

Giraffe, GiraffeCare, OmniBed, Spot PT Lite, Baby Susan, Cascade, BiliSoft, Boost Air Curtain and WhisperQuiet are trademarks of General Electric Company.

All other product names and logos are trademarks or registered trademarks of their respective companies.

www.gehealthcare.com

JB56850XE 04/18

Nellcor	Part Numbers
SpO ₂ Adapter Cable, DOC10, 2.9 m for DINAMAP Pro 1000 v2, Pro and ProCare	2008773-001
Cable DOC-4 Pulse Oximetry Interface Cable, 1.2 m	2059001-001
Cable DOC-4 Pulse Oximetry Interface Cable, 2.4 m	2059000-001
SpO ₂ -Sensor MAX-N, Neo, Adhesive (24/box)	70124032
SpO ₂ -Sensor MAX-P, PED (24/box)	70124022
SpO ₂ -Sensor MAX-I, INF (24/box)	70124026

References

- 1 Maternal and Newborn Health/Safe Motherhood Unit, Division of Reproductive Health, World Health Organization 1997Thermal Protection of the Newborn: a practical guide. Retrieved from WHO_RHT_MSM_97.2.pdf.
- 2 Knobel, R. (2007). Thermoregulation and heat loss prevention after birth and during neonatal intensive-care unit stabilization of extremely low-birth weight infants. JOGNN, May-Jun, 36, (3), 280-7.
- 3 M. Gaylord, L. Mefford, J. Stafano, K. Leef, L. Lynam. "An Evaluation of a New Device in Maintaining Thermal and Physiological Homeostasis in Human Newborns". NANN, 2001
- 4 F. Loersch, M Schindler, K. Starr of GE Healthcare, J. Moore, L Lynam Bayne. "Risk Factors for intrahospital transport of newborn patients: A new solution to an old problem". Journal of Neonatal Nursing (2011) 17, 203-214
- 5 Influence of variations in the ambient humidity on insensible water loss and thermoneutral environment of low birth weight infants. 1984 Sauer PJ, Dane HJ, Visser HK
- 6 Kim SM et al. Improved care and growth outcomes by using hybrid humidified incubators in very preterm infants. Pediatrics 125(1), 137-145, 2010
- 7 Wubben, et al: 2011 The sound of operation and the acoustic attenuation of the Ohmeda Medical Giraffe OmniBed Noise Health J. 13:50 37–44
- Batteries are a fixed life storage device. As such, the use and care of the batteries will greatly affect battery life. Heavy loads and long run times will drastically reduce the life of the batteries. Refer to the product labeling for additional information. Giraffe Carestation or Panda Warmer combination and Giraffe Shuttle comply to IEC 606012-219, Medical electrical equipment (Giraffe OmniBed Carestation or Panda Warmer obtains power during transport, all functions are fully supported, temp & O₂ values are shown and visual and audio alerts are working in the event of any deviations).
- 9 Laptook AR, et al. Admission temperature of low birth weight infants: Predictors and associated morbidities. Pediatrics 2007; 119:e643-e649.
- 10 Nedrelow J, Bloom BT, and Clark RH. Admission temperature is an independent predictor of survival for infants born between 24-29 weeks gestation. Pediatric Academic Society Meeting, 5/7/2007, E-PAS2007:617934.25.
- 11 Bhatt DH, Carlos CG, Parikh AN, White R, Seri I, and Ramanathan R. Prevalence of transitional hypothermia in newborn infants on admission to newborn intensive care units. Pediatric Academic Society Meeting, 5/1/2007, E-PAS2007:617933.23. From 24 to 29 weeks... temperature had an independent effect on survival. "For each degree change there was an increase in survival by approximately 10%."
- 12 Payne NR, et al. Marginal increase in cost and excess length of stay associated with nosocomial bloodstream infections in surviving very low birth weight infants. Pediatrics 2004; 114:348-355.
- 13 Clinical Study proved the equivalency to the overhead light. Galylord et al. 2008
- 14 American Academy of Pediatrics, clinical practice guideline, subcommittee on hyperbilirubinemia: Management of hyperbilirubinemia in the newborn infant of 35 or more weeks of gestation, 2004; 297-316.
- 15 Bennett, S.; Finer, N.N.; Rich, W., and Vaucher, Y. A comparison of three neonatal resuscitation devices. Resuscitation. 67 (2005): 113-8.
- 16 Lynam, L.; Boyd, L.C., and Tsitlik. A. Bench evaluation of a novel T-Piece Resuscitation System design Abstract, GE Healthcare, 2007.