The GREEN Body Cleanse

HOW TO CLEANSE YOUR BODY AND HOME OF HARMFUL TOXINS USING ORGANIC METHODS

3

Dr. Edward F. Group III DC, ND, DACBN, DABFM

The GREEN Body Cleanse

How to Clean Your Body and Home From Toxic Chemicals and Disease-Causing Agents



Dr. Edward F. Group III, DC, ND, DACBN, DABFM

AUTHOR Dr. Edward F. Group III, DC, ND, DACBN, DABFM

BOOK LAYOUT AND DESIGN *Nida Ali*

Group, Edward F.: 1968-

The green body cleanse : how to clean your body and home from toxic chemicals and disease-causing agents / Dr. Edward F. Group, III.

p. cm.

Includes bibliographical references.

ISBN 978-0-9801449-2-5

1. Metabolic detoxification--Popular works. 2. Detoxification (Health). 3. Colon (Anatomy)--Diseases--Prevention--Popular works. 4. Nutrition. I. Title.

RA784.5 .G76 2009 616.34205—dc22

2001012345

THE GREEN BODY CLEANSE

Copyright © 2009 by Dr. Edward F. Group III 1st Edition. All rights reserved.

This edition published by Global Healing Center, LP. For information, address: 2040 North Loop West, Suite 108, Houston, TX 77018 www.globalhealingcenter.com

Published in the United States. No part of this book may be used or reproduced in any manner without the written permission of the publisher. Printed in Canada.

ISBN 10: 0-9801449-2-2 ISBN 13: 978-0-9801449-2-5

NOTE: The statements made in this book have not been evaluated by the FDA and are not intended to diagnose, treat, cure or prevent any disease.

The GREEN Body Cleanse and related media are provided for informational purposes only.



Printed on recycled paper. Printed with love.

Table of Contents



This eBook is interactive. Click on the page numbers below to jump to any section.

PART ONE:

How Disease Starts and Health Begins in the Colon

CHAPTER 1:

The Secret to Health	
What Is the Secret to Health?	17
Why Has This Been Kept a "Secret"?	18
What Happens When You Have a Toxic Intestine,	
Colon, or Liver?	20

CHAPTER 2:

What is a Toxic Colon?	25
What Exactly Does the Colon Do?	27
What Causes the Colon to Malfunction in the First Place?	28
How Clogged Is My Colon?	31
Examples of Potential Daily Toxin Intake	33

CHAPTER 3:

Conditions of a Toxic Colon	37
Constipation: What Is It?	37
IBS: What Is Irritable Bowel Syndrome?	41
Diverticular Disease: What Is It?	43
Celiac Disease: What Is It?	45
Inflammatory Bowel Disease: What Is It?	48
Colon Polyps: What Are They?	51
Colon Cancer: What Is It?	53

CHAPTER 4:

How Healthy is My Colon?	
The Bristol Stool Scale	58
Analyzing Your Stool	60
How Do I Identify Mucous in My Stool?	62
What Do Colored Stools Indicate?	62
Take the Colon Health Self-Test	65

CHAPTER 5:

The GREEN Body Cleanse Diet.	67
The Human Body's Biorhythms	68
The GREEN Body Cleanse–Diet Recommendations	69
The GREEN Body Cleanse–Sample Daily Menu	74

PART TWO:

How to Live in a Green, Toxin-Free Environment

CHAPTER 6:

How to Reduce Toxins from Food and Beverages	81
What Happened to All the Nutrients?	84
How Do Genetically Modified Foods Cause a Toxic Colon? 8	85
How Do Pesticides in Food Cause a Toxic Body?	88
How Do Meat and Dairy Cause a Toxic Body?	93
How Does Soy Cause a Toxic Body? 10	01
How Does White Flour Cause a Toxic Body? 10	02
How Does Table Salt Cause a Toxic Body? 10	04
How Does Monosodium Glutamate Cause a Toxic Body? 10	06
Cooking Food the Wrong Way! 10	09
How to Eliminate Body Toxins from Beverages 1	12
How Does Refined Sugar Cause a Toxic Body? 1	14
How Do Artificial Sweeteners Cause a Toxic Body? 1	18
How Does Caffeine Affect My Body? 12	22
How Does Alcohol Cause Body Toxins? 12	25

CHAPTER 7:

How to Reduce Toxins from Air and Water	131
How Can Air Cause A Toxic Body?	132
How Do Chemical Toxins Present an Indoor Air Hazard?	134
Toxins from Biological Contaminants in the Air	138
Am I Suffering From Sick Building Syndrome?	145
How To Eliminate Body Toxins from Water	147
Does a Solution Exist?	159

CHAPTER 8:

How to Reduce Body Toxins from Drugs and Stress	
Aren't Prescription Drugs Supposed to Fix What's	
Wrong with Me?	165
Can Antibiotics Damage My Body?	167

Are Vaccinations Toxic to the Body?	168
Does Stress Create Toxins in the Body?	171

CHAPTER 9:

How to Reduce Toxins from Heavy Metals & Radiation	181
How Toxic is Mercury?	182
How Toxic is Aluminum?	187
How Toxic is Lead?	188
How Toxic is Cadmium?	189
How Can I Protect Myself from Toxic Heavy Metals?	191
Is Radiation Toxic to the Body?	192
Toxic Effects of Geopathic Stress	199
How Do I Protect Myself from Radiation?	200

CHAPTER 10:

How to Reduce Toxins from Parasites	205
What Are Parasites?	205
What Parasitic Worms Can Invade the Body?	210
How Does Candida Affect My Body?	219
What Bacteria and Viruses are Toxic to My Body?	221
How Do I Avoid These Harmful Organisms?	225

CHAPTER 11:

The GREEN Body Cleanse	229
Step 1: Colon Cleansing	230
How Does Oxygen Cleanse My Body?	236
Benefits of Oxygen in the Body	237
6 Tips to Maximize Your Colon Cleanse	243
Common Questions and Answers About Colon Cleansing	251
The "Overnight Colon Cleanse"	254
What Other Options are Available for Colon Cleansing?	255
What Else Can I Do To Keep My Colon Healthy?	268
Step 2: Liver and Gallbladder Cleansing	272
Step 3: Parasite (Harmful Organism) Cleansing	282
Step 4: Chemical and Heavy Metal Cleansing	286
Step 5: Green Living Cleansing-Necessities to Cleanse Your	
Home and Work of Harmful Toxins	296
Dr. Group's Closing Statements	311

RESOURCES	13	;

APPENDIX-ILLUSTRATIONS	323
BIBLIOGRAPHY	327
INDEX	339
This eBook also contains information from the Supplemente that is included with the hardback edition.	al CD

SUPPLEMENTAL CD CONTENT		343
-------------------------	--	-----

Acknowledgements

I WANT TO THANK YOU FIRST AND FOREMOST AND I DEDICATE THIS BOOK TO YOU!

If it were not for you, I probably would not have written this book; my inspiration and years of knowledge come from knowing I am helping people every day. You are my inspiration and motivation, and you are my mentor; thank you.

There are many people in my life who have supported me, believed in me, given me hope, and shared with me information that literally changed my life. This list would be extremely long, and I am limited for space, so thanks to everyone who continues to be a part of my life. You all know who you are. Thank You, Thank You, Thank You!

A Special Thanks to my Immediate Family: My Mom and Dad in the heavens above, my lovely wife, Dr. Daniela Group, my organic sons, Edward IV and Kingston, Dr. Thetis Group, Dr. Joan Roberts, Dr. Jon Group and Family, Majka (Volim te puno), Tea and Jon Pollock and my favorite nephew, Luka, and niece, Tea. I love you and thank you for all of your support!

Last but Not Least: The Global Healing Center Family of Employees. Thank you for your commitment to excellence, all of your ideas and effort day in and day out: For helping people every day recapture their health, for believing and supporting my ideas and vision and making this company successful in making the world a healthier place to live!

1

INTRODUCTION



Dr. Edward F. Group III, DC, ND, DACBN, DABFM

Over the years, I've gathered a wealth of alternative healing knowledge from both my clinical practice and extensive research on preventing and eliminating disease as well as cleaning up the environment in which we all live. I wrote this book to share that information with everyone. Let's face it—the current health care systems are not working and the incidence of disease is climbing at an alarming rate. I want to expose to you the hidden truths behind the medical and industrial indus-

try, such as how these industries create disease and why modern medicine is designed to treat the symptoms of disease and not the root causes.

The great and dark secret of these industries is that they are designed to keep you from becoming well. Think about it—how could they stay in business making billions of dollars each year if they actually cured diseases and ended health-related suffering? They know as well as I do that all disease begins by the accumulation of toxins in the body and living in a toxic environment. Every harmful toxin you absorb into your body gets there either through skin contact, air, or by ingesting it directly. I estimate over ninety percent of all the toxins you take in enter through the intestinal lining. This means disease starts in the digestive tract and *health* begins in the digestive tract. I believe it's my purpose in life to teach you how critical it is to detoxify your body on the inside as well as the outside. Regardless of what the media and medical industry try to teach you through misinformation and misdirection, your body already possesses the self healing powers it needs to cure any ailment and disease; but you must learn how to activate your self-healing mechanism. Internal and external purification are the first, crucial steps towards achieving maximum health and vitality. By cleansing your body on a regular basis and eliminating as many toxins as possible from your environment, your body can begin to heal itself, prevent disease, and become stronger and more resilient than you ever dreamed possible.

We've all been taught to take some kind of drug or undergo surgery to fix what ails us, but it's just not true. Everyone can take control of their own health once they know how. I have witnessed people eliminating practically every disease from their bodies and regaining superior health after thoroughly cleansing internally and also detoxifying the environments in which they live. I have discovered the ultimate form of happiness by sharing this information and striving to make a real difference in the world. The purpose of this book is to give you the tools you need to make it happen—to live a long, healthy, and happy life. I firmly believe the real definition of a doctor should be one who teaches, not one who prescribes. This is my gift to each and every one of you!

Enjoy, Dr. Edward Group III, DC, ND, DACBN, DABFM

Shall Anto



PART 1 How disease starts And health begins In the colon

THE GREEN BODY CLEANSE - 7

1

CHAPTER ONE

THE SECRET TO HEALTH

Do you really want to know the single biggest reason why billions of people are suffering from poor health? The answer is right before your eyes! I recently revealed one of the most overlooked and suppressed health secrets in the world for a gathering of international scientists and natural health care practitioners as well as medical doctors. Tragically, this information has been withheld from the general public and has not been included as a part of standard medical training.

How do I know the answer for reducing and preventing disease?

I have focused on internal GREEN body cleansing with my patients throughout my career, and I have witnessed the prevention or outright elimination of practically all diseases. We always look to science for answers when, sometimes, the explanation is quite simple and staring us in the face.

So what is The GREEN Body Cleanse?

With all of the recent hype about being green and raising awareness of environmental issues, companies are now being encouraged to reduce their carbon footprint or go GREEN. What science does not tell you is that the fastest way to help create a GREEN environment is to reduce the visits to the doctor's office and stop using chemical based toxic products. The truth of the matter is that the root cause of a toxic environment is—PEOPLE!

Not much focus has been given to reducing our own body and home carbon footprint or keeping it clean and environmentally friendly. Can you imagine the impact it would have on the world if tomorrow we no longer purchased chemical based products or made trips to the doctor's office? In one day we could reduce the carbon footprint it would take twenty years to do by companies slowly going green.

My definition of the word GREEN is a clean body and home environment that is free from toxic chemicals and disease causing agents.

The GREEN Body Cleanse will teach you how to cleanse your body and home by using organic and naturally safe compounds designed to reduce the strain on the environment and activate your own body's self healing mechanism. It consists of the following five steps:

Step 1: Colon Cleansing

Step 2: Liver and Gallbladder Cleansing

Step 3: Parasite (Harmful Organism) Cleansing

Step 4: Chemical and Heavy Metal Cleansing

Step 5: Green Living Cleansing (Cleansing your home and work of harmful toxins)

For your benefit, I have included the contents of the supplemental CD at the end of this ebook which contains the full instructions, all natural and organic products, and recommendations I have used successfully for many years.

Though you may have been taught to believe otherwise, you can begin taking responsibility for your own health today and live a long, happy and environmentally GREEN life.

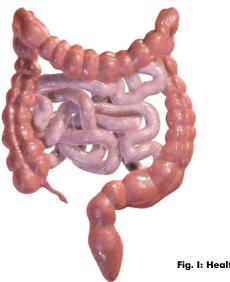


Fig. I: Healthy Digestive Tract

WHAT IS THE SECRET TO HEALTH? The Intestines and Colon!

Did you know that virtually all disease is caused by toxins entering your body through the intestines?

These toxins make their way into the bloodstream, subsequently causing blood toxemia or congestive toxicosis, overworking the liver, and then infiltrating every type of tissue. This process is the origin of the "dis-ease" mechanism. A small amount of toxins enter through the skin and lungs via direct contact and respiration, respectively.

Parasites, toxins from food, toxins from water, toxins from heavy metals, toxins from milk, soft drinks, coffee, alcohol, drugs, and everything else you ingest enter the body through the intestinal lining. Even toxins from the air you breathe pass through the intestines. These toxins become caught in the mucous linings of the mouth or nasal passages and then drain into the stomach, eventually making their way into the intestines.

The intestinal lining is exposed to millions of toxins every day!

Toxic intestines are simply not able to function properly because they are inhibited by layers of accumulated toxins, which become impacted waste material. This creates a narrowed passageway leading to constipation and other bowel problems. Constipation, as you know, makes having regular bowel movements difficult and leads to further impaction. If toxins are not eliminated from the intestines on a regular basis, they leach back into the bloodstream through what is called "leaky gut syndrome" where they can ultimately cause disease.

Why Has This Been Kept a "Secret"?

Perhaps "secret" isn't the most accurate word. Plain "lack of knowledge" might be a better choice. Ask any doctor to explain the role of the intestines and how they function in the body and I guarantee they will not be able to give you a definitive answer. Why is this? The answer is simple...

Doctors Are Not Being Taught to Prevent Disease!

If preventative measures and cleansing were taught in medical schools, many diseases we take for granted would simply cease to exist. The pharmaceutical industry, government-funded medical research, and virtual armies of around-the-clock medical staff would be unnecessary if people discovered all they had to do to achieve optimal health was keep their intestines, liver, body, and living environment clean. What we're really talking about is the loss of hundreds of billions of dollars in annual health care revenue through the health industry's persistent denial of preventative care.¹

Medical Science Can Explain the Function of Every Organ In the Body Except . . . the Appendix?

Sound strange? Why do you think so many people have their appendix removed? Doctors still don't know what the appendix is, much less what it does. Treatment methods as taught in medical schools dictate removing the appendix whenever it becomes inflamed. Why? The medical industry realizes a simple truth—without your appendix, you are destined for illness so doctors can prescribe more drugs, perform more unnecessary surgeries, or (even worse) treat you with deadly radiation as a "cure" that's definitely worse than the disease. So why is the appendix important anyway? Here's my theory: The appendix is located at the juncture of the small and large intestines and acts as a body regulator and communicator. The appendix monitors internal pH, the toxic load present, probiotics balance, and the opening and closing of the ileocecal valve, plus it sends messages to the immune system regarding activity in the bowel.

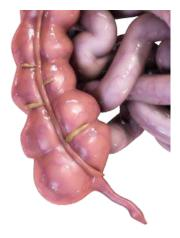


Fig. II: Appendix

The appendix is made up of lymphoid tissue (immune cells), and it regulates lymphatic, exocrine, endocrine, and neuromuscular functions. The appendix basically acts as a microcomputer relay station for the body. You might be wondering why the body's regulatory computer is located in the colon of all places? My answer is—why wouldn't it be? The intestinal tract is the first place everything enters our bodies. It has been estimated more than 200,000 appendices are removed in the United States each year.²

All too often, the digestive system and the colon in particular have the status of being "second-class organs" because we're embarrassed about their function—eliminating waste. Consider for a moment just how important these components are in the grand scheme of biology: the intestines are the first exposure point to, and thus the first line of defense against, environmental toxins to which we expose ourselves daily.

Imagine what would happen if you never cleaned your house, never took out the garbage, never vacuumed your car, or never took a shower. What would happen to your body (or your social life for that matter) after ten years of wallowing in filth? Your body would likely be repellent and disgusting beyond belief. We take a shower every day to clean the outside of our body, but when is the last time you gave your intestines a shower?

Guess what? If you ignore your colon for ten years (or twenty or

thirty), the same pollution and damage can happen on the inside of your body. I have spent years tracing the root causes of disease. Although everyone talks about toxic overload, no one is focusing on the real problem—where that overload takes place.

What Happens When You Have a Toxic Intestine, Colon, or Liver?

I mention the liver at this point because, after years of toxic buildup, the liver takes quite a beating and must be cleansed regularly just like your skin, house, or car. However, the intestinal tract is the first line of defense in the body. If toxins never infiltrate into the bloodstream from the intestines in the first place, the liver can function in its normal capacity.

When I had my natural health practice, I took on the hardest cancer and degenerative disease cases I could find because I loved the challenge. Patients would sometimes ask me during the initial consultation, "What are you going to do for me that all the other doctors couldn't do?"

I answered, "Let me ask you a question...what did all the other doctors do to cleanse or detoxify your body before giving you bottles of prescription medications (or bags of supplements)?" My patients would respond with confusion, "Cleanse? What is that?" Well, I didn't just tell them...I showed my patients the positive effect cleansing could have on their health.

After only a few months of cleansing, half their symptoms were already gone, and we hadn't even started addressing their condition. These results were just from the cleansing regimens I advised! I explained to them I don't actually "heal" anyone. True healing takes place from within and it is their responsibility to heal themselves.

As a doctor, I am morally obligated to teach you how to heal yourself!

People may have a shopping list of symptoms, but doctors are not finding and certainly not treating the root causes of disease. Many symptoms will disappear after a successful program of internal and external GREEN body cleansing.

You can give people the finest quality, wild-crafted, super-organic health supplements in the world until you are blue in the face, but you are still not addressing the core of their problems. Toxic overload results from a lack of internal cleansing.

What people do not realize is they need to cleanse their intestines on a regular basis as part of an ongoing health routine. *It is generally accepted that bowel movement frequency can range from three per day to three per week, but some people have just two per week or fewer.* Can you imagine the fermentation, putrefaction, rancidity, and sheer amount of toxins leaking into the bloodstream from a polluted colon that produces only two bowel movements a week?

A healthy person should have three to four bowel movements daily. Don't think so? This principle can be demonstrated by the animal kingdom. For every meal consumed, birds, fish, insects, and mammals have corresponding bowel movements.

Even the earth cleanses itself regularly with rain, snow melt-off, wind, volcanic eruptions, lightning, etc. Human beings should be no different. We should be having three to four normal bowel movements daily and cleansing our bodies regularly.

A healthy bowel transit time should be twelve to eighteen hours. The average transit time in Western countries is at least twice that—thirty-eight hours or more!³

It amazes me that the U.S. supposedly has the best medical researchers in the world and no one has made the connection between bowel transit time and the incidence of disease and digestive health in particular. "An assessment of colonic transit time enables the health care provider to better understand the rate of stool movement through the colon …" since, obviously, disease or impairment within the digestive system can lead to reduced efficiency.⁴ In other words, the slowing down of transit time can indicate the onset of constipation or further bowel disease.

Constipation and Other Digestive Disorders Affect One out of Five People in America⁵.

Most doctors respond to complaints of constipation by recommending a laxative, which is essentially a drug. Laxative sales in the last four years alone exceeded \$2.7 billion.⁶ One can easily conclude constipation (ironically, often drug-induced) is a very serious health concern in the United States. As westernized society continues to spread, digestive disorders are becoming prevalent in many other countries as well.

What is the response to digestive disease by the pharmaceutical companies? These companies depend on product longevity so they develop and patent laxatives which cause even further bowel damage so they can keep selling you their "treatment." If they actually cured anything, these companies would go out of business because the "treatment" wouldn't be needed anymore.

This obvious conflict between eliminating disease and continued profit makes me wonder if that's the reason most pharmaceutical drugs list "constipation" as a major side effect. You take something to treat your pain, high blood pressure, or arthritis, and you end up needing laxatives to treat the accompanying constipation. We have "lemon" laws to protect consumers from deceptive auto salesmen, but it's an accepted practice for drug manufacturers to grow rich from your misery. These companies sell you even more drugs instead of fixing what's wrong by addressing the root cause of your problem.

The key to renewed health is obviously to eliminate as many toxins as you can from your environment on a daily basis (see Part 2) before those toxins even reach your intestines. Let's face one of the main problems though—addiction.

How Many People Would Be Willing to Give Up Their:

- Choice cuts of meat (steak, veal, brisket, pork)
- Convenient fast foods (pizza, burgers, tacos, fried chicken, microwaved meals)
- Morning-motivating coffee (lattés, cappuccino, espresso)
- Delicious dairy (milk, butter, cheese, ice-cream)
- "Social lubricant" alcohol (beer, wine, mixed drinks)
- Soft drinks, energy drinks, diet drinks, and fruit- flavored drinks
- Smile-giving sugar (chocolate, cake, pie, candy-bars)
- White flour (tortillas, "enriched" wheat and white bread, doughnuts)
- And everything else that tastes good but is really bad for us

And what about depression, anxiety, fear, negative belief patterns, and learned behaviors that cause disease? From where do you think these negative emotions originate? I believe they arise from toxins leaking into our bodies from the intestines! These chemicals disrupt sensitive biochemical and hormonal balances by altering the electrical signals in the water within blood and living cells, thus causing depression, mood disorders, and other emotional disturbances.



2

CHAPTER TWO

WHAT IS A TOXIC COLON?

Let's imagine that your body is a car. Every three thousand miles or so you have your oil and filters changed because they've become caked with sticky black grunge from your engine. This buildup of sludge forces your engine to work harder to keep the car moving. All this extra work increases the wear and tear on your engine, and if something isn't done about it, eventually your engine will break down.

Most of us drive our cars for only a few hours each day, so we need to have the oil changed just once every two to three months. Your body, on the other hand, is working twenty-four hours a day and most of us go years without cleansing the insides of our bodies.

In many ways, your colon is like the exhaust pipe of a car. The gas in the fuel tank is sucked into the engine where it's mixed with air and fire to combust. This controlled explosion moves the pistons that create the energy to make the tires turn. This is a complicated process requiring a near-perfect balance of various mechanical, electrical, and chemical reactions. These processes create certain by-products or toxic residue. In the case of your car, those toxins are exhaust emissions.

Your body works in much the same way. The foods you eat are pumped from your stomach into your intestines where they are broken down to create the energy that keeps you moving. The foods we fuel our bodies with also create by-products. If the intestines are functioning properly, these by-products are expelled two to four times a day through regular bowel movements.

When your car's engine isn't running smoothly and its exhaust pipe becomes congested with polluted gunk, it backfires. So what do you think happens to your body when your colon becomes congested with its own kind of gunk?

Have you ever seen a rusted-out exhaust pipe with holes in it? Besides making it difficult to pass an emissions test, these holes can allow toxic exhaust fumes to leak into the passenger area of your car. With time, your colon can also develop holes. These holes allow toxins to leak into your bloodstream. Eventually, these toxins creep into other organs and bodily tissues where they fester and cause disease.

The harsh reality is that approximately one out of every thirty people in the United States develop some form of cancer during his or her lifetime (based on 2004 updated data).⁷ Today we are faced with more disease than ever before, and it keeps getting worse.

It may seem hard to believe, but all of the toxins discussed in this book enter the body through the mouth, nose, or skin, and they are absorbed directly through the intestines. Most people think the toxins they consume affect only their liver or kidneys, but that isn't the whole truth. Even though these organs process or filter as many toxins as they can, they eventually become overworked.

Normally, the liver tries to convert substances it receives from the digestive system into nutrients we can use. The problem is—both the liver and intestines are faced with more toxins now than they can possibly handle. These organs quickly become caught in a vicious cycle of passing toxins back and forth.

Before going any further, I'd like to make something clear—for ease of reading, I will often be referring to the "colon" and "intestines" as one entity. The GREEN Body Cleanse certainly describes colon cleansing, but just focusing on the colon without looking at the full intestinal tract would be addressing only half the problem. The small intestine and the colon (large intestine) must be cleansed regularly for you to achieve better health.

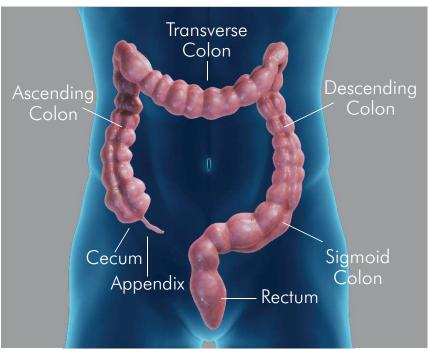


Fig. III: Anatomy of the Colon

Another word you're going to see used frequently is "toxin." By strict definition, a toxin is any substance that is damaging to living tissue, but I'll be using "toxin" generically to mean any foreign substance wreaking havoc on your health once it's inside your body. In the end, whether I'm talking about airborne pollutants from a refinery or yeast overgrowth in your intestines, I want you to remember that the results are the same—a toxic colon leading to a toxic body.

A general understanding of the inner workings of the colon and its processes is necessary to learn how to improve your intestinal health. Let's begin a brief overview of the anatomy and physiology of the colon.

What Exactly Does the Colon Do?

The colon, or large intestine, is one of the primary components of your digestive system. It's made up of basically the same types of tissue found in your skin, throat, stomach, and small intestine, but the colon has a few unique characteristics that set it apart from the rest of the digestive tract.

For one thing, no part of the large intestine produces digestive enzymes. That task is left entirely to the small intestine.

The colon is divided into four parts—the Ascending colon, the Transverse colon, the Descending colon, and the Sigmoid colon. Please refer to the image on the previous page.

After leaving the small intestines, waste enters the ascending colon on the right side of the abdomen. The ascending colon moves waste upwards to the transverse colon (spanning the gap to the descending colon) which in turn carries waste down through the sigmoid colon and out through the rectum.

Most of the vitamins and nutrients our bodies receive from the foods we eat have already been absorbed by the small intestines before reaching the colon. The colon's primary job is absorbing the leftover water to condense soft by-products into solid waste. The colon also takes in select water-tied nutrients such as electrolytes. The colon and small intestine can also absorb dangerous toxins, and it is my theory that these toxins are the root cause of most degenerative disease, emotional distress and environmental pollution.

A healthy colon is essential for your overall well-being. The colon is more than just a tube for the food you eat to pass through on its way out; it's a key part of the digestive process. When the colon stops functioning properly, digestion becomes disrupted and the essential vitamins, minerals, and other nutrients your body depends on to grow and thrive are no longer absorbed properly. An unhealthy colon is also less able to expel toxins in a timely manner.

What Causes the Colon to Malfunction in the First Place?

The food and drinks we consume obviously have a lot to do with keeping our colons healthy, but if maintaining our colons is as easy as making a few small changes to our dietary habits, why does the incidence of disease continue to skyrocket even among people with otherwise healthy diets? Well, the real problem is our constant exposure to everyday toxins in our living environment.

Day-in and day-out, we're drowning in a sea of toxic substances our

bodies aren't designed to handle. We eat chemically tainted food and drink contaminated water and beverages. We breathe polluted smog instead of oxygenrich air. When we finally notice our bodies beginning to break down, most people go to a medical doctor for help.

These doctors prescribe synthetic drugs that add to the problem. Drugs may cover up the symptoms, but they do nothing to treat the root cause of the disease.

I believe nearly every disease known to humanity is caused, triggered, or amplified by a toxic colon. As I explained in Chapter 1, nearly every toxin entering the body passes through the intestinal tract. When toxins are not expelled in a timely manner, they become trapped in intestinal mucous tissues, thus crippling the entire digestive system. Next, these toxins leak their way back into the body, weakening it and further slowing down intestinal processing.

Unfortunately, the vast majority of the medical establishment still fails to accept the importance of maintaining a clean colon for personal health. Are you beginning to see a pattern emerge? If toxins are not eliminated from the colon on a regular basis, they leak into the bloodstream through what is termed "*leaky gut syndrome*,"⁸ and cause *degenerative diseases* and emotional distress throughout the body.

Where exactly do all of these toxins originate? More importantly, what can we do to prevent toxicity and maintain our precious health? You already know our environment is in pretty bad shape, but do you know why toxins are hurting us or how they're doing it?

An unhealthy living environment leads to disease!

Very few of us take proactive steps to shield our bodies from toxins, much less fight against the industries responsible for creating them in the first place. To fully grasp the effects of toxins in your body, you must first understand the unique factors of your body. How healthy are the

DEFINITION

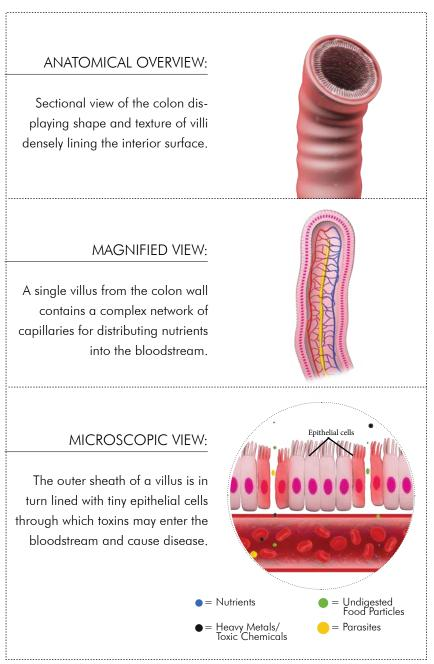
Leaky Gut Syndrome:

The formation of microscopic holes in the intestinal lining (caused by prescription drugs, poor diet, toxic materials, etc.) leading to increased permeability allowing food particles, toxins, parasites, chemicals and heavy metals to enter the bloodstream.

Degenerative Disease:

A state of disease in which the affected tissue progressively deteriorates over time.

Leaky Gut Syndrome



foods you eat? Do you exercise each day? How high is your personal toxin threshold?

How Clogged Is My Colon?

More than sixty million people in the United States are overweight to some degree.⁹ I'd say that's pretty clogged. According to the Centers for Disease Control and Prevention, "Results from the 2003-2004 National Health and Nutrition Examination Survey (NHANES)...indicate that an estimated 66 percent of U.S. adults are either overweight or obese."¹⁰ Poor adult health can often be traced to unhealthful habits developed during childhood.

DEFINITION

Impacted waste:

The accumulation of hard compacted fecal matter from years of poor dietary habits and toxic buildup. This waste matter adheres to the walls of the intestines and is not eliminated during regular bowel movements.

What do these findings tell us? Obviously, we are raising obese children that become obese adults, and without intervention, obesity can become a lifelong problem. But if we read between the lines, they also tell us generations of Americans are spending their entire lives facing constipation. We can put an end to this crisis and prevent children from becoming obese by teaching them about proper diet, exercise, and green body cleansing.

What does any of that have to do with a toxic colon? This trend towards increased body fat illustrates the common causes of colon toxicity—poor diet, lack of exercise, and a toxic living environment.

A well-balanced diet is essential to staying lean, healthy, and toxinfree, but a sudden spike on the bathroom scale may have less to do with what goes into your body than with what comes out of it (or in this case, what doesn't). Often, it's the same bad foods that are synonymous with an increase in weight that lead to clogged colons.

Hardened waste that obstructs bowel activity can also contribute to obesity. Perhaps you've heard the myth that John Wayne had over forty pounds of *impacted waste* in his colon at the time of his death. In truth, the average American probably has several pounds of hard, compacted fecal matter caked along the sides of their bowels by the time they're thirty years old.

That is a year's worth of toxins festering away inside the body. If

Normal Healthy Colon

Unhealthy Toxic Colon



Fig. V: Comparison of Healthy and Unhealthy Colons

healthy, consistent bowel movements and regular green body cleansing had eliminated the bulk of these toxins, this situation could have been prevented. When toxic residue accumulates over time this can lead to swelling in the walls of the large intestine. This is just one of the more obvious symptoms of "bowel toxemia" or a *toxic colon*.

It's easy to see the differences between the two pictures above. The colon on the left is obviously healthy and full of life. Unfortunately, the average colon looks a lot more like the disease-ridden image on the right.

Evacuating your bowels when you need to is one of the most important things you can do to help maintain your health. Many people are so busy they simply won't take the time to have a bowel movement when the urge strikes. Some people prefer to have bowel movements only at home and will go to great lengths to avoid using a public restroom. If the delay

DEFINITION

Toxic Colon: A colon that has been damaged by toxic substances causing injury or illness. is too long or too frequent, ignoring the urge to "go" can lead to constipation and fecal compaction, both of which can cause stool transit time to slow down. If undigested food remains in the body too long, proteins putrefy (producing toxic ammonia, hydrogen sulfide and other toxins), carbohydrates ferment (producing ethyl alcohol or lactic acid), and fats turn rancid (creating highly reactive toxic molecules which destroy nutrients and vitamins). This changes the compounds in the food so they become harmful instead of beneficial. This rotten food collects inside the colon, making regular bowel movements increasingly difficult.

Have you ever noticed that some people who smoke, drink, and never exercise still live long, disease-free lives while others who make healthy choices and practice balanced, vegetarian diets develop illnesses? It doesn't make sense, does it?

Everyone has his or her own tolerance level for chemicals and other substances entering the body, levels that are dependent on lifestyle, environmental exposure, stress levels, and even genetics. This is known as the body's "toxic threshold" or the amount of toxic abuse the body can handle on a daily basis before it starts to break down.

To provide an example of how many factors discussed in this book contribute to a toxic colon and the importance of regular intestinal, body and home cleansing, I've created a list of daily toxin-exposure examples. There's no way to know exactly how many toxins from each category you're taking in each day, but this gives you an idea of the risk factors and toxins you may be exposed to.

Depending on your everyday environmental and personal health choices, these numbers could be greater or less than the examples provided.

Examples of Potential Daily Toxin Intake

Let's assume your body can handle only one million toxins every twentyfour hours before it's overloaded. Every twenty-four hour period, you may consume the following amounts of toxins:

Toxins from Food: 325,000

White flour, sugar in desserts, hormones and antibiotics, soy, pesticides, genetically modified foods, MSG, hydrogenated oils, fast foods and cooked, boxed, canned, processed foods, etc.

Toxins from Beverages: 160,000

Pasteurized milk, soft drinks, diet colas, "energy" (highly caffeinated)

drinks, sports drinks, juice concentrates, coffee, alcohol, refined sugars, artificial sweeteners, artificial coloring, etc.

Toxins from Air: 200,000

Fossil fuels, benzene, smoke, chemtrail residue, paint fumes, carpet outgassing, pet dander, mold and mildew, dust mites, air fresheners, cleaning supplies, etc.

Toxins from Water: 150,000

Arsenic, fluoride, chlorine, prescription drug residue, pesticides, rocket fuel (perchlorate), Bisphenol-A (toxin used in making plastic water bottles), C8 (the chemical used to make Teflon^{®11}), bacteria, parasites, etc.

Toxins from Prescription Drugs: 180,000

Aluminum, mercury, aspartame, chemotherapy, left-over animal parts from meat processing plants, synthetic chemicals, liver toxic glues, fillers, binders, artificial colorings, spermicides, synthetic hormones, vaccines, etc.

Toxins from Microbes (Parasites): 525,000

Bacteria, yeast, fungus, worms, amoebas, and viruses all feed off a host organism (you, in this case). These organisms consume your vital nutrients and then deposit waste matter (massive amounts of harmful acids and toxins) in your system.

Toxins from Physical / Emotional Stress: 200,000

Depression, anxiety, fear, and other negative emotions cause the body to over-produce stress hormones and other compounds to fight these conditions. This is dangerous because the body damages itself in the process.

Toxins from Heavy Metals: 130,000

Cookware, deodorant, chemically poisoned fish, mercury dental fillings, cosmetics, aluminum cans, food, water, light bulbs, many herbal supplements, toothpaste, vaccines, household and automobile paints, etc. **Toxins from Radiation: (Causes Cell Damage and Death): 230,000** Microwave cooking, X-rays, fault lines (geopathic stress), power lines, cell phones, computers, household appliances, fluorescent lighting, hair dryers, irradiated foods, etc.

Total: 2,100,000 toxins every 24 hours—more than twice what I've proposed as a maximum tolerance. This may seem like an enormous number of toxins, but a single bag of a synthetic sugar substitute can contain over ten thousand toxic molecules in the form of artificial ingredients. I will describe each type of toxin in greater detail in the second part of the book and I'll tell you exactly how to either replace or eliminate these toxic substances from your diet and environment.

If your body can handle only one million toxins, but you are exposed to over two million toxins each day, your body is losing vital energy all the time from trying to detoxify and flush out these substances.

Now can you see what's happening inside your body every day?

I like to give the example of one million, but this is actually a very low estimate. Your intestinal lining is directly exposed to these toxins every day and, if these toxins are not eliminated, they can leak into the bloodstream initiating the disease process.

Later, in part two *How to Live in a Green Toxin-Free Environment*, I'll explain how disease originates from a toxic colon and relate some shocking statistics, but my primary goal is to teach you how to prevent disease, how to clean the intestines, home and body properly, and how to activate your body's self-healing mechanism.

I believe people need to know how to address and eliminate the root cause of their health problems as well as addressing any current symptoms they may have.

We have other options available to us besides total reliance on the medical system. We do not need a prescription drug or surgery to fix everything. Drugs and surgeries do not address the root cause of the condition. That's why I wrote this book, so you can understand why we're dealing with so many degenerative diseases and toxic bodies today. It's a combination of factors directly related to the environment to which you expose yourself. It's not just one particular toxin (such as cigarette smoke, alcohol, or fried foods) that causes disease. It's a combination of many different factors caused by too many toxins coming in and not enough going out!

As I have stated before, the colon is the most neglected organ in the body, perhaps due to embarrassment or lack of knowledge regarding its importance in the health hierarchy. Nevertheless, the colon usually does not receive as much attention as other organs in the body. The colon is just as vital to life as the other organs and, in fact, it can be the determining factor between feeling great or living a life filled with illness and fatigue.

If everyone knew that regaining their health was as easy as cleaning their bodies regularly and slowly changing the environments in which they live and work, as a society, we wouldn't need or be dependent upon prescription drugs or worrying about decaying environment. This concept probably doesn't sit well with the pharmaceutical industry's moneymaking scheme of addressing only symptoms instead of the root cause of disease!

3

CHAPTER THREE

CONDITIONS OF A TOXIC COLON

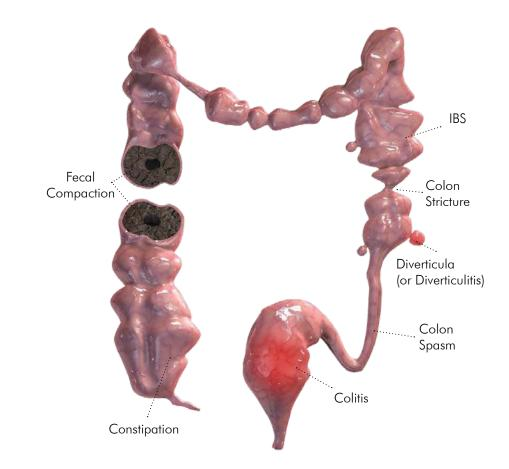
This chapter briefly explains some of the more common conditions caused by the accumulation of toxins in the colon. Most people believe their bowels are fine, but read on to learn exactly what can happen when you don't cleanse your intestines and colon on a regular basis.

> Common Bowel Conditions Caused by Everyday Toxin Exposure

Constipation: What is it?

Millions of Americans exhibit constipation symptoms ranging from slower than normal transit time to full, chronic constipation on a frequent basis. I feel the majority of people have clogged colons to some degree. Constipation is so prevalent and widespread it should be listed as an epi-

Multiple Diseases and Conditions of a Toxic Colon



demic. Whether you think so or not, you are probably constipated according to the true meaning of the word. The shocking truth is—the medical definition of constipation is just plain wrong!

Although the medical definition of constipation is "the passage of small amounts of hard, dry bowel movements, usually fewer than three times per week." As I said earlier, birds, horses, cows, rabbits, ducks, and anything that lives and eats from the earth produces multiple bowel movements daily, sometimes more than ten per day. When is the last time you saw a cow straining in the field or a bird constipated (instead of "decorating" every statue in sight)? Your bowel habits should be no different. We should be having multiple bowel movements daily.

The Real Definition of Constipation: If you are not having a minimum of two soft, easy-to-pass bowel movements daily, then you are constipated because waste is accumulating in your system.

Even if you're going pretty regularly, you can still have pounds of hard compacted fecal matter in your intestinal tract. Many people suffering from constipation feel like they have incomplete bowel evacuations and this causes them to strain even more. Straining can lead to anal fissures or hemorrhoids over time. Other symptoms of constipation can include increased bowel sounds, bloating, gas, fatigue (from the toxins), bad breath, and skin blemishes.

You might be surprised to learn bad breath is a commonly overlooked symptom of constipation, but it makes perfect sense when you think about it. After all, the mouth and stomach are connected. A digestive tract that's sluggish—gasses rising up from the stomach or intestines—can cause the mouth to have a putrid odor. If you smell this odor, you need to address the root cause by cleansing your system and eliminating toxins from your environment. Your body will always give you signs when something is wrong. You just need to learn how to listen to them.

Skin eruptions or blemishes can also be signs of a colon trying to eliminate toxins. It's true—constipation can cause acne or worsen existing skin problems.

Many people fail to understand the skin is a major organ that aids in eliminating waste. If the liver and kidneys become overwhelmed by toxic substances that need to be evacuated from the body, the skin does its very best to help in this effort through sweating. Individuals who are constipated are typically backed up inside with fecal matter. While it's impossible for the skin to remove fecal matter, the epidermis (the outer layer of the skin) can show symptoms of attempting to rid the body of toxins by breaking out.

Many people ignore their constipation because they have lived with it for so long, but it is one of many precursors for all bowel disorders and other diseases of the body such as bowel obstruction, which is characterized by a tender stomach and vomiting. Ironically, constipation can also lead to episodes of diarrhea. Paradoxical diarrhea occurs when soft or liquid waste matter passes around the impacted matter lodged in the colon. X-rays performed during these stages of constipation can reveal the location of the impacted fecal matter in the bowel, and surgery is sometimes required in cases of severe constipation.

The good news is-by keeping the intestines cleansed, people do not have to suffer from constipation any longer!

How Does Regular Intestinal Cleansing Eliminate Constipation?

- Cleans the encrusted buildup from the walls of the intestinal lining, thereby increasing the absorption of the vital nutrients your body needs.
- Helps promote bowel movements that are more frequent.
- Helps promote better consistency and volume of stool.
- Makes it easier to pass stools without straining.
- Greatly reduces the chances of developing constipationrelated diseases.
- Reduces the number of toxins absorbed into the blood.
- Improves bowel transit time (time from eating to elimination).

IBS: What is Irritable Bowel Syndrome?

IBS, also called "spastic colon," affects about fourteen percent of American adults.¹² It is characterized by mild but persistent problems in the gut. IBS symptoms may even pose long-term danger to the colon, and IBS can seriously interfere with the everyday lives of people with the condition. In most cases, the triggers and symptoms of IBS can be managed through a combination of dietary and lifestyle improvements along with consistent colon cleansing.

DEFINITION

Serotonin:

A chemical hormone that carries messages from one part of your body to another. Serotonin helps regulate emotions, body temperature, sexuality, appetite, and bowel function.

What are the symptoms of IBS?

Abdominal discomfort and bloating are the most commonly reported complaints, but a number of other symptoms are also regularly documented. Some people are chronically constipated and report straining to have a bowel movement. Some people experience diarrhea, which is on the opposite end of the "bowel movement spectrum," and still other people experience alternating bouts of constipation and diarrhea.

Moreover, people with IBS frequently suffer from depression and anxiety, which can worsen their symptoms. Similarly, the symptoms associated with IBS can cause a person to feel depressed and anxious, so the cycle repeats itself.

Did You Know?

Serotonin is produced and stored within the cells lining the digestive tract. Current research suggests serotonin plays a key role in the motor-sensory and excretory functions of the digestive tract and that damaged receptor sites may contribute to the onset of IBS. In fact, "Serotonin is... a vital link in the brain-gut axis."¹³ Unbalanced serotonin levels may therefore lead to increased abdominal discomfort and bowel movement difficulty.

According to medical science, no specific cause of IBS has been identified, although some theories suggest many people with IBS may be overly sensitive to certain substances that do not bother the typical digestive system. Stress, large meals, parasites, medicines, certain foods, coffee, milk, and alcohol are some of the many stimuli that can irritate the colon.

I'll let you in on a little secret (which I'm sure you know by this point). You want to know what really causes IBS? It's the accumulation and constant bombardment of toxins within your colon!

Who is at risk for IBS?

Irritable Bowel Syndrome occurs about thirty percent more often in women than in men,¹⁴ and it tends to begin in early adulthood. Genetics may play a role since many people who suffer from IBS have relatives who also have IBS.

It can be quite difficult to diagnose this condition because there are no indications presented during a standard colon examination. Instead, doctors are forced to rely entirely upon the medical history provided by the patient. Not everyone who has IBS seeks treatment due to embarrassment, economic difficulties (no insurance), lack of health education, etc. And thus, this is one of the most often misdiagnosed conditions. "One challenge of population-based IBS studies is ensuring that IBS is accurately diagnosed using specific, validated criteria, rather than the clinical judgment of health care professionals."¹⁵

How Does Regular Colon Cleansing Help Relieve and Prevent IBS?

- Eliminates built up toxins and rids the intestinal walls of yeast and harmful bacteria (this sets the stage for rebalancing your intestinal flora with beneficial bacteria). People with IBS lack beneficial probiotic bacteria in their bowels.
- Helps relieve stress and anxiety, which contribute to flareups of IBS.
- Helps calm the irritated and overactive nerves in the intestinal tract thereby reducing inflammation associated with IBS.

- Decreases transit time to reduce the constant irritation of the bowel lining.
- Helps relieve abdominal cramping, bloating, gas, and pain associated with IBS.

Diverticular Disease: What Is It?

As we age, the lining of our intestines becomes thin and loses elasticity and strength. Small pouches of tissue, ranging in diameter from five to more than twenty millimeters, known as diverticula' bulge through these weak areas. Nearly one-third of adult Americans have at least a few of these pouches in their intestines, and some studies estimate as much as sixty percent of the elderly population has them.¹⁶ The condition of having these small pouches is referred to as Diverticulosis.

For the most part, Diverticulosis goes unnoticed. But in about onefifth of the cases, the pouches become irritated or infected and this is referred to as Diverticulitis. The infected pouches can make bowel movements very painful, which can lead to chronic constipation and other health complications.

DOCTOR'S NOTE:

In the United States alone, Diverticular disease accounts for over a million physicians' office and hospital visits each year.¹⁷ Think about the reduction in carbon footprints and the ability to create a GREEN environment without all these trips to the doctor's office!

What are the symptoms of Diverticular Disease?

Many people experience no symptoms whatsoever with Diverticulosis, but some have reported mild cramps, constipation, and bloating.

Diverticulitis, on the other hand, is characterized by abdominal pain (especially along the left side), cramping, constipation, fever, nausea, vomiting, and chills.

Since these symptoms are associated with a number of other intesti-

nal conditions, Diverticular disease can be difficult to diagnose. To make a prognosis, a doctor should first ask a series of questions about the patient's bowel habits, diet, and other risk factors. A digital rectal examination may also be performed. Other methods include x-rays, ultrasound, CT scanning, colonoscopy, and sigmoidoscopy.

Untreated, the disease can also lead to a number of serious complications, most of which arise when a portion of the colon wall becomes torn or perforated. Because of this tearing, toxic waste matter and harmful bacteria can leak from the intestines into the abdominal cavity and may cause serious health problems including:

- Abscesses—Infections in the abdomen that become "walled off"
- **Peritonitis**—A painful infection of the abdominal cavity that can be life-threatening
- Obstructions—Physical blockages in the intestines

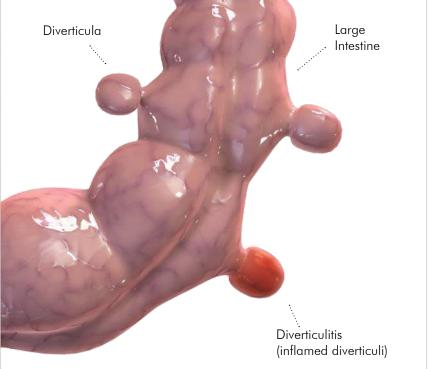


Fig. VI: Diverticula

• Fistulas—A connection between two organs or between an organ and the skin

Who is at risk for Diverticular Disease?

Diverticular disease becomes more common as people age. In fact, almost seventy percent of the popu-

lation will develop Diverticular disease by the age of eighty-five.¹⁸ Again, the constant bombardment of colon toxins (especially from food) contributes to an increased risk for developing this condition.

How Does Regular Body Cleansing Relieve and Prevent Diverticular Disease?

- Eliminates built-up toxins which may be stored in Diverticular pouches.
- Rids the intestinal walls of the harmful bacteria and yeast causing Diverticulitis (infection and inflammation).
- Prevents the diverticuli from becoming infected and swollen.
- Helps relieve constipation (which contributes to the development of Diverticular Disease).
- Strengthens the intestinal walls to prevent thinning, weakening, and bulging.
- Decreases transit time, thereby reducing exposure of the bowel lining to toxic irritants.
- Helps restore proper bowel function, which also lowers the chances of developing Diverticulitis.
- Encourages growth of beneficial bacteria.

Celiac Disease: What Is It?

Over two million people in the U.S. have Celiac disease (CD), which is caused by intolerance to *gluten*, and this number continues to rise.¹⁹ When a person with Celiac disease eats foods containing gluten, their im-

DEFINITION

Gluten: A plant protein found

mostly in cereal grains.

mune system responds by attacking the substance within their small intestine. The collateral damage caused by the immune system can disrupt the intestine's ability to absorb nutrients, which causes afflicted individuals to become malnourished regardless of how much or how often they eat.

In my experience, if you're suffering from Celiac disease, you almost certainly have some form of stone-related liver/gallbladder malfunction. This is because the majority of toxins (including glutens) absorbed by the small intestine are eventually deposited in either the liver or gallbladder. It is not uncommon to expel one hundred to five hundred stones after performing a thorough liver/gallbladder cleanse!

What are the symptoms of Celiac Disease?

Many people with Celiac disease exhibit no symptoms at all. This is especially dangerous because these individuals are unaware of the damage occurring inside their bodies. When symptoms of CD surface, they can vary substantially from person to person.

Symptoms of Celiac Disease May Include:

- Abdominal pain
- Bloating
- Diarrhea
- Excess gas
- Fatigue
- Fertility problems

• Tooth discoloration

• Osteoporosis

- Joint pain
- Menstrual problems
- Mouth sores
- Muscle cramps
- Skin irritation
- Tingling in the legs
- Seizures
- Weight changes

The damage caused to the small intestine, combined with poor nutrient absorption, can also place people with Celiac disease at an increased risk for developing colon cancer.

Who is at risk for developing Celiac disease?

Research on Celiac disease is scarce compared to other types of bowel dis-

ease, but it has been observed that Caucasian people (particularly those of European descent) are at higher risk (slightly fewer than one in one hundred) to develop the illness. Celiac disease is one of the most common genetic diseases in Western societies, affecting many "... healthy, average Americans," many of whom remain undiagnosed and are asymptomatic.²⁰ CD affects one out of two hundred fifty to three hundred people in many regions of Europe.

Celiac disease is diagnosed among African or Asian peoples at a lower rate of incidence (fewer than one in two hundred).²¹

Until recently, the incidence of CD appeared to be much lower in the U.S., but recent studies suggest it is nearly equal to that of European nations. Celiac disease may be one of the most common yet astonishingly under-diagnosed digestive illnesses!

How Does Regular Body Cleansing Help Celiac Disease?

- Eliminates built-up toxins in the bowel and keeps the intestinal walls clean.
- Helps relieve pressure on the liver and gallbladder to reduce the number of stones formed.
- Strengthens the intestinal walls to prevent leakage of toxins back into the liver.
- Decreases transit time to reduce exposure of the bowel lining to wheat gluten.

DOCTOR'S NOTE:

The most straightforward method of dealing with Celiac disease is to completely remove gluten from your diet. A large percentage of people also appear to get relief from Celiac disease by regularly performing The GREEN Body Cleanse program described in the Supplemental CD contents at the end of this eBook.

Inflammatory Bowel Disease: What Is It?

Inflammatory Bowel Disease (IBD) is one name for two very similar diseases, both of which cause destructive swelling and inflammation in the intestinal tract. The two conditions, Crohn's disease and Ulcerative Colitis, are characterized by nearly identical symptoms—this makes it difficult for even trained professionals to distinguish between them. Nearly one and a half million people in the United States alone suffer from one of these two diseases.²²

Both of these diseases can produce especially gruesome effects in young children because one of the hallmark symptoms is persistent, bloody diarrhea. Loss of blood can quickly lead to anemia, malnourishment, and ultimately even stunted development of a growing mind and body. Moreover, witnessing blood in a child's stool can obviously cause a great deal of concern for any parent.

Crohn's Disease causes severe inflammation and swelling deep within the lining of the digestive tract. The swelling can be so painful that it forces the intestines to expel waste prematurely in the form of loose stool or diarrhea.

While Crohn's most commonly affects the intestines, it can also affect other portions of the digestive tract such as the mouth and stomach. In some cases, multiple sections of the digestive tract can be inflamed while the areas between them remain perfectly healthy.

What are the symptoms of Crohn's disease? The two most widely reported symptoms of Crohn's disease are diarrhea and abdominal pain along the right side. Other symptoms of Crohn's disease may include weight loss, arthritis, skin problems, fever, and rectal bleeding (chronic bleeding can lead to anemia).

Crohn's disease is arguably the more severe of the two forms of IBD. Up to seventy-five percent of the people who suffer from Crohn's are advised to undergo surgery at least once; however "...Crohn's cannot be cured with surgery. Even if the diseased portion of the intestine is removed, the inflammation can reappear in a previously unaffected portion of the intestine."²³

In fact, it's not uncommon for patients to undergo multiple rounds of surgery to remove damaged sections of their intestines in an effort to alleviate the symptoms of the disease. With regular colon cleansing and the addition of soil-based probiotics, surgery can be avoided and the intestinal lining can begin to repair itself.

Who is at risk for Crohn's disease?

Crohn's disease is most often diagnosed in people between the ages of twenty and thirty. Individuals with relatives who suffer from some form of IBD also run a much greater risk of developing Crohn's disease. Approximately twenty percent of people coping with Crohn's disease have a close blood relative (most often a brother or sister) with Inflammatory Bowel Disease. Being of Jewish ancestry also appears to significantly increase risk, while being African-American decreases the risk for this condition.²⁴

How Does Regular Body Cleansing Help Prevent Crohn's Disease?

- Eliminates built-up toxins and cleanses the intestinal walls.
- May prevent and reduce the inflammation of intestinal tissue.
- Strengthens the intestinal walls, reinforcing weak spots that could be susceptible to Crohn's disease.
- Sets up a hospitable environment for the natural balance of probiotic strains needed to help repair the intestinal lining.
- Decreases transit time, which reduces exposure of the bowel lining to toxins.
- Helps restore proper bowel function, preventing the possibility of multiple surgeries.

Ulcerative Colitis causes inflammation in the lining of the colon and rectum. The symptoms are similar to those seen in patients suffering from Crohn's disease, but Ulcerative Colitis does not affect the small intestine,



Fig. VII: Ulcerative Colitis viewed during Colonoscopy

mouth, esophagus, and stomach. The main difference between the two conditions is the depth of inflammation in the intestinal wall.

In Crohn's, all layers of the digestive tissue are susceptible; but with Colitis, only the surface of the intestinal lining is affected. Colitis completely destroys

portions of the lining and leaves behind open sores or ulcers. These ulcers continuously leak blood and toxic pus back into the digestive system, which can further inflame the bowel and lead to more ulcers. In many ways, UC is like a fire that constantly pours gasoline on itself.

What are the symptoms of Ulcerative Colitis?

Abdominal pain and bloody diarrhea are the most commonly experienced symptoms of UC. Sufferers of this condition have also reported fatigue, weight loss, and a change in appetite, skin lesions, and fever. Seemingly unrelated afflictions such as osteoporosis, arthritis, liver disease, and eye inflammation have been reported, but medical doctors still aren't sure exactly why. Drugs are usually prescribed to help control the symptoms of Colitis for as long as possible. Unfortunately, these drugs aren't very effective, and about one-third of all patients diagnosed with this disease eventually have their colons removed. The majority of these surgeries are unnecessary and could be avoided with regular intestinal, body and home cleansing.

Who is at risk for Ulcerative Colitis?

People of Euro-Caucasian or Jewish ancestry (and ranging in age from childhood to young adulthood) possess a significantly higher risk for developing Colitis. As with Crohn's disease, being related to someone with Colitis also increases one's risk for being diagnosed with it.²⁵

How Does Body Colon Cleansing Help Ulcerative Colitis?

- Eliminates built up toxins and keeps the intestinal walls clean of toxic material.
- Reduces the acid concentrations in the intestinal lining to prevent the development of ulcerated tissue.
- Helps clean existing ulcerations and speeds up healing time of ulcerated tissue.
- Decreases transit time, which reduces the constant irritation of the ulcers by hard, compacted fecal matter.
- Helps restore proper mucous secretion, thereby lubricating the intestinal walls. This creates less irritation and friction around sites of ulceration.

Colon Polyps: What Are They?

Colon polyps are small growths of tissue, similar to a large mole or wart, that develop along the internal lining of the colon. Like regular moles on the skin, small polyps aren't usually dangerous. However, since some larger polyps can eventually develop into cancer, doctors routinely remove polyps of any size to be on the safe side. While most diverticular polyps will



Fig. VIII: Colon Polyp viewed during Colonoscopy

not develop into colon cancer, most internal colon polyps will.

What are the symptoms of Colon Polyps?

Typically, people with colon polyps don't notice any symptoms. Polyps can be very sneaky though, and many people discover they have them during a routine colonoscopy or sigmoidoscopy. It's not uncommon for people with polyps to experience symptoms such as constipation, diarrhea, and blood in the stool.

Who is at risk for getting Colon Polyps?

Your chances of developing polyps increase if ...

- You're over forty
- You've previously had polyps
- A relative or family member has had polyps
- A relative or family member has had colorectal cancer
- You consume high fat and fried foods
- You smoke tobacco or drink alcohol
- You don't exercise on a regular basis (two to three times weekly)
- You are fifteen or more pounds overweight
- You do not cleanse your liver, gallbladder, and intestinal tract on a regular basis

What treatment options are available for Colon Polyps?

The most common method for removing polyps is with a colonoscope during a colonoscopy. The polyps are then tested for malignancy, but, once again, this procedure addresses only the symptom and not the true cause. If polyps are discovered once, they often grow back. Keeping up with a

healthy diet and exercise routine, avoiding as many colon toxins as possible, and committing to regular GREEN body cleansing, reduce your chances of developing polyps in the first place.

How Does Regular Body Cleansing Help Prevent Colon Polyps?

- Eliminates built-up toxins and cleanses the intestinal walls of toxic material, reducing the chances of polyps developing.
- Decreases transit time, which minimizes the constant irritation to the intestinal lining.
- Reduces the size of polyps, which reduces the risk of developing into colon cancer.
- Helps eliminate Candida and fungi suspected of initiating polyp growth.

Illustration of Consecutive Stages of Colon Cancer

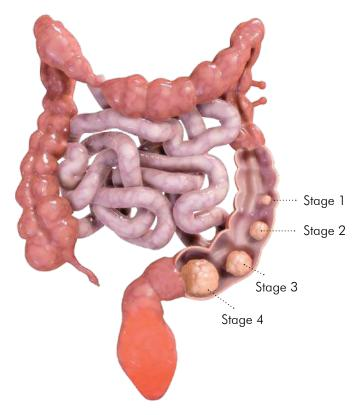


Fig. IX: Stages of Colon Cancer

Colon Cancer: What Is It?

I believe that all cancers of the body develop from toxic overload in the liver and intestines, coupled with negative emotional stressors and a toxic living environment.

Colon cancer (or colorectal cancer) is one of the most common cancers in the United States and is spreading around the world at an alarming rate. Colon cancer normally develops when benign colon polyps become cancerous and damage the delicate intestinal tissue.

Colorectal cancer is the third most common type of cancer²⁶ and approximately half of all cases result in death.²⁷ That's a pretty scary statistic when practically all these cases could have been prevented.

What are the symptoms of Colon Cancer?

Remember that polyps often go undetected since most people present very few or no symptoms. Unfortunately, the same is true for colon cancer that's caused by cancerous polyps. As the polyps slowly develop into cancer, many individuals experience no discomfort or other symptoms. However, some people experience bloody stools, abdominal pain, alternating bouts of diarrhea and constipation, weight loss, changes in appetite, anemia, fatigue, or pale complexion.

Who is at risk for Colon Cancer?

Everyone! Factors that may elevate your risk for developing colon cancer include: having polyps or inflammatory bowel disease, pre-existing cancer in another part of the body (particularly the breast), and having relatives with a history of colorectal cancer. A significant rise in the risk of colon cancer occurs for both males and females after age thirty-five.²⁸ It's estimated one in twenty-six women (compared to one in twenty-seven men), will suffer from the disease at some point in their lives.²⁹ The biggest risk factor, however, is the amount of daily toxins to which you expose yourself.

Remember the Toxic Threshold I mentioned earlier? Reducing these daily toxins from your environment is the easiest way to help prevent the development of colon cancer. People who are diagnosed in the early stages of the disease are much more likely to recover. Late detection of malignant polyps is one of the main reasons colorectal cancer accounts for an estimated one out of every ten cancer-related deaths in the United States.³⁰

How Does Regular Body Cleansing Help Prevent Colon Cancer?

 Eliminates built-up toxins and rids the intestinal walls of toxic material, thereby reducing the chances of polyps becoming malignant.

- Decreases the size of polyps, which reduces the risk of developing colon cancer.
- Helps balance intestinal pH levels, reducing the acidic environment that promotes cancer development.
- Prevents chronic fermentation in the bowels, reducing the levels of glucose. Glucose (especially refined sugar) is the main source of food for cancerous tissue growth.

THE GREEN BODY CLEANSE

4

CHAPTER FOUR

HOW HEALTHY IS MY COLON?

It's not a common topic of conversation, so most of us don't give much thought to colon health or pay close attention to our bowel patterns. But, if you're serious about restoring and maintaining your health, you have to start paying more attention to your colon by monitoring your bowel movements. As odd as it may sound, you have to investigate what you eliminate!

It's hard to know exactly what's "normal." After all, everyone's body operates a little differently, and we're each exposed to different environments, diets, living conditions, and lifestyles. Nonetheless, you can take advantage of some general indicators to check for normal, healthy bowel movements.

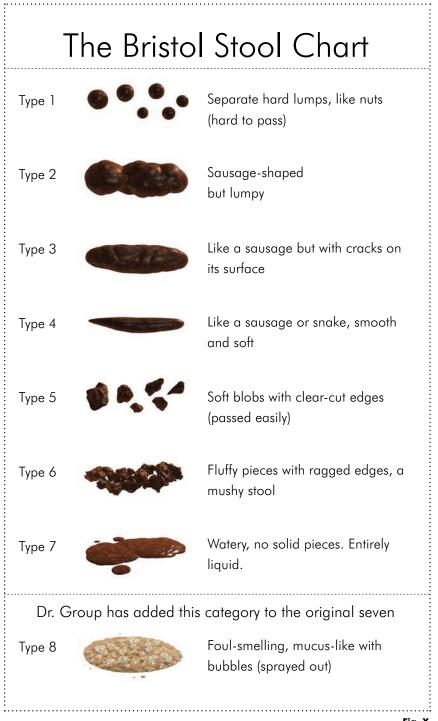
Normal stools should typically be soft and easy to pass. If you experience bloating, gas, bad breath, skin blemishes, hard or pellet-like stools, less than three bowel movements daily, or you have to strain during bowel movements even once or twice a week, there's a good chance you're colon and body are not healthy. Ideally, stools should be brown or golden brown, shaped like sausage, and resemble peanut butter in overall texture. Constipation and diarrhea have become so normal, in fact, that we don't see them for what they really are—a cry for help from our colons.

For health care professionals to better diagnose these conditions and others affecting the bowels, a standardized tool was created to evaluate the size, shape, and consistency of stool.

The Bristol Stool Scale

Originally developed in 1997 by a small team of gastroenterologists at the University of Bristol in the United Kingdom, the Bristol Stool Scale was designed to be a general measurement system for health care professionals to evaluate stool consistency and form.³¹ Simply put, this scale is a medical tool for classifying bowel movements (as they appear in toilet water) into seven distinct categories. A direct correlation exists between the form of the stool and the amount of time it has spent in the colon (due to factors such as hydration, constipation or lack thereof, diet, etc.).

You don't have to be a digestive health expert to benefit from using the Bristol Stool Scale. It can easily be used at home to analyze everyday bowel movements. The scale can also be a useful tool for noting sudden changes in your digestive habits and determining if your colon is functioning as it should.



59

Analyzing Your Stool³²

Type 1: Stools appear in separate, hard lumps, similar to nuts. Type 1 stools have spent the longest amount of time in the colon and are generally difficult to pass. Type 1 stools are a sure sign that you're constipated, dehydrated, full of toxins, and in need of regular intestinal cleansing. These are the most common stools among individuals.

Type 2: Stools are sausage-like in appearance but lumpy. These stools also indicate you are constipated, toxic, and need regular intestinal cleansing.

Type 3 (Normal): Stools come out similar to a sausage but with cracks in the surface. Type 3 stools are considered normal.

Type 4 (Normal): Stools are smooth and soft in the form of a sausage or snake. Type 4 stools are also considered normal.

Type 5: Stools form soft blobs with clear-cut edges that are easily passed through the digestive system. Type 5 stools are classified as soft diarrhea and are a possible risk for bowel disease. These stools also indicate you are toxic and need regular intestinal cleansing.

Type 6: Stools have fluffy pieces with ragged edges. These are considered mushy stools, and indicate diarrhea. These stools also indicate that you are toxic and need regular intestinal cleansing.

Type 7: Stool is mostly liquid with no solid pieces. This type of stool has spent the least amount of time in the colon. This indicates severe diarrhea due to cholera or a bacterial or viral infection. See a doctor as soon as possible.

The following is an addition and not part of the original Bristol Stool Scale. **Type 8:** Stool has foul odor and is mucous-like with bubbles (sprayed out). This indicates excessive intake of alcohol and/or recreational drugs. Seek help for removing alcohol and/or drugs from your life. Note: If you are experiencing Type 1, 2, 5, 6, 7, or 8 stools, I recommend you perform The GREEN Body Cleanse program outlined in part two of the book and in the CD contents. You may also want to see your natural health care provider to assist you with your health.

Stools with a really foul odor may result from an imbalance of intestinal bacteria or from consuming too much animal *protein*. A putrid foulsmelling odor lurking for more than three minutes in the bathroom after evacuation is a definite sign you need to cleanse your colon and body. Your body is trying to get your attention with that odor—something is wrong inside of you! The longer you ignore this, the more damage you will have. Your colon is practically screaming at you to change your dietary habits! Most people are not taught these critical signs and therefore do not listen to their bodies.

PLEASE PAY ATTENTION TO THE SIGNS YOUR BODY GIVES YOU! According to current medical science, Types 3 and 4 stools (**if passed once every three days**) qualify as "normal." I strongly disagree with this as I firmly believe you should have at least two Type 3 or 4 bowel movements every single day.

In general, constipated people produce stools that are categorized

as either Type 1 or Type 2. Research indicates over *sixty million* people live with the daily discomfort of passing unhealthy bowel movements.³³

People suffering from diarrhea pass Type 5, 6, or 7 stools on an uncomfortably frequent basis. Every year, over twenty-one million Americans experience diarrhea at some point.³⁴

Should I Look for Anything Else in My Stool?

Mucous in the stool can be a symptom of digestive problems or it can be a result of a successful colon cleansing. Knowing the difference between the two

DEFINITION

Protein:

Large organic compounds made of amino acids. Animal proteins are not easily digestible by humans, especially if the stomach does not produce enough digestive fluids.

Mucous:

A slippery or slimy secretion produced by any number of bodily membranes. is largely dependent upon the circumstances. Either way, it's important to be able to recognize mucous in your stool.

Mucous can also be caused by eating unhealthy foods, or foods to which you may be allergic, such as processed dairy products. With food allergens, the intestinal wall produces extra mucous to protect itself. Since most people follow unhealthy diets, it's not unusual for the digestive system to produce excess mucous.

How Do I Identify Mucous in My Stool?

Mucous is generally pretty easy to identify. In all cases, mucous has a slimy consistency, but it can be white, yellow, or clear in color. Mucous may cover the entire surface of a bowel movement or may appear as small particles that are sometimes mistaken for worms.

Seeing mucous in your stool isn't necessarily a sign of a problem. In fact, the large intestine naturally produces some protective mucous to trap foreign particles and move waste through the colon; so it's not unusual to find increased amounts of mucous when you're suffering from constipation or diarrhea.

When Does the Presence of Mucous Indicate Trouble?

If you experience mucous only occasionally, you shouldn't be too concerned about it. If you produce mucous for more than a few weeks or if it's accompanied by a foul smell or bleeding, you should consult with a health care professional as soon as possible. This may indicate a serious health problem.

Mucous-Covered Stools could be a warning sign for:

Ulcerative Colitis, Irritable Bowel Syndrome, Infection, or Bowel Obstruction.

What Do Colored Stools Indicate?

Green Stools are harmless in most cases, but they can indicate a digestive disorder. If you can attribute a green bowel movement to something you've eaten recently, it's not a cause for concern. If you consistently produce green bowel movements, further investigation with your health care professional may be necessary.

Bile is also green in color and is secreted by the liver directly into the small intestine or stored in the gallbladder. Bile is released to break down fats. As normal stool passes from the small intestine to the colon, it changes from green to yellow to brown. When transit time is increased due to an underlying condition, your bowel movements can take on a green color. It is also normal for breast-fed infants to have green looking stools due to the Colostrum in breast-milk.

Some Common Causes of Green Stool

- Food passing through the digestive system too quickly (due to food poisoning, food allergies, or a stomach virus)
- Vitamins or supplements with large amounts of iron
- Eating an excessive amount of sugar
- Consuming too many green, leafy vegetables and not enough grains
- Taking algae or chlorophyll supplements
- Performing a liver/gallbladder cleanse (due to purged toxins)

White Stools can indicate trouble with the kidneys or *biliary system* since bile is responsible for creating the colors commonly seen in waste matter. If a problem exists with these systems, the bile may not be formulated correctly and a white bowel movement can occur. If you have a bowel movement that is solid white all the way through, it's important to seek immediate medical attention from a physician specializing in digestive disorders.

If your body digests food too quickly, you might also experience a white bowel movement. In this case, the white color is due to mucous, not bile. If waste passes through your body too fast, the mucous produced by your colon may not be removed before the stool is eliminated.

DEFINITION

Biliary system:

The organs and duct system that create, carry, store and release bile into the small intestine. Although this may not sound especially pleasant, you can determine the cause of your white bowel movement by soaking the stool in water. If it is just a mucous-covered stool, the white mucous should disintegrate, leaving behind normal looking waste matter. White stools caused by problems with bile production, however, will remain white.

Yellow Stool are not normal unless (for some strange reason) you ingested massive amounts of food coloring. If your stool is pale or yellow, your large intestine, liver, small intestine, or stomach may be affected by a serious condition or disease.

Additional Stool Evaluations		
If bowel movements are:	It may be due to	
Dark black and sticky (Seek immediate medical attention!)	Blood in the upper portion of the digestive tract	
Very dark brown	Recent red wine consump- tion, an excess of salt, or lack of vegetable intake	
Beet red	Eating red foods	
Super thin, resembling a ribbon	Polyp development in the colon	
Greasy looking	Insufficient absorption of nutrients	

Additional Stool Evaluations

Take the Colon Health Self-Test

It's important to really know your body before a treatment plan can begin. The following test can provide you with valuable information about the health of your colon as well as your risk of developing serious intestinal problems.

Simply answer Yes or No to the list of questions. *Remember—be honest!* If you find some of the questions difficult to answer off the top of your head, you may first want to keep a journal of your bowel habits and general health for a week or so.

Base your answers on the last 30 days.

- 1) Do you run out of energy in the afternoon?
- 2) Do you suffer from occasional (one to two per week) headaches?
- Are you having fewer than two to three normal bowel movements daily?
- 4) Do you have problems concentrating from time to time?
- 5) Do you experience gas or bloating one or more times weekly?
- 6) Do you get irritable from time to time?
- 7) Do you have difficulty getting a good night's rest?
- 8) Do you have muscle aches and/or stiffness?
- 9) Do you eat red meat more than twice per week?
- 10) Do you eat fried foods more than twice per week?
- 11) Do you drink less than ½ gallon of purified water daily?

- 12) Do you have problems controlling your weight?
- 13) Do you exercise fewer than three times weekly?
- 14) Do you suffer from allergies or sinus problems?
- 15) Do you have bad breath or body odor?
- 16) Are you unhappy with your current health?
- 17) Are you currently suffering from any health problems?
- 18) Do you have hemorrhoids?
- 19) Is your skin dry, broken, spotted, or blemished in any way?
- 20) Do you have occasional abdominal pain?
- 21) Do you have to strain to have a bowel movement?
- 22) Do your bowel movements have a foul odor?
- 23) Do you have hard, small, or dry stools one to two times weekly?
- 24) Do you notice bright red blood on the toilet paper one or more times per month?
- 25) Do you have painful bowel movements?
- 26) Do you use a microwave to cook more than two meals per week?
- 27) Do you drink coffee, soft drinks, alcohol, or milk more than two times per week?
- 28) Are you currently taking any prescription medications?

If you answered "Yes" to eight or more questions, your bowel is not functioning properly and you have likely exceeded your daily Toxic Threshold. Now that you've assessed the current health of your colon, you're ready to learn more about the benefits of GREEN Body Cleansing, and how it can jumpstart your health and help you maintain an efficient digestive tract.

5

CHAPTER FIVE

THE GREEN BODY CLEANSE DIET

"The doctor of the future will give no medicine, but will interest his patients in the care of the human frame, in diet and in the cause and prevention of disease." —Thomas A. Edison

Balanced and healthy food choices, getting regular sleep and sufficient exercise, reducing your daily toxin threshold, and maintaining a positive state of mind are required to create a GREEN and healthy body. This may seem overwhelming at first, but I'm here to help you every step of the way. In the weeks and months to come after you have progressed with cleansing your body and home, you'll be able to refer to the book's Resources section for a quick and easy guide, as well as notes you might jot down in any sections that seem particularly meaningful to you.

I designed The GREEN Body Cleanse Diet based on the foods nature provides us and the body's natural *biorhythms*. Understanding and following these principles is critical for first improving and then maintaining your health and vitality. Although this diet may seem tough at first, this is what your body wants and needs to function properly.

DEFINITION

Biorhythms: Biological cycles following an internal rhythm or pattern.

The Human Body's Natural Biorhythms

All creatures on this planet, including human beings, are naturally attuned to three daily body cycles. These cycles have precise and established times set by the laws of nature. By following these cycles you will

understand what your body is working on at any given time. No matter what time zone, or part of the world you are located in, the times and cycles are the same for everyone.

BODY CYCLE #1: THE ELIMINATION CYCLE Begins around 4:00 AM and ends around 12:00 NOON.

During this cycle, the body naturally tries to purge itself of toxic waste materials and unnecessary salts, proteins, and acids. During these hours, you should consume adequate amounts of fresh seasonal fruit (preferably organic or locally grown) during the elimination cycle. Not only does this supply the body with living matter to draw out unwanted substances, it also ensures the body remains well-hydrated and nourished.

BODY CYCLE #2: THE ENERGY CYCLE Begins around 12:00 NOON and ends around 8:00 PM.

During the Energy Cycle, food and nutrients are processed and stored to provide you with energy for your day. The best way to support your body during the Energy Cycle is to eat plenty of fresh raw vegetables (such as a salad), raw nuts and seeds to provide your body with the energy it needs to maintain its natural biochemical balance.

BODY CYCLE #3: THE REGENERATION CYCLE Begins from about 8:00 PM and ends 4:00 AM.

This is an opportunity for the body to heal and regenerate. This is when the body should get quality sleep. During this cycle, the body assimilates all the foods that you consumed during the day and then processes the nutrients to regenerate itself. If the sleep cycle is disrupted by irregular work patterns, night feeding of infants, travel across many time zones, or other factors, the body loses its ability to regenerate cells, which leads to their degeneration instead of regeneration.

The GREEN Body Cleanse–Diet Recommendations For optimal health, all recommended foods should be certified organic, locally or home grown. This will help ensure their purity and nutritional content hasn't been compromised by toxins such as pesticides, antibiotics, hormones, and other chemicals.

Raw organic fruits, vegetables, seeds, nuts, nut and seed milks, natural oils and sprouted grains provide the most nutrition to the body. Because they are not processed or treated (just gathered and cleaned), they provide

the natural enzymes necessary for healthy digestion. If you were not raised on raw organic vegetables or foods, it may be difficult for you to make the transition from cooked, fried, and processed foods. Take it slowly and start by eating fresh fruit for breakfast every morning.



After you've done that for a week or so, start eliminating one toxic food plus one toxic beverage every week until you have accomplished the goal of reducing your daily "toxic threshold." This process might take you three to six months, depending on how strict you are in following the plan. Later in the book, I explain how to eliminate toxins from the foods you eat and the beverages you drink and give you natural replacements.

Drinking water or beverages with meals dilutes the digestive juices, which slows down the digestion process. Try to drink water between meals. If this doesn't suit your lifestyle, limit your water intake during a meal to fewer than eight ounces. Drink only water with meals instead of milk, juice, soda, etc.

Eating five small meals daily helps regulate your metabolism.

This might sound difficult, but when you think about it, it takes just a minute to peel and enjoy a banana or eat a handful of seeds or nuts.

Eat slowly and chew your food until it is a liquid-pulp before swallowing. This will allow your stomach to signal your brain, "Hey, I'm full now," so you avoid taking in excessive calories. You produce up to thirtytwo ounces of saliva every day. Chewing your food will help your body absorb vital nutrients more thoroughly and rapidly due to the enzymes secreted in your saliva. After food is liquefied in the mouth, the tongue will recognize the various flavors of each food and then send messages to the brain (which in turn orders production of the corresponding digestive juices needed to break down that food). Chewing your food well ultimately leads to more effective digestion, better taste, and—one of the best-kept secrets—quicker weight loss

Does Any Combination of Organic Foods Create a "Perfect" Meal?

Consuming organic foods is a step in the right direction, but your body depends on the correct balance of food types. It's important to know how foods react with one another once they are inside the body. Many competing theories exist about the best food or diet combination to follow regularly. I will tell you what I have used, based on the biochemistry of the body, and on what has worked for me in my practice and my personal life. In the next few pages, I will cover the most damaging combinations of food, then I will present suggestions for five balanced meals I'm sure you will enjoy.

What Happens When Proteins with Starches Are Consumed in the Same Meal?

Example of meals containing proteins and starches:

Breakfast: Eggs, bacon, milk, sausage, or cheese (proteins) combined with bread, potatoes, or tortillas (starches).

Lunch/Dinner: Red meat, sandwich meat, or chicken (proteins) combined with a baked potato, French fries, pasta, or bread (starches).

When animal proteins and starches are metabolized, the end products are normally acidic. Your body should actually be slightly alkaline, not acidic. Your gastric juices contain three enzymes that act on proteins, fats, and milk; they are pepsin, lipase, and rennin, respectively. Protein digestion requires an acid environment initiated by the secretion of pepsin into the stomach. Pepsin splits the protein molecule to form hydrochloric acid. As the stomach becomes more acidic while digesting protein, starch digestion ends. Those conditions which are optimum for protein digestion, then, exclude starch digestion. Worse, the introduction of the starch almost neutralizes the acid, thus deactivating the enzymes and creating the climate for putrefaction and fermentation. Non-starchy vegetables make for the best combinations with proteins. Refer to the food chart below.

Combine proteins with non-starchy vegetables.

Starchy Vegeta-	Non-Starchy Vegetables	
bles and Grains	(Best Combination with Proteins)	
 Bagels Beans Bread Corn Lentils Muffins Pasta Potatoes Tortillas White rice Winter squash (butternut, acorn) Yams 	 Alfalfa sprouts Artichokes Asparagus Bamboo shoots Broccoli Brussels sprouts Cabbage Carrots Cauliflower Celery Eggplant Green beans Leafy lettuce Leeks 	 Mushrooms Okra Onions Peppers Radishes Rutabaga Sauerkraut Snow peas Spinach Summer Squash Tomatoes (fruit) Turnips Water chestnuts Zucchini

What Happens When Acid Foods and Starches Are Consumed in the Same Meal?

Example: Bread, pasta, rice, etc. + any acid fruit or fruit juice

The digestion of starches begins in the mouth with an enzyme called ptyalin (pronounced tie-uh-lun). The salivary glands secrete saliva, which is high in ptyalin and reduces starch to maltose, which in turn is reduced in the intestines to dextrose. Ptyalin will not activate in a mildly acidic or strong alkaline environment. The acid in regular vinegar, grapefruit, lemons, or other sour fruits will completely stop the action of ptyalin, resulting in a poorly digested meal. These meals will likely ferment, producing toxic by-products as well as decreasing the nutritional value of the meal. You should not mix acids and starches during meals.

What Happens When Acid Foods and Proteins are Consumed in the Same Meal?

Example: Meat + any acid fruit or fruit juice

Pepsin (an enzyme that digests protein) acts favorably in an acid environment. Therefore, you might think the addition of more acids, such as citrus fruits, might improve the digestive process, but the addition of citrus or other acids stops the secretion of the gastric juices necessary for protein digestion. Either the pepsin will not be secreted in the presence of an acid, or the acidic environment will destroy the pepsin. Any acid (say, vinegar or lemon) on a salad, when eaten with a protein meal, stops the production of hydrochloric acid since the pepsin interferes with protein digestion. An exception to this rule is that you can combine acids with nuts and seeds because the high fat content of these foods will postpone gastric secretion until the body assimilates the acids. Therefore, use raw nuts or seeds (not roasted or salted) with salads to neutralize the acids typically found in salad dressing.

What Happens When Meat, Cheese and/or Milk is Consumed in the Same Meal?

If two different types of high proteins are eaten together, the amount of digestive secretions for each might stop the action of the other. In other words, your body can not modify the digestive process to accommodate each food. Suppose milk–or milk products–are consumed with meat: this would initiate a highly acidic reaction and upset the proportions of pepsin and lipase acting on the meat. The body cannot fully digest both proteins, which leads to the development of toxins.

What Are Some Alkaline Foods for Neutralizing Acid-forming Foods?

Eighty percent of the time, you should consume alkaline producing foods.

These foods aid in digestion, neutralize acids, and help restore the body's natural alkaline state. You should always eat the following foods fresh, raw, or lightly steamed and they should be locally or organically grown. (Although some fruits are classified as acid fruits, once they are broken down in the body they convert the body fluids to an alkaline state.)

Highly Alkaline Fruits & Vegetables (Best Option)	Other Alkaline Fruits & Vegetables		
 Avocados Blackberries Carrots Celery Chives Cranberries Currants Dates Endive Figs Grapes (sour) Kale Plums Pome- granates Prunes Raisins Raspberries Romaine Spinach 	 Alfalfa Apples Apricots Artichokes Bamboo shoots Beans (snap, string, wax, navy) Beet leaves Beets Berries (most) Bok Choy Broccoli Cabbage (red, white, Savoy, Chinese) Cantaloupe Celery Cherries 	 Grapefruit Honeydew Horseradish Kelp Leeks Lemon Mangoes Nectarines Okra Onions Oranges Oranges Organic Apple Cider Vinegar Papayas Parsnips Pears Pineapples Pumpkins Tangerines Tomatoes Turnips 	

Highly Alkaline Fruits & Vegetables (Best Option)	Other Alkaline Fruits & Vegetables	
	 Chicory Coconuts Cucumbers Eggplant Garlic 	• Watermelon

The GREEN Body Cleanse–Sample Daily Menu

Now that you've learned the basics about food mixing and optimal combinations, read on to find a ready-made diet plan that you can start today. This is no bland, uninspiring diet, either. The foods I've included (if prepared properly) are so loaded with energy and flavor, you won't ever want to return to eating the high-fat, processed foods to which we've become so accustomed. Eating five balanced meals at the recommended times each day can help restore the health of your body, reduce the carbon footprints on the environment and, consequently, restore and enhance your overall well-being.

DOCTOR'S NOTE:



I recommend getting a full evaluation by a qualified natural healthcare provider as well as having a food allergy test performed. The GREEN Body Cleanse Diet is a general diet plan based on the body's biorhythms as well as my clinical experience. Every person should have a custom plan-one developed to meet your specific dietary needs.

Meal #1 of the day: BREAKFAST

Have breakfast between 4 a.m. and 9 a.m. Eat organic fresh fruit or drink

freshly squeezed fruit juice. Eat or drink only fruit. Try to mix up the fruits during the week. For example, do not eat bananas every morning. Try melons now and then, as they are one of the easiest foods to digest. Melons actually proceed directly to the intestines when consumed. If they are held up in the stomach by other foods, they will decompose quickly and ferment. A melon is a great way to start the day. You can eat a different variety of fruits throughout the whole morning, but never mix sweet fruits with acid fruits. It's okay to mix sweet with subacid or acid with subacid (see below). Eat as much as you want until you are full. Remember, you are supporting your body's Elimination Cycle.

Acid Fruits (These fruits have the greatest detoxification power): Lemons, oranges, pineapples, strawberries, grapefruit, kumquats, tomatoes, tangerines, lime, sour grapes, and sour apples

Subacid Fruits: Apricots, apples, pears, nectarines, sweet plums, cherries, mangoes,* raspberries, kiwi, blackberries, blueberries, and cranberries

Sweet Fruits: Bananas, papaya, dates, prunes, sweet grapes, cantaloupe, coconuts, mangoes,* peaches, pears, watermelon, dates, figs, pomegranates, honeydew melon, and persimmons *Mangos are both sweet and subacidic.

MEAL #2 of the day: MID-MORNING SNACK

(Should be eaten halfway between breakfast and lunch)

For a nice brunch, you can snack on one of the following items:

Choose A, B, C, or D. (For example, you might eat A on Mondays, B on Tuesdays, C on Wednesdays, and so on.) Remember to chew your food well before swallowing.

A—Raw Nuts or Seeds: My favorite! It's said that a handful of seeds will provide the body with twelve to fourteen hours of energy. Many people have reported that after eating seeds for their mid-morning

snack for three months, they noticed a three hundred to four hundred percent increase in their energy levels. Make sure your seeds or nuts are raw—roasted seeds have lost their life force. For more flavor, you can mix in some hempseed oil, garlic juice, balsamic vinegar, or organic apple cider vinegar. Choose: Almonds, cashews, pumpkin seeds, Brazil nuts, pistachios, sunflower seeds, flax seeds, hemp seeds, chia seeds, wheat berries, grape seeds, hazelnuts, pine nuts, squash seeds, sesame seeds, macadamia nuts, and walnuts. Siberian cedar nuts have one of the highest life-force energies and are the most nutritious and medicinally valuable pine nuts in the world.³⁵

B—Organic Super Green Food Supplement:

Supplement your morning snack with a high-quality green powder mix (wheat grass or a chlorella supplement), or organic blue green algae (I use one ounce of the product E3Live) in a twenty-ounce glass of purified water and add one teaspoon of organic Apple Cider Vinegar. This is fast and easy and provides your body with the nutritional value of five full salads.

C—Organic Goji Berries: If you're not familiar with the remarkable health benefits of Tibetan goji berries, do yourself a favor and try them. They pack more nutritional value into each bite than just about any other food.

D—**Organic Avocado:** Cut your avocado and sprinkle with fresh ground black or white pepper and squeeze fresh lime juice over it before eating. The pepper will help speed up your metabolism and the avocado contains the enzyme lipase. Foods containing lipase are the ones with naturally occurring "good fat." New research from UCLA indicates organic avocados are the highest fruit source of lutein (a carotenoid that helps prevent eye disease) among the twenty most frequently eaten fruits.³⁶ In addition, researchers found that avocados have nearly twice as much vitamin E as previously reported, making them the highest fruit source of this powerful antioxidant. Avocados also contain four times more beta-sitosterol than any other fruit, and

that, combined with their monounsaturated fat content, studies have shown, helps to lower cholesterol levels.

MEAL #3 of the day: LUNCH

Vegetables + Starches

Have lunch between 11:30 a.m. and 1:30 p.m. Choose two to three alkaline vegetables (no acidic ones) and combine with a salad of fresh spinach,

DEFINITION

Ezekiel Bread:

Refers to a Biblical edict (Ezekiel 4:9) to bake bread with ingredients such as wheat, barley, beans, lentils, millet, and fitches, and without artificial ingredients.

mixed lettuce, and greens (such as arugula, beet greens, or kale). Organic salad dressing or a mixture of oil (Organic Hempseed or Olive oil) and organic apple cider vinegar are excellent complements. Select only the red or dark-green leafy types of lettuce. Iceberg-type lettuces are usually hybrids and contain virtually zero nutritional value. Spinach (and baby spinach) is an excellent source of nutrients, and besides that, it tastes great in salads. Mix some raw seeds or nuts into the salad for taste.

Choose two to three starchy foods from below to accompany your sal-

ad: Potatoes (red, baked), cooked barley, beans, pumpkin, squash, *Ezekiel bread*, sprout bread, seven grain bread, whole grain pasta, lentils, millet, oatmeal, sweet potatoes, rice (brown or wild), rye, chick peas, beets, or cauliflower. It's best to eat your food of choice raw, otherwise lightly steam, boil quickly, or bake. The more you cook food the less healthy it becomes.

MEAL #4 of the day: MID-AFTERNOON SNACK

(Should be eaten halfway between lunch and dinner)

These options will be the same as your mid-morning snack. Choose A, B, C, or D (see the Meal #2). (For example, you might eat A on Mondays, B on Tuesdays, C on Wednesdays, and so forth).

MEAL #5 of the day: DINNER

Vegetable + protein + fat

It's best to have dinner between 6 and 8 p.m. As with lunch, eat a large,

fresh vegetable salad (with only alkaline vegetables) before anything else. Mix two tablespoons of organic flaxseed oil, cold-pressed olive oil, hempseed oil, or grape seed oil into your salad. This dressing will provide more flavor as well as the essential fatty acids your body needs.

Although you need to pick one protein source for dinner, I strongly recommend you avoid meat. If you absolutely must have meat on occasion, limit it to one serving per week and make sure it's organic. Meat should come from animals raised without harmful antibiotics and hormones.

Sources of Protein:

(Make sure they're organic):

- Cold-water fish (cod, halibut, sole, haddock)
- Cottage cheese
- Other organic cheeses
- Eggs
- Fermented soy
- Hemp milk
- Lamb
- Legumes*
- Rabbit
- Range-fed beef or buffalo (bison)
- Raw goat or cow milk
- Veal
- Wild game (deer, squirrel, duck, quail, etc.)

*Legumes include beans and peas, and can be a good source of protein if eaten with mixed vegetables (in a salad) or with a complete protein (seeds, nuts, meat, and eggs). On their own, legumes are incomplete proteins and contain only certain amino acids.

If you want a little extra seasoning for your meal, Himalayan Crystal Salt is an excellent substitute for regular table salt and Braggs[™] Liquid Aminos³⁷ blend can perk up any dish.

Make sure you don't overdo eating at dinnertime. Let your appetite be your guide and (I'll say it again) chew your food thoroughly. It's best to never eat past 8 p.m.



PART 2 How to live in a Green, toxin-free Environment

THE GREEN BODY CLEANSE

6

CHAPTER SIX

HOW TO REDUCE TOXINS FROM FOOD AND BEVERAGES

In this chapter, I will go over the most common body and environmental toxins found in the foods and beverages you eat and drink. These toxins include genetically modified foods, pesticides (used to treat the crops), meat and dairy, soy, white flour, table salt, MSG (Monosodium Gluta-mate), microwaved foods, refined sugar, artificial sweeteners, caffeinated drinks (colas, coffee, etc.), and alcohol. At the end of each category, I provide you with a quick reference chart for the easiest way to eliminate or reduce your daily exposure to these toxins. Remember, preventing toxins from entering your body and cleansing your body and home is the real secret to health. Some of the content may seem overwhelming, sickening, or even shocking, but this is necessary for a full understanding of each subject area.

Because we are accustomed to our dietary habits, I recommend eliminating these toxin-producing substances at your own pace or replacing them with the natural alternatives I will list for you. Some people try to eliminate everything at once, but it's easier to eliminate or greatly reduce two or three toxin-producing compounds each week. For example, 81

DEFINITION

Synergistic:

Used in this case to describe the compounds in living organisms that work together so the total effect is greater than the sum of the individual parts. you might start by eliminating microwaved food and white flour during week one and soy and MSG in week two.

Every journey begins with a first step, and you are obviously ready to embark on your transformation in health or you would not be reading this book. Set realistic goals and be patient, and I will show you how to achieve optimal health.

Consciously consider the foods you put into your body. How much of your diet consists of healthy, nutritious food that helps your mind and body grow and thrive? How much of your diet includes processed foods filled with toxic chemical additives and preservatives?

Even "healthy" foods such as fresh fruits and vegetables are not always as safe and nutritious as you might believe. Thanks to irresponsible commercial farming techniques that depend on chemical fertilizers, pesticides, and hormones to grow crops on already overworked land, a large percentage of today's produce supply is saturated with toxins and has very little nutritional value.

When large corporations began creating their own "improved" foods, forcing them to mature unnaturally and boosting their size for increased profits, they lost their *synergistic* qualities, and became almost useless to the body. The once-living object becomes just another foreign chemical or altered structure our bodies interpret as "dead" or "toxic."

Foods grown in nature are overflowing with life-giving energy. The manufactured foods intended to replace them do not possess this essential quality and become nutritionally void. **The energy or life force in food is the key to maintaining a healthy body.** If you can remember the simple formula, "Live food equals life and dead food equals death," you have taken an important step towards achieving a healthy clean and green body.

How real is the difference between raw, living foods and dead foods that have been processed and cooked? It's as real as the change between a cow munching grass in a field and bloody cow parts wrapped in cellophane with an expiration date in a grocery store. Raw fruits, vegetables, seeds, nuts, and whole sprouted grains are all good examples of live foods. The human body depends on these kinds of foods for energy to constantly restore and maintain health.

By contrast, dead foods have been robbed of their nourishing vitality. Also, these foods are laced with toxins from the artificial conditions employed to grow, process, and prepare them for sale. For instance, pasteurization uses heat to kill the valuable live *enzymes* in dairy products. Without these en-

zymes, dairy products can be toxic to your body, leading to allergies and other immune system problems.

If heat can kill the enzymes in raw foods during pasteurization, it will also kill them in the foods we cook. Raw living foods (loaded with nutrients and active enzymes) are much healthier than over-cooked foods devoid of any nutritional value. Fresh, raw foods such as fruits and vegetables help detoxify the body naturally, thereby preventing disease. More than half a century ago in his book *Prescription for Energy,* Charles de Coti-Marsh explained, "By eating live foods you create a live body. Live foods contain essential nutrients the body needs to create and maintain energy. Dead foods advance age, decrease ability, and decrease energy...they are useless when dead, exposed to air, soaked with water or unduly dried."

Convenience foods (pre-cooked, processed, or *refined*) not only lack these life-sustaining nutrients they're also loaded with chemicals that accumulate in the body, thus forming toxic residue. If this toxic sludge sits in the colon long enough, it will work its way through the intestinal lining and back into the bloodstream contributing to the onset of life-shortening diseases.

A good way to prevent disease would be to start eating plenty of raw foods, right? Well, yes and no. A diet consisting of nutrient-rich raw foods is a smart and healthy choice, but surprisingly, many of these foods are losing their life-sustaining qualities due to modern manufacturing techniques.

DEFINITION

Enzymes:

Special proteins produced by living organisms that act as biochemical catalysts.

Refined:

Meaning, a substance has undergone chemical or mechanical manipulation prior to consumption.

What Happened to All the Nutrients?

Discouraging trends in agriculture strip nutrients from the land and crops. The problem lies with the poor condition of our ecosystem, our appetite for cheap foods, plus the advent of genetically modified foods. Healthy soil contains insects and other life forms that crawl around, die, and thus replenish nutrients. Nowadays, however, crops are sprayed with pesticides that kill the insects and also poison our food and soil.

Land should be given time to "rest" and replenish itself after certain harvests. However, corporate farms rarely rotate crops anymore. Large companies buy up farmland and use chemical fertilizers to force-produce crop after crop to amplify yields for increased demand. The ultimate result of these profit-driven farming practices is toxin-laced crops with little nutritional value, not to mention the economic hardship of small-production farmers who cannot compete with multi-million-dollar corporations.

For example, twenty years ago a half-pound of spinach contained fifty milligrams of iron. A half a pound of spinach today contains just five milligrams! A recent study commissioned by the Globe and Mail and CTV News in Canada analyzed seven nutrients in twenty-five different fruits and vegetables. The findings were shocking.¹

Food (1951- 1999)	Nutrient and Amount of Change (Percentage) [Note: Negative Changes are Highlighted]						
-	Calcium	Iron	Vita-	Vita-	Thia-	Ribo-	Niacin
	Culcium		min A	min C	mine	flavin	Inaciii
Apple	20.0	-55.3	-41.1	16.0	-75.0	-66.7	-30.0
Banana	-23.8	-41.7	-81.2	-13.0	0.0	-100.0	-1.4
Broccoli	-62.8	-33.9	-55.9	-10.1	-40.0	-42.9	-2.7
Onion	-37.5	-52.9	-100.0	-54.8	56.9	-41.2	135.3
Potato	-27.5	-58.6	-100.0	-57.4	-14.6	-50.0	44.9
Tomato	-55.7	-18.8	-43.4	-1.6	0.0	21.8	46.3

The potato, for example, has increased its niacin levels over the past 48 years, but it has lost the following:

- 14.6% of its thiamine
- 28% of its calcium
- 50% of its riboflavin
- 57% of its Vitamin C
- 59% of its Iron
- 100% of its Vitamin A

Most troubling was the analysis of broccoli—all seven nutrients had decreased, and calcium had diminished by a whopping sixty-three percent.²

DOCTOR'S NOTE:

Professor Tim Lang of the Centre for Food Policy in London states you would have to eat eight modern oranges to obtain the same amount of vitamin A your grandparents enjoyed from just one. Poor nutrient content in soil is not our only worry though. As if the damage caused by pesticides isn't enough, crops are now being altered through genetic modification until they are no longer "natural" at all.

How Do Genetically Modified Foods Cause a Toxic Colon?

Genetically modified organisms (GMOs) come from plants or animals that have received new genetic material to achieve various results thought to be desirable. Experiments with the genetic makeup of diverse plant crops have led to resistance to pesticides, herbicides, and insecticides, enhanced levels of nutrients, and even tolerance to extreme weather conditions. Common products derived from genetically modified plants include cottonseed oil, soybeans, cocoa beans, canola, and corn. Genetically altered crops are taking over farmland at an alarming rate. *In 2006, United States GMO crops reached just shy of one-hundred-thirty-five million acres, with the total global area exceeding two-hundred-fifty million acres.*³

DEFINITION

Bioengineering: An alteration produced by modifying the genetic structure of a biological process or organism. While enhanced nutrients and built-in pest resistance may seem to be a step in the right direction, in actuality the near future for GMOs is alarming. Scientists are *bioengineering* plants to manufacture pharmaceutical compounds (a technique known as "pharming"), to grow trees which yield fruit and nuts much earlier in the season than they would naturally,

plants that can be used to create new kinds of plastics, and to produce fish that reproduce more rapidly. Margaret Wertheim, in a 2002 article in *LA Weekly*, expressed fears that "Quietly and stealthily, our fields are being turned into industrial factories. *This is potentially the most dangerous technology since nuclear power*, yet we have no way of finding out what is being done."⁴

In 1994, the Flavr Savr[®] tomato, engineered to resist rotting, was the first genetically modified food reviewed and *approved* by the U.S. FDA for human consumption. FDA-employed scientists warned that altered products such as the Flavr Savr[®] could create toxins in food and trigger allergies. Shockingly, the FDA approved the "Frankenstein" tomato anyway with claims, "... the Flavr Savr passed muster so well that the rigor of its testing will not have to be repeated for other bioengineered foods."⁵ The FDA also suppressed a report that described lesions in the stomachs of mice that had eaten the Flavr Savr[®]. As a matter of fact, "Seven out of forty rats tested died within two weeks for unstated reasons."⁶



How to Eliminate Toxins from GMO FOODS

- Buy organic foods! Organic foods are grown naturally, without using genetic modification.
- When eating soy, use organic fermented sources such as natto (fermented soybeans), tempeh, miso, tamari, or tofu. If soy is not labeled "organic", it is most likely genetically modified.
- Avoid canola oil and cottonseed oil. Make sure you read ingredient lists to ensure these oils were not used for food processing. Replace them with organic sources of virgin coconut oil, olive oil, or grapeseed oil, available from markets specializing in organic and whole foods.
- Corn and popcorn are usually genetically modified. Use organic varieties only.
- Zucchini and yellow squash are being genetically modified for color and size. Use organic or locally grown sources.
- Avoid all products containing *Aspartame* as it is genetically modified and extremely toxic.
- Most meat and dairy products come from animals fed genetically modified feed. Buy organic, range fed, hormone and antibiotic-free meat and dairy products.
- Become politically active! Send letters to grocery chain executives and talk to the store managers at your local supermarkets. Ask them to stop buying GMO foods and to replace them with organic or 100% natural, toxin free foods.
- For an extensive list of foods and brands containing GMO's, visit www.truefoodnow.org

DEFINITION

Aspartame:

An artificial sweetener marketed under several brand names, Aspartame is commonly used in more than 5,000 consumer products such as diet colas, candy, chewing gum, and baking goods. The substance has been linked in several studies to higher incidence of tumors and lesions of the brain, cancer, and even DNA damage. "So wait just a second," you might be thinking, "aren't raw foods supposed to be beneficial to our health? If we can't count on raw fruits and vegetables to be pure sources of nutrition, how are we supposed to obtain the energy necessary for life?"

The answer lies in choosing organically grown or locally grown (farmer's market) foods. Even better, you should grow your own food, organically, in a backyard garden, provided you don't live near sources of pollution such as refineries, heavy industry, or freeways. What does organic mean? The United States Department of Agriculture (USDA) National Organic Program defines organic food production as "... products produced under the authority of the Organic Foods Production Act. The principal guide-

lines for organic production are to use materials and practices that enhance the ecological balance of natural systems and that integrate the parts of the farming system into an ecological whole. Organic agriculture practices cannot ensure that products are completely free of residues; however, methods are used to minimize pollution from air, soil and water."⁷

Most likely, you can find a local farmer's market in or near your city, especially near rural areas. A farmer's market is the best place to buy your food because it is grown in your local environment, picked ripe, brought to you quickly, plus it supports local, small-production farmers.

You might be saying, "I know organic foods are good for me, but they're too expensive." My response is—how much do you think your health is worth? By comparison, how much do you spend each year on new clothes, personal grooming, or even on a designer fresh latté every morning?

Now, let's examine other toxic food products you can avoid, their effect on your body, and why you should begin slowly eliminating these harmful substances from your diet.

How Do Pesticides in Food Cause a Toxic Body? Pesticides, by definition, are used to rid an area of perceived "pests" such as insects, fungi, or weeds. Pesticides can take the form of chemicals, bacteria, or viruses. Used on crops to kill annoying invaders, pesticides often remain in the cultivated food products. When humans consume contaminated foods, these chemicals (which are strong enough to kill insects and other organisms) accumulate in the colon and slowly poison the body.

DEFINITION

Neurotoxic:

Any toxic substance (manufactured or natural) that can adversely affect the neurological structure or function of the human nervous system (including the brain).

Important Facts about Pesticides

- "Most of the food produced for human consumption is grown using pesticides."⁸
- "Industrial contaminants (such as dioxins, PCBs, and mercury), microbial contaminants (such as E. coli), and natural contaminants (such as aflatoxin) [can also be found in foods]."⁹
- "In 1994, 62 percent of all food samples tested by the U.S. Department of Agriculture's Pesticide Data Program (PDP) had detectable levels of at least one pesticide."¹⁰
- "PDP data from 1994-96 ... [stated 25] percent of the samples had detectable levels of carcinogenic pesticides, and 34 percent" possessed detectable levels of *neurotoxic* pesticides.¹¹
- Kids who consume non-organic foods can retain as much as 8 times as many organophosphates¹² and this overload can cause birth defects, childhood leukemia and other cancers, brain tumors, neuromuscular damage, metabolic impairment, asthma and other bronchial disorders, digestive difficulties, and a variety of developmental delays.¹³

In an effort "...to protect the health of the consumer and ensure fair

practices,"¹⁴ the Food and Agriculture Organization of the United Nations (FAO) and the World Health Organization (WHO) jointly formed the Codex Alimentarius Commission (CAC) in 1963. The intent of the almost two hundred nations originally involved was to create a set of international food standards, guidelines, and codes of practice promoting food safety.

Despite their stated focus on "consumer protection," the Codex Commission approved seven of the most toxic chemical compounds known to man for use as pesticides in the production of foods. Collectively these chemicals are often referred to as Persistent Organic Pollutants (POPs) and are used in the production of a variety of foodstuffs including beans, dairy, poultry, cereal grains, and many fruits and vegetables.

While these substances have been banned by both U.S. law and the Stockholm Convention treaty, (which was independently signed by each of the individual member nations of Codex including the U.S.), the Codex Commission itself seems to have little concern about the rampant proliferation of these chemicals in animal feed and by-products.

Did You Know?

The higher an organism is found in the food chain, the greater amount of POP's can be detected in that organism's body.

Example: DDT (Dichloro-Diphenyl-Trichloroethane), the first modern toxic chemical pesticide, washes off the land into a lake after a rainstorm. The fish in that lake drink the polluted water, causing DDT to be stored in their body tissues. DDT is not excreted efficiently, and stays in the bodies of fish for a long time—this biomagnifies the chemical (increasing the amount stored in tissues). And guess what? When humans eat fish from that lake, the DDT biomagnifies again. This means that people eating fish contaminated by DDT are actually consuming an exponentially greater amount of the toxic chemical than was originally washed into the lake.

Shocking Fact: Some studies estimate 99% of the breastmilk in women residing in the United States contains measurable levels of DDT.

One commonly used POP, organochlorine, may also be responsible for contaminating the world's seafood supply, since pesticides usually run off the land into bodies of water. Organochlorines collect in fatty tissue and remain in an organism for a long time. Fatty fish (such as mackerel, salmon, or tuna), normally a great source of *essential fatty acids*, are fast becoming unsafe to eat in regular quantities.

Because organochlorines break down slowly, they have a tendency to deposit toxic residue in the body over an extended period of time. These harm-

ful chemicals leak through the intestinal lining, accumulate in the body, and can cause headaches, seizures, skin irritation, tremors, respiratory problems, dizziness, and nausea. What's more, many chronic conditions such as cancer, Parkinson's disease, neurological damage, and abnormal immune system function have been linked to organochlorine exposure.

DOCTOR'S NOTE:

Published U.S. Government studies on the connection between pesticides and cancer have led researchers to investigate the specific connection between organochlorines and colon cancer.

Had enough red flags by now? Then let's talk about some solutions to these concerns. Following the tips in the chart below will greatly reduce the number of pesticides in your environment.

How to Eliminate Toxins from Pesticides

• You can reduce the levels of pesticides you consume by 90% just by avoiding the crop items containing the highest levels of pesticide residue. These items include fruits such as

DEFINITION

Essential Fatty Acids:

Often referred to as Omega-3 and Omega-6 acids, these essential chemicals must be obtained through the diet as the human body cannot manufacture or replicate them.

How to Eliminate Toxins from Pesticides (contd.)

peaches, apples, nectarines, strawberries, cherries, pears, grapes, and vegetables such as sweet bell peppers, celery, carrots, and spinach. Of course, if these items are grown organically, they will be fine.

- If you are able, grow your own food using organic growing methods. This is the best way to ensure you are not exposing yourself or your family to pesticides.
- Avoid chemical based mosquito repellents or pesticides in your house or yard. Visit www.organicpesticides.com for natural alternatives.
- By cleansing your intestinal tract with oxygen two to three times weekly, you can help prevent the accumulation of these cancer-causing agents in your bloodstream.
- For a full list of pesticide containing foods, visit www.ewg.org

Will Washing and Peeling Help Reduce Pesticides? You should always thoroughly wash fresh produce before eating it, but doing so doesn't guarantee you will be able to completely eliminate all the toxic pesticides. The same applies for peeling—it can help reduce the amount of toxins to which your body is exposed, but even this doesn't make pesticide-covered food one hundred percent safe. Also, the skin stores a large percentage of the nutrients in many fruits, so peeling them to eat just the interior portion greatly reduces their nutritional value. Think about all of the changes meat and dairy products go through before they reach your kitchen. When we inject toxic hormones and antibiotics into animals, those toxins are passed on to humans, thus

causing multiple health problems. Some studies have suggested that eating as little as three ounces of red meat a day could tip the balance in favor of an individual developing colon cancer. Naturally occurring live enzymes in milk, on the other hand, are eliminated by the pasteurization process, leaving behind nothing but a "dead" beverage with little to offer. Since the milk is pasteurized, the body absorbs very little, if any, of the calcium.

DOCTOR'S NOTE:

People who eat just a hamburger's worth of red meat a day are thirty to forty percent more likely to develop colon cancer than people who eat less than half that amount. Long-term consumption of three or more ounces of processed or "mystery" meat a day (such as hot dogs) increased the risk of developing colon cancer by fifty percent.

Hormones are naturally occurring chemical messengers produced by all plant and animal species to regulate growth. Cattle farming uses synthetic hormone technology to increase meat content and milk production. According to the Sierra Club of Canada, "Hormones are widely used in U.S. agriculture: over 90% of U.S. cattle producers use hormone implants or add them to feed [termed *fodder*]. These hormones are normally administered in a slow-release lozenge-type tablet which is inserted under the cow's skin on [its] ear. The ears are then cut off and thrown away at slaughter."¹⁵

Concern is now growing that treated cattle are excreting toxic manure with dangerously high amounts of these hormones. This tainted waste is putting wildlife, the natural environment, and humans at risk.

DEFINITION

Fodder:

Feed (composed mostly of hay and straw) intended for cattle and horses.

Did You Know?

We normally associate the use of hormones with humans or livestock farming, but even plants are now receiving synthetic or genetically engineered hormones. Cycocel^{®16} is a synthetic hormone applied to wheat to produce thicker and longer stems. Researchers are also looking into manipulating wheat's natural hormones to control germination and produce plants that can withstand cold weather.



Milk ... Is It Really So Good?

In addition to being pumped full of hormones, a large percentage of cows are given massive amounts of antibiotics to counteract the rampant infections to which they are vulnerable because of their close-proximity confinement. Even worse–for the cattle and for the humans who eat them–calves are routinely fed the blood of slaughtered cows and other slaughterhouse waste (as "protein") to further boost their hormone and pharmaceutical-induced growth. Robert Cohen, author of *Milk A-Z*, believes, "Ten million tons of blood and entrails, bones, and vital organs ... ground intestinal worms and cancerous tumors ... and the grossest imaginable by-products of animal slaughter ..." would have to be disposed of annually if this waste were not fed back to cattle, pigs, and chickens.¹⁷

Where do you think all of these toxic hormones and antibiotics wind up? These toxins collect in the fat, muscle tissue (meat), and milk of the cows and from there to the bodies of consumers. *Cancer Epidemiology, Biomarkers & Prevention* published a British survey concluding the risk of colorectal cancer is increased by up to twenty percent for each additional portion (approximately four ounces) of red meat consumed each week.¹⁸

Shocking Facts About Livestock Farming

- In the United States alone, about 41 million cows are raised and slaughtered for human consumption each year.¹⁹
- For every pound of beef you eat, factory farmers must use 2,500 gallons of water and a gallon of gasoline to run machinery, and 35 pounds of topsoil is lost due to erosion.²⁰ As long as we continue to eat meat, we contribute to the loss of our environment.
- Over 1 million animals are slaughtered for human consumption every hour.²¹
- A large portion of U.S. commercial milk cows receive a protein hormone such as bovine growth hormone (rBGH) to increase their milk supply, which has been artificially increased by a factor of 25 in some instances!²²

Shocking Facts About Livestock Farming (contd).

- Women who consume meat experience a 35% decrease in bone density by the time they reach age 65.²³
- In the United States, eight times more antibiotics are used for the livestock industry than for human inoculation against disease.²⁴

Consuming animal meats and/or processed milk means consuming the accompanying hormones which can alter the human *endocrine system*, which results in some obvious changes: The average shoe size of American children has increased in recent years; girls are developing breasts and starting their menstrual cycles at very early ages; women who drink milk have increased their likelihood of having twins. The likely culprits for early menstruation are growth hormones, testosterone and estrogen. For having twins, the possibilities are insulin-like growth factors (IGFs), a family of proteins found in cow livers that sensitize ovaries and increase egg production when stimulated by a synthetic hormone called recombinant bovine somatotropin (RBS).

DOCTOR'S NOTE:

Cow's milk has been linked to numerous negative health conditions, such as allergies, anemia, arthritis, asthma, colic, diabetes, heart disease, Irritable Bowel Syndrome, osteoporosis, stomach ulcers, sinusitis, and a host of infectious and autoimmune diseases. However, current research on organic (unprocessed) raw cow and goat's milk shows that these are a safer, healthier option.

Yet another toxin lurking in the meat supply is nitrate, used to process and cure meats such as bacon, pepperoni, and hot dogs. Nitrates aren't actually cancer-causing agents until they're in the human body where they're converted to nitrites. Nitrites are extremely carcinogenic and can increase your risk of developing colon polyps (which, if they become malignant, can lead to cancer). Studies have found that eating processed meat could make you one and one-half to two times more likely to develop colorectal polyps and/or cancer.²⁵

Meat and dairy products can include hormones, antibiotics, and nitrates, but an even more shocking source of toxins is what is known as "rendered" food materials. Rendered food is what most people unknowingly feed to their pets; but it's also

DEFINITION

Endocrine System: The system of glands regulating bodily processes, including the Hypothalamus, Pineal, Pituitary, Thyroid, Parathyroid, and Adrenal glands.

fed to livestock, so it winds up in your local supermarket and then inside your body. We must trace toxins to their root source if we are to eliminate them. What are the animals eating before we eat them?

In 1990, the *Earth Island Journal* published the best description of rendered food I've ever encountered. The author, who chose to remain anonymous for his own safety and that of his family, sheds light on the inner workings of a feed rendering plant in an article titled "The Dark Side of Recycling."

Warning: The following excerpt is very graphic! You may want to skip the next few paragraphs if you think you might be disturbed by such content. I feel it's necessary to share this information so you know what really takes place to produce the so-called "nutritious" food you feed to your pets or to feed the animals you eat.

"The rendering plant floor is piled high with 'raw product.' Thousands of dead dogs and cats, heads and hooves from cattle, sheep, pigs and horses, whole skunks, rats and raccoons—all waiting to be processed. In the 90-degree heat, the piles of dead animals seem to have a life of their own as millions of maggots swarm over the carcasses.Rendering is the process of cooking raw animal material to remove the moisture and fat. The rendering plant works like a giant kitchen. The cooker, or 'chef,' blends the raw product to maintain a certain ratio between the carcasses of pets, livestock, poultry waste, and supermarket rejects...

As the American Journal of Veterinary Research explains, this recycled meat and bone meal is used as '... a source of protein and other nutrients in the diets of poultry and swine and in pet foods, with lesser amounts used in the feed of cattle and sheep. Animal fat is also used in animal feeds as an energy source'...

Every day, hundreds of rendering plants in Mexico and across the United States truck millions of tons of this [contaminated] food enhancer to poultry ranches, cattle feed-lots, dairy and hog farms, fish-feed plants and pet-food manufacturers where it is mixed with other waste ingredients to feed the billions of animals that meat-eating humans, in turn, will eat...

Rendering plants perform one of the most valuable functions on Earth: they recycle used animals. Without rendering, our cities would run the risk of becoming filled with diseased and rotting carcasses. Fatal viruses, parasites and bacteria would spread uncontrolled through the population. Death is the number one commodity in a business where the demand for feed ingredients far exceeds the supply of raw product. But this elaborate system of food production through waste management has evolved into a recycling nightmare. Rendering plants are unavoidably processing toxic waste..."

[As you read, the meat you reject from your store shelf may be "recycled" into this rendering slop and fed to other animals. That's right—the food you rejected because it was spoiled (or just looked bad) might eventually wind up on your plate anyway! On top of that, we're basically forcing our livestock and pets to become cannibals by feeding them rendered animal products that can contain everything from their own species to a variety of organs and road kill.]

"...Because [dead] animals are frequently shoved into the pit with flea collars still attached, organophosphate-containing insecticides get into the mix as well. Pharmaceuticals leak from the antibiotics [given to the] livestock, and [euthanasia] drugs given to pets are also included. [Think about this the next time your veterinarian says they can "dispose of" your deceased four-legged friend for you. Heavy metals accumulated from a variety of sources such as pet ID tags, surgical pins, needles and even plastics wind up in this supposedly healthy feed....Unsold supermarket meats, chicken, and fish arrive in Styrofoam trays and shrink-wrap.]

Every week, millions of packages of plastic-wrapped meat go through the rendering process and become one of the unwanted ingredients in animal feed. [Do you think the corporate owners at the processing plants are going to spend money (as hourly wages) on the tedious task of unwrapping thousands of spoiled and rejected meat packs or removing hundreds of flea collars from stray cats and dogs?] More plastic is added to the pits with the inclusion of cattle ID tags, plastic insecticide patches and the [body bags] containing [deceased] pets from veterinarians ...

The dead animals (the 'raw') are accompanied by a whole menu of unwanted ingredients. [Pesticides, insecticides, hormones, steroids, euthanasia drugs, and a host of other toxic compounds] enter the rendering process via poisoned livestock, and fish oil laced with bootleg DDT and other organophosphates that have accumulated in the bodies of West Coast mackerel and tuna...²⁶

Still Want That Supermarket Steak?

On the following page are my suggestions for saving the environment, our animals and eliminating these toxins from your daily diet.

How to Eliminate Toxins from Meat and Dairy

- Slowly start eliminating meat and dairy from your diet and eat raw live foods.
- If you must eat meat, eat hormone and antibiotic-free, range-fed, organic meats or wild game. Buffalo and ostrich meat are healthful alternatives to beef.
- Limit meat intake to one to three meals weekly at the most.
- Make sure fish is free of pesticides and mercury. For details about mercury contamination in fish, see Chapter 9.
- Avoid processed meat at all costs. This includes bacon, hot dogs, sandwich meat, etc.
- Replace cow's milk with hemp milk, rice milk, almond milk, or raw goat's milk. Better yet, drink only purified water. My favorite is hemp milk. It is delicious with a slightly nutty flavor and provides essential and balanced nutrition. Hemp milk is a fantastic alternative to soymilk or cows' milk.
- Consume only organic cheese or goat cheese.
- Whenever you eat meat, take an enzyme supplement to assist your body with proper digestion.
- Chew each bite of food twenty-five times before swallowing to reduce the burden on your stomach and intestines.
- Eat more vegetables and smaller portions of meat during each meal.
- Test your stomach acid levels. If they are low, begin supple-

menting with a beet-derived HCl (hydrochloric acid) substitute. A natural healthcare practitioner can likely provide this.

How Does Soy Cause a Toxic Body?

The reported health benefits and marketing of soy-based food products have led to significantly increased popularity worldwide. Soy marketers advertise benefits covering everything from heart disease to menopause, but is soy really nature's "miracle food," or is its reputation just a bunch of hype? A frequently heard argument is that soy plays a key role in the long, healthy lifespan enjoyed by the Japanese people. Why then is the life expectancy of the average American so much shorter than that of the Japanese if we consume large amounts of soybeans?

Literally tons of products consumed in the United States contain soy, but the bean's popularity in the U.S. is a fairly recent development. Maybe soy just hasn't been part of the American diet long enough to make a noticeable difference. That wouldn't be a bad guess, but it's still wrong. The real difference lies in the fact that the Japanese eat fermented soy, which is drastically different from the unfermented soy found in dry soybeans, soymilk, and tofu. Fermented soy products, such as fermented soymilk, tofu, miso, soy sauces, tempeh, and natto, may, on the other hand, help prevent certain cancers and other diseases.

This may be largely due to the fermentation process, which increases the amount of available isoflavones in the soy. Fermentation makes use of live organisms. Unfermented soy products in America are not only deficient in isoflavones, but they are full of natural toxins that can block essential enzymes needed for protein digestion.

Dr. Joseph Mercola notes, "Soybeans are high in phytic acid, present in the bran or hulls of all seeds. It's a substance that can block the uptake of essential minerals—calcium, magnesium, copper, iron and especially zinc—in the intestinal tract."²⁷ He adds that a large percentage of soy is also genetically modified and/or contaminated by pesticides.

How to Eliminate Toxins from Soy

- Do not drink soymilk.
- Never feed your child soy-based infant formulas!
- Avoid eating soy-based products unless they have been fermented. Natto, tempeh, miso, soy sauces, and fermented tofu are all safe options.
- Be wary of soy meat substitutes and items containing hydrolyzed vegetable protein-they're often made from soy.
- Margarine, vegetable oils, shortenings, mayonnaise, and salad dressings are also common places to find soy. Read the labels before buying.
- Be on the lookout for soy when dining at Asian food restaurants. If you are in doubt, always ask whether or not a dish contains soy.
- Read the labels on all food products when you shop. You may be surprised just how many products contain soy. Products containing lecithin, MSG, or "natural flavors" almost always contain soy. Avoiding processed foods altogether is a good way to help keep hidden soy (and other ingredients) out of your diet.

How Does White Flour Cause a Toxic Body?

White flour is a common ingredient made from grains of wheat. Unlike whole grain flour, which utilizes wheat in its entirety (starch, protein, and fiber), white flour is made from just the starchy part. In effect, the healthful parts of the wheat are removed. When the natural B-vitamins are removed, synthetic B-vitamins, engineered from petrochemicals (derived from coal tar), are then added, which cause imbalances in the body. These synthetic vitamins are usually labeled thiamine (B1), riboflavin (B2), niacin (B3), and calcium pantothenate (B5).

Did You Know?

In a study where pigs were fed large amounts of synthetic B-vitamins, the pigs produced sterile offspring. Synthetic vitamins provide no nutritional value and they are poisonous.

Since white flour contains no fiber, it is difficult to pass through the large intestine. Processed foods often contain large amounts of white flour that can cause constipation and significantly increase waste transit time, and this gives toxins more time to enter the bloodstream.

If that isn't bad enough, white flour is often bleached to get rid of its freshly milled yellow color and to increase the amount of gluten the flour can produce. Chlorine, acetone peroxide, benzoyl peroxide, and nitrogen dioxide are the most common oxidizing agents used during white flour processing.

Did You Know?

The average American colon processes approximately 200 pounds of white flour each year.

People who regularly eat white bread, white rice, and processed potatoes are at increased risk for developing diabetes, but you can easily replace these foods with whole grain alternatives. However, carefully check labels when you are at the grocery store because many products marketed as made with "whole grains" are actually made from white flour and contain just a small amount of the original substance.

How to Eliminate Toxins from White Flour

- Avoid foods made with white or "enriched" flour. Enriched flour is bad for you because the nutrients have been replaced with derivatives of coal tar.
- Replace white breads and pasta with whole grains or sprouted grain flour. You can purchase whole grain products online or purchase them from natural food markets. Whole grains should be soaked or sprouted to avoid irritation to the intestinal lining.
- Start by reducing your white flour intake to just 2 times weekly.
- Regular colon cleansing (2 to 3 times weekly) can help relieve symptoms of constipation and toxin buildup associated with eating white flour.
- Avoid foods commonly made from white flour: breads (even those labeled as "multigrain" or "wheat"), pizza crusts, pasta, bagels, pretzels, crackers, tortillas, hamburger and hot dog buns, and most breakfast cereals.

How Does Table Salt Cause a Toxic Body?

The Center for Science in the Public Interest, a nutritional lobbying group, claims that sodium chloride (common table salt) could be "... the single deadliest ingredient in the food supply."²⁸ The CSPI has recommended to the FDA to change the status of salt from "generally recognized as safe" (which leaves it essentially unregulated) to "food additive" since this would give the FDA more authority to regulate its use in foods.

The idea of regulating table salt may sound ridiculous at first, but it's actually a great idea. Remember the Japanese and their long lifespans? Well,

it seems there's always a catch. Many of the fermented soy products the Japanese consume are overloaded with refined table salt. In fact, much research suggests "...dietary factors, especially sodium ... are of primary importance as determinants of stroke mortality."²⁹ Also, the abnormally high incidence of stomach cancer in certain Asian countries (such as Korea) may be related to the quantity of salt in the diet.



Fig. II: Himalayan Crystal Salt

Two types of salt exist—good salt (living) and

bad salt (dead and refined). Salt is a natural antibiotic—meaning, it kills life, which is why salt has been used as a preservative for thousands of years. By killing bacterial life in a food, salt is able to slow the natural decomposition of that food. Salt also draws water from the bloodstream, causing the body to experience excessive thirst. These two factors above all others contribute to salt's damaging effects on the digestive system.

Refined salt's antibiotic properties reduce the beneficial bacteria that normally aid the digestive tract in processing waste. Simultaneously, salt's dehydrating effects interfere with the absorption of water, which leads to possible constipation and the accumulation of toxins.

Most packaged, canned, and restaurant foods contain large amounts of refined table salt. Fortunately, the popularity of low-sodium diets has led many companies to offer reduced-salt options. Be careful, however, because a large discrepancy exists between the terms "less sodium," "low sodium," and the real meaning of low sodium. Most table salt is depleted of vital minerals and contains harmful additives such as aluminum-silicate or corn sugar (both of which are toxic to the body) to prevent it from clumping.

Natural salts (such as "sea salt") are now being marketed as a replacement to table salt, but most of these salts are also partially refined. On the other hand, Himalayan Crystal Salt or Celtic Sea Salt are living substances, produced with ancient drying methods, and contain the vital minerals we need. Our body fluids closely resemble the structure of seawater, so these salts are quite beneficial for balancing internal fluids. I recommend Himalayan Crystal SaltTM because it contains all the elements and minerals your body needs without any of the toxins found in common table salt.

Health Benefits of Himalayan Crystal Salt

- Balances blood sugar and acid levels and helps the body's cells generate electrical energy
- Acts as a natural antihistamine by regulating phlegm and mucus in the sinuses and nasal cavity
- Helps prevent osteoporosis, muscle cramping, and irregular heartbeat
- Promotes healthy sleep and intimacy patterns

How to Eliminate Toxins from Table Salt

- Replace table salt with natural Himalayan salt or Celtic Sea Salt. These are natural (not processed by humans).
- Try using Braggs[™] Liquid Aminos to flavor dishes you would normally salt. This product is rich in essential and non-essential amino acids and flavors meals well.
- When you are dining out, try ordering fresh foods or order homemade foods and specifically request "No Salt"
- For extra flavor, try using fresh herbs, or lemon or lime juice instead of table salt.
- Cleanse your colon regularly to prevent constipation caused by table salt's dehydrating effects.
- See the Green Living Necessities section of Chapter 11 section for additional product and purchasing information.

How Does Monosodium Glutamate (MSG) Cause a Toxic Body?

Glutamate is a naturally occurring amino acid found in foods that contain

protein, such as milk, mushrooms, and fish. MSG (monosodium glutamate) is a manufactured flavor-enhancing food additive comprised of just the sodium salt of glutamate. MSG is widely distributed in the food industry, and is most often disguised with deceptive product labels.

	the Following Prod dients Containing	
 Autolyzed yeast Bouillon broth Calcium Caseinate Corn oil Cosmetics Foods with labels advertising "no added MSG" Frozen and canned foods 	 Hydrolyzed oat flour Hydrolyzed vegetable protein Infant formulas Malt extract Malt flavoring Natural flavors/ flavoring Plant protein extract Restaurant foods 	 Seasoning Some dietary supplements Sodium Caseinate Spices Stock flavoring Textured protein Vaccines Wine Yeast extract

According to the national consumer watchdog group, www.Truthinlabeling.org:

"The distinction between having MSG poured into an ingredient and processed into an ingredient is important because the glutamate industry plays on this distinction in their efforts to hide the presence of MSG. One of their favorite ways of hiding MSG is to claim that there is "no added MSG" in a product. If MSG is processed into a product instead of being poured into a product, they declare that there is "no MSG added" or "no added MSG," in the product, even though they know the product contains MSG. The glutamate industry is adamantly opposed to letting consumers know where MSG is hidden. Why? Because the glutamate industry is fully aware that MSG is a toxic substance and causes adverse reactions, brain lesions, endocrine disorders, and other negative health problems."³⁰

DOCTOR'S NOTE:

Since MSG was introduced into the American diet thirty years ago, the incidence of Type II Diabetes has doubled in the U.S. Obesity rates in children have also skyrocketed. MSG is injected in laboratory animals to induce obesity for testing various pharmaceutical drugs. If you have a weight problem, it may be associated with hidden MSG intake.

Serious health conditions have been reported following the consumption of even trace amounts of MSG. These problems range from asthma, headaches, skin irritations, gastrointestinal disturbances, allergies, obesity, diabetes, adrenal gland malfunction, seizures, high blood pressure, hypothyroidism, stroke, and heart complications. If you are experiencing any of those conditions, it is imperative to eliminate MSG from your diet immediately.

How to Eliminate Toxins from MSG

- Read all food labels at the supermarket. Avoid products containing MSG.
- Always ask if the restaurant's dishes contain MSG when dining out.
- Stay away from fast food! Most of these establishments use MSG in their fries and drinks to make them taste better and get you addicted to their foods.
- Cleanse your colon regularly to prevent the swelling of the mucus membranes in the gastrointestinal tract caused by consumption of MSG.

108

Now you know how to avoid the most damaging toxins from food, but you still need to learn how to prepare fresh, delicious, organic food. For example, should you eat organic foods as a raw salad or lightly cook them for a few minutes along with a pasta dish? Does it really matter? Absolutely!

Cooking Food the Wrong Way!

"I'd like the grilled chicken breast with sautéed vegetables, please." Most people would be proud of themselves for ordering that dish instead of a hamburger and fries. Unfortunately, it's not as healthful as you might think. As the vegetables are heated, precious enzymes and vitamins can be reduced or destroyed; they are no longer living sources of energy. Charles de Coti-Marsh states a balanced uncooked meal "...provides all the vitamins for the body's defense against diseases, *anti-catarrhal factors*, antiaging factors, anti-arthritic factors, anti-excess-calcium factors, sunshine vitamins, anti-sterility factors and rebuilding factors."³¹

Let's consider the nutritious value of that seemingly healthy order of grilled chicken. Grilling meats (as well as barbecuing and broiling them) can produce HCAs (heterocyclic-amines), known cancer-causing agents; in fact, seventeen different HCAs have been identified as by-products of cooking meats at high temperatures. There is even a connection between fried or baked starches and the formation of carcinogens.

Mark Kaufman addresses the findings of a Swedish study: "The chemical acrylamide, which is used industrially in the manufacturing of some plastics, is also apparently formed by the heating of starches. Foods with especially high levels of the chemical included French fries, potato chips and crackers."³²

What About Cooking Food in a Microwave Oven?

Let's say you want to heat up last night's macaroni and cheese in the microwave for a minute or two. When you take it out of the microwave, it might still look, smell, and taste like macaroni and cheese, but what you have is essentially a radiated pile of zero-nutrient garbage.

The microwave radiation causes water, fat, and sugar molecules to

DEFINITION

Anti-catarrhal Factors:

Any substance which aids in removing mucous and reducing inflammation of the mucous membranes.

109

rotate very quickly to create friction and this is what generates the heat to cook the food from the inside out. This sounds convenient, but the radiation also destroys the chemical bonds giving these compounds their nutritional value.

According to Anthony Wayne and Lawrence Newell of the Christian Law Institute & Fellowship Assembly, "Radiation causes ionization, which is what occurs when a neutral atom gains or loses electrons. In simpler terms, a microwave oven decays and changes the molecular structure of the food by the process of radiation."³³ The radiation breaks down any vitamins and minerals in the food and changes their natural structure. Your body cannot handle these irradiated molecules, and they eventually weaken your immune and digestive system because of the harmful molecules and the lack of proper nutrition.



Important Facts about the Toxic Effects of Microwaves

- Drs. Hans Ulrich Hertel and Dr. Bernard H. Blanc performed a clinical study, which first appeared in the journal *Franz Weber*, showing the degenerative forces of microwave ovens. It was concluded that microwave cooking changed the nutrients in the food, leading to changes in the consumer's blood that could damage bodily systems.
- In the December 9, 1989 Lancet, Dr. Lita Lee reported that microwave warming of some baby formulas transforms certain trans-amino acids into synthetic substances such as trans-fats. L-Proline, one of the amino acids, converts to a poisonous substance that harms the kidneys and the nervous system.
- The Soviet Union banned microwaves in 1976 and issued a worldwide health warning based on research that began in the1950s. The research suggests that people who consume microwave-cooked food are more likely to develop stomach and intestinal cancers, peripheral cellular tissue degeneration, and a gradual breakdown of the digestive and excretory system.
- In an article published by *Perceptions* in 1996 entitled "Micro-wave Madness: The effects of Microwave Apparatus on Food and Humans", the authors (Kopp and William) state stomach and intestinal cancer is especially high in people who eat microwaved foods.

For the sake of your health, I want you to walk into your kitchen, unplug your microwave (if you have one), and get rid of it! Heating food in a microwave is called "nuking" for a good reason. Irradiated food is dead before you even eat it. Remember—your body wants to live and it needs foods that are high in energy not toxins.

How to Eliminate Toxins from Microwaved Food and Drinks

- Ask all restaurants if they use a microwave to reheat or cook foods. If so, request that your food be steamed, grilled on the range, or broiled or baked in the oven or better yet eat a fresh raw salad.
- Replace your microwave with an air-convection oven.
- Cook the old-fashioned way. Use non-toxic cookware. I recommend glass, terracotta (without lead glaze), titanium, silicone, or cast iron cookware. Avoid aluminum, Teflon[®]-coated, copper, and stainless steel (inferior grades contain Nickel to reduce costs).³⁴
- Avoid heating beverages such as water and coffee in the microwave.

After looking at the evidence of toxicity involved in modern food processing, production, and preparation, you may be thinking it's a lost cause trying to eat healthy. It's not, though. You can control the amount of toxins you ingest from food by applying positive changes to your daily habits. You don't have to put all of my suggestions in place today. Green body cleansing won't occur overnight. Just focusing on a few changes at a time can increase your body's energy levels and improve your overall health.

How to Eliminate Body Toxins from Beverages

Unfortunately, many of the beverages we enjoy create a highly toxic environment within the digestive tract and body. Think about a can of soda it doesn't have just one source of toxins but several! First, the acids used to flavor or carbonate colas can irritate the sensitive intestinal lining. Second, the sweet taste of the soda is either due to the addition of refined sugar (bad) or a sugar substitute (very bad). Third, if your soda is caffeinated, it is also toxic to the gastrointestinal tract. Coffee, another caffeinated drink which many people have come to depend on daily, can be especially damaging to the bowels. Coffee also disrupts the growth of healthy digestive flora. Alcoholic beverages are also dangerous sources of toxins. Let me show you just how addictive these beverages (or legal drugs, I say) can be to your body.

A Drug Addiction Story

Instead of going to a drug dealer, a young child gets his drug from his parents, friends, and his school multiple times every day. He is innocent and does not even realize he has a tragic addiction to a powerful drug. This drug is not only legal; it is freely available to him almost anytime he craves it. This boy has been addicted to this drug since early childhood and suffers daily from the side effects of depression, ADD (attention deficit disorder), acne, weight fluctuations, lack of self-confidence and self-esteem, fatigue, constipation, and anxiety–and yet he's only a child.

The boy continues to cry out for help, but no one listens. When he comes home from school, he has access to even more of the drug in his home. His parents and teachers continue teaching him not to take drugs, not to smoke, not to drink alcohol, yet they are feeding his addiction with one of the most toxic drugs of all time!

Believe it or not-the "drug" in question is a common soft drink or energy drink perceived by most people as just another beverage. By age fourteen (or even sooner), he is overweight and newly diagnosed with diabetes and a slew of other health problems.

He is ultimately prescribed daily insulin shots and other toxic pharmaceutical drugs as a "cure" while his life slowly begins to deteriorate. He continues this decline throughout his life until both of his feet are amputated as the final "treatment" for his diabetes. And to make matters worse, since childhood he was provided this DRUG by the people who loved him the most. Although this is a harsh and sad story, it happens all too often. The worst part is—parents are not even taking the time to research and protect their children from these deadly drugs because they, too, have been addicted since early childhood, and so the cycle continues. Everyone thinks, "It's okay. What's the harm of a soda now and then? You gotta' live a little right?" But when does "living" become a lifetime of poor health?

It does not matter what kind of soda or brand you think about-it



contains at least one verifiable toxic ingredient. Regardless of how you may feel about them, sodas are addictive and they are a type of drug. Nevertheless, you can make change happen. Just by eliminating half of your daily soda intake, you can make great strides towards beating the sugar addiction.

How Does Refined Sugar Cause a Toxic Body?

In 1998, the Center for Science in the Public Interest (CSPI) published a report called *Liquid Candy*, which stated, "Companies annually produce enough soda to provide 557 12-ounce cans ... to every man, woman, and child ... Carbonated drinks are the single biggest source of refined sugars in the American diet ... providing the average 12- to 19-year-old boy with about 15 teaspoons of refined sugars a day."³⁵ Keep in mind that's just an average from nearly ten years ago. Today, a twelve-ounce soft drink or "energy drink" often contains eight or more teaspoons of sugar in a single can. Commercial fruit juices can be just as bad. Many of them contain ten percent or less real fruit juice. Guess where the rest of the flavor is coming from—refined sugar and artificial flavorings.

Reading the labels of sweet snacks and drinks can be confusing, and manufacturers will often mask sugar as something else. Don't let the following terms fool you—they're all variants of refined sugar.


Did You Know?

• It's estimated the average American colon processes approximately one hundred pounds of refined sugar and seventy-five pounds of

high fructose corn syrup every year.

- Dentists are reporting that the front teeth of many young boys and girls are almost completely void of enamel from drinking too much soda. "One-fifth of one- and two-year-old children consume soft drinks ..." so please reconsider how damaging it is to put a little soda in your child's bottle or sippy-cup.³⁶
- "In 2004, Americans spent \$66 billion on carbonated drinks—and billions more on noncarbonated soft drinks. That works out to about \$850 per household—enough to buy a computer and year's worth of Internet access."³⁷
- In 2005, carbonated drink sales exceeded 10 billion cases equaling roughly \$69 billion dollars in revenue!³⁸
- In 1993, School District 11 in Colorado Springs signed a contract with Coca-Cola[®]. The soft drink giant "...Coca-Cola[®] generates millions of dollars for [the district in exchange for] ... signage rights to school buses, public address announcements at each varsity basketball and football game, a full- page ad in football athletic programs, logo inclusion on the district's website, twenty all-sports season tickets, ads in three issues of the district's newsletter and more."

According to the contract, school administrators were required to encourage students to drink sodas (even in class) to meet annual sales quotas and "...Coke machines were placed in locker rooms, and athletic directors emptied them each week and used the change to purchase equipment."³⁹ Since when do colas improve athletic performance? Obviously, achievement was outweighed by profit in School District 11. Although many schools are now making efforts to remove junk food from their campuses, parents and caregivers must be constantly vigilant for such self-supporting actions taken by school educators and administrators. DID YOU KNOW ... ONE OF THE MANY STEPS FOR REFINING SUGAR INCLUDES BLEACHING (TO OBTAIN THAT "PURE" WHITE COLOR) WITH ANIMAL CHARCOAL FROM DEGREASED COW BONES?



Refined Sugar May Appear on the Label As ...

- Amazake
- Carob powder
- Corn Syrup
- Dextrose
- High fructose corn syrup
- Maple syrup

- Molasses
- Processed Fructose
- Sorbitol
- Sucrose
- Turbinado
- White Sugar

In 1957, Dr. William Coda Martin offered the following definition of a poison: "Medically: Any substance applied to the body, ingested or developed within the body, which causes or may cause disease. Physically: Any substance which inhibits the activity of a catalyst which is a mi-

116

nor substance, chemical or enzyme that activates a reaction."⁴⁰ Dr. Martin classified refined sugar as a poison because it is depleted of its life force, vitamins, and minerals.

Sugar ingested daily produces a continuously altered internal pH, meaning the body becomes more acidic. More minerals are drawn from deep within the body in an attempt to restore a proper balance. For example, to protect the blood, calcium is taken from the bones and teeth in such great amounts that decay and weakening of the bones begins and this leads to osteoarthritis. Consumption of refined sugar can damage the digestive tract and eventually affect every organ in the body.

How to Eliminate Toxins from Refined Sugar

- Replace refined sugars with organic agave nectar, xylitol, raw cane sugar, stevia, or locally grown unprocessed honey.
- Eliminate soft drinks from your daily routine. Eliminate twelve ounces (1 can) daily until you kick the habit completely.
- Avoid "energy drinks" and store bought "fruit flavored" juices made from concentrate.
- Limit sweets to no more than 3 times weekly and buy allnatural or organic sweets containing natural sugars.
- When you have a craving for sweets or soda, eat fresh fruit such as watermelon or citrus fruits instead. This will help stabilize your blood sugar and satisfy the body's craving for sugar.
- Cleanse your colon 2 to 3 times weekly with a high quality oxygen based colon cleanser to reduce the acidic environment in the bowel and also the excessive fermentation of sugars.

- Try mixing equal parts fresh fruit juice and club soda to create your own delicious soft drinks and punches.
- Drink unsweetened herbal tea with lemon, lime, or fresh mint to add flavor.
- Instead of sugary drinks, drink purified water as often as possible.

How Do Artificial Sweeteners Cause a Toxic Body? Artificial sweeteners are food additives that mimic the flavor of sugar but contain virtually no useful energy. In the United States, the following five sugar substitutes are approved for consumer use: saccharin, neotame, acesulfame potassium, aspartame, and sucralose. We will focus on sucralose and aspartame as two of the most widespread and dangerous artificial sweeteners.

Sucralose, a fairly new artificial sweetener, can be found in a wide variety of products including beverages and baking goods. Surprisingly, some nutritionally oriented companies manufacture products containing sucralose and health stores actually carry them, but is sucralose proven safe? Does sucralose provide any benefit (such as aiding in weight loss) to the public? Is this sweetener safe for the environment? Have any long-term studies been conducted on humans consuming this artificial sugar? Unfortunately, the answer to all of these questions is a resounding "No!" So why is this product allowed to be manufactured and sold?

Belonging to the supposed "next generation" of high-intensity sugar substitutes, sucralose is most recognized and sold under the name Splenda^{*,41} Sucralose is a non-caloric, white crystalline powder that tastes a lot like sugar but is much sweeter. Sucralose is about six hundred times sweeter than sucrose (refined table sugar) but it can range from over three hundred to one thousand times sweeter depending on the food or beverage containing it.

118

Sucralose is produced by chlorinating sucrose, which involves chemically changing the structure of the sugar molecules by substituting three chlorine atoms for three hydroxyl groups. The changes caused by chlorination raise serious questions about why the FDA allows chlorine, a known *carcinogen*, to be used in our food and beverages.

DEFINITION

Carcinogen:

Any chemical, material, or other foreign substance known to cause cancer.

Reasons to Avoid Sucralose

The Holistic Healing Web Page cites the follow reasons to steer clear of sucralose:

- Pre-FDA-approval research indicated the potential toxicity of sucralose, but the FDA approved it anyway
- No independent, controlled, or long term human studies exist for sucralose (similar to the Aspartame studies from 15 years ago).
- Neither federal regulators nor consumer watch groups monitor the safety of sucralose.⁴²

Without sufficient monitoring, the effects of harmful substances can go largely undetected. Due to a lack of epidemiological research, it took decades for government agencies to agree finally that there were countless tobacco-related deaths. Without monitoring and research, it is impossible to determine the safety of substances such as sucralose. To help avoid damage to your intestinal lining, avoid all products containing this artificial compound.

What Do I Need to Know About Aspartame?

Aspartame, originally marketed by the Monsanto Chemical Co., is commonly sold by the brand names Equal[®] or Nutrasweet[®].⁴³ Aspartame

is yet another dangerous chemical food additive and is contained in at least five thousand products around the world. Common products include "diet" carbonated and non-carbonated drinks, yogurt, pudding, tabletop sweeteners (in restaurants), chewing gum, frozen confections, and even vitamins and cough drops.

NutraSweet[®] was first produced by G. D. Searle Company. The Searle Company was due to be prosecuted by the U.S. Justice Department for fabricating test results indicating that aspartame was safe (and later for racketeering charges) but legal matters were held up and delayed by unscrupulous attorneys (whom later took extremely lucrative positions within the aspartame industry) until the statute of limitations expired. An initial investigation titled "The Bressler Report" details numerous discrepancies between reported study data and the actual, verifiable data describing the toxicity of aspartame.⁴⁴

120

THE GREEN BODY CLEANSE

Symptoms of Aspartame Poisoning		
Aspartame has been linked to at least 92 documented side effects, including:		
 Amyotrophic Lateral Sclerosis (Lou Gehrig's Disease) Alzheimer's disease Anxiety Blurred vision Cancer CFS (Chronic Fatigue Syndrome) Cramps 	 Depression Diabetes Diarrhea Dizziness Headaches Heart palpitations or seizures Hypertension Joint pain Memory loss 	 Multiple Sclerosis Muscle spasms Nausea Numbness PMS Rashes Sexual dysfunction Vertigo Vomiting Weight gain

In a dramatic article titled "The Aspartame Scandal," Betty Martini reports, "The FDA has received more than 10,000 consumer complaints on this Nutra-Poison. That's 80% of all complaints about food additives, yet they remain comatose and have done nothing to alert the American consumer who assumes, since it's so highly advertised, that it must be as safe as mother's milk."⁴⁵

As part of her research, Ms. Martini quotes from "Flying Safety"–an official United States Air Force publication stating that pilots were warned not to consume aspartame in any amounts whatsoever. Aspartame has been investigated as a possible cause of brain tumors, mental retardation, birth defects, epilepsy, Parkinson's Disease, Fibromyalgia, and Diabetes, yet the FDA (that once sought to have aspartame removed from the market) has done nothing to regulate this toxic artificial sweetener.

Did You Know?

After being inside the body for 20 minutes, Aspartame begins breaking down from its original compound into methanol, formaldehyde (a Class-A carcinogen used to embalm corpses) and formic acid (ant venom).

How to Eliminate Toxins from Artificial Sweeteners

- Go through your pantry and refrigerator and throw out everything that has any of the following artificial sweeteners listed on the label: Aspartame, Acesulfame Potassium (K), Saccharin, or Sucralose.
- Avoid any product claiming to be "low calorie," "diet," "sugar free," or "no added sugar." All of these likely contain artificial sweeteners.

How to Eliminate Toxins from Artificial Sweeteners

- Replace diet drinks with pure, clean purified water. Water provides zero calories!
- Avoid the following brands: Equal[®], Nutrasweet[®], and Splenda[®].
- Write letters to your political representatives and the FDA asking them to protect your health by banning toxic artificial sweeteners.
- Replace artificial sweeteners with natural sweeteners such as agave nectar, xylitol, or locally grown honey. Use organic sources whenever possible.
- Cleanse your intestinal tract regularly to help reduce and eliminate the toxic effects of artificial sweeteners.
- Cleanse your liver and gallbladder to detoxify your body of built up toxins.
- For more information on the toxic effects of artificial sweeteners, visit: www.sweetpoison.com

How Does Caffeine Affect My Body?

Caffeine is a highly addictive compound that many people have come to depend on for the perception of increased energy. Caffeine is found naturally in tea, coffee, and cocoa and is added to many carbonated beverages. Caffeine keeps you going by preventing the chemical adenosine from telling the brain it's time to relax. The result is a surge of unnatural energy; but over time, the brain becomes accustomed to the threshold and requires ever greater amounts of caffeine to provide the same increase in alertness. This is what makes caffeine products such as coffee so addictive, and it explains why the line at Starbucks[®] is always so long.

"Caffeine's addictiveness, in fact, may be one reason why six of the seven most popular soft drinks contain caffeine," reports the Center for Science in the Public Interest.⁴⁶ It's easy to become hooked if you're exposed to caffeinated beverages early on. With the addition of soft drink machines in elementary and junior high schools, and coffee shops on every corner, we are creating a nation of people that are physiologically dependent on this addictive toxin.

Drinking caffeinated beverages can dehydrate the body and interfere with digestion. Caffeine also interferes with the absorption of magnesium, which is critical in maintaining regular, healthy bowel movements.

Coffee over-stimulates the digestive system and can induce a temporary laxative effect, causing the bowels to expel waste before it's had the chance to process and utilize vital water and nutrients. This frequently leads to a constant state of dehydration and malnourishment among coffee drinkers. This effect is not only due to the caffeine in coffee—the same effects are seen in people who regularly drink decaffeinated varieties.

Coffee is also highly acidic and can lead to an overproduction of stomach acid that can severely irritate the intestines. Unbelievably, decaffeinated coffee has been shown to trigger even more acid production than regular coffee. This over-production (when combined with coffee's laxative effects) can cause too much stomach acid to move into the intestines. All this acid can potentially cause irreversible damage to the intestinal lining.

DOCTOR'S NOTE:

Slowly eliminating caffeine from your diet may actually relieve the following conditions: Irritable Bowel Syndrome, acid reflux, stomach ulcers, diarrhea, Crohn's disease, high blood pressure, difficulty sleeping, anxiety, and Ulcerative Colitis.

Did You Know?

Over seventy percent of the world's coffee supply is contaminated with toxic pesticides and chemicals. It's estimated that just one cup of coffee contains more than two thousand chemicals, many of which are gastrointestinal irritants and cancer-causing agents. Also, the high heat used in roasting coffee beans causes the natural oils to turn rancid, further contributing to its chemical load.

Kicking the Coffee Habit

Many people think they need coffee just to make it through their daily routine, but overcoming a coffee addiction is one of the best things you can do for colon health. I recommend slowly eliminating coffee by substituting natural grain coffee. Grain coffee is to coffee as herbal tea is to tea, and it's naturally caffeine-free. Grain coffee is a ground mixture of grains, nuts, and dried fruit and provides only natural flavors. Grain coffee is available in regular drip coffee-maker and instant brands. These coffee substitutes come in a variety of flavors: vanilla nut, java, hazelnut, chocolate mint, almond amaretto, etc. A great way to transition to grain coffee is to mix it with regular coffee as you scoop the dry grounds into your coffee filter. So if you normally use four scoops of ground coffee, then try three scoops of coffee with one scoop of grain coffee for the first week. Continue to transition gradually until you have eliminated your consumption of regular coffee altogether.

I don't recommend decaffeinated coffee or tea because known carcinogens are used in the decaffeination process, and decaffeinated drinks are still highly acidic.

Are you addicted to caffeine?

A good way to tell is if you experience withdrawal symptoms such as mood swings, headaches, and/or fatigue whenever you avoid caffeine for a day or two. Don't worry though; this is only temporary and can be greatly reduced by drinking large amounts of water with organic apple cider vinegar.

How to Eliminate Toxins from Caffeine and Coffee

- Slowly reduce your intake of caffeinated beverages. Replace those beverages with herbal teas or coffee substitutes such as Teeccino[®], Pero[®], or Roma[®] brands. (See "Coffee" in the Green Living Necessities section of Chapter 11)
- If you must drink coffee, use only organic varieties to help reduce the number of pesticides, fertilizers, and other contaminants from commercial coffee growing techniques.
- Drink plenty of water with raw organic Apple Cider Vinegar to help renew your body and provide you with more energy. You may even find you don't need that "boost" from caffeinated products anymore.
- Clean your colon weekly to prevent irritation and excess acid in the bowel caused by regular coffee consumption.
- Use natural unbleached filters in drip coffee makers to reduce your exposure to bleaching agents.
- If you drink decaffeinated coffee, be aware that most of the major brands use chemicals to decaffeinate their product even when they claim to be "naturally decaffeinated."
- If your children are addicted to caffeine, please help them quit now! Otherwise, they may deal with this drug addiction for the rest of their lives.

How Does Alcohol Cause Body Toxins?

Alcohol is another one of those readily available beverages posing a serious health risk. It's estimated over one hundred million people in the United States regularly consume alcohol. As a matter of fact, the National Survey on Drug Use and Health (NSDUH) provides data that "...more than half of Americans aged 12 or older reported being current drinkers



of alcohol."47

More than six percent of the same demographic also reported heavy drinking on a regular basis (roughly five or more drinks at one time at least five days per month).⁴⁸ At this rate, it could be said one in twenty consumers possesses a notable

drinking problem, yet over ninety percent of this sample felt they did not have a drinking problem!⁴⁹ Alcoholic beverages disrupt a number of body processes, including those of the liver and gastrointestinal tract, and cause a host of societal and interpersonal problems.

Alarming Statistics about Alcohol Consumption in the United States

- Nearly a third of kids and teens are underage drinkers, regardless if they live in a city or small town.⁵⁰
- The National Institute on Alcohol Abuse and Alcoholism (NIAAA) reports "...approximately one-half of all sexual assault victims report that they were drinking alcohol at the time of the assault."⁵¹
- In one American Medical Association survey, 26 percent of U. S. parents felt it was okay for teens to drink alcohol at home.⁵²
- "In 2005, 23 percent of the young drivers (15 to 20 years old) involved in fatal crashes had a [blood alcohol level exceeding the "safe" limit]."⁵³
- "Nearly one in four teens ... say their own parents have supplied them with alcohol..."⁵⁴

126

Did You Know?

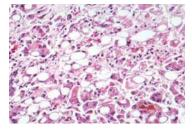
Alcohol is a Drug! If not treated as such, its effects can lead to:

- 1. Cancer caused by permanent damage to vital organs
- 2. Gastrointestinal illness, irritation or ulcers
- 3. Chronic Candida or yeast overgrowth
- 4. Sexual dysfunction
- 5. An overworked immune system
- 6. Liver disease
- 7. Malnutrition
- 8. Depression and anxiety

The liver processes ninety-five percent of the alcohol you consume. Alcohol converts to fat in the body and excess alcohol intake eventually

overwhelms the liver with fatty deposits. Continued alcohol abuse can thus lead to a dysfunctional liver.

Alcohol is associated with many gastrointestinal disorders: it damages the mucosal lining and disrupts the enzyme function of the upper gastrointestinal tract; more hydrochloric acid is



Liver cells laced with fatty deposits

created by the stomach, which leads to inflammation and possible stomach ulcers; foods are not alkalized properly, which can result in leaky gut syndrome; it impairs the body's ability to absorb many essential nutrients such as Vitamins A, B, D, E, and K as well as the minerals calcium, zinc, and folic acid.

DOCTOR'S NOTE:

Hangovers are actually caused by dehydration from alcohol consumption coupled with toxic effects from the fermentation within your digestive system.

How to Eliminate Toxins from Alcohol

- Eliminate or drastically reduce all alcohol consumption.
- Detoxify and cleanse your body. Once your body is cleansed, the cravings for alcohol should disappear. See Supplemental CD content at the end of this eBook.
- Reduce drinking habits to a maximum of one night weekly. The safest alcoholic beverages are unfiltered beer or vodka.
- Try drinking extra water with raw organic Apple Cider Vinegar instead of an alcoholic beverage.
- If alcohol abuse is a problem, seek professional help.
- Supplement with the calcium orotate and zinc orotate.
- Cleansing your colon weekly can reduce the effects alcohol has on the intestinal mucosa, preventing leaky gut syndrome and alcohol-induced fermentation of foods.
- Remember how alcohol makes you feel the next morning.
- Educate your children on the short- and long-term effects of alcohol consumption. Do them a favor and do not let them drink. Alcohol is a drug and poison.
- To detoxify the liver of fatty deposits, I recommend three consecutive liver/gallbladder cleansing sessions.
- Regular exercise increases your endorphins, giving you a "natural high."
- Take a high quality oxygen based intestinal cleanser before bed, especially after alcohol consumption.

128

Closing Thought

You might be thinking, "It's so difficult to follow all these rules about eating and drinking. It's not my fault fast food and junk food is all that's out there!"

Do you remember Charles de Coti-Marsh who wrote about the benefits of eating raw, organic foods? Perhaps you can take some inspiration from his advice: *"If beneficial results can be obtained by altering our diets from bad foods to good foods, at a time when the civilised* [sic] world suffers such painful and formerly incurable diseases, then let every citizen attack by letters to the Press, and by refusal to purchase harmful, so-called eatables offered as foods. Raise the standard of foods, especially for children, and watch the standard of health and energy just grow in them week by week."⁵⁵

In other words, it's time to become proactive about your health and demand real change!

THE GREEN BODY CLEANSE

7

CHAPTER SEVEN

HOW TO REDUCE TOXINS FROM AIR AND WATER

Oxygen is the single most abundant element in our bodies next to water. We can live for several weeks without food and for several days without water, but the human brain dies after just a few minutes without oxygen.

Nearly half of the world's oxygen supply comes from trees, grasses, and other plants. The other half comes from phytoplankton in the oceans. Unfortunately, humanity's destructive habits deplete both of these sources. The burning of coal and fossil fuels releases carbon dioxide into the atmosphere, thinning the protective ozone layer which then allows an excessive amount of ultraviolet B radiation through. The ultraviolet B rays infiltrate the ocean and disrupt the phytoplankton's ability to produce oxygen. Moreover, some estimates state at least one hundred acres of trees are cut down every minute, which further depletes oxygen levels and allows carbon dioxide levels to rise.

Exposure to an excess of carbon dioxide prevents red blood cells in the lungs from extracting oxygen to deliver it to vital organs. Oxygen is required to oxidize chemicals and other toxins within the body, which



Fig. IV: Smog trapped over Los Angeles

makes it an indispensable part of maintaining a healthy, functional body. Environmental health researcher Sara Shannon theorizes, "…we may have originally evolved in an atmosphere of 38 percent oxygen. But now, due to the loss of forests and ocean plankton, our two sources of oxygen production, measurements of oxygen as low as 12 percent and 15 percent have been made in heavily industrialized areas. This oxygen-depleted condition is a contributing cause of the generalized lack of well-being that many are experiencing. And it does not look good for the future. We need oxygen to live!"⁵⁶

How Can Air Cause a Toxic Body?

The average person takes in about thirty thousand breaths each day. Unfortunately, every one of them is potentially harmful due to the poor quality of our environment. The air we breathe isn't just losing its vital oxygen content—it's also filled with harmful toxins. Remember—the body depends on receiving enough oxygen to carry out toxin removal. How can the colon possibly eliminate chemicals and other poisonous material when the body is simultaneously hindered with too many toxins and not enough oxygen?

By this point, you are familiar with many of the common toxins we encounter in our lives. The harmful effects of carbon dioxide, sulphur dioxide, and countless other chemicals created by modern industries (mining, quarrying, transportation, power generation, agriculture, etc.) are well documented. We know these chemicals are bad, but a single person has very little ability to stop the spread of pollutants. Instead of focusing on the obvious outdoor pollutants made by an industrialized world, this chapter will highlight an array of some of the less obvious toxins permeating the air of our indoor environments, e.g. our homes, schools, and office buildings.

The scariest part is—most of the toxins we absorb from the air are found indoors. Think about how much time most of us spend indoors at home, work, school, while shopping, etc. These places are often virtual stews of smoke, pet dander, paint fumes, mold, mildew, and billions of microorganisms.

Important Facts about Indoor Air Quality

- The average American spends about 90% of their life indoors.
- "Every year, indoor air pollution is responsible for the death of 1.6 million people - that's one death every 20 seconds... due to pneumonia, chronic respiratory disease and lung cancer..."⁵⁷
- Though the word "pollution" often conjures images of smog and litter everywhere, indoor air is up to ten times more contaminated than outdoor air.
- Most American buildings are designed to be airtight to save money on heating and cooling, but this hyper-sealing allows pollutants to stay trapped inside and also prevents the admission of natural purifying agents such as negative ions and ozone from outside air.
- Heavily insulated homes harbor more allergens than homes with less insulation.
- Playing and crawling on a typical floor exposes babies to contaminants such as mold, mildew, and dust mites. Just

Important Facts about Indoor Air Quality

one day of exposure introduces the equivalent of four cigarettes into an infant's lungs.⁵⁸

 Indoor air quality is one of the leading environmental health concerns in the United States.⁵⁹

The amount of toxins derived from indoor air is alarming, especially considering how much time most of us spend indoors. These toxins can be chemically based or generated by living organisms (e.g. animal dander or mold spores). Where these toxins come from is important so you know how to eliminate these nasty contaminants lurking in your household.

You may be wondering how these airborne toxins enter your body. Your airways are lined with mucous and when you breathe, toxins can adhere to the mucus linings in the sinuses and bronchial passages. This mucous (along with the toxins) then drains into the throat where it is inadvertently swallowed, thus transferring toxins into the stomach and eventually into the entire intestinal tract and colon.

DOCTOR'S NOTE:

Not all toxins will wind up in mucous—some of them will be absorbed through the lungs and go directly into the bloodstream.

How Do Chemical Toxins Present an Indoor Air Hazard?

It may be difficult to believe that indoor air is more hazardous than outdoor air. How can that be, you say, when refineries, large trucks, and passenger autos emit dangerous pollutants all the time? In outdoor environments, toxic chemicals dissipate through the air. However, think about the design of most indoor environments (such as office buildings)—four walls, a floor, a ceiling, and maybe a few windows that don't even open. Airborne chemicals are literally trapped inside homes and other modern structures with nowhere to go but into your and your family's bodies.

What kinds of chemical toxins permeate indoor air?

According to the EPA, "By volume, paint is the largest category of waste brought into household hazardous waste collection programs."⁶⁰ Paint, especially older paints, can be extremely hazardous to the human body. If you have any old paint cans sitting around in the garage, it's a good idea to take them to an authorized collection center.

Lead-based paints were commonly used until 1977 when the U.S. Consumer Product Safety Commission finally banned them, but only after many people (including babies) had ingested the toxic substance from exposure to paint chips or dust. Mercury, also very toxic, was regularly added to preserve many latex paints until 1990, when the EPA banned its use in indoor paints.⁶¹ A single breath of mercury fumes can poison the body and trigger a wide range of symptoms such as abdominal pain and diarrhea.

Now that we've banned lead and mercury from indoor paints, they are completely safe again, right? Well, not exactly. Most paints (even latex paints) release chemicals known as Volatile Organic Compounds (VOCs) and these can be extremely toxic once airborne. VOCs have high vapor pressures and this allows them to evaporate quickly within the atmosphere.

Millions of people are inhaling these toxic compounds on a daily basis. As VOCs build up in the body, they can lead to eye, nose, and throat irritation, headaches, loss of coordination, nausea, damage to the liver, kidneys, and central nervous system. *Some VOCs have even been shown to cause cancer in animals.*

VOC levels are generally estimated to be ten times greater in indoor environments than in outdoor spaces. Freshly applied indoor paint can actually produce up to a thousand times more VOCs. However, paint isn't the only source of these toxins. Tons of common products emit these harmful gases. The EPA provides us with examples of commonly used items: "...mineral spirits, toluene or xylene ... enamels, varnishes, shellacs, lacquers, stains, and sealers ... latex and water colors."⁶²

Eliminating exposure to all products containing VOCs is probably impossible, but you can certainly take steps to limit that exposure in your household. Remember, the more toxins you can eliminate the better your health and environment will become.

How to Eliminate Toxins from VOCs (Volatile Organic Compounds)

- Purchase non-toxic, VOC-free paints from alternative companies instead of those manufactured by large corporations. (See www.greenplanetpaints.com)
- Switch to non-toxic household products. Open windows or run exhaust fans to reduce the circulation of fumes within your home.
- Remove old or unneeded chemical products from your home. Dispose of them at a designated drop-off for toxic household wastes.
- Read product labels in their entirety for ingredients and instructions. Be on the lookout for the VOC "methylene chloride," especially in paint stripper and spray-paint.
- Use a quality air purification system that incorporates UV, negative ions, and HEPA filter technology. Surround Air™ and Way Healthier Home™ are both excellent brands.
- Avoid dry-cleaning your clothes or find a cleaner that uses natural agents instead of chemicals which produce VOC vapors.
- Always use a mask and gloves when handling any VOCcontaining products.
- Cleanse your intestines, liver, and gallbladder regularly to help prevent long-term damage to your body and internal organs. See Chapter 11.
- For more information, see "Paint" and "Air Purification" in the Green Living Necessities section of Chapter 11.

How Does Tobacco Smoke Damage the Body?

It's common knowledge that the additives and chemicals in cigarette smoke contribute to lung cancer. However, not as widely reported is the link between tobacco usage and colorectal cancer: Tobacco smoke delivers carcinogens to the colon and increases the size of polyps, and the larger a polyp becomes, the greater the risk of it metastasizing into cancer. In fact, smoking "…may increase the risk of death from cancer of the colon or rectum by up to 43%."⁶³

This seems like an easy fix, right? Avoid toxins from tobacco smoke by not smoking. Sounds reasonable, but unfortunately, we must consider exposure to secondhand smoke, also known as environmental tobacco smoke (ETS), which can cause toxic buildup in people who don't smoke. Secondhand smoke can even lead to cancer by damaging genes of anyone exposed to it.

The risk of getting cancer from secondhand smoke is approximately one hundred times greater than the risk from outdoor contaminants alone. This is especially unsettling in a society where nearly one in four people smoke.⁶⁴ The nonsmoker can be exposed to tobacco smoke in the workplace, at home, in restaurants and bars, and in other public places.

However, many metropolitan governments are now enacting measures to ban cigarette smoke in all interior environments.

So far, fourteen states have implemented significant antismoking laws. Nine of these states ban smoking in nearly all workplaces. This is encourag-



ing, but we still have a long way to go. Children and non-smoking adults continue to suffer from the ill effects of secondhand smoke in their own homes due to the presence of others who smoke. Around sixty percent of children under the age of five live in or visit a home with at least one smoker. Children are especially sensitive to secondhand smoke as their developing organs are more easily damaged. Protect yourself and your family from the dangers of environmental tobacco smoke if you can.

How to Eliminate Toxins from Tobacco Smoke

- Quit smoking! You may need a support group to help you.
- Avoid smoking inside the home. Go outside to smoke (at least 100 feet away from the house).
- When you have the urge to smoke, distract yourself with an activity of some kind or take a short walk.
- Ask visitors to step out of the home if they must smoke.
- When going to restaurants and other public places, ask ahead of time if they are smoke-free or have designated non-smoking areas.
- Never smoke near a child, not even outdoors.
- Switch to all-natural or organic tobacco immediately until you can get help with quitting.
- Repeat the following affirmation throughout the day:
 "I am proud to be a non-smoker."

Toxins from Biological Contaminants in the Air The EPA defines biological contaminants as "living organisms or their derivatives," and these include mold, mildew, bacteria, dust mites, animal dander, and viruses. Regular exposure to any of these contaminants can cause toxic buildup in your body, which can lead to the onset of serious diseases. Children, the elderly, and people with weakened immune systems are especially susceptible to airborne biological contaminants.

Many people commonly suffer from outdoor allergens like pollen, cedar, and ragweed. At least as many people are allergic to a range of toxic biological contaminants found indoors as well. Let's take a look at some of the most common indoor organisms and learn how to cleanse them from your environment.

Do You Have Mold and Mildew in Your Home?

Think about the last time you cleaned your bathroom. You probably used a toxic bathroom cleaner to scrub some of that nasty black mold and mildew off the tiles in the shower. Guess what—your body was bombarded with the chemicals from the cleaner on top of the airborne mold spores freed from the various surfaces of the shower stall.

What is the difference between mold and mildew?

They're practically the same thing and the terms are often used interchangeably. Mold is microscopic fungi that proliferate in damp areas. Mold growing in a shower or bathtub is usually referred to as mildew. Mildew and mold reproduce via airborne spores that are constantly seeking more moisture. This is why mold is found in sections of a home that are likely to have damp surfaces such as walls (inside and out), cabinets, and any other poorly vented areas that can trap condensation and provide a breeding ground for mold.

DOCTOR'S NOTE:

Mold and their spores may account for almost all chronic sinus infections.

Mold occurs naturally outdoors, so it's expected that some airborne mold spores will invariably make their way into indoor environments. This is normal, but the problem stems from the indoor mold colonies that multiply.

Envirochex, an indoor-environment consultant firm, explains, "When these organisms are allowed to grow in a closed indoor environment, they can release millions of spores causing indoor levels to reach concentrations that are hundreds of times higher than outdoors ... levels that can be detrimental to even healthy people."⁶⁵ Mold toxin exposure has been linked to respiratory ailments, as well as nausea and diarrhea. To greatly reduce mold and mildew exposure, follow the recommendations below.

How to Eliminate Toxins from Mold and Mildew

- Controlling moisture is the key to regulating indoor mold.
- Wipe away leaks, spills, or condensation as soon as you notice them. Removing the moisture quickly will decrease the likelihood of mold reproduction.
- Use a dehumidifier to help clear moisture out of the air. If you live in a high humidity area, dehumidify the house at least twice a week.
- Run your air conditioner as needed, but change or clean the filters often.
- Ventilate the bathroom with a fan while showering.
- In Australia, Tea Tree Oil is commonly used in ventilation systems to control bacteria and mold growth.
- Have your home tested for mold spores, particularly if you live in a humid area. (See www.homemoldtestkit.com)
- Use a high quality air purification system that includes UV, negative ions, and HEPA filter technology. The Germicidal UV lamp is the most effective air purification method available for destroying microorganisms like viruses, bacteria, and fungi (including mold).
- For more information, see "Air Purification" and "Mold and Mildew Control" in the Green Living Necessities section of Chapter 11.

140

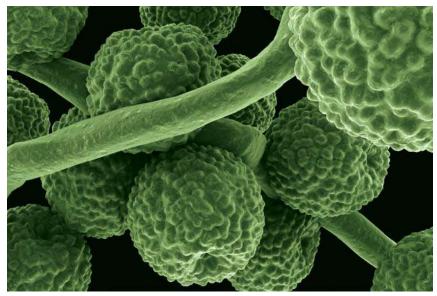


Fig. V: Electron microscopic view of mold spore colony

Did You Know Pet Dander Causes Body Toxins? Pet or animal dander is similar to dandruff from humans. Dander is just dead skin cells that have come loose. Older pets tend to shed more dander than younger ones because their skin is drier. Dander can accumulate all over the house but is usually concentrated in areas where the animal sleeps such as carpet, beds, sofas, and other upholstered furniture. When these skin cells become airborne, they can be inhaled or swallowed. Remember—virtually all the toxins you are exposed to on a daily basis enter

your bloodstream through the intestinal lining.

It's estimated the pet population exceeds one hundred million in America alone. Furthermore, up to thirty percent of people with allergies are specifically allergic to furred or feathered animals, but many of these people actually own pets.⁶⁶ That's an awful lot of people needlessly breathing in toxic particles every day. If someone is severely allergic to pet dander, it's best to keep their home environment (and especially pet areas) as clean as possible.

Animal lovers, don't despair! By following The GREEN Body Cleanse recommendations in the following chart, you can greatly reduce the amount of pet dander that you might inhale.

How to Eliminate Indoor Toxins from Pet Dander

- If possible, keep your pets outside or in a designated room of your home. Place an air purifier in that room.
- Designate at least one room, such as the bedroom, to be completely pet-free.
- Wash your hands thoroughly after petting any animal.
- Bathe your pet weekly with a high quality, chemical-free pet shampoo, preferably outdoors. This practice alone can reduce pet dander by up to eighty percent.
- Brush your pet outside three or more times weekly to reduce loose dander.
- Keep pets off the furniture and carpeted areas as much as possible.
- Change or clean the filter of your air conditioner monthly to prevent dander recirculation.
- Vacuum and wash all bedding frequently using an all-natural laundry detergent (I use Maggie's soap nut concentrate) and a vacuum with a HEPA filter.
- Use an excellent air purification system that includes UV, negative ion, and HEPA filtration.
- For more information, see "Air Purification" and "Pet Dander", in the Green Living Necessities section of Chapter 11.

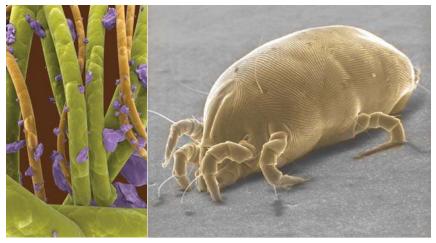


Fig. VI: Pet dander in carpet

Fig. VII: Magnified view of a dust mite

How Do Dust Mites Cause Body Toxins?

Did You Know?

Your mattress can host anywhere from one hundred thousand to ten million of these parasitic creatures! They can also account for ten percent of the total weight of pillows used over six years. These numbers are even more disturbing when you consider that you spend roughly one-third of your life in bed.

Dust mites feed on animal dander and dead skin scales from humans. The life span of a dust mite is two to four months. In that time, a single mite can produce about two thousand protein-containing droppings—the actual cause of "dust allergies." These droppings are highly toxic and, when inhaled or swallowed, they can accumulate in your sinuses and intestinal tract and cause immune system overload.

Can you believe just one ounce of house dust can support thirty thousand dust mites? A study published in the *Journal of Allergy and Clinical Immunology* found that most American homes (just over eighty-four percent) contain detectable amounts of dust mites in bedding.⁶⁷ It was

also discovered that older homes, homes with mold, and homes with high humidity in the bedrooms usually have the highest levels of dust mites.

Research at Clemson University suggests dust mites are the leading cause of perennial allergic rhinitis.⁶⁸ Dust mites are impossible to view without a microscope. However, you can decrease your exposure to these toxic organisms with a few simple practices.

How to Eliminate Toxins from Dust Mites

- Use a dehumidifier two to three times weekly in your home to reduce moisture. Dust mites are attracted to warm, humid areas, so it is a good idea to keep the humidity under fifty percent.
- Check your bedding for dust mites in ten minutes using the Mite-T-Fast[™] home test kit.
- Use wood blinds and shades instead of cloth drapes or curtains.
- Buy new hypoallergenic pillows every year to prevent the accumulation of droppings, or use dust-mite free organic cotton mattress and pillow casings.
- Wash all bedding weekly in very hot water (130 degrees Fahrenheit) with a natural laundry detergent. Add essential oils, tea tree, or eucalyptus to the spin cycle when washing bedding, curtains, rugs, etc. This will help kill any lingering dust mites. Dry bedding on a high heat cycle.
- Replace carpet with non-toxic hardwood flooring or nontoxic wool carpeting. If this is not a feasible option, use all natural carpet cleaning supplies to kill residual mites.

- Vacuum often but make sure people with severe dust allergies leave the house while doing so. Use a vacuum with a HEPA filter and change the filter often.
- Use a quality air purification system with UV, negative ion, and HEPA filter technology.
- For more information, see "Dust Mites" "Bedding" and "Pillows" in the Green Living Necessities section.

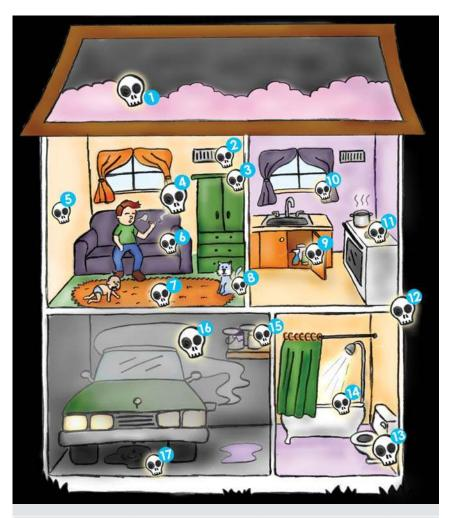
Am I Suffering From Sick Building Syndrome?

Have you ever become nauseous, achy, or dizzy after spending an extended amount of time in a specific building? It's possible you experienced Sick Building Syndrome (SBS) or Building Related Illness (BRI). Although both of these two conditions are generally associated with the workplace, there is an important distinction. Sick Building Syndrome occurs when inhabitants of a particular building report health symptoms seemingly linked to actual time spent in that building. However, no specific illness is pinpointed. Building Related Illness, on the other hand, characterizes an occupant's diagnosable condition that can be directly connected to the toxic agents pervading the air of the building.

Building occupants complaining of temporary symptoms such as fatigue, dizziness, nausea, headache, dry cough, concentration difficulties, or eye, nose, and throat irritation are probably suffering from Sick Building Syndrome. In this situation, most symptoms subside after leaving the particular building. Occupants suffering prolonged symptoms even after leaving a building are more likely to have Building Related Illness. Symptoms of BRI include chest tightness, cough, chills, fever, and muscle aches. Poor indoor air quality is a major contributor of both conditions. Insufficient ventilation systems, toxic VOCs, and biological contaminants all contribute to a less than desirable environment. It's estimated one in three buildings are hazardous enough to human health to be labeled as "sick."⁶⁹

Daily airborne contaminants like mold, mildew, smoke, VOCs, dust

Sick Building/House



A Variety Of Common Toxins Found in Homes

- 1. Synthetic Insulation
- 2. Poor Air Circulation
- 3. Lack of Fresh Air
- 4. Smoke
- 5. Paint Fumes
- 6. Dustmites

- 7. Synthetic Carpet Outgassing
- 8. Pet Dander
- 9. Toxic Household Cleaners
- 10. Fabric Outgassing
- 11. Natural Gas/CO₂

- 12. Construction Materials
- 13. Bacteria from Toilet Bowl
- 14. Mold/Mildew
- 15. Lead or Toxic Paint
- 16. Carbon Monoxide
- 17. Oil & Gas Fumes

mites, and pet dander all contribute to the number of toxins entering your body every day. Luckily, you can improve the air quality of indoor environments. Follow the suggestions below and start protecting yourself and family. Eliminating airborne pollutants significantly reduces your daily exposure to toxins.

Let's Review!

Daily airborne contaminants like mold, mildew, smoke, VOCs, dust mites, and pet dander all contribute to the number of toxins entering your body every day! Luckily, you can improve the air quality of indoor environments. Follow the suggestions below and start protecting yourself and family. Eliminating airborne pollutants significantly reduces your daily exposure to toxins.

Extra Tips for Cleansing Toxins from the Air

- Place live toxin-absorbing plants in each room of your home and office. Boston ferns, Peace lilies, Arrowhead vines, Golden Pothos, English Ivy, Spider plants, Dracaenas, Areca palms, and Chrysanthemums are excellent choices.
- Use natural instead of chemically based air fresheners. You can dilute the following essential oils in distilled water to spray around the home or office: Tea tree, Citronella, Lavender, Orange, and Lemongrass.
- Opening windows during a rainstorm will provide circulation of fresh, clean oxygen-rich air.

How To Eliminate Body Toxins from Water

Water promotes efficient bowel function by decreasing the risk of constipation and maintaining regular waste elimination. Water is also necessary for flushing toxins from the liver, kidneys, and colon. Equally critical is water's benefit for nutrient absorption, particularly when taking watersoluble vitamins. When the body's water supply is insufficient, the colon attempts to make up for it by absorbing water from feces. Fecal matter without water—what does that become? Constipation! Stools will be harder to eliminate and may irritate and damage the intestinal lining. A chronically dehydrated body will not produce healthy bowel movements and can lead to life-threatening bowel conditions.

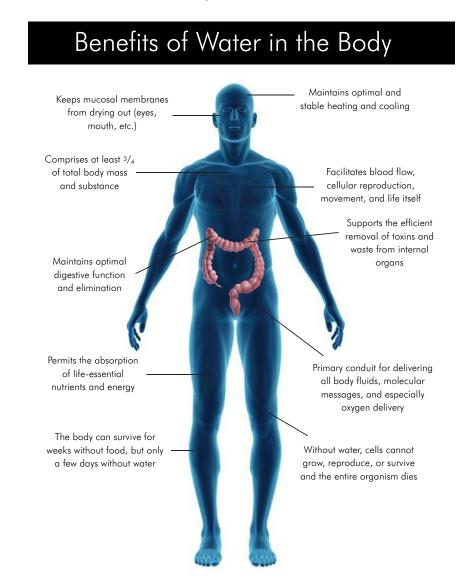


Fig. VIII

Water is the secret to life. Every living thing, even rock, depends on water to survive. The human body is composed of about seventy-five percent water and thirty percent solid matter. Both blood and the brain are approximately eighty percent water. Our lungs, which are so closely associated with air, are actually ninety percent water. Therefore, it's no surprise that we begin to feel ill whenever our bodies are deprived of even a little water.

Nearly all of the body's internal processes (including digestion and waste elimination) require water. Did you know the amount of water we drink (or don't drink) each day plays a major role in whether or not we develop a toxic body?

Why is Water So Important?

Many people consume plenty of liquids throughout the day, but not enough clean, refreshing water. A significant difference exists between drinking sodas and drinking water, especially when it comes to your health. Our bodies are not made of sodas, coffee, or alcohol—they're made of pure water. Drinking these beverages throughout the day dehydrates the body and increases the amount of stress placed on internal cleansing organs like the colon, liver and kidneys. To put it another way, anything you drink besides water requires water to break it down. Despite this simple logic, *thousands continue to drink unhealthful beverages instead of water and they are chronically dehydrated*.

Sadly, even people who drink enough water are often obtaining it from contaminated sources (such as public utilities), the kitchen faucet and deceptively labeled bottled water. The EPA lists over eighty "regulated" contaminants found in tap water such as chlorine, fluoride, arsenic, and numerous pesticides. This figure doesn't even include unregulated toxins such as perchlorate (a chemical found in rocket fuel!).

You might be saying, "I drink bottled water, so I don't need to read this section."

- What about the toxic water the cows, pigs, fish, or chickens drink that ends up in the meat you eventually eat?
- What about the water used to grow the vegetables and fruit you enjoy each day?

- What about the water you use to wash your dishes, clothes, towels, and bedding?
- What about the water you swim in or bathe in?

All of these sources and more can expose you to toxic chemicals in water! Drinking tap water overwhelms the intestines with toxins and prevents essential nutrients from being absorbed into the body. Even if you avoid tap water, you're still not exempt from exposure to toxins. Simply taking a shower can expose your body to toxic chemicals. As a matter of fact, while showering for just fifteen minutes, your body can absorb the same amount of toxins as drinking seven glasses of tap water. Moreover, the heat from a steaming shower causes your skin pores to dilate and absorb even more of those toxins directly. Likewise, if you're lounging next to a pool on a hot day, your pores will dilate. You will notice this because you'll begin sweating. Then, when you jump into the pool, your skin is going to absorb high levels of chlorine through those wide-open pores.

Unfortunately, we're not even protecting ourselves by drinking bottled water. It's well-documented that several popular water manufacturers have actually been bottling plain old tap water and selling it to the public all along. You can't always trust labels stating "drinking water" or "spring water"—they may not be free of harmful chemicals. Just because a clever marketing campaign makes use of images of pristine mountain streams and waterfalls, you shouldn't believe for an instant the water actually originated there. As always, read the label and research the manufacturing facility and its standards.

How do all of these chemicals and other toxins in water affect the overall health of the body? Let's review the harmful effects of common toxins found in our water supply—arsenic, fluoride, chlorine, and others.

Did You Know That Most Water Contains Arsenic?

Arsenic is an extremely toxic heavy metal that damages the human nervous system, causes birth defects, and leads to several types of cancer. This substance is poisonous if inhaled, but the primary mode of contamination worldwide is through the water supply. The International Agency for Research on Cancer (IARC) has labeled arsenic as a Category 1 carcinogen, which basically means the chemical is definitely (as opposed to possibly) a

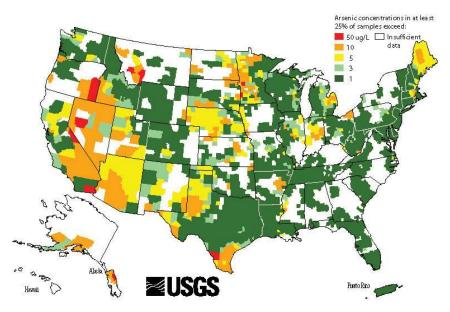


Fig. IX: 2001 United States Geological Survey – Arsenic concentration in U.S. homes

cancer-causing agent. Fact—arsenic is number one on the 2005 CERCLA Harmful Substance List according to the Agency for Toxic Substances & Disease Registry (ATSDR).⁷⁰

Much research has confirmed a link between long-term consumption of arsenic-polluted water and the risk of developing multiple cancers, including colon cancer, and lowered mental development in children. However, symptoms may not appear for years later as it takes time for this toxic metal to accumulate in the body.⁷¹ The National Resources Defense Council (NRDC) estimates "...as many as 56 million people in the 25 states reviewed by the U. S. Environmental Protection Agency ... have been drinking water with unsafe levels of arsenic..."⁷² Arsenic enters the body through the intestinal tract and, if not eliminated, can contribute to a weakened immune system and disease.

Levels of arsenic in the environment can increase with natural events such as volcanic activity, rock erosion, and forest fires; but human actions can also release arsenic, often in extremely hazardous amounts. Every year, industrial pollution accounts for the release of thousands of pounds of the deadly chemical. Wood preservatives account for ninety percent of the arsenic used in American industry, but it can also be found in paints, metals, prescription and recreational drugs, soaps, fertilizers, and occurs as a byproduct of mining, copper smelting, and coal burning.

Ground water sources can contain especially high concentrations of arsenic since the metal can leech out of adjacent rocks. The EPA has set a standard of ten μ g/L (ten micrograms per liter) as an acceptable level for tap water.⁷³ This means it's not safe to drink water with arsenic concentrations higher than ten parts per billion. Water systems in the Midwest, New England, and some western states (Oregon and Nevada) often exceed this standard.

Did You Know?

The EPA has reported that "… roughly five percent, or 3,000 community water systems serving 11 million people, will have to take corrective action to lower the current levels of arsenic in their drinking water." ⁷⁴

We know arsenic contributes to cancer and other diseases, but let's learn about other toxins found in water. After that, I will give you several powerful tips on preventing and eliminating these toxins from your water sources.

Is Fluoride Toxic to the Body?

Fluoride is one of the most toxic substances known to man; yet based on its inclusion in virtually every brand of toothpaste, the American Dental Association believes it's okay to use fluoride for preventative dental care. Other products, such as bottled water, infant formulas, and even vitamin supplements, now contain fluoride. In 2002, nearly ninety percent of the U.S. population was supplied water via public water systems, and around sixty-seven percent of that number received fluoridated water. This occurred in spite of the fact, "No statistically significant differences were found in the decay rates of permanent teeth or the percentages of decay-free children in the fluoridated, non-fluoridated, and partially fluoridated areas."⁷⁵

Material Safety Data Sheets (MSDS) typically label sodium fluoride

COUNTERTHINK



Fig. X: Counterthink cartoon © 2009

as "... toxic by ingestion, inhalation and skin contact" and that PPE (personal protection equipment) for handling should include safety glasses and gloves.⁷⁶ Fluorides are more toxic than lead and only slightly less poisonous than arsenic ... and these toxins can enter your body from brushing your teeth or rinsing with many popular dental care products. Fluoride compounds are still purposefully added to water in many areas (in a process known as fluoridation) and are used in most brands of toothpaste to help prevent tooth decay. However, fluoride has never been proven to aid significantly in protecting teeth from the development of cavities.

Every year Poison Control centers receive thousands of calls from

153

people reporting excessive consumption of fluoride-containing products (vitamins, toothpaste, mouthwash, etc.). Fluoride poisoning severely damages the body and can be fatal. This lethal chemical creates a toxic state that can cause a variety of harmful effects.

Potential Results of Consuming Fluoridated Water

- Bone and uterine cancer
- Lowered IQ (especially in young children)
- Birth defects
- Perinatal death
- Immune system suppression
- Osteoarthritis
- Skeletal Fluorosis (leading to brittle teeth and bones)
- Gastrointestinal disorders
- Essential enzyme inhibition
- Acute poisoning

The practice of water fluoridation has been rejected or banned in several countries including: China, Austria, Belgium, Finland, Germany, Denmark, Norway, Sweden, the Netherlands, Hungary, and Japan. Nearly all of Europe's water supply is fluoride-free, and thankfully, many American communities are realizing this is the healthier choice. More than forty-five U.S. cities have rejected the process of water fluoridation since 1990. Now, if the remaining thirty thousand will follow, the entire nation will have access to fluoride-free water.

Did You Know?

Five percent of the world's population still receives fluoridated water and over half of those people reside in North America.

With all this knowledge and current research demonstrating the harmful effects of fluoride, can you believe a company (DS Waters of America, Inc.) would actually market bottled water for children containing this toxin? Nursery[®], for infants, actually advertises on the label that it has "added fluoride."⁷⁷ Furthermore, this company goes on to state, "If you make the choice not to breastfeed, you can still give your baby all the nutrients he/she needs with commercial formula."⁷⁸

Of course, the manufacturer would stand to profit from this advice as they subtly suggest "Nursery[®] can be ideal for mixing with baby formulas." To support their position, the company misconstrues "recommendations" from the American Academy of Pediatrics and the FDA that chemically synthesized formula is just as good as real breast milk. In fact, DS Waters' "research" was obviously obtained from the website of a doctor whose tradition-oriented childcare theories have been all but invalidated, and are misguided and just plain harmful to your child's development.⁷⁹ The great news is—the human body can detoxify and repair itself at a rapid rate. So it's not too late to start your Green Body and home cleansing and begin avoiding these toxic chemicals.

Is Chlorine Toxic To the Body?

Yet another chemical contaminating nationwide water supplies is chlorine. Chlorine is a disinfectant used to kill waterborne diseases such as cholera, dysentery, E. coli and typhoid and has been used regularly in municipal water treatment facilities for more than a century. **It's estimated over two hundred million Americans have at least marginally chlorinated water pumped into their homes every day for washing clothes, bathing, cooking, and drinking.**

Chlorine may be effective at eliminating many pathogens, but its presence in drinking water does more harm than good. When chlorine is added to water, it bonds with other natural compounds to form Trihalomethanes (THMs). These chlorine byproducts trigger the production of free radicals in the body, thereby causing extensive cell damage.

According to a study published in the *Journal of the National Cancer Institute*, chlorine or chloramine was administered daily in the drinking water of rats, and the rats subsequently developed tumors in their livers, kidneys, and intestines. The study determined "…organic byproducts of chlorination are the chemicals of greatest concern for the carcinogenic potential of chlorinated drinking water."⁸⁰ If animals develop chlorine-



related cancerous growths, it makes me wonder why the government continues to provide chlorinated water to its citizens! Could it be to make us sick so the medical and industrial complex can make big profits?

Chlorinated water can enter our bodies in more than just the obvious ways. We can inhale chlorine in gas form, as steam from a hot shower, and/or absorb it through our skin. Heat causes pores in the skin to expand and

coupled with chlorine's ability to vaporize quickly, the toxin is absorbed into the body quickly. The chlorine vapors are inhaled at the same time, burdening the body with even greater amounts. This doesn't affect just the individual taking the shower. Chlorine vapors from the bathroom can spread throughout the home and expose others to its toxic effects. Inhaling chlorine is a serious health risk since it can be absorbed directly into the bloodstream without being filtered by the kidneys.

Did You Know?

Chlorine gas was used as a form of chemical warfare in World War I. That's how toxic this stuff really is!

In a study appearing in *Environmental Health Perspectives*, M. Kanarek and T. Young found that the consumption of chlorinated water significantly correlates to the onset of brain and colon cancer. Kanarek and Young also observed a higher risk for bladder and gastrointestinal cancer.⁸¹

An even more alarming study published in the *American Journal of Public Health* estimates a ninety-five percent risk of developing cancer from regular consumption of chlorinated tap water.⁸²

It's simply ridiculous to continue chlorinating water for consumer use. This toxic substance penetrates the body's critical systems whether you are taking a bath, relaxing in a hot tub, drinking a glass of water, or having fun in a backyard pool.

Did You Know?

In the 1984 Summer Olympics, European swim teams refused to compete until chlorination procedures were halted. Instead, the Olympic pool was ozonated to prevent the growth of bacteria.

Many nations understand chlorine is detrimental to the health of its citizens and that safe alternatives exist for disinfecting water. The use of ozone (O_3) in water treatment facilities has proven to be an effective practice for killing harmful organisms. Even some municipalities in the United States have replaced chlorination with ozonation, but the improvement is not nearly as widespread as it should be.

DOCTOR'S NOTE:

I use the ECOsmarte^{*} system in my pool, which uses copper ions and ozone to purify the water. Plus, I receive the added benefit of swimming in oxygen-rich water. Oxygen naturally detoxifies the body and is absorbed into the bloodstream to nourish our cells.

You can learn more about the ECOsmarte[®] system at: www.ecosmarte.com.

Most water contains other toxic contaminants as well. Perchlorate is a toxic compound manufactured primarily as an oxidizer in rocket fuel although it can also be found in fireworks, flares, airbags, and munitions. Manufacturers have used poor waste management procedures, thus releasing perchlorate into water systems across the country. At least twenty-five states have confirmed contamination. Millions of Americans consume tap water with highly toxic perchlorate concentrations (four parts per billion or more). Although insufficient data exists at this time to classify perchlorate as a carcinogen, the chemical should be eliminated from our water supply because it interferes with thyroid function and contributes to a toxic body. If you're becoming concerned about the quality of your tap water, purchasing only bottled water might seem like a worthwhile effort. However, studies conducted by the National Resources Defense Council (NRDC) while testing one hundred three different brands of water determined many brands of bottled water are polluted with contaminants such as synthetic organic chemicals, arsenic, and bacteria.⁸³

Insufficient regulation accounts for the shocking amount of bottled water that advertises purity but instead contains contaminants. The NRDC reports "... the FDA's rules completely exempt waters that are packaged and sold within the same state, which account[s] for between 60 and 70 percent of all bottled water sold in the United States ... the FDA also exempts carbonated water and seltzer, and fewer than half of the states require carbonated waters to meet their own bottled water standards."⁸⁴ Even bottled waters that have to comply with the FDA are not as rigorously tested for contaminants as tap water in metropolitan areas.

The council also estimates twenty-five percent of the bottled water on the market is actually bottled tap water. Misleading labels fool the public into believing they are drinking pure water when this could not be further from the truth.

Did You Know?

The National Resources Defense Council (NRDC) noted a particular brand of bottle water with mountains and a lake on the label, which advertised its contents as "spring water." The water source for the manufacturing plant was actually a public water line located near a hazardous waste site!

To add insult to injury, studies have found some bottled water also contains C8, a chemical used to make Teflon[®]. The toxin was discovered in southeast Ohio tap water, so residents were given bottled water instead. When the bottled water was tested, officials found traces of C8—the very chemical they were trying to avoid. Research conducted regarding the safety of plastic bottled water packaging shows that Phlalates and Bisphenols (hormone disruptors and known carcinogens) are poisoning the water from the plastic used to make the bottles.

Does a Solution Exist?

Of course, there is a solution for every situation! We know water is essential to digestive and overall health. However, our bodies need pure water, and we can't count on bottled water companies or our government to provide us with clean water. It's up to all of us to do something. Without public outcry, this practice will continue on and on, so please write to your state representatives, city council members, the FDA, and the president. Ask them to support a clean environment by outlawing toxic chemicals in our water and environment.

For pure clean water, my recommendation is to drink distilled water, (see "Water" in the *Green Living Necessities* section of Chapter 11), or water from a well dug on clean, uncontaminated land. Distilling water involves boiling, evaporating, and then condensing the water, and finally storing it in a sterile container (preferably glass). As the water is boiled, chemicals and other toxins are removed. The drawback of distillation is that important minerals are removed from the water along with the contaminants.

If your goal is temporary detoxification, distilled water works beautifully to help clean out your body. However, if you regularly consume distilled water, it should be modified to meet your body's nutritional needs. Distilled water can recapture its essential minerals with the addition of a little organic Apple Cider Vinegar. You can do this at home.

How to Make Your Own Toxin-Free Super Water

- 1. One gallon distilled water, preferably stored in a glass container.
- 2. Add 2 to 3 tablespoons of non-pasteurized organic

Apple Cider Vinegar (ACV).

 Try to drink half of your body weight daily in ounces. Example: if you weigh 150 lbs, drink 75 ounces daily.

You can easily find distilled water at the grocery store. Plain ACV can also be found at most stores, but it's often pasteurized which kills the life force of the vinegar. Purchase only non-pasteurized (raw) organic ACV at a natural health food store or purchase it on the Internet.

People have used Raw Apple Cider Vinegar for centuries to remedy many negative health issues. ACV contains vital nutrients the body needs as well as beneficial bacteria that aid in colon function. Raw apple cider vinegar helps regulate pH and reduces the risk of constipation, which in turn reduces your risk of developing a toxic colon and then body. Regularly drinking distilled or purified water with raw organic ACV can support intestinal health, but this isn't the only thing you can do to prevent unwanted chemicals in water from entering your body. The following chart explains more ways to avoid these dangerous toxins.

How to Eliminate Toxins from Water

- Drink purified water, clean well water, or distilled water supplemented with raw organic Apple Cider Vinegar.
- Test your water for contaminants with a home water test kit.
- Installing a whole house, water purification unit can eliminate up to 99% of water toxins. If a whole house water purification unit isn't financially feasible, install a lower priced under sink unit in both the bathroom and kitchen.
- Install shower and bath filters—remember your skin absorbs toxins.
- If you have a chlorinated pool, convert it to chlorine free. I use the EcoSmarte[™] pool conversion kit, which uses copper ions and ozone.
- When buying bottled water, make sure it is packaged in glass whenever possible.
- Test your water source for arsenic. The PurTest[®] Arsenic Test is a simple home screening kit for checking water levels for this heavy metal.
- Eat foods that naturally provide sulphur such as garlic, eggs, and onions. Sulphur helps remove arsenic from the body.
- See "Water Purification" in the Green Living Necessities section of Chapter 11 for more information and sources.



8

CHAPTER EIGHT

How to reduce Body toxins from Drugs and stress

Take a few minutes to consider the following scenario: Ms. Jones has been experiencing chronic headaches for weeks. She visits her doctor (a trained professional) for help in getting rid of her pounding pain. "Doctor, I've had a headache for a long time now. It's wearing me down!" "No, problem, Ms. Jones. We'll get you fixed up," he replies. Five minutes later, Ms. Jones walks out of the exam room with a piece of barely legible paper in hand. She drops by the pharmacy on the way home to fill her prescription for pain medication—the standard response.

The pills relieve her headache pain, but a month later, Ms. Jones has to visit her doctor again. "Doctor, I haven't been having regular bowel movements lately and my stomach really hurts." "Oh," he replies, "Did I forget to mention the pain medication can cause constipation and possibly stomach ulcers? Don't worry though. I have something for that as well." Five minutes later, Ms. Jones walks out of the exam room with a new prescription. When she gets home, she takes her pill for headache pain, another pill for constipation, and now one for her stomach trouble.

What's wrong with this picture? First of all, the average time a physician spends with a patient is now less than ten minutes. That's not nearly enough time to diagnose a patient and come up with a treatment plan let alone try to find the real cause of the pain. Second, the doctor automatically prescribed a drug without asking any further questions of Ms. Jones or considering any natural alternatives. Medicate it, cut it, or burn it—these seem to be the only options for most medical doctors. If the truth be told, the pain medication probably addressed the pain, but it was really just a quick "band aid" to get Ms. Jones in the office, make her wait an hour or two just to be seen, and then charge her \$100.00 for five minutes of work.

Let's say you're driving down the highway and the oil light comes on in your car. What are you going to do? Put a piece of tape over the light or smash the dashboard so you can't see it? No, of course not. You'll pull over, look under the hood, and find the source of the problem. If the real problem isn't addressed, all kinds of other mechanical failures can occur. Does your body deserve any less consideration than your car?

The doctor never addressed the *source* of Ms. Jones' pain. Maybe she was experiencing headaches from drinking too much coffee, maybe she was stressed from work, she had a bone slightly out of position, or she has an undiagnosed vision problem. The point is—the doctor didn't take the time to find out. He prescribed a medication that masked the headache but damaged the digestive tract as a side effect. Ms. Jones ended up taking three different prescription drugs for a simple headache.

Think about the combined amount of toxic residue from these synthetic pharmaceuticals that's now burdening her body, and it's so unnecessary! It's discouraging to consider how many Americans are taking drugs they don't really need instead of addressing the root cause of their health problems. Obviously, both the medical establishment and the pharmaceutical industry are the only ones benefiting from this strategy. Think about it—when was the last time you heard of any disease or even a common symptom actually being cured?

Staggering Statistics About Modern Medicine and Pharmaceutical Drugs

- Prescription errors (due to ineligible writing) account for millions of deaths every year⁸⁵ and occur most often due to simple human error.⁸⁶
- Every year, over 2 million people suffer from adverse drug reactions (ADR's) and other medical errors while in the hospital. Nearly 1 million deaths result from this malpractice annually.⁸⁷
- Every year, up to 20 million people are unnecessarily prescribed antibiotics.⁸⁸
- "The American medical system is the leading cause of death and injury at nearly 800,000 in the U.S. By contrast, the number of deaths attributable to heart disease in 2001 was 699,697, while the number of deaths attributable to cancer was 553,251."⁸⁹
- "About 1,500 companies in the US manufacture and market medicinal drugs, with combined annual US revenue over \$200 billion."⁹⁰
- "US health care spending reached \$1.6 trillion in 2003, representing 14% of the nation's gross national product."⁹¹
- Pharmaceutical companies spent over \$39 billion on domestic drug research and development in 2005 alone. Incredibly, this figure represented less than 16% of sales for that same year!⁹²

Aren't Prescription Drugs Supposed to Fix What's Wrong with Me?

Nearly half of all American citizens take at least one prescription drug and about one in five take three or more medications. Pharmaceutical drugs are synthetic, meaning they did not occur in nature but are manufactured. The human body doesn't want synthetic garbage pumped into it. These drugs pollute the body, suppress the immune system, and contribute to complete body toxicity. It's heartbreaking to consider that pharmaceuticals have become the quick and easy solution to most health problems. Ironically, most of these "medicines" actually interfere with health. Side effects of common pharmaceuticals include weight gain, constipation, cancer, kidney disease, heart failure, depression, anxiety, chronic pain, and many other ailments they're supposed to remedy.

Did You Know?

The American Medical Association rakes in an additional twenty million dollars annually by selling detailed profiles of all American doctors to pharmaceutical companies. With such information, these companies can market specific drugs directly to physicians in a particular field related to those products' "benefits."

THE GREEN BODY CLEANSE

DANGER! These Drugs Cause Constipation

- Antacids containing aluminum
- Anticonvulsants
- Antidepressants
- Anti-diarrheal agents
- Antihistamines
- Anti-inflammatory agents
- Antipsychotics
- Antispasmodics
- Beta blockers

- Calcium channel blockers
- Decongestants
- Diuretics
- Iron supplements (synthetic)
- Muscle relaxers
- Narcotics (pain relievers)
- Parkinson's Disease drugs
- Sedatives
- Tranquilizers

The colon is one of many organs negatively influenced by the routine consumption of prescription drugs. Constipation is a very common complaint from people taking certain medications. While many people might believe this is a small price to pay for alleviating their condition, remember that constipation is extremely unhealthy and may cause colorectal cancer if prolonged.

Can Antibiotics Damage My Body?

Antibiotics are drugs that destroy bacteria or inhibit their growth and are possibly the most over-prescribed medication on earth. Antibiotics can kill beneficial bacteria, cause diarrhea and colitis, and lead to antibiotic resistance by bacteria if overused. Very commonly, viral infections are misdiagnosed as bacterial infections. In these cases, patients receive a completely pointless dose of antibiotics. **It's estimated that over fifty million pounds of antibiotics are prescribed every year.** Whether the prescriptions are necessary or not, these antibiotic drugs are contaminating intestinal tracts and causing serious side effects.

"Good" bacteria (also referred to as friendly bacteria, healthy bacteria, digestive flora, or intestinal flora) take residence in the colon shortly after birth and are passed on through mother's milk. Trillions of these bacteria live, multiply, and help fight off infection. Although a small number of harmful bacteria may be present, they are far outnumbered by the good bacteria keeping them in check. However, antibiotics reduce the number of healthy bacteria, thus allowing the bad bacteria and Candida to thrive.

Clostridium difficile, the most common harmful bacteria that multiply in the colon if antibiotics kill off the friendly bacteria, produces a toxin that builds up in the colon, causes diarrhea, and severely damages the lining of the colon.

Situations Increasing the Likelihood of Antibiotic-Associated Diarrhea:


- Using antibiotics frequently
- Taking multiple antibiotics for an infection
- Using very powerful antibiotics
- Having a compromised immune system

DOCTOR'S NOTE:

If you have to take antibiotics, use a natural probiotic formula to replenish the good gut bacteria. I recommend the Brevibacillus laterosporus *B.O.D. strain or Bacillus coagulans (formally known as* Lactobacillus sporogenes) *to quickly restore bowel health.*

Are Vaccinations Toxic to the Body?

Vaccines have been at the center of debate lately. Although many serious diseases exist, the risk of vaccination side effects outweighs their benefits. These drugs overload the immune system with toxins and depress its function, thereby making the body more susceptible to disease.



Do You Know About the True Dangers of Vaccines? Did your doctor explain the risks to you before he injected you or your child? Many vaccines contain harmful (even lethal) ingredients that damage the colon, blood cells, and other organs in the body. Please do your children a favor and do not vaccinate them. Natural vaccines such as transfer factor, colostrum and homeopathics are much safer alternatives.

Toxic Ingredients in Common Vaccines

- Chicken embryos (may cause allergic reactions and transmit deadly virus material)
- Living viruses
- Formaldehyde (embalming fluid-a known carcinogen)
- Octoxinol-9 (a spermicidal agent that causes rashes, dizziness, chills, and muscle aches)
- Tritonx-100 (potential carcinogen)
- Foreign DNA and/or RNA fragments from caged lab animals
- Gelatin (made from the boiled skin, tendons, and bones of butchered animals)
- Thimerosal (a derivative of mercury that can result in autism, coma, and death)
- Nonoxynol-9 (a powerful disinfectant and spermicidal ingredient)
- Neomycin, Polymyxin, and Gentamicin (antibiotics)
- Table salt (can cause the gastrointestinal tract to become severely inflamed, along with diarrhea, vomiting, and dehydration)
- Heavy metals such as mercury, aluminum, and a variety of oxides

Pharmaceutical companies don't want you to know about the ingredients (and the damaging effects) in their products. They certainly don't want you to know their drugs overwhelm your body with toxins. With conventional medical doctors in their hip pockets, it's easy for pharmaceutical companies to convince you their products are beneficial. Meanwhile, these companies marginalize or outright attack alternative therapies (such as nutrition, exercise, and natural supplements) so you feel you have no option left but to take their drugs. I want you to know you have other options. Your body belongs to you, not to Big Pharma (a common nickname or euphemism for the collective pharmaceutical industry in the U.S.), and you don't have to depend on drugs anymore. Follow the recommendations in The GREEN Body Cleanse and your body can start healing itself once it has been cleansed of toxins.

How to Eliminate Toxins from Prescription Drugs

- Drug residue collects in the liver (which should be flushed every six months even if you don't take any drugs). Time-contingent detoxification is a slow process to help wean you off a dependency on medications. Your healthcare provider can help with this phase once you're finished cleansing.
- If drug abuse is an issue, structured intervention may be the best solution. Find a drug rehabilitation center specializing in detoxification and counseling.
- Ask your natural healthcare practitioner about healthful alternatives to drugs.
- Cleanse your colon regularly to help flush toxic pharmaceuticals out of your system and prevent intestinal damage.
- Take Probiotics regularly to replenish the beneficial bacteria

in your intestinal tract. (See "Probiotics" in the Green Living Necessities section of Chapter 11.)

Does Stress Create Toxins in the Body?

In today's hectic world, almost no one can escape the effects of stress. Whether it's physical, emotional, or spiritual, stress is responsible for creating or worsening many intestinal ailments. Stress makes the body less capable of protecting itself from disease. The widespread effects of stress are progressively weakening the health of the entire nation. In fact, the American Institute of Stress considers it America's primary health concern.

What Is Stress?

Stress is subjective. What stresses one person may be fun or relaxing for another. Only you can understand the limits of your body and mind. Stress has come to have a rather negative connotation in recent years, but we sometimes forget there is good stress as well. Good stress (eustress) results in feelings of excitement or fulfillment and can help someone complete tasks well.

Researchers have found that brief spurts of stress can actually help fortify the immune system. It's the prolonged, bad stress (distress) that you have to worry about. Bad stress manifests as fear, anger, anxiety, or depression.

How Is Stress Related To A Toxic Body?

Chronic levels of any negative emotion can cause stress hormones (such as corticosteroids) to accelerate or inhibit the movement of waste through the colon. Over time, this can increase one's appetite and lead to unwanted weight gain. The colon is very sensitive to stress responses and its ability to function is easily disrupted by lingering stress.

When people are busy and stressed, they tend not to take care of their bodies. In the midst of the hustle and bustle of life, many people put off going to the bathroom. Delaying a bowel movement is one of the most common reasons people become constipated. This, in turn, leads to a toxic colon. A stressful schedule can also lead many people to eat on the run. Most fast food diets include large portions of meat, fat, sugar, and very little fresh vegetables, whole grains, and water. This type of low fiber diet can lead to both stress and a backed-up colon.

Stressed individuals also skip meals or eat on the go without taking the time to chew their food. Just as a regular eating schedule leads to regular bowel movements, inconsistent or rushed meals can likewise lead to problems in the gut and constipation.

Constipation can also be a direct result of stress-related changes in the nervous system. Normal bowel movements occur because of complex signals sent by the nervous system. Too much stress causes an interruption of these signals and inhibits intestinal motility, thus resulting in irregular bowel movements.

Amplifying The Effects Of Stress

We've established that bad stress is toxic to the overall health of your body, but what happens if you add lack of exercise and sleep to the picture? Humans are designed by nature to be on the move, not on the couch. The typical American watches about six hours of television every day and works at a sedentary job. Rarely do people make time to exercise, either. It's no sur-

The Pressures of Modern Education



prise the U.S. has become one of the fattest nations in the world. Exercise powers the lymphatic system. A major role of the lymphatic system is that of waste management. The lymphatic system helps deliver nutrients and remove toxic waste from cells. If the body retains toxins, depression quickly ensues. Remember-depression is one of those negative emotions.

Fig. XII

Staggering Stress Statistics

- Up to 40% of people say their jobs are "... very or extremely stressful."⁹³
- "One-fourth of employees view their jobs as the number one stressor in their lives."⁹⁴
- Symptoms of stress can include: headaches, difficulty sleeping, poor concentration, persistent anger, upset stomach (ulcers), lack of digestion, weakened immune system, depression, and overall feelings of dissatisfaction and apathy.⁹⁵
- "Studies show that stressful working conditions are actually associated with increased absenteeism, tardiness, and intentions by workers to quit their jobs-all of which have a negative effect on the bottom line."⁹⁶
- Job stress has been identified as a significant risk factor for a number of health problems, including cardiovascular disease, musculoskeletal disorders, alcoholism/drug addiction, workplace injuries, eating disorders, and even suicide in severe cases.
- It's estimated 3 out of 4 people experience significant levels of stress at least every other week.
- "Research indicates that up to one-third of all workers report high levels of stress on the job."⁹⁷
- "48% of workers say they have too much work to do ... and unreasonable deadlines."98
- "U.S. workers put in more hours on the job than the labor force of any other industrial nation, where the trend has been just the opposite."⁹⁹
- "An estimated 1 million workers are absent daily due to stress."¹⁰⁰

ression is one of those negative emotions that can make a person less likely to exercise. So you see, stress is not a single event but a vicious cycle that has to be broken.

The benefits of exercise are not limited to just the lymphatic system. A study published by Texas Tech University reports "… regular exercise reduces the risk of developing colon cancer and the risk of death from colon cancer."¹⁰¹ The muscles in the colon benefit from regular exercise as well, and a well-toned digestive tract promotes healthy bowel movements. Lack of exercise causes the muscles surrounding the bowels to weaken and this makes it difficult to eliminate waste fully. Exercise also boosts the immune system, which, in turn, helps protect against disease.

Inadequate sleep can also compound the effects of stress and contribute to a toxic condition in the body. Not getting enough sleep at night can disrupt the appetite-regulating hormones and cause people to overeat, which can lead to obesity.

People also tend to make unhealthy dietary choices when they're sleep-deprived. Filling the body with unhealthy food leads to a lack of nutrients to fuel it plus an accumulation of toxins leaking into your bloodstream through the colon. Studies indicate sleep deprivation also causes the body to produce more stress hormones, which can aggravate existing health disorders.

Stress Due to Trauma Can Cause Toxic Malfunction Negative emotions and physical stress probably come to mind first when people think about what wears them down. Trauma (such as pain after an accident or surgery), chronic work-related stress (such as long hours and repetitive or boring work), and especially spinal misalignment can overstress the body and mind. Americans are known for working long hours while most other industrialized countries work fewer hours... and they are healthier for it.

Did You Know?

*America ranks number twenty-eighth for average life expectancy on a list of developed nations.*¹⁰²

Vertebral Subluxation Chart

Area & Parts of Body Vertebrae Possible Effects

	-	
	Back of Head - C1	5 0
Eyes, To	ngue, Forehead - C2 🎽	C
	th, Side of Neck - C3 🍃	C.
	e, Lips, Mouth - C4	1 64
	Vocal Chords - C5 es, Shoulders - C6	C5 C6
	and, Elbows - C7	C7
	ists, Fingers - T1	T1
Heart, Corona	ary Arteries - T2	T2
Lungs, Bronchial T		73
Gall Bladder, Co	mmon Duct - T4	T4
Liver, Solar P	lexus, Blood - T5	T
Stomach, M	id-Back Area - T6	T
Pancrea	is, Duodenum - 77	
	ower-Mid Back - 78	-
	Adrenal Glands - T9	2
	Kidneys - 710	2
		a
	Ureters - 711 🥏	Fre
Small Intestines, Up	oper/Lower Back - 712	
		- P
Large Intestin	es, Iliocecal Valve - L1	- 2
Appendix, Abdo	omen, Upper Leg - L2	
		- A
Sex Organs, Uterus,	Bladder, Knees - L3	2
		41
Prostate Gland	l, Lower Back - L4	States
Lower Le	gs, Ankles, Feet - L5	217
Hip Bones, E	Buttocks - Sacrum	s
Rectu	um, Anus - Coccyx	Соссух -

ertebrae Possible Effects
C1 - Headaches, Epilepsy, Dizziness
C2 - Allergies, Crossed Eyes, Earache
C3 - Acne, Eczema, Neuralgia
C4 - Hay Fever, Post Nasal Drip C5 - Laryngitis, Sore Throat
C6 - Stiff Neck, Tonsillitis, Croup
C7 - Bursitis, Tendinitis, Colds
71 - Carpal Tunnel Syndrome, Asthma
T2 - Chest Pains, Heart Conditions
73 - Bronchitis, Pneumonia, Influenza
74 - Gall Bladder Conditions, Shingles
75 - Liver Conditions, Arthritis, Anemia
76 - Indigestion, Heartburn, Dyspepsia
77 - Diabetes, Ulcers, Gastritis
78 - Low Back Pain, Infections
79 - Allergies, Obesity, Hives
T10 - Kidney Trouble, Nephritis
T11 - Eczema, Auto-Intoxication
T12 - Rheumatism, Gas Pains
L1 - Constipation, Colitis, Diarrhea
L2 - Appendicitis, Cramps
L3 - Bladder, Impotence, Knee Pain
L4 - Backache, Sciatica, Lumbago
L5 - Leg Cramps, Swollen Ankles
Sacrum - Spinal Curvatures
Coccyx - Hemorrhoids, Piles, Pruritus

On average, less vacation time is allotted for workers in the United States than almost anywhere else in the industrialized world. Portugal and Spain require that workers receive thirty days of vacation annually while Austria, Finland, Sweden, and France each mandate twenty-five days. However, no amount of vacation time is legally mandated in the United States, so vacation is just an arbitrary period left entirely up to the individual employers. No wonder we're having so many stress-related problems—there's no time for our bodies to regenerate. Basically, physical stress leads to psychological or emotional stress which further compounds the strain on the organs and body.

Did You Know A Misaligned Spine Can Cause a Toxic Body?

A less obvious physical stressor is a misaligned spine. Injury, poor sitting, sleeping, standing posture, or abnormal growth patterns in the spine result in vertebral misalignment. The displacement of vertebrae is referred to as subluxation, which stresses the spinal muscles, discs, and joints. The nervous system can also become aggravated, which can further hinder organ functions all over the body. The first lumbar nerve (in the lower back) controls the opening and closing of the ileocecal valve and regulates the contractions of the colon. A misalignment of the L1 vertebrae in the lower back affects the intestinal tract, resulting in possible constipation, diarrhea, or colitis. Hemorrhoids have also been linked to misalignment of the coccyx (tailbone).

DOCTOR'S NOTE:



A chiropractic spinal realignment can benefit anyone affected by stress since the nervous system is controlled by spinal impulses. I recommend receiving spinal realignments on a monthly basis and practicing spinal exercises to strengthen the muscles which support the spine.

Common Symptoms of Stress:

• Anger

· Grinding teeth

- Anxiety
- Bossiness
- Compulsive eating
- Constant worry
- Constipation
- Crying often
- Depression
- Excessive alcohol consumption

- Headaches
- Heart palpitations
- Impatience
- Indigestion
- Insomnia
- Irritability
- Muscle aches
- Poor memory
- Sexual dysfunction

Life is demanding and a certain amount of stress is to be expected. Your body will invariably process some daily toxins due to stress, but chronic levels are debilitating. The body is very sensitive to stress, so you must take measures to minimize the overall amount of stress you experience. Review the chart below for living happily and reducing the stress in your life.

How to Eliminate Toxins from Stress

- The Power of Meditation—Calming the mind is one of the fastest ways to eliminate stress and negative emotions. Sit quietly, close your eyes, and clear your mind of conscious thought. Sit comfortably, preferably early in the morning, and outside in nature. Feel the connection between yourself, the trees, the sky, and the infinite universe. To learn different meditation methods, conduct research online or in a book store to find what works best for you.
- The Power of Chiropractic—Receive regular adjustments from a chiropractor to help keep the nerve pathways throughout the body functioning properly and to relieve stress.

- The Power of Music—Research has documented that music can help relieve stress, and you can find special CDs for just this purpose. I recommend the music of Ray Lynch or Robert Aviles.
- The Power of Exercise—Exercise increases the production of stress-relieving endorphins. Exercise is a great stress-reliever and has the added benefit of promoting healthy digestion. It may seem like just one more thing to add to your schedule, but exercise is worth it. I recommend rebounding (on a mini trampoline) for stress relief and toxin removal. Plus, it's fun!
- The Power of Laughter—Although it might sound corny, look in a mirror and start laughing at yourself. Keep going and soon you will forget what you were stressed about. Try this with a friend or loved one as well. If you choose to watch TV, watch shows that make you laugh!
- The Power of Massage—Massage is a great way to relieve tension and relax the body. Try to receive a thorough massage at least once a week. If you cannot afford a massage, touching and hugging relax the body. Hug some one for a few minutes and see how you feel. Or become a tree hugger and hug a tree for five minutes. Believe it or notit works!
- The Power of Change—Address what causes your stress and eliminate those factors from your life. If you don't enjoy your life the way it is, make adjustments until you can gradually change things and become the person you want to be. Without change, stressors inside us lie dormant and wait to be released. Resisting the flow of life leads to stagnation.
- The Power of Sleep—This is a very important part of your schedule, but most people don't get enough deep, restful sleep. If you need help sleeping, I recommend the "Rest

Quiet" natural sleep patches.

- The Power of Nature and the Sun—If you live in a place where it is convenient to walk in nature, by all means, take advantage of it. However, enjoying just twenty minutes in the sun in your backyard or outside of the office in the morning can energize you. In the evening, exposure to nature can help you unwind and relax. Placing a small waterfall machine in your office or home can help relieve tension by reminding you of nature's calming effects and beauty.
- The Power of Love Create a "Space of Love" for you and your family and cultivate an organic garden to relieve stress. Read the Anastasia series of books by Vladimir Megre.
- The Power of Color Dark blue has a calming effect on the body. Try wearing dark blue clothing on days in which you anticipate extra stress.
- Aromatherapy The benefits of aromatherapy date back thousands of years. Stress-relieving essential oils include Lavender, Jasmine, Chamomile, Geranium, Peppermint and Lemongrass. Place a couple of drops in the palm of your hand. Rub your hands together to activate the oils and then cup them together. Deeply inhale the oils through your nose from your cupped hands 8 or 9 times.
- EFT and NLP Emotional Freedom Techniques (EFT) and Neurolinguistic Programming (NLP) are special techniques for helping you relieve stress. Find a practitioner in your area and try them.



9

CHAPTER NINE

HOW TO REDUCE TOXINS FROM HEAVY METALS AND RADIATION

Think about the last time you drank a canned beverage, put on deodorant, ate fish, or had a cavity filled at the dentist. Any one of these typical activities potentially exposes the body to toxins from metals. The canned drink and deodorant both contain aluminum, and mercury is a component of dental fillings; both are extremely toxic metals. Humans and other organisms need very small amounts of the heavy metals zinc, cobalt, manganese, molybdenum, vanadium, copper, and strontium, but even these elements can be damaging to the human body when consumed in excess.

Nonetheless, more than twenty different heavy metals are completely non-essential for human biology, and yet modern industry has found profitable uses for these toxic elements. The mining and refining of heavy metals has been on the rise ever since.

Did You Know?

Your body is exposed to toxic metals from cosmetics, medicine, herbal supplements, hygiene products, dental fillings, vaccines, food and beverage storage, cookware, paints, cigarettes, and more.

We're exposed to heavy metal toxins via ingestion, inhalation, and skin or eye contact. Once in the body, heavy metals multiply the production of harmful free radicals (by up to one million times) and cause deadly chain reactions. Heavy metals poison the body, impairing the function of cells, tissues, and organs, and can ultimately lead to cancer and countless other diseases

Warning! Many herbal supplements have been found to contain levels of heavy metals exceeding federal standards for drinking water by as much as ten to twenty times. These types of supplements are cheaply made, and you will typically find them at drug stores, supermarkets, websites, or discount stores that don't specialize in alternative health. Invest your money in quality health supplements, and you'll be investing in your health at the same time.

Four additional metals that contribute to body toxicity are mercury, aluminum, lead, and cadmium. Three of these metals rank in the top ten on the CERCLA Priority List of Hazardous Substances from the ATS-DR.¹⁰³ Lead is second, with mercury at a close third, and cadmium falls in as the eighth most toxic substance known to science. Aluminum, al-though not truly a heavy metal, is still an extremely poisonous substance that can accumulate in the body's tissues. Arsenic, the number one most toxic heavy metal, is so prevalent in the public water supply that I focused on it in *Chapter 7–How to Reduce Toxins from Air and Water*.

How Toxic is Mercury?

Both organic and inorganic mercury are highly toxic and can cause serious harm to the body. Inorganic mercury is used in thermometers, thermostats, dental amalgam (fillings), batteries, barometers, skin-tightening creams, various pharmaceutical drugs (e.g. laxatives, diuretics, and antiseptics), and especially medicinal vaccines and pesticides. Inhalation of inorganic mercury vapors is the most common route of exposure although ingestion, skin contact, and injection are also possible routes.

Did You Know?

- One out of every ten women of childbearing age has dangerously high concentrations of mercury "...within one tenth of potentially hazardous levels" in their bloodstream.¹⁰⁴
- Blue marlin caught in the Gulf of Mexico contain up to eight times higher mercury levels (over twelve parts per million) than the maximum the EPA allows. "The United States EPA and Florida Department of Health guidelines for fish consumption indicate that any specimen with a mercury level [greater than] 1.5 ppm in their muscle tissue should not be consumed in any amount."¹⁰⁵

Organic mercury is usually found in fish and other aquatic organisms but can also be detected in produce, livestock, processed grains, and dairy products. Most commonly, humans are exposed to mercury by eating contaminated fish or inhaling fumes from dental fillings. Refer to the following table for avoiding mercury found in fish. Avoid eating fish in the Danger and Caution Zones.



Organic Mercury Concentration in Commercial Fish		
	ATE ZONE oncentration)	
 Anchovies Butterfish Carp Catfish Clam Cod Crawfish Croaker (Atlantic) Haddock (Atlantic) Herring Mackerel Atlantic (North Atlantic) 	 Mackerel Chub (Pacific) Monkfish Mullet Oyster Perch Salmon Sardine Scallop Squid Tilapia Trout (freshwater) Whitefish 	
CAUTION ZONE (Medium Concentration)		
 Bass (Chilean, Saltwater, Black, Striped) Bluefish Buffalofish Grouper (all species) 	 Sablefish Scorpionfish Sea Trout Sheepshead 	

 Halibut Lobster (Northern, American) Mackerel Spanish (Gulf of Mexico) Marlin Orange Roughy 	 Snapper Tilefish (Atlantic) Tuna (all species) White Croaker (Pacific) 	
DANGER ZONE (Highest Concentration)		
King MackerelShark	 Swordfish Tilefish (Gulf of Mexico) 	

The degree of poisoning depends on the form of mercury consumed. Inorganic forms of mercury are usually considered more toxic than organic forms since they possess highly corrosive properties. On the bright side, the intestinal tract cannot fully absorb inorganic mercury. On the other hand, the body absorbs organic mercury all too readily. Certain forms of organic mercury also convert into inorganic compounds which significantly increase toxicity, causing effects on the body to become similar to those of inorganic mercury.

DOCTOR'S NOTE:

Gastrointestinal symptoms of mercury exposure include abdominal cramps, vomiting, diarrhea, constipation, bloating, excessive gas, loss of appetite, obesity, and hemorrhage.

The use of mercury amalgam fillings for tooth cavities has generated renewed concern about this toxin. Once these fillings are in place, they

Mercury Dental Filling Vapors



Fig. XIII: Mercury filling vapors photographed with special equipment

continue to emit mercury vapors into the foods you eat. Once swallowed, these mercury particles end up in your intestinal tract. In fact, mercury's toxicity is so potent that walking into a typical dentist's office can expose an individual to the same amount of mercury (as fumes) as nineteen amalgam fillings. The only "safe" amount of mercury in the body is none!

Did You Know?

- Many people have developed colitis from chronic ingestion of mercury-containing laxatives.
- *Many common vaccines contain Thimerosal (nearly fifty percent mercury in structure) to preserve their ingredients.*

How Toxic is Aluminum?

Aluminum isn't a heavy metal, but it can be found in many modern products and is toxic in even small amounts. Ever since refining developments in the 1880s permitted inexpensive extraction of the metal, more and more products containing aluminum and aluminum alloys have been introduced to consumers.

Warning! These Products May Contain Aluminum!		
 Antacids Anti-diarrhea medication Antiperspirants 	 Cans (food and drink) Cookware Dentures 	 Lipstick Nasal sprays Processed cheese
AstringentsBaking powderBuffered aspirin	 Fireworks Foil Hemorrhoid medications 	ToothpasteVaccinesVaginal douches

The average individual frequently "consumes" or uses multiple items on that list every day. Try to find an urban household without any aluminum cans, foil, baking powder, or aspirin. Sadly, manufactured goods are not the only source of aluminum exposure. Increased levels of acid rain infuse dissolved aluminum compounds into the earth, and this has led to the deposit of these toxins in both fresh and salt water. Previously clean sources of drinking water have now been polluted plus countless marine species have been contaminated by the after-effects of our "disposable" culture.

Aluminum can be absorbed either through the intestinal tract or the lungs depending on the point of initial exposure. Drinking soda from a can, for example, dumps aluminum toxins into the intestinal tract. The aluminum is slowly absorbed and can wind up in other bodily tissues. Alzheimer's, Parkinson's disease and many other nervous system disorders are now being linked to excess aluminum deposited in the delicate brain tissue.

Ingestion of foods heated in aluminum cookware is also believed to contribute to inflammation of the digestive tract. Moderate use of antacids has been linked to health problems, as many of these medicines contain aluminum hydroxide—a toxic compound. Aluminum hydroxide stresses the digestive system and can disrupt healthy bowel function. The FDA fights every day to limit your access to natural health supplements yet approves literally thousands of these poisonous products for sale.

How Toxic is Lead?

Lead is the second most hazardous substance according to the Agency for Toxic Substances and Disease Registry, also known as the ATSDR.¹⁰⁶ Lead is a soft metal used in paints, pipes, drains, and soldering equipment. These practices have largely been abandoned, but we can still find lead in many products due to outright disregard for human safety.

Products Potentially Containing Lead		
 Ammunition (powder) Antiques (due to coatings, paints, etc.) Batteries (espe- cially for autos) Cable coverings Ceramics 	 Cigarettes Crystal and glass (especially Depression-era) Fuel Paints (foreign or cheap grades mostly) Pesticides 	 PVC plastics Weights X-ray shields Toys and products imported from China and other countries.

Products intentionally manufactured with lead aren't the only con-

cern. Lead exposure most often occurs when airborne particulates and paints containing lead contaminate drinking water. This is due partly to lead-filled fumes from mining, smelting, and manufacturing processes, as well as the inadequate removal of toxic lead-based paints. These airborne lead particles drift to the ground after a week or so and pollute the soil and water sources, thus contaminating drinking water. Water is also contaminated by traveling through lead-based pipes when they become corroded, resulting in higher concentrations of lead in the water. Many homes built before 1940 are danger zones, especially if lead pipes haven't been replaced and the walls were painted with lead-based paints. Tobacco smoke can also contain dangerous amounts of lead. People who smoke or who are exposed to secondhand smoke are prime candidates for lead poisoning.

Lead poisoning can occur from inhaling or ingesting the toxic metal. Around ninety percent of lead inhaled into the lungs is absorbed directly into the bloodstream. Most of it is absorbed into the bones, but some lead makes its way to soft tissues and organs. Ingested lead is first broken down in the stomach and then absorbed into the blood through the intestinal lining. From this point, ingested lead travels to organs and organ systems. Lead poisons the body and results in a number of symptoms, including abdominal pain and constipation. Recently, multiple retailers were forced to recall million of toys made in China due to high levels of lead.

How Toxic is Cadmium?

In general, people are not as aware of the dangers of cadmium as they are of metals such as arsenic, mercury, aluminum, and lead. Cadmium is an extremely toxic heavy metal even in small quantities. Since it's poorly excreted, cadmium can collect slowly in intestinal and body tissue, and, over time, damage to the intestines can result and digestion may be severely disrupted.

An article in *Toxicology* reported that mice administered a single dose of cadmium (by mouth) developed gastroenteritis (irritation and in-flammation of the stomach and intestines).¹⁰⁷ Just one dose! This is scary considering many humans are exposed to cadmium multiple times a day, especially if they smoke or are subjected to cigarette smoke. Smoking just

one cigarette introduces the body to around twenty micrograms. Only half of this is excreted, meaning about ten micrograms remain in other parts of the body.

Consumption of contaminated food products can also expose the body to the poisonous effects of cadmium. Many industrial operations expel cadmium compounds into the environment which wind up in edible crops as well as animal meat and milk. Consuming foods and beverages contaminated with cadmium over prolonged periods can result in serious intestinal problems such as colon cancer. For example, some teas and coffee contain cadmium, so it's best to stick to organic brands whenever possible. Refer to the following chart for additional foods that may contain this toxin.

Food	Common Levels (parts per million)
1. Shelled seeds	0.48
2. Organ meats (liver and kidney)	0.15
3. Cabbage	0.11
4. Potato Chips	0.10
5. Peanut butter and peanuts	0.07
6. French fries	0.06
7. Cookies	0.06
8. Celery	0.06
9. Cereals (wheat and bran)	0.05
10. Potatoes (boiled with the skin on)	0.04

Foods That May Contain Cadmium

How Can I Protect Myself from Toxic Heavy Metals? Every day your body has to deal with these and other hazardous metals. Detoxifying the body, coupled with an active effort to avoid sources of heavy metal exposure, is a big step in the right direction. The steps below are essential to reduce exposure to toxic heavy metals.

How to Eliminate Toxins from Heavy Metals

- Get tested for heavy metals. Many chiropractors or natural healthcare practitioners can perform this test for you, either through hair, blood, or urine analysis.
- Use FIR therapy. Far Infrared Therapy (FIR), also known as heat therapy, dissolves toxins in the blood so you can sweat them out. Remember, the skin is the largest detoxification organ. If you can afford a Far Infrared Sauna (up to \$3000.00), I highly recommend them. FIR helps the body remove heavy metals, aids digestion, and relieves stress.
- Have your mercury amalgams removed as soon as possible since dental fillings produce vapors which leak into your body. Find a biological dentist who has experience in removing mercury fillings and replace them with toxin free fillings.
- Use ion foot baths. These devices work by delivering an electric current into the body through the feet. Charged ions attach to heavy metal toxins and neutralize them. The metals are then pulled out of the body through your feet as you soak them.
- Eliminate your exposure to aluminum. Use natural antiperspirant that does not contain aluminum. Replace aluminum cookware with silicone bakeware and utensils, Le Creuset®, Range Kleen™, cast iron, surgical stainless

How to Eliminate Toxins from Heavy Metals (contd.)

steel, or lead-glaze free terracotta. Avoid drinking beverages in aluminum cans.

- Cleanse your body of toxins.
- Consume only fish with the lowest possible levels of mercury. See the table Organic Mercury Concentration in Commercial Fish in this chapter.
- Don't allow anyone to give you a vaccination! Please save yourself and your children from the harmful effects of vaccinations such as the heavily marketed flu shot. Vaccines are extremely toxic, contaminated with a variety of known poisons (I believe by design), and largely unnecessary. Why would anyone still need to receive vaccines for diseases that haven't been common for decades?
- See "Cookware," "Heat Therapy," "Heavy Metals," and "Ion Foot Baths" in the Green Living Necessities section.

Is Radiation Toxic to the Body?

Is radiation harmful to humans? Normally, you can't see it, smell it, taste it, hear it, or feel it, so what's so bad about it? Even though radiation is intangible, it's a very real danger. Typically, radiation seems to be a threat only in the context of large-scale events (e.g. nuclear bomb blasts) that produce enough radiation to damage or destroy body tissues immediately. However, the effects of long-term exposure to low-level radiation can be just as deadly. Electromagnetic radiation is simply energy emitted in the form of particles or waves.

This section focuses on harmful electromagnetic field radiation (EMF) you encounter from power lines, cell phones, computers, trans-

formers, fluorescent lights, clock radios, and even hair dryers. In addition to artificial sources of radiation, fault lines under the ground are natural sources of potentially harmful radiation as well.

When electromagnetic radiation comes into contact with living matter, it causes ionization—the loss of electrons from atoms which can cause chromosomal mutation or even cellular damage and death. If losing electrons negatively affects a cell,



then it can also affect tissue, which will affect organs, and then entire bodily systems. You see where I'm going with this. Basically, you don't want to lose electrons.

Unfortunately, in our modern world, losing electrons is much easier than gaining them. Watching TV, talking on cellular devices, working in an office with fluorescent lights—all these activities expose you to EMFs and can cause your body to lose electrons. Most Americans do nothing to counteract the effects of electron-stealing radiation and they even saturate themselves by surrounding themselves with all the latest trendy gadgets, toys, technology, and other trivial "conveniences."

The body needs electrons to remain healthy, and you can actually regain electrons by walking in the woods or along the beach, breathing pure oxygen, and eating live fruits and vegetables. These activities contribute electrons to your body to help it regenerate.

You might be thinking, "Hey, a little radiation when I use the Internet, watch TV, or talk on my cell phone won't hurt. It really doesn't matter. It's not like I'm sticking my head in the microwave oven." Guess what—it does matter! If you ingest a teaspoon of salt one hundred times a day, it's going to add up.

John Gofman, professor emeritus of Medical Physics at University of California at Berkeley and an expert on radiation's health effects, is one of the most outspoken people against unnecessary exposure to radiation. He states, "There is no safe threshold. If this truth is known, then any permitted radiation is a permit to commit murder."¹⁰⁸ Dr. Gofman certainly knows what he's talking about since he helped produce plutonium for the Manhattan Project, which was the United States' top secret program for developing the first atomic bombs. All of those seemingly insignificant interactions with electrical devices add up over time. These daily, low doses of radiation increase your risk of developing several cancers, including colon cancer. Radiation overstresses the colon and disrupts digestive processes, leading to abdominal pain, constipation, diarrhea, and cancer.

We're literally swimming in radiation every day. Urban areas in particular bombard the human body with toxic EMFs at home, work, school, and even outdoors.

Toxic EMFs from Cell Phones and Cellular Towers Wireless phones are now viewed as the ultimate modern convenience, and the ability to communicate on the go is not something people want to give up easily. However, frequent and prolonged use of cell phones can result in very serious health complications, such as brain tumors and cellular damage.

The image on the following page is the head of a man exposed to cell phone radiation for fifteen minutes. The man held the cell phone to his left ear. The enhanced area represents the high levels of radiation emitted by the cell phone.

The Swedish National Institute for Working Life, in collaboration with the University of Oerebro, discovered that heavy users of cell phones display "... a 240 percent increased risk for a malignant tumor on the side of the head where they typically held the phone."¹⁰⁹ You might think the effects of mobile phones are limited to just the facial and cranial areas, but that's not always the case. A report submitted to the Economic Union in 2000 found that three members of a surveillance unit of the Royal Ulster Constabulary all contracted and died from colon cancer. The members routinely carried radio frequency (RF) transmitters near their lower backs during service.¹¹⁰ RF radiation is exactly what is emitted from cellular phones!

Wearing a cell phone on a clip at your waist or keeping it in your pocket can present serious consequences since the intestinal tract is highly sensitive to radiation. Even the U.S. Department of Labor recognizes that RF radiation (as well as microwave radiation) can heat and damage bodily tissues and it warns against extensive use of cell phones. A report

194

32^S 1 2 1 1 2 1-21 3 4 13-41 N⁰ 0⁶00 0⁴03

Fig. XIV: Cellphone radiation after only 15 minutes captured with spectrographic X-Ray. Darker areas represent higher levels of radiation.

conducted by the National Council on Radiation Protection and Measurements concludes that human colon cancer cells can become even more cancerous if exposed to low frequency radiation (such as that from a mobile phone).¹¹¹

An article in *Occupational Medicine* suggests diseases such as Thyroiditis and Inflammatory Bowel Disease can be initiated by low frequency electromagnetic fields (50 Hz).¹¹² This radiation may compromise the intestinal mucosa, irritate the colon, and contribute to ongoing inflammation.

Did You Know?

Over one billion people worldwide own cellular devices, unknowingly subjecting their bodies to the damaging effects of RF radiation. On average, people spend eight hours or more a month using their cellular device.

Cellphones Transmit Intense Radiation

195

Despite the presence of numerous studies indicating the overwhelming health risks of cell phone overuse, wireless industry representatives met at the Institute of Electrical and Electronics Engineers in 1999 and unanimously approved to raise the radiation exposure limit (for increased "range" and "reception," of course). Obviously, wireless companies want to protect their interests, and they consistently cover up the documented scientific evidence implicating the serious health risks of their products. The discouraging fact is that all they need to protect their customers is to place a small, frequency-absorbing chip in each phone.

Unbelievably, a national wireless company tried to modify their customer contract by including fine print preventing consumers from participating in class-action lawsuits. However, the 9th U.S. Circuit Court of Appeals quickly overruled the fraudulent and "illegal" stipulation.¹¹³

Similarly, U.S. Senate Bill S.800 was authored "...to encourage and facilitate the prompt deployment throughout the United States of a seamless, ubiquitous, and reliable end-to-end infrastructure for communications, including wireless communications, to meet the Nation's public safety and other communications needs."114 The bill, while announced as a way to enhance "public safety," also has sections tacked on to grant immunity to cell phone manufacturers and vendors for any liability related to their products. Specifically, "any wireless provider, its officers, directors, employees, vendors, and agents, shall have immunity or other protection from liability..."115 Wireless companies are also protected by stipulations that insurance companies will not pay out for illnesses caused by prolonged low frequency radiation exposure. I think we should be asking, what is so special about cellular service providers that they should be permitted to continuously market harmful products while simultaneously being protected from prosecution under established law? There's another radiation culprit to consider. The antennae on top of cellular base towers emit RF radiation at extremely high power. Sometimes, cell antennae are installed on rooftops or the sides of buildings instead of towers in exchange for monetary compensation to the building owners. At these locations, the amount of radiated power can exceed guidelines posted by the Federal Communications Commission (FCC) and can cause harm to anyone in proximity to the antennae. Does the building you work in have

The Modern Skyline of Disease



Fig. XV

cell phone antennae? These building owners are getting rich for permitting the installation and operation of toxic radiation-emitting equipment at the expense of your health.

Toxic Radiation from Home Electronics

Many common household devices, as convenient or entertaining as they may be, also emit harmful radiation. The combined effect of using various electronic devices can seriously damage the ultra-sensitive colon. Keep in mind the typical guideline for safe exposure is between 0.5 and 2 milligauss of radiation; but many household devices emit EMFs in excess of this safety guideline. The greater the field generated, the higher the risk to your health. Even some non-electronic items can increase the effects of radiation absorbed from another source. Wire-support undergarments, for instance, can behave like antennae and direct EMFs straight into breast tissue. By concentrating the dose of radiation received while wearing some types of bras, you can actually increase your likelihood of developing breast cancer. Beds with metal frames and/or springs can be magnetized by nearby electrical devices (if the field is strong enough) and disrupt bodily functions during sleep.

In addition to the dangers of EMF radiation lurking in the home environment, certain jobs are linked to excessive exposure. In just one workday, hundreds of industries expose their employees to dangerous amounts of radiation. The following chart outlines which workers are at the highest risk for developing health problems and the potential amount of radiation they are exposed to every day.

Daily Occupational exposure to EMF Radiation	
Occupation	Typical Exposure (in milligaus)
Cable splicers	Up to 15 mG
Distribution substation operators	Up to 34 mG
Electricians	Up to 34 mG
Line workers	Up to 35 mG
Machinists	Up to 28 mG
TV repair workers	Up to 8 mG
Welders	Up to 96 mG
Remember: Safe Exposure levels are .5 to 2 milligaus	

Exposure to high levels of EMF radiation, day after day, slowly causes colon function to deteriorate. Johns Hopkins University has found that workers who splice telephone cables run a higher risk of developing colon cancer. Cable splicers can be exposed to upwards of 15 mG every day. If someone runs a greater risk for colon cancer with only 15 mG, think about the implications for machinists, substation op-

erators, electricians, line workers, and welders. Anyone with one of these occupations could be exposed to at least 28 mG of EMF radiation every day.

Even if you work in an office, you're not safe from the corruptive effects of EMF rays. Many offices use fluorescent lighting, which has also been linked to a wide range of symptoms and illnesses.

DOCTOR'S NOTE:

Researchers have found that exposure to fluorescent lights at night disrupts the body's **circadian rhythm**, and a study conducted in 1986 found that fluorescent lighting can increase the likelihood of developing certain cancers.¹¹⁶ This is especially troubling for anyone (such as employees of most offices, hospitals, retail stores, and restaurants) who has to work for extended periods every day under this type of lighting. Exposure to fluorescent lights has also been linked to an increase in stress hormones. Remember–stress hormones disrupt normal body function and contribute to a toxic internal environment.

Toxic Effects Of Geopathic Stress

Disturbances of the earth's natural electromagnetic field cause Geopathic stress. Underground water, mineral concentrations, tunnels, and fault lines distort the natural frequencies of the earth's field. Plants, animals, and humans living in areas where radiation emanates from the earth are described as being "geopathically stressed" (GS), a condition which makes people more susceptible to the development of a variety of emotional and physical problems. Dulwich Health has diagnosed over forty thousand people "…with most types of serious and long term illnesses" and they be-

Circadian Rhythm: The internal biorhythms of living things that are finely attuned to the changing days, seasons, and environments. lieve Geopathic stress contributes greatly to these individuals' illnesses.¹¹⁷

Do you experience unexplained fatigue, depression, anxiety, insomnia, restlessness, nightmares, teeth grinding, "pins and needles" in your arms or legs, headaches, or sleep walking? If conventional treatments have failed, you might be suffering from Geopathic stress (GS).

Did You Know?

It's estimated eighty-five percent of people with poor health are sleeping in an area affected by Geopathic stress (GS) which is especially dangerous because negative radiation is stronger at night and approximately one-third of your life is spent sleeping.

How Do I Protect Myself from Radiation?

Exposure to a little radiation is unavoidable. For better or worse, modern society relies on electronics. If we want to keep all these gadgets and live wherever we want, we'll have to protect ourselves as much as we can from cellular towers, fault lines, and underground sources emitting negative radiation. By following the recommendations in the chart below, you can reduce your daily radiation exposure by up to eighty percent.

How to Reduce Toxins from Radiation

- When using a cell phone, use the speaker or an extension with an earpiece instead of holding the phone next to your head.
- Carry the phone in a bag away from the body, but not in your pocket or on a belt-clip.
- Everyone should have an EMF protection device on his or her cellphone. I use the Safe Space™ brand.

How to Reduce Toxins from Radiation (contd.)

- Turn off electronics such as TVs and computers when not in use. Try not to sit too close to appliances and limit the amount of time you use them. This can drastically reduce EMF exposure.
- For your home and office, use a Safe Space[™] Clearing Device to clear up to 1500 square feet of harmful radiation.
- Replace all fluorescent lighting and standard light bulbs in your home and office with Full Spectrum or LED lighting.
- For clearing geopathic stress, I highly recommend the GeoResonators[™] from Safe Space. They are designed to be placed in the ground to help neutralize Geopathic stress from harmful earth grids, fault lines and electromagnetic radiation.
- Women of all ages should not wear wire bras or other wireframed garments.
- Use a detector, such as the Radalert[™] 100, to check the levels of radiation in your home and workplace.
- Take a proactive stance and write the cell phone company CEOs and the local and federal government asking them for more testing and protection from these harmful devices.
- See "Radiation," "Fluorescent Lighting," and "Geopathic Stress" in the Green Living Necessities section.

How to Eliminate or Reduce EMF Radiation from Home Electronics

(Safe exposure levels are between 0.5 and 2 milligauss of radiation daily.)

Household Electronic

 Hair dryer—The motor emits high levels of EMFs close to the handle. Wearing metal hair clips can increase the amount of radiation absorbed. Reduce radiation by drying your hair naturally or place a Safe Space[™] EMF protection device on the handle.

2. Clock radio—The field of radiation is greater with an electro-mechanical clock than it is with an electronic/ digital clock. Reduce radiation by using battery-powered clocks or place the clock six feet away from your bed.

3. Computer monitor—Attach an EMF protection device to your laptop and/or desktop computer. This can reduce up to ninety percent of the radiation from these devices. Never use a laptop on your lap as this can promote cervical, ovarian, prostate, and testicular cancer.

4. Electric kettle—Using electricity to boil water changes the structure of

Typical Exposure

Emits up to 70 milligauss

Emits up to 6 milligauss

Emits up to 134 milligauss

Emits up to 10 milligauss

How to Eliminate or Reduce EMF Radiation from Home Electronics (contd.)

(Safe exposure levels are between 0.5 and 2 milligauss of radiation daily.)

Household Electronic	Typical Exposure
its molecules and can cause adverse reactions in many people. Boil water on the range using only non-toxic cookware.	
5. Television—Sitting too close (within 6 feet) to the television exposes the body to high levels of EMFs. Place a Safe Space [™] clearing device in the room with the TV you use most commonly. Reduce TV and video game time to two hours daily if possible. Spend more time enjoying nature instead of watching TV.	Emits up to 13 milligauss
6. Electric can opener — Unbelievably, this is one of the riskiest devices as it emits an extremely high field of radiation. Throw your electric can opener away and replace it with a handheld opener. Reduce or eliminate eating canned foods, not only for this reason, but because they can contaminate the food inside.	Emits up to 163 milligauss
7. Microwave oven — Close proximity to a microwave can damage	Emits up to 54 milligauss

sensitive bodily tissues. Get the microwave out of your house as soon as possible. They are extremely toxic to you and they literally "nuke" foods free of nutrients.

8. Electric shaver/razor— The design of this device requires skin contact near the teeth. These devices emit 100 milligauss of radiation at a distance of less than six inches. Think of the possible increase in EMF levels as the shaver makes contact with your skin at zero inches! Do you suffer from gingivitis, tooth decay, or chronic oral problems? Your shaver could be the culprit. Trust an old-fashioned razorblade system to give you the best shave. And with no EMFs Emits up to 100 milligauss

10

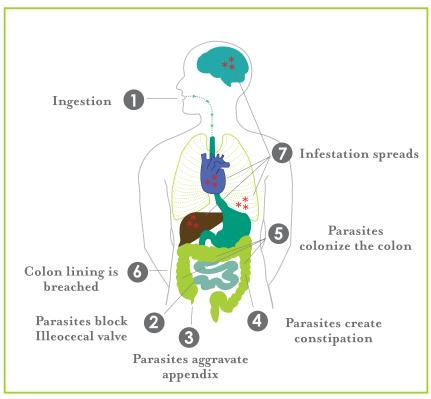
CHAPTER TEN

HOW TO REDUCE TOXINS FROM PARASITES

The colon provides an unfortunately welcoming environment for dangerous invaders such as bacteria, viruses, yeasts, and worms, which enter the human body through air, soil, food, and water. Their interaction with a human host can be unpleasant (and let's face it, pretty gross), but everyone is affected by parasites at some point—this is one of the most overlooked health problems facing humanity. Just ridding your body of parasites can boost your energy levels and overall sense of wellbeing.

What are Parasites?

Many people associate parasitic infestation with less-developed nations that may have lower standards for food preparation or inadequate resources for personal hygiene. However, parasites pose a large and real threat throughout the industrialized world. In fact, parasites are almost as common in the United States and Western Europe as they are anywhere else. If you think you can't possibly become infected with a parasite, consider this—experts estimate up to three out of five people may have parasites in their bodies and don't even know it!¹¹⁸



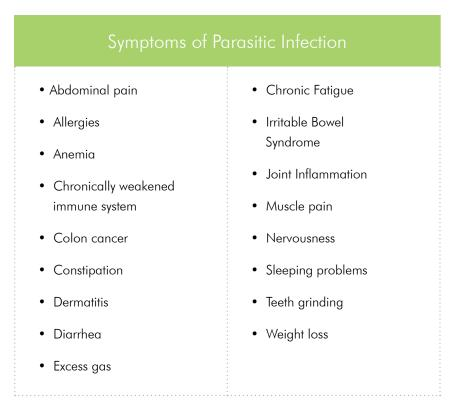
Consecutive Stages of Parasitic Infestation

Fig. XVI: Parasites infest a human host

Most people associate the word "parasite" with worms. This is not necessarily so. By definition, parasites are organisms that live on or inside another organism called a "host," and can range from microscopic amoebas, bacteria, fungi, and viruses to large intestinal worms measuring several feet in length. These organisms operate on pure survival instinct, competing with you for nutrients and excreting toxic waste that threatens your health. In addition, parasites can cause further damage throughout the host's body as they migrate and encase themselves in hard protective shells in search of food and welcoming environments.

Parasitic infestation can mimic the symptoms of an estimated fifty different diseases. I believe parasites are the root cause of many common health conditions.

206



Parasites can be particularly dangerous to the health of the intestinal tract and body as they not only steal vital nutrients from the body and destroy the colon's permeability, but they also emit harmful toxins in the form of waste. Common Harmful invaders can include Giardia, Toxoplasma, Cyclospora, Tapeworms, Roundworms/Pinworms, Hookworms, Trichinella, Intestinal fluke, Liver fluke, Candida, E-Coli, Clostridium, and Salmonella.

DOCTOR'S NOTE:

I will provide some methods for eliminating these harmful organisms in Chapter 11 under the section for Parasite Cleansing and the program I recommend and use is included in the CD contents.

DEFINITION

Lipids:

Any hydrophobic (repelled by water) molecule, such as fatty acids and cholesterol, found in living organisms. Lipids can include triglycerides, phospholipids, and metabolites to name a few.

Giardia lamblia (Giardia intestinalis)

Picture a microscopic view of your small intestine with millions of these creatures swimming around. Giardia lamblia is a protozoan that lives in the intestinal tract and causes an infection known as Giardiasis. Protective cysts form around the parasite and their eggs. These cysts interfere with your body's digestion of lipids, preventing important fat-soluble nutrients from being absorbed. Giardia lamblia ranks as the most common intestinal parasite and

reason for diarrhea in the United States and infects "... approximately 2% of the adults and 6 to 8% of the children in developed countries world-wide."¹¹⁹ Giardia cysts are passed through feces and can survive for several months even without a host. These organisms then wait for a new host to ingest them through a contaminated source (such as food and water) or through contact with fecal matter. Symptoms of infection include severe diarrhea, bloating, gas, abdominal cramping, weight loss, greasy bowel movements, and dehydration.

Daycare centers are commonly associated with exposure to Giardia and other pathogens. In fact "19% of the clinic visits for acute diarrhea were attributable to child care, with the odds of infection being up to 3 times higher than in non-communal settings."¹²⁰ This parasite is sometimes hard to detect, but it is associated with a quarter of all cases of gastrointestinal illness. Daycare workers, international travelers, anyone swimming in rivers, lakes, and streams, and people who inadvertently drink water from contaminated sources are easy targets for Giardia because untreated water is a haven for this parasite.

Did You Know?

Giardiasis is also referred to as "beaver fever" due to the high rate of infection among campers. Such naturalists may drink water contaminated with beaver droppings containing Giardia.

Giardia Infestation

ANATOMICAL OVERVIEW:

Typical sites within the small intestine for Giardia lamblia infestation.



INTERIOR VIEW:

Colonization occurs with adult organisms feeding off the host and reproducing.

MAGNIFIED VIEW:

Protective cyst encasing a parasite "family" with adult organisms and their eggs.



Toxoplasma gondii

The Toxoplasma parasite is a single-celled organism that can make its home in the intestinal tract and cause toxoplasmosis. People are usually infected after eating contaminated meat, but they can also contract the parasite by coming into contact with cat feces while gardening or cleaning a litter box. A pregnant woman who is infected with toxoplasmosis can pass the disease to her unborn child who may then develop a central nervous system disorder, spleen or liver enlargement, heart or eye damage, or even mental retardation.

Based on a simple review of available data, over forty seven million people living in the U.S. may host the Toxoplasma parasite.¹²¹ Healthy individuals with uncompromised immune systems often show no symptoms, but those with weakened immune systems can suffer greatly from this parasite.

Cyclospora cayetanensis

This common parasitic protozoan infects the bowels through contaminated food and water and from contact with fecal matter. Symptoms include diarrhea, loss of appetite, weight loss, bloating, gas, stomach pain, nausea, vomiting, muscle aches, fever, and fatigue. Once inside the body, Cyclospora parasites mature and multiply at an exponential rate. Eventually, the intestines excrete the eggs of the parasite in the waste of the host to begin a new cycle.

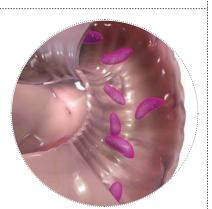
What Parasitic Worms Can Invade the Body? Tapeworms

In physical size, tapeworms are the largest of all known intestinal parasites. Tapeworms can survive inside the body for more than 10 years and can grow up to 30 feet in length! Consuming undercooked meat (such as pork, beef, or fish) can pass the parasite on to a human. In the U.S., the beef tapeworm is the most common species to infect people due to the large number of cows infected by eating grasses from contaminated soil or drinking contaminated water.

Toxoplasma Infestation

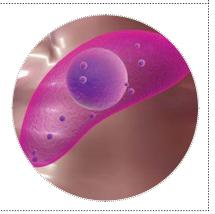


Typical sites within the small intestine for Toxoplasma infestation.



INTERIOR VIEW:

Colonization occurs with adult organisms creating a health condition known as toxoplasmosis.



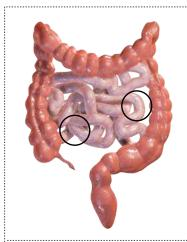
MAGNIFIED VIEW:

Protective cyst encasing a parasite "family" with adult organisms and their eggs.

CHAPTER 10

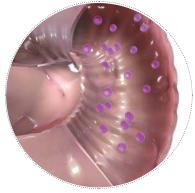
211

Cyclospora Infestation



ANATOMICAL OVERVIEW:

Typical sites within the small intestines for Cyclospora infestation.



INTERIOR VIEW:

Colonization by adult organisms occurs rapidly due to multiple, asexual reproductive cycles.



MAGNIFIED VIEW:

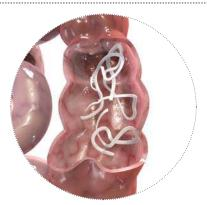
A single Cyclospora protozoan can lead to full colonization and severe illness.

THE GREEN BODY CLEANSE

Tapeworm Infestation




Typical sites within the small and large intestines for Tapeworm infestation.



INTERIOR VIEW:

Adult organisms steal important nutrients from the host and reproduce in large numbers.



MAGNIFIED VIEW:

A Tapeworm attaches itself to the intestinal lining with microscopic teeth, feeds, and excretes toxic waste matter.

Did You Know?

Tapeworms in sushi and other raw fish attach to the wall of the intestine and can lay up to one million eggs a day! The longest tapeworm ever reported (not certified) was measured at an astounding thirty-seven feet long!

Young parasites penetrate through a cow's intestinal lining and into its bloodstream, eventually making their way into the muscle tissue. The tapeworm then infects the human host after the individual eats infected meat. Then they attach themselves to the intestinal tract walls to mature and reproduce. Symptoms of tapeworm infection include diarrhea, abdominal cramping, nausea, and severe appetite changes. Unaddressed tapeworm infections in humans can eventually affect other organs and cause diseases such as *Cysticercosis* and *Alveolar-Hyatid Disease*.

Roundworms/Pinworms

Roundworms, sometimes called nematodes, exist as over twenty thousand different species. More than fifteen thousand of these variations are parasitic in nature. **It's estimated over one-and-a-half-billion people are infected with some form of roundworm, making them one of the**

DEFINITION

Cysticercosis: An infection characterized by cyst-forming tapeworms ingested from infected pork meat.

Alveolar-Hyatid Disease:

An illness resulting from infection by larvae of the tapeworm species *Echinococcus multilocularis*. **most common intestinal parasites on the planet.**¹²² Hookworms, pinworms, and Trichinella are all types of roundworms that commonly afflict the intestinal tract of humans.

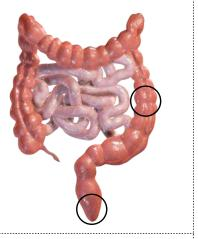
Pinworms (*Enterobius vermicularis*) are small, white, intestinal parasites believed to target humans specifically. Once inside the body, pinworm eggs move along to the small intestine where they hatch and mature. Adult pinworms make their home in the colon where they can live for several months.

Symptoms of a pinworm infection include anal itchiness, insomnia, and poor appetite. Re-infestation can occur continuously (especially in children)

Roundworm / Pinworm Infestation

ANATOMICAL OVERVIEW:

Typical site within the large intestine for Pinworm infestation. Also, pinworms routinely exit the body via the anal opening.





INTERIOR VIEW:

Adult organisms congregate within the host and reproduce in large numbers.



MAGNIFIED VIEW:

Pinworms exit the anus at night to lay their eggs; the host scratches the area and transmits them to the mouth if hands remain soiled.

Fig. XXI

215

CHAPTER 10

because the eggs are laid around the anus and the resulting itchiness causes the host to scratch and then transfer the eggs back to the mouth if hands are not washed thoroughly and often. Transmission is also possible through contaminated clothing, toilets, bed linens, or other surfaces housing these parasites. Pinworm eggs can survive on surfaces outside of the body for up to two weeks, and infection occurs if someone touches a contaminated surface, and then places their fingers in the mouth.

With an estimated forty million people affected, pinworms are the most common intestinal parasite to infect people in the United States.¹²³ These infections occur all over the world but are seen most frequently in school-aged children living in overpopulated and/or unclean environments.

Hookworms

Hookworms are able to penetrate the human skin. This adaptation allows them to enter the body through the feet of people who walk barefoot in areas contaminated with fecal matter. Once inside the body, hookworms sink their fangs into the intestinal wall and begin consuming blood. Most infections occur in tropical and subtropical areas where the climate is moist and warm. Symptoms of hookworm infection include stomach pain, loss of appetite, nausea, diarrhea, constipation, bloody stool, gas, itchy skin, fever, and fatigue.

Hookworms can live inside the body for up to ten years. Prolonged infection can lead to serious symptoms such as iron deficiency (anemia) because the worms excessively suck blood from the intestinal tract. In some cases, the infection can lead to heart problems.

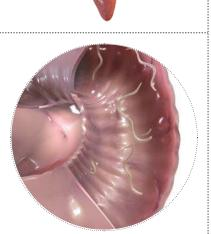
Trichinella

The Trichinella worm causes the disease trichinosis and leads to a staggering number of physical ailments such as muscle soreness, fever, diarrhea, nausea, vomiting, edema of the lips and face, difficulty breathing, difficulty speaking, enlarged lymph glands, fatigue, and dehydration. Eating raw or undercooked pork is usually the cause of Trichinella infection in humans. It is most common in areas where pigs eat raw animal carcasses before themselves being slaughtered for human consumption. In a manner similar to tapeworms, young Trichinella worms encase themselves in

Hookworm Infestation

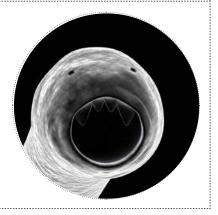
ANATOMICAL OVERVIEW:

Typical sites within the small intestine for Hookworm infestation. Hookworms can enter the body by penetrating the skin of the feet.



INTERIOR VIEW:

Adult organisms affix to the intestinal lining and can cause illness and conditions such as anemia.



MAGNIFIED VIEW:

A Hookworm attaches itself with razor sharp teeth and begins to ingest blood.

the muscle tissue of animals and then mature in a human host once the animal is consumed.

Flukes (Flatworms)

The largest intestinal fluke in humans, *Fasciolopsis buski* makes its home in the upper part of the small intestine. The adult worms produce an average of twenty-five thousand eggs every day. In the past,

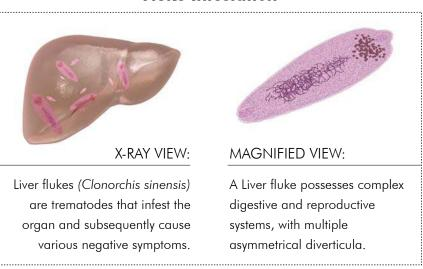


Fig. XXIII: Trichnella viewed under microspcope

this fluke was limited to Bangladesh, Cambodia, China, India, Indonesia, Laos, Malaysia, Pakistan, Taiwan, Thailand, and Vietnam. However, with worldwide travel and the importation of contaminated foods and animals, this intestinal fluke is now infecting people worldwide and is spreading rapidly.

Common symptoms of infestation include abdominal pain, diarrhea, allergies, nausea, vomiting, and intestinal ulcers. Research now suggests this intestinal fluke may pass directly from human to human through exchange of body fluids during sex, breastfeeding, and other intimate activities.

Liver Flukes exist in many different forms. According to Dr. Hulda Clark's research, the sheep liver fluke (Fasciola hepatica) and the human



Fluke Infestation

liver fluke (Clonorchis sinensis) are the most common cause of infections in humans. Symptoms include general fatigue, intermittent fever, mild jaundice, and pain on the right side of the abdomen below the ribs. (Learn more about Dr. Hulda Clark's research at www.drhuldaclark.org).

DOCTOR'S NOTE:

After years of clinical experience and research, I firmly believe intestinal and liver flukes contribute significantly to the development of cancer. These flukes can be found in over seventy-five percent of people suffering from degenerative diseases. I have seen dramatic changes in people's health after eliminating these and other harmful parasites from the body.

How Does Candida Affect My Body?

Candida albicans is a yeast fungus that naturally inhabits the body. Ninety percent of the fungus can be found in the mouth and intestinal tract. Sometimes, however, candida can grow out of control and produce devastating effects on the body.

Excessive candida also robs the body of essential nutrients by consuming starches and sugars in the digestive tract. As candida consumes food, like any other living organism, it also produces waste. This waste is toxic to the human body and can cause a wide range of symptoms frequently confused with

other disorders.

Having a small amount of candida in your system is not problematic. In fact, a little candida is a good thing because it acts as a natural antibiotic and helps limit the growth of harmful bacteria. However, us-

Candida Infestation

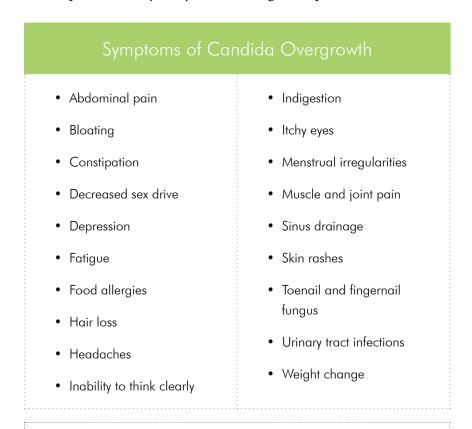


Fig. XXVa: Candida thrives in warm, moist environments and emits toxic waste



Fig. XXVb: Candida can spread from the intestines into the throat and mouth

ing birth control pills or prescription antibiotics (coupled with poor diet patterns, alcohol and soft drink consumption, and general poor health) can easily lead to an overgrowth of this yeast. Drinking chlorinated water can also contribute to candida's overgrowth because chlorine kills the beneficial bacteria that normally regulate its reproduction. Without enough natural probiotics in your system, the fungus can proliferate unchecked.



DOCTOR'S NOTE:



Because of my extensive research concerning digestive disorders and remedies, I believe candida overgrowth is rampant. Based on my private practice and consultation with other health professionals, I estimate eight out of ten people have prominent candida infections that can lead to chronic fatigue and bowel disease if left untreated. What Bacteria and Viruses are Toxic to My Body? The body naturally accommodates billions of bacteria to help digest starches and convert them into useful fatty acids and other energy products needed for a healthy body. These good bacteria also help break down nutrients and prevent the growth of harmful bacteria such as candida.

Certain types of bacteria (such as *Escherichia coli* and *Clostridia*) can putrefy meat within the large intestine, essentially turning it into a cancer-causing agent. This means people who eat large quantities of meat and very little fiber are at an increased risk for developing colon cancer.

What Happens When E. coli Infects the Colon?

Escherichia coli are a type of bacteria which inhabit the colon. While most strains of E. coli (as it is commonly known) are relatively harmless, others cause serious and sometimes even fatal health problems such as kidney failure and Hemolytic-Uremic Syndrome in children. In Walkerton, Ontario in 2000, E. coli was discovered as the culprit when one hundred sixty people sought medical treatment after drinking bacteria in contaminated well water throughout the month of May. By July of the same year, over twenty-three hundred people had become ill and at least six had died from ingesting the bacteria. The cause—a farmer, living on a farm close to one of the town's primary water wells, had fertilized with contaminated cow manure, and the runoff from heavy rains had found its way into the underground water supply. The mass outbreak and deaths could have been avoided if simple monitoring procedures already in place had been followed.¹²⁴

E. coli secretes toxins and causes the intestinal tract to become inflamed, which can damage the bowel lining. Undercooked ground beef, and contaminated water, are typical vectors for an E. coli infection. Symptoms of infection include bloody diarrhea, abdominal cramps, nausea, and vomiting.

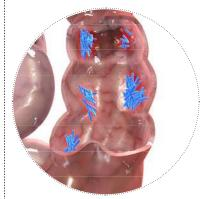
How Does Clostridium Infect My Colon?

Clostridium difficile is responsible for nearly three million cases of diarrhea and colitis (colon inflammation) every year. "Infection with C. difficile is associated with recent use of antimicrobial medications and with

E. coli Infestation

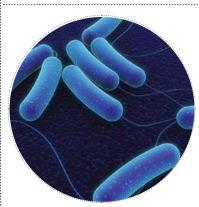
ANATOMICAL OVERVIEW:

Typical sites within the intestinal tract for *Escherichia coli* infestation. The bacteria enter the body when the host ingests water or food contaminated with fecal matter.



INTERIOR VIEW:

The bacteria inflame and damage the bowel lining which can lead to severe health conditions.



MAGNIFIED VIEW:

A color-enhanced depiction of an E. coli colony as might be viewed under a powerful microscope.

Fig. XXVI

residence in hospitals"125 due to the fact antibiotics can kill necessary di-

gestive flora along with harmful bacteria. C. difficile is transmitted through fecal matter and can survive for up to seventy days outside a host (you). It often contaminates surfaces in hospitals such as bedding and toilets. Severe cases of clostridium infection can result in septicemia, renal failure, pneumonia, urinary tract infection, and anemia. Frequent foul-smelling stools, abdominal cramps, or bloody stools are also symptoms of a clostridium infection.¹²⁶

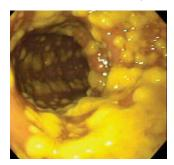


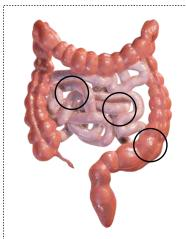
Fig. XXVII: Endoscopic photo view (light enhanced): Example of rampant overgrowth of Clostridium within the human intestinal tract

What Happens When Salmonella Infects My Colon?

This type of bacteria can cause typhoid fever and intestinal infections in humans (although typhoid is rare in the United States). Salmonellosis is transmitted to humans through consumption of food and water directly contaminated with fecal matter. Therefore, the bacterium can be picked up in a variety of public eateries, not just from preparing raw meat or eggs on your kitchen counter. Once the *Salmonella* bacteria are ingested, symptoms of the infection may become apparent anywhere from 6 to 48 hours later. Symptoms of *Salmonella* infection include headache, diarrhea, abdominal pain, fever, nausea, and vomiting.

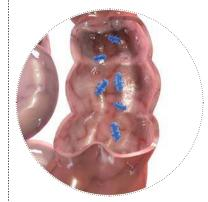
In some cases, diarrhea caused by Salmonella is so severe the resulting dehydration requires hospitalization. These patients can also develop an inflammation of the intestinal walls. The bacteria can penetrate the walls of the digestive tract, travel via the bloodstream, and then infect other organs of the body. Death is possible from a severe salmonellosis infection but normally occurs only in small children, the elderly, and anyone with a weakened immune system. Around thirty thousand cases of culture-confirmed cases are reported to the CDC (Center for Disease Control) every year in the United States. This number may account for about two percent or less of the actual number of infections. The CDC estimates "…1.4 million cases of salmonellosis occur annually in the United States," making it one of the nation's leading causes of bacterial gastroenteritis.¹²⁷

Salmonella Infestation



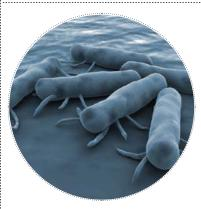
ANATOMICAL OVERVIEW:

Typical sites within the intestinal tract for Salmonella infestation. The bacteria enter the body when the host ingests food or water contaminated with fecal matter.



INTERIOR VIEW:

The bacteria cause sickness rapidly with severe negative health symptoms presented.



MAGNIFIED VIEW:

Salmonella is a virulent species of bacteria and it can infect multiple organs within the body.

THE GREEN BODY CLEANSE

224

Fig. XXVIII

2.2.5

CHAPTER 10

Warning! These Foods May Contain Salmonella!

- Chocolate
- Coconut
- Fish, shrimp, and frog legs
- Non-pasteurized milk and dairy
- Peanut butter
- Raw meats, poultry, and eggs
- Sauces and salad dressings

How are Viruses Toxic to my Body?

If disease cannot be explained by the organisms listed above, it may be caused by a viral infection. The Rotavirus, Norwalk virus, Cytomegalovirus (CMV), and Sapovirus, among others, can cause gastroenteritis. Viral gastroenteritis (characterized by watery diarrhea) is common worldwide and is easily transmitted by sharing drinks, food, eating utensils, or even toys, bottles, and pacifiers in the case of young children. You can also become ill by eating or drinking a product previously contaminated by a virus.

Food can become contaminated as a result of unsanitary practices (e.g., handling food products without first washing hands) or from shellfish through contact with untreated sewage. Water systems affected by sewage can also pollute public drinking water and, in this manner, viruses are transmitted to people.

How Do I Avoid These Harmful Organisms?

Your body is subjected to a massive amount of toxins caused by various body invaders every day. Parasites can potentially contribute more toxins to your system than any other source (food, water, air, etc.). Parasites can live, breed, consume valuable nutrients, and excrete toxic waste inside your body as long as you are alive.

The best defense—a strong and healthy immune system—can help repel many of the organisms seeking to invade your body. However, it is more proactive simply to take preventative measures for keeping harmful organisms out of your body in the first place. Study the following tips for avoiding and eliminating parasitic infection—they just may save your life.

How to Reduce Toxins from Parasites

- Wash all fruits and vegetables. Remove any waxy coatings applied to the food's exterior (as a cosmetic preservative). Cut out any "nicked," dark, mushy, or recessed areas in produce. Buy organic foods whenever possible.
- Carefully cook meats, chicken, and fish to the appropriate temperature. Check the food (especially fish) for worms that may be just beneath the skin. Wash hands carefully after handling any raw meat and clean all work surfaces after every food prep. Use a wooden cutting board when preparing or cutting raw meats. Plastic cutting boards do not kill harmful organisms.
- Know your water source. Drink only pure water from a multi-filtered source. Contaminated water is a very common method of infection, so it's very important to know the source and quality of the water you drink. Ideally, drink only purified or distilled water supplemented with organic Apple Cider Vinegar for extra nutrients. (See Chapter 11)
- Wash your hands frequently throughout the day. Warm water and natural tea tree castile soap can help remove any microscopic parasites with which you have come into contact. Clean in and beneath fingernails as well. Especially wash your hands before and after handling or cooking raw foods, before eating, and after using the toilet, caring for pets, or changing a baby's diaper.
- Keep your living area clean. Parasites can make their home in dust, soil particles, and even the fecal matter from dust mites and cockroaches. Remove dust frequently from surfaces and

flooring with a dampened sponge and a HEPA vacuum cleaner, respectively. Change your bedding every few days and wash them in hot water. Consider investing in a high quality indoor air filter.

- Wear shoes. Some parasites can penetrate the skin and enter the body through the soles of the feet. Be sure to keep feet covered, especially if you are in an area such as a beach or playground that may contain contaminated animal waste.
- Wear gloves when gardening. Parasites may be lingering in the soil, just waiting for their next host. Wear gloves to avoid direct contact with parasites and wash your hands afterwards.
- Be careful where you swim. Never swallow water while you are swimming, whether you are in a river, lake, or public or private swimming pool. Chlorine does not kill many parasites, so their presence is entirely possible. Avoid swimming if you have any open cuts or sores.
- Consume a high quality Probiotic on a regular basis to help populate beneficial flora in your digestive system.
- Undergo a thorough parasite cleanse two to three times a year. The normal life cycle of most parasites is six weeks, so it will take at least that long to complete a thorough cleanse. (See Chapter 11)
- Practice a balanced diet to regulate your colon pH.
- Cleanse your colon regularly. A liver/gallbladder flush can also assist in removing toxins associated with parasites and their waste matter.



11

CHAPTER ELEVEN

THE GREEN BODY CLEANSE

As you know by now, the majority of disease is caused by the accumulation of harmful toxins in the body from contaminated foods, beverages, air, water, radiation, prescription medications, negative emotional patterns, and microbes such as bacteria, viruses, worms, mycoplasms, fungus, and yeast.

In this chapter, I teach you the basics of cleansing and how to heal your body by activating your internal self-healing mechanism. The body is the best healing instrument in the world because it is actually designed to eliminate any disease! When the body is clean and green, disease and toxins are expelled rapidly and you will feel as healthy and energetic as a two-year-old.

Disease or poor health typically occurs when your body becomes so contaminated with toxic residue that your internal self-healing mechanism is suppressed. To reactivate your self-healing mechanism, you must begin cleansing and purifying your body from years of toxin buildup.

I recommend following The GREEN Body Cleanse steps outlined below to detoxify your entire body and home of built-up toxic residue.

STEP 1: COLON CLEANSING STEP 2: LIVER AND GALLBLADDER CLEANSING STEP 3: PARASITE (HARMFUL ORGANISM) CLEANSING

STEP 4: CHEMICAL AND HEAVY METAL CLEANSING

STEP 5: GREEN LIVING CLEANSING (NECESSITIES TO CLEANSE YOUR HOME AND WORK OF HARMFUL TOXINS)

PERSONAL NOTE: I chose not to include the cleansing programs I developed in the text of this book to avoid the perception people may have of me trying to promote or sell my own products or cleanse programs. This book is not about me it is about YOU and how you can transform your life and the environment with cleansing. However, for your benefit, I have included the supplemental CD content to the end of the eBook which contains the full detailed instructions of all five cleanses, all natural and organic products, as well as recommendations I have used successfully for many years.

Regardless of what cleansing products or programs you choose, these five steps are universal and will work for everyone to cleanse their body and home environment of disease causing agents. Chapter 11 will give you valuable information, common questions and answers and tips for maximizing each of the five cleanses above.

What is My Current State of Health?

Before starting your cleansing programs (and so you can monitor your results), I recommend filling out The GREEN Body Cleanse general Health Questionnaire (see *p. 346*). You may have a long list of symptoms in the beginning, but these should slowly begin to disappear after repeated cleansing. You can also fill out the Health Questionnaire after each L/G Cleanse and after finishing the Harmful Organism Cleanse and Heavy Metal Cleanse in order to chart your progress.

STEP 1

Colon Cleansing

The first step of The GREEN Body Cleanse is performing a colon cleanse and following up with regular maintenance cleansing two or three times weekly. When cleansing the body, it is vital to start with the colon first. The colon must be clean so as you continue purging the other parts of the body the toxic buildup can be eliminated safely and effectively. Most effective colon cleansing programs are easy to perform and last 6-10 days. They also require little to no change in your regular schedule.

To review, so far you've learned about the different types of colon disease and you now know that acquired disease starts in the intestinal tract. By this point, you also know how healthy or unhealthy your colon is. This chapter will cover the most effective ways to cleanse your entire intestinal tract from beginning to end. I will finish the chapter with other methods for cleansing and maintaining general intestinal health. Remember prevention is the best way to maintain maximum health.

If you're like most of the people I talk to about colon cleansing, you're probably overwhelmed by the sheer variety of cleansing options out there. The good news is—more and more people seem to be catching on to the importance of regular intestinal cleansing. Unfortunately, it also seems that many supplement companies are just out to make a quick buck from the growing digestive health movement.

The majority of the products you find in drugstores, supermarkets, wholesale clubs, television, and on the Internet are nothing more than cheaply made concoctions that may cause further problems. If these products are good for anything at all, it's cleaning out your wallet.

Now, I invite you to relax, close your eyes, and picture in your mind a day without bothersome bloating and gas, fatigue, headaches, and any other symptoms you may be experiencing. A day where you feel self-confident, happy, full of life, and worry-free.

Can you imagine that day? What favorite activity are you doing? How healthy and happy do you feel? With whom are you spending that time? Isn't a moment like that what life is all about?

Did you know you can transform that fantasy into your reality? How would you like to finally get rid of your negative health concerns and live in a normal, healthy body? No more stress, no more irritation, no more feeling sluggish—you can live with happiness, joy, and peace.

I've spent years helping people like you discover the truth about their health problems and teaching them how to feel healthy again quickly, easily, and naturally (without any drugs, surgery, or toxic side effects)!

I wrote this book because, frankly, I became sick of seeing people feeling lousy and insecure with themselves or experiencing a lifetime of misery because no one would reveal to them the secret to health! In fact, I practice and teach skills solely on promoting a clean and green body and home. Nothing is more pleasing than helping people just like you to finally live life on their terms again!

Keeping the colon clean is that which is necessary for every well-balanced body; hence should be a part of the experience for each entity.¹²⁸ —Edgar Cayce

After years of research and self testing, I only use and recommend oxygen colon cleansers. They are the safest, fastest and most effective. Herbal colon cleansing products may cause damage to the bowel over time and cannot be used on a weekly basis. Remember that the intestines should also be given a shower at least every three days to clean and refresh the tissue. However, if you would like to jump-start the cleansing process, you may also want to receive a colon hydrotherapy session first. To view the colon cleanse program which has worked the best for me over the years I recommend following the instructions in the CD contents (p.343).

What Should I Drink During the Colon Cleanse?

Regardless of what colon cleanse you may choose, I have developed a colon cleansing cocktail which I recommend you consume during and after your cleanse. This drink will support the colon's natural ability to repair itself and release the toxic buildup. The supplies can be purchased online or at your local health food store.

Try to drink one gallon of the Colon Cleansing Cocktail every day

DEFINITION

pH:

stands for "potential hydrogen" and is a measure of acidity and alkalinity

Mother:

essentially, a structure of protein filaments clinging together in ACV that resembles a spider's web during your cleanse. It is best to keep this Cocktail refrigerated throughout the day. If you are not able to finish the gallon by the end of the day, discard the rest and start fresh the following day. Do your best to finish one gallon per day.

Daily Instructions for Making "Dr. Group's Colon Cleansing Cocktail" Each Morning

1. Start with 1 gallon of distilled or purified water, preferably stored or purchased in a glass container.

- 2. Pour out 4 ounces of the distilled or purified water from the gallon so that you can add the additional ingredients listed below.
- 3. Add 3 tablespoons of raw non-pasteurized Organic Apple Cider Vinegar (ACV) to the gallon of water. Shake well. If the taste is too strong for you, reduce to 2 tablespoons per gallon until you become accustomed to the taste.
- 4. Add 2 ounces of organic Aloe Vera Juice from your local health food store. (I use R PUR Aloe International[®] 18X Concentrate)
- 5. Add the juice of ½ organic lemon.
- 6. Mix well and keep refrigerated.

DOCTOR'S NOTE:

Distilled water works beautifully to help detoxify the body. However, if you regularly consume distilled water, it may cause a mineral depletion from your body. Therefore, I recommend always adding Organic Apple Cider Vinegar to distilled water to replace the essential minerals normally absent.

Why is Organic Apple Cider Vinegar in the Colon Cleansing Cocktail?

Apple Cider Vinegar may be one of nature's most potent detoxifiers against a wide variety of negative health conditions. Created through the fermentation of raw apples within wooden barrels, vinegar from apple cider is extremely acidic (with a *pH* around 2.8) and this may be the key factor of its amazing curative powers.

The greater the purity of the apples utilized in the fermentation process, the greater the health benefits and detoxifying power for you. Only fresh organically grown apples that have not been treated with pesticides, chemical fertilizers or undergone genetic modification are used in the production of organic raw ACV.

Organic Apple Cider Vinegar contains fibrous pectin and the "*moth-er*" or "the veil of the mother." The mother is usually visible floating in the vinegar when it's held up to the light. You'll see a minute cloudiness within the vinegar appearing like tiny grains or strands. These particles add fiber to the ACV and ensure you receive the most beneficial components of the

original apples—essential vitamins, minerals, enzymes, and amino acids. Nearly a hundred different health-promoting substances have been identified in organic apple cider vinegar.

Caution: Most non-organic brands of ACV undergo pasteurization (boiled at high heat to remove bacteria), and filtration, leaving you with a form so refined that it's nutritionally worthless. High-quality sources of organic apple cider vinegar include: Solana Gold[™] Virtues of Vinegar Organic ACV¹²⁹, Bragg[™] Organic ACV¹³⁰, and Spectrum[™] Organic ACV¹³¹.

ACV is arguably one of the best all-around detoxifiers for your body's intestinal tract and organs. Once the body is detoxified, it can begin the process of self-healing from an array of health-depleting ailments. This is why it's so important to use only organic apple cider vinegar—it's the only way to obtain all the life-promoting enzymes and vitamins needed for proper intestinal detoxification.

Why is Organic Aloe Vera Juice in Dr. Group's Colon Cleansing Cocktail?

The structural composition of an Aloe Vera plant includes the very building blocks of life such as essential vitamins and minerals, proteins, polysaccharides, enzymes, and amino acids. Therefore, the Aloe plant's internal makeup closely relates to the human biochemistry and its juice provides many positive health benefits. Aloe Vera possesses multiple natural qualities for healing and detoxifying the body. When taken internally, Aloe aids the bowel in flushing out accumulated waste and toxic debris.



R PUR Aloe International®

Organic Aloe Vera Juice can help ease a variety of bowel disorders and improve the regularity of bowel movements.

I suggest drinking Organic Aloe Vera Juice because it helps complement the human genetic structure and provides valuable nutrients for optimal digestive health and can help your body flush out stored toxins. Organic Aloe Vera Juice (from the whole leaf) is helpful in calming the symptoms of a number of digestive disorders such as:

- · Acid indigestion
- Bloating
- Candida
- Celiac Disease
- Colitis
- Colon Polyps
- Constipation
- Diarrhea

- Diverticulitis
- Gas
- Hemorrhoids
- Irritable Bowel Syndrome
- Poor appetite
- Sluggish Bile Production
- Ulcers

Aloe Vera contains a large number of mucopolysacchrides (basic sugars) which are found in every cell in the body. As mentioned, Aloe contains essential compounds that enhance nutrient absorption and overall digestive function. With more than two hundred valuable substances, Aloe Vera provides many health benefits.

Aloe Vera's tissue regeneration properties work towards rebuilding cellular materials within the stomach and intestinal tract. Such tissue can become damaged through disease or even extended bouts of constipation, and researchers have found that Aloe Vera stimulates fibroblasts into constructing new tissue. Aloe polysaccharides improve immune system strength and are very effective at eliminating toxin-filled waste by boosting the body's natural detoxification processes.

In any event, remember this—Aloe Vera presents no known side effects and is quite safe. Throughout history, the Aloe Vera plant has been universally regarded as nature's gift for treating burns, skin conditions, and digestive difficulties.

I recommend R PUR Aloe International[®] because they have mastered the whole leaf processing method. It is prepared by a new and revolutionary whole leaf cold process to ensure maximum efficacy and it exceeds all International Standards for Aloe Processing (ISAP).

Traditional methods of refining the Aloe Vera plant involve a hand filleting process to remove the gel from the leaf. The leaf is then discarded. Ironically, the largest concentration of the active ingredients, polysaccharides and mucopolysacchride (Acemannan), are found just beneath the outer surface of the leaf (the rind), which can be bitter, indigestible, possibly abrasive, and difficult to refine.

The new whole leaf process employed in the making of the Aloe Vera

18X Concentrate allows the cellulose to be dissolved so the aloin and aloe emodin are removed. The cold process results in a product rich in polysaccharides including mucopolysacchrides (MPS). For these reasons, I use this product.

Why is Organic Lemon Juice in the Colon Cleansing Cocktail?

Drinking freshly-squeezed lemon juice while cleansing provides an incredible nutrient boost for your colon. Due to the amazing digestive properties of lemons, the juice maximizes your colon cleanse by providing the following benefits:

- It removes impurities from the intestinal tract and body
- Its antiseptic properties reduce the presence of harmful bacteria within the bowel
- Helps alleviate symptoms of heartburn, excess gas, and bloating
- Helps the bowels eliminate daily toxin intake more efficiently, reducing possible diarrhea or constipation
- Stimulates the liver and gallbladder for enhanced enzyme production
- Helps create an alkaline condition within the body

Lemons are one of the few "anionic" foods, meaning they possess a greater number of negative ions than positive ones. Most of the fluids produced by the digestive system (such as bile, stomach acid, and saliva) are also anionic, so lemon juice is quite compatible with your digestive system.

To receive the natural healing properties present in lemons, it's important to use whole, fresh, organic lemons. Lemons from a grocery store are usually not as "pure" as you might believe due to over-processing, early picking, pesticide spraying, or being grown in nutrient-depleted soil.

Using freshly-squeezed, organic lemon juice helps you eliminate more toxins (substances that are damaging to living tissue) on a daily basis. The more toxins you can flush out of your system, the more your colon and body will be receptive to The GREEN Body Cleanse program.

How Does Oxygen Cleanse My Body?

With many years of testing and evaluating products, I have found that the

Benefits of Oxygen in the Body

Oxygen slows down the aging process and supports normal cellular regeneration Oxygen can induce a state of calm, balanced emotions

Oxygen lowers blood pressure, strengthens the heart and cardiovascular system

 Oxygen helps the body neutralize environmental toxins

> 90% of the body's energy comes from oxygen, 10% comes from food and water

Oxygen helps eliminate harmful organisms such as bacteria, viruses, fungus and other parasites

Oxygen is required for the absorption and utilization of essential vitamins, minerals and proteins

Oxygen increases fat metabolism, aiding in weight loss and the reduction of body fat

Oxygen aids in normal detoxification of blood

Fig. XXIX: Global Healing Center © 2009

most effective way to cleanse the entire intestinal tract and a toxic colon is with an oxygen-based cleanser. Oxygen cleansers use a controlled reaction to release pure singlet oxygen straight into the bowels. What exactly is singlet oxygen? Well, it might sound like something technical and complicated, but it's really just a single, unbonded oxygen atom O_1 . The air you breathe is actually O_2 or two oxygen molecules bonded together.



Fig. XXX: Oxygen Colon Cleanser Breaking Down Toxic Buildup

These cleansers use specialized forms of ozonated magnesium oxides to break down the solid toxic mass in your intestines into a liquid or gas, so it is easily passed from the body. Basically, oxygen "singlet" atoms are bonded to a magnesium compound. The hydrochloric acid in your stomach (along with the organic lemon juice) releases these bonds, thus allowing oxygen to escape into the intestines and start bubbling away the hard compacted fecal matter and toxins.

Oxygen is a lively element, and if you're using a high quality oxygen cleanser, it will pump enough oxygen into your bowels to literally burrow through the toxic sludge and contaminated mucous caked on the sides of your intestines. The vital oxygen provided helps to purge garbage from the colon and it also serves as an excellent remedy for constipation and IBS as proven in human clinical trials.

As the years of waste flush away, the hidden intestinal lining reveals itself. In most cases, this lining is littered with microscopic holes due to years of abuse. In a toxic colon, these holes allow toxins to enter the bloodstream. This damage is referred to as Leaky Gut Syndrome. After cleansing the colon, however, these same holes present a perfect opportunity for oxygen to work its way into the bloodstream where it can help detoxify the entire body.¹³²

I should point out that not all oxygen-based intestinal cleansers are created equally. As with any health product, it's important to conduct your own research before you start experimenting with your body. Many so-called oxygen cleansers simply don't release enough oxygen to do any good.

Okay, up until this point, I've avoided making any shameless plugs to promote my personal line of products; but in this case, it would be irresponsible of me not to make an exception. By utilizing the advancements in technology made over the past 100 years, we formulated Oxy-Powder[®], a secret weapon for maintaining intestinal health via oxygen delivery. With the addition of organic Germanium-132 it also enhances the body's utilization of oxygen.

Oxy-Powder[®] is globally recognized for the positive results reported by hundreds of thousands of users worldwide. This all-natural product helps relieve symptoms associated with constipation (such as waste compaction and bloating) and promotes intestinal cleansing in a gentle yet extremely effective manner. Oxy-Powder[®] is the only intestinal cleanser backed by human clinical testing; it's safe for extended consumption and best of all...it works great!

Why Should You Use a Probiotic During Your Colon Cleanse?

A good probiotic should always be used during a colon cleanse. Probiotic organisms can help you maintain proper digestive function and thus a healthy colon. After searching the globe for the best probiotic, I have found Latero-Flora[™] to be an especially beneficial and effective supplement for encouraging growth and reproduction of your body's natural protective intestinal flora during and after cleansing.

An agriculturalist visiting a remote part of Iceland discovered rich tasting vegetables produced without chemicals. Returning to the U.S., the agriculturalist conducted a series of studies to determine the secret of the soil's growing power. The secret was a unique probiotic strain of Bacillus laterosporus (B.O.D. STRAIN), a naturally occurring bacterium that was later incorporated into Latero-Flora[™]. I recommend Latero-Flora[™] because I have seen the most dramatic results with this product. Latero-Flora[™] has demonstrated significant effectiveness in easing gastrointestinal symptoms and food sensitivities while enhancing digestive function. If you choose to use another brand of probiotics during the cleanse, or on a regular basis, research these supplements well and make sure you are using a very high quality product.

Just as the Earth holds an abundance of life forms (sometimes existing harmoniously, while struggling fitfully at other times), the human body likewise harbors a vast internal ecosystem consisting of thousands of billions of living microorganisms that co-exist in peace or in conflict.

This vast internal ecosystem (referred to by many researchers as "human intestinal flora") dramatically influences and even directs each person's state of health and well-being, including our physical and mental health and metabolism. Hundreds of distinct species of microorganisms inhabit the various regions of the complete digestive system (from the mouth through the intestinal tract). Their population (over 100 trillion) can actually exceed the number of cells in the entire body.¹³³

When functioning properly, this vast unseen world:

- Helps protect your body against harmful bacteria
- Helps maintain the function of the digestive system
- Maintains your body's vital chemical and hormone balance
- Performs a vast number of needed tasks for maintaining high energy levels and proper immune function

Transient microorganisms are especially worth noting. These "transients" include food-borne microorganisms and soil-borne microorganisms that make their way into the human digestive tract and, depending upon the characteristics of the organism involved, influence the overall health of the human system for good or ill. Since they do not take up permanent residence in the gastrointestinal tract, transient microorganisms differ from resident microorganisms.

Transient probiotics establish small colonies for brief periods of time before dying off or being flushed from the intestinal system via normal digestive processes or by peristaltic bowel action. However, in taking up temporary residence, they contribute to the overall function and condition of the digestive system. For example, the lives of some of the most important resident probiotics involved in human digestion and intestinal health depend on by-products produced by the transient probiotics.

Therefore, in many cases, these two very different types of microorganisms nonetheless enjoy a complex symbiotic relationship that may dramatically influence the health and well-being of your entire body. Bacillus laterosporus (B.O.D.[™] strain) is one of the most rare and unique of the "friendly" transient microorganisms found in the human gastrointestinal tract. Bacillus laterosporus is a spore-bearing bacterium. This enables the encased spore to survive exposure to stomach acids. Thus, the Bacillus laterosporus B.O.D.[™] will bloom and flourish in the colon and establish colonies that enhance your immune system and cleanse the colon of unwanted harmful organisms such as Candida.

What Should I Eat During My Colon Cleanse?

During your colon cleanse, it's ideal to feed the body adequate amounts of fresh organic or locally grown fruit. It is best to eat as much fruit as possible during your colon cleanse. Not only does fruit supply the body with the right kind of energy to draw out unwanted substances, it also ensures the colon remains well hydrated so it's an ideal environment to support the cleansing and toxin elimination process. Fresh fruit supports the elimination process by providing water, oxygen, live fiber, pectin, and many vital nutrients. Also, fruit is easy to carry with you wherever you go (even in your purse or briefcase), making it easy for you to perform the colon cleanse during work hours or other daily activities. Fruits provide you with the energy you will need during your colon cleansing regimen. Fruits also break down easily and prevent the body from expending too much energy.

I recommend eating five times daily while cleansing. This might sound difficult, but when you think about it, it really only takes about two minutes to peel and enjoy a banana or eat an apple or a bunch of grapes. The fruits in the chart have been specially chosen to assist you in the cleansing process. It is best to keep a little variety in the fruits you eat throughout the day and the week. If the fruits I recommend are not in season or you have a difficult time finding them, you can use apples or

The Oxygen Colon Cleanse Fruits		
Apples	Grapefruit	Strawberries
Avocado	Oranges	Tomatoes
Bananas	Papaya	Watermelon
Blackberries	Pineapples	White grapes
Blueberries	Raspberries	

bananas (which are typically available year round) as a replacement.

DOCTOR'S NOTE:

I'm sure you've heard this since childhood, but it really is essential to chew each bite of food 25 times before swallowing (or, in the case of fruit, until it has turned into a liquid). Proper digestion begins in the mouth with proper chewing! Chewing your food will help your body absorb vital nutrients better and faster and will help with the cleansing process.

MUST READ! A good oxygen cleanser will cause watery, extremely soft and easily passed stools similar to diarrhea. The watery and soft stools are the result of the oxygen turning the solid waste and bowel compaction into a liquid or semi-liquid form. This is a NORMAL reaction and a sign that you are cleansing properly. This is not diarrhea, which is usually the result of an infection or laxative and is associated with dehydration and electrolyte deficiencies.

For You to Know: Temporary abdominal cramping may occur in individuals performing their first colon cleanse. Cramping is a sure sign your digestive tract is not functioning at optimal levels and you need to continue with your colon cleanse. This should subside by the third day. To help relieve temporary cramping I recommend you get up from bed, drink 8 ounces of distilled or purified water and walk around for about fifteen minutes to increase your blood flow and let gravity help move the toxins down through the intestinal tract.

Cleansing Caution! What is A Healing Crisis?

This term describes a common phenomenon occurring in a small amount of individuals who actually feel worse during or after cleansing than they did before starting. The accumulation of toxic material must be processed before being removed from the body. This process can include physical symptoms as toxins are metabolized or oxidized. The most common symptoms include: fatigue, headache, minor rash, lack of mental clarity, joint or muscle ache, irritability, difficulty sleeping (or sleeping too much), or mood swings. Some people experience multiple symptoms while most people have none. These symptoms are temporary and will subside within one to ten days as the body naturally expels these toxins. If you experience any of these symptoms, drink plenty of distilled or purified water and be patient with your body as it slowly eliminates the toxic buildup.

6 Tips to Maximize Your Colon Cleanse

1. Abdominal Massage

The abdomen is home to many of the most vital organs in the body. The abdominal cavity houses the stomach, gallbladder, pancreas, diaphragm, colon, small intestine, and the liver (collectively called the viscera). When something such as an illness or practicing a sedentary lifestyle weakens the digestive system, the abdomen can suffer. Abdominal massage is a method for keeping the internal muscles strong and it has been used by



numerous cultures around the world for promoting overall health. Abdominal massage requires no prescription or special equipment plus you can perform it upon yourself as well as your friends, significant other, spouse, or children.

Some of the key benefits of abdominal massage include:

- Blood flow is increased within the abdominal cavity which, in turn, delivers more life-sustaining oxygen to the vital organs
- · Helps remove toxins by stimulating internal detoxification pro-

cesses

- Built up fecal matter is dislodged from the walls of the intestinal tract
- Provides basic comfort and soothing heat through touch therapy
- Aligns the pelvic bone and uterus in females to their proper positions
- Relieves tension and relaxes the muscles surrounding the colon, promoting a healthier digestive system
- Releases unprocessed emotional charges (tension)

Abdominal massage is highly recommended for those trying to detoxify their bodies. Practicing abdominal massage can greatly enhance the cleansing procedure by toning your intestinal tract's internal musculature for improved strength and resilience.

The following is a condensed set of instructions for performing an abdominal self-massage.

Abdominal Massage Technique		
Characteristic	Instructions and Considerations	
Breathing	Breathe in deeply and slowly, in through the nostrils and out through the mouth. This will help develop your internal breathing power, sometimes known as Chi (life force energy).	
Location	Lying in bed or on a couch is ideal, but you may also massage while taking a warm, relaxing bath. Try to lie as flat as possible.	
Hand Placement	Begin with your hands just above the groin area upon your lower abdomen. You can elevate your upper arms with small pillows to extend your reach and allow the hands a beneficial vantage point for pushing down. Work upwards to include the entire abdomen.	

244

Abdominal Massage Technique

Characteristic	Instructions and Considerations	
Pressure	Always apply light pressure and avoid com- pressing painful areas. Use your entire hand and coordinate your technique with natural breathing so you are not pushing down as your abdomen is expanding. It takes practice to develop your own sense of "touch" for massage, but you should try to maintain consistency in the pressure used. Focus on feeling the softness of your intestines and organs beneath the skin, on natural contractions and movement, on block- ages that diminish or go away, and on improved "flow" within your entire digestive system.	
Rhythm	Let your hands lift lightly when breathing in and push downward with mild to medium pressure when breathing out.	
Technique	Use small circular motions, alternating clock- wise and counter-clockwise, with your individual hands and then both together first towards each other and then away. Experiment with different patterns such as elongated ovals, zigzags, and small "rubbing" strokes. You can also vary which parts of your hands apply the pressure. Deter- mine which movements benefit you most.	
Time	Self-massage sessions should last between fif- teen and thirty minutes, with five minute "warm- up" phases to develop your rhythm and pressure and five minute "cool-down" phases to gradu- ally ease the pressure applied.	

Abdominal Massage Technique

Visualization

Water imagery is especially beneficial as it is constantly flowing, never occupying the same space twice, changing with each new wave to create a beautiful and unique expression of nature. The human body, mind, and spirit all resonate with the liquid formlessness of water. Imagine rising and drifting weightlessly on a vast, calm ocean.

Your intestines may not seem to respond to your massage treatments right away as they may have become "sluggish" from years of eating bad foods and through loss of muscle tone. After practicing your technique for some time, you may begin to notice increased warmth from improved blood flow and a gradually lessening of tension in the abdominal area. As you attain this level of comfort and effectiveness, your massage treatments may eventually require less time for the same "return on investment," i.e. health benefits.

Abdominal massage also promotes inner harmony by relaxing the body. In our hyper-paced and work-focused society, many people walk around in a perpetual state of tension. This habit of constant nervous anxiety isn't good for us mentally, emotionally, or physically—it can lead to the colon becoming chronically irritated by otherwise harmless stimuli whenever stress levels become elevated.

When done as a complement to a colon cleansing regimen, abdominal massage allows your body to become "centered" or balanced. Just think about how relaxed and stress-free you feel after receiving a deeptissue back massage. The same benefits can be achieved from massaging your abdomen as well. In all of your health-related exercises, keep in mind that a clean and healthy colon is one of the strongest assets you can have for preventing illness and disease.

2. Daily Breathing

Practicing simple breathing exercises (such as slow, diaphragmatic breath-

246

ing) and conscious muscle relaxation can help you clear your mind and calm your physical responses to stress. By relieving daily stress, you also relax the bowel. Deep, focused breathing also increases the oxygen content of the blood. Organs such as the colon depend on sufficient amounts of oxygen.

Breathe in deeply through your nose for four seconds. Hold your breath for sixteen seconds, and then release the air through your mouth gradually over eight seconds. Repeat this exercise nine



times to complete a session. Try to fulfill at least two sessions daily during the colon cleanse or whenever you feel stressed. It is also helpful to complete at least one session of deep breathing while sitting on the toilet before having a bowel movement.

3. Focus On Positive Emotions

It's easy to become wrapped up in today's busy world and focus on the negative instead of the positive (what's "wrong" with a colleague or a family member, rather than what's "right" with them). Negative stressors surround us, but we can't let ourselves be overwhelmed by them. If you're stressed, anxious, angry, or depressed, there's a very good chance your colon is "aware" of it. Stressful situations and emotions release hormones in the body that can have detrimental effects on our digestive health.

Surround yourself with positive energy. This could take many forms—listen to your favorite music, get a massage, and don't forget to smile. Smiling is contagious and can positively affect everyone around you. Whether it's a close friend or a health care professional, find someone to talk to if you're having a hard time dealing with negative emotions.

Stress relief is critical! A tense state of mind will not help detoxify the colon and will actually contribute to colon toxicity. Do whatever it takes to decrease the negative energy forces in your life and replace them with stress-reducing, positive energy forces. *Live in the NOW*!

4. Get Plenty Of Sleep

Getting enough sleep is difficult for many Americans. We tend to "overdo it" in stressful environments such as work, and "under-do it" in lifesustaining activities such as exercise, healthy eating, and especially sleep. Working too hard and not getting enough sleep is the opposite of the ideal. Sleeping well is not a recommendation or suggestion—it's a requirement. The human body absolutely has to have time to rest and recuperate from its daily activities. Every animal knows this and instinctively rests after exertion or during the heat of the mid-day.

It's important to retire to bed early (8:00 or 9:00 pm or 10:00 pm at the latest) to receive the beneficial regenerative magnetic fields of the earth.¹³⁴ I always advise my patients to go to bed two to five hours before midnight because this enables their bodies to increase the natural heal-



ing powers of the immune system necessary to restore health.

Sleeping well also aids the morning elimination cycle. Try to sleep in the darkest environment possible. When light hits the eyes, it disrupts the sleep rhythm of the pineal gland and production of melatonin and serotonin. It's a bad idea to keep a nightlight burning in direct sight of the eyes because any amount of light while sleeping can keep you from getting sufficient rest.

5. Receive Regular Chiropractic Adjustments

The human body is an intricate design made up of millions of nerves executing our every move. One group of vital nerves is located in the Lumbar Spine region. These nerves are responsible for the control of bowel, urinary, and sexual functions in the body. When these nerves become overactive or underactive (from a herniated or bulging disc, a pinched nerve, or even a slight misalignment), all three of these important functions can suffer.

The Lumbar nerves control intestinal peristalsis, the wave-like contractions which help move waste through the body. Sometimes, pressure on these nerves can limit peristalsis and thus allow an onset of bowel dysfunction. When these nerves are affected, you may feel pain that spreads across your abdomen, nausea, or you may even lose control of your bowels.

Sometimes a simple spinal re-alignment is all that's needed to relieve the pressure on the nerves. Incorporating a routine chiropractic exam and spinal alignment into your health regimen can help keep this important group of nerves from being compromised. Your chiropractor can also detail some exercises to add to your routine which will strengthen and support the Lumbar Spine to help prevent these types of problems.

6. Acupuncture

Acupuncture is an alternative healing technique involving the insertion of specialized needles just beneath the skin along the body's meridian points. Acupuncturists seek to relieve pain and internal disharmony by stimulating these points to activate or balance the body's *Chi* or life force energy.

How Does Acupuncture Work?

First, the practitioner notes the patient's physical characteristics (quality of the eyes, tongue, and face) and overt symptoms (fever, chills, poor sleep patterns, perspiration, aches, and especially tenderness at specific points). Second, the practitioner inserts tiny needles approximately three to five millimeters beneath the skin and may apply heat (through moxibustion— the burning of an herbal substance at the exposed end of the needle), special herbs, micro-currents of electricity, mild pressure, or may simply leave the needles inserted. The needles typically remain inserted until

the patient fully relaxes or until the meridian becomes balanced again.

The amount of time required for the procedure varies due to multiple factors—the patient's toxin buildup, level of relaxation or stress, and/ or which meridian is af-



fected and to what degree. However, the needles are far smaller in diameter than those used for a typical injection, so pain is not an issue. In fact, many patients describe a mild but pleasant tingling sensation during the procedure.

Acupuncture is intended to normalize the flow of energy back and forth between the points along the affected meridian. The meridian systems are typically named for the body's primary organs. Each point connects to an internal organ and is further classified as a Yin (female) or Yang (male) meridian. Most practitioners utilize a sort of standardized meridian system known as the Twelve Primary Pathways comprised of the bladder, gallbladder, heart, kidney, large intestine, liver, lungs, pericardium, San jiao (or abdominal cavity), small intestine, spleen, and the stomach.

How Can Acupuncture Help Me Detoxify Internally?

Acupuncture has been practiced for nearly five thousand years and is now receiving attention even in Western hospitals and clinics. Of particular interest is acupuncture's efficacy in alleviating symptoms of digestive difficulties such as bloating, nausea, Irritable Bowel Syndrome, diarrhea, and constipation.

When applied properly, acupuncture can even promote cleansing of the intestinal tract by helping it push out toxins. These harmful substances are trapped within the body until you remove them with special detoxifying supplements. Acupuncture can also be used to assist and open the body's elimination pathways. Moxibustion appears to be especially beneficial in this regard, as the mild heat expands the skin's pores to facilitate toxin release via natural perspiration. Alternately, the introduction of a mild electrical current through the meridians can likewise work to remove "obstructions" from neural messaging routes.

Once the body's organs begin communicating more effectively with the brain, the central nervous system, and each other, the absorption of vital nutrients and the elimination of waste can occur with greater ease. Detoxification experts are continually discovering how effective acupuncture is for complementing intestinal and body cleansing with their patients. Acupuncture predates modern science, so it's definitely worth trying as an additional means for maximizing your intestinal cleansing efforts.

Common Questions and Answers About Colon Cleansing

Q. Can I perform a colon cleanse and still carry on my daily activities? **A.** Yes, you can keep your regular routine while cleansing. Just mix your gallon of ingredients and take it with you if you'll be away from home. For food, take fresh fruit with you (you can clean and cut it up at home and put it into a sealed container).

Tip: It's best to start your colon cleanse on a Friday or Saturday morning; this timing will give you access to a bathroom for longer periods, might relax you a bit, and will also let your body become accustomed to cleanse-related changes over the weekend. Continuing the cleanse when the week starts should be manageable as long as you have a bathroom nearby.

Q. Am I going to be stuck in the bathroom all day long?

A. For the first few days, depending on your weight, you may need to stay close to a bathroom. Some people who have a large amount of compacted fecal matter may not have a bowel movement until the second or third day, though this delay is quite normal. Each person's results will be different. After all, you probably spent years (if not decades) slowly building up the toxic waste in your digestive system, so naturally it may take a little time to break it down. The average number of daily bowel movements during an effective colon cleanse is three to seven.

Q. Will I lose weight during the days of cleansing?

A. Colon cleansing is not specifically intended for weight loss. While some people have reported weight loss ranging from five to twenty pounds when cleansing, this is not actual fat loss, but rather is due to the elimina-

tion of stored, hard-compacted fecal matter throughout the entire length of the intestinal tract.

Q. How will I know when my bowels are clean and the compacted fecal matter is gone?

A. Results from cleansing will differ, depending on an individual's diet, exercise patterns, and age, as well as physical and emotional stress levels. However, to ensure that you continue to stay as clean inside as possible, you should eat only live, raw fruits and vegetables and should completely eliminate as many environmental toxins as possible (see Part 2). Because the Standard American Diet (appropriately called "SAD") is so poor, you will need to cleanse on a continuous basis to help keep your entire intestinal lining clean. Therefore, I recommend a continued maintenance dose using an oxygen-based cleanser two to three times weekly (especially after the consumption of red meat meals). Use your bowel activity as a guide. You will know how "clean" you are by the color, consistency, and frequency of your bowel movements. As your intestinal tract becomes progressively cleaner, the color of each succeeding bowel movement should be much lighter, and transit time (time from eating to elimination) should be shorter (twelve to sixteen hours). You should also be experiencing more frequent, softer, and smoother bowel movements. See Chapter 4 for details on normal stool evaluation.

Tip: To check the time it takes for food to go through your system (transit time), consume an entire ear of corn one evening with dinner, but do not consume any corn three days prior to testing. Record the time of the dinner meal. Then, watch for the corn to appear in your stool. As soon as you see the kernels in the stool, chart the day and time. This will be your current transit time. For accuracy I recommend repeating the corn test two or three times.

Q. How often should I repeat a 6-7 Day Oxygen Colon Cleanse? **A.** Determining factors will include what your typical diet consists of, the amount of toxins you expose yourself to daily, stressors in your life, and how well you feel generally. I recommend that you repeat a 6-7 day cleanse every three to six months if any of the following four conditions apply:

- Your diet regularly includes processed or fast foods, coffee, soft drinks, or alcohol.
- You're experiencing constipation or you feel compacted.
- You do not exercise regularly (that is, three times per week or more).
- You experience regular yeast (candida) infections, bloating, or gas.

Even if you follow my suggestions and eliminate toxins (as best you can) in your environment, improve your diet, and ramp up your exercise routine, you should still repeat a 6-7 day cleanse every six months, to help maintain optimal intestinal health.

Q. What makes Oxygen Colon Cleansing different from other colon cleansing programs?

A. Oxygen colon cleansing is distinctly better than others primarily in its ability to clean the entire twenty-five to thirty foot length of the digestive tract. It's designed to clean it thoroughly, and reduce the amount of hard impacted fecal matter in the small and large intestines. An oxygen colon cleanse uses oxygen (O_2) from the fruit and singlet oxygen (O_1) in the cleanser to release useful oxygen into the bloodstream and bowel, and does so in a natural, nontoxic way. Estimates predict the average person has between ten to twenty pounds of hard, compacted fecal matter lodged in their intestinal tract by the age of forty. Since the human intestinal tract is twenty-five to thirty feet long, if you were to cut it open and spread it out, the surface area would be the size of a tennis court. By using an oxygen cleanser, you can melt away or oxidize the compaction from the small intestine and the colon—safely and effectively. This is critical, because, as you well know by now, a clean intestinal tract is an essential step towards achieving optimal health.

Q. What symptoms might I experience during a colon cleanse?

A. During your cleanse you may experience watery or gaseous stools, noisy bowel sounds, or some temporary cramping caused by gas.

The "Overnight Colon Cleanse"

Let's say you go out for dinner and over-eat and possibly over-drink. Eating too much at the dinner meal can wreak havoc on your colon and make you feel miserable the next day. The steak, potatoes, wine, dessert, and



everything else you consumed can sit in your intestinal tract for two to three days and the improper mixing of foods causes the steak to putrefy, the carbohydrates to ferment, and the fats to turn rancid before they can be processed and then eliminated. Such an overload of food also depletes the enzymes needed to properly break the food down. In addition, most people are so eager to binge at a party meal they do not chew their food properly, thereby causing bigger chunks of food to move into the GI tract. I do not advise eating or drinking like this

on a regular basis; yet, with our culture being the way it is, plus the poor quality of restaurant food, you may find it difficult to avoid an occasional dinner party where you eat too much or a night of indulgence at home. But if you do decide to splurge once in a while, it is better to get that garbage out of your system as soon as possible. An overnight colon cleanse is the easiest and fastest way.

Below are the Overnight Colon Cleanse Instructions that I use and recommend.

Squeeze the juice of ½ lemon (preferably organic) and add 1 teaspoon of organic apple cider vinegar into 16 ounces of purified or distilled water. Before bed take 8 capsules of Oxy-Powder* or other oxygen based cleanser and consume the 16 ounces of lemon water. The next day, everything should be eliminated safely and effectively.

If you do not have lemons and apple cider vinegar to make your drink mix and need to perform the overnight colon cleanse, take ten capsules of the oxygen cleanser with eight ounces of purified water before bed. **NOTE:** If you experience 5 or more bowel movements the following day, reduce your dosage by 2 capsules each time you preform this cleanse until you have a minimum of 3 and maximum of 4 bowel movements the following day.

For You to Know: Temporary cramping may result after you ingest the drink mix and capsules. This is a possibility because your stomach is full and probably distended. If you experience cramping, this is a sure sign your digestive tract is not functioning at optimal levels. To help relieve temporary cramping, I recommend getting up and walking around for about fifteen minutes to increase the blood flow and let gravity help move the food down through the intestinal tract.

Tip: Alcohol drinkers report that the "Overnight Colon Cleanse" also lessens the hangover symptoms and makes them feel more energized.

What Other Options are Available for Colon Cleansing?

In general, colon cleansing options include oxygen-based cleansers, laxatives, herbal or fiber supplements, enemas, bentonite or other cleansing clays, and colonic hydrotherapy. Colonic hydrotherapy and enemas are both mechanical methods of cleansing involving specialized equipment while laxatives and natural supplements (including oxygen-based cleansers) are usually administered orally or rectally.

It's important to be as informed as possible before you choose any particular method to cleanse your colon. Following is an objective discussion of the major colon cleansing options including their advantages and drawbacks.

As you may know, colon cleansing methods are designed to remove the toxic waste polluting your intestines. Constipation is often one of the first signs of toxic buildup; and regular intestinal cleansing can help relieve your constipation symptoms and get things moving again in the bathroom. However, a constipation remedy may not involve just colon cleansing, especially if the problem is addressed according to traditional medical guidelines. While good intestinal cleansers will attack the source of the constipation, traditional constipation treatments (such as laxatives) may only temporarily relieve the symptoms and do nothing to address the compaction or heal the delicate intestinal tissue.

Can Laxatives Cleanse My Colon?

Laxative sales exceed \$700 million annually.¹³⁵ They're usually the first thing that comes to mind when most people think about constipation relief, but they often bring serious health risks and are not a valid or complete cleansing solution.

Many different types of laxatives are available and they utilize very different ingredients to achieve essentially the same result—eliminating blockage. Generally speaking, laxatives can be lumped into three categories: osmotic laxatives, stimulant laxatives, and bulk forming laxatives. **Osmotic Laxatives** cause excess fluids to be drawn into the intestines in a slow process that can take up to a few days to increase the stool's fluid bulk. Basically, osmotics turn the stool into diarrhea so it's easier to pass. This type of laxative can also cause severe dehydration and electrolyte depletion from water loss, as well as cramping and bloating due to gas buildup during the initial waiting period.

Examples of Osmotic Laxatives

Lactulose: Duphalac^{®136}, Kristalose^{®137}, and Actilax[®] (Lactulose)¹³⁸

Sorbitol: Sorbilax®

Polyethylene glycol compounds: MiraLAX^{®139}

Magnesium Hydroxide (milk of magnesia): Phillip's[®] Milk of Magnesia¹⁴⁰, Dulcolax[®] Milk of Magnesia¹⁴¹, and Freelax[®]

Stimulant laxatives are made with harsh, often toxic chemicals or herbs that cause the intestinal muscles to spasm and contract. The pop-

ularity of stimulant laxatives stems from the fact they start working in a matter of hours. Unfortunately, stimulant laxatives can also cause the same diarrhea, dehydration, and gas-related pain as osmotic laxatives. If overused, stimulant laxatives can become incredibly addictive and cause long-term damage to the sensitive intestinal lining. The intestines can quickly grow dependent on stimulant laxatives to trigger a "false" bowel movement, thus preventing normal intestinal contractions. This condition, known as "lazy bowel syndrome," ultimately results in a longterm battle with chronic constipation and the loss of bowel muscle tone and strength.

Examples of Stimulant Laxatives

Senna: Fleet[®] Liquid Glycerin Suppositories¹⁴², Rite Aid[®] Senna Laxative¹⁴³, Traditional Medicinals[®] Smooth Move Herbal Stimulant Laxative Tea¹⁴⁴, ex-lax^{®145}, Senokot^{®146}

Cascara Sagrada: Nature's Way[®] Cascara Sagrada Aged Bark¹⁴⁷

Castor Oil: Swan[®] Castor Oil¹⁴⁸, Now[®] Foods Castor Oil¹⁴⁹

Bisacodyl: Correctol[®] Bisacodyl Stimulant Laxative¹⁵⁰, Fleet Bisacodyl^{®151}, Dulcolax^{®152}, Gentlax[®]-S¹⁵³, Rite Aid[®] Corrective Laxative Tablet¹⁵⁴

Bulk-forming laxatives use highly absorbent materials (usually dead fiber instead of live fiber such as live fruits and vegetables) to increase overall stool mass. As the stool increases in size, the bowels are forced to expend more energy to force out the mass.

Fiber and increased stool mass are both usually good things, but bulk-forming laxatives can be dangerous since they have the potential to clog the bowels. Psyllium, used in most OTC (over-the-counter) fiber laxatives, is especially troublesome and is one of the most common herbal ingredients in colon cleansers and especially in OTC fiber laxatives.

Examples of Bulk-Forming Laxatives

Psyllium: Metamucil[®] Psyllium Fiber¹⁵⁵

Guar Gum: Benefiber^{®156}

Methyl Cellulose: Citrucel^{®157}

There have been numerous reports of serious allergic reactions following the ingestion of Psyllium products. These reactions include labored breathing, skin irritations or hives, and potentially life-threatening *anaphylaxis*.¹⁵⁸ Long-term use of products containing Psyllium may also negatively affect absorption of certain essential vitamins and minerals such as iron. Perhaps most ironically, obstruction of the gastrointestinal tract has also been regularly cited in studies of patients taking Psyllium products. These studies suggest this problem is especially common in constipationprone individuals.

Which Herbal Colon Cleansing Ingredients Should Concern Me?

This brings us to herbal supplements claiming to cleanse the colon. Many of these products are actually just cleverly marketed bulk-forming laxatives!

Over the last few years, the nation has been flooded with numerous infomercials on natural health, herbal colon cleansers, and detoxifiers. These may be natural, but virtually none of them are effective at ridding the colon of toxins. According to the National Library of Medicine, the

DEFINITION

Anaphylaxis:

An acute, multi-system allergic reaction that can lead to death in severe cases. Constriction of the airways (resulting in choking) is a common symptom. National Institutes of Health, and similar organizations, many herbal colon cleansers are not only ineffective but can also put your health at serious risk.

The majority of these companies choose to include cheap and potentially dangerous ingredients in their formulations. Popular herbal ingredients to be especially wary of include Psyllium, Cascara sagrada, and Senna.

DEFINITION

so be *Mucilage:* gredi- A thick, gooey type of substance produced by many plants.

Many other potentially dangerous herbal combinations make their way into herbal cleansers, so be sure to research each and every individual ingredient in any herbal cleanser before putting it into your body.

Psyllium is a bulk-forming laxative that's high in both fiber and *mucilage*. The laxative properties of Psyllium (which is the seed of the fleawort plant, an Old World plantain) are due to the swelling of the husk when it comes in contact with water. When ingested, the resulting bulk stimulates a reflex contraction of the walls of the bowel. The Psyllium acts as a hard sponge as it works its way down. This often causes an emptying of the bowel.

While Psyllium may be marketed for short-term bowel emptying, it is not effective in fully cleansing the bowel, removing much of the toxic waste, or improving the long-term health of the intestinal walls.

Despite the claims of many manufacturers, use of laxatives or constipation-relievers containing Psyllium (or its components or extracts), or ingestion of this "natural" herbal supplement, can be a potentially fatal decision. Although most Psyllium-containing products offer direct-to-consumer sales—a recent search on www.shopping.com using the keyword "psyllium" revealed over eight hundred products and variants containing this ingredient—many can be found on the shelves of your neighborhood grocery store, drug store, vitamin shop or pharmaceutical outlet. Psyllium has even been included in breakfast cereals marketed at reducing cholesterol by being "heart healthy." After all (or so the consumer is meant to think), if it's included in breakfast cereal, there can't be anything unsafe about it—right?

These products' manufacturers must be aware of the risk of using Psyllium, as they include warnings on the labels similar to the ones below (chosen randomly from actual products).

Psyllium Warnings

- Taking this product without adequate fluid may cause it to swell and block your throat or esophagus and may cause choking.
- Do not take this product if you have difficulty in swallowing.

- If you experience chest pain, vomiting or difficulty in swallowing or breathing after taking this product seek immediate medical attention.
- Keep out of reach of children.
- In case of overdose, get medical help or contact a Poison Control Center right away.

Allergy Alert: *This product may cause an allergic reaction in people sensitive to inhaled or ingested Psyllium.*

Ask a doctor before use if you have:

- A sudden change in bowel habits persisting for 2 weeks
- Abdominal pain, nausea or vomiting

Stop use and ask a doctor if:

Constipation lasts more than 7 days or rectal bleeding occurs. These may be signs of a serious condition.

DOCTOR'S NOTE:

A popular tactic used by companies selling herbal cleansers is to display pictures of "mucoid plaque ropes" deposited in the toilet. Don't let these disgusting strands of half-digested fiber fool you. No proof exists that these "mucoid ropes" are the built up toxic matter being excreted. I successfully duplicated this same mucoid substance in a lab by mixing Psyllium with white flour, hydrogenated oil, and plain water. You end up with a foul-looking but easily molded paste that will obviously take on the shape of anything including your colon.

Senna is an herbal stimulant laxative that is toxic to animal muscle tissue, yet this substance is a common ingredient in many herbal teas, weight-loss supplements, vitamins, and especially laxatives.¹⁵⁹ In fact, Senna is often prescribed as a "natural medicine" for curing constipa-

tion. Despite the alarming fact of its toxicity, senna continues to be included in hundreds of products while simultaneously causing a host of very serious health conditions, diseases, and even death in high enough concentrations.

When Senna becomes highly concentrated in the organs or bloodstream through over-consumption by whatever means, the recipient may develop a variety of health problems. Senna seems to primarily affect body systems related to the blood and/or natural cellular functions but can also severely damage the liver.⁶⁷ Common diseases and conditions caused by Senna overuse or toxicity include:

- Decreased enzyme production
- Blood diseases
- Liver failure
- Musculoskeletal tissue damage
- Nervous system impairment
- Decreased energy production
- Unhealthy weight loss
- Severe diarrhea
- Diaper rash and blisters (in kids)
- Death of colorectal tissue (possibly leading to colon cancer)

Cascara sagrada is an herbal stimulant laxative which has been demonstrated through scientific processes to cause serious digestive problems, including worsening symptoms such as diarrhea and constipation rather than relieving them.¹⁶¹ Other health conditions you can develop by using Cascara sagrada include:

- Acute Hepatitis (swelling of the liver)
- Liver damage
- Abdominal pain
- Rectal bleeding
- Lesions in the colon

Cascara is one of a group of herbal plants containing compounds called Anthraquinones—known cancer-causing agents. In other words,



Fig. XXXI: Enema Bag Kit

when lab animals receive this herb in sufficient quantities, tumors or colon cancer is often the result.¹⁶² Remember—there is only a fractional amount of DNA differentiating human beings from many other mammals such as rats, primates, or even a household fly...so what can kill one animal can probably kill most.

Take the time to seek out a product supporting your body's abil-

ity to cleanse and heal itself, rather than relying on a dangerous laxative that causes more harm than good.

Laxative products can be fairly inexpensive (\$20 or so for a month's supply) to outrageously priced (\$100 or more for a month's supply). Psyllium products usually require multiple steps—mixing different ingredients along with following a set regimen and can be time consuming and messy.

Are Enemas Effective for Cleansing the Colon?

Enemas are one of the oldest known techniques for cleansing the colon and treating constipation. People all over the world have used this technique for centuries.

In its simplest form, an enema is a device inserted into the anus to inject fluid (usually water) from a holding bag into the rectum. This can be an effective method for removing waste that has become trapped in the lowest part of the colon, but it does very little to cleanse the entire intestinal tract. Besides plain water, a number of different additives have been used in enemas. Herbal blends, essential oils, coffee, and diluted clay are just a few of the more popular examples.

So-called "dry enemas" are sometimes used to achieve a similar effect by injecting small amounts of sterile lubricant (such as non-medicinal glycerin) directly into the rectum using a disposable, non-hypodermic syringe. Dry enemas work a lot like a suppository but much more quickly. Some people prefer dry enemas to their wet counterparts simply because they aren't as messy. Less fluid going into the bowels means less fluid coming out of the bowels.

Enemas can be useful for occasionally treating an acute case of constipation. Their effectiveness, however, is somewhat limited and depends largely on the type of solution used in them. Because enemas are only able to loosen waste sitting at the last part of the bowels, they don't provide a long-term solution for preventing constipation or for removing intestinal toxins.

Many people are also uneasy with the idea of inserting something into their anus. Another thing to keep in mind is the fact that enemas can be uncomfortable. More importantly, if administered incorrectly, an enema can cause serious damage to delicate tissues.

DOCTOR'S NOTE:

In my practice I have recommended enemas consisting of organic coffee, organic herbs, and organic clay and have witnessed great results. Talk to your natural health care provider to see whether you can benefit from these types of enemas.

Is Bentonite Clay Effective for Cleansing the Colon? Bentonite is heralded for its internal cleansing properties. This all-natural clay has been used to help individuals afflicted with several different symptoms of constipation (such as bloating and gas) and Irritable Bowel Syndrome. As a result, Bentonite clay has become a popular ingredient of many detoxification programs.

When taken internally, Bentonite clay may provide multiple benefits, including:

- Detoxification of the liver
- Cleansing toxins from the colon
- Promoting a healthful bacterial balance in the digestive system
- · Removal of heavy metals and chemicals after radiation treatments
- Boosting the immune system
- Supporting efficient cellular respiration
- Improving nutrient assimilation by the digestive system

This unique clay has very powerful adsorptive and absorptive properties. While the words may sound similar, they involve completely different processes.

Adsorption—The molecules comprising Bentonite clay are negatively charged. The molecules of toxins, harmful bacteria, and other disease-causing agents are positively charged. As the Bentonite clay traverses the colon, the negative ions attract the toxic, positive ions and bond to them. Ions on the outer edges of both molecules swap sides, causing an exchange reaction which electrically "satisfies" the molecules. The two molecules are thus bound together and the clay molecule literally absorbs the toxic molecule.

Absorption—Quality Bentonite clay possesses only seventeen minerals. Chemically speaking, the fewer minerals found in a clay, the higher its potential for absorption of other substances. The clay acts as a sponge as it absorbs the molecules that were initially exchanged and bonded in the adsorption process. The clay molecule takes the toxin molecule bonded to its exterior and assimilates it internally. Your body can then expel the toxin-filled clay molecules via normal bowel movements.

A word of caution however—Bentonite clay should not be taken if you are pregnant, of advanced age, or for at least two hours after taking other medications or nutritional supplements. No known side effects are associated with ingesting pure organic sources of this healing clay in the recommended amounts. However, Bentonite clay has not been subject to a longitudinal study focusing on its physiological effects in humans. It's always best to consult a qualified health care practitioner before taking any new supplement. Plus, you should take the time to conduct your own research and find a supplement with a history of safety as well as high standards of purity and effectiveness.

Is Colon Hydrotherapy Effective for Colon Cleansing? Colon hydrotherapy is sometimes referred to as a colonic, colon irrigation, or colonic irrigation. It is basically a process of using purified water to clean out the colon. Water is sent into the rectum through tubing which is referred to as a speculum. The warm, purified water enters the body and will slowly and gently begin to cleanse the colon. As the water flows through your colon, it causes the muscles to contract and expand, encouraging the body to expel any undigested food, water, bacteria, gas, and mucous that have built up in the colon.

This kind of treatment is, for most people, a safe and effective way to remove waste materials from the large intestine. The procedure is performed without the use of any drugs, and is considered to be relatively painless. Depending upon your symptoms and health condition, your therapist may choose to add herbs, ozone, or special enzymes to the water to increase the benefits of the therapy. A good therapist should also massage the abdomen gently during the session or release cycle. This helps move excess gas and waste trapped in the colon out of the body. It is also wise to find a therapist who uses FDA approved devices.

Hydrating the colon achieves the best results when it is used in combination with proper nutrition, drinking enough purified water, as well as an appropriate exercise schedule. There are a couple of options available when considering a colon hydrotherapy treatment. These are either an open or closed system for colon hydrotherapy treatment. It's really important to have a good understanding of the differences between the two before deciding which method is the best one for you.

Open Colon Hydrotherapy

These devices are usually large, and allow you to recline slightly on your back in a semi-comfortable position. If you choose this option, you will have to lie down and slide on to a protruding part of the machine, called a speculum, which actually inserts into the rectum. Another important point to consider is that with this procedure, the part of the machine that is inserted, the speculum, is considered reusable among patients. Of course, it's sanitized at the end of each treatment—or let's hope so. Generally you are left alone in the room for most, if not all, of the procedure. This colon hydrotherapy process lasts approximately one hour. Furthermore, the open colon hydrotherapy machine will expose the individual to various smells of the waste as it is removed during the procedure. This is because a separate evacuation tube is not used. This aspect of open colon hydrotherapy is worth mentioning because when choosing a practitioner you should note their cleaning practices.



Fig. XXXII: Colon Hydrotherapy Room

Closed Colon Hydrotherapy

The other kind of colon hydrotherapy unit is known as a closed unit. These machines can only be operated by a colon hydrotherapist who is responsible for manually inserting the speculum properly into the rectum. The speculum is attached to a plastic hose connected to the hydrotherapy machine. The compacted toxic matter leaves your body by traveling through a separate evacuation tube leading back to the machine. Warm water flows gently in and out of your colon in a typical session, which lasts between thirty and fifty minutes, depending on how you feel. The treatment process is virtually painless and you may experience some warmth as the toxins are flushed from your body. With the closed system, the therapist should stay with you for the entire procedure. This offers a measure of comfort to many patients. There are no offensive smells with the closed colon hydrotherapy unit, because all toxins and waste run through tubes into a drainage line. And the insertion device, the speculum, and other materials used are disposable. Not only does this provide a higher level of comfort for the patient, it also serves to promote a sterile and healthier environment.

Making a Choice

Each person has to choose which colon hydrotherapy method they like better. Here are a few tips to help you in your decision making: It is important to do a bit of research regarding any type of health or medical treatment prior to making any decisions. Consult a few professionals, and ask people whose opinions you trust, who may have had the treatment. For the right colon hydrotherapist, look for professionals who are trained, certified, and properly licensed to carry out these procedures. Also, it is important for you to be checked for any possible risks before having this kind of treatment, especially in the case of a pregnant woman.

CAUTION! Colon hydrotherapy may not be suitable for people suffering from severe hemorrhoids, malignant polyps, active In-flammatory Bowel Disease, or active Diverticulitis.

Colonic hydrotherapy is extremely effective at toxin removal, especially when supplemented with an oxygen-based cleanser. Many colon hydrotherapists now use oxygen cleansers in conjunction with regular hydrotherapy sessions to maximize the results and cleanse the small intestine along with the colon.

DOCTORS NOTE:

Some colon cleansing methods can strip beneficial bacteria from the intestinal tract as they remove toxic waste. It's important to take a probiotic supplement after any cleansing process to ensure the colon maintains a healthy population of beneficial bacteria. Ask your practitioner which probiotic is best for you. In my experience, Bacillus laterosporus or Bacillus coagulans seem to work the best.

At this point, you've probably gathered I support colon hydrotherapy and oxygen-based cleansers in most cases and recommend organic Bentonite clays or enemas on occasion. These are all safe and effective methods when used correctly.





Unnatural Squatting

Natural Squatting

What Else Can I Do To Keep My Colon Healthy?

You may find this surprising, but how you position your body on the toilet can affect the condition and health of your bowels. Sitting on a regular toilet seat is completely unnatural because it constricts the anal canal, resulting in incomplete evacuations. Think about it—toddlers often instinctively squat while moving their bowels. This is by far the healthiest position to adopt before having a bowel movement if you want to avoid constipation and maintain healthy intestinal function.

I recommend using a squatting platform to encourage relaxed and complete evacuation. These platforms may take a little getting used to, but



Fig. XXXIII: Lillipad™

you'll be happy once you discover your natural elimination position. (See "Squatting Platform" in the Green Living Necessities section at the end of this chapter.)

How does the Body Naturally Eliminate Toxins?

The human body actually has five natural elimination routes (only four in men). These are basically paths for purging harmful poisons out of the body:

- 1. Defecation (bowel movements)
- 2. Urination
- 3. Diaphoresis (sweating)
- 4. Respiration (breathing)
- 5. Menstruation (in women)

All five routes can effectively purge the body of toxins, provided that the body is at peak performance. Opening up these elimination routes can help reduce some of the burden from the colon. Therefore, it's important to have all the elimination routes in good working condition. This means you have to use them consistently and efficiently.

Exercise To Reduce Toxic Buildup

Exercise is the fastest and most effective way to open up your elimination routes. Especially sweating and breathing. Exercise can help reduce the toxic buildup in your colon, provide you with more energy, improve intestinal muscle tone, and promote efficient toxin neutralization, plus you'll feel increased vitality. Exercise is a significant part of maintaining overall health and it can also drastically reduce your chances of developing serious diseases such as cancer. Remember, exercise shouldn't over-exert your body. More importantly, it should be fun! You're more likely to stick with it if you engage in activities you really enjoy.

Here are a few great ways to exercise:

- Rebounding (my personal favorite)
- Long, leisurely bike rides
- Lively walking
- Hiking
- Swimming
- Martial arts
- Light jump-roping
- Rowing
- Pilates
- Yoga

If it's difficult for you to set aside time for a regular exercise routine, try to work it into your daily activities. Park in a space far away from the store entrance, take the stairs instead of the elevator, or ride your bike to work (if you can do so safely). The important thing is that you adopt an active lifestyle.



Fig. XXXIV: Mini-Trampoline by ReboundAIR™

Mini-Trampoline Rebounding

Rebounding is an easy and fun exercise that is excellent for opening up all the elimination routes consistently and effectively. It's basically just jumping on a mini-trampoline in a very controlled but fun way. It's low-impact (so it won't damage joints), it's aerobic (it provides oxygen and we've seen how important oxygen is for the body), and has even been described by N.A.S.A. as the most efficient workout ever. If you think exercise is boring, tedious, or uncomfort-

able, you simply must try rebounding. Once you start bouncing, twenty or thirty minutes will have passed before you know it!

Health Benefits of Rebounding:

- Opens up and supports all elimination routes
- Improves circulation of oxygen to organs (including the colon)
- Increases the functionality of the heart and lungs
- Strengthens the immune system
- Strengthens and drains the lymphatic system
- Boosts energy levels
- Lowers cholesterol
- Aids in digestion and massages the bowel
- Enhances metabolism
- May slow the aging process
- Reduces stress and anxiety

The following chart will help you identify ways to maximize the amount of toxins removed from your body.

Elimination Route	Ideas for Opening Up the Elimination Route
Respiration (Rapid Breathing from exercise) (Deep Breathing)	 Participate in aerobic activity for 30 minutes a day Perform daily deep breathing exercises
Diaphoresis (Sweating)	 Participate in aerobic or anaerobic activity for 30 minutes a day Drink plenty of purified water Treat yourself to a Far Infrared or Steam sauna session. (For more info, see "Heat Therapy" in the Green Living Necessities section)
Defecation	 Have 2 to 4 bowel movements daily Drink plenty of pure water Eat only fresh organic fruits for breakfast each morning Combine colon hydrotherapy with oxygen-based cleansers Use a squatting stool with your toilet to encourage proper waste elimination Don't delay when you have the urge to go
Urination	 Drink plenty of water Don't delay urination when you have the urge to go. If you wake

Elimination Route	Ideas for Opening Up the Elimination Route
Urination (contd.)	up during the night to urinate, it means this elimination route is partially blocked and you need to purge toxins.
Menses	 Drink plenty of water Avoid birth control pills because they automatically block the elimination of toxins through menses Massage lower pelvic area during menses Avoid non-fermented soy products

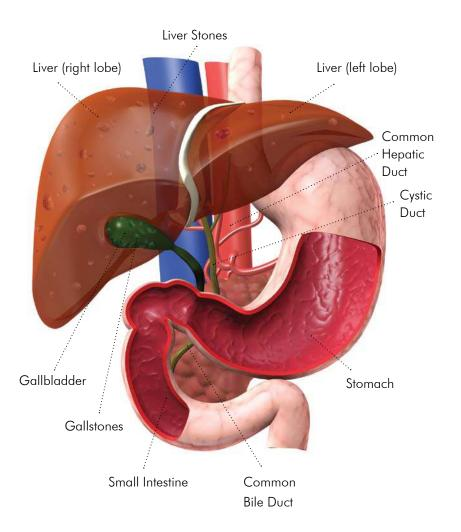
STEP 2

Liver and Gallbladder Cleansing

After you have completed a successful colon cleanse, I recommend performing three consecutive Liver and Gallbladder Cleanses. Liver and gallbladder cleansing is by far the most important step you should perform. I used to believe one liver and gallbladder cleanse was sufficient, but after reviewing thousands of cases, I concluded that a minimum of three and sometimes up to twenty cleanses are required to effectively detoxify the liver and gallbladder and activate the body's self-healing power. Once the liver is clean the body heals itself very rapidly.

In most cases, I suggest waiting five to ten days before repeating a Liver and Gallbladder Cleanse, but this depends on the individual and how many toxins you possess. Once you feel up to it, you can begin the second and third cleanse. I also recommend working with a natural healthcare practitioner who can monitor your results and choose the best liver and gallbladder cleanse for you. There are many cleanses available

Anatomy of the Liver, Gallbladder, Stomach and Small Intestine



online and in health food stores for you to choose, just make sure you do your research and choose an effective cleanse.

Tips for Choosing the Right Liver and Gallbladder Cleanse to Perform

- Make sure you choose a L/G cleanse program which takes between 5-7 days to complete.
- Make sure organic or wild crafted herbs are used to soften the stones and prepare the liver and gallbladder for cleansing. (See effective liver and gallbladder cleansing herbs later in this section).
- Make sure Epsom salts are used to relax the gallbladder and bile ducts, allowing for easy passage of the softened, shrunken stones. This prevents a stone from becoming lodged in the bile duct which may create some discomfort and pain.
- Make sure the program requires you to drink 6-8 ounces of organic olive oil (usually on the last day) to contract and purge the liver and gallbladder of stored toxins and stones.
- Make sure the program includes dietary recommendations to assist in the cleansing process. (See my dietary recommendations which can be used with any cleanse you choose to perform).

How Toxic is Your Liver and Gallbladder?

Find out how healthy you're L/G are by taking the short test below. If you answer more than 10 questions "YES" then you definitely need to cleanse your liver and gallbladder.

Liver & Gallbladder Health Test				
YES	NO	QUESTION		
0				
		Do you run out of energy in the afternoon?		
		Do you suffer from occasional headaches?		
		Are you having less than 2-4 bowel movements daily?		
		Do you experience a mental fog more than 2x weekly?		
		Do you experience gas or bloating 1 or more times weekly?		
		Is it hard for you to stay in a good mood?		
		Do you get irritable from time to time?		
		Do you feel angry from time to time?		
		Do you have muscle aches, and stiffness?		
		Do you eat meat, sugar, fried foods and carbohy-		
		drates?		
		Do you drink less than 1/2 gallon of purified water daily?		
		Do you have problems controlling your weight?		
		Do you exercise less than 3x weekly?		
		Do you suffer from allergies or sinus problems?		
		Do you have bad breath or body odor?		
		Do you have brown spots on your skin or age spots?		
		Are you currently suffering from any health prob- lems?		
		Are your emotions often on a "roller coaster"?		
		Is your skin broken out or blemished in any way?		
		Does your skin or do your eyes have a yellowish tinge?		
		Do you have occasional abdominal pain?		
		Do you have curved or whitish appearance of nails?		
		Do you bruise easily?		
		Do you experience occasional depression?		
		Do you experience right upper abdominal pain over 1x monthly?		

	Are you over 40 years of age?
	Do you drink alcohol more than 2x weekly?
	Do you frequently feel "stressed out"?
	Do you have trouble "getting going" in the morning?

More Common Questions and Answers You Should Know About Liver and Gallbladder Cleansing

Q. Can I perform a L/G cleanse if I do not have a gallbladder?

A. If you do not have a gallbladder, the liver has to work twice as hard and can thus accumulate twice as many stones. L/G cleansing is highly recommended to help support individuals without gallbladders.

Q. Will I experience any harmful symptoms during or after my L/G cleanse?

A. You may feel worse during and after cleansing than you did before you started it. The accumulation of toxic material must be processed to be removed from the body. This can include minor physical symptoms caused as the toxins are further metabolized or oxidized.

The most common symptoms include: fatigue, headache, minor rash, lack of mental clarity, joint or muscle ache, irritability, difficulty sleeping (or sleeping too much), or mood swings. Some people experience multiple symptoms while others have one or none. These symptoms are only temporary and will go away in 2 to 3 days as the body naturally expels these toxins.



Multiple Gallstones

Q. What will come out of me?

A. Usually the first cleanse will purge over 100 stones from the liver and gallbladder respective-ly. These stones can range in size from very tiny sand-like granules to the diameter of a quarter. The

stones will most likely be mixed in with your fecal matter and may be difficult to distinguish. Of course, many other types of toxic material trapped in the liver, gallbladder, and intestines can exit the body and may be more difficult to identify.

Q. How will I know when I'm detoxified?

A. Everyone's results differ depending on their diet, exercise patterns, and age as well as physical and emotional stress levels. Some people will notice foul smelling bowel movements in the initial stages of cleansing. Over time, there should be a noticeable decrease in foul-smelling bowel movements. However, the liver and gallbladder are never 100% clean since their intended function is to metabolize toxic and potentially toxic material.

In terms of cleansing, most people require a minimum of three L/G cleansing sessions followed by periodic cleanses once or twice per year for maintenance. One of the best suggestions is to judge from the lessening of your previous health condition. Many previous symptoms you may have had before cleansing will simply resolve spontaneously after the second or third cleanse, while others may take six or seven consecutive cleanses or more and require the identification and resolution of other factors, i.e. supplementation, external environment, emotional trauma, spinal/nerve damage, etc.

Q. Why are Epsom salts used for liver and gallbladder cleansing?

A. The magnesium in the Epsom salts relaxes the gallbladder and bile ducts, allowing for easy passage of the softened, shrunken stones. This prevents a stone from becoming lodged in the bile duct which may create some discomfort and pain.

Q. How will I feel after my first L/G cleanse?

A. Many people feel more energetic and experience an increased sense of wellbeing after the initial cleanse. If you feel worse, I strongly suggest that you need to continue with the cleansing process and perform a couple more cleanses. In addition, adopting a raw and organic diet and drinking only purified water along with plenty of rest may help you to feel better. Massage, organic detox foot pads and far-infrared saunas may also help to

eliminate toxins from the body.

Q. Can liver/gallbladder cleansing harm me in any way?

A. Hundreds of thousands of individuals have performed these and member that every person is different and may have underlying health issues requiring a doctor's supervision. Cleansing has a remarkable history of safety and should not cause any type of harm.

Q. What if a stone becomes lodged in my bile duct?

A. The first four days plus steps on the final day are designed to prevent this from occurring. In the very unlikely event you experience pain near the liver or right shoulder and feel that a stone may be lodged, you can repeat the dosage of Epsom salt and the olive oil mixture. In our experience, this has resolved the very few instances in which a person has reported that a stone may have been lodged.

What Are the Best Herbs For Cleansing The Liver and Gallbladder?

** All herbs should be Organic or Wildcrafted (Grown under Organic Conditions) to achieve the best results.

Borotutu Bark: The Borotutu Tree contains many benefits in its bark, making it a superb addition to any L/G cleanse program. It has been used by ancient herbal healers as a liver and gallbladder tonic as well as an overall digestive system balancer.

Chicory Root: Cultivated from the Nile River for thousands of years, Chicory Root has a long and well-documented history of assisting people with liver problems. In fact, documentation exists that ancient Romans used this herb to help cleanse the blood. Similarly, ancient Egyptians were known to consume Chicory Root in large amounts to aid in purifying the liver and the blood.

Dandelion Root: Dandelion is a perennial herb native to North America and Europe. You may consider dandelions a type of weed, but their roots

have been used for many years to aid the body's natural purification processes, which helps support optimal liver function. For people suffering from excess water in the liver, dandelion root can help to remove the water and improve normal liver function.

Greater Celandine: Greater Celandine is often used to assist with liver and gallbladder cleansing programs for various reasons directly and indirectly associated with these organs. In addition, Organic Greater Celandine is also frequently used to help minimize the accumulation of foreign particles in the liver.

Milk Thistle Seed: A number of studies suggest milk thistle seed supports optimal liver function. For example, milk thistle seed can promote the liver's natural ability to regenerate new tissue as wear occurs. Milk thistle seed even shows promise in stimulating the liver's ability to produce bile for improved digestive function.

Peppermint Leaf: Peppermint Leaf helps promote the natural flow of bile from your liver to your gallbladder. The oil found in Peppermint (a hybrid of watermint and spearmint) also aids with the overall digestive process. As such, peppermint leaf can help



keep your liver in optimal working order and allows for it to function more effectively.

Turmeric: Offering strong antioxidant effects, turmeric helps remove toxins from the body. As a result of this antioxidant effect, your liver does not have to work as hard to break down toxins and keep your body healthy.

Yellow Dock Root: Yellow dock root aids in eliminating foreign substances that can overburden the liver and gallbladder.

Chanca Piedra: With the recent "discovery" of this well-known Amazon rainforest plant, healthcare practitioners have acquired a powerful natural ally in helping to maintain optimal bladder, kidney, gallbladder, and liver

health. Chanca Piedra is traditionally thought to promote the liver's normal detoxification efforts for purging harmful substances.

What Should I Eat While Performing a Liver and Gallbladder Cleanse?

BREAKFAST

Eat liver and gallbladder supporting organic fruits each morning while cleansing.

These include: Watermelon, papaya, kiwi, plums, pears, apples, cherries, figs, and grapefruit. Choose only one of the fruits above and eat as much as you like between 8 and 10 am. Do not mix the fruits however. If you cannot find fresh fruits, substitute with organic frozen fruit. I recommend using watermelon if it is available due to its high glutathione content which helps the liver detoxify.

LUNCH AND DINNER

Eat fresh vegetables, homemade vegetable soups, or salads containing liver and gallbladder detoxifying vegetables such as artichoke, asparagus, carrots, beets, broccoli, cabbage, kale, brussels sprouts, garlic, spinach, romaine lettuce, onions, and cauliflower.

Snack Option 1:

Organic Avocados, Organic Lime or Lemon, and Sea Salt: Eat one or two organic avocados. Season with sea salt and fresh lime or lemon juice to taste. Avocados help the body produce glutathione, which is necessary for the liver to detoxify harmful toxins. Recent studies indicate improved liver health with the regular consumption of avocados.¹⁶³

Snack Option 2:

Eat 8 ounces of raw organic walnuts. Walnuts contain the amino acid arginine, which is necessary to help the liver detoxify ammonia. Walnuts are also high



in glutathione and omega-3 fatty acids, which support normal liver detoxification. Make sure you chew the nuts well (until they are lique-fied) before swallowing.

Snack Option 3:

Water Meal—If you are not hungry or you feel that you can fast through the afternoon, drink as much distilled water as you can. For every 32 ounces of water you drink during the day, add 2 teaspoons of Organic Apple Cider Vinegar.

Dr. Group's Organic Liver/Gallbladder Soup: Try this soup as often as you wish, but especially the day before or the last day of cleansing to maximize the liver's ability to detoxify and cleanse, I chose a combination of foods which are high in naturally occurring sulphur and glutathione. Sulphur helps the liver detoxify harmful chemicals. The ingredients in the liver gallbladder soup include onions, carrots, garlic, beet, turmeric, and oregano. The combination of these foods will help your liver purge toxins during the cleansing process. Other liver and gallbladder detoxifying foods are artichoke, asparagus, broccoli, cabbage, kale, brussels sprouts, and cauliflower which may also be added to the soup if you wish.

Dr. Group's Organic Liver/Gallbladder Soup

- 1 Organic Beet–Chopped
- 2 Organic Carrots–Chopped
- 10 Organic Garlic Cloves–Minced
- 1/2 Organic Onion–Chopped
- 1 Teaspoon Organic Himalayan Sea Salt
- 1/2 Teaspoon Organic Turmeric
- 1/2 Teaspoon Organic Oregano

Pour 32 ounces of purified water into a soup pot. Add all of the ingredients to the water. Bring to a boil, reduce heat, and then

simmer on low heat for one hour. Eat this soup for your lunch meal. After your meal, refrigerate and save the remaining portion of your soup for tomorrow's lunch meal.

A Few Extra Tips:

- Try your best to avoid drinking coffee, milk, alcohol, bottled juices, or soft drinks during your L/G cleanse. These liquids will decrease the effectiveness of the liver and gallbladder cleanse and add more toxins to the body. For optimal results, drink only distilled water during your cleansing program.
- It is best to begin your liver and gallbladder cleanse on a Tuesday or Wednesday so the last day falls on a Saturday or Sunday. This way you will be at home in a relaxing setting and near a bathroom.
- The best results come with repetition. You will just be scratching the surface of years of accumulated toxins with only one Liver and Gallbladder Cleanse. I usually recommend you repeat the Liver and Gallbladder Cleanse three times in a row with a break of five to ten days between each cleanse or however long your natural healthcare practitioner suggests.
- If you are still experiencing symptoms after your third flush, this may be a sign you need additional cleanses or the cleanse you performed was not that effective due to low quality products. The most I have heard of someone completing is twenty back-to-back L/G Cleanses before their symptoms were significantly reduced.

STEP 3

Parasite (Harmful Organism) Cleansing

It's best to start this cleanse after completing your second Liver and Gallbladder Cleanse. This step will take six weeks to complete and can be performed in conjunction with additional Liver/Gallbladder Cleanses, Chemical and Heavy Metal Cleansing, and The Green Living Cleanse.

NOTE: Although I recommend performing this cleanse after the

Colon Cleansing and second L/G Cleanse, this cleanse can also be performed by itself at any time.

This cleanse is very easy and takes less than one minute per day to perform. You only need to follow the suggested use of a good parasite cleansing supplement everyday for six weeks. The lifecycle of these harmful organisms, from eggs to full adults, is approximately six weeks. For this reason, it is necessary to continue cleansing for the full cycle. There are no side effects or dietary changes needed when performing this cleanse.

As I noted in Chapter 10, large portions of the population have harmful organisms (parasites) living in their bodies without being aware of it. You can acquire organisms due to many factors such as poor hygiene, consuming unclean produce or undercooked meats, destructive environmental factors, and drinking unsanitary water. Thus, a variety of invaders can be living in your body unknown by you. Such problems can manifest with subtle symptoms that are easily dismissed but can make you quite ill. Changes in skin color, rashes and lesions, changes in bowel habits, an itchy anus, and other signs could be indicative of an invasion by these harmful organisms.

Many people who complete a Harmful Organism Cleanse are amazed at the outcome. You can physically see the result as your waste may begin to include these "unwanted guests" during the cleansing process. This cleanse helps flush your system of these harmful organisms. It works by helping to create a hostile environment that discourages these invaders by introducing organic and wildcrafted herbs into your body without any harmful effects.

What are the Best Herbs and Products for Cleansing Parasites (Harmful Organisms) from Your Body?

**All herbs should be Organic or Wildcrafted (Grown under Organic Conditions) to achieve the best results. They are twice as potent as standard herbs and are grown in a clean, toxinfree environment and should be used whenever possible.

1. Organic Black Walnut Hull (From Green Hull)

One of the strongest and most versatile herbs for removing parasites, the kernel and green hull are the most potent parts of the black walnut to pro-

mote parasite cleansing of the body. The high tannin content of the green hull is primarily responsible for the walnut's beneficial properties. Other constituents such as juglandin, juglone, and juglandic acid are also involved in the purging process. Some research suggests black walnut can oxygenate the blood, which also helps create a hostile environment to parasites. The green husk also contains organic iodine, which possesses antimicrobial properties assisting your body in the cleansing of harmful parasites.

2. Organic Male Fern Root

Researchers have determined that male fern root contains the compounds filicin, filmarone, and oleoresin, which help establish an environment toxic to a broad range of parasites in your body. From Greek antiquity down to the present day, male fern has been recommended for expelling tape-



worms and other harmful organisms from the body

3. Organic Clove

Clove bud is considered one of the best herbs for killing parasite eggs, and it also acts as a powerful fungicide.

4. Organic Wormwood

References to wormwood date back to 1600 BC in Egypt. Historically, wormwood has been used as an anti-parasite herb. Wormwood creates an extremely hostile environment for parasites, and it also promotes healthy digestive processes such as increasing liver and gallbladder secretions.

5. Organic Fresh Water Diatomaceous Earth (DE)

The razor sharp edges of the diatoms in diatomaceous earth discourage parasitic colonization of the intestinal tract. These sharp edges slice tiny holes in the parasites' outer shells, causing them to lose vital fluids and die. This natural substance helps the body fight parasites without chemicals. DE won't harm beneficial probiotic organisms in the bowel, and ingestion of diatomaceous earth is not toxic to mammals.

6. Organic Kamala

Kamala has been traditionally used to eliminate intestinal and bloodborne parasites. It is especially useful for eliminating tapeworms and roundworms and known to act quickly and effectively.

7. Organic Grapefruit Seed Extract

A botanical extract derived from the seeds of wildcrafted or organic grapefruit, the active ingredient (citricidal) of grapefruit seed extract can safely and effectively kill harmful pathogens. Citricidal can also help create an unwelcoming environment for parasitic invaders.

8. Organic American Wormseed (Chenopodium)

Derived from the seeds and other aboveground parts of wormseed, Chenopodium is an excellent ingredient for any product used to promote a healthy internal environment. Before being popularized by the medical establishment in America during the nineteenth century, American wormseed was frequently used by Na-



tive Americans to support digestive health. Wormseed is also said to have properties for removing harmful intestinal organisms that cause spasms within the colon wall. Wormseed contains up to ninety percent ascaridol—an ingredient found to be useful for discouraging parasites.

9. Organic Oregano Oil

The subject of numerous academic studies, oregano oil contains multiple ingredients that are toxic to harmful microorganisms. For example, a compound found in this healthful oil (carvacrol) provides potent anti-microbial effects, especially for bacteria, and yeast such as Candida albicans.

10. BreviBacillis laterosporus B.O.D. Strain (Probiotic)

This helps maintain a healthy colon and populates the intestines with beneficial bacteria. Latero-Flora[™] (a high quality probiotic containing this strain) has shown incredible effectiveness for easing gastrointestinal symptoms and food sensitivities while also enhancing digestive function. This product is also highly effective for eliminating Candida from the digestive tract.

11. Bacillus coagulans (Probiotic)

Previously known as Lactobacillus sporogenes, Bacillus coagulans is an-

other very effective probiotic that helps the body restore the natural balance of micro-organisms in the intestinal tract.

Tips for Choosing the Best Products for Your Parasite Cleanse

- Make sure you choose a parasite cleansing product which takes 6 weeks to complete.
- Make sure organic or wild crafted herbs are used in the formula containing as many of the herbs I have listed above.
- Make sure you also take good probiotic supplements like the ones I listed above in conjunction with your parasite cleansing herbs.
- Make sure you purchase from a reputable company with a doctor on staff who specializes in natural medicine and cleansing, or see your local natural health care provider for assistance.

STEP 4

Chemical and Heavy Metal Cleansing

The average person is bombarded daily with toxic chemicals and heavy metals. Once these dangerous substances enter the body, they can increase free radical production by as much as a million times. This can have deadly implications for our health, including the development of cancer, many other diseases, as well as generally poor health. Because these toxins can do so much damage, it's a good practice to cleanse your body of these harmful substances. The other phase of improving your health is to eliminate the sources of the toxins from your living environment and diet.

What Toxic Chemicals & Heavy Metals Affect My Health?

For your benefit and education, I have included the following list covering the more common toxic heavy metals and chemicals.

Common Toxic Metals

- Arsenic
- Aluminum
- Barium
- Beryllium
- Bismuth
- Antimony
- Asbestos
- Aspartame
- Acesulfame-K
- Acetone Peroxide
- Acrylamide
- Benzene
- Bisphenols
- Chlorine
- DDT
- Dioxins
- Fluoride
- Formaldehyde
- HCAs
- Insecticides
- Isopropyl Alcohol

- Cadmium
- Chromium Hexavalent
- Cobalt
- Copper
- Lead
- MSG
- Methyl alcohol
- Pesticides
- Persistent Organic Pollutants
- rBGH
- Nitrates
- Prescription Drugs
- Synthetic Vitamins
- Sodium Chloride
- Refined sugar
- High Fructose Corn Syrup
- Sucralose
- Saccharin
- VOCs
- Carbon Monoxide

- Mercury
- Nickel
- Tin
- Titanium
- Uranium
- Chlorofluorocarbons
- Perchloroethelyne
- Propane
- Radon
- Toluene
- Phthalates
- Xylene
- n-hexane
- ethyl ketone
- Phenol
- Ammonia
- Sodium Hydroxide
- Carbaryl
- Dichlorophene
- Chlordane

287 CHAPTER 11

How Do I Know If I Have Heavy Metals in My Body? Natural healthcare practitioners or chiropractors can check the buildup of heavy metals in your body by performing tests on your urine, hair or blood to determine your levels. Or you can test yourself at home. My recommendation is the MineralCheck[™] home testing kit that requires only a sample of your hair. The results of this test will be your baseline toxicity



level. You mail in your hair sample for evaluation and the results of this test will be sent to you in about 7 days. I have not yet found a reliable and cost effective home test for chemical residue.

To keep track of your progress while you detoxify your body, I recommend that you test your heavy metals levels every 30–60 days.

How Long Do I Need To Perform Chemical and Heavy Metal Cleansing?

Toxic chemical and heavy metal cleansing can take a minimum of 30 days, or up to 12 months. In most cases though, it takes longer than 30 days, so please be patient with your body. Since everyone is different it is hard to predict how long it will take to fully cleanse your system of stored chemicals and heavy metals. The length of your cleansing time depends on the levels that have accumulated in your body and your daily exposure to these harmful compounds as well as the condition of your immune system. Cleansing the body of chemicals and heavy metals should be done slowly to reduce the detoxification burden of the body. However, this cleanse is also very simple to perform and takes less than 2 minutes daily!

Common Questions and Answers You Should Know About Chemical and Heavy Metal Cleansing

Q. I noticed some rashes on my skin during the Chemical & Heavy Metal Cleanse—Is this normal?

A. When cleansing the body of chemicals and heavy metals you may notice minor changes in the skin because the skin is the largest detoxification organ. These skin changes are normal and are indicative of profound chemical shifts in the fluid systems of the body, indicating effective cleansing of these systems in the body. If you are experiencing itching or skin irritation I recommend taking two days off and then continuing with your cleansing until you complete the procedure. You may also want to reduce your dosage in half until skin irritation resolves. Drink plenty of purified water and exercise to sweat these toxins out and clear up the skin.

Q. Will I experience any side effects during the Chemical & Heavy Metal Cleanse?

A. During any type of advanced body cleansing you may experience a "Healing Crisis." This term describes a common phenomenon which may occur during the body's elimination of toxins. The cause of this is due to the accumulation of toxic material which must be processed before being removed from the body. Symptoms of a healing crisis may include: fatigue, headache, minor rash, lack of mental clarity, joint or muscle ache, irritability, difficulty sleeping (or sleeping too much), or mood swings. Some people experience multiple symptoms while most people experience no symptoms during cleansing. These symptoms are temporary and will usually subside within 1-10 days as the body naturally expels its toxins.

Q. Will I be able to go to work while performing the Chemical & Heavy Metal Cleanse?

A. The chemical and heavy metal cleanse is designed to slowly detoxify your body of harmful chemical residue and heavy metals that may have accumulated over time. In most cases you will not have any symptoms which would require you to make any changes to your daily routine.

Q. How will I know when my body is clean and the Chemical & Heavy Metal residue is gone?

A. Everyone's results differ depending on their diet, living environment, exercise patterns, and age as well as physical and emotional stress levels. A hair analysis can be performed before and after cleansing to monitor your progress. Also as your body becomes clean, negative health symptoms you may have had previously may disappear. This is why I recommend filling out a general health questionnaire (see pg. 346) before starting any

cleansing program and every 30-60 days while cleansing to monitor your results.

Q. Should I continue to take the Chemical & Heavy Metal Cleanse products after the initial cleanse?

A. I recommend that you continue on a maintenance program to help you achieve and maintain optimal health. In our opinion, a great number of adverse health conditions start by the absorption of chemicals and heavy metals from the intestinal lining and colon. That's where we get the term, "health begins in the colon."

What Are the Best Natural Products For Chemical and Heavy Metal Cleansing?

** All ingredients should be Organic or Wildcrafted (Grown under Organic Conditions) to achieve the best results.

Humic Acid: Bio-available humic acid-a complex colloidal molecule is used to help trap harmful chemicals and heavy metals in the body. Humic acid acts as an internal "detergent" to clean the bloodstream of hydrophobic compounds such as excess salts and lipids, and also provides organic minerals, such as magnesium and potassium, which are difficult to obtain through diet alone.

Fulvic Acid: Another powerful ingredient is fulvic acid which is derived from Humic substances. It's the natural byproduct of billions of microbial organisms found in special soil. Fulvic acid has properties that make it very beneficial to the detoxification process. It can bind with toxins like chemicals and heavy metals and transport them out of the body. Fulvic acid increases cell wall permeability which makes it easier to remove toxins from the cells. This also means that your cells can more readily use beneficial nutrients that are simultaneously introduced into your body.

Volcanic Zeolites (Clinoptilolite): Volcanic zeolites are a remarkable naturally occurring substance formed between layers of ash. Zeolites have the property of being able to attract and bind with chemicals and heavy metals because of their negative ion charge. They also have a crystalline form made of tetrahedral chambers, which can hold the toxic chemicals and heavy metals that they attract, and then transport them out of the body.

Cilantro Leaf: You may know cilantro as an ingredient in food preparation. If you haven't heard of it, organic cilantro is quite useful in heavy metal cleansing. It is a powerful substance for helping to loosen lodged heavy metals. It binds with them and works with other substances to transport them out of the body.

Agaricus Mushroom: These mushrooms give a powerful boost to the immune system. Their benefit comes from the fact that they contain Betaglucans which are very beneficial for naturally stimulating the immune system and promoting the natural growth of protective cells.

Alfalfa Leaf: Alfalfa leaf contains powerful nutrients such as vitamin K and calcium that can help restore depleted levels in the body. When you have an overload of toxic chemicals and heavy metals in your body, alfalfa also helps facilitate elimination via the bowel.

Nettles Leaf: Nettles leaf is a powerful stimulant for your intestinal system. It has natural diuretic properties. So, once the toxic chemicals and heavy metals ions have been immobilized from the tissue, the nettles leaf will help your body to expel them quickly.

Organic Detox Foot Pads: Detox Foot Pads contain powerful herbs and other natural substances that work gently while you sleep. They generate warmth as they stimulate the meridians and acupuncture points on the bottom of your feet. Stimulating the acupuncture points helps to direct energy to your body's systems and organs that have been weakened by diseases and chronic exposure to toxic chemicals and heavy

DE GOUPS DETOX FOOT PAD Based Pad Based Pad

metals. They are applied to the bottom of your feet before bed and in the

morning, you'll see the results of the toxins that were drawn from your body while you slept.

Simply peel off the foot pads to see that they're no longer white but dark brown, yellow, or gray in color, and hard and damp with the toxins they've collected. Over a period of time, depending on your body, you may see that when you remove the pads, they're not so squishy and discolored; this is a clear indication that your toxin load is being reduced.

The results are dependent upon several things including the strength of your immune system, and the efficiency of your elimination systems as well as your toxin load. Typically, the clearer and drier are your foot pads in the mornings, then the nearer you are to the close of the 30-day cleansing cycle.

Heavy Metals & Toxins Removed by Organic Detox Foot Patches		
 Aluminum 	• Fluoride	• Parasites
Antimony	• Formaldehyde	• PCBs
• Arsenic	• Gold	• Platinum
• Asbestos	 Isopropyl 	• Radioactive
• Barium	Alcohol	Materials
• Benzene	• Lead	• Stainless Steel
 Cadmium 	Mercury	• Thallium
Chlorine	 Methyl Alcohol 	• Tin
• Cobalt	• Mold	• Titanium
• Copper	• Nickel	• Uranium

Are All Detox Foot Pads A Scam?

I have recently been receiving many concerned e-mails and phone calls

regarding the effectiveness of detox foot pads. There are recent reports stating that ALL detox foot pads are a scam. I feel it is my duty to share with everyone my thoughts on this.

Why Should I Check Each Product?

These recent reports focus on one of many detox foot pads on the market called Kinoki Detox Foot Pads. As with many nutritional products and healthcare devices, there are good products and generic or bad copies of good products. Take for example Green Tea, Vitamin E, or even Calcium. Most green tea comes from China or India and may be contaminated with toxic pesticides, insecticides, arsenic (the number one cancer causing agent) and many other toxins etc.

Most of the Vitamin E used in supplements is synthetic and is actually toxic to the body.

And let's not forget about all of the calcium products on the market containing calcium carbonate which is nothing more than chalk, which may actually cause a calcium deficiency in the body.

The same is true for detox foot pads. Before believing everything we hear, we simply can't afford to generalize from the one to the whole when it comes to our health. Careful evaluation and research should be performed for each individual product. This research should include the way they are manufactured, the ingredients used during manufacturing in the product, and, most of all, the person or company promoting the product. This should be done before we make general allegations which incorporate all products as a whole.

The Danger of Less-than-Thorough Research

In the case of the Kinoki detox foot pads, I believe these articles and reports are correct and I applaud the writers for exposing the truth. However, one should not associate all detox foot pads with cheap generic versions that have no research backing them up. It's like saying all vitamins are a scam, if one synthetic vitamin supplement hurts someone or does not produce results.

We should always do our research carefully and not believe that all things are bad after one company's bad product is exposed in an article or TV broadcast. If you search online or in medical Journals you can find a negative report or article about every vitamin, mineral, prescription medication or healthcare device ever produced. Does that mean they are all bad?

What makes a good physician or product manufacturer is someone who is credible in their research, actually cares about the consumer's health, and one who uses the highest quality, proven ingredients anywhere in the world. I have personally used quality well-made Organic Detox Foot Pads and researched them over seven years and have received great results, especially with sleep disorders. I learned that there were many poorly produced detox pads on the market and people needed a product they could trust. So when using detox foot pads for chemical and heavy metal cleansing, use organic brands only.

How Do I Choose the Best Products for My Chemical and Heavy Metal Cleanse?

- Make sure the product is backed with a 100% satisfaction money back guarantee.
- Make sure organic or wild crafted herbs are used in the formula containing as many of the herbs as possible of those I have listed above.
- Make sure the product does not contain harmful fillers, binders or other toxic additives.
- Make sure you purchase from a reputable company with a doctor on staff who specializes in natural medicine and cleansing, or see your local natural health care provider for assistance.
- Make sure it assists your body in the safe removal of toxic chemicals and heavy metals.

How Do I Choose the Best Products for My Chemical and Heavy Metal Cleanse? (contd)

- Make sure it does not require taking time off from work or interrupting your daily schedule.
- Make sure it can be safely used on a regular basis to maintain a clean body and flush out chemical and heavy metal residue.
- Make sure it is GMO free, Halal and Vegan suitable, Kosher Certified and made in the USA.
- Make sure no animal testing was performed on the product.

What Are Other Methods for Chemical and Heavy Metal Cleansing?

Maintenance Suggestions for Chemical & Heavy Metal Cleansing

Using a regular maintenance dose of these products helps keep the body cleansed of chemical and heavy metal buildup. And you can reduce the need for maintenance dosing by following my suggested diet and by eliminating the sources of chemical and heavy metal toxins from your environment with my Green Living Cleanse.

What Should I Eat During the Chemical and Heavy Metal Cleanse?

You should always try to eat as healthy as possible. I recommend eating five small healthy meals daily (breakfast, mid-morning snack, lunch, mid-afternoon snack, dinner). Follow The GREEN Body Cleanse Diet for best results.

Other Tips for Chemical and Heavy Metal Cleansing

• As you may already know, your skin is your largest detoxifying organ.

Take advantage of this by using heat therapy, another name for Far Infrared Therapy (FIR). It can break down blood toxins for expulsion through sweat. The Far Infrared sauna's heat helps your body relieve stress, aid digestion and remove chemical and heavy metal toxins. The brand I recommend is TheraSauna[™].

• Your mercury fillings should be removed as soon as you can find a biological dentist who has experience removing the fillings. The danger from mercury fillings is that they emit mercury vapors that pour into your body, adding to your toxicity.

STEP 5

Green Living Cleansing-Necessities to cleanse your home and work of harmful toxins)

How do you Create a Healthy, Clean, and GREEN living environment? By eliminating toxins in your home and workplace! What if you could improve your health with just a few lifestyle changes? Would you consider it, even if it meant being GREEN? Well, you can. And being green is not lame, anymore. In fact it's cool. People from all walks of life are getting in on the act. After all, who doesn't want to live healthier, especially if they're living longer? Once you make the effort to reuse, reduce toxic consumption, and recycle, you can easily remove harmful substances from your home and work environment. There are many things in our home and work environment that put our health at risk. And there are some easy, natural ways to counter and eliminate the effects of these dangers.

And now for the GOOD News—There is always a solution for every situation! On the following page is an alphabetical list of GREEN, environmentally friendly resources I have researched for you and recommend you use to create a toxin free body and safe environment for your family. I have no financial ties to these companies.



GREEN LIVING NECESSITIES

Air Purification (Air Purification Systems and Filters)

Use a quality air purification system that incorporates UV, negative ions, and HEPA filter technology. Surround Air[™] and Way Healthier Home[™] are both excellent brands. Also, change your air conditioner filters regularly. I recommend changing the filters every month if you have pets and every other month if you do not.

Online Allergy Relief www.onlineallergyrelief.com 1 (800) 555-0755

Surround Air[™] www.surroundair.com 1 (888) 812-1516

Way Healthier Home™ Air Purifier www.mercola.com/forms/air_purifiers.htm 1 (877) 985-2695

Air Fresheners (Organic)

California Scents Original Spillproof Organic Air Fresheners www.californiascents.com

Antiperspirant (Organic or All Natural)

Deodorant Stones of America www.deodorantstones.com 1 (800) 279-9318 297

Tropical Traditions www.tropicaltraditions.com

Allergies

NAET[®] Allergy Elimination Technique www.naet.com (714) 523-8900

Aloe Vera Juice (Organic)

R PUR Aloe International® 18X Concentrate www.rpuraloe.com 1 (800) 888-2563

Apple Cider Vinegar (Organic)

Bragg[™] Organic Apple Cider Vinegar www.bragg.com 1 (800) 446-1990

www.globalhealingcenter.com

Solana Gold™ www.solanagold.com

Spectrum[™] www.spectrumorganics.com

Aromatherapy (Organic Essential Oils)

Liberty Natural Products www.libertynatural.com 1(800) 289-8427

Mountain Rose Herbs www.mountainroseherbs.com 1 (800) 879-3337

Baby Products (Organic)

www.hannaandersson.com

www.ourgreenhouse.com

www.organicbabywearhouse.com

www.organicbabyproducts101.com

Bedding (Organic)

EcoChoices Natural Living Store www.ecobedroom.com 1 (626) 969-3707

GREENCulture[™] www.greenculture.com

1 (877) 204-7336

Bread (Organic)

Alive and Well www.yahwehsaliveandwell.com 1 (386) 437-0020

Diamond Organics www.diamondorganics.com 1 (888) 674-2642

Heartland Mill www.heartlandmill.com 1 (800) 232-8533

Carpet (Organic Cleaning)

Naturell[®] Carpet and Upholstery Cleaning www.bio-techan.com 1 (800) 468-3971

Nirvana Safe Haven www.nontoxic.com 1 (800) 968-9355

Organic Compounds, Inc. www.organiccompounds.com 1 (800) 448-2933

Swedry[®] Carpet Cleaner www.swedry.com 1 (800) 379-2277

The Vacuum Center.com www.thevacuumcenter.com 1 (877) 224-9998 These Vacuums Suck www.thesevacuumssuck.com 1 (800) 248-1987

Cellular Phones (Radiation Protection)

Everyone should have an EMF protection device on his or her cellphone.

Safe Space Cellphone Protector www.globalhealingcenter.com/cell-phone-emf.php

Mercola Ferrite Beads www.mercola.com/forms/ferrite_beads.htm

TOOLS for WELLNESS[®] www.toolsforwellness.com/emf.html 1 (800) 456-9887

Chiropractic Resources

Learn about and find experienced chiropractors in your area.

American Chiropractic Association www.amerchiro.org 1 (800) 986-4636

International Chiropractic Association www.chiropractic.org 1 (800) 423-4690

Cleaning Products and Degreasers (Organic and Natural)

Citrasolv™ www.citra-solv.com 1 (800) 556-6785

GreenEarth® Cleaning www.greenearthcleaning.com 1 (816) 926-0895

Heather's Naturals & Organic Cleaning Products www.heathersnaturals.com 1 (877) 527-6601

Seventh Generation™ www.seventhgeneration.com 1 (800) 456-1191

Cookware (Non-Toxic)

Castiron Cookware www.castironcookware.com

Chef's Resource Silicon Bakeware www.chefsresource.com

Coffee (Organic Replacements)

Substitute store-bought coffee with natural grain coffee–a ground mixture of grains, nuts, dried fruit, and providing only natural flavors–or herbal blends.

Bambu[®] www.mehndiskinart.com/Bambu_Coffee_Substitute.htm 1 (250) 664-6483 Caffé Roma[™] www.cafferoma.com 1 (415) 296-7662 Pero[®] www.internaturalfoods.com/Pero/Pero.html 1 (973) 338-1499 Teeccino[®] www.teeccino.com 1 (800) 498-3434

Cooking Oil (Organic)

Mercola.com Coconut Oil www.mercola.com 1 (877) 985-2695

Olio Beato[®] Demarco Organic Oil www.organicoil.com 1 (888) 421-6546

Omega Nutrition www.omeganutrition.com 1 (800) 661-3529

Spectrum[®] Organics Cooking Oils www.spectrumorganics.com/?id=6 301

VeganEssentials www.veganessentials.com 1-866-888-3426

Wilderness Family Naturals www.wildernessfamilynaturals.com 1 (866) 936-6457

Cookware (Non-Toxic)

Castiron Cookware www.castironcookware.com

Chef's Resource Silicon Bakeware www.chefsresource.com

Le Creuset[®] www.lecreuset.com/usa/home.php 1 (877) 273-8738

Mercola Healthy Cookware

www.mercola.com

Dust Mites

(See Also "Bedding" and "Pillows" for dust mite free sources)

TheCleanbedroom.com www.thecleanbedroom.com

Mite-T-Fast[™] Allergen Detection System www.avehobiosciences.com/products.shtml 1 (866) 590-0972

Exercise

Cellercise[®] Rebounding www.cellercise.com 1 (800) 856-4863

JumpSport[®] www.jumpsport.com 1 (888) 567-5867

Far Infrared Saunas

www.globalhealingcenter.com

TheraSauna[™] Dry Infrared Health Sauna www.therasauna.com 1 (888) 729-7727

Flooring – Wood and Carpet (Toxin Free)

www.worldfloorsdirect.com

www.naturalhomeproducts.com

www.ecollo.com

Fluorescent Lighting (Natural Replacement)

www.LEDbulb.com (Best pricing) 1 (800) 339-7690

EcoLEDs www.ecoleds.com 1 (520) 232-9300

Full Spectrum Solutions www.fullspectrumsolutions.com 1 (888) 574-7014

Foods (Organic)

Shop at your local farmers' markets. All chain store or national supermarkets stock foods shipped in from distant suppliers. This means the fruit and vegetables are picked before they have ripened and matured to their full nutrient potential. Local farmers' markets, however, pick the food fresh and ripened and deliver it fresh every day or two.

> Jaffe Bros. Natural Foods www.organicfruitsandnuts.com 1 (760) 749-1133 LocalHarvestsm www.localharvest.org (831) 475-8150

Fungus/Yeast Remedies

Fungus Research www.nail-fungus-toenail.com 1 (512) 706-5657

Latero-Flora™ www.globalhealingcenter.com/probiotic-bacterium-supplement.php 1 (800) 476-0016

Gardening (Organic)

www.organicgardening.com

www.1stoporganicgardening.com

Genetically Modified Foods (GMO)

List of foods and brands containing GMO's

The True Food Network www.truefoodnow.org (415) 826-2770

Geopathic Stress (Natural Solutions)

Protection Solutions www.safespaceprotection.com

Heavy Metals (Test Kits)

MineralCheck™ www.globalhealingcenter.com

www.bodybalance.com/mineral/index.asp 1 (888) 891-3061

Osumex www.heavymetalstest.com 1 (905) 339-2686

Ion Foot Baths (for detoxification)

www.ioncleanse.com 1 (877) 315-8638

Ionic Oasis™, LLC

www.ionicoasis.com 1 (402) 806-0699

Laundry Detergent (All Natural)

Maggie's Pure Land™ Soap Nut Concentrate www.maggiespureland.com 1 (888) 762-7688

www.globalhealingcenter.com

Mold and Mildew Control

Use a dehumidifier to help clear moisture out of the air. If you live in a high humidity area, dehumidify the house at least twice a week. In Australia, Tea Tree Oil is commonly used in ventilation systems to control bacteria and mold growth. Also, have your home tested for mold spores, particularly if you live in a humid area. Use a high quality air purification system that includes UV, negative ions, and HEPA filter technology.

The Germicidal UV lamp is the most effective air purification method available for destroying microorganisms like viruses, bacteria, and fungi such as mold (See Also "Air Purification").

> IMS Laboratory, LLC. www.HomeMoldTestKit.com 1 (877) 665-3373

Paint (Organic/Non-Toxic)

Ecos™ Organic Paints www.ecosorganicpaints.com

Green Planet Paints[®] www.greenplanetpaints.com 1 (520) 394-2571

Real Milk Paint[®] www.realmilkpaint.com 1 (800) 339-9748

Pesticides and Insecticides (Organic)

Arbico Organic www.arbico-organics.com GREEN LIVING NECESSITIES

1 (800) 827-2847

Beyond Pesticides www.beyondpesticides.org 1 (202) 543-5450

Pharm Solutions Inc. www.organicpesticides.com 1 (805) 927-7400

Pet Supplies & Resources (Organic)

Only Natural Pet Store www.onlynaturalpet.com 1 (888) 937-6677

The Holistic Pet[®] www.theholisticpet.com 1 (888) 452-7263

Pillows (Organic Replacements)

TheCleanBedroom™ www.thecleanbedroom.com 1 (866) 380-5892

NaturalBedStore.com www.thenaturalbedstore.com 1 (800) 235-3433

Radiation (Detection Devices)

Use a detector such as the (Radalert[™] 100) to check the levels of radiation in your home and workplace.

Radalert™ 100 www.geigercounters.com/Radalert.htm (800) 818-3811

Tools for Wellness[®] www.toolsforwellness.com 1 (800) 456-9887

Raw Foods

www.rawguru.com

Salt (Natural Alternatives)

Replace table salt with natural Himalayan Crystal Salt or Celtic Sea Salt. These organic salt substitutes are natural (not processed by humans).

Himalayan Crystal Salt® www.himalayancrystalsalt.com 1 (866) 695-1300

www.globalhealingcenter.com/supplements

Celtic Sea Salt® www.celticseasalt.com 1 (800) 867-7258

Braggs[™] Liquid Aminos www.bragg.com 1 (800) 446-1990

Shampoo (Organic)

www.maxgreenalchemy.com

www.BurtsBees.com

www.saffronrouge.com

Smoking/Tobacco (Help for Quitting)

You simply MUST quit smoking! You may need a support group to help you so don't give up.

Foundation for a Smokefree America www.anti-smoking.org 1 (310) 471-4270

Quitnet[®] Quit All Together www.quitnet.com

The Stop Smoking Center www.stopsmokingcenter.net 1 (866) 674-2642

Soap (Organic)

E3™ Nourishing Soap www.globalhealingcenter.com/organic-skin-care 307

Herbaria™ Soap www.herbariasoap.com

Soap For Goodness Sake www.soapforgoodnesssake.com

www.organicfiji.com

Solar Equipment

www.wholesalesolar.com

www.offgridsolar.com

www.affordable-solar.com

Soy (Organic Sources)

Use organic fermented sources such as Natto (fermented soybeans), Tempeh, Tofu, Miso, or Tamari.

Eden[®] Organic www.edenfoods.com/store/product_info.php?products_id= 107580 1 (888) 424-3336

San-J International, Inc. www.san-j.com/product_list.asp?id=1 1 (800) 446-5500

SoyBoy[®] www.soyboy.com/index.htm 1 (585) 235-8970

Squatting Platform (for Proper Bowel Movements)

Lillipad™ lillipad.co.nz

Nature's Platform™ www.naturesplatform.com 1 (828) 297-7561

Sugar (Organic Replacements)

Replace refined sugars and artificial sweeteners (saccharin, neotame, acesulfame potassium, aspartame, and sucralose) with organic Agave Nectar[®], Xylitol[®], raw cane sugar, or locally grown unprocessed honey.

308

Agave Nectar www.madhavahoney.com 1 (303) 823-5166

www.globalhealingcenter.com

Aunt Patty's[®] Natural Foods & Ingredients www.auntpattys.com 1 (800) 456-7923

Organic Maple Syrup www.maplevalleysyrup.com 1 (800) 760-1449

YS Organic Bee Farm www.ysorganic.com 1 (800) 654-4593

Xylo-Sweet[®] All Natural Xylitol Sweetener www.xlear.com

1 (513) 898-1008

Sun Block—Sunscreen (All Natural)

www.uvnatural.com

Swimming Pools (for Chlorine-Free Filtration)

ECOsmarte® www.ecosmarte.com 1 (800) 466-7946

Tea (Organic Replacements)

Choice Organic Teas www.choiceorganicteas.com 1 (206) 525-0051

Numi Organic Tea www.numitea.com 1 (866) 972-6879

The Republic of Tea® www.republicoftea.com 1 (800) 298-4832

Toothpaste (Organic)

Find and use healthful alternatives to toxic commercial toothpaste and dental care products. I highly recommend the XyliWhite[™] brand–my personal favorite!

www.toothsoap.com

Jason® Natural Toothpaste www.jason-natural.com 1 (800) 434-4246

Peelu USA www.peelu.com 1 (800) 457-3358

Philips Sonicare® Toothbrushes www.sonicare.com 1 (888) 766-4227

Water Purification

LIFEIonizers[™] Alkaline Water for Life www.lifeionizers.com 1 (888) 688-8889

www.ecoloblue.com

Water Purification Systems www.globalhealingcenter.com

Water Testing: You can test your own water for contaminants with a home water test kit.

PurTest[®] Kits www.purtest.com (704) 821-3200

Watersafe[®] Home Test Kit www.globalhealingcenter.com/water-testing-kit.php I hope you will use this book as a guide for practicing the toxin reduction techniques I have provided. Preventing disease and regaining your health begins in the colon. Share this information with friends, family, and loved ones so they, too, can learn the secret to health.

If you have any questions, or you would like to speak with one of our award-winning Customer Service Representatives about your health concerns and cleansing programs, you can call our office any time toll-free at 1-800-476-0016.

Be sure to check out the resources for qualified health care practitioners, websites of interest, recommended reading and more. I wish you the very best in health, and I send you love, peace, happiness, and joy every day.





RESOURCES

313 Resources

HEALTHCARE PRACTITIONERS

The following alternative and natural medicine practitioners and holistic healers can work with you to determine the causes of your negative health conditions and provide knowledge and/or products to help alleviate them. You may have to perform a little research to see who is in your geographic area.

Block, Keith, M. D. Briggs, Scott, D.C. Brenna, Joseph Brodie, Douglas, M.D. Callebout, Etienne, M.D. Chopra, Deepak, M.D. Contreras, Ernesto, M.D. Cowden, Lee, M.D. Croft, Don Day, Lorraine, M.D. Diamond, John, M.D. Donovan, Patrick, N.D. Donsbach, Kurt, D.C. Flanagan, Patrick, Ph.D. Forsythe, James, M.D. Friedrichs, Dr. Kam, DC Goldberg, Burton Group, Jonathan, D.C. Hoffer, Abram, M.D. Horowitz, Sir Leonard G., M.D. Hudson, Tori, N.D. Jensen, Bernard, Ph.D. Keller, Helmut, M.D. Kern, Dr. Susan Labine, Bob

www.blockmd.com www.mtchirosolutions.com www.josephbrenna.com www.renointegrative.com (0203) 230 2040 www.chopra.com www.oasisofhope.com www.abeim.net www.ethericwarriors.com www.drday.com www.drjohndiamond.com www.pdonovan.com www.hospitalsantamonica.homestead.com www.phisciences.com www.drforsythe.com 1(936) 825-6365 www.burtongoldberg.com www.austindrx.com www.cancure.org/hoffer.htm

www.drlenhorowitz.com www.torihudson.com www.bernardjensen.org www.carnivora.com 1 (713) 859-9481 1 (480) 948-6756

314

Labriola, Dan, N.D. Lester, Mark	www.nwnaturalhealth.com www.thefinchleyclinic.co.uk
Lipton, Bruce, Ph.D.	www.brucelipton.com
Marcial-Vega, Victor, M.D.	www.marcialvegamd.com
McCabe, Ed	www.oxygenhealth.com
McGraw, Phil, Ph.D.	www.drphil.com
Mercola, Joseph, D.O.	www.mercola.com
Milner, Martin, N.D.	www.cnm-inc.com
Null, Gary, Ph.D.	www.gnhealth.com
Oz, Mehmet, M.D.	www.realage.com
Revici, Emanuel, M.D.	www.revicimedical.com
Rountree, Robert, M.D.	1 (303) 443-9590
Rubio, Geronimo, M.D.	www.amihealth.com
Schachter, Michael, M.D.	www.mbschachter.com
Simone, Charles, M.D.	www.drsimone.com
Taylor, Jack, D.C.	www.biotor.com
Taylor, Lawrence, M.D.	www.biomedicsinstitute.com
Stoff, Jesse, M.D.	www.drstoff.com
Walker, James R., D.N.H.	1 (334) 514-6950
Weil, Andrew, M.D.	www.drweil.com
Wright, Jonathan, M.D.	www.tahoma-clinic.com

315 RESOURCES

NATURAL HEALTH SERVICES, ORGANIZATIONS, AND PROMOTERS

The following organizations provide alternative healing strategies, products, and technologies to help you restore or achieve your optimal health.

Acupuncture.Com	www.accupuncture.com
Alternative Health Insurance Services	www.alternativeinsurance.com
Alternative Health News Online™	http://www.altmedicine.org/

American Association for Health Freedom

American Naturopathic Association PO Box 96503 #16313 Washington, DC 20090-6503 Fax (775) 227-9353

American Herbal Products Association

American Holistic Medical Association

Annie Armen Live™

AromaTherapy.com

Asset Protection.com (Rob Lambert)

Bajanor Obesity Center

Buteyko Breathing Recondition Technique

The Cancer Cure Foundation

Captured Light Distribution

CHIPSA Gerson Medical

Citizens for Health

Clinica IMAQ (Dr. Isai Castillo)

Cocoon Nutrition Scientific Breakthroughs for Radiant Health (Stephen Heur)

Conscious Media Network

Discount Juicers

DMSO.com

Dove Clinic for Integrated Medicine

www.freedom.net

www.ahpa.org

www.holisticmedicine.org

www.anniearmenlive.org

www.aromatherapy.com

www.assetprotection.com

www.bajanor.com

www.buteykointernational.com

www.cancure.org

www.whatthebleep.com

www.chipsa.com

www.citizens.org

www.drcastillo.com

www.cocoonnutrition.org www.consciousmedianetwork.com www.discountjuicers.com www.dmso.com www.doveclinic.com

Drucker Labs Carbon-Bond Organic Nutrition

Dynamic Chiropractic

Eden Health & Beauty (Emma Bland)

Edgar Cayce Research

Educate-Yourself.org

EMC² Energetic Matrix Church of Consciousness, LLC.

Environmental Dental Association (Layton, Grant H., D.D.S.)

Feng Shui Directory of Consultants and Schools™

Garden Organic

Gentle Wind Project

Harold Manner Clinic

Hay House, Inc. The Heartwork Institute The Hempest Holistic Dental Association Homeopathic Educational Services Intention Energy Group USA International Association for Oxygen Therapy (est. 1898) www.druckerlabs.com www.dynamicchiropractic.com

www.eden-healthandbeauty.co.uk www.caycecures.com

www.educate-yourself.org

www.energeticmatrix.com

www.laytondental.com

www.fengshuidirectory.com www.gardenorganic.org.uk www.gentlewindproject.org www.cancure.org/manner_clinic. html

www.hayhouse.com www.awakentheheart.org www.hempest.com www.holisticdental.org www.homeopathic.com www.intentionenergy.com 1 (208) 443-4319 oxytherapies@yahoo.com

Inversion Table Superstores Keep Smiling Kelowna Naturopathic Clinic (Swetlikoff, Lorne, N.D.) NaturalCures.com (Kevin Trudeau) Natural Awakenings Healthy Living Natural Fibers The Norwalk Juicer Organic Consumers Association Organic Trade Association OxyHealth Poly-MVA® Palladium Lipoic Complex[™] (Garnett, Merrill, M.D.) Price Chiropractic & Nutrition Center (Price, Patrick, D.C.) QualityHealth Quantum-Touch The Raw Food World Raw Guru The Rolf Institute of Structural Integration ROM-The 4-Minute CrossTrainer® Saunders-Matthey Cancer Prevention Coalition Sonic Bloom For The World Stella Maris Clinic

www.inversion-table-direct.com www.keepsmiling.com

www.natural-medicine.ca www.naturalcures.com www.naturalawakeningsmag.com www.natural-fibers.com www.norwalkjuicer.com www.organicconsumers.org www.ota.com www.oxyhealth.co.uk

www.polymva.com

www.drpatrickprice.com www.qualityhealth.com www.quantumtouch.com www.therawfoodworld.com www.rawguru.com

www.rolf.org www.fastexercise.com

www.stopcancer.org www.real-sonic-bloom.com www.stellamarisclinic.com

 Stem Enhance	www.enhancestemcellsnaturally.com
StopCancer.com (Wayne Graham)	, www.stopcancer.com
SunGazing.com	www.sungazing.com
Suzanne Somers	www.suzannesomers.com
Tetrahedron Publishing Group (Horowitz, Leonard G., M.D.)	www.tetrahedron.org
The Meatrix	www.themeatrix.com
Trader Joe's	www.traderjoes.com
USDA (Organic Program)	www.ams.usda.gov/nop/in- dexNet.htm
Webspirit New Age Spiritual Growth EBooks	www.webspirit.com
Westfall Foundation	www.westfallfoundation.org
Weston A. Prince Foundation	www.westonaprice.org
Whole Foods® Market	www.wholefoodsmarket.com
Yerba Prima Dry Skin Brushes	www.yerbaprima.com
YS Organic Bee Farm	www.ysorganic.com

Recommended Reading

Author	Title
Angell, Marcia, M.D.	The Truth About Drug Companies: How They Deceive Us and What to Do About It
Balch, Phyllis A., C.N.C	Prescription for Nutritional Healing – Fourth Edition

Recommended Reading

Author	Title
Batmanghelidj, E., M.D	Water Cures: Drugs Kill: How Water Cured Incurable Diseases
Bechamp, Antoine	The Blood and its Third Anatomical Element (1912)
Becker, Robert, M.D. and Gary Selden	The Body Electric—Electromagne- tism and the Foundation of Life
Bell, Fred, Ph.D.	Rays of Truth—Crystals of Light
Blume, David	Alcohol Can Be Gas!
Brennan, Barbara Ann,	Hands of Light—A Guide to Healing Through the Human Energy Field
Bryson, Christopher	The Flouride Deception
Philip S. Callahan	Paramagnetism: Rediscovering Na- ture's Secret Force of Growth
Ciaramicoli, Arthur, Ph.D. and Katherine Ketcham	The Power of Empathy
Covey, Stephen R.	The 7 Habits of Highly Effective People
Daniel, Kaayla T., Ph.D.	The Whole Soy Story
Day, Lorraine	AIDS—What the Government Isn't Telling You
Diamond, John, M.D. and W. Lee Cowden, M.D.	An Alternative Medicine Definitive Guide to Cancer

Recommended Reading

Author	Title
Emoto, Massaro	Messages from Water
Fitzgerald, Randall	The Hundred-Year Lie–How Food and Medicine are Destroying Your Health
Fried, Stephen	Bitter Pills: Inside the Hazardous World of Legal Drugs
Gordon, Richard	Quantum-Touch—The Power to Heal
Gustafson, Eric	The Ringing Sound–An Introduction to the Sound Current
Haley, Danie	Politics in Healing
Hay, Louise L.	You Can Heal Your Life
Horowitz, Sir Leonard G., M.D.	Healing Codes of the Biological Apocalypse
Jampolsky, Gerald, M.D. and Diane Cirincione	Change Your Mind, Change Your Life
Jarvis, DeForest Clinton, M.D.	Folk Medicine
Johnson, Julian	The Path of the Masters
Karp, Reba Ann	Edgar Cayce Encyclopedia of Heal- ing
Kelley, William D., D.D.S.	One Answer to Cancer with Cancer Cure Suppressed

321 Resources

Recommended Reading

Author	Title
Lewis, Stephen & Evan Slawson	Sanctuary–The Path to Conscious- ness
Ludwig, Art	The New Create an Oasis with Greywater: Choosing, Building and Using Greywater Systems
Megre, Vladimir	Anastasia Ringing Cedars of Russia
Moss, Ralph W., Ph.D.	The Cancer Industry
Myss, Caroline, Ph.D.	Anatomy of the Spirit
Orloff, Judith, M.D.	Dr. Judith Orloff's Guide to Intuitive Healing
Quillin, Patrick, Ph.D.	Beating Cancer with Nutrition
Robbins, Anthony	Unlimited Power: The New Science of Personal Achievement
Talbot, Michael	The Holographic Universe
Tracy, Brian	Time Power
Truman, Karol K.	Feelings Buried Alive Never Die
Walker, James R., D.N.H.	Holocaust American Style
Work, Rich (with Ann Marie Groth)	Awaken to the Healer Within

a

THE GREEN BODY CLEANSE

APPENDIX ILLUSTRATIONS

PART ONE

Figure I. Healthy Colon, Global Healing Center, Inc. © 2009, pg 5.

Figure II. Appendix. Global Healing Center, Inc. © 2009, pg 7.

Figure III. Anatomy of the Colon. Global Healing Center, Inc. © 2009, pg. 15.

Figure IV. Leaky Gut Syndrome. Global Healing Center, Inc. © 2009, pg. 18.

Figure V. Comparison of Healthy and Unhealthy Colons. Global Healing Center, Inc. © 2009, pg. 20.

Figure VI. Diverticula. Global Healing Center, Inc. © 2009, pg. 32.

Figure VII. Ulcerative Colitis Viewed During Colonoscopy. Released to Public domain, pg. 38.

Figure VIII. Colon Polyp Viewed During Colonoscopy. pg. 39.

Figure IX. Colon Cancer. Global Healing Center, Inc. © 2009, pg. 41.

Figure X. The Bristol Stool Chart. Global Healing Center, Inc.© 2009, pg. 47.

PART TWO

Figure I. Milk...Is It Really So Good?, Global Healing Center, Inc. © 2009, pg 82.

Figure II. Himalayan Sea Salt. Image licensed from IStock.com, Global Healing Center, Inc. © 2009, all rights reserved, pg 93.

Figure III. Empure Sugar Inc. Global Healing Center, Inc. © 2009, pg. 104.

- Figure IV. Smog trapped over Los Angeles. Image licensed from IStock.com, Global Healing Center, Inc. © 2009, all rights reserved, pg. 120.
- Figure V. Electron microscopic view of mold spore colony. Global Healing Center, Inc. © 2009, pg. 129.
- Figure VI. Pet Dander in Carpet. Global Healing Center, Inc. © 2009, pg. 131.
- Figure VII. Magnified View of a Dust Mite. Used with permission of Glen Needham PH.D, The Ohio State University, all rights reserved, pg. 131.
- Figure VIII. Benefits of Water in the Body. Global Healing Center, Inc. © 2009, pg. 136.
- Figure IX. 2001. United States Geological Survey-Arsenic concentration in U.S. Homes. Used with permission of U.S. Geological Survey 2009, all rights reserved, pg. 139.
- Figure X. Counterthink Cartoon. Used with permission of www.newstarget.com, all rights reserved, pg. 141.
- Figure XI. Vaccines- The Hidden Poison. Global Healing Center, Inc. © 2009, pg. 156.
- Figure XII. The Pressures of Modern Education. Global Healing Center, Inc. © 2009, pg. 160.
- Figure XIII. Mercury Dental Filling Vapors. Used with permission of David Kennedy DDS, all rights reserved, pg. 174.
- Figure XIV. Cellphones Transmit Intense Radiation. Used with permission of BIOPRO Technology, all rights reserved, pg. 183.
- Figure XV. The Modern Skyline of Disease. Global Healing Center, Inc. © 2009, pg. 185.
- Figure XVI. Consecutive Stages of Parasitic Infestation. Global Healing Center, Inc. © 2009, pg. 194.
- Figure XVII. Giardia Infestation. Global Healing Center, Inc. © 2009, pg. 197.
- Figure XVIII. Toxoplasma Infestation. Global Healing Center, Inc. © 2009, pg. 199.
- Figure XIX. Cyclospora Infestation. Global Healing Center, Inc. © 2009, pg. 200.
- Figure XX. Tapeworm Infestation. Global Healing Center, Inc. © 2009, pg. 201.
- Figure XXI. Roundworm/Pinworm Infestation. Global Healing Center, Inc. © 2009, pg. 203.
- Figure XXII. Hookworm Infestation. Global Healing Center, Inc. © 2009, pg. 205.
- Figure XXIII. Trichinella. Used with permission of Christian Gautier of Vernafilm, all rights reserved, pg. 206.
- FigureXXIV. Fluke Infestation. Global Healing Center, Inc. © 2009, pg. 206.
- Figure XXV. Candida Infestation. Global Healing Center, Inc. © 2009, pg. 207.
- Figure XXVI. E. Coli Infestation. Global Healing Center, Inc. © 2009, pg. 210.
- **Figure XXVII.** Example of Rampant Overgrowth of Clostridium within the Human Intestinal Tract. Used with permission of Gregory Ginsberg MD., all rights reserved, pg. 211.
- Figure XXVIII. Salmonella Infestation. Global Healing Center, Inc. © 2009, pg. 212.
- Figure XXIX. Benefits of Oxygen in the Body. Global Healing Center, Inc. © 2009, pg. 225.
- Figure XXX. Oxygen Colon Cleanser Breaking Down Toxic Buildup. Global Healing Center, Inc. © 2009, pg. 226.
- Figure XXXI. Enema Bag Kit. Used with permission of http://www.EnemaKit.com, all rights

reserved, pg. 250.

- **Figure XXXII.** Colon Hydrotherapy Room. Used with permission of International School for Colon Hydrotherapy, Inc., All rights reserved, pg. 254.
- Figure XXXIII. Lillipad[™]. Used with permission of http://lillipad.co.nz., all rights reserved, pg. 256.
- Figure XXXIV. Mini-Trampoline by ReboundAIR[™]. Used with permission of ReboundAIR., all rights reserved, pg. 258.
- Figure XXXV. Anatomy of the Liver, Gallbladder and Small Intestines. Global Healing Center, Inc. © 2009, pg. 261.

SPECIAL THANKS TO:

Sebastian Kaulitzki of Carbon Lotus. www.sciepro.com for original medical illustrations.

Jason Salvaggio, www.jasonsalvaggio.com, for comic illustrations.



b

THE GREEN BODY CLEANSE

BIBLIOGRAPHY

PART ONE

- 1 Statement for the Record of Alliance for Advancing Nonprofit Health Care. Committee on Ways and Means Web site.
- 2 Benefits of Minimally Invasive Procedures (MIP) for Appendectomy. Appendixinfo.com Web site.
- 3 Arhan P, Devroede G., Jehannin B., Lanza M., Faverdin C., Dornic C., Persoz B., Tétreault L., Perey B., and D. Pellerin. "Segmental colonic transit time." *Diseases of the Colon and Rectum*. Vol. 24, Issue 8. (625-9). Pub. Nov/Dec. 1981. Online. Accessed: 10 July 2007. Available: www. ncbi.nlm.nih.gov/sites/entrez?cmd=search&db=pubmed (PMID=7318630).
- 4 Rao S. Constipation: Evaluation and Treatment of Colonic and Anorectal Motility Disorders. *Gastroenterology Clinics of North America*. September 2007; 36(3): 687-711.
- 5 Constipation. National Digestive Diseases Information Clearinghouse (NDDIC) Web site. http://digestive.niddk.nih.gov/ddiseases/pubs/constipation/. NIH Publication No. 07-2754. July 2007.
- 6 Case Studies; Pharmaceutical Gastroenterological Drug. Omega Group Web site. http://www. omegans.com/04a-sciences.html.
- 7 Updates and Information on Cancer. PolyMVA Web site. http://www.polymva.org/infocancer. htm. 2009.
- 8 Gibson, PR. Crohn's disease: Increased gut permeability in Crohn's disease: is TNF the link?. Gut. London, UK: BMJ Publishing Group LTD. (53)1724-1725: 2004.
- 9 Ogden CL, Carroll M, McDowell M, et al. Obesity Among Adults in the United States No Statistically Significant Change Since 2003-2004. Centers for Disease Control; NCHS Databrief. No 1. 2007.

- 10 Prevalence of Overweight and Obesity Among Adults: United States, 2003-2004. Centers for Disease Control; NCHS Web site. http://www.cdc.gov/nchs/products/pubs/pubd/hestats/overweight/overwght_adult_03.htm. September 9, 2008.
- 11 DuPont Teflon fluoropolymer resins. DuPont Web site. http://www2.dupont.com/Teflon_Industrial/en_US/. 2009.
- 12 LeClere FB, Moss AJ. Prevalence of Major Digestive Disorders and Bowel Symptoms, 1989. Advance Data. Centers For Disease Control; HCHS. Number 212. http://www.cdc.gov/nchs/ data/ad/ad212.pdf. March 24, 1992.
- 13 Popp JW. Common GI Problems: Volume 2. The American College of Gastroenterology Web site. http://www.acg.gi.org/patients/cgp/cgpvol2.asp. 2009.
- 14 Digestive and Liver Disorders; Irritable Bowel Syndrome: What is irritable bowel syndrome?. University of Virginia Health System Web site. http://www.healthsystem.virginia.edu/uva-health/peds_digest/bowel.cfm. April 21, 2008.
- 15 Hungin AP, Chang L, Locke GR, et al. Irritable Bowel Syndrome in the United States: Prevalence, Symptom Patterns and Impact. *Alimentary Pharmacology & Therapeutics*; 21(11): 1365-1377. http://www.medscape.com/viewarticle/506173. June 22, 2005.
- 16 Commane DM, Arasaradnam RP, Mills S, et al. Diet, aging and genetic factors in the pathogenesis of diverticular disease. *World Journal of Gastroenterology*. 15(20): 2479-2488. May 28, 2009. PMCID: PMC2686906.
- 17 Aguilera P. Dang C, Harden E. Diverticulitis and Appendicitis in the Older Population: Current Clinical Strategies for Avoiding Misdiagnosis. Advanced Emergency Nursing Journal. Volume 23: Issue 3; 13-21. September 2001.
- 18 Hendrickson M, Naparst T. Abdominal surgical emergencies in the elderly. *Emergency Medicine Clinics of North America*. Volume 21: Issue 4; 937-969. December 2002.
- 19 Celiac Disease Facts and Figures. University of Chicago Celiac Disease Center Web site. http:// www.uchospitals.edu/pdf/uch_007937.pdf. 2008.
- 20 Celiac Disease Facts and Figures. University of Chicago Celiac Disease Center Web site. http://www.uchospitals.edu/pdf/uch_007937.pdf. 2008.
- 21 Celiac Disease Facts and Figures. University of Chicago Celiac Disease Center Web site. http://www.uchospitals.edu/pdf/uch_007937.pdf. 2008.
- 22 Disease Basics. The Foundation for Clinical Research in Inflammatory Bowel Disease. My IBD Web site.
- 23 Surgery for Crohn's Disease. Crohn's & Colitis Foundation of America Web site. http://www. ccfa.org/info/surgery/surgerycd. January 2009.
- 24 Cho JH. Inflammatory bowel disease: Genetic and epidemiologic considerations. *World Journal of Gastroenterology*. 14(3): 338-347. January 21, 2008. PMCID: PMC2679123.
- 25 Surgery for Crohn's Disease. Crohn's & Colitis Foundation of America Web site. http://www. ccfa.org/info/surgery/surgerycd. January 2009.
- 26 Colorectal Cancer Facts & Figures 2008-2010. American Cancer Society. No. 861708. http://

www.cancer.org/downloads/STT/F861708_finalforweb.pdf. 2008.

- 27 Colorectal Cancer Facts & Figures 2008-2010. American Cancer Society. No. 861708. http:// www.cancer.org/downloads/STT/F861708_finalforweb.pdf. 2008.
- 28 Colorectal Cancer Facts & Figures 2008-2010. American Cancer Society. No. 861708. http:// www.cancer.org/downloads/STT/F861708_finalforweb.pdf. 2008.
- 29 Colorectal Cancer Facts & Figures 2008-2010. American Cancer Society. No. 861708. http:// www.cancer.org/downloads/STT/F861708_finalforweb.pdf. 2008.
- 30 Colorectal Cancer Facts & Figures 2008-2010. American Cancer Society. No. 861708. http:// www.cancer.org/downloads/STT/F861708_finalforweb.pdf. 2008.
- 31 Andrews SJ, Heaton KW. Stool Form Scale as a Useful Guide to Intestinal Transit Time. University Dept. of Medicine Bristol Royal Infirmary, Bristol, UK. Scandinavian Journal of Gastroenterology & Abdominal Surgery; Volume 32(9) 920-924. September 1997.
- 32 ibid.
- 33 ibid.
- 34 ibid.
- 35 The Ringing Cedars of Russia. The Ringing Cedars of Russia Web site. http://www.ringingcedarsofrussia.org/cedar_nut_oil_information.php. 2008.
- 36 Lu Q, Arteaga J, Zhang Q, et al. Inhibition of prostate cancer cell growth by an avocado extract: role of lipid-soluble bioactive substances. *The Journal of Nutritional Biochemistry*, Volume 16, Issue 1; 23:30. January 2005.
- 37 Bragg Liquid Aminos. Bragg Web site. http://bragg.com/products/la.html.

PART TWO

- Picard, Andre. "Today's fruits, vegetables lack yesterday's nutrition." Public Health Reporter. Pub. 6 July 2002. Online. Accessed: 24 July 2007. Available: www.andrepicard.com/whatyoueat.html
- 2 MacRae R, Alden J. A Review of Canadian Food Safety Policy and its Effectiveness in Addressing Health Risks for Canadians: A Challenge Paper. http://www.pollutionprobe.org/Reports/ foodsafety.pdf. November 2002.
- 3 ISAAA Brief 35-2006: Executive Summary; Global Status of Commercialized/GM Crops:2006. International Service for the Acquisition of Agri-biotech Applications Web site. http://www. isaaa.org/RESOURCES/PUBLICATIONS/BRIEFS/35/EXECUTIVESUMMARY/default.html. 2006.
- 4 Wertheim M. Pharm Phresh: Frankenfoods II. LA Weekly Web site. http://www.laweekly. com/2002-10-10/columns/pharm-phresh. October 10, 2002.
- 5 Druker S. Why FDA Policy on Genetically Engineered Foods Violates Science and U.S. Law [transcript]. Alliance For Bio-Integrity Web site. http://www.biointegrity.org/fdaPMP.html. November 30, 1999.

- 6 Cummins R. Hazards of Genetically Modified Food and Crops: Why We Need a Global Moratorium. http://online.sfsu.edu/%7Erone/GEessays/hazardsGEfood.html.
- 7 What's for Lunch?: Focusing on What's Important When it Comes to Food Production. International Food Information Council Foundation Web site. http://www.ific.org/videos/upload/ Final-What-s-for-Lunch.pdf.
- 8 Pesticide Residues in Foods. Children's Health Protection; U.S. Environmental Protection Agency Web site. http://yosemite.epa.gov/OCHP/OCHPWEB.nsf/content/food_contam.htm. July 17, 2009.
- 9 Woodruff TJ, Axelrad J, Daniel A, et al. America's Children and the Environment: A First View of Available Measures. United States Environmental Protection Agency; Office of Children's Health Protection; Office of Policy, Economics and Innovation. EPA 240-R-00-006. December 2000.
- 10 ibid.
- 11 ibid.
- 12 Lu C, Toepel K, Irish R, et al. Organic Diets Significantly Lower Children's Dietary Exposure to Organophoshorus Pesticides. *Environmental Health Perspectives*; Volume 114, Number 2. February 15, 2006.
- 13 ibid.
- 14 Structure of the Codex Alimentarius Commission (CAC). World Health Organiztion Web site. http://www.who.int/foodsafety/codex/general_info/en/index3.html. 2009.
- 15 Prichard D. Hartzog R, Gamble SF, et al. Florida Cow-calf Management, 2nd ed. University of Flordia IFAS Extension Web site. http://edis.ifas.ufl.edu/AN121. 2009.
- 16 Cycocel [MSDS]. OHP, Inc., Mainland, PA; http://www.ohp.com/Labels_MSDS/PDF/cycocel_msds.pdf. June 14, 2006.
- 17 Cohen R. Milk A-Z. 2nd ed. Anaheim, CA: McMullen Argus Pub Inc; 2001.
- 18 Cotterchio M, Boucher BA, Manno M, et al. Red Meat Intake, Doneness, Polymorphisms in Genes that Encode Carcinogen- Metabolizing Enzymes, and Colorectal Cancer Risk. *Cancer Epidemiology Biomarkers & Prevention* (17) 3098. EPI-08-0341. November 1, 2008.
- 19 An HSUS Report: The Welfare of Animals in the Meat, Egg, and Dairy Industries. *The Human Society of the United States*. Washington, DC. http://www.hsus.org/web-files/PDF/farm/wel-fare_overview.pdf.
- 20 Choosing for Nature, Three Times a Day: The True Cost of Food. Sierra Club Web site. http:// www.sierraclub.org/sustainable_consumption/toolkit/choosing.pdf.
- 21 Vegetarianism and Farmed Animals; FAQ. Rocky Mountain Animal Defense Web site. http:// www.rmad.org/faq_veggy.html.
- 22 Dohoo IR, Leslie K, DesCoteaux L, et al. A meta-analysis of the effects of recombinant bovine somatotropin: 1. Methodology and effects on production. *Canadian Veterinary Medical Association*. October 2003; 67(4): 241-251. PMCID: PMC280708.
- 23 Robbins J. Diet for a New America. 3rd ed. Walpole, NH: HJ Kramer Pub. 1998:195.

- 24 Nierenberg D, Mastny L; Worldwatch Institute. *Happier Meals: Rethinking the Global Meat Industry*. Washington, DC: Worldwatch Paper 171, 2005.
- 25 Robbins J. Diet for a New America. 3rd ed. Walpole, NH: HJ Kramer Pub. 1998:195..
- 26 The Dark Side of Recycling. *Earth Island Journal*. Volume , No. 2. Berkeley, CA: Earth Island Institute Press. Spring 1990.
- 27 Mercola, J. "Newest Research On Why You Should Avoid Soy." Online. Accessed 31 July 2009. Available: www.mercola.com/article/soy/avoid_soy.htm
- 28 Jacobson MF. Press Conference on "Salt: the forgotten killer" [transcript]. Center for Science in the Public Interest Web site. http://www.cspinet.org/new/pdf/final_mj_salt_statement.pdf. February 24, 1995.
- 29 Sasaki S, Zhang X, Kesteloot H. Dietary Sodium, Potassium, Saturated Fat, Alcohol. and Stroke Mortality. Stroke. No. 26;783-789. 1995.
- **30** Samuels A. The Toxicity/Safety of Processed Free Glutamic Acids (MSG): A Study in Suppression of Information. Accountability in Research. Volume 6; 259-310. 1999.
- 31 McFarland L, Gilchrist M. Charles de Coti-Marsh's actual methods of treatment for overcoming arthritis. Applied Research Centre Health and Lifestyle Interventions Coventry University Web site. http://www.arthriticassociation.org.uk/pages/home_treatment/books_and_articles/ Charles_de_Coti-Marsh_-_an_appreciation_of_his_actual_methods_of_treatment.pdf. March 2009.
- **32** Anderson V. Carcinogen in Chips and French Fries. Lethal Food; Archaim Foundation Web site. http://www.archaim.org/lethal_food.php. 2007.
- **33** Wayne A. Microwave oven, The Hidden Hazards. *Law Giver*. David City, NE; The Christian Law Institute & Fellowship Assembly. 2000.
- 34 ibid.
- 35 Jacobson MF. Liquid Candy: How Soft Drinks Are Harming America's Health. Center for Science in the Public Interest Web site. http://cspinet.org/new/pdf/liquid_candy_final_w_new_supplement.pdf. June, 2005.
- 36 ibid.
- 37 ibid.
- 38 ibid.
- 39 Doehrman M. Marketing company brings business partners to schools. Colorado Springs Business Journal. November 14, 2003.
- 40 Duffy, W. Sugar Blues. Chilton Book Company, PA. Pub. 1975.
- **41** Sucralose: An Excellent Safety Profile; For All Your Patients. Splenda Web site. http://www.splendaprofessional.com/splendaprof/pages/safety.jsp. 2009.
- 42 Martini B. The Aspartame Scandal. Dorway[sic] to Discovery Web site. http://www.dorway. com/betty/. 2007.

- 43 ibid.
- 44 ibid.
- 45 ibid.
- 46 Jacobson MF. Liquid Candy: How Soft Drinks Are Harming America's Health. Center for Science in the Public Interest Web site. http://cspinet.org/new/pdf/liquid_candy_final_w_new_ supplement.pdf. June, 2005.
- 47 2001 National Household Survey on Drug Abuse. Chapter 3: Alcohol Use. U.S. Dept. of Health and Human Services Web site. http://www.oas.samhsa.gov/NHSDA/2k1NHSDA/vol1/chapter3.htm. 2001. June 16, 2008.
- 48 ibid.
- 49 ibid.
- 50 ibid.
- 51 Abbey A, Zawicki T, Buck PO, et al. Alcohol and Sexual Assault. *National Institute on Alcohol Abuse and Alcoholism. Alcohol Health and Research World.* Volume 25, Number 1. 2001.
- 52 2001 National Household Survey on Drug Abuse. Chapter 3: Alcohol Use. U.S. Dept. of Health and Human Services Web site. http://www.oas.samhsa.gov/NHSDA/2k1NHSDA/vol1/chapter3.htm. 2001. June 16, 2008.
- 53 Abbey A, Zawicki T, Buck PO, et al. Alcohol and Sexual Assault. National Institute on Alcohol Abuse and Alcoholism. Alcohol Health and Research World. Volume 25, Number 1. 2001.
- 54 ibid.
- 55 McFarland L, Gilchrist M. Charles de Coti-Marsh's actual methods of treatment for overcoming arthritis. Applied Research Centre Health and Lifestyle Interventions Coventry University Web site. http://www.arthriticassociation.org.uk/pages/home_treatment/books_and_articles/ Charles_de_Coti-Marsh_-_an_appreciation_of_his_actual_methods_of_treatment.pdf. March 2009.
- 56 Shannon S. Technology's Curse: Diet for the Atomic Age. Revised ed. Anchorage, AK; Earthpulse PR. November 1993.
- 57 Indoor air pollution and health. World Health Organization Web site. http://www.who.int/ mediacentre/factsheets/fs292/en/index.html. No. 292; June 2005.
- 58 ibid.
- 59 ibid.
- 60 Storage and Disposal of Paint Facts. Ohio Environmental Protection Agency Web site. http:// www.epa.state.oh.us/pic/facts/old/hhwpaint.html. August 1995.
- 61 Mercury Exposure from Interior Latex Paint -- Michigan. *Centers for Disease Control and Prevention, MMWR Weekly.* (39)8; 125-126. March 2, 1990.
- 62 Storage and Disposal of Paint Facts. Ohio Environmental Protection Agency Web site. http://

www.epa.state.oh.us/pic/facts/old/hhwpaint.html. August 1995.

- **63** Van der Hel O, Bueno de Mesquita H, Sandkuijl, et al. Rapid N-acetyltransferase 2 imputed phenotype and smoking may increase risk of colorectal cancer in women (Netherlands). *Cancer Causes and Control.* (14)293-298; 2003.
- 64 ibid.
- **65** Environmental Health and Safety: About Mold. Minnesota State University Moorehead Web site. http://www.mnstate.edu/ehs/Mold.htm. March 12, 2007.
- **66** Airborne Allergens: Something in the Air. U.S Dept. of Health and Human Services; National Institute of Allergy and Infectious Diseases. NIH Publication No. 03-7045; April 2003.
- 67 Munir A. Allergens in School Dust. I. The amount of major cat (Fel d I) and dog (Can f I) allergens in dust from Swedish schools is high enough to probably cause perennial symptoms in most children with asthma who are sensitized to cat and dog. *Journal of Allergy and Clinical Immunology*, 1067-1074; 2003.
- 68 Integrated Pest Management: for our environment, for our future. Integrated Pest Management Web site. http://www.ipmcenters.org/ipmsymposium09/IPM%20Program%2009%20to%20 print.pdf.
- **69** Airborne Allergens: Something in the Air. U.S Dept. of Health and Human Services; National Institute of Allergy and Infectious Diseases. NIH Publication No. 03-7045; April 2003.
- 70 CERCLA Priority List of Hazardous Substances. Agency for Toxic Substances & Disease Registry Web site. http://www.atsdr.cdc.gov/cercla/. January 9, 2008.
- 71 Arsenic in Drinking Water. Natural Resources Defense Council Web site. http://www.nrdc.org/ water/drinking/qarsenic.asp. February 12, 2009.
- 72 ibid.
- 73 Basic Information; Arsenic in Drinking Water. Natural Resources Defense Council Web site. http://www.epa.gov/OGWDW/arsenic/basicinformation.html. March 26, 2007.
- 74 ibid.
- 75 Yiamouyiannis J. Water Fluoridation and Tooth Decay: Results From the 1986-1987 National Survey of U.S. Schoolchildren. *Fluoride, Journal of The International Society for Fluoride Research.* Volume 23, No. 2; 56-67. April 1990
- 76 Materials Safety Data Sheet: Sodium fluoride MSDS. Science Lab.com Web site. http:// www.sciencelab.com/xMSDS-Sodium_fluoride-9927595. CAS: 7681-49-4. November 6, 2008.
- 77 Natural Benefits. Nursery, Purified Water with added Fluoride Web site. http://www.nurserywater.com/infants/bfeed.php. 2008.
- 78 ibid.
- 79 ibid.

- 80 Dunnick JK, Melnick RL. Assessment of the carcinogenic potential of chlorinated water: experimental studies of chlorine, chloramine, and trihalomethanes. J Natl Cancer Inst, 85:817-822. 1993.
- 81 Kanarek MS, Young TB. Drinking water treatment and risk of cancer deaths in Wisconsin. Environmental Health Perspectives. (46):179-186. PMCID: PMC1569039. December 1982.
- 82 Aragón TJ, Novotny S, Enanoria W, et al. Endemic cryptosporidiosis and exposure to municipal tap water in persons with acquired immunodeficiency syndrome (AIDS): A case-control study. BMC Public Health. BioMed Central Web site. http://www.biomedcentral.com/content/pdf/1471-2458-3-2.pdf. 2003.
- 83 Bottled Water: Pure Drink or Pure Hype?. Natural Resources Defense Council Web site. http:// www.nrdc.org/water/drinking/bw/exesum.asp.
- 84 ibid.
- 85 US National Center for Health Statistics. National Vital Statistics Report. Vol. 51, No. 5. Centers for Disease Control and Prevention Web site. http://www.cdc.gov/nchs/data/nvsr/nvsr51/ nvsr51_05.pdf. March 14, 2003.
- 86 ibid.
- 87 ibid.
- 88 ibid.
- 89 ibid.
- 90 Industry Overview: Pharmaceutical Manufacture and Sale; Industry Overview [Abstract]. Hoovers Web site. http://www.hoovers.com/pharmaceutical-manufacture-and-sale-/--ID_108--/free-ind-fr-profile-basic.xhtml. 2009.
- 91 ibid.
- 92 Research and Development in the Pharmaceutical Industry: A CBO Study. Congress of the United States Congressional Budget Office Web site. http://www.cbo.gov/ftpdocs/76xx/ doc7615/10-02-DrugR-D.pdf. October 2006.
- 93 Division of Bacterial Diseases (DBD): Heliobacter pylori and Peptic Ulcer Disease Myths. Department of Health and Human Services; Centers for Disease Control and Prevention Web site. http://www.cdc.gov/ulcer/myth.htm. September 28, 2006.
- 94 ibid.
- 95 Healthier Worksite Initiative: Mental Health Screenings. Department of Health and Human Services; Centers for Disease Control and Prevention Web site. http://www.cdc.gov/nccdphp/ dnpa/hwi/toolkits/mental_health_screenings.htm. May 22, 2007.
- 96 ibid.
- 97 Sauter S, Murphy L, Colligan M, et al. STRESS...At Work. National Institute for Occupational Safety and Health. NIOSH Publication No. 99-101. Centers for Disease Control and Prevention Web site. http://www.cdc.gov/niosh/docs/99-101/.

- 98 ibid.
- **99** ibid.
- 100 ibid.
- 101 Frezza EE, Wachtel MS, Chiriva-Internati M. Influence of obesity on risk of developing colon cancer. *Gut.* (56)7: 285-291. PMCID: PMC1856517. July 2007.
- 102 Arias E. National Vital Statistics Reports: United States Life Tables, 2004; Volume 56, No. 9. Centers for Disease Control and Prevention Web site. http://www.cdc.gov/nchs/data/nvsr/ nvsr56/nvsr56_09.pdf. December 28, 2007.
- 103 Gist GL, Burg JR. Methodology for Selecting Substances for the National Exposure Registry. Department of Health and Human Services; Agency for Toxic Substances & Disease Registry Web site. http://www.atsdr.cdc.gov/NER/chemsele.html.
- 104 Luckhurst BE, Prince ED, Llopiz J. Evidence of blue marlin (Makaira nigricans) spawning in Bermuda waters and elevated mercury levels in large specimens. *Bulletin of Marine Science*. Volume 79, No. 3; 691-704. November 2006.
- 105 ibid.
- **106** Toxic Substances Portal: Lead. Agency for Toxic Substances Portal Web site. http://www.atsdr. cdc.gov/substances/toxsubstance.asp?toxid=22. CAS ID#007439-92-1. February 1, 2009.
- 107 Duffus JH, Nordberg M, Templeton DM. Glossary of Terms Used in Toxicology, 2nd ed. International Union of Pure and Applied Chemistry, Chemistry and Human Health Division. Pure Applied Chemistry. Volume (79)7: 1153-1344. 2007.
- 108 Gofman JW. The Health Effects of Radiation: "There is no safe threshold" [transcript]. Synapse. Volume 38, No. 16. San Francisco, CA. June 20, 1994.
- 109 Reagan K. New Study Revives Old Debate About Cell Phones and Brain Tumors. Tech News World Web site. http://www.technewsworld.com/story/49703.html. March 31, 2006.
- 110 Bussieres AE, Ammendolia C, Peterson C, et al. Ionizing radiation exposure more good than harm?. The preponderance of evidence does not support abandoning current standards and regulations. *Journal of the Canadian Chiropractic Association*. (50)2; June 2006.
- 111 ibid.
- 112 Sait ML, Wood A, Sadafi HA. A Study of Heart Rate and Heart Rate Variability in Human Subjects Exposed to Occupational Levels of 50Hz Circularly Polarised Magnetic Fields. *Med Eng Phys* 21(5):361-369, 1999.
- 113 Coneff MA, et al., V. AT&T Corp. et al. United States District Court Western District of Washington at Seattle. Case 2:06-cv-0944-RSM; Document 197. May 22, 2009
- 114 Wireless Communications and Public Safety Act of 1999 (House); HR 438 IH. Library of Congress, THOMAS Web site. http://thomas.loc.gov/cgi-bin/query/z?c106:H.R.438.IH: February 2, 1999.
- 115 ibid.

- 116 Wiskemann A, Strum E, Klehr NW. Fluorescent lighting enhances chemically induced papilloma formation and increases susceptibility to tumor challenge in mice. *Journal of Cancer Research and Clinical Oncology.* Volume 112, No. 2; 141-143. October 1986.
- 117 Geopathic Stress. Dulwich Health Web site. http://www.dulwichhealth.co.uk/gs2.htm. 2003.
- 118 Parasitic Disease Information; Toxocariasis, Roundworm Infection (Zoonotic). Centers for Disease Control and Prevention Web site. http://www.cdc.gov/ncidod/dpd/parasites/toxocara/ factsht_toxocara.htm. November 5, 2007.
- **119** Busatti HG, Vieira AE, Viana JC, et al. Effects of metronidazole analogues on Giardia lamblia cultures. *Parasitology Research*. (102)1; 145-149. September 30, 2007.
- 120 ibid.
- 121 Bowels B, Coleman N, Jansen L. Epidemiology of Toxoplasmosis. Midwestern State University Web site. http://faculty.mwsu.edu/nursing/betty.bowles/toxoplasmosis.pdf. 2006.
- 122 Parasitic Disease Information; Toxocariasis, Roundworm Infection (Zoonotic). Centers for Disease Control and Prevention Web site. http://www.cdc.gov/ncidod/dpd/parasites/toxocara/ factsht_toxocara.htm. November 5, 2007.
- 123 Parasitic Disease Information; Pinworm Infection (Enterobiasis). Centers for Disease Control and Prevention Web site. http://www.cdc.gov/ncidod/dpd/parasites/pinworm/factsht_pinworm.htm. September 3, 2008.
- 124 Bowels B, Coleman N, Jansen L. Epidemiology of Toxoplasmosis. Midwestern State University Web site. http://faculty.mwsu.edu/nursing/betty.bowles/toxoplasmosis.pdf. 2006.
- 125 Redelings MD, Sorvillo F, Mascola L. Increase in Clostridium difficile-related Mortality Rates, United States, 1999-2004. Centers for Disease Control and Prevention; Emerging Infectious Diseases Online Web site. http://www.cdc.gov/EID/content/13/9/pdfs/1417.pdf. Volume 13, No. 9. September 2007.
- 126 ibid.
- 127 Fact Sheets: Foodborne Illness & Disease; Salmonella Questions and Answers. United States Department of Agriculture Food Safety and Inspection Service Web site. http://www.fsis.usda. gov/factsheets/salmonella_questions_&_answers/index.asp. September 20, 2006.
- 128 Reilly HJ. The Edgar Cayce Handbook for Health Through Drugless Therapy. Virginia Beach, VA: A.R.E Press; 2002: 1703-2.
- 129 Solana Gold Organics. Solana Gold Web site. http://www.solanagold.com/applecider.htm. 2001.
- 130 Bragg Organic Apple Cider Vinegar. Bragg Web site. http://www.bragg.com/products/acv. html.
- 131 Vinegars; Products. Spectrum Web site. http://spectrumorganics.com/?id=56#j130.
- 132 Galland L. Leaky Gut Syndromes: Breaking the Vicious Cycle. Foundation for Integrated Medicine Web site. http://www.mdheal.org/leakygut.htm. 2007.
- 133 Todar, K. "The Composition of Normal Flora." Todar's Online Textbook of Bacteriology. Pub.

2002. Online. Accessed 8 Nov 2007. Available: www.textbookofbacteriology.net/normalflora. html

- 134 Pelka, R., Jaenicke, C. and J. Gruenwald. "Impulse Magnetic-field Therapy for Migraine and Other Headaches: a Double-Blind, Placebo-Controlled Study." <u>Advances in Therapy</u>. Vol. 18, Issue 3. (101-9). Pub. May/June 2001. Online. Accessed 8 Nov 2007. Available: www.ncbi.nlm. nih.gov/sites/entrez?cmd=search&db=pubmed (PMID=11697020)
- 135 Case Studies; Pharmaceutical Gastroenterological Drug. Omega Group Web site. http://www. omegans.com/04a-sciences.html.
- 136 Duphalac product details page. Duphalac Web site. http://www.duphalac.com/professionals/ productinformationpro/productdetails/0,998,10310-2-0,00.htm.
- 137 Kristalose prescribing info [package insert]. CUMBERLAND PHARMACEUTICALS INC.,Nashville, TN; http://www.kristalose.com/kristalose-prescribing-info.pdf. June 2006
- 138 National Packaging Covenant MKII, Action Plan. Alphapharm Pty. Ltd., Glebe, QLD, Australia; http://www.packagingcovenant.org.au/documents/File/Alphapharm_AP_07_10.pdf. July 1, 2007.
- 139 Product Information: Drug Facts. Miralax Web site. http://www.miralax.com/miralax/hcp/ productinformation.jsp. 2009
- 140 Phillips' Milk of Magnesia. Phillips' Web site. http://phillipsrelief.com/milk_of_magnesia. html#active_inredients. 2009
- 141 The Ducolax range of products, Ducolax Milk of Magnesia. Ducolax Web site. http://www.dulcolax.com/com/Com/Main/Dulcolax/index.htm
- 142 Suppositories, Fleet Liquid Glycerin Suppositories. Fleet Web site. http://www.fleetlabs.com/ fleet_suppository_products.php?panel=1. 2009.
- 143 Rite Advice, Drug Information. Senna Tablet. Rite Aid Web site. http://www.riteaid.com/pharmacy/monographs/drug_search.jsf. 2009.
- 144 Organic Smooth Move SENNA. Traditional Medicinals Web site. http://www.traditionalmedicinals.com/smooth_move_products/product/3#. 2009.
- 145 ex-lax Regular Strength [package insert]. Novartis Corp., New York, NY; http://www.ex-lax. com/product-reg.shtml. 2009.
- 146 Senokot Tablets, Natural Vegetable Laxative Ingredient. Senokot Web site. http://www.senokot. com/html/product_guide/senokot_laxatives.asp. 2009.
- 147 Cascara Sagrada, 100 Vcaps 425 mg. Specs. Nature's Way Web site. http://www.naturesway. com/?pid=11300. 2008.
- 148 Swan Castor Oil USP [MSDS]. Vi-Jon Inc., Saint Louis, MO; http://www.vijon.com/data/resources/078.pdf. March 31, 2008.
- 149 Now Castor Oil, 16oz. Now Foods Web site. http://www.nowfoods.com/Products/ProductsAlphabetically/M003343.htm. 2009.
- 150 What is Constipation? Correctol Web site. http://www.correctol.com/.

- 151 Fleet, Stimulant Laxative, bisacodyl [package insert]. C.B. Fleet Co. Inc., Lynchburg, VA; http://www.phosphosoda.com/directions/bisacodylTablets_directions.pdf.
- 152 The Ducolax range of products, Ducolax Tablets provide gentle overnight relief from constipation. Ducolax Web site. http://www.dulcolax.com/com/com/Main/Dulcolax/index.htm
- 153 Gentlax* is a registered trademark of Purdue Pharma. Available: www.purdue.ca/main
- 154 Rite Advice, Drug Information. Gentlax Rite-Aid. Rite Aid Web site. http://www.riteaid.com/ pharmacy/monographs/drug_search.jsf. 2009.
- 155 Metamucil Fiber Powdered Drink Mixes. Our Products. Metamucil Web site. http://www. metamucil.com/metamucil-powdered-drink-mixes.php. 2009.
- 156 Benefiber Powder. Benefiber Web site. http://www.benefiber.com/products/benefiberPowdersOriginal.shtml. 2009.
- 157 Citrucel with SmartFiber Orange Mix varieties. Citrucel Web site. http://www.citrucel.com/ Ch2_varPowder.aspx. 2009.
- 158 Psyllium (Plantago ovata, Plantago isphagula). Medline Plus Web site. National library of Medicine, National Institutes of Health; http://www.nlm.nih.gov/medlineplus/druginfo/natural/patient-psyllium.html. February 1, 2008
- 159 Stimulant Laxatives. Medline Plus Web site. National library of Medicine, National Institutes of Health; http://www.nlm.nih.gov/medlineplus/druginfo/meds/a601112.html. February 1, 2009.
- 160 Stimulant Laxatives. Medline Plus Web site. National library of Medicine, National Institutes of Health; http://www.nlm.nih.gov/medlineplus/druginfo/meds/a601112.html. February 1, 2009.
- 161 Stimulant Laxatives. Medline Plus Web site. National library of Medicine, National Institutes of Health; http://www.nlm.nih.gov/medlineplus/druginfo/meds/a601112.html. February 1, 2009.
- 162 Borrelli F, Mereto E, et al. Effect of bisacodyl and cascara on growth of aberrant crypt foci and malignant tumors in the rat colon. 2001 Sep 7;69(16):1871-7. http://www.ncbi.nlm.nih.gov/ pubmed/11693267. PMID: 11693267.
- 163 Avocados Contain Potent Liver Protectants. Science Daily Web site. http://www.sciencedaily. com/releases/2000/12/001219074822.htm. December 20, 2000.

Index

A

Acid Fruits 63 Acupuncture 237 Air 119 **Biological Contaminants** 126 Indoor Air Quality 122 Alcohol 113 Alkaline Fruits & Vegetables 61 Aluminum 175 Analyzing Your Stool 48 Anatomy of the Liver, Gallbladder, Stomach and Small Intestine 261 Antibiotics 155 Appendix 6 Arsenic 138 Artificial Sweeteners 106 Aspartame 107 Sucralose 106 Ascending colon 16

В

Bacteria 209 Clostridium 209 E. coli 209 Salmonella 211 Benefits of Oxygen 225 Benefits of Water in the Body 136 Bentonite Clay 251 Bioengineering 74 Biorhythms 56 Bowel Transit Time 9 Breathing Exercises 234 Bristol Stool Scale 46

С

Cadmium 177 Caffeine 110 Candida 207 Cascara sagrada 249 Celiac Disease 33 Cell Phones and Cellular Towers 182 Chemical and Heavy Metal Cleansing 274 Chiropractic Adjustments 236 Chlorine 143 Coffee 110 Colon 15 What Causes the Colon to Malfunction 16 Colon Cancer 41 Colon Cleansing 218 6 Tips to Maximize Your Colon Cleanse 231 Common Questions and Answers About Colon Cleansing 239 What Should I Drink During the Colon Cleanse? 220 What Should I Eat During My Colon Cleanse? 229 Why Should You Use a Probiotic During Your Colon Cleanse? 227 Colon Health Self-Test 53 Colon Hydrotherapy 252 Colon Polyps 39 Colored Stools 50 Consecutive Stages of Parasitic Infestation 194 Constipation 25 Crohn's disease 36 Cyclospora 198

D

DDT 78 Descending colon 16 Diverticular Disease 31 Dr. Group's Colon Cleansing Cocktail 220 Dust Mites 131

E

Electromagnetic Field Radiation (EMF) 180 Elimination Routes 256 Enemas 250

F

Flukes (Flatworms) 206 Fluoride 140

G

Genetically Modified Organisms (GMOs) 73 Geopathic Stress 187 Giardia 196 Green Living Necessities 285 Green Stools 50

Н

Heavy Metals 169 Aluminum 175 Cadmium 177 Lead 176 Mercury 170 found in amalgam fillings 173 found in fish 171 Herbal Colon Cleansing 246 Himalayan Crystal Salt 93 Hookworms 204 Hormones 81 How to Eliminate Toxins from Alcohol 116 Artificial Sweeteners 109 Caffeine and Coffee 113 Dust Mites 132 GMO Foods 75 Heavy Metals 179 Meat and Dairy 88 Microwaved Food and Drinks 100 Mold and Mildew 128 MSG 96 Parasites 214 Pesticides 79 Pet Dander 130 Prescription Drugs 158 Radiation 188 Refined Sugar 105 Soy 90 Stress 165 Table Salt 94 Tobacco Smoke 126

VOCs 124 Water 149 White Flour 92 Human Body's Natural Biorhythms 56

I

Inflammatory Bowel Disease (IBD) 36 Crohn's Disease 36 Ulcerative Colitis 37 Irritable Bowel Syndrome 29

L

Laxatives 244 Bulk-forming laxatives 245 Osmotic 244 Stimulant laxatives 244 Lead 176 Leaky gut syndrome, 17 Liver and Gallbladder Cleansing 260

M

Massage 231 Mercury 170 found in fish 171 Microwaves 97 Milk 81 Mini-Trampoline 258 Mold and Mildew 127 Monosodium Glutamate (MSG) 94 Mucous 49

Ν

Non-Starchy Vegetables 59

0

Organochlorine 79

Ρ

Parasite (Harmful Organism) Cleansing 270 Parasites 193 Cyclospora 198 Flukes (Flatworms) 206 Giardia 196 Hookworms 204 Pinworms 202 Roundworms 202 Tapeworms 198 Toxoplasma 198 Trichinella 204 Persistent Organic Pollutants (POPs) 78 Pesticides 76 Pet Dander 129 Pinworms 202 Positive Emotions 235 Potential Daily Toxin Intake 21 Prescription Drugs 153 Psyllium 245

R

Radiation 180 from Cell Phones and Cellular Towers 182 from Home Electronics 185 from Geopathic Stress 187 rBGH 83 Rebounding 258 Rectum 16 Refined Sugar 102 Rendered food 85 Roundworms 202

S

Salt 92 Himalayan Crystal Salt 93 Table salt 92 Secret to Health 3 What is the Secret to Health 5 Why Has This Been Kept a "Secret"? 6 Senna 248 Sick Building Syndrome 133 Sigmoid colon 16 Sleep 236 Soy 89 Squatting 256 Starchy Vegetables 59 Stress 159 Subacid Fruits 63 Sucralose 106

Sweet Fruits 63 Symptoms of Parasitic Infection 195

T

Table salt 92 Tapeworms 198 The GREEN Body Cleanse 217 Step 1 218 Step 2 260 Step 3 270 Step 4 274 Step 5 284 The GREEN Body Cleanse Diet 55 Tobacco Smoke 125 Toxic Colon 25 Toxoplasma 198 Transverse colon 16 Trichinella 204

V

Vaccinations 156 Vertebral Subluxation Chart 163 Volatile Organic Compounds (VOCs) 123

W

Water 137 Arsenic in, 138 Chlorine in, 143 Fluoride in, 140 Making Your Own Toxin-Free Super Water 147 White Flour 90 White Stools 51

Y

Yellow Stool 52

The GREEN Body Cleanse

The GREEN Body Cleanse gives you research, statistics, charts, tips, recipes, diagrams, illustrations, facts, figures, even a little fun...and so much more!

Simple At-Home Solutions For:

- Reducing and eliminating toxins from your home, workplace, and especially your body
- The true Secret to Health and why this knowledge has been suppressed
- Restoring your body's natural healing powers
- Detoxifying your air and drinking water to avoid body poisoning
- Choosing and maintaining a healthful organic diet and lifestyle
- Preventing disease without harmful drugs or surgery
- The best organic green-living products and natural health supplements available anywhere
- The ultimate Oxygen Colon Cleanse, Liver/Gallbladder Cleanse, Harmful Organism Cleanse, and Heavy Metal Cleanse methods
- Tips for saving time, money, and the Earth's natural resources
- How to live a happy, rewarding, healthy, and (most importantly) a green life

With The GREEN Body Cleanse, You CAN find and follow the path to manifesting A GREEN Body, A GREEN Home, A GREEN Workplace, and A GREEN Life!

Dr. Edward Group is a Doctor of Chiropractic (DC), a Naturopathic Physician (ND), a Diplomat of the American Clinical Board of Nutrition (DACBN), and a Diplomat in American Board of Functional Medicine (DABFM). He has studied natural healing methods for over 20 years and now teaches individuals and practitioners all around the world the secret to health.

Live Green and Live Well!

"I want to help educate and heal the world, bring back good health, positive thinking, happiness, and love."-- Dr. Group

www.globalhealingcenter.com

www.thegreenbodycleanse.com







\$24.99

The GREEN Body Cleanse

SUPPLEMENTAL C

HOW TO CLEANSE YOUR BODY AND HOME OF HARMFUL TOXINS USING ORGANIC METHODS

101

Dr. Edward F. Group III DC, ND, DACBN, DABFM

WELCOME

To reactivate your self-healing mechanism, you must begin cleansing and purifying your body from years of toxic buildup. You also must eliminate the root cause of these toxins from your daily life and keep your body's natural elimination routes (sweating, urination, defecation, respiration, and menses in women) open and working effectively.

Below are the cleansing steps which have worked the best for me over the years in the order in which they should be performed. Please note that any of these cleanses can be performed individually at any time.

Dr. Group's Whole Body and "Green Living" Cleanse Steps:

Step 1: Fill out a Health Questionnaire to evaluate your health status. (also available at www.globalhealingcenter.com/general-healthquestionnaire.html)

Step 2: Perform the 7-Day Oxygen Colon Cleanse or the 6-Day Advanced Oxygen Colon Cleanse (recommended for best results). **Step 3:** Perform your first Liver & Gallbladder Cleanse

Step 3: Perform your list Liver & Galibiaa

Step 4: Rest for 5-10 days

Step 5: Perform your second Liver and Gallbladder Cleanse,

and start on your Harmful Organism Cleanse.

Step 6: Fill out the Health Questionnaire again to evaluate your progress.

Step 7: Rest for 5-10 days

Step 8: During this rest period, test yourself for heavy metal toxicity using the Mineral Check Test Kit.

Step 9: Perform your third Liver and Gallbladder Cleanse

Step 10: Rest for 5-10 days and fill out the Health Questionnaire again

Step 11: Perform the Chemical & Heavy Metal Cleanse

Step 12: Continue a maintenance serving size of Oxy-Powder[®] 2-3 times weekly to keep your intestines clean and prevent toxins from entering your body.

Step 13: Perform the "Green Living" Cleanse.

TABLE OF CONTENTS

HEALTH QUESTIONNAIRE	346
OXYGEN COLON CLEANSING	356-369
7-Day Oxygen Colon Cleanse	356
6-Day Advanced Oxygen Colon Cleanse	362
Overnight Colon Cleanse	367
OXY-POWDER MAINTENANCE	370
LIVER & GALLBLADDER CLEANSE	371
HARMFUL ORGANISM CLEANSE	378
CHEMICAL & HEAVY METAL CLEANSE	382
"GREEN LIVING" CLEANSE	388
DR. GROUP'S CLOSING STATEMENT	390

GENERAL HEALTH QUESTIONNAIRE

Today's Date: _____

Overall Well-Being

Consider Your Current Symptoms and Overall Sense	of Well-B	Being and
Answer:		
Do You Feel Healthy?	Yes	No
Do You Consider Yourself Happy?	Yes	No

List any negative health symptoms you're experiencing:

Do You Have Chronic Inflammation in Your Body?

If You Answer 3 or More Questions "YES" You May Have Chronic Inflammation.

Do you have elevated cholesterol or triglycerides?	Yes	No
Do you have numbness or tingling in your arms		
or legs?	Yes	No
Do you eat meat, commercially baked sweets,		
fried foods, or use vegetable oil daily?	Yes	No
Do you consume fish less than two times per week?	Yes	No
Do you have high blood pressure, asthma, or		
colitis?	Yes	No
Do you smoke?	Yes	No
Do you have gingivitis or periodontal disease, or		
not have regular dental cleansings and		
check-ups at least once every six months?	Yes	No

WHAT IS YOUR SCORE? ADD UP THE NUMBER OF "YES" AND "NO" RESPONSES:

Do You Have Poor Nutrition and Digestion?

If You Answer 4 or More Questions "YES" You May Have Poor Nutrition and Digestion.

Do you regularly include fast food in your diet		
(three or more times per week)?	Yes	No
Do you experience belching, bloating, or persistent		
fullness soon after eating, or do you experience		
excess gas often?	Yes	No
Do you experience heartburn or acid reflux two		
or more times per week?	Yes	No
Are you allergic to any specific foods?	Yes	No
Do you feel fatigued or lethargic after eating?	Yes	No
Do you commonly have bad breath or a bad taste		
in your mouth?	Yes	No
Do you use digestive aids such as laxatives,		
antacids, or acid-blocking drugs?	Yes	No
Do you often feel "older" than you should for		
your age?	Yes	No
Does your skin look sallow, gray, puffy, wrinkled,		
or aged?	Yes	No

WHAT IS YOUR SCORE? ADD UP THE NUMBER OF "YES" AND "NO" RESPONSES:

Do You Have Abnormal Blood Sugar Levels? Are You Pre-Diabetic or At Risk?

If You Answer 3 or More Questions "YES" You Could Have Abnormal Blood Sugar Levels.

Does your waistline extend beyond your hips or		
are you overweight?	Yes	No
Do you become tired or light-headed or do you		
feel the need to eat again just two or three hours		
after your last meal?	Yes	No
Do you eat dried beans e.g. pinto, navy, black,		
etc. less than three times per week?	Yes	No
Do you exercise less than three times each week?	Yes	No
Do you eat two or more servings of bread, pasta,		
candy,colas, or fruit juice a day?	Yes	No
Do you eat fewer than five servings of fresh, raw		

vegetables and fruits per day?	Yes	No
Do you have high blood triglyceride levels or suffer		
from hypertension?	Yes	No

WHAT IS YOUR SCORE?	
ADD UP THE NUMBER OF "YES" AN	D "NO" RESPONSES:

Do You Have Impaired Cellular/Mitochondrial Function?

If You Answer 3 or More Questions "YES" You May Have Impaired Cellular Function.

Are you frequently tired for no reason (especially		
around 3 PM)?	Yes	No
Do you have stiff and/or sore muscles (unrelated to		
recent exercise)?	Yes	No
Do you have poor stamina, shortness of breath, or		
feel exhausted after exercising?	Yes	No
Do you exercise less than two hours per week?	Yes	No
Have you ever been diagnosed with iron deficiency	/	
or do you have heavy menses (for women)?	Yes	No
Do you look older than your true age?	Yes	No
Have you ever been exposed to toxic chemicals		
or heavy metals?	Yes	No
WHAT IS YOUR SCORE?		

ADD UP THE NUMBER OF "YES" AND "NO" RESPONSES:

Exposure to Toxins-Is Your Detoxification Capacity Impaired?

If You Answer 4 or More Questions "YES" Your Body Needs Help to Detoxify.

Do you become physically ill when exposed to		
strong smells (perfume, auto-exhaust, cigarette		
smoke, etc.)?	Yes	No
Do you use chemical cleaners or solvents at		
home, at work, or in your hobbies?	Yes	No
Do you live in a house/apartment or work in an		
office less than 5 years old?	Yes	No

GENERAL HEALTH QUESTIONNAIRE

Do you have any amalgam (mercury) dental fillings? Are you prone to side effects from medications or supplements, or have you become more sensitive to the effects of alcohol or caffeine	Yes	No
(reduced tolerance)?	Yes	No
Do you have fewer than 2 bowel movements		
daily?	Yes	No
Do you smoke?	Yes	No
Do you have or have you ever had breast		
implants?	Yes	No
Do you have any pets, especially dogs, cats, birds,		
or other furred or feathered animals?	Yes	No
Do you wake up often during the night to urinate?	Yes	No

WHAT IS YOUR SCORE? ADD UP THE NUMBER OF "YES" AND "NO" RESPONSES:

Is Your Home and/or Work Environment Toxic?

If You Answer 4 or More Questions "YES" Your Home or Office Needs a "Health Makeover."

Do you have carpet in your home?		No
Do you vacuum less than 3 times per week?	Yes	No
Have you changed or cleaned your air filters in		
the last 30 days?	Yes	No
Do you routinely drink tap water?	Yes	No
Are your clothes and bedding washed in unfiltered		
city water?	Yes	No
Have you recently repainted your home on the		
inside?	Yes	No
Have you noticed any black spots or mold on your		
air vents or walls?	Yes	No
Do you clean your air vents fewer than 2 times		
a year?	Yes	No
Do you use chemical based cleaners in		
your home?	Yes	No
Do you use chemical fertilizers, insecticides, or		
pesticides?	Yes	No
If your home does not contain a quality air		

purification system, circle Yes.

No

WHAT IS YOUR SCORE? ADD UP THE NUMBER OF "YES" AND "NO" RESPONSES:

What is the Quality of Your Immune System Function?

what is the Quality of Tour Infinitione .		
If You Answer 4 or More Questions "YES" Your Immu worked.	ine Syste	m May be Over-
Do you catch colds or the flu easily?	Yes	No
Do colds, flu, or other infections tend to linger in		
your system more than 5 days?	Yes	No
Do you have a chronic cough, scratchy throat,		
sinus congestion, or excess mucous production		
making it necessary to clear your throat often?	Yes	No
Do you have seasonal allergies or known allergies		
to dust, animals, or mold?	Yes	No
Have you ever been diagnosed with an		
autoimmune disease?	Yes	No
Do you have dark circles under your eyes?	Yes	No
Do you have difficulty seeing at night, or do you		
have white spots on your fingernails?	Yes	No
Have you recently had any vaccinations,		
including flu shots?	Yes	No
Have you or anyone in your family served in the		
military in the last 15 to 20 years?	Yes	No
WHAT IS YOUR SCORE?		

WHAT IS YOUR SCORE? ADD UP THE NUMBER OF "YES" AND "NO" RESPONSES:

Is Your Liver Impaired by Your Emotions?

If You Answer 5 or More Questions "YES" Your Liver May Be Impaired.

Do you feel angry from time to time?	Yes	No
Are you agitated easily?	Yes	No
Do you have frequent mood swings?	Yes	No
Is it hard to stay in a good mood?	Yes	No
Do you run out of energy during the day?	Yes	No

Do you have brown spots on your skin or		
age spots?	Yes	No
Does your skin break out or is it blemished?	Yes	No
Are your emotions often on a "roller coaster"?	Yes	No
Do you later have to apologize for your bad		
moods to friends, family, co-workers, etc.?	Yes	No
Is there always "something wrong" in your life?	Yes	No
Have you ever been physically or sexually abused?	Yes	No
If you are upset, is it best not to talk to you about		
what's going on?	Yes	No
Do you get annoyed by the "fake" cheeriness		
of others?	Yes	No
Do these questions irritate you?	Yes	No

WHAT IS YOUR SCORE? ADD UP THE NUMBER OF "YES" AND "NO" RESPONSES:

Are Your Kidney and Urinary Systems Functioning Properly?

If You Answer 5 or More Questions "YES" Your Kidneys May Be Overworked.

in roo Answer 5 of More Questions TES Tool Mane	ys may L	
Do you have pain in your muscles and joints?	Yes	No
Have you had kidney or bladder infections in		
the last year?	Yes	No
Have you experienced ankle pain or swelling in		
the last year?	Yes	No
Do you have left shoulder pain?	Yes	No
Do your fingernails chip or break easily?	Yes	No
Do you have puffiness, "bags", or dark circles		
under your eyes?	Yes	No
Is your hair thinning?	Yes	No
Do you have frequent scalp irritations?	Yes	No
Do you have painful, harsh menstrual cycles?	Yes	No
Do you wake up often during the night to urinate?	Yes	No
Do you feel exhausted in the morning even after		
sleeping 8 or more hours?	Yes	No
Have you ever been diagnosed with thyroid		
problems?	Yes	No

WHAT IS YOUR SCORE? ADD UP THE NUMBER OF "YES" AND "NO" RESPONSES:

Do You Have Parasites, Viruses, Fungi, or other Microbes Inside Your Body?

If You Answer 4 or More Questions "YES" You May Need a Thorough Harmful Organism Cleanse.

105		
Yes	No	
Yes	No	
Yes	No	
Yes	No	
Yes	No	
/		
Yes	No	
Yes	No	
Yes	No	
	Yes Yes Yes Yes Yes Yes Yes Yes Yes	Yes No Yes No Yes No Yes No Yes No Yes No Yes No Yes No Yes No

ADD UP THE NUMBER OF "YES" AND "NO" RESPONSES:

Hormonal Imbalance-Are Your Adrenal Glands Functioning Properly?

If You Answer 3 or More Questions "YES" Your Adrenal System May Be Suffering.

Do you frequently feel "stressed out"?	Yes	No
Do you have difficulty falling asleep or maintaining		
sleep through the night?	Yes	No
Do sudden noises make you jump?	Yes	No
Do you become dizzy or light-headed when		

GENERAL HEALTH QUESTIONNAIRE

standing up too quickly?	Yes	No	
Do you crave salt or sugar?	Yes	No	
Do you drink coffee?	Yes	No	
Have you taken any diet pills in the last 3 years?	Yes	No	
Do you drink any highly caffeinated beverages			
such as soft drinks or energy drinks?	Yes	No	
Do you exercise less than 3 times per week?	Yes	No	

WHAT IS YOUR SCORE? ADD UP THE NUMBER OF "YES" AND "NO" RESPONSES:

Is Your Thyroid Imbalanced?

If You Answer 4 or More Questions "YES" Your Thyroid May Be Imbalanced. Are you frequently cold or do you have cold hands and feet? Yes No Do you have trouble "getting going" in the morning? Yes No Do you often feel sad or depressed, especially in the morning? Yes No Are you unable to lose weight despite improving your diet and exercising more? Yes No Do you have "patches" of hair loss on your head, arms, or legs? Yes No WHAT IS YOUR SCORE?

ADD UP THE NUMBER OF "YES" AND "NO" RESPONSES:

Are Your Sex Hormones Reduced in Production or Quality?

If You Answer 2 or More Questions "YES" Your Sex Hormones May Be Reduced.

Are you "flabby" or have you experienced a loss		
of muscle tone?	Yes	No
Do you suffer from a low sex drive?	Yes	No
Do you frequently experience headaches or		
migraines?	Yes	No

Do you have Pre-Menstrual Syndrome (PMS)? Yes

No

WHAT IS YOUR SCORE? ADD UP THE NUMBER OF "YES" AND "NO" RESPONSES:

FOR WOMEN—Is Your Body Out of Balance? If You Answer 6 or More Questions "YES" Your Body is Out of

worsen during menses? Have you felt depressed for 3 months or longer? Do you have hair growth on your face or body? Do you have or desire sex less than 2 times each month?	Yes Yes Yes Yes Yes Yes Yes	No No No No No
Have you felt depressed for 3 months or longer? Do you have hair growth on your face or body?	Yes Yes Yes	No No No
Have you felt depressed for 3 months or longer?	Yes Yes Yes	No No No
	Yes Yes	No No
worsen during menses?	Yes Yes	No No
Do you have acne or other skin blemishes that	Yes	No
Is your menses irregular or absent altogether?	Yes	No
Do you have menopausal "hot flashes"?		
removed?		
Have you had a hysterectomy or had your ovaries		
Do you produce a vaginal discharge?	Yes	No
once per month or sporadic flow)?	Yes	No
Do you menstruate too frequently (more than		
before, during, or after menses?	Yes	No
Are your breasts overly sensitive or "painful"		
excessive in terms of blood flow?	Yes	No
Is your menstrual cycle prolonged in duration or		
or during menstruation?	Yes	No
Do you frequently experience depression before		
Do you have painful menses (periods)?	Yes	No
Do you suffer from Pre-Menstrual Syndrome (PMS)?		No
Are you very easily fatigued?	Yes	No
Balance!		

ADD UP THE NUMBER OF "YES" AND "NO" RESPONSES:

FOR MEN—Is Your Body Out of Balance?

If You Answered 6 or More Questions "YES" Your Body May Be Out of Balance!

GENERAL HEALTH QUESTIONNAIRE

WHAT IS YOUR SCORE?		
each month?	Yes	No
Do you have or desire sex less than 2 times		
Have you felt depressed for 3 months or longer?	Yes	No
sleep through the night?	Yes	No
Do you have difficulty falling asleep or maintaining		
at night?	Yes	No
Do you experience leg nervousness or "twitching"		
Do you run out of energy during the day?	Yes	No
Do you avoid even routine or mild physical activity?	Yes	No
Do you have problems sleeping?	Yes	No
evacuation or "not emptying fully"?	Yes	No
Do you have feelings of incomplete bowel		
or heels?	Yes	No
Do you have pain on the inside of your legs		
Do you often wake up during the night to urinate?	Yes	No
Have you experienced or are you experiencing prostate trouble?	Yes	No
stop completely?	Yes	No
Is urination difficult or do you "dribble" i.e. can't		
Do you have premature ejaculation?	Yes	No
Are you very easily fatigued?	Yes	No

ADD UP THE NUMBER OF "YES" AND "NO" RESPONSES:



OXYGEN COLON CLEANSING 7-DAY CLEANSE

7-DAY OXYGEN COLON CLEANSE INSTRUCTIONS

Supplies Checklist

- Plenty of distilled water or purified water (I recommend using a wellness carafe to purify your tap water). This will be used to make the "Super Water" which you will drink while cleansing. Distilled water can be purchased at any supermarket.
- Organic, raw, non-pasteurized Apple Cider Vinegar (ACV)
- Healthy Foods (preferably organic) see the suggested cleansing diet at www.globalhealingcenter.com/7day-cleansing-diet.html
- □ 1 bottle of Oxy-Powder®

Why should you perform an oxygen colon cleanse?

Your digestive system is your lifeline to good health. Each day your body processes approximately 2½ gallons of food, liquids, and bodily secretions. Over time the stress and demands of modern living can gradually run your body down and life can become downright miserable! Cleansing can eliminate waste clogging your colon, help restore and maintain regularity, boost your immune system, maximize absorption of vital nutrients, and renew your vitality.

What should I drink during the 7-Day Oxygen Colon Cleanse?

Do your best to drink $\frac{1}{2}$ your body weight (in ounces) of "Super Water" each day during the 7-Day oxygen colon cleanse.

Example: If you weigh 150 pounds you should drink 75 ounces of "Super Water" daily. I also recommend drinking this special water after your cleanse on a regular basis to maintain good intestinal and overall health.

How to Make Dr. Group's Toxin-Free "Super Water"

Start with one gallon (128 ounces) of distilled, purified water, preferably stored or purchased in a glass container. Remove 2-3 ounces of water so that you can add theadditional ingredients listed below.

Add three tablespoons of raw non-pasteurized Organic Apple Cider Vinegar (ACV) to the gallon of water. Shake well. If the flavor is too strong, reduce to 2 tablespoons per gallon until you become accustomed to the taste.



Optional: Add the juice of ½ organic lemon and 1-2 ounces Organic Aloe Vera Juice per gallon of "Super Water". This is not necessary but will improve your cleansing results.

Do your best to avoid drinking any other liquids during the 7-Day Oxygen Colon Cleanse as this tends to decrease the water's cleansing action and may also dehydrate you. Avoid or abstain as much as possible from the following:

 $\underline{\text{Coffee}}\xspace$ - Heavy in caffeine, volatile oils, and added calories from sugar, creamer, etc.

<u>Milk</u> - Dairy and soy milk can constipate and slow down the digestive process.

<u>Alcohol</u> - There is no benefit to the body, Alcohol just adds toxins. <u>Bottled Juices</u> - Most contain toxic preservatives, sugars, and minimal amounts of real juice.

<u>Soft Drinks & Energy Drinks</u> - Full of refined sugar, artificial sweeteners, empty calories, and chemical preservatives. These are some of the worst things you can put into your body.

The beverages listed will decrease the effectiveness of your colon cleansing efforts and increase your daily toxin intake. Remember, the body is comprised mostly of water and needs only life-giving substances to purify itself.

What should I eat during the 7-Day Oxygen Colon Cleanse?

During the 7-Day Oxygen Colon Cleanse, I recommend eating 5 small healthy meals each day (breakfast, mid-morning snack, lunch, mid-afternoon snack, dinner). Go to our website to view a sample diet plan at www.globalhealingcenter.com/7day-cleansing-diet.html.

NOTE: For best results, choose only organic foods and eat lots of fresh fruit. If you have a local organic farmers market, purchase your foods from there. Foods bought from regular grocery stores are usually not as "pure" as you might believe due to over-processing, early picking, pesticide spraying, or

being grown in nutrient-depleted soil. It is also important to chew each bite of food 25 times or until liquefied before swallowing in order to promote rapid digestion. Do not cook any food using a microwave as this will reduce the effectiveness of cleansing. For best results, eat your last dinner meal at least three hours before taking Oxy-Powder[®] at bedtime.



Instructions for the 7-Day Oxygen Colon Cleanse

IMPORTANT! Oxy-Powder[®] may cause watery, extremely soft and easily passed stools similar to diarrhea. The watery and soft stools are the result of the oxygen in Oxy-Powder[®] turning the solid waste and bowel compaction into a liquid or semi liquid form. This is a NORMAL reaction and a sign that you are cleansing properly. This is NOT diarrhea, which is usually the result of an infection or laxative and is associated with dehydration and electrolyte deficiencies. Oxy-Powder[®] is completely safe and will not cause dehydration or an electrolyte imbalance.

How to Calculate Your Daily Cleansing Serving Size

For first time Oxy-Powder[®] users the exact number of capsules needed for each night of the 7-Day colon cleanse will vary depending on your weight, previous dietary habits, exercise patterns, colon health and stress levels. Before starting your 7-Day Oxygen Colon Cleanse (1-2 days in advance), you will need to calculate your serving size. Your effective serving size is the number of Oxy-Powder capsules you will take each night to achieve 3-5 bowel movements the following day.

Start by taking 4 capsules before going to bed on an empty stomach with an 8 oz. glass of distilled or purified water (you may also use the "Super Water"). If you do not achieve 3 to 5 bowel movements the following day, increase your quantity by 2 capsules each night until 3 to 5 bowel movements are achieved the following day. If you experience 6 or more bowel movements the following day, reduce your quantity by 2 capsules each night until you achieve the recommended number of daily bowel movements.



You have now determined your 7-Day Oxygen Colon Cleanse serving size for Oxy-Powder® and are ready to start your cleanse.

Starting the Cleanse (Days 1-7)

Take your pre-determined serving size every night before bed for seven consecutive days. It is that easy!

Remember: Temporary abdominal cramping may occur in individuals performing their first colon cleanse. Cramping is a sure sign your digestive tract is not functioning at optimal levels and you need to continue the 7-Day Oxygen



Comparison of a Healthy and Unhealthy Colon

Colon Cleanse. This should subside by the 3rd day. Cramping may also result from one or more of the following:

- You have a large amount of built-up toxins in the bowel
- You ate too much during your dinner meal
- You ate your dinner meal within 3 hours of taking Oxy-Powder®

To help relieve temporary cramping, I recommend you get up from bed, drink another 8 ounces of the "Super Water" and walk around for about 15 minutes to increase your blood flow and let gravity help move the Oxy-Powder® and toxins down through the intestinal tract.

Other Tips for Enhancing the 7-Day Oxygen Colon Cleanse:

To assist in the cleansing process, I recommend chiropractic adjustment, massage, deep breathing exercises, plenty of sleep, acupuncture, or far infrared saunas. You should also learn how to analyze your stools according to the Bristol Stool Scale.

What Should I do After I Finish the 7-Day Oxygen Colon Cleanse? After the 7-Day Oxygen Colon Cleanse I suggest immediately cleansing your liver and gallbladder, followed by cleansing your entire body of harmful organisms, chemicals and heavy metals. Finally you should cleanse your living environment by following the "Green Living" Cleanse.

I also recommend the 'Secret to Health' Kit which offers simple at-home solutions and detailed instructions on cleansing your body and living environment of harmful toxins, restoring the body's natural healing process and helping you achieve true health and happiness!

7-DAY OXYGEN COLON CLEANSE



Oxy-Powder[®] breaking down toxic buildup in the large intestines



OXYGEN COLON CLEANSING 6-DAY ADVANCED

6-DAY ADVANCED OXYGEN COLON CLEANSE

Supplies Checklist
■ 6 gallons of Distilled or Wellness Water [®]
8 ounces of organic, raw, non-pasteurized Apple Cider Vinegar (ACV)
3 organic lemons (If you cannot find organic or locally grown then use fresh lemons from your supermarket)
■ 1 bottle of Oxy-Powder®
I Bottle of Latero-Flora™
Fresh fruit (preferably organic or locally grown)
16 ounces of Organic Whole Leaf Cold Pressed Aloe Vera Juice (I recommend R PUR Aloe International® 18X Concentrate)

What should I drink during the 6-Day Advanced Colon Cleanse?

Do your best to drink a gallon of my Colon Cleansing Cocktail every day during the 6-Day Cleanse. It is best to keep this Cocktail refrigerated throughout the day. If you are not able to finish the gallon by the end of the day, discard the remainder and start fresh the following morning.

Daily Instructions for making Dr. Group's Colon Cleansing Cocktail:

Each Morning:

- Start with 1 gallon of distilled water, preferably stored or purchased in a glass container.
- Pour out 4 ounces of the distilled or purified water from the gallon so that you can add the additional ingredients listed below.
- Add three tablespoons of raw non-pasteurized Organic Apple Cider Vinegar (ACV) to the gallon of water. Shake well. If the flavor is too strong for you to handle, reduce to 2 tablespoons per gallon until you become accustomed to the taste.
- Add 2 ounces of R PUR Aloe International® 18X Concentrate or organic Aloe juice from your local health food store.
- Add the juice of $\frac{1}{2}$ organic lemon.
- Mix well and keep refrigerated.

What Should I Eat During the 6-Day Advanced Colon Cleanse?

During the 6-Day Advanced Oxygen Colon Cleanse, it's ideal to feed the body adequate amounts of fresh organic or locally grown fruit. Not only does fruit supply the body with the right kind of energy to draw out unwanted substances, it also ensures the colon remains well hydrated so it's an ideal environment to support the cleansing and toxin elimination process. Fresh fruit supports the elimination process by providing water, oxygen, live fiber, pectin, and many vital nutrients.



Also, fruit is easy to carry with you wherever you go (even in your purse or briefcase), making it easy for you to perform the colon cleanse during work hours or other daily activities. You should eat 5 times daily during the 6-Day Cleanse.

The fruits in the chart have been specially chosen to assist you in the cleansing process. It is best to keep a little variety in the fruits you

eat throughout your cleanse. If the fruits I recommend are not in season or you have a difficult time finding them, you can use apples or bananas (which are typically available year round) as a replacement.

The Oxygen Colon Cleanse Fruits

- Apples Blackberries Oranges Raspberries Watermelon
- Avocados Blueberries Papaya Strawberries White Grapes
- Bananas Grapefruit Pineapples Tomatoes

NOTE: It really is essential to chew each bite of food 25 times before swallowing (or, in the case of fruit, until it has turned into a liquid). Chewing your food will help your body absorb vital nutrients and will help with the cleansing process.

Instructions for the 6-Day Advanced Oxygen Colon Cleanse

Days 1 to 6 (You will do this every day for 6 days)

UPON WAKING

- 1. Make your Colon Cleansing Cocktail. Drink 20 ounces from the time you make your drink till the time you eat breakfast.
- 2. Repeat the following Affirmation 9 times: I Am Clean and Healthy.

BREAKFAST

- 1. Eat as much fruit as you can until you are full, but eat only 1 type of fruit!
- Choose 1 of the following: grapefruit, white grapes, pineapple, oranges, or watermelon. If these are not in season substitute with apples or bananas.
- 3. After Breakfast and before your Mid-Morning Snack, consume another 20 ounces of Dr. Group's Colon Cleansing Cocktail.
- 4. Repeat the following Affirmation 9 times: I Am Clean and Healthy.
- 5. Take 3 capsules of Latero-Flora™ or another high quality Probiotic supplement.

MID-MORNING SNACK (halfway between breakfast & lunch)

- 1. Eat as much fruit as you can until you are full. Only eat 1 type of fruit!
- 2. Choose one of the following: blackberries, raspberries, strawberries, or blueberries. If berries are not in season, replace them with apples or bananas.
- 3. After your Mid-Morning Snack and before your Lunch, consume another 20 ounces of Dr. Group's Colon Cleansing Cocktail.
- 4. Repeat the following Affirmation 9 times: I Am Clean and Healthy.

LUNCH

- 1. Eat as much fruit as you can until you are full. Only eat 1 type of fruit!
- 2. Choose one of the following: apples, papaya, or bananas.
- 3. After Lunch and before your Mid-Afternoon Snack, consume another 20 ounces of Dr. Group's Colon Cleansing Cocktail.
- 4. Repeat the following Affirmation 9 times: I Am Clean and Healthy.

MID-AFTERNOON SNACK (halfway between lunch & dinner)

- 1. Eat as much fruit as you can until you are full. Only eat 1 type of fruit!
- 2. Choose one of the following: grapefruit, white grapes, pineapple, or oranges.
- 3. After your Mid-Afternoon Snack and before your Dinner, consume another 20 ounces of Dr. Group's Colon Cleansing Cocktail.
- 4. Repeat the following Affirmation 9 times: I Am Clean and Healthy.

DINNER

- 1. Eat as much fruit as you can until you are full. Only eat 1 type of fruit!
- Choose one of the following: avocados or tomatoes (tomatoes need to be vine ripened for best results). You may use fresh lime juice, natural sea salt (preferably Himalayan), cayenne or black pepper to season the avocado, or tomato if necessary. However, it is best to eat these fruits completely raw.
- After your dinner meal and before bedtime consume another 20 ounces of Dr. Group's Colon Cleansing Cocktail.
- raw. nsume ang Cocktail.
- 4. Repeat the following Affirmation 9 times: I Am Clean and Healthy.

BEFORE BEDTIME

- 1. Repeat the following Affirmation 9 times: I Am Clean and Healthy.
- 2. Take 6 capsules of Oxy-Powder[®] with the remaining 8 ounces of the Colon Cleansing Cocktail. If you do not achieve 3 to 5 bowel movements the following day, increase your quantity by 2 capsules each night until you achieve 3 to 5 bowel movements the following day. Take this same serving size every night before going to bed for the remaining days of the 6-Day Oxygen Colon Cleanse. If you experience 6 or more bowel movements the following day, reduce your quantity by 2 capsules each night until you achieve the recommended 3 to 5 daily bowel movements. After the 6-Day cleanse I recommend following the Oxy-Powder[®] maintenance schedule on page 36.

IMPORTANT! Oxy-Powder[®] will cause watery, extremely soft and easily passed stools similar to diarrhea. The watery and soft stools are the result of the oxy-

gen in Oxy-Powder[®] turning the solid waste and bowel compaction into a liquid or semi-liquid form. This is a NORMAL reaction and a sign that you are cleansing properly. This is NOT diarrhea, which is usually the result of an infection or laxative and is associated with dehydration and electrolyte deficiencies.

Oxy-Powder[®] is completely safe and will not cause dehydration or an electrolyte imbalance.

Remember: Temporary abdominal cramping may occur in individuals performing their first colon cleanse. Cramping is a sure sign your digestive tract is not functioning at optimal levels and you need to continue the 6-Day Oxygen Colon Cleanse. This should subside by the 3rd day. To help relieve temporary cramping I recommend you get up from bed, drink 8 ounces of distilled or purified water and walk around for about 15 minutes to increase your blood flow and let gravity help move the Oxy-Powder[®] and toxins down through the intestinal tract.

What Should I do after I finish the 6-Day Oxygen Colon Cleanse?

After the 6-Day Oxygen Colon Cleanse I suggest performing the Liver and Gallbladder, Harmful Organism, Chemicals and Heavy Metal, and "Green Living" cleanses.

I also recommend the 'Secret to Health' Kit which offers simple at-home solutions and detailed instructions on cleansing your body and living environment of harmful toxins, restoring the body's natural healing process and helping you achieve true health and happiness!





OXYGEN COLON CLEANSING OVERNIGHT

OVERNIGHT COLON CLEANSE

Supplies Checklist

- 16 ounces of Distilled or Wellness Water[®]
- 1 teaspoon of organic, raw, non-pasteurized Apple Cider Vinegar (ACV)
- 1/2 organic lemon (If you cannot find organic or locally grown then use fresh lemons from your supermarket)
- 8-10 capsules of Oxy-Powder[®]



Overeating is something that many of us are guilty of at one time or another. Sometimes the food just sits in your intestinal tract for days, not digesting properly, in part due to the improper mixing of food groups. This overload depletes the enzymes necessary to properly break down the food. If you find that you've splurged like this, it's a good idea to expel this toxic material as soon as possible. My Overnight Colon Cleanse is the fastest and easiest way to accomplish this.

Instructions for the Overnight Colon Cleanse

Squeeze the juice of ½ lemon (preferably organic) and add 1 teaspoon of organic apple cider vinegar into 16 ounces of purified, or distilled water. Before bed take 8 capsules of Oxy-Powder® and consume the drink mix above. The next day, everything should be eliminated safely and effectively.

NOTE: If you experience 5 or more bowel movements the following day, reduce your quantity by 2 capsules each time you perform this cleanse until you have 3-5 bowel movements the following day.

If you do not have lemons and apple cider vinegar to make your drink mix and need to perform the overnight colon cleanse, take 10 capsules of Oxy-Powder with 8 ounces of purified water before bed.

Remember: Temporary cramping may result after you ingest the drink mix and capsules. This is a possibility because your stomach is full and probably distended. If you experience cramping this is a sure sign your digestive tract is not functioning at optimal levels and you need to perform either a 6-Day or 7-Day Colon Cleanse Program when you have the chance. To help relieve temporary cramping, I recommend getting up and walking around for about 15 minutes to increase the blood flow and let gravity help move the food down through the intestinal tract. down through the intestinal tract.

Tip: It has been reported by alcohol drinkers that the Overnight Colon Cleanse has an added benefit of lessening the hangover symptoms and making them feel more energized.

OXY-POWDER[®] MAINTENANCE

Continuing a maintenance serving of Oxy-Powder® helps keep your intestinal tract clean and prevents toxins from being absorbed into your body on a regular basis. It also provides your body with a steady supply of beneficial oxygen.

Use the same serving size you used for your Oxygen Colon Cleanse 2-3 times per week or as needed. Your maintenance serving size is the number of Oxy-Powder® capsules you will take each night to achieve 3-5 watery, extremely soft and easy to pass bowel movements the following day.

This quantity can be taken indefinitely without it becoming habit forming or harmful to your body. To reduce the need for maintenance, I suggest you adopt a diet consisting of organic healthy meals and clean up your living environment.



LIVER AND GALLBLADDER CLEANSE

LIVER AND GALLBLADDER CLEANSE INSTRUCTIONS

Supplies Checklist
1 gallon of apple juice (freshly pressed organic). The malic acid in the apple juice helps to soften stones and dissolve stagnant bile that may be present. You can use distilled water instead of apple juice if you are allergic to apples or need to watch your sugar intake due to diabetes.
2 ounces (1 full bottle) of Livatrex [®]
3 Tablespoons of Epsom salt
Organic ingredients for making the Liver/Gallbladder Soup
Organic Fruits for breakfast each morning
8 oz. Organic Walnuts or 3 Organic Avocados with 1 Organic Lime or Lemon for the mid-afternoon snack on day 5. (Choose one or the other).
6 oz. of Organic Olive Oil - Use Extra virgin high quality, cold-pressed for best results.
☐ 1 bottle of Oxy-Powder® & 1 bottle of Latero-Flora™
1 bottle (8 ounces) of Organic Apple Cider Vinegar (available at most health food stores or online).

The liver and gallbladder are never 100% clean since their intended function is to metabolize toxic and potentially toxic material. Each year, millions of people in the United States suffer from liver or gallbladder related health conditions. However, many of these individuals are, in fact, suffering from the presence of stones. Liver stones are the less publicized cousins of the gallstone, as the two are essentially the same. To help reduce the risk of suffering from this painful toxic condition, everyone should understand how important it is to cleanse the liver and gallbladder on a regular basis to keep the body's self healing mechanism in working order.

You should be able to perform this liver and gallbladder cleanse while still working or carrying on your normal daily activities. The Oxy-Powder[®] can however cause watery stools, so make sure a bathroom is nearby. If your stools are liquid, remember this is not diarrhea but the by-product of turning the solid compacted fecal matter in the intestinal tract into a liquid or gas.

Instructions for Performing the Liver and Gallbladder Cleanse

During the first 4 days of cleansing, I recommend the following dietary instructions. 1. Eat liver and gallbladder-supporting organic fruits for breakfast each morning. These include watermelon, papaya, kiwi, plums, pears, apples, cherries, figs, and grapefruit. For lunch and dinner, eat fresh vegetables, homemade vegetable soups, or salads containing liver and gallbladder detoxifying vegetables such as artichoke, asparagus, carrots, beets, broccoli, cabbage, kale, brussels sprouts, garlic, spinach, romaine lettuce, onions, and cauliflower. Snacks should consist of organic raw seeds or nuts such as sunflower seeds, walnuts, Brazil nuts, or almonds.



2. Avoid drinking coffee, milk, alcohol, bottled juices, or soft drinks during this cleanse. These liquids will decrease the effectiveness of the liver gallbladder cleanse, and add more toxins to the body. For optimal results drink only distilled water in addition to your cleansing mixture during the day.

NOTE: It is best to begin the Liver and Gallbladder Cleanse on a Tuesday or Wednesday so on Day 5 (Saturday or Sunday) you will be at home in a relaxing setting and near a bathroom.

Day 1

Make your Cleanse Formula: Add two ounces (the whole bottle) of Livatrex® and 2 tablespoons of Organic Apple Cider Vinegar to 1 gallon of organic apple juice, or distilled water. Shake and refrigerate—You will be drinking this formula for the next 4 days. During the day drink four 8-ounce glasses of your cleanse formula between meals. Example: Drink one 8-ounce glass at 9 am, 12 pm, 3 pm and 6 pm. Make sure you drink the mixture 1 hour before or after your meals.

Before Bed: Take 4 capsules of Oxy-Powder[®] and 3 capsules of Latero-Flora[™]. (The Latero-Flora[™] will help balance the Probiotic bacteria in the intestinal tract to assist in detoxification.)

Day 2

Continue to drink four 8-ounce glasses of your cleanse formula between meals. Make sure you drink the mixture 1 hour before or after your meals. Before Bed: Take 6 capsules of Oxy-Powder[®] and 3 capsules of Latero-Flora[™].

Day 3

Continue to drink four 8-ounce glasses of your cleanse formula between meals. Make sure you drink the mixture 1 hour before or after your meals. Before Bed: Take 6 capsules of Oxy-Powder[®] and 3 capsules of Latero-Flora[™].

Dav 4

Continue to drink four 8-ounce glasses of your cleanse formula between meals. Make sure you drink the mixture 1 hour before or after your meals. Before Bed: Take 6 capsules of Oxy-Powder[®] and 3 capsules of Latero-Flora[™].

Day 5 - Flush day 8 am to 10 am - Breakfast

Eat a healthy breakfast of organic fresh fruit. Liver supporting fruits include watermelon, papaya, kiwi, plums, cherries, figs, and grapefruit. Choose only one of the fruits above and eat as much as you like between 8 and 10 am. Do not mix fruits! If you cannot find fresh fruits, substitute with organic frozen fruit. I recommend using watermelon if it is available due to its high glutathione content. Start preparing your Liver/Gallbladder Soup for lunch (see the recipe below).



12 pm - Lunch

Choose from one of the following two options for your lunch meal:

Lunch Option 1 (Recommended) - Organic Liver/Gallbladder Soup

To maximize the liver's ability to detoxify and cleanse, I recommend a combination of foods which are high in naturally occurring sulphur and glutathione. Sulphur helps the liver detoxify harmful chemicals. The ingredients in the liver gallbladder soup include onions, carrots, garlic, beet, turmeric, and oregano. The combination of these foods will help your liver purge toxins during the cleansing process. Other liver and gallbladder detoxifying foods are artichoke, asparagus, broccoli, cabbage, kale, brussels sprouts, and cauliflower which may also be added to the soup if you wish.

Organic Liver/Gallbladder Soup Ingredients

- · 1 Organic Beet Chopped
- · 2 Organic Carrots Chopped
- · 10 Organic Garlic cloves Minced
- · ½ Organic Onion Chopped
- ·1 Teaspoon Organic Himalayan Sea Salt
- ½ Teaspoon Organic Turmeric
- · 1/2 Teaspoon Organic Oregano

Pour 32 ounces of purified water into a soup pot. Add all of the ingredients to the water. Bring to a boil, reduce heat, and then simmer on low heat for one hour. Eat this soup for your lunch meal. After your meal, refrigerate and save the remaining portion of your soup for the next day.

<u>Lunch Option 2 (Water Meal)</u> - If you are not hungry or you feel that you can fast through lunch, drink as much pure distilled water as you can. For every 32 ounces of water you drink during the day, add 2 teaspoons of Organic Apple Cider Vinegar.

2 pm: Mid-Afternoon Snack

This will be your last meal of the day. Choose one of the following options:

<u>Snack (Option 1)</u>: Organic Avocados, Organic Lime or Lemon, and Sea Salt. Eat 3 organic avocados. Season with sea salt and fresh lime or lemon juice to taste. Avocados help the body produce glutathione, which is necessary for the liver to detoxify harmful toxins. Recent studies indicate improved liver health with the regular consumption of avocados.

<u>Snack (Option 2):</u> Eat 6-8 ounces of raw organic walnuts. Walnuts contain the amino acid arginine, which is necessary to help the liver detoxify ammonia. Walnuts are also high in glutathione and omega-3 fatty acids which support normal liver detoxification. Make sure you chew the nuts until they are liquefied before swallowing.



<u>Snack (Option 3–Water Meal)</u>: If you are not hungry or you feel that you can fast through the afternoon, drink as much distilled water as you can. For every 32 ounces of water you drink during the day, add 2 teaspoons of Organic Apple Cider Vinegar.

5 pm: Epsom Salt

Mix one and a half level tablespoons of Epsom salt in 8 ounces of warm, purified water. Drink it as fast as you can. It is advisable to be near a bathroom when drinking the Epsom salt as some people experience liquid stools within 20 to 30 minutes after ingestion.

7 pm: Epsom Salt

Mix one and a half level tablespoons of Epsom salt in 8 ounces of warm, purified water. Drink it as fast as you can. It is advisable to be near a bathroom when drinking the Epsom salt as some people experience liquid stools within 20 to 30 minutes after ingestion.

9 pm to 10 pm: Olive Oil/Juice

Drink 6 ounces of organic cold pressed extra virgin olive oil. A small amount (2 tablespoons) of freshly squeezed orange, grapefruit, or lemon juice may be added to improve the taste. Immediately after drinking the oil, go to bed and lie on your right side with your knees drawn up to your stomach for 30 minutes.



After 30 minutes, you can stretch out and go to sleep. If you experience cramping, walk around for ten minutes or so and then go back to bed. You may also feel nauseated during the night. This is due to the release of stored toxins from the gallbladder and liver. This is normal and a sign the Liver and Gallbladder Cleanse is working.

If you feel the need to vomit, do so as this will help release toxins. If you vomit, this is a sure sign your body is extremely toxic and you should consider repeat-

ing the Liver and Gallbladder Cleanse after a five day break. Do not take any other supplements on this night.



Day 6 - The Day After the Liver/Gallbladder Flush Upon waking in the morning, immediately take 4 capsules of Oxy- Powder[®]. This will help your intestinal tract and body flush the stones released from the liver and gallbladder during the night. For breakfast, eat only fruit. For lunch eat the remaining portion of your Liver and

Gallbladder Soup. For dinner eat a light healthy meal such as a salad.

Congratulations! You have just completed your first Liver and Gallbladder Cleanse. Stones should appear in your bowel movements for the next one to two days.

DOCTORS NOTE:

The best results come with repetition. You will just be scratching the surface of years of accumulated toxins with only 1 Liver and Gallbladder Cleanse. I usually recommend repeating the Liver and Gallbladder Cleanse 3 times in a row with a break of 5 to 10 days between each session. For someone experiencing a healing crisis, you might want to wait 7 to 10 days (or however long your natural healthcare practitioner recommends) between flushes.

Repeat the Liver and Gallbladder Cleanse if Necessary.

If you are still experiencing symptoms after your third flush, this may be a sign you need additional cleanses. In very rare cases, I have heard of individuals completing as many as 20 back-to-back Liver Gallbladder Cleanses before their symptoms were significantly reduced.

Maintenance Instructions for Livatrex®:

Mix 2 full droppers with 4 ounces of purified water and drink before breakfast 2 to 3 times weekly to keep your liver healthy.

LIVER AND GALLBLADDER CLEANSE



Multiple Gallstones



HARMFUL ORGANISM CLEANSE

HARMFUL ORGANISM CLEANSE INSTRUCTIONS

Supplies Checklist

- 2 bottles of Paratrex
- ☐ 1 bottle of Latero-Flora[™]

Large portions of the population have harmful organisms living in their bodies without even being aware of it. You can acquire organisms due to many factors such as poor hygiene, consuming unclean produce or undercooked meats, destructive environmental factors, or drinking unsanitary water.

Such problems can manifest with subtle symptoms that are easily dismissed, but which can make you quite ill over time. Changes in skin color, rashes and lesions, changes in bowel habits, or an itchy anus, are all signs you could be under invasion by these harmful organisms.



Hookworm



Trichinella

Many people who completed this Harmful Organism Cleanse are amazed at the outcome!

You may physically see the results as your waste begins to include these "unwanted guests" after the cleansing process is initiated. Paratrex® is formulated especially to help your system flush itself of these harmful organisms. It works by helping to create a hostile environment that is discouraging for these invaders by introducing natural ingredients and organic and wildcrafted herbs into your intestinal

system without any harmful side effects.

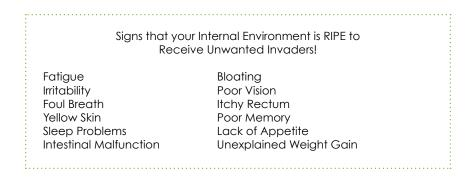
It is not necessary, but I highly recommend completing the Oxygen Colon Cleanse and a Liver/Gallbladder Cleanse, before beginning the Harmful Organism Cleanse. The life cycle of harmful organisms, from eggs to full adults, is approximately 6 weeks. For this reason, it is necessary to continue cleansing for the full cycle. The Latero-Flora[™] will help create conditions inhospitable to unwanted organisms in the bowel while also promoting a welcoming environment for beneficial intestinal flora that aid in normal digestion.

Instructions for the Harmful Organism Cleanse:

Daily for 6 weeks: Take 3 capsules of Paratrex[®] in the morning before breakfast and 3 in the evening before dinner. Take 2 capsules of Latero-Flora[™] every other day, first thing in the morning, on an empty stomach 20 to 30 minutes before breakfast for the entire 6 weeks.

Paratrex® Maintenance: Take 5 capsules 2-3 times weekly before bedtime to maintain a healthy internal environment that is unfavorable and even hostile to harmful organisms.

What causes unwanted invasion of the body? Environmental toxins, under cooked meat, fish or poultry, contaminated water, poor hygiene, improperly washed fruits and vegetables...And more!



HARMFUL ORGANISM CLEANSE



CHEMICAL & HEAVY METAL CLEANSE

CHEMICAL AND HEAVY METAL CLEANSE INSTRUCTIONS



The average person is bombarded daily with toxic chemicals and heavy metals. Once these dangerous substances enter the body, they can increase free radical production by as much as a million times. This can have deadly implications for your health. Because these toxins can do so much damage, it's a good practice to cleanse your body of these heavy metal and other chemical substances. The other phase of improving your health is to eliminate the sources of the toxins from your living environment and diet.

Preparing for the Chemical & Heavy Metal Cleanse

In preparation for the cleanse, I recommend that you fill out our General Health Questionnaire-available in this cd, as well as at www.globalhealingcenter.com/general-health-questionnaire.html. It will help to point out symptoms that you may have overlooked. As you remove the toxins from your body over several cleansings, these symptoms should begin to slowly clear up.

(Optional): Check the buildup of heavy metals in your body. Natural healthcare practitioners or chiropractors can perform tests on your urine, hair or blood to determine your individual levels. Or, you can test yourself at home. My recommendation is a MineralCheck[™] testing kit that requires only a sample of your hair. The results of this test will be your baseline toxicity level. You mail in your hair sample for evaluation and the results of this test will be sent to you in about 7 days. For now, there

is nothing available to test chemical residue. To keep track of your progress while you detoxify your body, I recommend that you test your heavy metals levels every 30–60 days.

How Long Do I Need To Perform the Chemical & Heavy Metal Cleanse?

Toxic chemical and heavy metal cleansing can take a minimum of 30 days, or up to 12 months. In most cases though it takes longer than 30 days, so please be patient with your body. Since everyone is different it is hard to predict how long it will take to fully cleanse your system of stored chemicals and heavy metals. The length of your cleansing time depends on the levels that have accumulated in your body and your daily exposure to these harmful compounds, as well as the condition of your immune system. Cleansing the body of chemicals and heavy metals should be done slowly to reduce the detoxification burden of the body.

Instructions for the Chemical & Heavy Metal Cleanse (Days 1-30)

My cleansing process is designed for 30 day cycles. I recommend 2 different cleansing products (Zeotrex® and Dr. Group's Detox Foot Pads) for removing toxic chemicals and heavy metal buildup from your body. Follow the daily recommendations below for 30 days, or until you notice improvement in your health and until your test shows that your body is free of heavy metals. If you want to achieve the best results possible while cleansing, follow my daily water intake, dietary recommendations, and other useful tips explained further in this section.

At the end of the 30 days, you should re-evaluate your current health status or toxic load. If you still have health concerns or high levels of heavy metals as determined by hair, blood or urine analysis after 30 days, I suggest taking 10 days off and repeating the cleanse. Continue with this process until you are clean or your health has improved. Then, take the maintenance serving size of the products below to assist your body in removing chemicals and heavy metals on a regular basis.

Product #1: Zeotrex® (Take 2x daily for 30 days)

Morning & Evening Daily Usage: Shake bottle well. Add 10 drops of Zeotrex[®] to 2 ounces of distilled or purified water (not "Super Water") and drink first thing in the morning on an empty stomach. Repeat the instructions above in the evening 20 minutes before the dinner meal.



Zeotrex[®] was developed to incorporate state of the art ingredients to assist the body in chemical and heavy metal cleansing. Zeotrex[®] contains organic zeolites in combination with powerful angstromcolloid cleansing herbs, mB liquid trace minerals and Nano-colloidal lodine.

Most chemical and heavy metal cleansers on the market today either contain liquid zeolites or a combination of herbs. Global Healing Center is the first company in the world to produce a formula combining both zeolites and organic herbs in one easy-to-take formula.

Zeotrex® Contains: Organic Humic Acid, Organic Fulvic Acid, Organic Vol-

canic Zeolites (Clinoptilolite) and an Angstrom colloid blend of the following: Organic Cilantro Leaf, Organic Agaricus Mushroom, Organic Alfalfa Leaf and Organic Nettles Leaf. Zeotrex[®] also contains the state of the art transformative Nano-Colloidal Iodine (Sea Source).

Read Full Zeotrex® Product Information & Ingredients at: www.globalhealingcenter.com/zeotrex.php

Product #2: Dr. Group's Detox Foot Pads (Apply every night for 30 days)

Application Instructions: Apply one Detox Foot Pad to the sole of each foot before bed, every night of the 30 day cleanse process. Note: If you have purchased the starter kit, apply pads every other night during the 30 day program). Detox Foot Pads contain powerful herbs and other natural substances that work gently while you sleep. They generate warmth as they stimulate the meridians and acupuncture points on your feet. Stimulating the acupuncture points helps to direct energy to your body's systems and organs that have been weakened by chronic exposure to toxic chemicals and heavy metals.

In the morning, you'll see the results of the toxins that were drawn from your body while you slept. Simply peel off the foot pads to see that they're no longer white but dark brown, yellow, or gray in color, and hard and damp with the toxins they've collected. Depending on your body, you may find that the pads are not so squishy and discolored after only a few nightly applications; this is a clear indication that your toxic load is being reduced.



Results are dependent upon several things including, the strength of your



Toxins Drawn Out from Body

immune system, the efficiency of your elimination systems, as well as your toxin load. Typically, the clearer and drier your foot pads are in the mornings, then the nearer you are to the end of the 30-day cleansing cycle.

Even though fully cleansing your body can take as long as 12 months, you may notice health improvements within days of beginning the first 30-day cycle.

Read Full Detox Food Pads Product Information & Ingredients – www.globalhealingcenter.com/detox-foot-pads.php

What Should I Eat During the Chemical & Heavy Metal Cleanse?

You should always try to eat as healthy as possible. I recommend eating 5 small healthy meals daily (breakfast, mid-morning snack, lunch, mid-afternoon snack, dinner).

Visit www.globalhealingcenter.com/chm-cleansing-diet.html to view the Sug-



gested Cleansing Diet

NOTE: Use organic foods. If you have access, shop at your local organic farmers market. Regular grocery stores carry foods that are cultivated on farms that use pesticides with poor soil quality.

Remember that chewing is the first part of digestion. The standard recommendation is that you chew food thoroughly before swallowing as this facilitates good digestion.

Never cook in a microwave, as it alters the food to make more toxic in the body. Another smart health practice is to eat your last meal of the day at least 3 hours before going to bed.

What Should I Drink During the Chemical & Heavy Metal Cleanse?

Your best results will come with drinking Dr. Group's "Super Water". Calculate half your body weight; drink that amount in ounces of Super Water" every day of the cleansing process.

Example: If you weigh 150 pounds you should drink 75 ounces of "Super Water" daily. I also recommend drinking this water after you cleanse on a regular basis to maintain overall health.

How to Make Dr. Group's Toxin-Free "Super Water"

- 1. Start with one gallon (128 ounces) of distilled, purified water, preferably stored or purchased in a glass container. Remove 2-3 ounces of water so that you can add the additional ingredients listed below.
- 2. Add three tablespoons of raw non-pasteurized Organic Apple Cider Vinegar (ACV) to the gallon of water. Shake well. If the flavor is too strong for you to handle, reduce to 2 tablespoons per gallon until you become accustomed to the taste.
- 3.(Optional) Add the juice of ½ organic lemon and 1-2 ounces Organic Aloe Vera Juice per gallon of "Super Water". This is not necessary but will improve your cleansing results.

Maintenance for the Chemical & Heavy Metal Cleanse

Using a regular maintenance serving size of these products helps keep the body cleansed of chemical and heavy metal buildup. And, you can reduce the need for maintenance by following my suggested diet and by eliminating the sources of chemical and heavy metal toxins from your environment with my "Green Living" Cleanse.

The maintenance serving size below can be taken indefinitely without becoming habit forming or harmful to your body.

Zeotrex[®] - Every 3 days take Zeotrex[®] in the morning and in the evening. Add 10 drops of Zeotrex[®] to 2 ounces of distilled or purified water (not "Super Water") and drink first thing in the morning on an empty stomach. In the evenings, take the same serving size 20 minutes before the dinner meal. In three days, repeat morning and evening.

Detox Foot Pads - Apply pads once a week to the soles of the feet before bed for weekly cleansing that can prevent the accumulation of toxic chemicals and heavy metals.

Avoid or abstain as much as possible from the following:
 <u>Coffee</u> - Heavy in caffeine, volatile oils, & added calories from sugar, creamer, etc.
 <u>Milk</u> - Dairy & soy milk can constipate and slow down the digestive process.
 <u>Alcohol</u> - There is no benefit to the body, Alcohol just adds toxins.
 <u>Bottled Juices</u> - They contain toxic preservatives, sugars, and minimal amounts of real juice.
 <u>Soft Drinks & Energy Drinks</u> - Full of refined sugar, artificial sweeteners, calories, even chemical preservatives, these represent some of the worst things to ingest.

The beverages above decrease the benefit of your cleansing efforts because they add to your daily toxin intake. Remember, your body-content is mostly water and it needs this life-sustaining beverage to purify itself. Caution: Never drink tap water as this will add to your toxic load.

"GREEN LIVING" CLEANSE



"GREEN LIVING" CLEANSE INSTRUCTIONS

Supplies Checklist

- 1 Multi-Tech XJ-3000E Home or Office Air Purification System
- 1 Home Water Test Kit
- 1 Safe Space Cell Phone Radiation Protector
- 1 Safe Space II Computer or Home Radiation Protector

How do you create a healthy, clean, and GREEN living environment? By eliminating toxins in your home and workplace! What if you could improve your health with just a few lifestyle changes? Would you consider it, even if it meant being green? Well, you can. And being green is not lame, anymore. In fact it's cool. People from all walks of life are getting in on the act. After all, who doesn't want to live healthier, especially if they're living longer? Once you make the effort to reuse, reduce toxic consumption, and recycle, you can easily remove harmful substances from your home and work environment.

There are many things in our home and work environment that put our health at risk. And, there are some easy, natural ways to counter and eliminate the effects of these dangers.

And now for the GOOD News—There is always a solution for every situation! I developed this cleanse to provide you with easy, at-home solutions for creating a Green Home, A Green Workplace & A Green Life!

- STEP 1: Clean the Air in Your Home & Workplace
- STEP 2: Clean the Water in Your Home & Workplace!
- STEP 3: Reduce the Stress in your Home & Workplace

STEP 4: Reduce the Radiation & Geopathic Stress in your Home & Workplace STEP 5: More "Green Living" Tips for Reducing Toxins in Your Living Environment

Product #1: Multi-Tech XJ-3000E Home or Office Air Purification Unit

Every day we breathe toxic indoor air and retain these poisons in your body! Fortunately there are things that we can do to clean the air that we breathe



at work and home. Removing pollutants from indoor air decreases your exposure to toxins and improves your health.

A great way to begin cleansing your air is by using the Multi-Tech XJ-3000E Air Purification Unit in your home or office. It has a cleaning capacity of 500 square feet. Put this purification

device in the area where most of your time is spent.

Product #2: WaterSafe®–Home Drinking Water Test Kit

This Watersafe® test kit contains everything you will need to find out simply and accurately if your water contains unsafe or undesirable levels of one or more of 8 common contaminants such as bacteria, lead, pesticide, etc.





Product #3: Safe Space®–Cell Phone Radiation Protectors

The Safe Space® Cell Phone Protector has been scientifically developed to effectively neutralize the radiation from electromagnetic fields (EMF), protecting your whole body. An added benefit of using the Safe Space® cell phone protector is that it generates and sustains a harmonic and balanced state in your energy field. This

device works on all cordless, mobile, cellular, portable phones and beepers. You can attach it in seconds and it won't interrupt your electronic device's reception.

Product #4: Safe Space II

The Safe Space II is a device that can neutralize dangerous Geopathic Stress, electromagnetic (EM) fields, and other harmful vibration energies. The focus for this product is for laptop or desktop computers, but it can be used in other small areas too.

There's no waiting or warming up; the Safe Space II starts to work when you position it. To continue to receive its beneficial influence on the area, it must remain in place. Without it in place, the area could return to its original disharmonious state.



The Safe Space II will work on electromagnetic fields at work or at home, on computers or other afflicted areas, bringing your environment into harmony and balance. It will create a space most favorable to work.

Learn more about the "Green Living" Cleanse at: www.globalhealingcenter.com/green-living-cleanse.html



I want to personally congratulate you on making the decision to educate yourself about cleansing.

I feel it's my purpose in life to teach you how critical it is to detoxify your body on the inside as well as the outside. Internal purification is the first, crucial step towards achieving maximum health and vitality. By cleansing your body on a regular basis and eliminating as many toxins as possible from your environment, your body can begin to heal itself, prevent disease, and become stronger and more resilient than you ever dreamed possible! I

constantly dream of changing the quality of life for all of us by revealing this valuable information. I firmly believe—the real definition of a doctor should be one who teaches, not one who prescribes. This is my gift to each and every one of you!

Live Green and Live Well-

Dr. Edward F. Group III, DC, ND, DACBN, DABFM

July A