451 Research

Essential insight for leaders of the digital economy.

The Languages of Capacity Planning: Business, Infrastructure & Facilities

Amy Spellmann; St. Louis CMG 4/19/16



The Languages of Capacity Planning: Business, Infrastructure & Facilities

Amy Spellmann	- amy.spellmann@451research.com	November 5, 2015
		CMG 2015
Richard Gimarc	- <u>richard.gimarc@ca.com</u>	Session 511

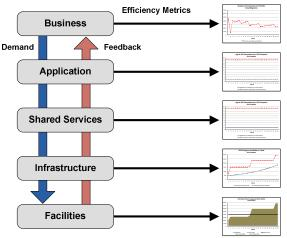


© 2015 The 451 Group and CA Technologies. All rights reserved.

The Languages of Capacity Planning The Challenge

Capacity Planning Stack

- Multi-level hierarchy
- Demand (↓)
- Feedback (1)
- Efficiency Metrics (→)
- Supports all elements of today's Digital Infrastructure
- Implementation is straightforward & transparent



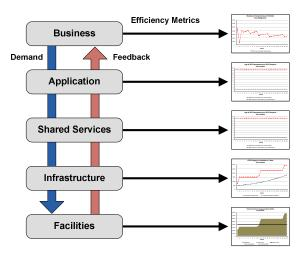
Challenge: Formulate & communicate demand

- How does Application talk to Business?
- How do Infrastructure planners talk to Facilities planners?



The Languages of Capacity Planning Our Approach

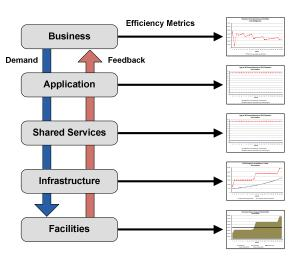
- Understand demand
- Revive the notion of Natural Forecasting Units (NFU)
- Use NFUs to express demand
- Apply this approach to a variety of execution environments





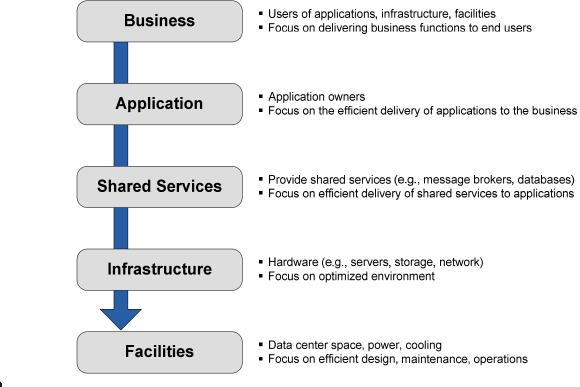
A Bit of History

- 2013 We presented the Capacity Planning Stack as a new way to view, analyze & communicate Digital Infrastructure capacity
- 2014 We presented a taxonomy that organizes the metrics supporting the Stack
- **Today** The Language of Capacity planning; utilizing the Stack to describe communication between the levels of the Stack for any service delivery model



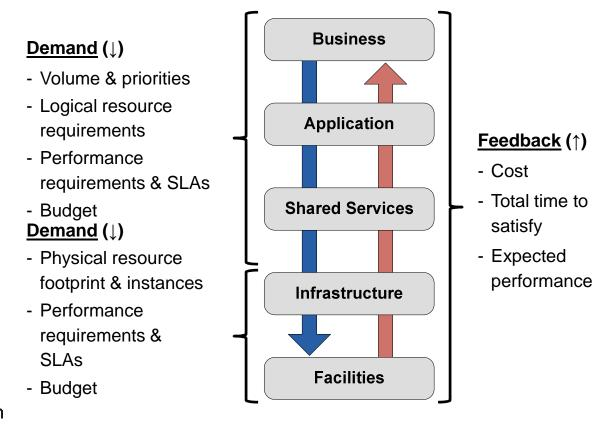


The Capacity Planning Stack





Demand & Feedback

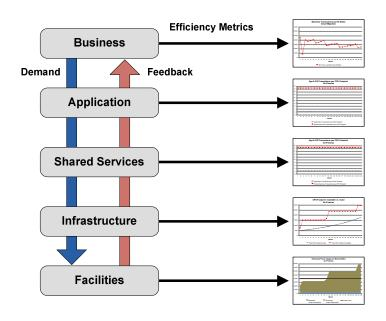




7

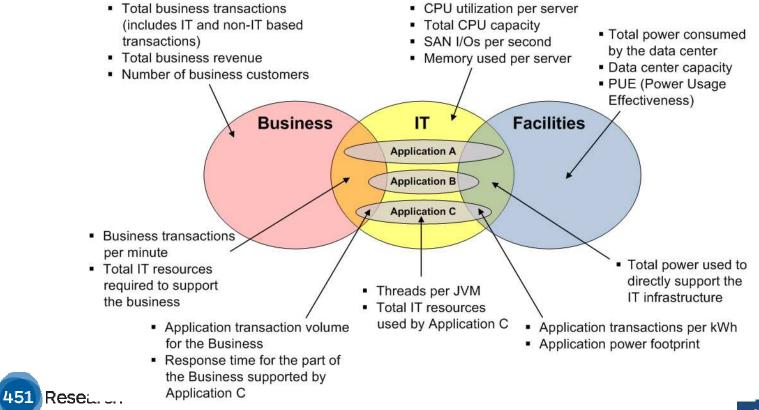
A Revolutionary Approach to Capacity Planning

The Capacity Planning Stack - a revolutionary approach to capacity planning that simplifies, structures and focuses the practice.



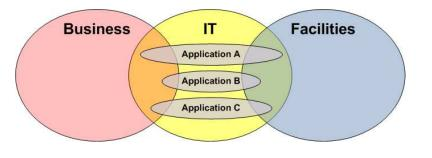


The Capacity Planning Stack Taxonomy




Benefits of the Stack Taxonomy

- Provides a structured approach to evaluating today's Digital Infrastructure
- Simplifies & guides the selection of metrics required to support decision making
- Equips the capacity planner with a structured way to think about, organize, communicate and collect the metrics that apply to the decision support process
- Paves the way for federated capacity planning across today's Digital Infrastructure





Planning Horizons

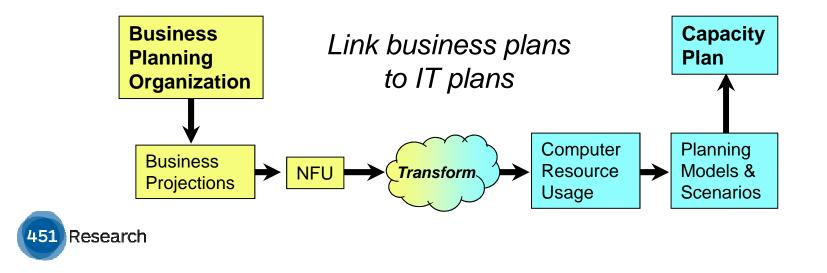




Business	Business planning horizons are generally in the range of 6 months to 1 year.		
Dusiness	business planning nonzons are generally in the range of 6 months to 1 year.		
	Factors that influence their planning horizon include:		
	New application deployment		
	Seasonal fluctuations (e.g., Black Friday and Cyber Monday)		
	Acquisitions and mergers		
	Organic workload growth		
Application	The Application planning horizon is generally in the 3 to 6 month range.		
	Factors that influence their horizon include:		
	New application rollout		
	DevOps		
	 Organic workload growth for existing applications 		
Infrastructure	Infrastructure planning horizon is also in the 3 to 6 month range.		
	 Although the Infrastructure and Application levels have similar planning horizons, the factors that drive them are different. The factors that drive the Infrastructure planning horizon include the following: Technology refresh 		
	Application support		
	Capacity demand		
	Procurement timelines		
Facilities	Facilities planning horizons are in the range of 5 to 10 years.		
	Since they are concerned with the hosting data center they want to plan for as few changes as possible because change is expensive and time consuming. Changes to support additional power, space and cooling are not small or incremental; that is the primary reason for their long-term view.		
	A consequence is that Facilities generally builds in more room for growth than the other Stack levels.		

Natural Forecasting Unit (NFU)

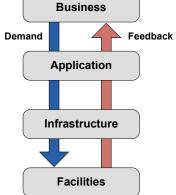
- Business metric that can be related to the use of computer system resources (e.g., CPU, I/O, memory, network traffic)
- Examples: Number of accounts, customers, loans, hotel beds, cars manufactured, product orders, insurance contracts, ...



NFUs & the Stack

- Each Stack level has its own notion of a Natural Forecasting Unit
- NFU demand is passed down the Stack from level to level.

		NFU Demand Factors (↓)	
Business	NFU:	Business volumetrics (e.g., number of loans)	Business
Application	Task:	Translate Business NFU to application architecture & metrics	Demand Fee
	NFU:	Application resource footprint and instance count (logical resources such as VMs, JVMs and threads)	Application
Infrastructure	Task:	Translate Application NFU into physical Infrastructure requirements	
	NFU:	Physical hardware requirements (e.g., servers, storage and network)	Facilities
Facilities	Task:	Translate Infrastructure NFU into Facilities space, power & cooling	
	NFU:	Power draw, space & cooling requirements	





NFU - Examples

Mortgage company

- Number of existing loans
- Number of new loans

Bank

- Number of accounts
- Number of customers using electronic How much CPU, I/O, etc. are bill payment

Insurance company

- Number of current insurance contracts
- Number of claims per month

Hotel chain

- Number of hotels & beds
- Number of registered guests

Challenge

How do you transform an NFU into computer system resource usage?

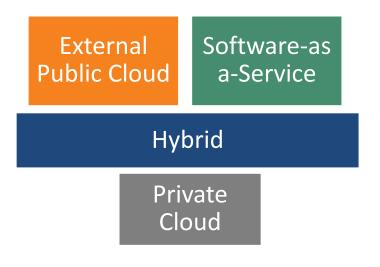
required to:

- Service an existing home loan
- Create a new loan
- Generate monthly statement
- Process a customer claim
- Register a new guest
- Generate bill for checkout



Best Execution Venue

Where is the best place to run a workload?



External Public Cloud:

Servers and storage on demand (AWS, Rackspace)

Private Cloud:

We own(or pretend we own) the servers and storage (Cloudstack, OpenStack, hosted private cloud)

Hybrid:

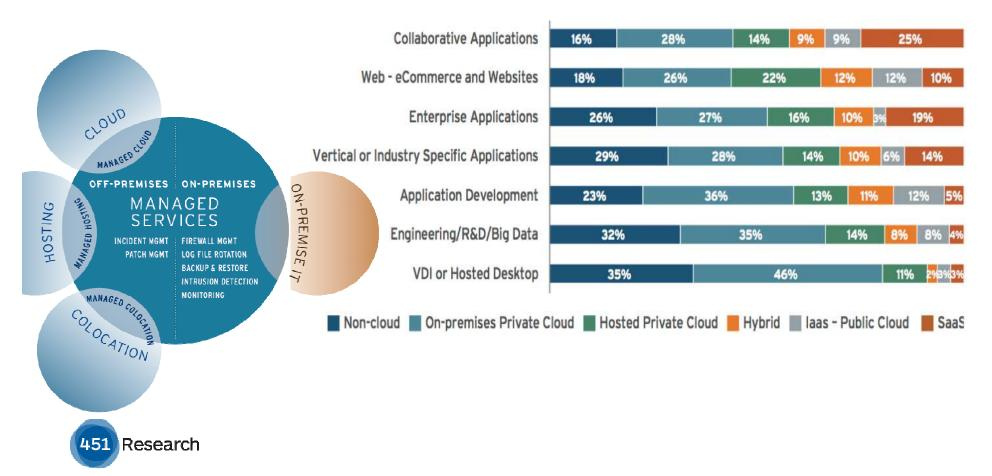
Private and public resources managed together as needed (RightScale, Dell)

SaaS:

Applications on demand (Salesforce, Google Docs)

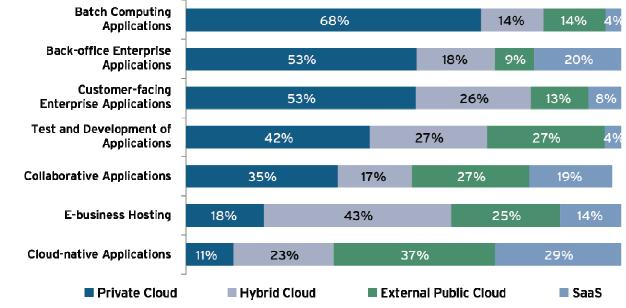


451 Research Best Execution Venue Thought Leadership



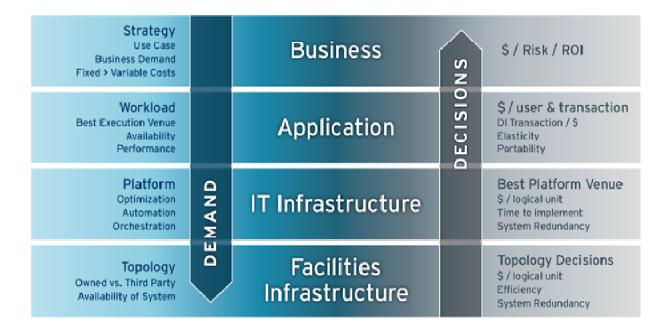
Best Workload Execution Venue: Cloud

For each of the following categories of workload/business functions, what is your primary deployment method likely to be in the next two years (internal private cloud, external public cloud, hybrid cloud, or SaaS)?



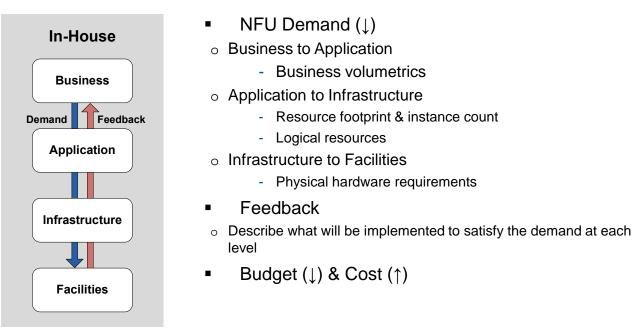


Business Demand Aligned to Best Execution Venue





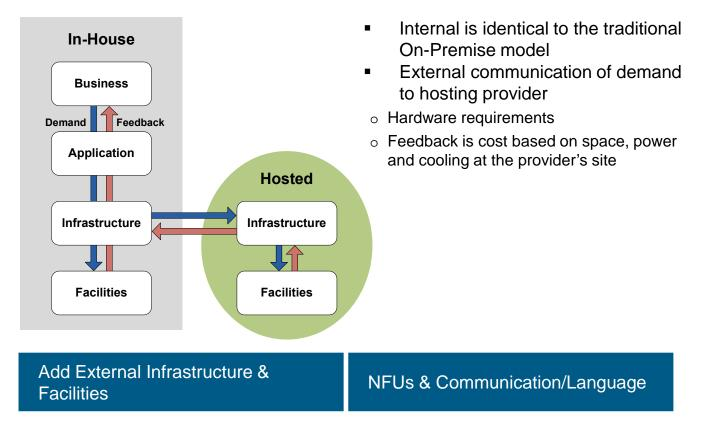
Traditional



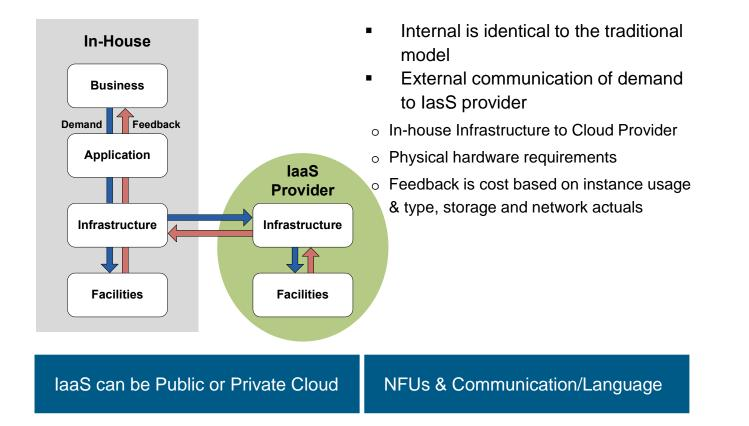
On-Premise Digital Infrastructure

NFUs & Communication/Language

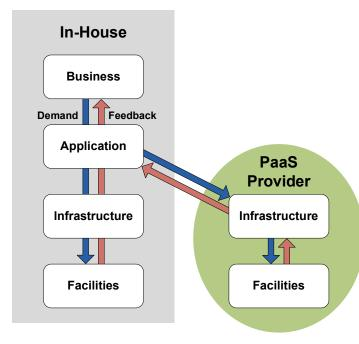
Hosted



laaS



PaaS

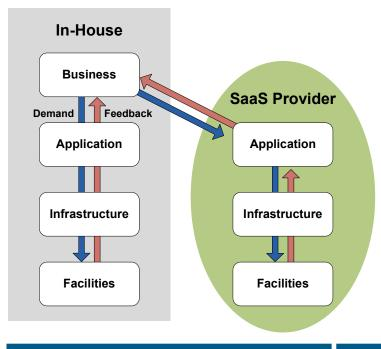


- Internal is identical to the traditional model
- External communication of demand to PaaS provider
- Application to PaaS Provider
- o Resource footprint & instance count
- o Logical resources
- o Primary use is development
- Feedback is cost based on instance usage & type, storage and network actuals

PaaS can be Public or Private Cloud NFUs & Communication/Language

22

SaaS



- Internal is identical to the traditional model
- In-house LOB to SaaS Provider
- Number of users, size of data stores, network traffic requirements, any specific SaaS customization or add-on features
- Feedback is cost based on actual users, special features, storage and network

SaaS will be external Cloud

NFUs & Communication/Language

IT-AS-A-SERVICE

Managing Capacity Across Best Execution Venues



What is ITaaS?

ITaaS is a business and operating model

Recognizes that lines of business (LOBs) have options for IT resources and services and the IT organization must compete for their business

ITaaS is enabled by a software-defined architecture

For private, public and hybrid clouds where infrastructure (e.g., servers, storage and networking) is virtualized, automated by software and delivered as a service

Uses self-service catalogues

Expose services (applications, tools, resources) to LOBs and users

IT organization acts as an advisor and broker

To recommend and/or curate additional resources and services, on-demand, to maintain resiliency and accommodate changing business needs

Performance metrics

Used to measure customer satisfaction and competitive positioning



ITaaS - Best Execution Venues

Every application has a best execution venue

- o Some are mature, others are evolving
- All are headed toward "the cloud"

Cloud computing is mainstream

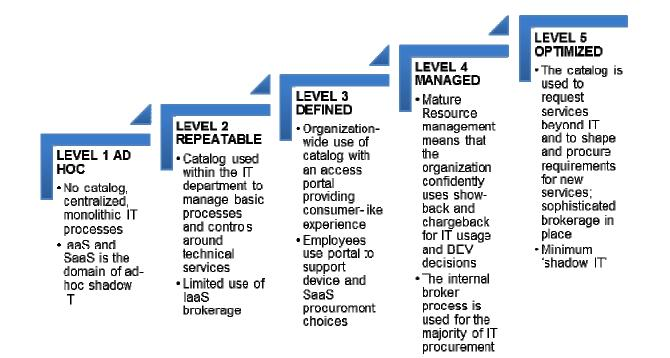
- o This means choice, access and diversity for IT
- o Benefits are material business drives choice of venue

There are ways to systematically make the best choice of venue for each workload

- Enterprises are making these choices today
- Providers are/should be targeting these workloads and creating the venues
- There is a snowball effect across the IT landscape as cloud begets automation and automation begets growth

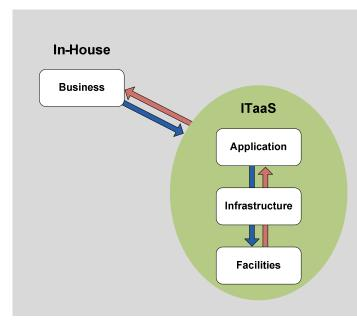


ITaaS - Maturity Model





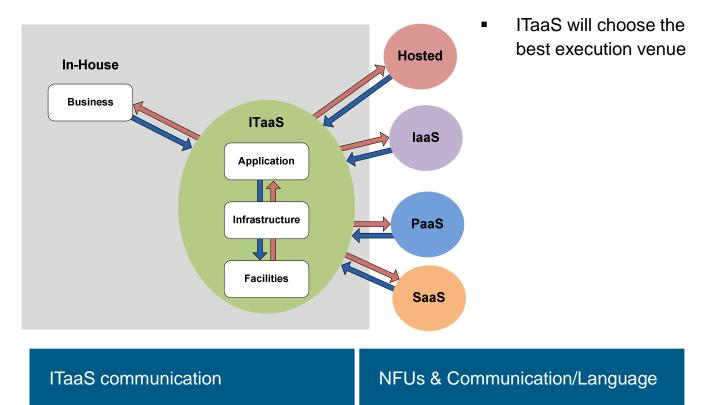
ITaaS - Basic



- Business communicates with ITaaS
- ITaaS makes its own internal decisions based on
- o Business demand
- o ITaaS internal operation
- ITaaS will choose the best execution venue
- Feedback is cost based on what is required to provide the satisfy the Business demand

ITaaS communication	NFUs & Communication/Language

ITaaS - Evolved



Case Study: Global Fortune 500 Consumer Product Co.

Pre transformation state:

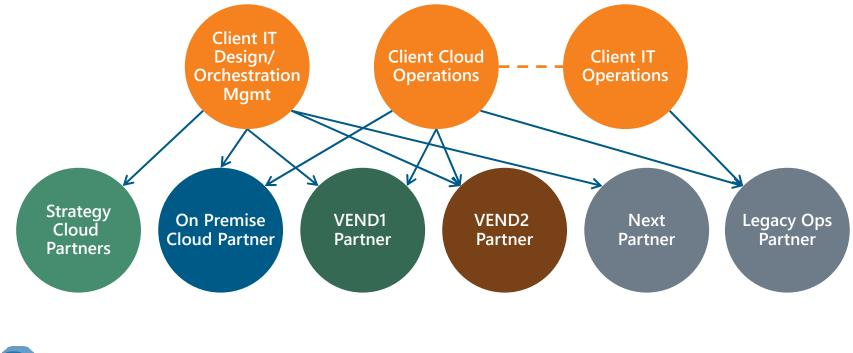
- Owned/operated multiple data centers
- Utilized third party managed services outsource provider
- Typical infrastructure design/develop/deploy times of 6+ months
- Traditional siloes of technology, development, operations and management
- All APP development efforts were bespoke standalone projects with no sharing of infrastructure

Cloud-First post transformation state:

- Started with consumer facing APPS deployed in private cloud.
- Experienced sticker shock of 10% rise in APP environment cost increase
- Version 2 deployed to AWS cloud technologies. On demand, elastic and turned OFF when not in use
- 20% reduction in TCO vs. pre transformed (non cloud) state
- Design/build times of less than 2 weeks start to finish

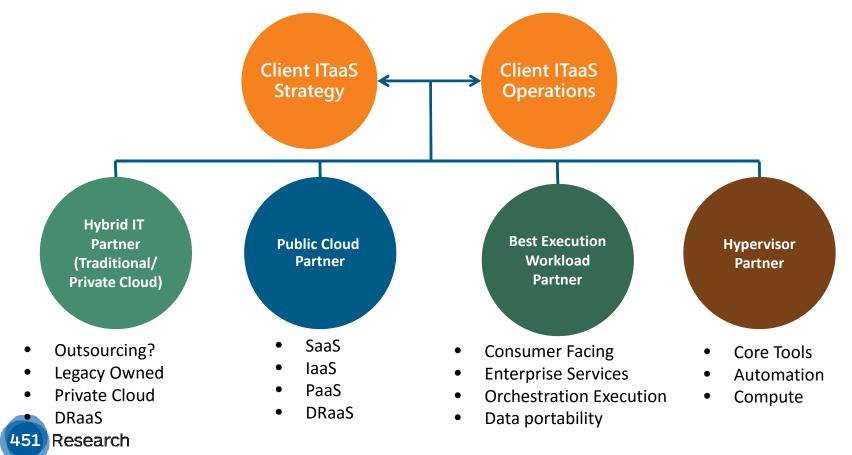


Previous Client Organizational Structure: Complex/Siloes





451 Research Recommended IT Organization



The Languages of Capacity Planning Summary

✓ Started with today's Digital Infrastructure

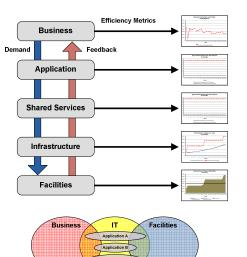
✓ Created the Capacity Planning Stack to describe the capacity planning process across the breadth and depth of the Digital Infrastructure

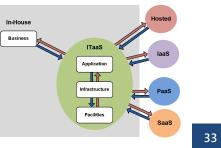
✓ Developed a taxonomy to organize our universe of metrics

✓ Revived the notion of an NFU - used as touch points between Stack levels

✓Illustrated how the Stack can be applied to a variety of execution venues

✓ Final step was to show how using the Stack is critical for ITaaS







The Languages of Capacity Planning What does this mean to you?

✓ Use the Stack to think about, discuss & approach capacity planning – all execution venues

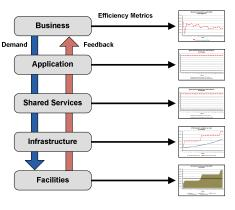
✓ Leverage the Stack taxonomy to organize and describe your metric requirements

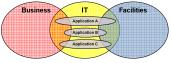
✓Think NFU

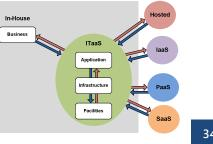
✓ Language "challenges" can often be traced back to NFU usage & assumed understanding

✓ Planning for the cloud fits into the Stack's framework

✓ Navigating the evolving landscape will require capacity planners to emerge as leaders in the transformation from traditional IT to ITaaS









Make an IMPACT in La Jolla



