# The Sounds of Th



Developed by Cherry Carl Artwork: ©Toonaday.com Toonclipart.com



### than thank thankful thanks Thanksgiving that thatch thatch that's thaw

th Words the theater theater theft their d them theme then then there there's

thermos these they thick thief thigh thimble thin thing



### more th Words

think third thirst thirsty thirteen thirty this thorn those though thought thread three threw thrifty thrill throat throb

throne through throw thud thumb thump thunder Thursday thus

#### That Thief! by Cherry Carl

We thought we saw a thief today. He wasn't short or thin. He seemed to be quite thirsty As he ran off with a grin. He didn't stop to thank us, But we didn't think to fuss. Next time we'll bring enough to share With a hungry, thieving bear!



Artwork: ©Toonaday.com Toonclipart.com

#### Buzz and Blow (Tune: The Mulberry Bush)

(Tune: The Mulberry Bush) Cherry Carl

Th can make two sounds, you know. Sometimes a buzz, sometimes a blow. With *think* and *thank* and *thumb* and *throw*, You always have to use the blow. Words like *there* and *those* and *these* Can make a buzz that makes you sneeze! Now here is something you should know: Most th words blow and blow. But few of them can buzz like *though*. So when you see a word like *thread* Try to see how it is said Just make a buzz and then a blow.

> (spoken emphatically:) If it sounds right . . . Well, then you'll know!




Artwork: ©Toonaday.com Toonclipart.com



th or t?



Say the name of each picture and listen to the beginning sound. Circle the *th* or *t*. Use the words in the word bank below to write the name of each picture.




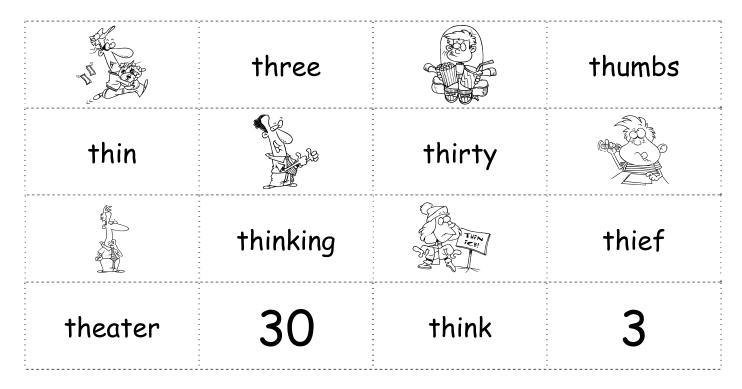
theater	thumbs	thin	thread	turtle
tug	think	thief	tell	

# It's a Match!




Look at the words and pictures below. Cut out each picture and word that match and glue them together in the boxes provided.





## Configuration Station (th)



thunder

thump


### Circle and Write



1.		think thank	
2.	A A A A A A A A A A A A A A A A A A A	thumps thumbs	
3.	THIN	thin than	
4.		three thread	
5.	D. C.	throw throat	



Say the name of each picture and listen to the beginning sound. Circle and color each picture that <u>begins</u> with the *th* sound and write *th* on the line below.





# Order in the Court!

Place the words below in alphabetical order.

1.	7
2.	<i>8</i>
3.	9.
4.	10
5	11
6.	12.

#### WORD BANK

this	that	thumb	think	thing	the
thank	then	than	thin	there	their



# Cloze the Gap! (th)

Read the following sentences, saying the word "think" when you come to a blank space. Use words from the *th* family to fill in the blanks and make sense. Reread your sentences to double check your choices!

1.	The policeman yelled, "Stop,	!"
2.	Don't forget to say	you to Grandma.
3.	Dad hit his	with the hammer. Ouch!
4.	We have a math test on	
5.	My sister is taller	than I am.
6.	We are going to the movie	on Saturday.
7.	How will we get	?
8.	Do you know how to	a needle?
9.	My brother is in the	grade.
10.	There are	kids in my family.
11.	What do you	about the new game?
12.	My dad takes a	of coffee to work every day.

#### WORD BANK

theater	thread	thumb	think	thermos	Thursday
thank	three	than	thief	there	third

# th Word Search



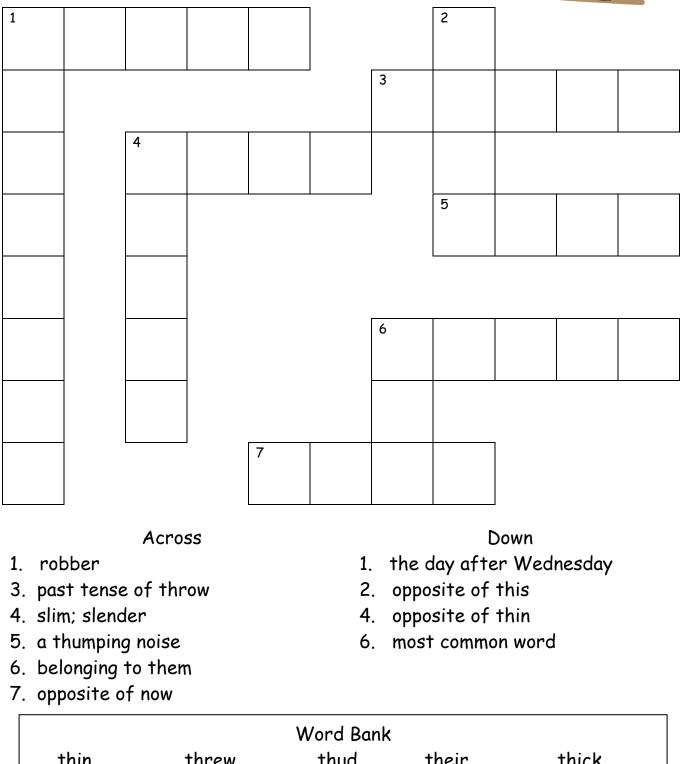
+	h	۵	n	k	b	+	h	e	n
h	С	f	j	+	h	i	n	k	b
۵	+		+	h	۵	n	f	+	+
+	h	e	r	e	0	Z	W	h	h
b	i	+	h	i	n	9	u	e	i
С	S	f	b	V		У	r	i	n
j	0	Z	W	С	†	h	e	r	e
+	h	u	m	b	Z	f	b	j	С

#### WORD BANK

this	that	thumb	think	thing	the
thank	then	than	thin	there	their

### th Crossword Puzzle

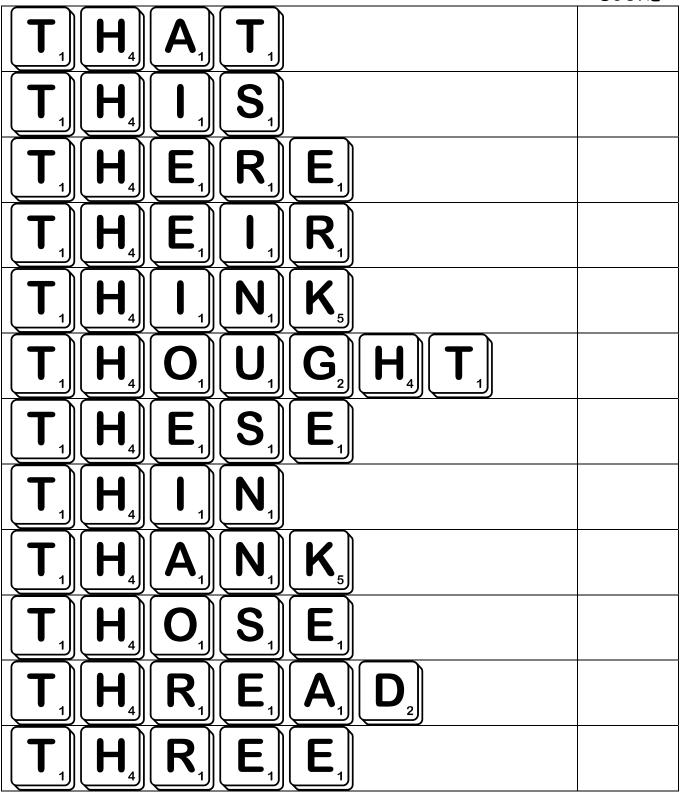






Word Bank						
thin	threw	thud	their	thick		
that	then	thief	the	Thursday		

### Score With Scrabble!


SCORE







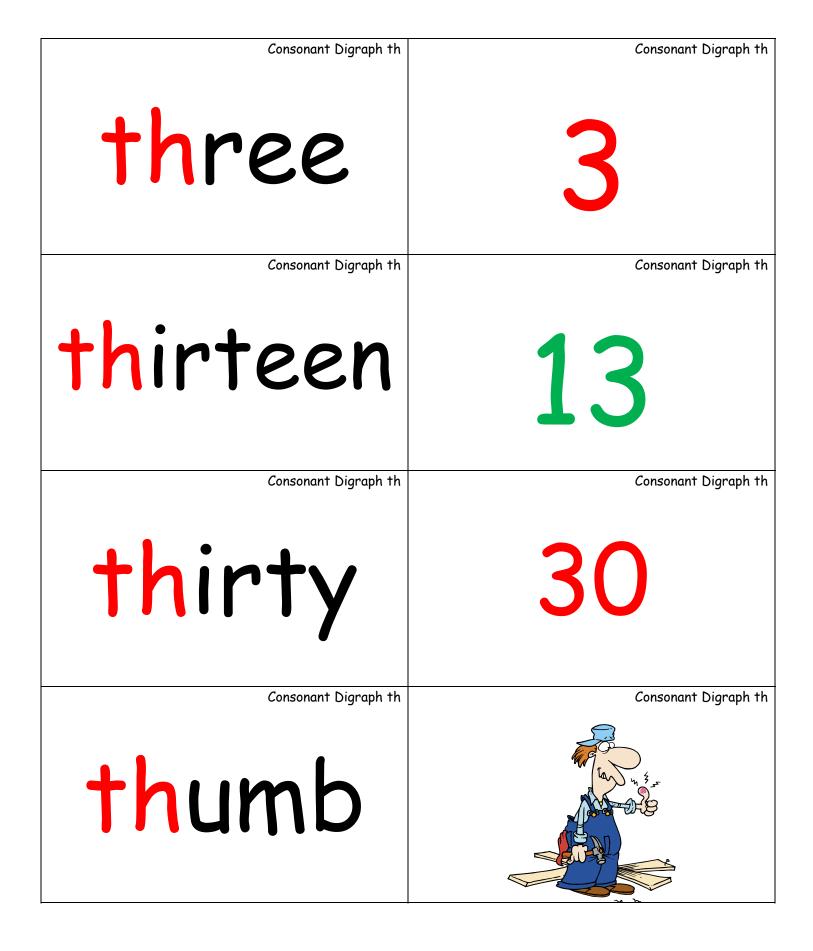








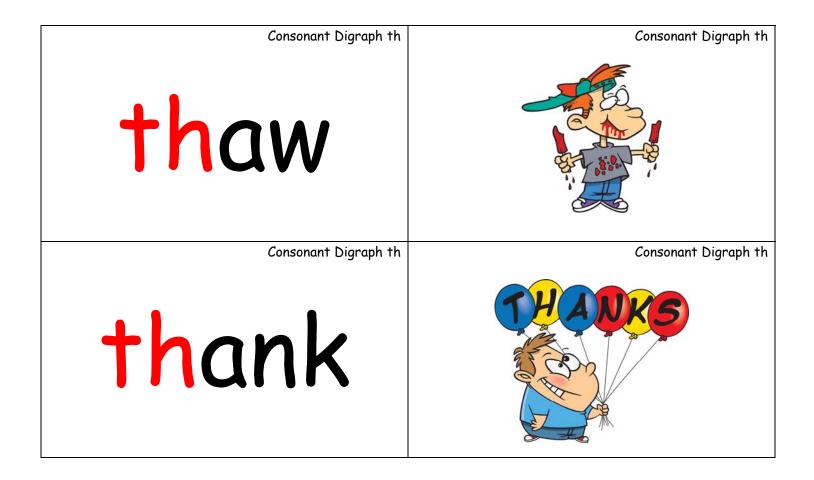












### Initial and Final "Th" Sort

- 1. Turn all of the cards word-side up in a pile.
- 2. Read the word cards quietly to yourself.
- 3. After reading each one, turn it over and look at the picture.
- 4. If you read the correct word, put the card in the Read Correctly section. If you did not read it correctly, put it in the Read Incorrectly section.
- 5. Re-read all of the words in the incorrect pile until you can read them all.
- 6. Make a chart in your learning log like this:

Initial (Beginning) Th Sound	Final (Ending) Th Sound
Example: <u>th</u> anks	Example: ba <u>th</u>

7. Copy each word from the cards onto the correct side of the chart.

