INTRODUCING MICHELIN® TIRE CARE. YOU TAKE CARE OF YOUR BUSINESS. WE'LL TAKE CARE OF YOUR TIRES.





MICHELIN® TIRE CARE™



A Fleet tire monitoring program that helps you maximize uptime and control costs.

 Uptime is everything. With MICHELIN® TIRE CARE™, you can get the most out of your assets and keep your fleet up and running with confidence. Here's how. Our fleet tire monitoring program offers comprehensive tire evaluation, analysis and network service you can trust for accurate, actionable guidance and smart, effective decision-making.





MICHELIN® TIRE CARE™ CAN HELP YOU





- Increase customer satisfaction
- Meet Delivery Times
- Reduce Road Service Calls
- Improve CSA Compliance
- Increase Driver Satisfaction
- Improve Fleet Safety
- Maximize Fuel Economy
- Improve Tire Mileage
- Improve Tire Selection & Inventory Control



MICHELIN® TIRE CARE™ DELIVERS REAL SAVINGS!



The high cost of downtime

A recent survey shows that trucking fleets average 1.5 downtime events per vehicle per year. Every mile lost, every minute wasted, is costing you money.



- Service technician fees
- Material costs
- Lost casing
- Driver salary
- Replacement dispatch
- Lost business



MICHELIN® TIRE CARE™ GIVES YOU TWO PROGRAMS TO CHOOSE FROM:



FLEET READY

Provides regular evaluation of all vehicle tires to guarantee their readiness for the road.

OR

FLEET FIT

Delivers all the benefits of Fleet Ready, plus added insights and guidance to lower your total tire costs.





FLEET READY...



MAXIMIZE YOUR UPTIME



4 STEPS:

- 1) Fleet Evaluation
- 2) Identify Downtime & Cost Threats
- 3) Actionable Reports
- 4) Take Action



STEP 1: FLEET EVALUATION



Comprehensive, Expert Tire Evaluation and Electronic Data Capture



- Trained MICHELIN® Commercial Services Network™ technicians
- State-of-the-art system for digital data capture
- Nationwide coverage through the MICHELIN[®] Commercial Service Network[™]
- Audited for quality





STEP 2: IDENTIFY DOWNTIME & COST THREATS



Fight Downtime Before It Happens

Focus on the Immediate Tire Needs that lead to Downtime, Low Mileage and High Fuel Costs



Critical Six Factors:

- Low Air Pressure
- High Air Pressure
- Missing Valve Caps
- Mismatch Air Pressure
- Mismatch Tire Height
- Irregular Tire Wear

PLUS! Full Visual Inspection



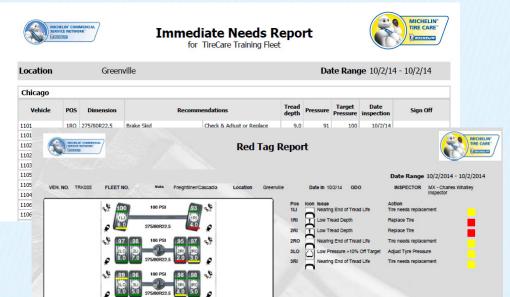
STEP 3: ACTIONABLE REPORTS



Accurate, Easy-to-Use Guidance for Effective Decision-Making

Actionable reports.

Receive them via email or access online.



Reports:

- Immediate Needs and Red Tag
- Critical Six Summary
- Estimated Tire Replacement
- Fleet Inspection Details




STEP 4: TAKE ACTION



The MICHELIN[®] Commercial Service Network[™] provides the solution, with all the resources & expertise to handle your service needs.

- Consistent, High-Quality Service Nationwide
- TIA Certified Technicians
- Full Adherence to Your Service Operating Standards

Or, you can choose your own repair option.





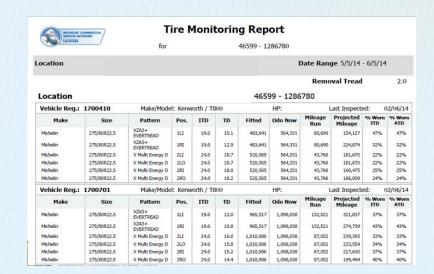
FLEET FIT...



MAXIMIZE UPTIME & CONTROL COSTS

Fleet Fit improves your bottom line by bringing you the benefits of Fleet Ready, plus insight on:

- Tire by wheel position and application
- Forecasting and budgeting
- Tire optimization by vehicle





CHOOSE THE PLAN THAT FITS YOUR FLEET



CHOOSE THE PLAN THAT FITS YOUR FLEET.

| | FLEET READY | FLEET FIT |
|---|----------------|--------------|
| EVALUATION & ANALYSIS | | |
| Tire Evaluation | 4 | 4 |
| Tread Depth | 4 | * |
| Irregular Wear | 4 | 4 |
| Air Pressure | 4 | 4 |
| Missing Valve Caps | 4 | 4 |
| Mismatched Duals | 1 | 1 |
| Other Visual Observations | 1 | 1 |
| Tire Detail Record, Update & Verification Tire Brand, Size, Tread, New or Retread | | ~ |
| Monitor Tires for Performance Data | | 4 |

| | FLEET READY | FLEET FIT |
|--|----------------|--------------|
| REPORTING | | |
| Results Via Email Within Minutes of Tire Evaluation | 4 | 4 |
| Immediate Needs | 4 | 4 |
| Fleet Inspection Summary | V | 4 |
| Inspection Report | 4 | V |
| Advanced Forecasting & Budgeting | | 4 |
| Fleet Analysis | | 1 |
| Tire Performance | | 4 |
| Cost Per Mile | | 1 |



MAXIMIZE UPTIME AND CONTROL COSTS WITH MICHELIN® TIRE CARE™.

Keep Your Fleet Up and Running.



To locate a participating MICHELIN® TIRE CARE™ service provider or for more information:

Web: michelintruck.com/tirecare*

Email: michelin.tirecare@us.michelin.com



Reports



Tire Care® Reports

Fleet Ready

- Immediate Needs
- Red Tag
- Fleet Inspection Sheet
- Critical Six
- Fleet Inspection Analysis
- Fleet Noted Issue
- Vehicle Inspection List
- Tire Audit Summary
- Estimated Replacement Report

Fleet Fit

- Tire Monitoring Report
- *Enriched detail under each Fleet Ready report*

Emailed Immediately To Fleet

Available on www.mcsn.tyrecheck.com

Immediate Needs Report



Location

1103

1105

1105

1104

1106

1106

Immediate Needs Report



Date Range 10/2/14 - 10/2/14

10/2/14

10/2/14

10/2/14

10/2/14

10/2/14

10/2/14

for TireCare Training Fleet

| Chicago | | | | | | | | | |
|----------------------|-----|-------------|------------------------------|---------------------------|----------------|----------|--------------------|--------------------|----------|
| Vehicle | POS | Dimension | Recommendations | | Tread depth | Pressure | Target Pressure | Date inspection | Sign Off |
| 1101 1RO 275/80R22.5 | | 275/80R22.5 | Brake Skid | Check & Adjust or Replace | 9.0 | 91 | 100 | 10/2/14 | |
| 1101 | 2LO | 275/80R22.5 | Low Pressure >20% Off Target | Check & Adjust or Replace | 4.0 | 78 | 100 | 10/2/14 | |
| 1102 | 2RO | 275/80R22.5 | Low Pressure >20% Off Target | Check & Adjust or Replace | 8.0 | 76 | 100 | 10/2/14 | |
| 1102 | 2RO | 275/80R22.5 | Object Penetrating | Check & Repair or Replace | 8.0 | 76 | 100 | 10/2/14 | |
| | | | | | | | | | |

Low Pressure >20% Off Target Check & Adjust or Replace

Low Pressure >20% Off Target Check & Adjust or Replace

Low Pressure >20% Off Target | Check & Adjust or Replace

Low Pressure >20% Off Target Check & Adjust or Replace

Replace Tire

Replace Tire

What Is It

 A to-do list of immediate items to be fixed, in a checklist form that can be handed to a serviceperson

1RI 275/80R22.5

1LO 275/80R22.5

1LI 275/80R22.5

1RI 275/80R22.5

2LO 275/80R22.5

275/80R22.5

Greenville

Tread Tearing

Low Tread Depth

Benefits To The Fleet

57

65

98

100

100

100

100

100

100

- Actionable reporting
- Simple to read

8.0

13.0

15.0

6.0

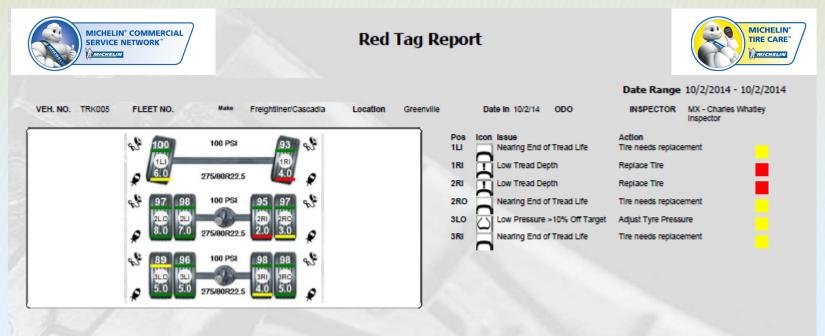
2.0

12.0

 Lends a method for accountability (Sign Off column for Tech)



Red Tag Report

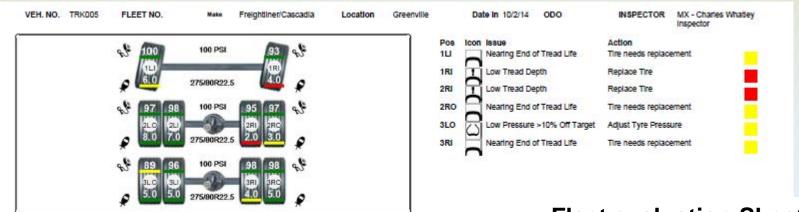


What Is It

- A visual representation of the Immediate Needs Report to be used by a manager
- Only lists vehicles with an immediate need

- Immediately Actionable reporting
- Complete perspective of "at risk" vehicles
- Can be efficient and proactive by addressing all issues on an "at risk" vehicle

Fleet Evaluation Sheet







What Is It

- Summarizes number of vehicles / tires inspected
- Summarizes all issues

- Optimize your tire program by addressing your most common issues
- Be proactive by addressing
 warnings before they become
 problems

Critical Six




Critical six report

TireCare Training Fleet All locations







| | Tires inspected | Floet |
|-----------------------|-----------------|-------------|
| Savings achievable | \$4,500.00 | \$12,446.81 |
| Total Cost Of Service | \$10.00 | \$27.66 |
| Profit | \$4,490.00 | \$12,419.15 |

What Is It

 Analytical report that matches Critical 6 findings, with fleet standards and standard costs, to provide a snapshot of the cost impact of current tire conditions


Benefits To The Fleet

 Analysis to help manage fleet tire conditions to deliver overall optimal performance



Fleet Inspection Analysis





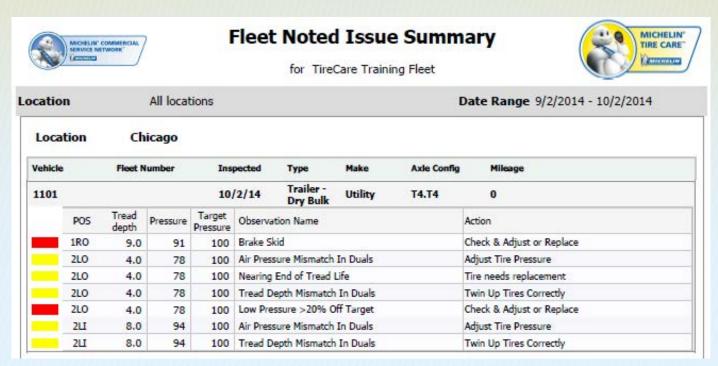
What Is It

Details all evaluation data

- Evaluation verification
- Optimize your tire program by addressing your most common issues
- Be proactive by addressing warnings before they become problems



Fleet Noted Issue



What Is It

 Lists every items that is red or yellow. Quick summary of all issues to be acted on either immediately or near-term

- Accountability for the dealer
- Ensure program adherence



Vehicle Inspection List



Vehicle Inspection List

for TireCare Training Fleet



All locations

Date Range 9/2/14 - 10/2/14

Fleet Summary

| Location | No. of vehicles | No. of Inspections | Inspected Vehicles | Vehicles inspected more than once | % Completed |
|------------|-----------------|-----------------------|-----------------------|--------------------------------------|-------------|
| Chicago | 20 | 6 | 6 | 0 | 30 % |
| Greenville | 10 | 5 | 5 | 0 | 50 % |
| TOTAL | 30 | 11 | 11 | 0 | 37 % |

Chicago

Location

Trailer - Dry Bulk

| Vehicle Reg. | Date Inspected |
|--------------|-------------------|--------------|-------------------|--------------|-------------------|--------------|-------------------|
| 1107 | | 1108 | | 1109 | | 1110 | |
| 1111 | | 1112 | | 1113 | | 1114 | |
| 1115 | | 1116 | | 1117 | | 1118 | |
| 1119 | | 1120 | | 1101 | 10/2/14 | 1102 | 10/2/14 |
| 1103 | 10/2/14 | 1104 | 10/2/14 | 1105 | 10/2/14 | 1106 | 10/2/14 |

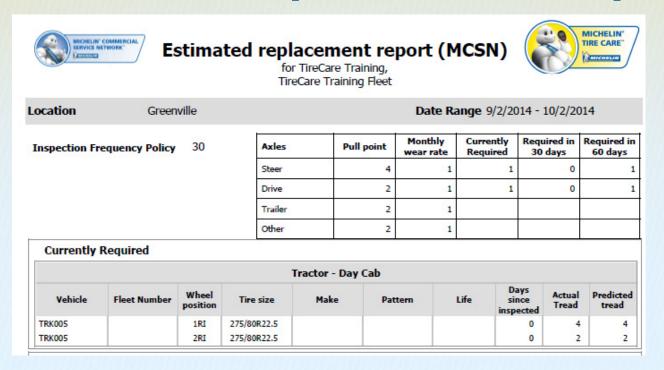
What Is It

 Lists all vehicles evaluated over a give date range

- Creates accountability
- Confidence that the work is completed



Estimated Replacement Report

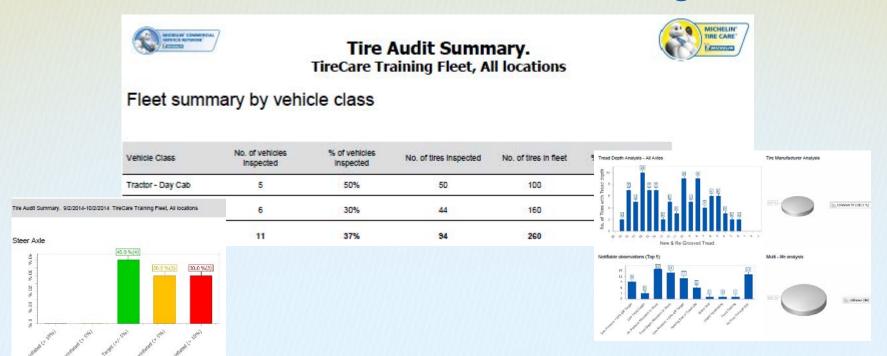


What Is It

 Lists all tires and their tread depths & pull points.

- Provides tire purchaser with a forward-looking estimate of tire needs.
- Extremely helpful for budget management

Tire Audit Summary



What Is It

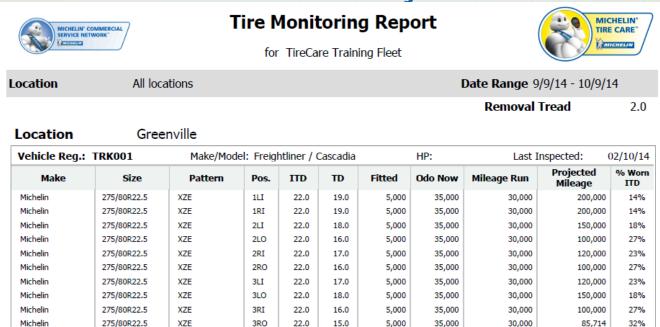
 Provides a 3 page executive summary of the inspection work and findings

- Ideal for management use
- Quick inspection verification
- Helpful graphs highlight estimated tire replacement for purchasing and inventory decision-making



Tire Monitoring Report

Fleet Fit Only



What Is It

 Provides tire mileage records for each wheel position

- Comprehensive understanding of tire performance for effective tire selection decisions
- Enables detailed, forward looking estimate of tire spend for more accurate budgeting