

Investor Presentation March 9, 2021



Forward-looking Statements



This presentation contains "forward-looking statements" within the meaning of applicable Canadian and U.S. securities laws. Such statements reflect the current expectations of management of the Company's future growth, results of operations, performance and business prospects and opportunities. Wherever possible, words such as "may", "would", "could", "will", "anticipate", "believe", "plan", "expect", "intend", "estimate", "potential for" and similar expressions have been used to identify these forward-looking statements. These statements reflect management's current beliefs with respect to future events and are based on information currently available to management. Forward-looking statements involve significant risks, uncertainties and assumptions. Many factors could cause the Company's actual results, performance or achievements to be materially different from any future results, performance or achievements that may be expressed or implied by such forward-looking statements, including, without limitation, those listed in the "Risk Factors" section of the Company's Annual Report on Form 20-F for the fiscal year ended December 31, 2019 and the Company's 2020 annual management's discussion and analysis (which may be viewed at www.sedar.com and at www.sec.gov). Information contained in this presentation is qualified in its entirety by such public filings. Should one or more of these risks or uncertainties materialize, or should assumptions underlying the forward-looking statements prove incorrect, actual results, performance, or achievements may vary materially from those expressed or implied by the forward-looking statements contained in this presentation. These factors should be considered carefully, and prospective investors should not place undue reliance on the forward-looking statements. Although the forward-looking statements contained in the presentation are based upon what management currently believes to be reasonable assumptions as of the date of this presentation, there is no assurance that actual results, performance or achievements will be consistent with these forward-looking statements. This presentation does not constitute an offer to sell any class of securities of the Company in any jurisdiction. There is no assurance as to the whether hospitals will purchase at any assumed prices. The Company does not forecast what portion of the total addressable market it will be able to capture. The Enos™ robotic single access surgical system has not been cleared or approved for marketing or approved for investigational use by the U.S. Food and Drug Administration or any other regulatory authority in any other jurisdiction. This presentation is provided solely for informational purposes.

The data from the sources referenced in the footnotes on Slide 6 speak as of their original publication dates (and not as of the date of this presentation) and the opinions and market data expressed in those reports are subject to change without notice (including without limitation from the intervening impacts of the COVID-19 pandemic). The reports referenced are third party sources and have not been independently verified by Titan Medical Inc. and their accuracy and completeness and any underlying assumptions for the market estimate and projections contained therein have not been independently verified.

2

Titan Medical Inc.

Robotic-assisted technologies

- Developing a versatile surgical platform intended to perform general abdominal surgeries through a single access point.
- Designed to deliver clinical performance, ease of use, operating room efficiency, and hospital economics, with the potential for patient benefits of less trauma and scarring and faster recovery times.



Company Highlights



	✓ Leveraging Titan's technology and intellectual property wind milestone-based license payments of up to \$41 million			
Strategic Engagement: Medtronic Development & License Agreements	✓ First milestones met; \$20 million already received			
	✓ Titan maintains IP rights necessary to independently develop and commercialize its single access robotic technology			
Established Multi-purpose Facility in Chapel Hill, North Carolina	✓ Customized facility in robotics technology hub near key product development service providers			
Innovation Leader	✓ Expert in-house technical management and engineering talent leading and executing product development			
	✓ Growing intellectual property portfolio - now over 150 patents awarded or pending			

Evolution of Abdominal Surgery

0


Driving improved patient outcomes




- Open surgery offers broad application
- Requires significant hospitalization and recovery times
- Risk of adverse events



- Minimally Invasive Surgery (MIS) has been increasing over the past 25 years
- Reduced hospitalization time
- Reduced risk of adverse events
- Requires highly skilled surgeons



- Robotic surgery further expands on MIS benefits
- Technology remains expensive with procedural and operational limitations
- Requires multiples access points, which may extend recovery time



- da Vinci SP® single port robotic system received FDA clearance for urology in 2018, ENT in 2019
- Titan Medical plans to deliver robotic visualization, precision and dexterity through a single incision or natural orifice to reduce hospitalization time and improve patient outcomes

Addressable Market



- US surgical robotics market may potentially reach \$18 billion¹ in future years, with up to 6 million addressable procedures:
 - \$13 billion in procedures revenue
 - \$ 3 billion in service revenue
 - \$ 1.9 billion annual capital equipment upgrade revenue
- Titan's <u>initial</u> target is **benign gynecologic surgery**, representing a **~\$1 billion** market segment based on internal revenue estimates of \$1,500* per procedure:
 - Abdominal Hysterectomy: 306,000 procedures per year in U.S.²
 - Salpingo-Oophorectomy and Oophorectomy: 315,000 procedures per year in U.S.²
 - Endometriosis³:
 - Underdiagnosed, affect about 5 million U.S. women (mostly commonly in their 30s/40s)
 - Surgery usually chosen for severe symptoms
 - May be performed in outpatient surgery setting

⁽¹⁾ Source: Bank of America Merrill Lynch: Intuitive Surgical: Tide still rising...a fresh, detailed look at the US TAM for surgical robotics, published 12 August 2019

⁽²⁾ Source: Life Science Intelligence Report LSI-PV-US1753SU, published 2017

⁽³⁾ Source: A Fact Sheet From the Office on Women's Health, Depart of Health & Human Services, USA, www.womenshealth.gov

^{*} The Company does not forecast what portion of the total addressable market it will be able to capture or the revenues it will generate from any such portion

Enos™ System Overview





- Versatile single access robotic surgery solution
- Designed to overcome multi-port robotic surgery limitations
- Smaller operating room footprint than multi-port systems
- Engineered for performance,
 efficiency and cost-effectiveness
- Expected to provide a solution for underserved market segments



Integrated software for simulation training

Open, unobtrusive 3D high-definition display balances surgical immersion, situational awareness

Natural handle interface

Multi-configurable elbow rest and foot pedal positioning

focus enha and r

Ergonomicallyfocused design to enhance comfort and reduce fatigue

Easily maneuverable with swiveling easy-gliding coasters

Enos™ Patient Cart

Single-arm configuration with no external moving parts facilitates simple setup and assistant-friendly surgery



Easy to load and unload instruments through detachable camera insertion tube with integrated 2D high-definition camera

Single-port enables swift multi-quadrant positioning

Compact, rollers enable mobility to maneuver and position

Instruments and steerable 3D

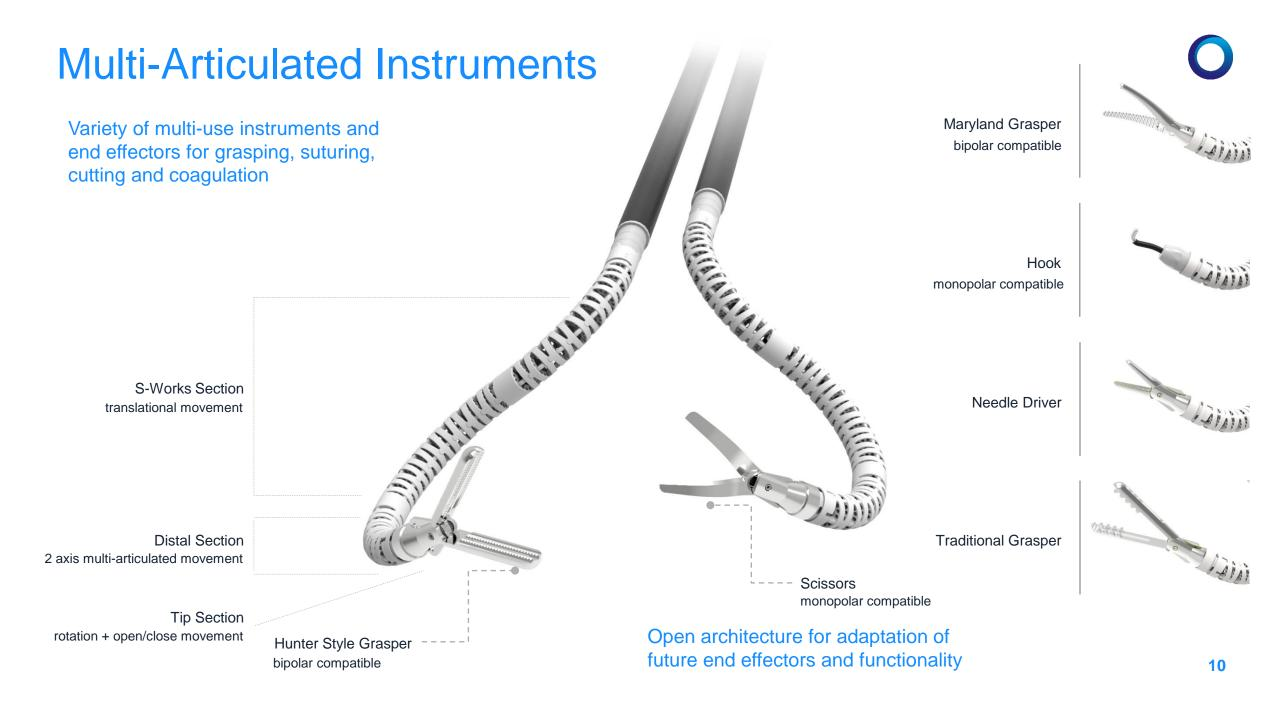
high-definition camera

insertion tube of 25 mm

diameter

delivered through camera

Minimal cable management in OR



Intellectual Property

A unique single access robotic surgery system that is differentiated by its patented multi-articulating instruments, user interface and ergonomic features.

Differentiated and innovative design provides a strong position on freedom to operate.

U.S. & 71 International Patents Issued* 86 Applications Pending*

Areas of Titan Medical's single access robotic surgical system covered by patents or pending applications







^{*} Current as of the date of this presentation based on information available to the Company. Official figures based on records with worldwide patents offices may differ.

Pre-clinical Procedures



45 Procedures Performed to Date (live porcine studies unless indicated; excludes 15 GLP)

- GYN and GYN-ONC (8 procedures at Columbia University and Florida Hospital)
 - Radical Hysterectomy with Bilateral Salpingo Oophorectomy and Bilateral Pelvic / Para-Aortic Node Dissection
 - Simple Hysterectomy with Bilateral Salpingo Oophorectomy and Bilateral Pelvic Node Dissection
 - Simple Hysterectomy with Bilateral Salpingo Oophorectomy
- Urology (19 procedures at IHU Strasbourg and Florida Hospital)
 - Hemi-Nephrectomy and Partial Nephrectomy
 - Prostatectomy (Human Cadaver)
 - Pyeloplasty
 - Ureteral-Bladder Anastomosis
- General Surgery (14 procedures at IHU Strasbourg and Florida Hospital)
 - Cholecystectomy (1 Human Cadaver, 5 Live Porcine)
 - Nissen Fundoplication (1 Human Cadaver, 3 Live Porcine)
 - Esophagectomy (Human Cadaver)
 - Gastrectomy
 - Splenectomy
- Colorectal (4 procedures at Florida Hospital)
 - Colectomy
 - Low Anterior Resection

Peer-reviewed Abstracts



- Multi-disciplinary applications of a new robotic platform by Barbara Seeliger, MD and Lee Swanstrom, MD (IHU Strasbourg)
 Accepted and presented at Society of American Gastrointestinal and Endoscopic Surgeons Meeting, Seattle, WA, April 2018
- 2. Single-port prostatectomy using SPORT Surgical System by Eric Barret, MD (IMM, France)
 Accepted and presented at EAU Section of Urology Technology Meeting, Modena, Italy, May 2018
- 3. Multispecialty single port robotic technology applied in the live animal model: proof of concept by Travis Rogers, MD, Eduardo Parra Davila, MD, Vipul Patel, MD (all from Florida Hospital), Ricardo Estape, MD (South Miami GOG) and Armando Melani, MD (IRCAD Brazil)
 Accepted and presented as a poster at Society of Robotic Surgery Meeting, Stockholm, Sweden, June 2018
- 4. Feasibility of single-port partial nephrectomy using SPORT surgical system by Eric Barret, MD (IMM, France)
 Accepted and presented as a poster at Society of Robotic Surgery Meeting, Stockholm, Sweden, June 2018
- 5. Single-port robotic partial and hemi nephrectomy using a novel single port robotic platform by Sebastien Crouzet, MD (University of Lyon, France) and Barbara Seeliger, MD (IHU Strasbourg)
 Accepted and presented at EAU Robotic Urology Section Meeting, Marseille, France, September 2018
- 6. Reverse Objective Structured Assessment of Technical Skills (Reverse-OSATS) as a means of measuring the capability of the Titan Medical SPORT Surgical System on core surgical principles by Chetna Arora, MD, Arnold P. Advincula, MD (both from Columbia University Medical Center) and William B. Burke, MD (Stony Brook Cancer Center)

 Accepted and presented at Society of European Robotic Gynecologic Surgeons Meeting, Milan, Italy, September 2018
- Multispecialty single port robotic technology applied in the live animal model: proof of concept by Travis Rogers, MD, Eduardo Parra Davila, MD, Vipul Patel, MD (all from Florida Hospital), Ricardo Estape, MD (South Miami GOG) and Armando Melani, MD (IRCAD Brazil)
 Accepted and presented at World Congress of Endourology Meeting, Paris, France, September 2018
- 8. Feasibility of single-port partial nephrectomy using SPORT surgical system by Eric Barret, MD (IMM, France)
 Accepted and presented at World Congress of Endourology Meeting, Paris, France, September 2018
- 9. Reverse Objective Structured Assessment of Technical Skills (Reverse-OSATS) as a means of measuring the capability of the Titan Medical SPORT Surgical System on core surgical principles by Chetna Arora, MD, Arnold P. Advincula, MD (both from Columbia University Medical Center) and William B. Burke, MD (Stony Brook Cancer Center)

 Accepted and presented at American Association of Gynecologic Laparoscopists Global Congress, Las Vegas, NV, November 2018

Published Manuscript



Surgical Endoscopy Enabling single-site laparoscopy: the SPORT platform

Barbara Seeliger¹ · Michele Diana¹ · Jelle P. Ruurda² · Konstantinos M. Konstantinidis³ · Jacques Marescaux¹ · Lee L. Swanström^{1,4}

- 1 IHU-Strasbourg Institute of Image-Guided Surgery, 1, place de l'Hôpital, 67091 Strasbourg Cedex, France
- 2 Department of Surgical Oncology, University Medical Center, Utrecht, Utrecht, Netherlands
- 3 Department of General, Bariatric, Laparoscopic and Robotic Surgery, Athens Medical Center, Athens, Greece
- 4 Division of GI/MIS, The Oregon Clinic, Portland, OR, USA

Financial Highlights (millions)



	Pro Forma (1)	Unaudited	Audited	Audited
	1/31/21	1/31/21	12/31/20	12/31/19
Cash, cash equivalents	\$ 65.5	\$ 42.5	\$ 25.5	\$ 0.8
Total current assets	\$ 66.9	\$ 43.9	\$ 26.9	\$ 1.7
Short-term debt	\$ 1.9	\$ 1.9	\$ 1.9	\$ 0.0
Other current liabilities ⁽²⁾	\$ 7.7	\$ 7.7	\$ 4.7	\$11.4
Working capital ⁽²⁾	\$ 57.3	\$ 34.3	\$ 20.3	\$(9.7)

⁽¹⁾ including gross proceeds of \$23 million from financing which closed February 24, 2021

⁽²⁾ excluding non-cash warrant liability

2021-2022 Value Creation Milestones



Complete Enos[™] Product Development and Tooling for Manufacturing

- Software verification and validation
- Manufacturing of instruments and camera systems in-house
- Production of workstations and patient carts for clinical studies

Expand IP Portfolio

Execute Medtronic Milestones

Associated license payments of \$21 million

Verify System Performance

- Independent laboratory testing
- Surgeon engagement in preclinical studies
- Human factors evaluation

Submit Investigational Device Exemption (IDE) application to FDA

Conduct IDE Clinical Studies

- Engage surgeons and sites, enroll patients
- Complete surgeries and patient follow-up
- Compile data for FDA marketing authorization application

Investment Highlights



Novel Clinical Paradigm

Promising Physician Feedback

Robust IP Portfolio

Disruptive Technology

Favorable Market Dynamics

Strong Balance Sheet

- ✓ Multi-articulated instrument triangulation through a single incision or natural orifice to reduce trauma and improve patient outcomes
- ✓ Tested by US and EU surgeons from 4 surgical disciplines in 60 preclinical studies, resulting in peer-reviewed abstract presentations and a published manuscript
- ✓ Growing portfolio of more than 150 global patents and applications
- ✓ Validated by Medtronic Development & License Agreements
- ✓ Projected savings on capital equipment, service and procedure costs
- ✓ Potentially offering faster patient recovery times, less trauma and scarring, shorter hospital stays, and reduced use of pain medications
- ✓ Currently underpenetrated abdominal surgery market due to complexity and costs associated with existing robotic surgical systems
- ✓ Hospital objectives to increase procedure throughput and reduce hospital stays, especially in post-COVID-19 environment
- ✓ Sufficient cash on hand for projected two years of runway, assuming remaining Medtronic milestones are met in 2021



TITAN MEDICAL

www.titanmedicalinc.com