

TITLE:

Entanglement of purification in free scalar field theories

AUTHOR(S):

Bhattacharyya, Arpan; Takayanagi, Tadashi; Umemoto, Koji

CITATION:

Bhattacharyya, Arpan ...[et al]. Entanglement of purification in free scalar field theories. Journal of High Energy Physics 2018, 2018: 132.

ISSUE DATE: 2018-04

URL: http://hdl.handle.net/2433/236100

RIGHT:

© The Author(s) 2018. This article is distributed under the terms of the Creative Commons Attribution License (CC-BY 4.0), which permits any use, distribution and reproduction in any medium, provided the original author(s) and source are credited.







Published for SISSA by 2 Springer

RECEIVED: March 20, 2018 ACCEPTED: April 19, 2018 PUBLISHED: April 24, 2018

Entanglement of purification in free scalar field theories

Arpan Bhattacharyya,^a Tadashi Takayanagi^{a,b} and Koji Umemoto^a

- ^a Center for Gravitational Physics, Yukawa Institute for Theoretical Physics (YITP), Kyoto University,
- Kitashirakawa Oiwakecho, Sakyo-ku, Kyoto 606-8502, Japan
- ^bKavli Institute for the Physics and Mathematics of the Universe, University of Tokyo, Kashiwano-ha, Kashiwa, Chiba 277-8582, Japan
- *E-mail:* bhattacharyya.arpan@yahoo.com, takayana@yukawa.kyoto-u.ac.jp, koji.umemoto@yukawa.kyoto-u.ac.jp

ABSTRACT: We compute the entanglement of purification (EoP) in a 2d free scalar field theory with various masses. This quantity measures correlations between two subsystems and is reduced to the entanglement entropy when the total system is pure. We obtain explicit numerical values by assuming minimal gaussian wave functionals for the purified states. We find that when the distance between the subsystems is large, the EoP behaves like the mutual information. However, when the distance is small, the EoP shows a characteristic behavior which qualitatively agrees with the conjectured holographic computation and which is different from that of the mutual information. We also study behaviors of mutual information in purified spaces and violations of monogamy/strong superadditivity.

KEYWORDS: AdS-CFT Correspondence, Gauge-gravity correspondence, Lattice Quantum Field Theory

ARXIV EPRINT: 1802.09545



Contents

1	Introduction		1
2	Ent	nglement of purification and holographic dual	
	2.1	Definition of entanglement of purification and its properties	3
	2.2	Holographic entanglement of purification	4
3	Computing EoP in free scalar field theory		7
	3.1	Free scalar field theory and discretization	7
	3.2	Calculation of entanglement entropy	8
	3.3	Calculations of EoP	9
	3.4	Symmetry transformation	10
	3.5	Minimal Gaussian ansatz	11
4	Numerical results of EoP		11
	4.1	Example 1: $ A = B = 1$	11
	4.2	Example 2: $ A = 1, B = 2$	12
	4.3	Example 3: $ A = 2, B = 2$	14
	4.4	Numerical evidences for minimal ansatz	15
5	Mutual information		18
	5.1	Analysis of $I(\tilde{A}:\tilde{B})$	18
	5.2	Analysis of $I(A:\tilde{B})$	19
	5.3	Analysis of $I(A:\tilde{A})$	19
6	Violations of monogamy and strong superadditivity		19
	6.1	Monogamy/polygamy	21
	6.2	Strong superadditivity	22
7	Conclusions and discussions		23

1 Introduction

The entanglement entropy has played important roles to uncover dynamical aspects of not only quantum field theories [1–6] but also gravitational physics through holography [7–9]. An ideal measure of correlation between two subsystems A and B is the entanglement entropy $S_A(=S_B)$ if the total system AB is a pure state $|\Psi\rangle_{AB}$. Moreover, it coincides with the amount of quantum entanglement based on an operational viewpoint of LOCC (local operations and classical communication) [10]. For a review of the entanglement



measures, refer to e.g. [11, 12]. This quantity is defined by the von Neumann entropy $S_A = -\text{Tr}[\rho_A \log \rho_A]$ of the reduced density matrix $\rho_A = \text{Tr}_B |\Psi\rangle \langle \Psi|$ for the subsystem A.

When the total system AB is described by a mixed state ρ_{AB} , the entanglement entropy itself is no longer a correlation measure (for example, in general, we have $S_A \neq S_B$). In this case, there are many known correlation measures denoted as $E_{\#}(\rho_{AB})$. The most tractable quantity is the mutual information $I(A : B) = S_A + S_B - S_{AB}$. Computations of mutual information are clearly as easy as those of entanglement entropy and have been performed by many authors.

Another interesting correlation measure is the entanglement of purification (EoP), which is written as $E_P(\rho_{AB})$, first introduced in [13]. By purifying the mixed state ρ_{AB} in a larger system $AB\tilde{A}\tilde{B}$, this quantity $E_P(\rho_{AB})$ is defined by the minimum of the entanglement entropy $S_{A\tilde{A}}$ against all possible purifications. As is obvious from this definition, when the total system AB is pure, $E_P(\rho_{AB})$ just coincides with the entanglement entropy $S_A(=S_B)$. In this sense, we can regard the EoP as a generalization of entanglement entropy to mixed states. It is also worth mentioning that the EoP has an interesting operational interpretation in terms of LOq (local operations and a small amount of communication).

Recently, a holographic formula for the EoP has been proposed in [14, 15] (refer to [16] for its generalization). The holographic EoP is given by the minimal cross-section of entanglement wedge [17–19] and non-trivially satisfies the basic properties of EoP [13, 20]. When the total system AB is pure, then the holographic EoP is reduced to the holographic entanglement entropy [8, 9] as expected.

Motivated by the simple holographic interpretation and by the interest from quantum information-theoretic viewpoints, the purpose of the present paper is to explore calculations of EoP in quantum field theories. In earlier works [15, 21, 22], the EoP was computed numerically in spin systems assuming tensor network ansatz. In our paper, we would like to numerically study a free scalar field theory with a lattice discretization as was done in the very first studies of entanglement entropy [1, 2]. We will focus on the ground state of a free scalar field theory in 1 + 1 dimension.

An important and new feature of the EoP calculations is that we need to minimize the entanglement entropy against all possible purifications. At first sight, this looks almost impossible. To overcome this problem, we make a crucial assumption that we can restrict to gaussian wave functionals with minimal sizes in this purification procedure. This allows us to explicitly figure out the numerical values of EoP. As we will explain below there are numerical evidences that our ansatz might not be an approximation but also an exact answer. However if without this argument, our numerical results can at least serve as upper bounds of the correct EoP values.

We have to admit the fact that neither the EoP nor mutual information is appropriate measures of quantum entanglement between A and B. This is because they are not monotonically decreasing under LOCC. In fact, several quantities, such as entanglement of formation [23], relative entropy of entanglement [24] and squashed entanglement [25, 26] etc., have been defined and known to satisfy¹ the basic properties of entanglement mea-

 $^{^{1}}$ The quantity called negativity [27, 28] is also an interesting correlation measure between two subsystems,





sures for mixed states (see reviews [11, 12]). However, they always involve minimization procedures, which are more complicated than the one for the EoP (refer to [30] for a Gaussian ansatz for entanglement of formation). For computational difficulity of entanglement measures refer to [31], where it has been established that they are NP-hard justifying that EoP might be a good starting point even if it is not an entanglement measure. In this sense, our analysis of EoP can be regarded as the first step toward computations of entanglement measures of mixed states in field theories.

This paper is organized as follows. In section two, we will briefly review the definition and properties of entanglement of purification (EoP) as well as its holographic counterpart. In section three, we present our general strategy to numerically calculate the EoP in a free scalar field theory. In section four, we will provide explicit numerical results of EoP. In section five, we will study the behaviors of mutual information between various subsystems. In section six, we will examine whether inequalities of monogamy and strong superadditivity are satisfied or not in our examples. In section seven we summarize our conclusions and discuss future problems.

2 Entanglement of purification and holographic dual

In this section, we briefly review the basics of the entanglement of purification, which include the definition and information-theoretic properties of EoP. We also give a summary of the recently conjectured holographic computation of EoP and its implications.

2.1 Definition of entanglement of purification and its properties

Let us consider a mixed state ρ_{AB} in a bipartite system AB. We can always purify this mixed state by extending the Hilbert space from $\mathcal{H}_A \otimes \mathcal{H}_B$ to $\mathcal{H}_A \otimes \mathcal{H}_B \otimes \mathcal{H}_{\tilde{A}} \otimes \mathcal{H}_{\tilde{B}}$ such that the total state $\rho_{A\tilde{A}B\tilde{B}}$ is pure and ρ_{AB} is embedded in it:

$$\rho_{A\tilde{A}B\tilde{B}} = |\Psi_{A\tilde{A}B\tilde{B}}\rangle \langle \Psi_{A\tilde{A}B\tilde{B}}|, \ \mathrm{Tr}_{\tilde{A}\tilde{B}}[\rho_{A\tilde{A}B\tilde{B}}] = \rho_{AB}.$$
(2.1)

Such a pure state $|\Psi_{A\tilde{A}B\tilde{B}}\rangle$ is called a purification of ρ_{AB} . Note that a purification of a given state ρ_{AB} is not unique and in general there are infinitely many ways to purify it.

The entanglement of purification (EoP) of ρ_{AB} is defined by minimizing the entanglement entropy $S_{A\tilde{A}}(=S_{B\tilde{B}})$ over all possible purifications of ρ_{AB} [13]:

$$E_P(\rho_{AB}) \equiv \min_{|\Psi_{A\tilde{A}B\tilde{B}}\rangle:\text{purifications of } \rho_{AB}} S_{A\tilde{A}}.$$
(2.2)

Here $S_{A\tilde{A}}$ is the von Neumann entropy of $\rho_{A\tilde{A}} = \text{Tr}_{B\tilde{B}}[|\Psi_{A\tilde{A}B\tilde{B}}\rangle \langle \Psi_{A\tilde{A}B\tilde{B}}|]$. Thus the EoP can be understood as a minimal amount of quantum entanglement between $A\tilde{A}$ and $B\tilde{B}$ in the extended system.

which does not involve minimization procedures. However, this quantity does not satisfy all properties required for entanglement measures. Also, it does not coincide with the (von Neumann) entanglement entropy when the total system is pure. Moreover, it is natural to expect that this quantity will not have a simple holographic dual in terms of a tractable geometric quantity in generic setups, especially in higher dimensions. This is partly because it coincides not with the von Neumann (n = 1) but the Rényi entropy at n = 1/2 when the system is pure. See also recent discussions in e.g. [29].



The general properties of EoP are intensively studied in [20] (See also [13, 32]). We briefly review a part of them. First, as we already noted in the introduction, the EoP itself is not just a measure of quantum entanglement between A and B, but is a measure of both classical/quantum correlations between them. In other words, EoP always vanishes for all product states ($\rho_{AB} = \rho_A \otimes \rho_B$) and is strictly positive for any non-product states. Moreover, $E_P(\rho_{AB})$ coincides with the entanglement entropy $S_A(=S_B)$ when ρ_{AB} is pure (i.e. when there is no classical correlation between A and B). This fact allow us to regard the EoP as a generalization of the entanglement entropy to a measure of correlation for mixed states.

There are several inequalities that the EoP enjoys. For instance, the EoP is always bounded from above by the von Neumann entropies, and from below by a half of the mutual information:

$$\frac{I(A:B)}{2} \le E_P(A:B) \le \min\{S_A, S_B\}.$$
(2.3)

Here we simply write $E_P(A : B) \equiv E_P(\rho_{AB})$. Similarly, the EoP satisfies the following inequality for all tripartite states $\rho_{AB_1B_2}$:

$$\frac{I(A:B_1) + I(A:B_2)}{2} \le E_P(A:B_1B_2).$$
(2.4)

The mutual informations on the left-hand side are based on the reduced density matrices $\rho_{AB_1} = \text{Tr}_{B_2}[\rho_{AB_1B_2}]$ and $\rho_{AB_2} = \text{Tr}_{B_1}[\rho_{AB_2B_1}]$. The EoP on the right-hand side measures the correlation between A and B_1B_2 .

In particular, if the $\rho_{AB_1B_2}$ is pure, the EoP satisfies the polygamy inequality:

$$E_P(A:B_1B_2) \le E_P(A:B_1) + E_P(A:B_2).$$
 (2.5)

On the other hand, the reverse of (2.5) is called monogamy and the EoP sometimes satisfies this for mixed states.² We will discuss this more in section 6.

Furthermore, as expected to be true for any correlation measures, the EoP never increases upon discarding ancilla for any states (sometime called as extensivity):

$$E_P(A:B_1B_2) \ge E_P(A:B_1).$$
 (2.6)

2.2 Holographic entanglement of purification

In [14, 15] the holographic counterpart of EoP was proposed in the context of the AdS/CFT correspondence in the classical gravity limit. This is the entanglement wedge cross-section denoted by $E_W(\rho_{AB})$. It represents the minimal cross-section of entanglement wedge [17–19] in the bulk AdS spacetime, refer to figure 1. This gives a generalization of the holographic formula of entanglement entropy [8, 9]. This $E_P = E_W$ (or holographic entanglement of purification) conjecture is supported by many facts, including the coincidence of all properties discussed in the previous section, as well as the heuristic derivation based on the tensor network description of the AdS/CFT correspondence. It has also an interesting connection to the bit threads picture [34]. A generalization of this conjecture was also discussed in [16] and the results further support it.

 $^{^2 \}rm Only$ special entanglement measures, such as the squashed entanglement, can always satisfy the monogamy [33].



Figure 1. Holographic entanglement of purification. The shaded region is the entanglement wedge of the subsystems A and B in holographic CFTs (we take a constant time slice of global AdS). The dotted lines are the minimal surface whose area gives S_{AB} . The entanglement wedge cross-section $E_W(A:B)$ is defined by the minimal area (divided by $4G_N$) of codimension-2 surfaces which divide the entanglement wedge into two parts. In this figure this minimal surface is denoted by Σ_{AB}^* and $E_W(A:B) = \frac{\operatorname{Area}(\sum_{AB}^*)}{4G_N}$.

A phase transition occurs for the holographic entanglement of purification when we change the distance between A and B in holographic states. For example, in the Poincaré AdS₃ geometry which is dual to a 2d CFT on an infinite space, $E_W(A:B)$ can be explicitly written as

$$E_W(A:B) = \begin{cases} \frac{c}{6} \log\left[1 + \frac{2l}{d}\right], & d < (\sqrt{2} - 1)l, \\ 0 & d > (\sqrt{2} - 1)l, \end{cases}$$
(2.7)

where c is the central charge of 2d CFT and d is the distance between A and B. We set both the sizes of A and B to be l for simplicity. At the transition $d_* = (\sqrt{2} - 1)l$ the value of the EoP jumps, thereby providing a non-zero gap: $\Delta E_W = \frac{c}{6} \log[3 + 2\sqrt{2}]$. We plot a typical behavior near to the transition point in figure 2. Mutual information I(A:B) also exhibits a phase transition [35] at the same point d_* as described in the figure 2. However, unlike EoP, the mutual information smoothly goes to zero.

The tensor network description [36–40] and the surface/state correspondence [41] give us a heuristic understanding why $E_P = E_W$ holds [14]. Refer to figure 3.

It also allows us to read off the properties of the mutual informations for A, B, \tilde{A} , \tilde{B} . Let us consider them assuming a non-trivial situation $E_W(A:B) > 0$. First, we observe that $S_{\tilde{A}}$ is the area of \tilde{A} itself³ divided by $4G_N$. Then it immediately follows that $I(\tilde{A} : \tilde{B}) = S_{\tilde{A}} + S_{\tilde{B}} - S_{\tilde{A}\tilde{B}} = 0$. On the other hand, $I(A:\tilde{A}) = S_A + S_{\tilde{A}} - S_{A\tilde{A}}$ will be UV divergent because S_A and $S_{\tilde{A}}$ are itself divergent. Note that the entanglement wedge cross section $E_W(A:B) = S_{A\tilde{A}}$ is always finite (assuming $A \cap B$ is empty). Thus subtracting this term does not make $I(A:\tilde{A})$ finite. With the simple setup described above, it can be written explicitly by

$$I(A:\tilde{A}) = \frac{c}{3} \log\left[\frac{ld}{\epsilon^2}\right],\tag{2.8}$$

³The reader may worry about another possible choice of the minimal surface of $S_{\tilde{A}}$ which leads $S_{\tilde{A}} \geq S_A + E_W(A:B)$. However, in such a case we always have the disjointed entanglement wedge, as easily shown by $I(A:B) \leq I(A:B\tilde{B}) = S_A - S_{\tilde{A}} + E_W(A:B) \leq 0$ (this phenomena is a generalization of a property of entanglement wedge: $A \cap B = \emptyset \Rightarrow \mathcal{E}_A \cap \mathcal{E}_B = \emptyset$ [17]). So we don't need to care about it.



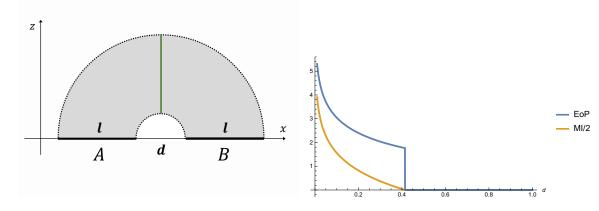


Figure 2. The setup for the computation of the holographic EoP $E_W(A:B)$ in Poincaré AdS₃ (the left picture), and the plots of $E_W(A:B)$ (the blue curve in the right picture) and half of holographic mutual information I(A:B) (the orange curve in the right picture) as the functions of the distance (d) between A and B. Both holographic EoP and mutual information show phase transition behaviors, though only the EoP is discontinuous. We set $\frac{c}{6} = 1$ and the size l = 1 with the transition point $d_* = \sqrt{2}-1$. After the phase transition, EoP and mutual information become zero.

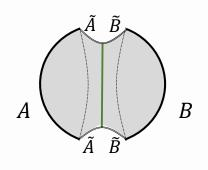


Figure 3. A derivation of $E_P = E_W$ based on the tensor network description of AdS space. We regard $A\tilde{A}B\tilde{B}$ as a new boundary of bulk spacetime defining an extended field theory. The subsystems \tilde{A} and \tilde{B} , lying on the minimal surface used for computing S_{AB} , are identified with the ancilla system. The dashed lines denotes the minimal surfaces whose areas give S_A or S_B , respectively. Now we have to minimize the $S_{A\tilde{A}}$ and that is achieved by minimizing the crosssection of the wedge and that surface is denoted by the thick green line.

where ϵ is the UV cutoff. After the phase transition, we get a constant $I(A:\tilde{A}) = 2S_A = \frac{2c}{3} \log[\frac{l}{\epsilon}]$. We plot the $I(A:\tilde{A})$ after subtracting out $2S_A$ in figure 4. Finally, $I(A:\tilde{B})$ is finite in general as usual for the two subsystems separated from each other. Especially in AdS₃/CFT₂, $I(A:\tilde{B})$ always vanishes because the conformal symmetry allows us to set the subsystems in a symmetric way so that $S_A + S_{\tilde{B}} = S_{\tilde{A}} + S_B = S_{A\tilde{B}}$.

The holographic entanglement of purification also satisfies an inequality called the strong superadditivity [14]. This property is not satisfied by the entanglement of purification for generic quantum states. Therefore this property can be regarded as a special property for holographic states. We will discuss this later in section 6.

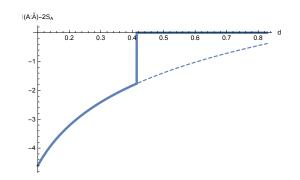


Figure 4. The holographic mutual information $I(A : \tilde{A})$ subtracted by $2S_A$. We set $\frac{c}{6} = 1$ and the size l = 1. It monotonically increases if we do not care about the phase transition at $d_* = \sqrt{2} - 1$.

3 Computing EoP in free scalar field theory

Here we present a general strategy to calculate the EoP in the ground state of a 1 + 1 dimensional free scalar field theory. We discretize the field theory on a lattice and compute the EoP numerically. Our basic assumption is that since ground state wave functionals of free field theories are Gaussian, the wave functionals which appear after the purifications are also Gaussian. We also choose the minimal size ansatz. Under this assumption, we can calculate the EoP from matrix computations as we will explain below.

3.1 Free scalar field theory and discretization

Consider a free massive scalar field theory in 1 + 1 dimension defined by the standard Hamiltonian:

$$H_0 = \frac{1}{2} \int dx \left[\pi^2 + (\partial_x \phi)^2 + m^2 \phi^2 \right].$$
 (3.1)

We consider its lattice regularization by identifying x = an, where a is the lattice spacing and $n = 1, 2, \dots, N$ describes the position of each site (see e.g. [42–44]). We define the discretized scalar field and its momentum at n-th site: $\phi_n = \phi(na)$ and $\pi_n = a \cdot \pi(na)$, which satisfy the canonical quantization condition $[\phi_n, \pi_{n'}] = i\delta_{n,n'}$. We impose the periodic boundary condition $\phi_{n+N} = \phi_n$ and $\pi_{n+N} = \pi_n$.

Then the rescaled Hamiltonian $H = aH_0$ reads

$$H = \sum_{n=1}^{N} \frac{1}{2} \pi_n^2 + \sum_{n,n'=1}^{N} \frac{1}{2} \phi_n V_{nn'} \phi_{n'}, \qquad (3.2)$$

where the $N \times N$ matrix V is given by

$$V_{nn'} = N^{-1} \sum_{k=1}^{N} \left[a^2 m^2 + 2 \left(1 - \cos \left(2\pi k/N \right) \right) \right] e^{2\pi i k (n-n')/N}.$$
 (3.3)

The ground state wave function Ψ_0 of this lattice scalar theory is computed as

$$\Psi_0[\phi] = \mathcal{N}_0 \cdot e^{-\frac{1}{2}\sum_{n,n'=1}^N \phi_n W_{mn} \phi'_n}, \qquad (3.4)$$



JHEP04 (2018) 132

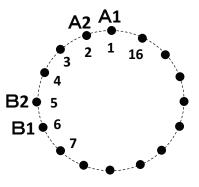


Figure 5. An example of the setup for our lattice model. We set N = 16 and took |A| = |B| = 2. The distance d between A and B is d = 3. The complement of A and B, called C, consists of twelve lattice sites.

where the matrix W is given by \sqrt{V} or more explicitly:

$$W_{nn'} = \frac{1}{N} \sum_{k=1}^{N} \sqrt{a^2 m^2 + 2\left(1 - \cos\left(2\pi k/N\right)\right)} e^{2\pi i k(n-n')/N}.$$
(3.5)

Note that W is a symmetric and real valued matrix. In the present paper, we will set a = 1 by rescaling the definition of the mass parameter m. In our actual numerical computations we will always choose N = 60 and consider five different masses m = 0.0001, 0.001, 0.01, 0.1, 1. A sketch for N = 16 can be found in figure 5.

3.2 Calculation of entanglement entropy

We will follow the analysis in [1, 42–44] of computation of entanglement entropy in free scalar models. We decompose the Hilbert space \mathcal{H}_{tot} as $\mathcal{H}_{tot} = \mathcal{H}_A \otimes \mathcal{H}_B$ by choosing the subregion A and its complement B in a lattice system. The numbers of sites in A and B are called |A| and |B|.

Consider a gaussian state $|\Psi\rangle_{AB}$ in \mathcal{H}_{tot} , which is in general written as follow:

$$\Psi_{AB} = \mathcal{N}_{AB} \cdot \exp\left[-\frac{1}{2}(\phi_A \ \phi_B) \begin{pmatrix} A & B \\ B^T & C \end{pmatrix} \begin{pmatrix} \phi_A \\ \phi_B \end{pmatrix}\right].$$
(3.6)

We define the matrix W and its inverse:

$$W = \begin{pmatrix} A & B \\ B^T & C \end{pmatrix}, \quad W^{-1} = \begin{pmatrix} D & E \\ E^T & F \end{pmatrix}, \quad (3.7)$$

where we have the obvious relations

$$AD + BE^{T} = B^{T}E + CF = 1, \quad AE + BF = B^{T}D + CE^{T} = 0.$$
 (3.8)

Note that for physically acceptable quantum states, the wave function should be normalizable i.e. W should be positive definite.



KURENAI 🖓

In this setup the entanglement entropy $S_A = S_B = -\text{Tr}[\rho_A \log \rho_A]$ is computed as follows [1, 42–44]. First we compute the eigenvalues $\{\lambda_i\}$ of the matrix Λ defined by

Self-archived copy in

$$\Lambda = -E \cdot B^T = D \cdot A - 1, \tag{3.9}$$

which is positive definite. The entanglement entropy is then computed by the formula

$$S_A = S_B = \sum_{i=1}^{|A|} f(\lambda_i),$$
 (3.10)

where

$$f(x) = \log \frac{\sqrt{x}}{2} + \sqrt{1+x} \log \left(\frac{1}{\sqrt{x}} + \frac{\sqrt{1+x}}{\sqrt{x}}\right).$$
 (3.11)

3.3 Calculations of EoP

Now we are in a position to present how to calculate the EoP: $E_P(A : B) = E_P(\rho_{AB})$ defined by (2.2) for the ground state Ψ_0 in our free scalar lattice model. We divide the total lattice system into subregions A, B and C such that $\mathcal{H}_{tot} = \mathcal{H}_A \otimes \mathcal{H}_B \otimes \mathcal{H}_C$. We defined their lattice sizes to be |A|, |B| and |C|. In this setp, we would like to compute the EoP which measures a correlation between A and B.

First, we write the ground state wave functionals in the following form:

$$\Psi_0[\phi_{AB}, \phi_C] = \mathcal{N}_0 \cdot \exp\left[-\frac{1}{2}(\phi_{AB}, \phi_C) \begin{pmatrix} P & Q \\ Q^T & R \end{pmatrix} \begin{pmatrix} \phi_{AB} \\ \phi_C \end{pmatrix}\right].$$
 (3.12)

Note that the matrices P, Q, R are all real valued; P and R are symmetric matrices.

Then the reduced density matrix $\rho_{AB} = \text{Tr}_{\tilde{A}\tilde{B}} \left[|\Psi_{A\tilde{A}B\tilde{B}}\rangle \langle \Psi_{A\tilde{A}B\tilde{B}}| \right]$ is obtained by integrating out C:

$$\rho_{AB}[\phi_{AB}, \phi'_{AB}] = \int D\phi_C \Psi_0^*[\phi_{AB}, \phi_C] \cdot \Psi_0[\phi'_{AB}, \phi_C] \\
\propto \exp\left[-\frac{1}{2}(\phi_{AB}, \phi'_{AB}) \begin{pmatrix} P - \frac{1}{2}QR^{-1}Q^T & -\frac{1}{2}QR^{-1}Q^T \\ -\frac{1}{2}QR^{-1}Q^T & P - \frac{1}{2}QR^{-1}Q^T \end{pmatrix} \begin{pmatrix} \phi_{AB} \\ \phi'_{AB} \end{pmatrix}\right]. \quad (3.13)$$

Our basic and crucial assumption is that the optimal purified state $|\Psi_{A\tilde{A}B\tilde{B}}\rangle$ in each setup, which minimizes $S_{A\tilde{A}}$, is a gaussian state, described by the gaussian wave functional

$$\Psi_{A\tilde{A}B\tilde{B}}[\phi_{AB},\phi_{\tilde{A}\tilde{B}}] = \mathcal{N}_{A\tilde{A}B\tilde{B}} \cdot \exp\left[-\frac{1}{2}(\phi_{AB},\phi_{\tilde{A}\tilde{B}})\begin{pmatrix}J&K\\K^{T}&L\end{pmatrix}\begin{pmatrix}\phi_{AB}\\\phi_{\tilde{A}\tilde{B}}\end{pmatrix}\right], \quad (3.14)$$

where J and L are real symmetric matrices and K is a real matrix. For later use, we introduce the matrix S:

$$S = \begin{pmatrix} J & K \\ K^T & L \end{pmatrix}.$$
(3.15)



Since the reduced density matrix ρ_{AB} should agree with (3.13), we find the following two constraints:

$$J = P, \quad KL^{-1}K^T = QR^{-1}Q^T.$$
(3.16)

With these constraints (3.16) imposed, we can calculate the entanglement entropy $S_{A\tilde{A}} = S_{B\tilde{B}}$ from the total wave function $\Psi_{A\tilde{A}B\tilde{B}}$ (3.14) and minimize its value against the parameters in K and L. This is our basic strategy to calculate the EoP.

Here the gaussian ansatz of the purified state (3.14) is just an assumption which we cannot justify with any solid argument. However, it is natural to expect that the class of gaussian wave functionals are closed in themselves and that we may have only to take the minimization of $S_{A\tilde{A}}$ within this class. Indeed as we will present below, this ansatz produces many reasonable results, being consistent with the general properties of EoP. Even if our expectation fails, our "minimal gaussian EoP" provides at least a useful upper bound of the actual EoP, which is defined by minimizations over all possible purifications.

3.4 Symmetry transformation

In our computation of EoP, we can identify a symmetry transformation of the matrices K and L which do not change the value of $S_{A\tilde{A}}$.

We take P and Q to be two non-degenerate matrices with the sizes $|\tilde{A}|$ and $|\tilde{B}|$, respectively. We also introduce related matrices \hat{P} (size $|A|+|\tilde{A}|$) and \hat{Q} (size $|B|+|\tilde{B}|$) defined by

$$\hat{P} = \begin{pmatrix} I_{|A|} & 0\\ 0 & P \end{pmatrix}, \quad \hat{Q} = \begin{pmatrix} I_{|B|} & 0\\ 0 & Q \end{pmatrix}, \quad (3.17)$$

where $I_{|A|,|B|}$ are the identity matrices.

The symmetry transformation is given by

$$J \to J, \quad K \to K \begin{pmatrix} P^T & 0 \\ 0 & Q^T \end{pmatrix}, \quad L \to \begin{pmatrix} P & 0 \\ 0 & Q \end{pmatrix} L \begin{pmatrix} P^T & 0 \\ 0 & Q^T \end{pmatrix}.$$
(3.18)

To see if these transformations indeed do not change the entanglement entropy $S_{A\tilde{A}}$, we can look at the matrix W obtained by rearranging (J, K, L) as follows:

$$W = \begin{pmatrix} J_{AA} & K_{A\tilde{A}} & J_{AB} & K_{A\tilde{B}} \\ K_{\tilde{A}A} & L_{\tilde{A}\tilde{A}} & K_{\tilde{A}B} & L_{\tilde{A}\tilde{B}} \\ J_{BA} & K_{B\tilde{A}} & J_{BB} & K_{B\tilde{B}} \\ K_{\tilde{B}A} & L_{\tilde{B}\tilde{A}} & K_{\tilde{B}B} & L_{\tilde{B}\tilde{B}}. \end{pmatrix} \equiv \begin{pmatrix} A & B \\ B^T & C \end{pmatrix},$$
(3.19)

where we decompose (J, K, L) based on the indices A, \tilde{A}, B and \tilde{B} in an obvious way. The sizes of the matrices A, B and C are $(|A| + |\tilde{A}|) \times (|A| + |\tilde{A}|), (|A| + |\tilde{A}|) \times (|B| + |\tilde{B}|), (|B| + |\tilde{B}|) \times (|B| + |\tilde{B}|)$, respectively.

In terms of (A, B, C), the transformations are expressed as

$$A \to \hat{P}A\hat{P}^{T}, \qquad B \to \hat{P}B\hat{Q}^{T}, \qquad C \to \hat{Q}C\hat{Q}^{T}, \qquad (3.20)$$
$$D \to (\hat{P}^{T})^{-1}D\hat{P}^{-1}, \qquad E \to (\hat{P}^{T})^{-1}E\hat{Q}^{-1}, \qquad F \to (\hat{Q}^{T})^{-1}F\hat{Q}^{-1}.$$



京都大学学術情報リボジトリ KURENAI に Kuth Liburgity Besearch Information Percention

Thus $\Lambda = -E \cdot B^T$ is mapped by the similarity transformation $\Lambda \to (P^T)^{-1} \Lambda P^T$ and thus $S_{A\tilde{A}}$, computed from the formula (3.10), does not change.

By using this symmetry, we can reduce the number of parameters in K and L which we need to minimize to $|\tilde{A}|^2 + |\tilde{B}|^2$.

3.5 Minimal Gaussian ansatz

Even if we assume the Gaussian ansatz, still it looks hopeless to numerically calculate the EoP because the sizes of matrices K and L can be infinite. Therefore we adopt a finite size ansatz, especially the minimal size one given by $|\tilde{A}| = |A|$ and $|\tilde{B}| = |B|$. We call this the minimal Gaussian ansatz. This minimal ansatz is employed to produce our numerical results of EoP, which will be presented in coming sections.

Even though we do not have a full justification of this ansatz, we have numerical supporting evidence that this ansatz can give an exact answer: even if we start with larger sizes of the purification spaces $|\tilde{A}| > |A|$ and $|\tilde{B}| > |B|$, we will get back to the minimal one $|\tilde{A}| = |A|$ and $|\tilde{B}| = |B|$ after the minimization, as we will present in the section 4.4.

In this minimal ansatz, we can reduce the matrix K into the following form by taking advantage of the symmetry transformation (3.18):

$$K = \begin{pmatrix} I_{|A|} & K_{A\tilde{B}} \\ K_{B\tilde{A}} & I_{|B|} \end{pmatrix},$$
(3.21)

which has 2|A||B| parameters. The matrix L is completely determined from K by the constraint (3.16). Thus the numerical computation of EoP in our setup requires the minimization of $S_{A\tilde{A}}$ over the 2|A||B| parameters.

In our explicit numerical analysis presented below we will focus on the cases (|A|, |B|) = (1, 1), (1, 2) and (2, 2) with the total number of lattice sites N = 60.

4 Numerical results of EoP

Now we are prepared to present our numerical results of EoP in our free scalar theory. We choose the total lattice size to be N = 60 and the subsystem sizes to be (|A|, |B|) = (1,1), (1,2), (2,2). We perform the numerical computation of EoP $E_P(A : B)$ for five different scalar field masses m = 0.0001, 0.001, 0.01, 0.1, 1 (we set a = 1). We are interested in how $E_P(A : B)$ depends on the distance d between A and B (refer to figure 5). We employ the minimal Gaussian ansatz (3.21). Thus we have only to minimize $S_{A\tilde{A}}$ with respect to the 2|A||B| parameters in $K_{A\tilde{B}}$ and $K_{B\tilde{A}}$ as the matrix L is completely determined by K. In the final subsection, we will present some evidence that supports the minimal ansatz.

4.1 Example 1: |A| = |B| = 1

Let us start with the smallest subsystems |A| = |B| = 1. In this case, we need to minimize with respect to two real parameters $K_{A\tilde{B}} = x_1$ and $K_{B\tilde{A}} = x_2$. In our explicit numerical calculations, we always find $x_1 = x_2$ at any minimum points. This can be understood from the obvious Z₂ symmetry in the original system which replaces A with B and vice-versa. This symmetry leads to the symmetry which exchanges $(A, \tilde{A}) \leftrightarrow (B, \tilde{B})$ in the purified system.



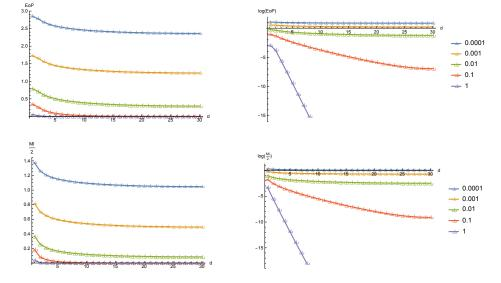


Figure 6. The plots of EoP (upper-left graphs) and a half of mutual information I(A:B) (lower-left graphs) in the setup of |A| = |B| = 1 as a function of d, which is the distance between A and B (we took $1 \le d \le 30$). The right ones are obtained by taking the logarithms of the left ones. In each graph, from the above to the bottom, the mass varies m = 0.0001, 0.001, 0.01, 0.1, 1.

Our numerical results of EoP and a half of the mutual information are plotted in figure 6. Note that the former should always be larger than the latter as in (2.6) and this is indeed true in our numerical results. As is clear from the graphs, both of EoP and mutual information are monotonically decreasing as the distance N_d gets larger. As the mass gets larger, both graphs change from the power law decay to the exponential decay, as naturally expected.

We also plotted the values of $x_1 = x_2$ which minimize $S_{A\tilde{A}}$ in figure 7. It is intriguing to notice that each graph has always a peak at d = 2. We can explain this behavior as follows. When d = 2, A and B are the next to the nearest neighbor and there is a single lattice site, called C, between A and B. It is clear that in the original wave functional, the entanglement between A and C and that between B and C are both equally very strong. Therefore in the purified state $|\Psi\rangle_{A\tilde{A}B\tilde{B}}$, we can expect that both \tilde{A} and \tilde{B} are closely related to the site C. This means that the correlation between A and \tilde{B} and the one between B and \tilde{A} get enhanced for d = 2. On the other hand, when d = 1 and $d \ge 3$, a similar consideration does not lead to any clear enhancement. Indeed the parameters $K_{A\tilde{B}} = x_1$ and $K_{B\tilde{A}} = x_2$ are obviously responsible for these correlations. This explains the peak at d = 2.

4.2 Example 2: |A| = 1, |B| = 2

Next we proceed to the case |A| = 1, |B| = 2. The two sites in B are separately called B_1 and B_2 . In this case we minimize $S_{A\tilde{A}}$ with respect to the four parameters (x, y, z, w) in



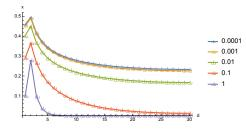


Figure 7. The plots of the optimized values of the parameter x which give the minimum of $S_{A\tilde{A}}$ in the setup of |A| = |B| = 1. In this graph, from the above to the bottom, the mass varies m = 0.0001, 0.001, 0.01, 0.1, 1.

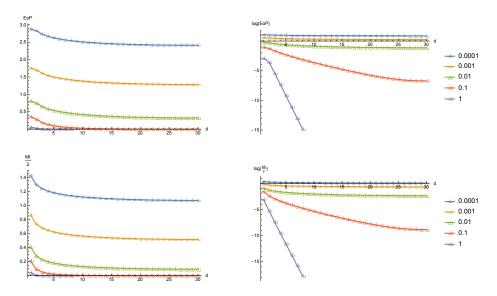


Figure 8. The plots of EoP (upper graphs) and a half of mutual information I(A : B) (lower graphs) as a function of d in the setup of |A| = 1, |B| = 2. The right ones are obtained by taking their logarithms. In each graph, from the above to the bottom, the mass varies m = 0.0001, 0.001, 0.01, 0.1, 1.

the matrix K of the form (the indices of K are arranged in the order $AB_1B_2 \times \tilde{A}\tilde{B}_1\tilde{B}_2)^4$

$$K = \begin{pmatrix} 1 & 0 & x \\ y & 1 & 0 \\ z & w & 1 \end{pmatrix}.$$
 (4.1)

The results of EoP and a half of mutual information are plotted in figure 8. Qualitative behaviors are very similar to the previous ones for |A| = |B| = 1. As follows from the extensivity of EoP (2.6), the result for |A| = 1, |B| = 2 is larger than that for |A| = |B| = 1 with the same mass m and d.

We also plotted the values of (x, y, z, w) where $S_{A\tilde{A}}$ gets minimized in figure 9. As the graphs show, the behaviors of x and z are similar to that of x in the previous case

 $^{{}^{4}}$ Here we have chosen a difference ansatz than (3.21) for our convenience. Both should give the same results for EoP.



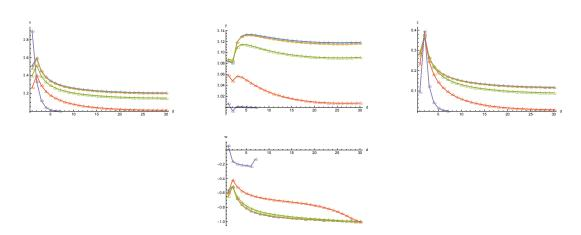


Figure 9. The plots of the optimized value of the parameter x, y, z, w which gives the minimum of $S_{A\tilde{A}}$ in the setup of |A| = 1, |B| = 2. In the first three graphs, from the above to the bottom, the mass varies m = 0.0001, 0.001, 0.01, 0.1, 1. In the final graph the order is opposite.

|A| = |B| = 1. Since x (and z) here are related to the correlation between A and \tilde{B}_2 (and B_2 and \tilde{A}), this is enhanced because there is only a single site between A and B_2 (refer to figure 5) in the same way as before. On the other hand, the values y and w are related to the correlations which are rather suppressed by this effect.

4.3 Example 3: |A| = 2, |B| = 2

Next we proceed to the case |A| = |B| = 2. The two sites in A and B are separately called A_1, A_2 and B_1, B_2 (refer to figure 5 again). Note that, constrained by the resources at our disposal, this is the largest size of subsystems we consider in this paper for our convenience. We expect this example can have some features of field theory limits more the than other examples already discussed.

In this case we minimize $S_{A\tilde{A}}$ with respect to the matrix K of the form (the indices of K are arranged in the order $A_1A_2B_1B_2 \times \tilde{A}_1\tilde{A}_2\tilde{B}_1\tilde{B}_2$) given by:

$$K = \begin{pmatrix} 1 & 0 & x & y \\ 0 & 1 & z & w \\ x' & y' & 1 & 0 \\ z' & w' & 0 & 1 \end{pmatrix}.$$
 (4.2)

As we can also confirm numerically, the symmetry which exchanges A and B allows us to set $K_{A\tilde{B}} = K_{B\tilde{A}}$, or equally x = x', y = y', z = z' and w = w'. Thus to calculate the EoP, we need to minimize $S_{A\tilde{A}}$ against four parameters (x, y, z, w).

After this minimization, we obtain the results of EoP in figure 10. By comparing them with previous ones, we can confirm the extensivity of EoP (2.6). Also both the EoP and mutual information are again monotonically decreasing. As the mass increases, the power law decay gets changed into an exponential decay. However, we now notice an important difference between the EoP and the mutual information: the values of EoP at d = 1 and d = 2 are almost the same, while those of the mutual information are different. This

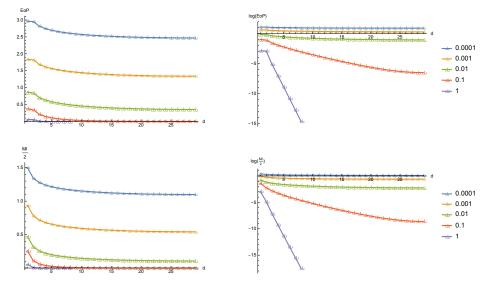


Figure 10. The plots of EoP (upper graphs) and a half of mutual information I(A : B) (lower graphs) as a function of d in the setup of |A| = |B| = 2. The right ones are obtained by taking their logarithms. In each graph, from the above to the bottom, the mass varies m = 0.0001, 0.001, 0.01, 0.1, 1.

plateaux in the EOP qualitatively looks similar to what we observe in the holographic EoP, where there occurs a phase transition (refer to figure 2). Indeed the phase transition point is $d_* = (\sqrt{2} - 1)l$, where l is the size of the subsystem A and B. In our example, we took l = 2 and thus $d_c \sim 1$, which is consistent with the above behavior.

It is also intriguing to examine the behavior of parameters (x, y, z, w) at the minimum points. They are plotted in figure 11. First of all, we note that w has a clear peak at d = 2as in figure 7. The reason for this peak is the same as that of x in |A| = |B| = 1 case: A_2 get strongly correlated with \tilde{B}_2 through the vacant site. This effect highly reduces the correlation between A_2 and \tilde{B}_1 and thus the absolute values of z behave in an opposite way. The behavior of x and y are roughly in the middle between these two. We also find from our numerical data that as d gets larger, the four parameters get closer to each other $x \simeq y \simeq z \simeq w$. This can be easily understood because when A and B are most separated, all four possible correlations $A_1 - B_1$, $A_1 - B_2$, $A_2 - B_1$ and $A_2 - B_2$ should be strong in the same magnitude.

4.4 Numerical evidences for minimal ansatz

In this section, we would like to present numerical evidence that the minimal ansatz (3.21) discussed in sections 3.5, which was employed for all our numerical computations, is sufficient to produce the correct EoP. We discuss this in details for |A| = |B| = 1 case first. For the other two cases, the arguments will follow analogously.

For this case $|\tilde{A}| = |\tilde{B}| = 1$ is the minimal ansatz. Now we try to increase the dimensions of this auxiliary Hilbert space. We consider $|\tilde{A}| = |\tilde{B}| = 2$. The matrix W



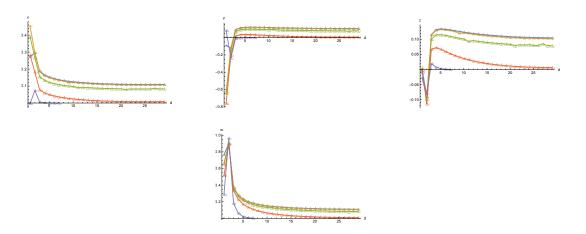


Figure 11. The plots of the optimized value of the parameter x, y, z, w which gives the minimum of $S_{A\tilde{A}}$ in the setup of |A| = |B| = 2. In the first graph, from the above to the bottom, the mass varies m = 0.0001, 0.001, 0.01, 0.1, 1.

in (3.19) takes the following form (elements are in the order $A\tilde{A}B\tilde{B}$),

$$W = \begin{pmatrix} J_{AA} & K_{A\tilde{A}_{1}} & K_{A\tilde{A}_{2}} & J_{AB} & K_{A\tilde{B}_{1}} & K_{A\tilde{B}_{2}} \\ K_{\tilde{A}_{1}A} & L_{\tilde{A}_{1}\tilde{A}_{1}} & L_{\tilde{A}_{1}\tilde{A}_{2}} & K_{\tilde{A}_{1}B} & L_{\tilde{A}_{1}\tilde{B}_{1}} & L_{\tilde{A}_{1}\tilde{B}_{2}} \\ K_{\tilde{A}_{2}A} & L_{\tilde{A}_{2}\tilde{A}_{1}} & L_{\tilde{A}_{2}\tilde{A}_{2}} & K_{\tilde{A}_{2}B} & L_{\tilde{A}_{2}\tilde{B}_{1}} & L_{\tilde{A}_{2}\tilde{B}_{2}} \\ J_{BA} & K_{B\tilde{A}_{1}} & K_{B\tilde{A}_{2}} & J_{BB} & K_{B\tilde{B}_{1}} & K_{B\tilde{B}_{2}} \\ K_{\tilde{B}_{1}A} & L_{\tilde{B}_{1}\tilde{A}_{1}} & L_{\tilde{B}_{1}\tilde{A}_{2}} & K_{\tilde{B}_{1}B} & L_{\tilde{B}_{1}\tilde{B}_{1}} & L_{\tilde{B}_{1}\tilde{B}_{2}} \\ K_{\tilde{B}_{2}A} & L_{\tilde{B}_{2}\tilde{A}_{1}} & L_{\tilde{B}_{2}\tilde{A}_{2}} & K_{\tilde{B}_{2}B} & L_{\tilde{B}_{2}\tilde{B}_{1}} & L_{\tilde{B}_{2}\tilde{B}_{2}} \end{pmatrix} .$$

$$(4.3)$$

We can easily see that the minimal ansatz is contained in this. We set some of the entries to zero such that the W matrix takes the following form,

$$W = \begin{pmatrix} J_{AA} & K_{A\tilde{A}_{1}} & 0 & J_{AB} & K_{A\tilde{B}_{1}} & 0 \\ K_{\tilde{A}_{1}A} & L_{\tilde{A}_{1}\tilde{A}_{1}} & 0 & K_{\tilde{A}_{1}B} & L_{\tilde{A}_{1}\tilde{B}_{1}} & 0 \\ 0 & 0 & L_{\tilde{A}_{2}\tilde{A}_{2}} & 0 & 0 & L_{\tilde{A}_{2}\tilde{B}_{2}} \\ J_{BA} & K_{B\tilde{A}_{1}} & 0 & J_{BB} & K_{B\tilde{B}_{1}} & 0 \\ K_{\tilde{B}_{1}A} & L_{\tilde{B}_{1}\tilde{A}_{1}} & 0 & K_{\tilde{B}_{1}B} & L_{\tilde{B}_{1}\tilde{B}_{1}} & 0 \\ 0 & 0 & L_{\tilde{B}_{2}\tilde{A}_{2}} & 0 & 0 & L_{\tilde{B}_{2}\tilde{B}_{2}} \end{pmatrix}.$$

$$(4.4)$$

From this it is evident that, \tilde{A}_2 and \tilde{B}_2 do not remain entangled with the composite $A, B, \tilde{A}_1, \tilde{B}_1$ system. One can then recover the previous results for EoP by setting $K_{A,\tilde{A}_1} = K_{B,\tilde{B}_1} = 1$ and $K_{A,\tilde{B}_1} = K_{B,\tilde{A}_1} = x, L_{\tilde{A}_2,\tilde{B}_2} = 0$ and minimizing over the parameter x regardless of the values of $L_{\tilde{A}_2,\tilde{A}_2}, L_{\tilde{A}_2\tilde{B}_2}$. ($L_{\tilde{A}_2\tilde{B}_2} = 0$ makes \tilde{A}_2 independent of \tilde{B}_2 hence the $S_{A\tilde{A}_1\tilde{A}_2}$ naturally coincides with $S_{A\tilde{A}_1}$.) Now we want to check that even if we start from (4.3), minimization of $S_{A\tilde{A}_1\tilde{A}_2}$ will demand that \tilde{A}_2, \tilde{B}_2 should decouple from the $A, B, \tilde{A}_1, \tilde{B}_1$. To check this numerically we adopt the following strategy. For our case the K matrix is the following,

$$K = \begin{pmatrix} K_{A\tilde{A}_{1}} & K_{A\tilde{A}_{2}} & K_{A\tilde{B}_{1}} & K_{A\tilde{B}_{2}} \\ K_{B\tilde{A}_{1}} & K_{B\tilde{A}_{2}} & K_{B\tilde{B}_{1}} & K_{B\tilde{B}_{2}} \end{pmatrix}.$$
 (4.5)



Then we set,

$$\begin{split} K_{A\tilde{A}_{1}} &= K_{A\tilde{A}_{1}}^{0} + K_{A\tilde{A}_{1}}^{1}, \\ K_{A\tilde{B}_{1}} &= K_{A\tilde{B}_{1}}^{0} + K_{A\tilde{B}_{1}}^{1}, \\ K_{B\tilde{A}_{1}} &= K_{B\tilde{A}_{1}}^{0} + K_{B\tilde{A}_{1}}^{1}, \\ K_{B\tilde{B}_{1}} &= K_{B\tilde{B}_{1}}^{0} + K_{B\tilde{B}_{1}}^{1}, \\ K_{A\tilde{A}_{2}} &= K_{A\tilde{A}_{2}}^{0} + K_{A\tilde{A}_{2}}^{1}, \\ K_{A\tilde{B}_{2}} &= K_{A\tilde{B}_{2}}^{0} + K_{A\tilde{B}_{2}}^{1}, \\ K_{B\tilde{A}_{2}} &= K_{B\tilde{A}_{2}}^{0} + K_{B\tilde{A}_{2}}^{1}, \\ K_{B\tilde{A}_{2}} &= K_{B\tilde{A}_{2}}^{0} + K_{B\tilde{A}_{2}}^{1}, \\ K_{B\tilde{B}_{2}} &= K_{B\tilde{B}_{2}}^{0} + K_{B\tilde{B}_{2}}^{1}, \end{split}$$

$$(4.6)$$

where superscript 0 denotes the minimal ansatz value. We varies all these terms with superscript 1 around *zero* in some small steps and compute the corresponding values of $S_{A\tilde{A}_1\tilde{A}_2}$. Also first of these two constraints in (3.16) fixes all *J*'s. The second one fixes some of the components of *L*'s. For |A| = |B| = 1 the matrix $QR^{-1}Q^T$ is 2×2 symmetric matrix. For our case the *L* matrix is,

$$L = \begin{pmatrix} L_{\tilde{A}_{1}\tilde{A}_{1}} & L_{\tilde{A}_{1}\tilde{A}_{2}} & L_{\tilde{A}_{1}\tilde{B}_{1}} & L_{\tilde{A}_{1}\tilde{B}_{2}} \\ L_{\tilde{A}_{1}\tilde{A}_{2}} & L_{\tilde{A}_{2}\tilde{A}_{2}} & L_{\tilde{A}_{2}\tilde{B}_{1}} & L_{\tilde{A}_{2}\tilde{B}_{2}} \\ L_{\tilde{A}_{1}\tilde{B}_{1}} & L_{\tilde{A}_{2}\tilde{B}_{1}} & L_{\tilde{B}_{1}\tilde{B}_{1}} & L_{\tilde{B}_{1}\tilde{B}_{2}} \\ L_{\tilde{A}_{1}\tilde{B}_{2}} & L_{\tilde{A}_{2}\tilde{B}_{2}} & L_{\tilde{B}_{1}\tilde{B}_{2}} & L_{\tilde{B}_{2}\tilde{B}_{2}} \end{pmatrix}.$$

$$(4.7)$$

This is s a symmetric matrix and hence we will have 10 parameters. Using the constraints, $KL^{-1}K^T = QR^{-1}Q^T$ we can determine 3 of them. For our case we determine $L_{\tilde{A}_1\tilde{A}_1}, L_{\tilde{A}_1\tilde{B}_1}$ and $L_{\tilde{B}_1\tilde{B}_1}$. So we have total of 15 parameters (8 K's and 7 L's) and we vary them around their minimal ansatz values in some smaller steps.⁵ From this we find that the value of $S_{A\tilde{A}_1\tilde{A}_2}$ is always greater than the minimal ansatz value obtained in the previous section for all non trivial values of these extra parameters. So this shows that our minimal ansatz is good enough to produce the correct EoP. We gave a sample plot in figure 12 demonstrating this result. We choose d = 1, N = 60, m = 0.0001. Then we set $L_{\tilde{A}_2\tilde{A}_2} = L_{\tilde{B}_2\tilde{B}_2} = 0.01, L_{\tilde{A}_2\tilde{B}_2} = 10^{-7} + i$ where *i* is the parameter. Also we set, $K_{A\tilde{A}_1}^1 = K_{A\tilde{A}_1}^1 = K_{B\tilde{A}_1}^1 = K_{B\tilde{A}_1}^1 = 0, K_{A\tilde{A}_2}^1 = K_{A\tilde{B}_2}^1 = K_{A\tilde{A}_2}^1 = K_{A\tilde{B}_2}^1 = i$. Lastly, $L_{\tilde{A}_1\tilde{A}_2} = L_{\tilde{A}_1\tilde{B}_2} = L_{\tilde{A}_2\tilde{B}_1} = L_{\tilde{B}_1\tilde{B}_2} = i$. We vary *i* between -0.004 to 0.004 in the steps of 0.00007 and plot the $S_{A\tilde{A}_1\tilde{A}_2}$ w.r.t. *i*. From this plot it is evident that $S_{A\tilde{A}_1\tilde{A}_2}$ is greater than the corresponding minimal ansatz value which is 2.85393.

Similarly we check this numerically for |A| = 1, |B| = 2 case also and confirm that the minimal ansatz is sufficient to reproduce the correct EoP.

⁵We here note that inside this range sometimes it may happen that for some combinations of values of some of the parameters of the matrix W, where the elements are in order $A, B, \tilde{A}_1 \tilde{A}_2, \tilde{B}_1 \tilde{B}_2$ doesn't remain positive definite. We exclude such combinations.

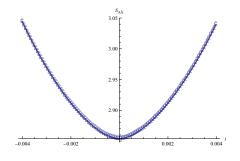


Figure 12. The variation of $S_{A\tilde{A}_1\tilde{A}_2}$ w.r.t. the parameter *i* corresponding to the bigger ansatz and its shows that it is always greater than the corresponding value coming from the minimal ansatz.

5 Mutual information

In this section we compute various types of mutual information. As discussed in the section 2.2, these different types of the mutual information have also interesting behaviors in holographic computations. The analysis in this section will also serve as a good consistency check for our previous results of EoP. Notice the following useful relations:

$$S_{A\tilde{A}} = \frac{1}{2}I(A\tilde{A}:B\tilde{B})$$

= $\frac{1}{2}I(A:B\tilde{B}) + \frac{1}{2}I(\tilde{A}:B\tilde{B})$
 $\geq \frac{1}{2}I(A:B) + \frac{1}{2}I(\tilde{A}:\tilde{B}).$ (5.1)

Similarly we can prove

$$S_{A\tilde{A}} \ge \frac{1}{2}I(A:B) + \frac{1}{2}I(A:\tilde{B}).$$
 (5.2)

These suggest that if we want to minimize $S_{A\tilde{A}}$ we need to make both $I(\tilde{A} : \tilde{B})$ and $I(A : \tilde{B})$ small. Our holographic analysis in section 2.2 for the current setup, actually predicts $I(\tilde{A} : \tilde{B})_{hol} = I(A : \tilde{B})_{hol} = 0$. Thus in the holographic EoP, the minimization procedure is realized maximally. For non-holographic quantum states, we do not expect such an extreme situation as is so in our results shown below. We also want to mention that we confirmed the inequalities (5.1) and (5.2) against our numerical results.

5.1 Analysis of $I(\tilde{A}:\tilde{B})$

We compute the mutual information between two subsystems \tilde{A} and \tilde{B} in the auxiliary Hilbert space. We plot $I(\tilde{A} : \tilde{B})$ for m = 0.0001, 0.001, 0.01 and 0.1 against the distance dbetween A and B for |A| = |B| = 1, |A| = 1, |B| = 2 and |A| = |B| = 2 in the figure 13 using the results obtained in the previous sections.

From figure 13, it is evident that irrespective of the size of A and B there is a slight increase in $I(\tilde{A} : \tilde{B})$ around d = 2 and then it decreases monotonically. This is consistent with our previous results for the values of parameters which minimize $S_{A\tilde{A}}$ (see e.g. figure 7). For d = 2, there is a lattice point between A and B. As we have argued in the section 4.1,

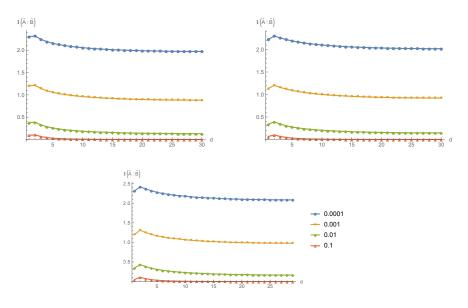


Figure 13. The left, central and the right one show $I(\tilde{A} : \tilde{B})$ for |A| = |B| = 1, |A| = 1, |B| = 2 and |A| = |B| = 2 respectively, each for m=0.0001,0.001,0.01,0.1 indicated by different colors in each of the plots.

this enhances the correlation between A and \tilde{B} and the one between B and \tilde{A} gets enhanced and this fact gets reflected in the increase of $I(\tilde{A} : \tilde{B})$ around d = 2. This further shows consistency of our results for EoP. Non-vanishing values of $I(\tilde{A} : \tilde{B})$ deviates from the holographic prediction and the argument of (5.1) implies that the minimization in our free scalar field is not as optimal as the one in holographic CFTs.

5.2 Analysis of $I(A:\tilde{B})$

Next, we compute the mutual information between A and \tilde{B} and plot them against the distance d between A and B.

From the figure 14, it is evident apart from a small hump around $d = 2 I(A : \tilde{B})$ gradually decreases. We omit the details because its behavior and interpretation are very similar to the previous one $I(\tilde{A} : \tilde{B})$.

5.3 Analysis of $I(A:\tilde{A})$

Lastly, we compute the mutual information between A and \tilde{A} . We demonstrate this in the plots below. Again we plot $I(A : \tilde{A})$ against the distance between A and B for different mass. From the figure 15, it is evident that, $I(A : \tilde{A})$ rather increases for all the cases unlike the previous ones. This qualitative agrees with the holographic results (see the right graph of figure 4) if we remember that in our setup of the free scalar model, the sizes of subsystems compete with the lattice spacing and also that we do not expect any phase transitions.

6 Violations of monogamy and strong superadditivity

In this section we study whether the inequalities of monogamy and strong superadditivity are satisfied or not in our numerical computations. For a (bipartite) correlation measure

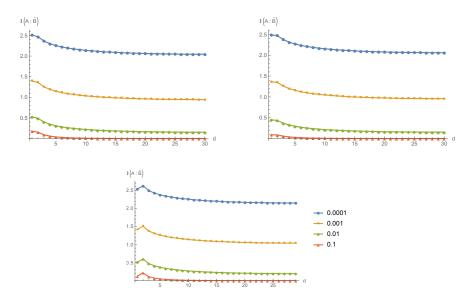


Figure 14. The left, central and the right one show $I(A : \tilde{B})$ for |A| = |B| = 1, |A| = 1, |B| = 2 and |A| = |B| = 2 respectively, each for m=0.0001,0.001,0.01,0.1 indicated by different colors in each of the plots.

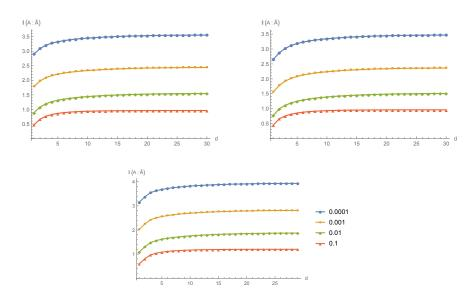


Figure 15. The left, central and the right one show $I(A : \tilde{A})$ for |A| = |B| = 1, |A| = 1, |B| = 2 and |A| = |B| = 2 respectively, each for m=0.0001,0.001,0.01,0.1 indicated by different colors in each of the plots.



 $E_{\#}$ (including EoP or mutual information), the monogamy inequality [45] for a tripartite state $\rho_{AB_1B_2}$ is defined by

$$E_{\#}(A:B_1B_2) \ge E_{\#}(A:B_1) + E_{\#}(A:B_2).$$
 (6.1)

The strong superadditivity for a 4-partite state $\rho_{A_1A_2B_1B_2}$ is defined by

$$E_{\#}(A_1A_2:B_1B_2) \ge E_{\#}(A_1:B_1) + E_{\#}(A_2:B_2).$$
(6.2)

Note that if a measure $E_{\#}$ satisfies the monogamy for all tripartite states, then it also satisfies the strong superadditivity. These inequalities are regarded as desirable features of measures of quantum entanglement for mixed states [33, 46].

It is known that the mutual information always satisfies the monogamy⁶ (and thus the strong superadditivity) for holographic states [48]. Note that the monogamy of mutual information is not satisfied for generic quantum states [48, 49], for example, in free scalar and fermion field theories.

The holographic EoP always satisfies the strong superadditivity [14]. On the other hand, it is known that the EoP does not always satisfy the strong superadditivity for generic states [20, 32]. Therefore both monogamy of mutual information and strong superadditivity of EoP will be useful to characterize holographic states of classical gravity duals.

6.1 Monogamy/polygamy

We define the ratio of the r.h.s./l.h.s. of (6.1) as

$$R_{\rm mon} = \frac{E_{\#}(A:B_1B_2)}{E_{\#}(A:B_1) + E_{\#}(A:B_2)}.$$
(6.3)

Note that the extensivity property (2.6) of both EoP and mutual information tells us the ratios R_{mon} is always bounded from below: $R_{\text{mon}} \geq \frac{1}{2}$. As the state gets more quantum correlations, we expect this ratio increases. The lower bound $R_{\text{mon}} = \frac{1}{2}$ occurs when the state is classical.

We compute this ratio R_{mon} for both the EoP and mutual information (with $A = A_1$ or $A = A_1A_2$, while each subsystem denotes a single site as in the previous section). We plot this in figure 16 against the distance d between A and B.

It shows that the monogamy of EoP and that of mutual information are always violated except the very massive case m = 1. It can also be seen that heavier mass makes the state more monogamous. Note that, as we discussed in the section 2.2, EoP satisfies the polygamy rather than the monogamy for any tripartite pure states. Hence it is natural to observe the polygamous behavior of EoP for ordinary mixed states.

For the mutual information, the difference between r.h.s. and l.h.s. of (6.1), so called the tripartite information I_3 (= r.h.s. - l.h.s.), was already computed in [49] for a free massive scalar field theory. Their results show that as the mass goes to zero, I_3 gets positively

⁶Please distinguish this from the strong subadditivity of entanglement entropy which should be true for any quantum states. The latter is equivalent to the extensivity of mutual information. For holographic states we can derive this property from a simple geometric argument [47].

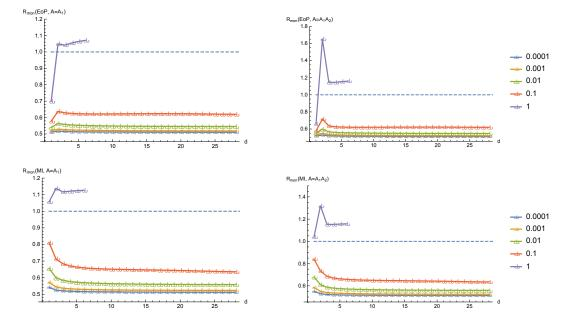


Figure 16. The ratio R_{mon} of the monogamy inequality of EoP (upper graphs) or mutual information (lower graphs). $R_{\text{mon}} < 1$ means the violation of the monogamy. For all massless cases m = 0.1, 0.01, 0.001, 0.0001 the monogamy is violated. For massive case m = 1 the monogamy can be satisfied. Note that R_{mon} is always bounded from below by 1/2.

divergent i.e. the monogamy is maximally violated, which is because the zero mode ϕ_0 of the massless scalar leads to a classically maximally correlated state $\rho_{AB} \sim \int d\phi_0 |\phi_0\rangle \langle \phi_0|$. Our numerical results of mutual information for our lattice free scalar model indeed reproduce the same behavior.

The EoP shows a similar behavior for large d and this will be explained by the same argument of the scalar field zero mode. The new feature of EoP is that there is a peak at d = 2 in the ratio R_{mod} . This will be again explained by the strong quantum correlation between A_2 and B_2 with the vacant site between A and B, as we already observed the similar peaks in other quantities.

6.2 Strong superadditivity

Next we also define the ratio of (6.2) as

$$R_{SSA} = \frac{E_{\#}(A_1 A_2 : B_1 B_2)}{E_{\#}(A_1 : B_1) + E_{\#}(A_2 : B_2)}.$$
(6.4)

Note that the ratio has the lower bound $R_{SSA} \geq \frac{1}{2}$. The violation of strong superadditivity is equivalent to $R_{SSA} < 1$.

We plot this ratio R_{SSA} for the EoP and mutual information in the same manner. The results are essentially the same as that of monogamy. Except for the very massive case, the strong superadditivity is staisfied and there is a peak at d = 2. Naturally this behavior can be interpreted as that of the monogamy violation.

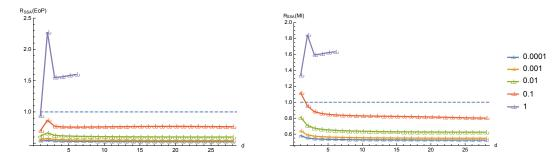


Figure 17. The ratio R_{SSA} of the strong superadditivity of EoP (left) or mutual information (right). $R_{SSA} < 1$ means the violation of the strong superadditivity. For almost all massless cases m = 0.1, 0.01, 0.001, 0.0001 the strong superadditivity is violated, and for massive case m = 1 this can be satisfied. Note that R_{SSA} is always bounded from below by 1/2.

7 Conclusions and discussions

In this paper, we calculated the entanglement of purification (EoP) $E_P(\rho_{AB})$ for the ground state of a 1 + 1 dimensional free scalar field theory. We assumed that the purified state $|\Psi\rangle_{A\tilde{A}B\tilde{B}}$, which gives the minimum of entanglement entropy $S_{A\tilde{A}}$, is described by a minimal Gaussian wave functional. Thus our numerical results at least give upper bounds of the actual EoP, defined by minimizing against all possible purifications. However, since ground states of free field theories are given by Gaussian wave functionals, there is a chance that our ansatz may provide the correct values of EoP. We presented numerical evidence that justify our minimal ansatz $|\tilde{A}| = |A|$ and $|\tilde{B}| = |B|$. However, we would like to leave for a future problem the final answer to the question whether our ansatz can give exact results for the EoP.

In our explicit computations, we focused on the three cases (|A|, |B|) = (1, 1), (1, 2)and (2, 2) with the total lattice size N = 60. The subsystems A and B can be separated by an arbitrary distance d and we studied the behavior of the EoP as a function of d.

Our results show that the EoP is monotonically decreasing when we increase the distance d. As we raise the mass of the scalar field, a power law decay is changed into an exponential decay. These are consistent with the fact that the EoP is a measure of correlation between A and B. We noted that the mutual information I(A : B) is also monotonically decreasing as d increases. However, especially in the case of |A| = |B| = 2, we found an interesting difference between the EoP and mutual information. The EoP has a plateau for $1 \le d \le 2$, while the mutual information does not. We argued that this plateau is qualitatively analogous to the one in the holographic EoP, which is missing for the holographic mutual information. It would be an intriguing future problem to confirm this behavior for a larger subsystem A, which will require more powerful numerical computations with more sophisticated numerical algorithms.

We also studied more details of our computations such as the values of parameters which specify purified states with the minimal $S_{A\tilde{A}}$ and the mutual informations for other subsystems $I(\tilde{A} : \tilde{B})$, $I(A : \tilde{B})$ and $I(A : \tilde{A})$. We noticed that they are correlated in interesting ways. In particular, some of the parameters and $I(\tilde{A} : \tilde{B})$ and $I(A : \tilde{B})$ take





maximal values at d = 2. We argued that this behavior occurs because when there is an empty site between A and B, the purified site \tilde{A} and \tilde{B} are both strongly correlated with that site. On the other hand, $I(A : \tilde{A})$ is a monotonically increasing function which is similar to holographic calculations.

Moreover we examined whether the inequalities known as monogamy and strong superadditivity are satisfied or not for our numerical EoP results. It is known that in general these inequalities are not satisfied by EoP [20, 32]. On the other hand, in the holographic EoP, the latter property turns out to be true [14]. In our analysis of the free scalar field model, we found that either of them are violated for a broad range of masses, including the massless limit. When the mass gets as large as the cut off scale, we found that both monogamy and strong superadditivity are satisfied. This behavior is similar to that for mutual information. Interestingly we observed a clear difference between them: only for EoP, there is a enhancement of monogamy and strong superadditivity at d = 2. We interpreted this as the quantum correlation effect via an empty site which appears in several other quantities studied in this paper.

It would be interesting to perform similar computations based on Gaussian assumptions for other measures, especially those quantifies quantum entanglement, such as entanglement of formation and squashed entanglement. It is also an obviously important future problem to calculate the EoP in conformal field theories directly in the continuum limit as we usually do in the replica method calculation of entanglement entropy.

Acknowledgments

京都大学

We thank Ning Bao, Pawel Caputa, Horacio Casini, Veronika Hubeny, Juan Maldacena, Xiao-liang Qi, Mukund Rangamani, Shinsei Ryu, Noburo Shiba, Brian Swingle, Erik Tonni, Tomonori Ugajin, Kento Watanabe and Jie-qiang Wu for useful conversations. AB is supported by JSPS fellowship. AB and TT are supported by JSPS Grant-in-Aid for JSPS fellows 17F17023. TT is supported by the Simons Foundation through the "It from Qubit" collaboration and by JSPS Grant-in-Aid for Scientific Research (A) No.16H02182. TT is also supported by World Premier International Research Center Initiative (WPI Initiative) from the Japan Ministry of Education, Culture, Sports, Science and Technology (MEXT). TT would like to thank KITP program "Quantum Physics of Information" where a part of this work was conducted. TT is also grateful to the conference "20 Years Later: The Many Faces of AdS/CFT" at Princeton and the It from Qubit workshop at Bariloche, where a part of the results of this paper were presented. AB thanks Prof. S.P.Kumar at Department of Physics, University of Swansea and Prof. Marika Taylor, University of Southampton for the hospitality where the final stage of this work has been completed.

Open Access. This article is distributed under the terms of the Creative Commons Attribution License (CC-BY 4.0), which permits any use, distribution and reproduction in any medium, provided the original author(s) and source are credited.





References

京都大学

YOTO UNIVERSITY

- L. Bombelli, R.K. Koul, J. Lee and R.D. Sorkin, A quantum source of entropy for black holes, Phys. Rev. D 34 (1986) 373 [INSPIRE].
- [2] M. Srednicki, Entropy and area, Phys. Rev. Lett. 71 (1993) 666 [hep-th/9303048] [INSPIRE].
- [3] C. Holzhey, F. Larsen and F. Wilczek, Geometric and renormalized entropy in conformal field theory, Nucl. Phys. B 424 (1994) 443 [hep-th/9403108] [INSPIRE].
- [4] P. Calabrese and J.L. Cardy, Entanglement entropy and quantum field theory, J. Stat. Mech. 06 (2004) P06002 [hep-th/0405152] [INSPIRE].
- [5] H. Casini and M. Huerta, Entanglement and alpha entropies for a massive scalar field in two dimensions, J. Stat. Mech. 12 (2005) P12012 [cond-mat/0511014] [INSPIRE].
- [6] H. Casini and M. Huerta, Entanglement entropy in free quantum field theory, J. Phys. A 42 (2009) 504007 [arXiv:0905.2562] [INSPIRE].
- J.M. Maldacena, The large N limit of superconformal field theories and supergravity, Int. J. Theor. Phys. 38 (1999) 1113 [hep-th/9711200] [INSPIRE].
- [8] S. Ryu and T. Takayanagi, Holographic derivation of entanglement entropy from AdS/CFT, Phys. Rev. Lett. 96 (2006) 181602 [hep-th/0603001] [INSPIRE].
- [9] V.E. Hubeny, M. Rangamani and T. Takayanagi, A covariant holographic entanglement entropy proposal, JHEP 07 (2007) 062 [arXiv:0705.0016] [INSPIRE].
- [10] M.A. Nielsen and I.L. Chuang, Quantum computation and quantum information, Cambridge University Press, Cambridge U.K., (2000).
- [11] R. Horodecki, P. Horodecki, M. Horodecki and K. Horodecki, Quantum entanglement, Rev. Mod. Phys. 81 (2009) 865 [quant-ph/0702225] [INSPIRE].
- [12] I. Bengtsson and K. Zyczkowski, *Geometry of quantum states*, Cambridge University Press, Cambridge U.K., (2006).
- [13] B.M. Terhal, M. Horodecki, D.W. Leung and D.P. DiVincenzo, The entanglement of purification, J. Math. Phys. 43 (2002) 4286 [quant-ph/0202044].
- [14] T. Takayanagi and K. Umemoto, Holographic entanglement of purification, Nature Phys. (2018) [arXiv:1708.09393] [INSPIRE].
- [15] P. Nguyen, T. Devakul, M.G. Halbasch, M.P. Zaletel and B. Swingle, Entanglement of purification: from spin chains to holography, JHEP 01 (2018) 098 [arXiv:1709.07424] [INSPIRE].
- [16] N. Bao and I.F. Halpern, Holographic inequalities and entanglement of purification, JHEP 03 (2018) 006 [arXiv:1710.07643] [INSPIRE].
- [17] B. Czech, J.L. Karczmarek, F. Nogueira and M. Van Raamsdonk, The gravity dual of a density matrix, Class. Quant. Grav. 29 (2012) 155009 [arXiv:1204.1330] [INSPIRE].
- [18] A.C. Wall, Maximin surfaces and the strong subadditivity of the covariant holographic entanglement entropy, Class. Quant. Grav. **31** (2014) 225007 [arXiv:1211.3494] [INSPIRE].
- [19] M. Headrick, V.E. Hubeny, A. Lawrence and M. Rangamani, Causality & holographic entanglement entropy, JHEP 12 (2014) 162 [arXiv:1408.6300] [INSPIRE].
- [20] S. Bagchi and A.K. Pati, Monogamy, polygamy, and other properties of entanglement of purification, Phys. Rev. A 91 (2015) 042323 [arXiv:1502.01272].



京都大学

- 京都大学学術情報リボジトリ KURENAI Kur Kyoto University Basaarch Information Barceline
- [21] J. Hauschild et al., Finding purifications with minimal entanglement, arXiv:1711.01288.
- [22] B.-B. Chen, L. Chen, Z. Chen, W. Li and A. Weichselbaum, Energy scales and exponential speedup in thermal tensor network simulations, arXiv:1801.00142.
- [23] C.H. Bennett, D.P. DiVincenzo, J.A. Smolin and W.K. Wootters, Mixed state entanglement and quantum error correction, Phys. Rev. A 54 (1996) 3824 [quant-ph/9604024] [INSPIRE].
- [24] V. Vedral, M.B. Plenio, M.A. Rippin and P.L. Knight, Quantifying entanglement, Phys. Rev. Lett. 78 (1997) 2275 [quant-ph/9702027] [INSPIRE].
- [25] R.R. Tucci, Entanglement of distillation and conditional mutual information, quant-ph/0202144.
- [26] M. Christandl and A. Winter, "Squashed entanglement": an additive entanglement measure, J. Math. Phys. 45 (2004) 829 [quant-ph/0308088].
- [27] G. Vidal and R.F. Werner, Computable measure of entanglement, Phys. Rev. A 65 (2002) 032314 [quant-ph/0102117].
- [28] P. Calabrese, J. Cardy and E. Tonni, Entanglement negativity in quantum field theory, Phys. Rev. Lett. 109 (2012) 130502 [arXiv:1206.3092] [INSPIRE].
- [29] P. Chaturvedi, V. Malvimat and G. Sengupta, *Holographic quantum entanglement negativity*, arXiv:1609.06609 [INSPIRE].
- [30] M.M. Wolf, G. Giedke, O. Krueger, R.F. Werner and J.I. Cirac, Gaussian entanglement of formation, Phys. Rev. A 69 (2004) 052320 [quant-ph/0306177].
- [31] Y. Huang, Computing quantum discord is NP-complete, New J. Phys. 16 (2014) 033027 [arXiv:1305.5941].
- [32] J. Chen and A. Winter, Non-additivity of the entanglement of purification (beyond reasonable doubt), arXiv:1206.1307.
- [33] M. Koashi and A. Winter, Monogamy of entanglement and other correlations, Phys. Rev. A 69 (2004) 022309 [quant-ph/0310037].
- [34] M. Freedman and M. Headrick, Bit threads and holographic entanglement, Commun. Math. Phys. 352 (2017) 407 [arXiv:1604.00354] [INSPIRE].
- [35] M. Headrick, Entanglement Rényi entropies in holographic theories, Phys. Rev. D 82 (2010) 126010 [arXiv:1006.0047] [INSPIRE].
- [36] B. Swingle, Entanglement renormalization and holography, Phys. Rev. D 86 (2012) 065007 [arXiv:0905.1317] [INSPIRE].
- [37] G. Vidal, A class of quantum many-body states that can be efficiently simulated, Phys. Rev. Lett. 101 (2008) 110501 [quant-ph/0610099].
- [38] G. Vidal, Entanglement renormalization, Phys. Rev. Lett. 99 (2007) 220405 [cond-mat/0512165] [INSPIRE].
- [39] F. Pastawski, B. Yoshida, D. Harlow and J. Preskill, Holographic quantum error-correcting codes: toy models for the bulk/boundary correspondence, JHEP 06 (2015) 149
 [arXiv:1503.06237] [INSPIRE].
- [40] P. Hayden, S. Nezami, X.-L. Qi, N. Thomas, M. Walter and Z. Yang, *Holographic duality from random tensor networks*, JHEP 11 (2016) 009 [arXiv:1601.01694] [INSPIRE].





- [41] M. Miyaji and T. Takayanagi, Surface/state correspondence as a generalized holography, PTEP 2015 (2015) 073B03 [arXiv:1503.03542] [INSPIRE].
- [42] N. Shiba, Entanglement entropy of two black holes and entanglement entropic force, Phys. Rev. D 83 (2011) 065002 [arXiv:1011.3760] [INSPIRE].
- [43] N. Shiba, Entanglement entropy of two spheres, JHEP 07 (2012) 100 [arXiv:1201.4865]
 [INSPIRE].
- [44] N. Shiba and T. Takayanagi, Volume law for the entanglement entropy in non-local QFTs, JHEP 02 (2014) 033 [arXiv:1311.1643] [INSPIRE].
- [45] V. Coffman, J. Kundu and W.K. Wootters, Distributed entanglement, Phys. Rev. A 61 (2000) 052306 [quant-ph/9907047] [INSPIRE].
- [46] M.F. Cornelio and M.C. de Oliveira, Strong superadditivity and monogamy of the Rényi measure of entanglement, Phys. Rev. A 81 (2010) 032332 [arXiv:0906.0332].
- [47] M. Headrick and T. Takayanagi, A holographic proof of the strong subadditivity of entanglement entropy, Phys. Rev. D 76 (2007) 106013 [arXiv:0704.3719] [INSPIRE].
- [48] P. Hayden, M. Headrick and A. Maloney, Holographic mutual information is monogamous, Phys. Rev. D 87 (2013) 046003 [arXiv:1107.2940] [INSPIRE].
- [49] H. Casini and M. Huerta, Remarks on the entanglement entropy for disconnected regions, JHEP 03 (2009) 048 [arXiv:0812.1773] [INSPIRE].

