

TOC Capabilities Presentation

TOC Corporate HQ

2601 Fortune Circle East Drive, Suite 2018 Indianapolis, IN 46241 **TOC Lansing Branch Office/Warehouse**

2350 Port Lansing Rd., Suite 1 Lansing, MI 48906









International Automotive Components





TOC Capabilities Presentation: About Us

About Us



TOC is a global logistics management organization providing best in class 3PL, global supplier consolidation and international freight forwarding services for **over 9 years**.

USA: Indianapolis (HQ), Lansing, MI (FTZ-Warehouse-CFS Operations) Mexico: Mexico City (HQ), Guadalajara, Veracruz, Alta Mira, Manzanillo Europe: Bremerhaven/Gelsenkirchen (Fully established network) Asia: Fully Vested Partners (Infrastructure with over 100 offices/facilities) Brazil: Vested Partner LEPUS-Brazil India: Cargo Partners India

Assets

Transportation Assets = Non-Asset Based International Freight Forwarder 3PL Assets = Software, Engineering, Procurement, Data/Solution Analysis, NVOCC, Steamship Contracts, Partner Assets in over 100 countries

Client Base

Strong focus on industry sectors with global supply base; and special emphasis on NAFTA inbound/outbound Trans-Atlantic and Trans-Pacific logistics.

Certifications













TOC Capabilities Presentation: About Us

About Us

Global Logistics Management Global Consolidations

Ocean & Air Freight Forwarding Time Critical Logistics Project Logistics

Foreign Trade Zone Services & Warehousing (Lansing, MI)

Asia, Europe, and North & South America Solutions Supply Chain Analysis & Engineering Supplier Management & Compliance Routing Guide Development Route & Mode Optimization TMS, Reporting & Visibility Tools



TOC Capabilities Presentation: About Us

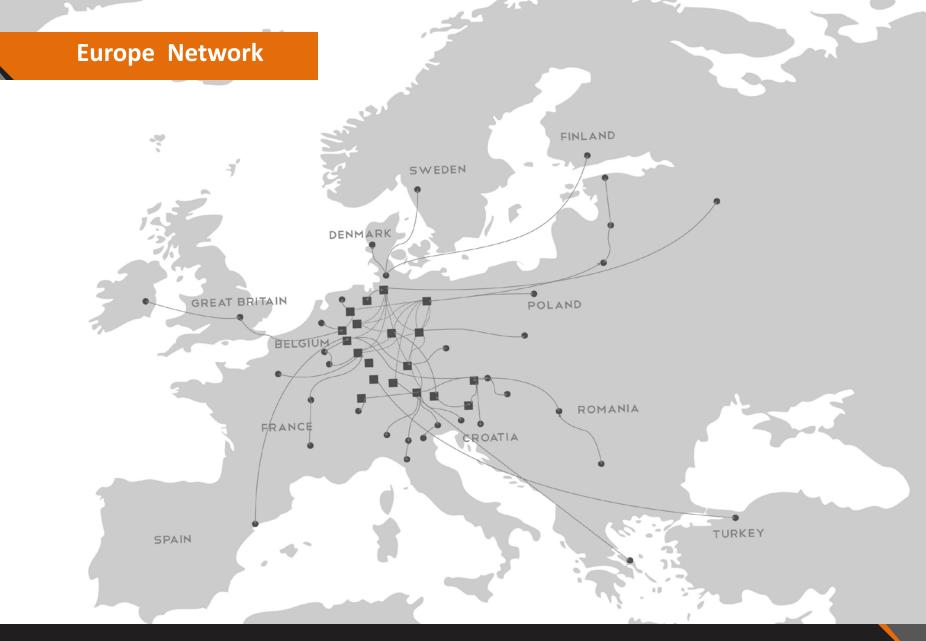
Global Reach

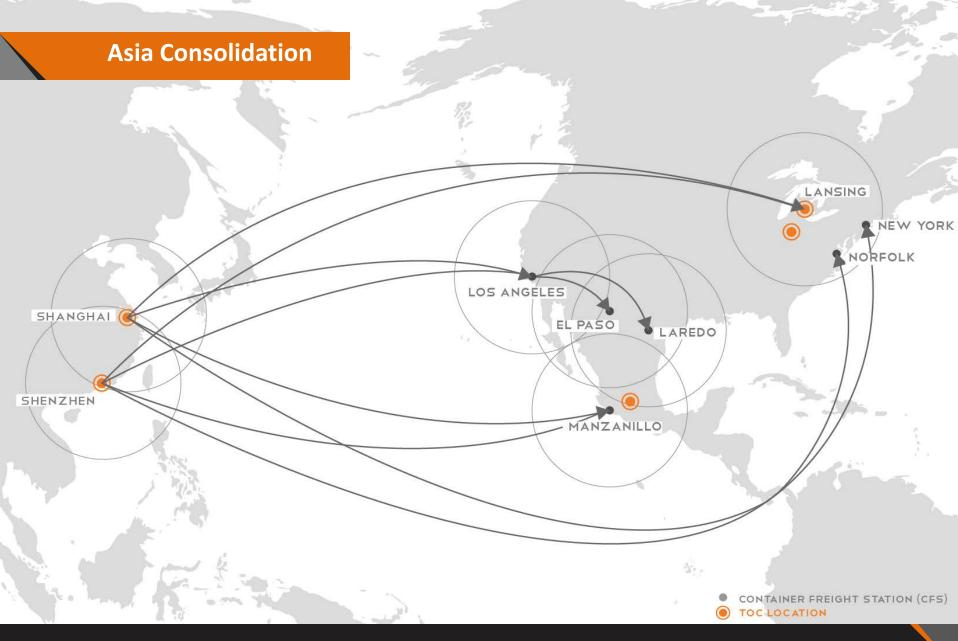
Through Exclusive, Strategic Alliances, TOC Logistics International Has Representation in Over 100 Countries



TOC Capabilities Presentation: Global Reach







슻

TOC Capabilities Presentation: Network



Port Lansing

Global Logistics Center Warehouse



TMS Operating System

Technology

Flexible, proprietary management system that enables complete door to door management of your shipment including DVS (Data Visibility System) which traces material to the part number level, creates bills of lading and prints packing lists.

CargoWise

A full suite of international shipment management tools that offers visibility from the PO release to delivery at final destination.

Tracking

Our client accessible, web based tracking and tracing tool.



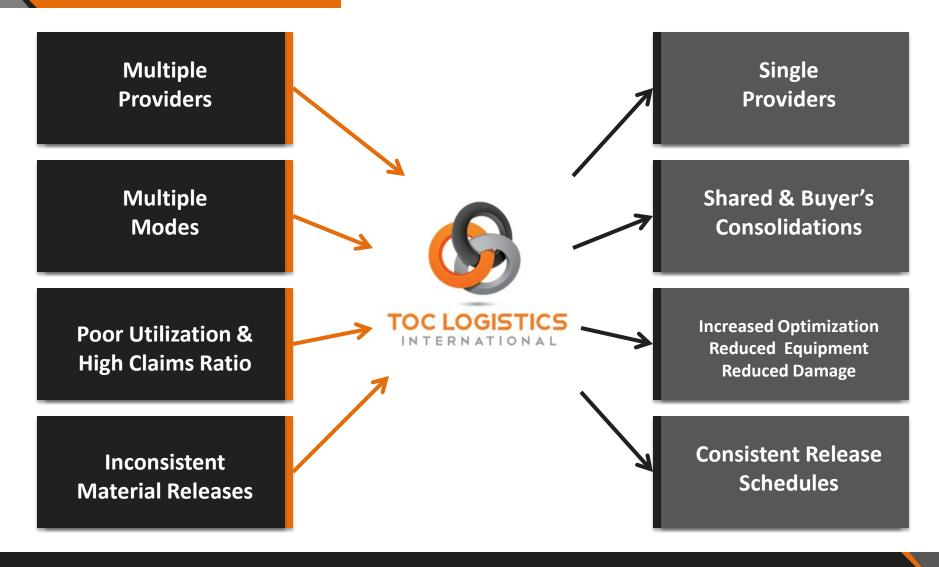
Business Intelligence

Customized reporting platform that manages both internal and client success metrics and KPI's.



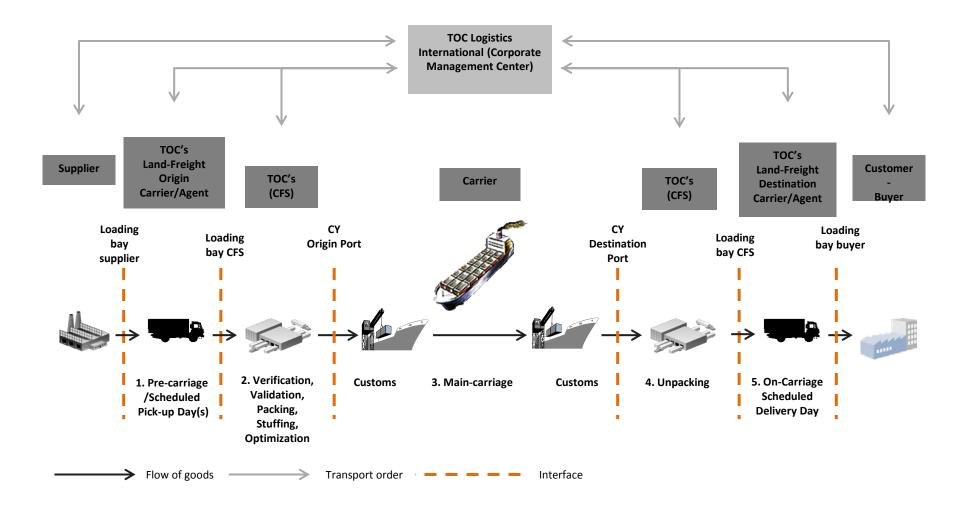


Solutions & Opportunities



TOC's Solution

Consolidation Program Flow Chart





Before: 15 Containers/week







Consolidation Savings

The table below shows customer data that reflects the Tier 1 Supplier Case Study- Consolidation Program. The Ocean freight save based off a lower container quantity.

Destination save is by overweighting containers, return container to local CY.

Customs save by having less BOL's and admin fees.

Airfreight save by customer changing small air moves to transition into ocean FCL consolidations. One plant currently participating with air save initiative, Plant 2 starting Q1 of 2014.

European save by changing consolidation center which reduced p/u cost to our customer. Consolidation Program to date, over 1.5 million in less than 1 year of service

Consolidation Savings						
Plant	Ocean Freight Savings	Destination Savings	Airfrieght Savings	European Inland Savings	Total Savings Program to Date	Annualized Savings (48 Weeks)
Plant 1	\$625,242.89	\$288,027.97	\$171,479.67	\$13,988.93	\$1,098,739.47	\$1,367,352.60
Plant 2	\$87,735.63	\$68,487.64	\$0.00	\$1,772.53	\$157,995.80	\$174,305.43
Plant 3	\$195,234.44	\$81,587.11	\$0.00	\$7,683.27	\$284.504.81	\$363,371.33
Total Consol Savings Program to Date	\$908,212.96	\$438,102.72	\$171,479.67	\$23,444.73	\$1,541,240.08	
Total Consol Savings Annualized	\$889,678.00	\$429,161.85	\$304,852.75	\$281,336.76		\$1,905,029.36

Reporting Package

Average Container Utilization Equivalent Containers per Week CBM & Utilization Monthly Cost per Position Monthly Cost per Kilogram On Time Percentage Freight Density Savings Report In-Transit Report

Custom Reporting as Required by Customers



TOC Capabilities Presentation 2015: Technology

Why TOC?



- TOC Logistics International is a Global logistics management organization that provides advanced technology driven solutions across multiple modes through worldwide operations
- TOC provides value that drives direct dollar cost savings, operational efficiency and visibility within our client's supply chains

TOC provides expertise in domestic and international shipment optimization

TOC drives value by acting in the best interest of our customers and investing in their success. TOC is a true Global Partner

TOC is led by industry veterans and staffed with experienced supply chain management professionals

TOC was named one of the Top 3PL companies to watch by Global Trade Magazine

TOC Capabilities Presentation 2015: Technology

Contact TOC Today!

Start improving your Global Supply Chain.



Greg Scheevel, Director of Global Development 317-759-2134 / gscheevel@toclogistics.com