

# TABLE OF Contents

Table of contents	2
Getting here	3
Accessible rental vans	5
Mount Rainier National Park	7
Northwest Trek Wildlife Park	/5
Crystal Mountain Resort	
Mt. Rainier Railroad	/8
Area dining	/9
Accessible area lodging	22
Cispus Braille Trail	24



## Flying into Seattle-Tacoma International Airport

The Sea-Tac International Airport shares extensive information regarding accessibility for parking, restrooms, assistance and more on their website at: www.portseattle.org/sea-tac/accessibility-at-sea-tac-airport



## Transportation



## Getting from the airport to the mountain

Once you arrive at the airport, if you're renting a wheelchair accessible van, you'll need to take the airport shuttle from the terminal to the nearby car rental facility. The airport shuttle is wheelchair accessible.

There is no public transportation from the airport to the mountain. Visitors will need to either rent an accessible vehicle or hire an accessible charter transport. Please keep in mind that the Mount Rainier region is a rural wilderness area, and as of yet there are no accessible Uber, Lyft, or Taxi systems in the area. If visitors are planning on having a charter drop them off it is recommended that they stay at one of the lodges in the park.

Eastside For Hire is a taxi company with a fleet stationed at the Sea-Tac International Airport. They have wheelchair accessible vans available on demand. Expect to pay a \$232 one-way fare from the airport to Longmire at Mount Rainier National Park. Prices may change without notice. (425) 453-9000

Drive time from the airport to the Nisqually entrance of Mount Rainier National Park (located in Ashford, WA—the only entrance open year-round) is typically 2-hours (85 miles).

## RENTING Accessible VANS

### Wheelers Accessible Vans

rentawheelchairvan-seattle.business.site | (800) 456-1371

Wheelers Accessible Vans will deliver to the airport with a 3-day minimum rental. Typically, the rates are \$541.40 with delivery fee, pick-up and the three-day rental. They have 2 Dodge Caravans, based on availability, advance reservations required, minimum age to rent is 23. Renters must have a valid driver's license. If the license is from overseas, you will need to sign a waiver and pay an extra fee of \$40 a day, as well as a \$500 refundable deposit. US citizens must have full-coverage insurance or purchase a waiver which acts like fullcoverage insurance. Wheelers accepts credit or debit cards. Reserve online or over the phone.

Wheelers will deliver vans to the parking garage connected to the airport. A text message will be sent to the renter with the exact location of where to find the van. The keys are in the van and the van is locked. Upon arrival you'll place a phone call to Wheelers when you are ready to enter the van and someone will unlock the van remotely and enable it to be operated.

Upon departure, when it's time to fly home, you'll park the vehicle back at the airport. Be sure to call the company and let them know it's back at the airport. Then, simply leave the keys in the van, lock the vehicle, and go.

Transactions are done electronically. Renters have to scan or take a photo of their driver's license and send it via text or email. Normal business hours are 7:00 AM–7:00 PM. The after-hours fee is \$50.00.

Vans do not have traction devices like chains for winter travel. Mount Rainier National Park requires all vehicles to have chains between November 1st and May 1st.



## RENTING Accessible VANS

CONTINUED



### **Kersey Mobility**

www.kerseymobility.com/wheelchair-van-rentals | (877) 507-7491

Kersey Mobility delivers wheelchair accessible vans to the Sea-Tac International Airport. Rentals are set up ahead of time and they deliver the van and leave it in the parking garage connected to the airport. The renter receives a text message or email with directions to where the van is parked, as well as instructions for getting into the van.

Vans are delivered and picked up during business hours, 8:30 AM–5:00 PM Monday-Friday. Closed on weekends.

Minimum age for rental is 21. Drivers must have a valid driver's license. Those with an international driver's license are required to obtain car for hire insurance, which runs \$149.00 per day plus tax for one to six days. Credit cards only, debit cards not accepted. Rental contract must be signed ahead of time, then scanned and returned via email or fax. Please plan enough time to get the paperwork done. This typically takes 48 hours during the week. Closed on weekends.

Kersey has 8 wheelchair accessible vans shared between 3 locations. All vans are 2016 or 2017 Toyota Siennas or Dodge Grand Caravans. Two vans have power operated ramps, and 6 vans have manual ramps. Rates include 100 miles per day. Excess mileage is charged at \$0.35 per mile.



## Mount Rainier NATIONAL PARK

## Why Visit?

People travel from around the globe to experience the majesty of Mount Rainier. A trip to the national park is a bucket-list trip for many to see pristine wilderness, famous wildflower meadows, glaciers and waterfalls.

For more information:

www.nps.gov/mora/planyourvisit/accessibility.htm



#### **Best Time of Year to Visit?**

Every season is Rainier season, but there's something special about summer. It's the most popular time of year, with favorable weather and wildflowers drawing large crowds of people to the national park. A tip for navigating through the masses is to plan on arriving early in the mornings before 9:00 AM or late in the afternoon to beat the crowds. Autumn is also a wonderful season at the park. The crowds are lighter, plus the roads and trails are typically snow-free in the early part of fall. The fall colors are also a spectacular treat!



## Mount Rainier NATIONAL PARK

CONTINUED

**Service Animal Policy** 

Pets are not allowed inside buildings, or on trails. Service dogs are allowed on trails and in park facilities but only if the dog has been trained to do work or perform tasks for the benefit of an individual with a disability. Under the **Americans with Disabilities Act** (ADA), "therapy animals" providing emotional support do not qualify as service animals. For more information please visit https://www.ada.gov/service\_animals\_2010.htm

Although many of the developed areas at Mount Rainier National Park predate laws requiring fully accessible facilities, they are working to ensure that all visitors can experience and enjoy the park. If you have special needs or situations not explained in the information below, call (360) 569-6575, any day between 9 AM and 4 PM to communicate with a park ranger.





## National Parks and Federal Recreational Lands Pass – **Access Pass**

The Access Pass is a free, lifetime admission pass issued to U.S. citizens or persons who permanently reside in the United States and who have a medical determination and

documentation of blindness or permanent disability. The pass is valid at National Park Service sites and other areas. Learn more about the **Access Pass**.



## Mount Rainier NATIONAL PARK

CONTINUED

## **Popular Spots to Visit**

#### **PARADISE**

#### Lodging

The Paradise Inn (open summer only, elevation 5400') offers several wheelchair accessible rooms. Reservations are strongly advised: call (360) 569-2275 Monday through Friday, between 8:00 AM and 4:30 PM. More information is available at Mount Rainier Guest Services.

#### **Dining**

The dining room in the Paradise Inn is fully accessible (summer only).
There are three stairs leading from the lobby to the dining room. A wheelchair lift is located to the left of the entrance.

The Jackson Visitor Center dining area is accessible year-round. The Paradise Inn is open on a seasonal basis, typically May-October. Open daily from mid-May to early October, serving: Breakfast: 7:00 AM- 9:00 AM; Lunch: Noon-2:30 PM; Dinner: 5:30 PM-8:00 PM

#### Restrooms

Accessible restrooms are available at the Paradise Plaza (upper parking lot near the Paradise Inn) and at the lackson Visitor Center at Paradise.



Restrooms can accommodate a standard wheelchair. A motorized scooter may have a difficult time navigating the corners.

#### **Jackson Visitor Center**

The Jackson Visitor Center at Paradise is accessible to wheelchairs and has easy access on the first floor to the theater, dining area, restrooms and visitor information services. There

is an elevator near the entrance to provide access to the exhibits on the second floor. For more information about the Jackson Visitor Center, please call (360) 569-6571.

#### **Trails**

Wheelchair users can, with assistance, reach the lower meadows via either a gravel ramp or a steep paved ramp leading from the main trailhead

at the upper parking lot. Use caution on the upper trails, as they are very steep. Please note this visitor center has limited operating hours.

#### **Wheelchair Loans**

Wheelchairs are available for short term loan at the Jackson Visitor Center for use inside the visitor center.





### **Popular Spots to Visit**

#### LONGMIRE

#### Lodging

Wheelchair accessible rooms are available at the National Park Inn at Longmire (open all year, elevation 2761'). Reservations are strongly advised: call (360) 569-2275 Monday through Friday, between 8:00 AM and 4:30 PM. More information is available at **Mount Rainier Guest Services**.

#### **Dining**

The dining room in the National Park Inn is fully accessible for wheelchairs.

#### Restrooms

Accessible restrooms (accessible for standard manual chairs not motorized scooters) are located next to the Longmire Museum.

#### **Visitor Center**

A paved ramp leads to the Longmire Museum. In the museum, the information desk is accessible, but passages through the exhibits are narrow.

#### **Trails**

The Trail of the Shadows: This trail begins across the park road from the National Park Inn and has a round trip length of .7 miles. For wheelchair users with assistance, approximately half of the trail is accessible. Signs along the trail describe the early homesteading and development of the mineral springs.





## **Popular Spots to Visit**

#### **OHANAPECOSH**

#### Restrooms

Accessible restrooms are located at the Ohanapecosh campground in D loop. Restrooms at the Ohanapecosh Visitor Center have limited accessibility.

#### **Camping**

Ohanapecosh offers two accessible campsites in Loop D. Restroom facilities are also accessible. An America the Beautiful Access Pass is required for these sites.

#### **Visitor Center**

The Ohanapecosh Visitor Center (summer only) is accessible to wheelchairs. Doorways and passages are wide, enabling easier access for those with wheelchairs.

#### SUNRISE

#### **Dining**

The Sunrise Lodge snack bar is accessible by ramp.

#### **Visitor Center**

The Sunrise Visitor Center (summer only) is accessible to wheelchairs. Doorways and passages are wide.

#### **Trails**

Sourdough Ridge Trail: Beginning at the north side of the parking area at Sunrise, this trail makes a 1-mile loop through the Sunrise Meadows. On clear days, a gentle climb to the top of the ridge offers breathtaking views. A booklet explains the fragile environment and some of the life forms found there. Although not accessible to wheelchairs, this trail is used by many families with strollers.

#### **Wheelchair Loans**

Wheelchairs are available at the Sunrise Visitor Center for short term loan.





## **Popular Spots to Visit**

#### KAUTZ CREEK

#### **Picnic Areas**

Kautz Creek picnic area has accessible parking, restrooms, and picnic tables.

#### Restrooms

Accessible restrooms (for standard manual wheelchairs—not electric scooters) are located in the Kautz Creek picnic area.

#### **COUGAR ROCK**

#### **Picnic Areas**

Cougar Rock picnic area has accessible parking, restrooms, and picnic tables.

#### Restrooms

Accessible restrooms (accessible for standard manual chairs—not motorized scooters) are located at the Cougar Rock campground and at the Cougar Rock picnic area.

#### Camping

Cougar Rock campground has four wheelchair accessible sites.
An America the Beautiful Access Pass is required for these sites.

#### WHITE RIVER

#### Restrooms

Accessible restrooms (accessible for standard manual chairs—not motorized scooters) are located at the White River campground (Loop C).

To speak to a park ranger call (360) 569-6575 [TDD users call (360) 569-2177], any day between 9:00 AM and 4:00 PM.



### Northwest Trek Wildlife Park

11610 Trek Dr. E, Eatonville, WA 98328 | (360) 832-6117

#### Why Visit

At this 725-acre wildlife park tucked away in the forest near Mt. Rainier, you'll see over 200 animals in a beautiful Pacific Northwest setting—no hike required. Families with mixed mobility will enjoy the paved trails leading through the forest, as well as the Kids Trek play area. This is ideal for visitors who use manual and power chairs, walkers, and canes.

#### **Best Time to Go**

This is a year-round attraction. Weekend summer months are the busiest times of the year.

#### Navigating Northwest Trek Wildlife Park

Enjoy miles of paved nature trails while you explore native vegetation and see many of the animals in their exhibits. The guided tram tour is an accessible tram; it is covered, heated, and narrated by a naturalist. The tram tour lasts approximately 40 minutes and takes you through the Free-Roaming Area to see the herd animals. A limited number of wheelchairs, electric carts, and single and double strollers are available for rent on a first-come, first-served basis. Manual chair are \$12, and

electric wheelchairs are \$35.

Northwest Trek is ADA-accessible with graded, paved pathways allowing for comfortable maneuvering around the park. Wheelchairs can be secured in the trams and a courtesy cart is available to transport visitors with mobility issues from Trek Center to the tram tour station.

#### **Sensory Inclusive**

Northwest Trek Wildlife Park is a certified Sensory Inclusive facility, registered with KultureCity. The park offers quiet places, sensory bags and

### Northwest Trek Wildlife Park CONTINUED



headphones. Staff are trained in helping people with sensory needs enjoy their visit. Guests can check out a number of black, backpack-style sensory bags from the Tram Tour Station. Weighted lap pads are also available.


Each of the Sensory Bags available at Northwest Trek includes noise-canceling headphones, fidget tools, a feelings card for non-verbal guests to use in helping others understand their challenges, and an ID badge on a lanyard to identify the user as someone who may be challenged by sensory overloads.

#### Service Animals At Northwest Trek Wildlife Park

Service animals are welcome. On arrival, let the staff at the ticket window know about the service animal. When taking a guide dog on the tram ride please note the floor of the tram is similar to that of a bus. If your service dog gets fatigued on busses from maintaining their position on a smooth surface for an extended period of time (30 minutes or more), you may want to bring a flat mat for your dog to sit or lay on.

Guide dogs can accompany passengers on the guided tram tour,

elk bugling tour in the fall, and the off-road adventure keeper tours.





## **Crystal Mountain Resort**

33914 Crystal Mountain Blvd., Enumclaw, Washington | (360) 663-3050

#### Why Visit

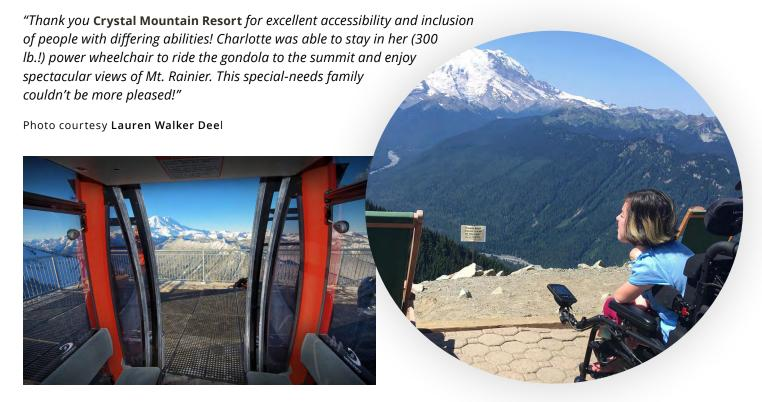
Climb aboard Washington state's only gondola and ride 2,400 vertical feet up to the top to experience amazing views and outdoor adventure! On a clear day you'll enjoy spectacular views of Mount Rainier and the surrounding Cascade Mountains. Plus, Crystal Mountain Resort is home to Washington state's highest elevation dining experience at the Summit House Restaurant.

#### **Best Time to Go**

The summer months are the best time to visit.

#### **Wheelchair Accessible**

The Mt. Rainier Gondola is wheelchair accessible.





## Mt. Rainier Railroad and Logging Museum

5124 Mountain Highway East, Elbe, WA 98330 | (360) 492-6000

#### Why Visit

It's home to the world's largest collection of steam logging locomotives!

#### **Best Time to Go**

Weekends starting Memorial Day weekend through October and again mid-November through December.



#### **Wheelchair Accessible**

The railroad has a wheelchair lift at the depot in Elbe and at the museum in Mineral. The lift is equipped to accommodate up to 600 pounds. The depot in Elbe offers limited parking, including 5 handicapped parking spots available on a first-come, first-served basis. Due to the historic nature of the trains, wheelchair accessible seating aboard the train rides is limited to a single train car with 3 tables and it is recommended that you book well ahead to assure your spot. The parking lot at the depot is gravel and can be tricky to navigate in rainy weather.

The restrooms at the depot and museum are wheelchair accessible. Sections of the train are accessible. It is not possible to wheel through from one end of the train to the other. The logging museum is made up of multiple buildings with exhibits in each. The museum buildings are ramped. The railroad and museum host a series of train rides and special events. Some of the special events

may include catered meals at the picnic area. The picnic area is grassy, no sidewalks, hardpacked gravel, mostly level.

No cover.

#### **Service Animals**

Service dogs are welcome at the railroad.





When it comes to dining in the Mt. Rainier region, you have your choice of everything from humble burger shacks to refined dining rooms at historic lodges. Summer months are peak season when restaurants are all open and busy. It's important to

note that not all restaurants are open during the winter and early spring seasons, and operating hours can vary during these off-peak seasons. It's wise to call ahead to inquire about open hours during the months of November through April. For the sake of space in this guide, we were not able to provide photos of both the exterior and interiors with restroom facilities; however, photos of interiors and restrooms are uploaded to our website when possible.

NAME	PHONE	LOCATION	PARKING	ACCESSIBLE RESTROOM	OPEN YEAR ROUND	NOTES
Copper Creeek Inn	(360) 569-2326	Ashford	Lot and street parking	Y	Y	Can be difficult to navigate in a chair during peak times. Restrooms are accesssible, but you must exit the dining room, go outside and past the back of the kitchen to access the restroom. There is one restroom and it is accessible with a chair.
Highlander	(360) 569-2953	Ashford	Paved lot	Y	N	Can be difficult to navigate around the pool table during peak nights.
Rainier Basecamp	(360) 569-2727	Ashford	Gravel lot	Y	N	This open-air restaurant serves lunch and dinner. Most of the seating options are at traditional picnic tables, some of which are under cover. The vibe is relaxed and parklike. Parking is free. There is a wheelchair accessible restroom in the Mountain Haus located next door to the Rainier Basecamp Bar and Grill.
Wildberry	(360) 569-2277	Ashford	Gravel lot	Υ	N	Indoor and outdoor seating.

CONTINUED FROM PAGE 20

NAME	PHONE	LOCATION	PARKING	ACCESSIBLE RESTROOM	OPEN YEAR ROUND	NOTES
Alpine Inn	(360) 663-2262	Crystal Mountain	Paved lot	N	N	Paved path leading to the entrance has a steep incline.
Summit House	(360) 663-3098	Crystal Mountain	Paved lot	N	N	The Summit House is available by taking a gondola ride and crossing a hardpacked gravel area. The restrooms at the Summit House are accessed by taking a series of steps to a lower level. There is no wheelchair accessible bathroom at the Summit House. Visitors are encouraged to use the accessible facilities at the base of the gondola.
Elbe Bar and Grill	(360) 569-2545	Elbe	Gravel lot	Y	Y	The ramp is on the far side of the restaurant and isn't visible from the street view.
Pizza Express	(360) 569-8878	Elbe	Gravel lot	Y	Y	There is a ramp leading to the interior where visitors place their orders then wait in the outdoor seating area for their order.
Scaleburgers	(360) 569-2247	Elbe	Gravel lot	N	N	Seating is outdoors with no cover at picnic tables. Orders are taken at the window and they only accept cash. Scaleburgers is typically open Memorial Day Weekend thru October and again during the holiday excursions at the Mt. Rainier Railroad. There are no restrooms at this eatery however there is a large public restroom nearby.
Mt. Rainier Railroad Dining Company	(360) 569-2505	Elbe	Gravel lot	Y	Y	Located in converted train cars. Ramped entrance.
Cascadia Pizza Company	(360) 761-1350	Enumclaw	Street parking	N	Y	Seating is outdoors at picnic tables. There is no public restroom.
Griffin and Wells Café	(360) 569-2505	Enumclaw	Street parking	Y	Υ	Small bistro. Entry requires no ramp.

CONTINUED ON PAGE 22

CONTINUED FROM PAGE 21

NAME	PHONE	LOCATION	PARKING	ACCESSIBLE RESTROOM	OPEN YEAR ROUND	NOTES
Headworks Brewery	(253) 263-5318	Enumclaw	Street parking	Y	Y	Wide open spaces make it easy to navigate a chair through the brewery. Indoor and outdoor seating available. Popular food trucks provide food service yearround on a rotating schedule.
Historic Mint Restaurant and Alehouse	(360) 284-2517	Enumclaw	Street parking	Y	Y	
Il Siciliano	(360) 825-9463	Enumclaw	Street parking	Y	Y	
Jackson's Pizza	(360) 284-2424	Enumclaw	Street parking	Y	Y	
Kelly's Restaurant and Lounge	(360) 284-2333	Enumclaw	Street parking	Y	Y	
Cole Street Brewery	(253) 204-5570	Enumclaw	Paved lot	Y	Y	
Pursuit Distillery	(360) 226-3966	Enumclaw	Street parking	Y	Y	
Paradise Inn Dining Room	(855) 755-2275	Mount Rainier National Park	Paved lot	Y	N	The dining room in the Paradise Inn is fully accessible (summer only). There are three stairs leading from the lobby to the dining room. A wheelchair lift is to the left of the entrance.
National Park Inn Dining Room	(855) 755-2275	Mount Rainier National Park	Paved lot	Y	Y	
Sunrise Day Lodge	(360) 569-6575	Mount Rainier National Park	Paved lot	Y	N	The Sunrise Lodge snack bar is accessible by ramp.



When it comes to accessibility, most of the cabins and historic lodges were built before ADA requirements. Please use this table as a reference to find accommodations with wheelchair accessible rooms and/or rooms on the ground floor.

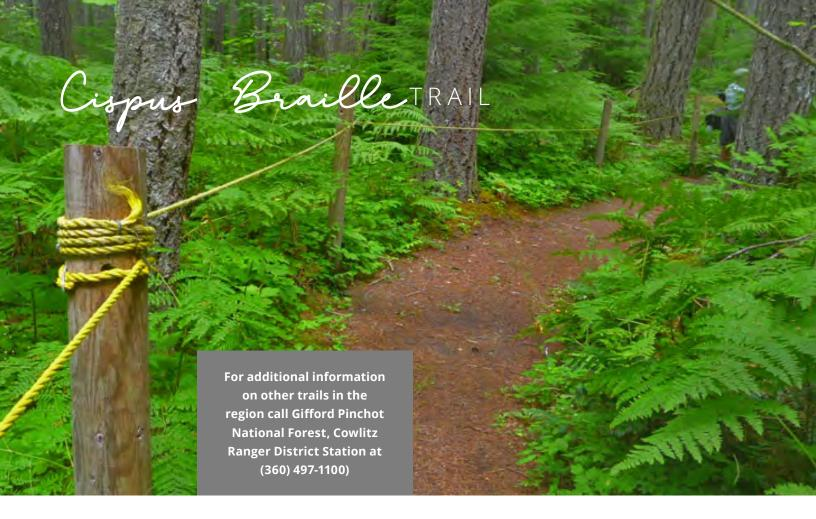
NAME	PHONE	LOCATION	PARKING	WHEELCHAIR ACCESSIBLE	NOTES
Paradise Inn	(360) 569-2275	Mount Rainier National Park	Paved	Υ	Offers ADA accessible rooms located on the lobby level in the main lodge with two double beds and private bathroom. The bathrooms feature a roll in shower equipped for a wheelchair with a shower seat. All rooms are non-smoking with no television or telephone. Pay phones are located in the lobby and internet access or cell phone service is not available. Maximum occupancy is four persons.
National Park Inn	(360) 569-2275	Mount Rainier National Park	Paved	Y	Wheelchair accessible rooms are available at the National Park Inn at Longmire (open all year, elevation 2761'). Reservations are strongly advised: call (360) 569-2275 Monday through Friday, between 8:00 AM and 4:30 PM
Alta Crystal Resort	(800) 277-6475	Crystal Mountain	Gravel	Y	Featuring a lift to get people in and out of the pool, the new Creekside Cabin was built with accessibility in mind. The cabin offers a barrier-free entry, one king with queen sofa sleeper, a roll in shower, and a private hot tub with a lift. Please note it is difficult to navigate the resort grounds in winter using a wheelchair or a walker. Summer and fall are the best months to travel for ease in moving about the grounds. Midweek is easiest to book the cabin for availability. Book very early, months in advance for best availability for a weekend in the summer.

CONTINUED ON PAGE 24

## LODGING CONTINUED

CONTINUED FROM PAGE 23

NAME	PHONE	LOCATION	PARKING	WHEELCHAIR ACCESSIBLE	NOTES
GuestHouse Inn	(360) 825-4490	Enumclaw	Paved	Y	Offers 1 wheelchair accessible room. No roll in shower. Tub/shower combo with transfer bench. The room features two queen beds. No sofa sleeper. Could accommodate a rollaway bed if needed.
Jimmy Beech House	(360) 569-2448	Ashford	Gravel	N	A 2-bedroom vacation rental sleeps up to 8 people and was built with accessibility in mind. Located on one-story, there is one step to access the game room, a ramp that can be set up, and threshold guards for the door to the patio area.
Mill Village	(360) 825-4490	Eatonville	Paved	Y	1 room is wheelchair accessible with a roll in shower. Call the property directly to reserve and ask for this room.
Nisqually Lodge	(888) 674-3554	Ashford	Paved	Υ	Offers 1 wheelchair accessible room with a queen size bed. The room does have a shower transfer chair, but does not offer a roll in shower. It's best to call and specifically ask for the ADA room. There are 9 rooms on the ground floor. Plan ahead for summer travel. June-August.
Rodeway Inn	(360) 825-1626	Ashford	Paved	Y	Offers 1 wheelchair accessible room. The bathroom has a tub/shower with railing, but no roll in shower or transfer benches. Seasonal pool, howerever there is no lift.
Wellspring Spa	Online reservations only	Ashford	Gravel	N	The Tatoosh Room and Tuolumne both have ramps and bathrooms with grab bars. Toulumne has a step-in shower. Tatoosh Room has a shower and tub combination, no transfer bench.
Whittaker's Bunkhouse	(360) 569-2439	Ashford	Gravel	N	No wheelchair accessible rooms. They do offer rooms on the main floor nearest parking. Ask about units L31, L32, L33, or L34. No roll in shower or transfer bench.



## Cispus Learning Center

(360) 497-2931

## Parking Lot at Cispus Learning Center

N 46° 26' 22, W 121° 50' 59

## **Braille Trail Start**

N 46° 26' 22, W 121° 50' 59

#### **Why Visit**

Located at the Cispus Learning Center south of Randle, the Braille Trail is designed to enhance your experience of hiking through a deep forest setting.

#### **Best Time to Go**

Summer months (July-August) and early fall when the weather tends to be more dry.

#### Wheelchair Accessible?

The trail is wide enough to accommodate standard and motorized wheelchairs and electric scooters. This is an unpaved trail. The trail is wide and flat and during dry

weather the path is hardpacked. Keep in mind that the trail is in a heavily wooded area and winds can knock down branches and occasionally block the trail. There are a few random tree roots and cut stumps to navigate along the trail. This is not always a barrier-free zone. The trail may not always be accessible with a chair.

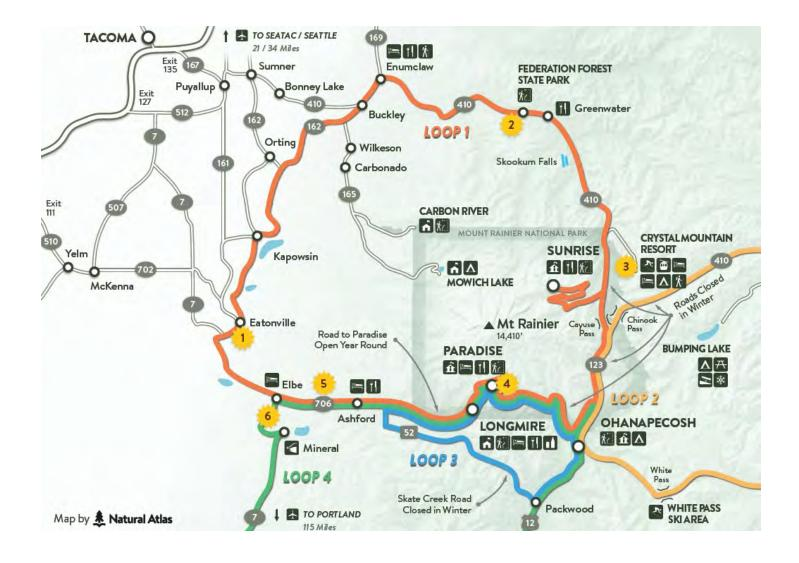
#### **Navigating**

The level loop trail is less than a mile in length and is equipped with a guide rope to follow around the well-maintained path which is free of toe-stubbing features such as roots and jutting rocks often found on regular trails. Avoid the Angel Falls Loop Trail as it requires a stream crossing and

is steep. No entry fee or parking pass is required. Be prepared to share the trail with large student groups in the summer.

#### **Getting there**

From US 12 in Randle, drive south on SR 131/FS 25 one mile. Turn left onto Forest Service Road No. 23/Cispus Road. Continue ten miles to Forest Service Road No. 28, then turn right. In less than a mile, turn right again onto Forest Road No. 76. Parking for trail users is located at the campuses front entrance loop. The Cispus Learning Center entrance is on the left and is well marked. (This is also the trailhead parking area for the Covel Creek Falls Trail.)



This guide made possible thanks to our partners and generous support from the Port of Tacoma and Pierce County.





visitrainier.com/accessible