

FEMA

Daily Operations Briefing

Tuesday, August 25, 2020

8:30 a.m. ET

National Current Operations and Monitoring FEMA

Significant Incidents or Threats:

- Tropical Cyclones Laura and Marco Preparations and Response
- Severe thunderstorms possible Upper Mississippi Valley, Great Lakes
- Severe thunderstorms, heavy rain, and flash flooding possible Gulf Coast into the Southeast
- Wildfire activity
- COVID-19

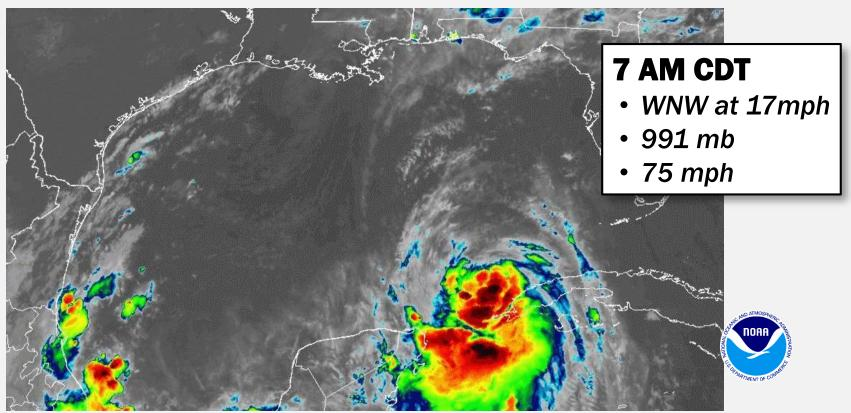
Tropical Activity:

- Atlantic:
 - Tropical Cyclone Laura
 - Post-Tropical Cyclone Marco FINAL
- Eastern Pacific:
 - Disturbance 1: High (90%)
 - Disturbance 2: High (70%)
 - Disturbance 3: Low (30%)
- Central Pacific: No activity affecting U.S. interests
- Western Pacific: No activity affecting U.S. interests

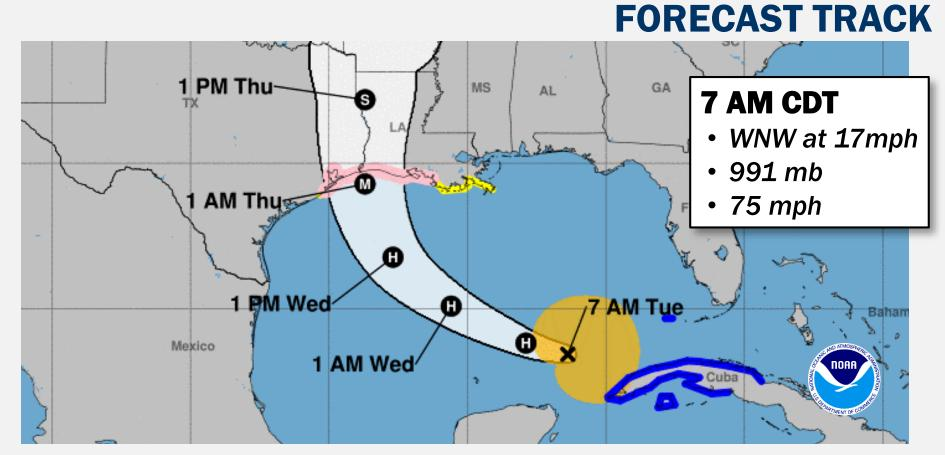
Declaration Activity:

- Approval: Emergency Declaration –Texas
- 7 Amendments

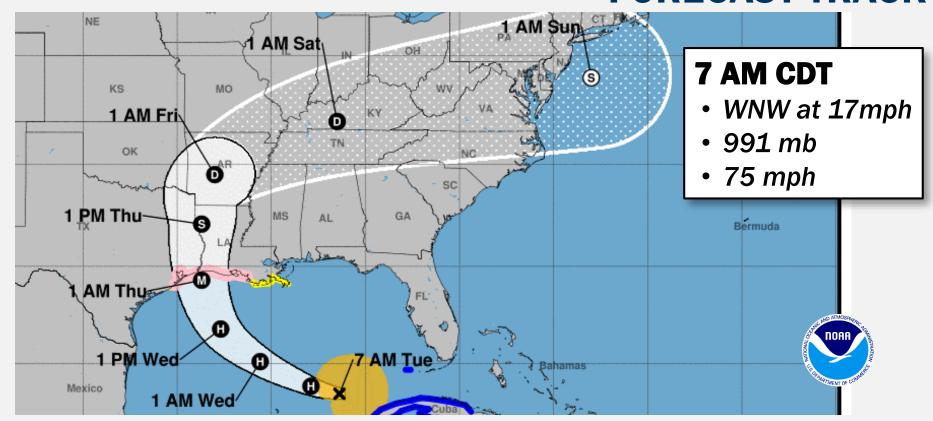
Hurricane Laura SATELLITE LOOP



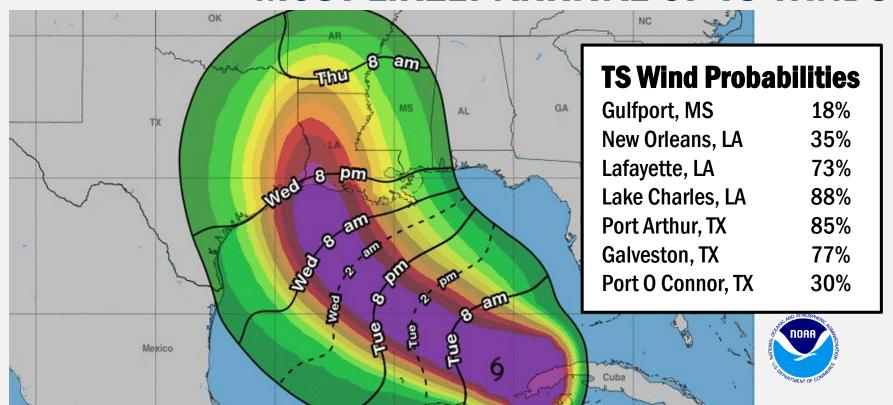
Hurricane Laura



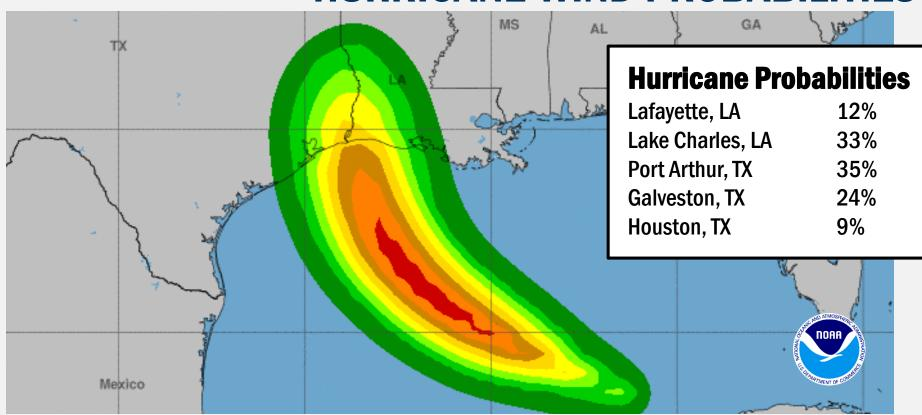
Hurricane Laura FORECAST TRACK



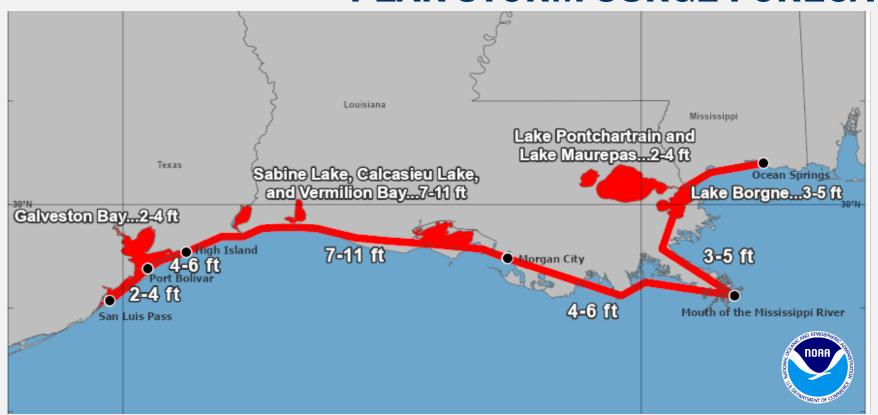
Hurricane Laura Most Likely Arrival of ts winds



Hurricane Laura HURRICANE WIND PROBABILITIES

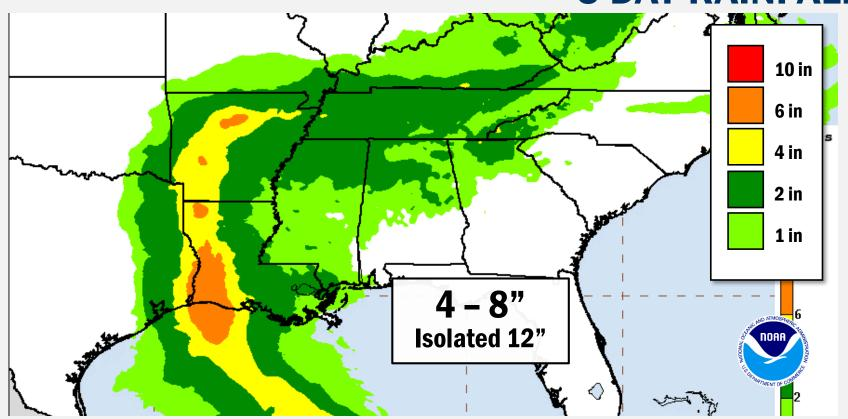


Hurricane Laura PEAK STORM SURGE FORECAST

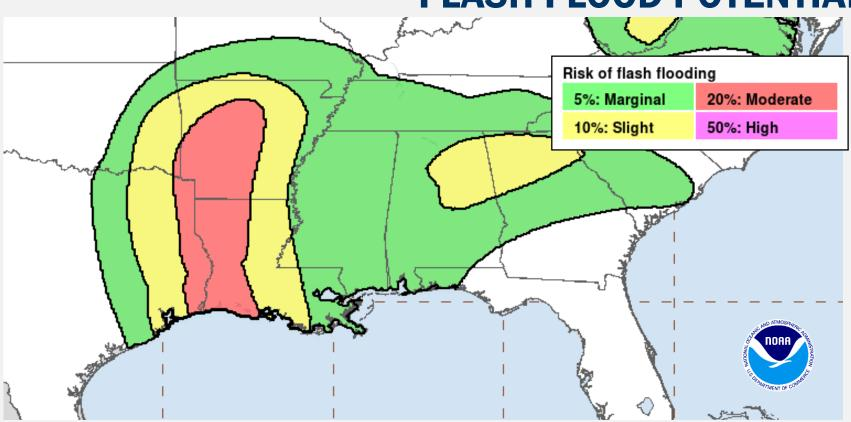


Hurricane Laura

5 DAY RAINFALL

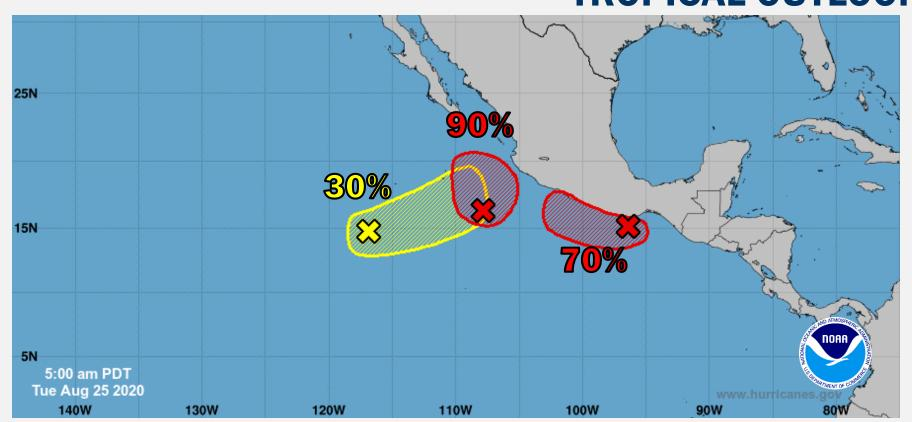


Hurricane Laura FLASH FLOOD POTENTIAL



East Pacific Overview

TROPICAL OUTLOOK



Central Pacific Overview

TROPICAL OUTLOOK



Tropical Cyclones Laura and Marco – Preparations/Response



Situation:

Post Tropical Cyclone Marco remains south of Morgan City, LA and will dissipate Wednesday. Tropical Storm Laura forecast to become a major hurricane tomorrow.

Lifeline Impacts

Safety and Security

- LA: Mandatory and voluntary evacuations in effect for 18 (+7) parishes
- TX: Mandatory and voluntary evacuations in effect for 3 counties
- TX: Ambulances, and transportation buses staged

Food, Water, Shelter

- LA: 6 (+4) shelters open; Population of 49
- TX: Shelter Hubs activating in San Antonio, Austin, and Dallas

Health and Medical

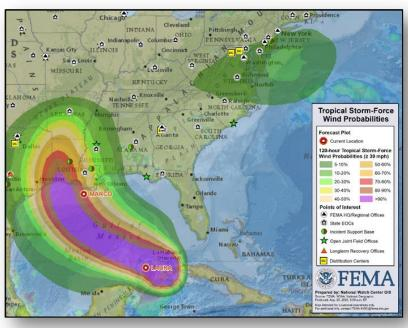
- LA: COVID testing sites inoperable until storm passes; Preparing to conduct COVID testing in shelters
- LA: 50 ambulances on standby
- TX: Requesting 50 additional ambulances

<u>Energy</u>

- 58% (+45%) oil & 45% (+41%) natural gas production in the Gulf of Mexico are shut-in; 5 of 10 oil platforms evacuated
- LA: TC Laura expected to leave 276k customers without power
- TX: TC Laura expected to leave 36k customers without power

Transportation

- LA: 7 ports closed (Baton Rouge. South LA, New Orleans, Plaquemines, Morgan City, Fouchon, and LA Offshore Oil)
- TX: Ports remain open



Tropical Cyclones Laura and Marco – Preparations/Response

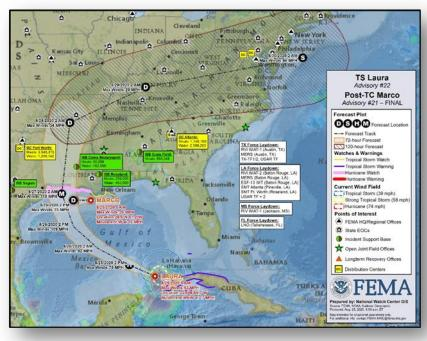


State/Local Preparations/Response:

- · MS EOC at Partial Activation; State of Emergency declared
- LA EOC at Partial Activation; State of Emergency declared
- TX EOC at Partial Activation; State of Emergency declared

Federal Preparations / Response:

- NRCC at Level I, 24/7 / NWC at Enhanced Watch (RNC Aug 24-27)
 - National IMAT Gold deployed to Lake Charles, LA
- Region II RRCC at Level III
 - IMAT deployed to USVI
- Region IV RRCC at Level III (RNC Aug 24-27)
 - IMAT-1 deployed to MS
 - IMAT-2 on standby for AL
- Region VI RRCC at Level II with select ESFs
 - o IMAT-1 deployed to Austin, TX
 - o IMAT-2 deployed to Baton Rouge, LA
- Logistics HQ: Staging Management Team (SMT) Atlanta deployed to Camp Beauregard, LA, SMT Fort Worth deployed to Roseland, LA, and National ISB Team deployed to Craig Field, AL
- MERS deployed to USVI, PR, Baton Rouge, LA, and Austin, TX
- · US&R Staged in LA and TX
- Emergency Declaration 3537-EM-PR approved Aug 22
- Emergency Declaration 3538-EM-LA approved Aug 23
- Emergency Declaration 3539-EM-MS approved Aug 23
- Emergency Declaration 3540-EM-TX approved Aug 24



California Wildfires – Response



Situation:

367 fires currently burning across CA, 25 of those are classified as Major Fires; 6 FMAGS approved.

Over 1.4 million acres burned, 103k homes threatened and 1,424 homes destroyed.

FEMA is integrating with the State to support survivors. Resource requirements being sourced in-state and through FEMA Logistics.

Concerns: Limited availability of non-congregate shelters & and ongoing critical fire weather conditions.

Lifeline Impacts: (FEMA Region IX Tri-Fold, as of Aug 24)

Safety and Security

 Evacuations: Mandatory and Voluntary in effect for 19 counties Food, Water, Shelter

Shelters:

o Congregated: 12 open; 726 occupants

o Non-Congregated: 1,480 occupants in 511 rooms at 31 hotels

Health and Medical

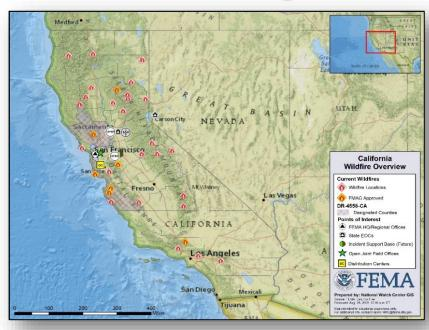
6 confirmed fatalities

Communications

SCU Complex Fire is threatening critical communications infrastructure

State / Local Response:

- State of Emergency declared Aug 19th
- CA EOC at Full Activation (Wildfires & COVID-19)



FEMA Response:

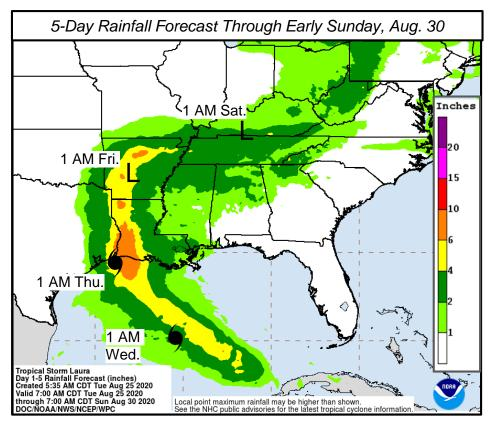
- 6 FMAGS approved statewide
- FEMA-4558-DR-CA approved on Aug 22nd
- Region IX IMAT-1 deployed to CA (Wildfires)
- SMT (2) deploying to Sharp Army Depot in Lathrop, CA
- MERS assets deployed to Tracy, CA and enroute to Mather, CA
- NWC and Region IX RWC continue to monitor

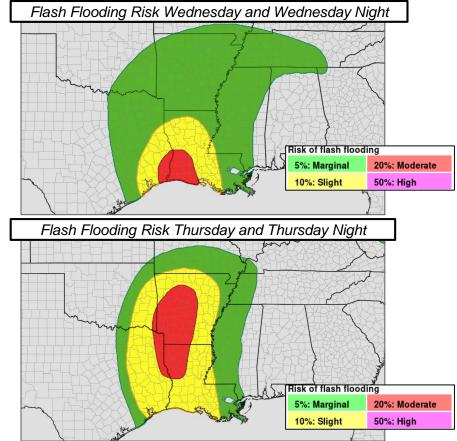
Wildfire Summary



Fire Name	514.0 "	Acc # Acres Percent Evecustions		Struct	Structures (Homes / Other)				
(County, ST)	FMAG #	Burned	Contained	Evacuations	Threatened	Damaged	Destroyed	Injuries	
Palmer Fire (Okanogan County, WA) 53 FINAL	5007 FM 14/4	40.077 (.407)	400((+000()	M: 15 (-138)	H: 300	H: 0	H: 2	0.40	
	5337-FM-WA	18,077 (+197)	49% (+22%)	V: 0 (-202)	O: 0	O: 0	O: 35] 0/0	
Grizzly Creek Fire	5334-FM-CO	20.740 (+257)	270/ (+60/)	M: 0 (-60)	H: 4,258	H: 0	H: 0	2/42	
(Garfield & Eagle counties, CO)	5334-FM-CO	30,719 (+357)	37% (+6%)	V: 0	O: 1,053	O: 0	O: 3	Fatalities / Injuries 0/0 0/10 0/1 0/0 4/5 (+1) 0/0 1/0 0/5 (+1)	
Pine Gulch Fire	5225 FM CO	424 400 (+4 202)	470/ (+20/)	M: 25 (-2)	H: 50	H: 0	H: 1	0./4	
(Garfield & Mesa counties, CO) FINAL	5335-FM-CO	134,108 (+4,393)	47% (+3%)	V: 0	O: 5	O: 0	O: 4	1 0/1	
River Fire	5000 FM 0A	40.404	000((50()	M: 1,175 (-19,742)	H: 356 (-5,949)	H: 8	H: 8		
(Monterey County, CA)	5329-FM-CA	48,424	28% (+5%)	V: 0	O: 0	O: 1	O: 13] 0/0	
LNU Lightning Fire Complex	5004 FM 0A	054 047 (: 4 407)	050((: 00()	M: 79,917 (+1)	H: 30,000	H: 210 (-1)	H: 715 (-7)	4 / 5 (+1)	
(Napa County, CA)	5331-FM-CA	351,817 (+4,187)	25% (+3%)	V: 0	O: 500	O: 34 (+11)	O: 184 (+44)		
Carmel Fire		0.005	000((50()	M: 1,525 (-42,236)	H: 462 (-12,799)	H: 5	H: 35	0/0	
(Monterey County, CA)	5333-FM-CA	6,695	20% (+5%)	V: 0	O: 0	O: 7 (-9)	O: 16 (+14)		
CZU Lightning Fire Complex	5000 514 04	70.004 (004)	400/ / 50/)	M: 77,832	H: 25,310 (+987)	H: 21 (+2)	H: 208 (+32)	4.40	
(Santa Cruz and San Mateo counties, CA)	5336-FM-CA	78,684 (+684)	13% (+5%)	V: 0	O; 0	O: 7 (+3)	O: 62 (+13)	1/0	
SCU Lightning Fire Complex	5000 514 04	000 055 (40 050)	450((50()	M: 6,325 (+2)	H: 20,000 (-65)	H: 5 (+5)	H: 12	0 (5 (1)	
(Santa Clara and Stanislaus counties, CA)	5338-FM-CA	360,055 (+12,859)	15% (+5%)	V: 0	O: 65 (+65)	O: 0	O:0 (-5)	0/5(+1)	
Sheep Fire – CA	5220 FM CA	05 574 (+0 454)	00/	M: 300	H: 2,300 (+1,900)	H: 1 (+1)	H: 8 (+6)	2/2	
(Lassen County, CA)	5339-FM-CA	25,574 (+2,151)	0%	V: 0	O: 195 (+40)	O: 0	O: 15 (+14)] 0/0	

Laura Rainfall Forecast and Excessive Rainfall Outlooks











Flood Hazard Outlook (Prototype)

Includes General Flash and River Flood Hazards

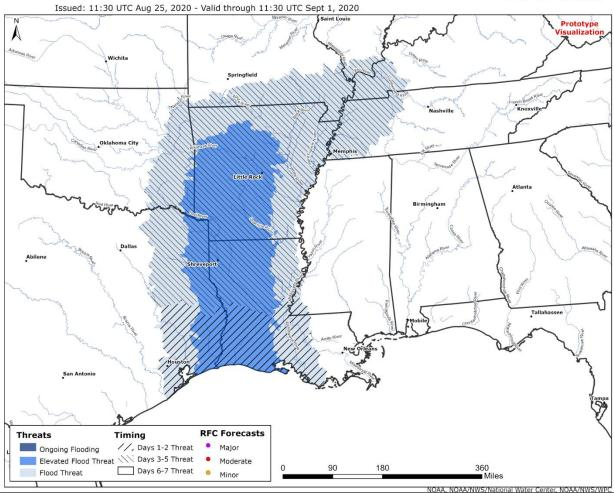


Flood Hazard Messages

(associated with T.S. Laura)

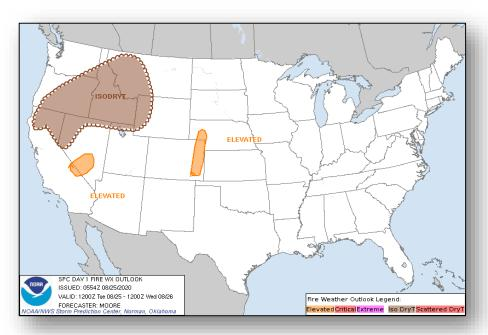
- Rainfall from Laura is expected to impact east TX through central LA Wednesday night and move northward into eastern Oklahoma and Arkansas on Thursday. Expected storm totals of 4 to 8 inches, with isolated maximum amounts of 12 inches, will cause widespread flash and urban flooding, small streams and creeks to overflow their banks, and minor to isolated moderate river flooding.
- Interests in this region should continue to monitor the forecast and ensure they have their flood plan in place.
- Late week, heavy rainfall from the remnants of Laura may impact areas of the mid-Mississippi, Tennessee, and Lower Ohio Valleys where wet antecedent conditions exist. These regions should continue to monitor the forecast.

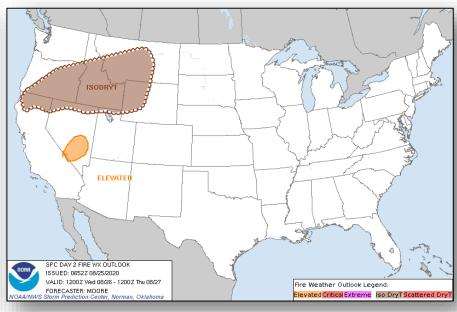
Disclaimer: This graphic is intended to provide a general flash and river flood hazard outlook. It is not intended to depict coastal flood risk due to storm surge. Please refer to the detailed products issued by local National Weather Service offices for official forecasts and warnings, www.weather.gov



Fire Weather Outlook



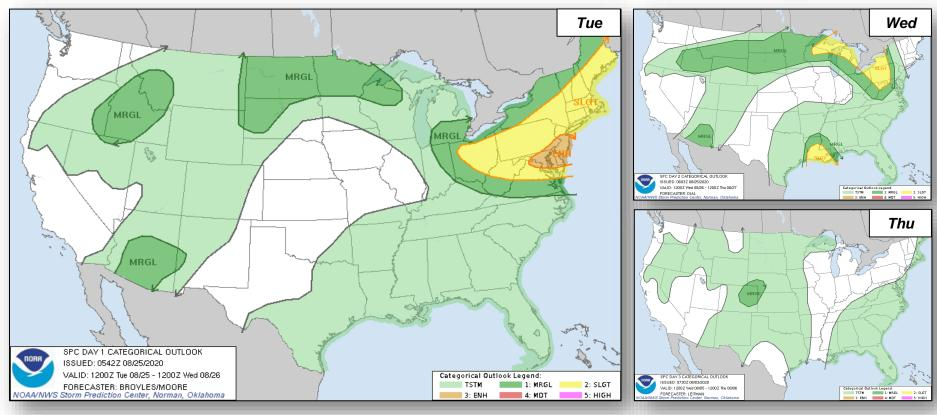




Today Tomorrow

Severe Weather Outlook





Joint Preliminary Damage Assessments



Danien	Region State / Location	ate / Event	IA/PA	Number o	Ctout Fuel	
Region		Event		Requested	Complete	Start – End
	СТ	Tropical Storm Isaias	IA	8	0	TBD
'	CI	Aug 4, 2020	PA	8	0	TBD
II	NY	Tropical Storm Isaias	IA	0	0	TBD
"	INT	Aug 4, 2020	PA	8	0	8/25 - TBD
	III DE	Tropical Storm Isaias	IA	2	0	8/20 - TBD
'''		Aug 4-5, 2020	PA	3	0	8/20 - TBD
III	MD	Tropical Storm Isaias	IA	0	0	N/A
""	IVID	Aug 4-5, 2020	PA	5	0	8/21 – TBD
l IV	NC	Hurricane Isaias	IA	0	0	N/A
IV	INC	Aug 3, 2020	PA	14	0	8/18 – TBD
\ /I	T.V	Hurricane Hanna	IA	6	6	7/29 – 8/20
VI	VI TX	Jul 25, 2020 and continuing	PA	6	0	7/29 – TBD
\/II	\(\tau \)	Derecho	IA	27	0	8/15 – TBD
VII	IA	Aug 10, 2020 and continuing	PA	16	0	8/15 – TBD

Declaration Approved

Declaration: Emergency Declaration – Texas

Requested: Aug 23

Approved: Aug 24

Incident: Hurricane Marco and Tropical Storm

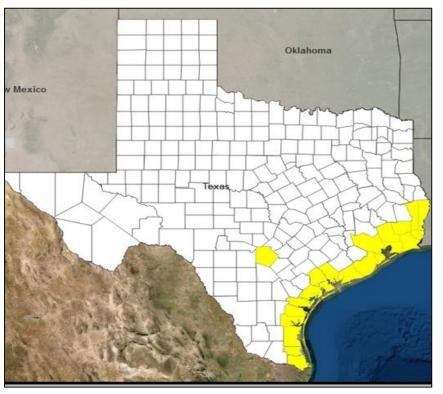
Laura

Incident Period: Aug 23 and continuing

Requesting:

 PA: Emergency protective measures (Category B), including direct Federal assistance for 23 counties







Declaration Requests in Process – 5



State / Tribe / Territory – Incident Description	Туре	IA	PA	НМ	Requested
Poarch Band of Creek Indians – COVID-19 Pandemic	DR	Х	Х		May 15
LA – Severe Storm and Tornadoes	DR		Х	Х	Jul 10
Sac & Fox Tribe of the Mississippi of Iowa – Severe Weather	DR	Х	Х	Х	Aug 14
Puerto Rico - Tropical Storm Isaias	DR	Х			Aug 21
Florida – Tropical Storm Laura	EM		Х		Aug 21
Texas – Hurricane Marco and Tropical Storm Laura - APPROVED (Aug 24)	EM		Х		Aug 23

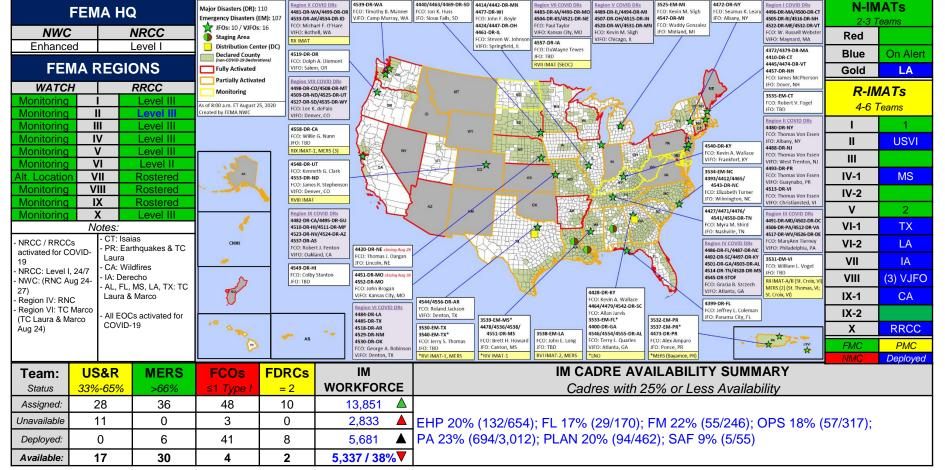
Declaration Amendments



Declaration	Number	Issued	Action
FEMA-4558-DR-CA	1	Aug 24	Adds 1 county for Individual and Public Assistance
FEMA-4399-DR-FL	13	Aug 24	FCO Change: Appoints Jeffrey L. Coleman; Relieves Brett Howard
FEMA-4478-DR-MS	3	Aug 24	FCO Change: Appoints Brett Howard; Relieves Jose M. Girot
FEMA-4536-DR-MS	4	Aug 24	FCO Change: Appoints Brett Howard; Relieves Jose M. Girot
FEMA-4538-DR-MS	4	Aug 24	FCO Change: Appoints Brett Howard; Relieves Jose M. Girot
FEMA-4551-DR-MS	1	Aug 24	FCO Change: Appoints Brett Howard; Relieves Jose M. Girot
FEMA-4553-DR-ND	1	Aug 24	FCO Change: Appoints James R. Stephenson; Relieves Nancy M. Casper

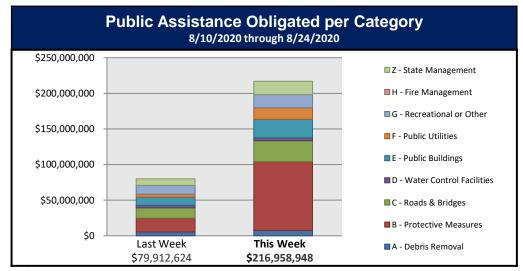
FEMA Common Operating Picture





Public Assistance Grant Program

		PA Project Worksheets Obligated in past week, as of 8/24/2020 at 1500 EDT									
	Emerger	ncy Work			Permanent W	/ork					
PA Category	A - Debris Removal	B - Protective Measures	C - Roads & Bridges	Control IF - Public Utilities		H - Fire Management	Z - State Management	Total			
Number Of PWs Obligated	39	75	163	10	87	26	67	0	120	587	
Federal Share Obligated	\$7,709,691	\$96,261,939	\$29,553,439	\$4,214,334	\$25,714,087	\$16,173,767	\$18,596,777	\$0	\$18,734,915	\$216,958,948	

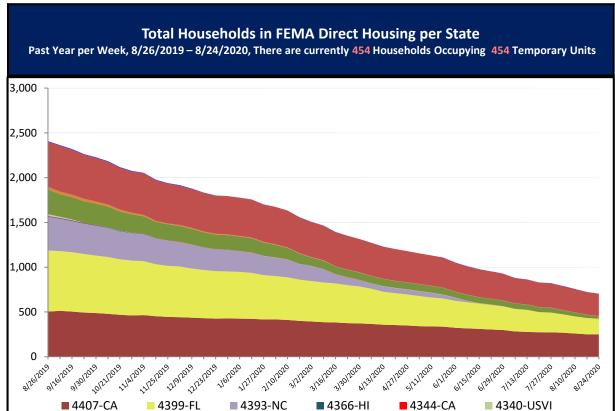


This weeks PA Highlights

- In 4502 DC
 - \$39 Million obligated for Category B
 — Protective Measures
- In 4482 CA
- In 4340 VI
 - \$12 Million obligated for Category F Public Utilities



Direct Housing



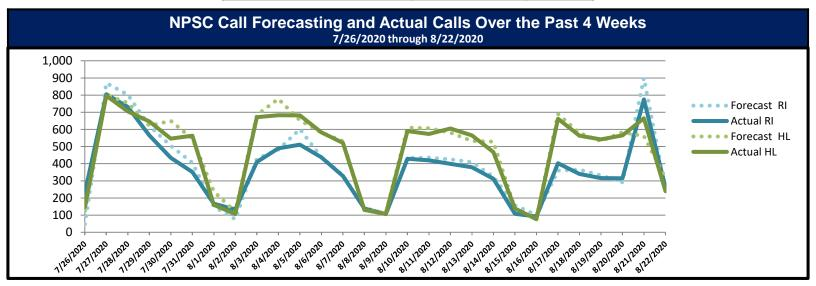
DR	IA Declaration Date	Program End Date	Current # of Households in Direct Housing (Weekly
			Change)
4421-IA	3/23/2019	9/23/2020	1 (0)
4407-CA	11/12/2018	5/12/2020	250 (-1)
4399-FL	10/11/2018	4/11/2020	173 (-7)
4393-NC	9/14/2018	3/14/2020	0 (0)
4339-PR	9/20/2017	9/20/2019	1 (0)
4332-TX	8/25/2017	8/25/2019	27 (-9)
4277-LA	8/14/2016	4/30/2019	2 (0)



States with Currently Occupied Units

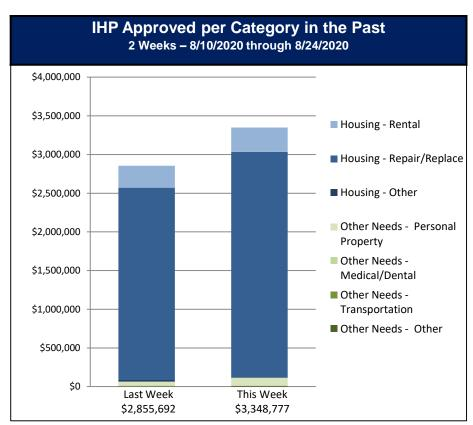
NPSC Call Activity

NPSC Call Activity in the Past Week 8/16/2020 through 8/22/2020							
Call Type Projected Calls Actual Calls							
Registration Intake:	2,599	2,500					
Helpline:	3,341	3,312					
Combined:	5,940	5,812					



Individual Assistance Activity

	Individuals and Households Program Activity As Of: 8/24/20							
				t 7 Days	Cumulative			
			Applicants Approved	Amount Approved	Applicants Approved	Amount Approved		
	4547-MI	Declared	07-09-2020	End Of Reg Pe				
	4047 1811	Deciarea	07 03 2020	Lila Of Reg 1	7100 05 00 Z	\$19,188,360.9		
	Housing	Assistance	249	\$1,732,088.37	1,713	φ10,100,000.		
Open	Other Needs			\$49,863.67	205	\$640,107.67		
Registration	<u> </u>	Total IHP		1,952.04		8,468.58		
Period		verage IHP	. ,	,,,,,,,,,,,,,,,,,,,,,,,,,,,,,,,,,,,,,,,	. ,	,422		
		3			HA	ONA		
	Total	Max Grants			110	0		
	4548-UT	Declared	07-09-2020	End Of Reg Po	eriod 09-08-2	020		
	Housing	Assistance	18	\$88,268.22	85	\$351,044.12		
	Other Needs	Assistance	3	\$414.94	7	\$1,136.84		
Open Registration		Total IHP	\$88,	683.16	\$352,180.96			
Period	A	verage IHP			\$4,002			
renou					HA	ONA		
	Total	Max Grants			1	0		
	4557-IA	Declared	08-17-2020	End Of Reg Pe	eriod 10-19-2020			
	Housing	Assistance	65	\$173,927.99	65	\$173,927.99		
Open	Other Needs	Assistance	33	\$51,768.48	33	\$51,768.48		
Registration		Total IHP	\$225	,696.47	\$225,696.47			
Period	A	verage IHP				.092		
					HA	ONA		
		Max Grants			0	0		
	10 Declarations I	en - Closed						
Other IHP		Registra						
Active		Assistance		\$1,240,401.54				
	Other Needs			\$12,043.97				
		Total IHP	\$1,25	2,445.51				
ļ.	T. (.) I III D. (.							
- 1	Total IHP Appro			0.777.40				
		Week	\$3,34	3,777.18				





FEMA's mission is helping people before, during, and after disasters.

Click <u>here</u> to subscribe to this briefing FEMA.GOV