



Send to friend

BRIEFING 2

100 Largest Churches

Twin Cities Metro Minnesota

- Has been updated by Briefing 7 -



This briefing is for pastors and church boards, a listing the 100 largest churches in the Twin Cities and an analysis of effect of size on church growth

February 2017

All Briefings – and more – are online at www.churchscouts.org

100 Largest Churches in Twin Cities

TAKEAWAY 1 - List of 100 Largest Churches

The 100 largest churches in the Twin Cities are comprised of **60 Catholic churches** and **40 Protestant churches**, together having weekly attendance of about 277,000 people, which is approximately **36% of total metro church attendance**.

A list of the largest 100 churches is attached, including attendance data from City Vision's Master File of Twin Cities Churches.

TAKEAWAY 2 - Catholic churches large, Protestant small

There are 3,344 churches in the Twin Cities known and tracked by City Vision. There are no doubt more churches, particularly home churches, that have been recently formed or are so small that they are undetected.

The Twin Cities church scene is characterized by large Catholic churches and small Protestant churches. Generally, Protestants are not much aware of Catholic churches, Catholics are not much aware of Protestant churches, and others hardly notice churches at all.

The average weekly attendance in Twin Cities **Catholic churches is 1,075**. The average in **Protestant churches is 162**. Therefore, any analysis of the effect of size on overall church growth is meaningful only when Catholic and Protestant churches are viewed separately.

TAKEAWAY 3 - List of 100 Largest Protestant Churches

Viewed separately, the **100 largest Protestant churches** have combined weekly attendance of about 168,000 people, which is approximately **22% of total metro Protestant church attendance**.

Weekly attendance at these individual church sites range from roughly 700 to 7,000, with 1,700 average.

A list of the 100 Largest Protestant churches is attached, including attendance data.

Forty-one of the largest 100 Protestant churches are part of **multi-site organizations**. In total, there are 152 multi-site churches in the Twin Cities. **Briefing #3** in March will provide a listing and analysis of multi-site churches.

TAKEAWAY 4 - Three Twin Cities churches among nation's largest

Each year Outreach Magazine and LifeWay Research compiles a <u>List of the 100 Largest Protestant Churches in America</u>. Three Twin Cities churches are on the list: **Eagle Brook Church** (Rank 11 with 21,010 attendance), **River Valley Church** (Rank 75 with 6,319 attendance) and **Hosanna Church** (Rank 92 with 5,513 attendance).

Note: This high visibility national list does not explain why it routinely omits the largest church in America (Lakewood Church in Houston, televangelist Joel Osteen, attendance 43,500).

The largest church auditorium in the Twin Cities is Grace Church Eden Prairie (4,200 seats). The largest church auditorium in America is Lakewood Church Houston (16,800 seats).

TAKEAWAY 5 - Less than 1-in-5 attend church during week

Population of the Twin Cities metro is approximately 3,500,000. Totaled data reported from 3,344 churches to City Vision combine to show that total weekly church attendance is about 761,000, which interprets to 21% of the population. However, to account for over-reporting bias (discussed by **CHART 2.1**), 18% is probably more realistic.

The overall attendance decline between 2010 and 2105 shown on **CHART 2.1** is masked by the facts that population growth was ignored and that *decline in the majority* of churches were nearly offset by *growth in the minority* of churches.

As reported in **Briefing #1**, we are now approaching a demographic time period when attendance may start falling precipitously.

CHART 2.4 is a concise graphical overview of the Twin Cities church environment at beginning of 2017.

TAKEAWAY 6 - Two-thirds Protestant churches in 5-year decline

Between 2010 and 2015, as shown in **CHART 2.2**, **2,056 Protestant churches (66% of total) shrunk in size**. Even among the 100 largest Protestant churches, 52% were in 5-year decline.

TAKEAWAY 7 - Three-fourths Catholic churches in 5-year decline

Between 2010 and 2015, as shown in **CHART 2.3**, **186 Catholic churches (77%) shrunk** in size. Even among the 100 largest Catholic churches, 71% were in 5-year decline.

TAKEAWAY 8 - Protestant largest 100 gets third of attendance

As shown on CHARTS 2.6 and 2.7, the 100 largest Protestant churches (attendance greater than 700) comprise only 3% of total Protestant churches in the Twin Cities but generate a third of total Protestant attendance.

Another third of attendance comes from **524 medium** sized churches (200-700 attendance).

The final third of attendance comes from **2,481 small** churches (less than 200 attendance).

TAKEAWAY 9 - Multisite attendance counts

There are 164 multisite churches in the Twin Cities. In reporting attendance, it is important to make clear whether the number refers to an individual worship site or to a group of churches (multisites) under control of a single parent church.

In this Briefing, each line in a list refers to an **individual site**. The **underlined number in purple** is the combined attendance for all sites in the group of which this site is a part.

Briefing #3 in March 2017 will be a detailed analysis of multisite churches in the Twin Cities, showing relationships between parent churches and their subsites, with locations, attendance and trends.

TAKEAWAY 10 - More than a shift in Christian patterns

The Great Commission is not a call to attract people to church services, but to make disciples. Some church leaders dismiss the decline in church attendance by saying that Christians just attend church less frequently today, as three times a month instead of four ... because Christians' spiritual maturity is now coming more from TV and Internet ... or Christians are spending more time in personal spiritual disciplines and small group interaction ... or more time witnessing to others.

However, that's not the picture of what's really happening. See **Briefing #1** for statistics showing that the number of Christians in the Twin Cities is in sharp decline, with no change of trend in sight.

Attendance loss is the *leading indicator* of other kinds of losses that follow: loss of commitment, loss of income, loss of participation and loss of community influence.

TAKEAWAY 11 - Size not major factor in growth or decline

CHART 2.5 shows that percentage growth or decline in attendance does not correlate with size of church. Within each size category, some churches are growing but most are declining.

The 100 largest churches set the trends and get most of the attention, but overall they are NOT growing more, or declining less, than other churches, especially considering that most of the growth has come from just three multi-site groups (Eagle Brook, River Valley and Hosana).

This is encouraging information for medium and small churches who thought they were at a big disadvantage for church growth relative to large churches. The fact is: one third of Protestants still choose to attend a *small church*, one third choose to attend a *medium-size church*, and one third choose a *large church*.

Protestant/Catholic Attendance Comparisons

In 2010, there were 2,525 Twin Cities Protestant churches, and they reported total weekly attendance averaging 507,000 people; 232 Catholic churches reported attendance averaging 271,000.

In 2015, there were 3,103 Twin Cities Protestant churches, and they reported total weekly attendance averaging 503,000 people; 241 Catholic churches reported attendance averaging 258,000.

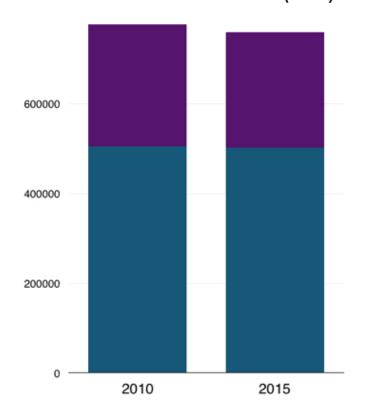
During this 5-year period, reported attendance declined by 17,000 and population increased by about 200,000. This is equivalent to a 7% decrease.

Catholic churches are larger. Attendance at an average Twin Cities Catholic church is **1,075**, but **162** at an average Protestant church.

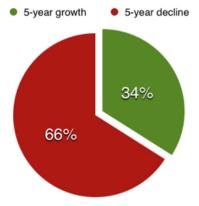
CAUTION: Nationally, in a typical week, less than 20% of Americans actually attend church, which is less than claimed in surveys. See <u>Hartford Study</u> and <u>ChurchLeaders Report</u>. **CHART 2.1** here for the Twin Cities calculates to 22% of the population.

Total Twin Cities church attendance reported in this **Briefing** is the consolidation of all individual church attendance data reported to CityVision. Churches tend to OVERSTATE *average* attendance, and therefore total attendance reported here may be inflated by as much as 20%.

CHART 2.1
Twin Cities Church Attendance (week)

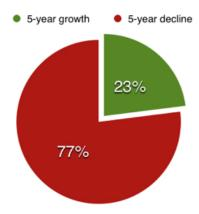






There are **3,105 Protestant churches** in the Twin Cities, and 2,056 of them (**66%**) are in 5-year attendance decline. Among 100 largest, **52%** are in 5-year decline.

CHART 2.2 Catholic Churches



There are **241 Catholic churches** in the Twin Cities, and 186 of them (**77%**) are in 5-year attendance decline. Among 100 largest, **71%** are in 5-year decline.

Church Attendance in Twin Cities

CHART 2.4
Twin Cities Church Attendance per week

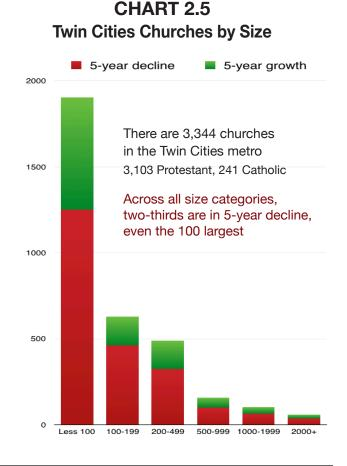
Attend Protestant
Non-Christian Religion
Unidentified

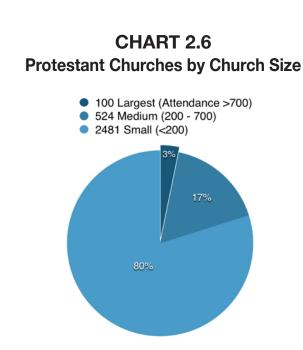
Attend Catholic
No religion (nones)

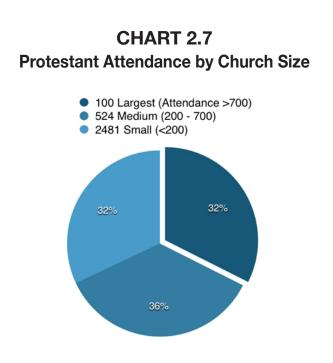
14%

7%

10%







100 Largest Churches

Twin Cities metro MN

Grey italic is average weekly attendance 2010 • Black is average attendance 2015

Purple is multi-site total • Green is 5-year growth • Red is 5-year decline

CATHOLIC 60 of 100 large	st churches	173,5	20 16	8,743	-4,777
Epiphany Catholic Church of Coon Rapids	Coon Rapids	7500	7575	Cat	holic
Cathedral of Saint Paul	St. Paul	6575	7100	Cat	holic
Saint John Neumann Church	Eagan	6850	6850	Cat	holic
Basilica of Saint Mary	Minneapolis	6325	6600	Cat	holic
All Saints Catholic Church	Lakeville	6025	6025	Cat	holic
Pax Christi Catholic Community Church	Eden Prairie	5500	5500	Cat	holic
Saint Stephen's Catholic Church	Anoka	5200	5200	Cat	holic
Church of Saint Paul	Ham Lake	2000	4125	Cat	holic
Our Lady of Guadalupe Church	St. Paul	4100	4100	Cat	holic
Saint Joan of Arc Church	Minneapolis	4100	4100	Cat	holic
Saint Odilia Catholic Church	Shoreview	3800	3800	Cat	holic
Saint Vincent de Paul Catholic Church	Brooklyn Park	3550	3615	Cat	holic
Saint Raphael's Church	Crystal	3500	3500	Cat	holic
Nativity of Our Lord Catholic Church	St. Paul	5700	3450	Cat	holic
Saint Ambrose Catholic Community of Woodbury	Woodbury	3400	3450	Cat	holic
Assumption Catholic Church	St. Paul	3000	3000	Cat	holic
Risen Savior Catholic Church	Burnsville	3000	3000	Cat	holic
Saint Agnes Church	St. Paul	3000	3000	Cat	holic
Saint Hubert Catholic Church	Chanhassen	4000	3000	Cat	holic
Saint Michael's Catholic Church	Prior Lake	3000	3000	Cat	holic
Iglesia Encarnacion Sagrado Corazon De Jesus	Minneapolis	2500	2975	Cat	holic
Saint Elizabeth Ann Seton Catholic Church	Hastings	2500	2716	Cat	holic
Saint Alphonsus Catholic Church	Brooklyn Center	3500	2625	Cat	holic
Saint Joseph of the Lakes Catholic Church	Lino Lakes	2450	2625	Cat	holic
Saint Joseph the Worker Church	Maple Grove	2000	2525	Cat	holic
Church of Saint Joseph	West St. Paul	1200	2500	Cat	holic
Holy Name of Jesus Church	Wayzata	3000	2500	Cat	holic
Saint John the Baptist Catholic Church	New Brighton	2500	2500	Cat	holic
Saint Mary of the Lake Church	White Bear Lake	2800	2350	Cat	holic
Saint Timothy's Catholic Church	Blaine	2300	2300	Cat	holic
Immaculate Conception Church	Columbia Heights	2250	2250	Cat	holic
Saint Peter's Catholic Church	Forest Lake	2425	2225	Cat	holic
Saint Andrew's Catholic Church	Elk River	2150	2150	Cat	holic
Saint John the Baptist Catholic Church	Savage	2700	2137	Cat	holic
Saint Patrick's Catholic Church	Oak Grove	2100	2100	Cat	holic
Our Lady of Grace Church	Edina	2500	2050	Cat	holic
Saint Mark's Catholic Church	Shakopee	2050	2050	Cat	holic
Mary Mother of The Church	Burnsville	3000	2000	Cat	holic
Saint Michael's Church	St. Michael	1800	2000	Cat	holic
Saint Peter's Holy Redeemer Catholic Church	North St. Paul	3300	2000	Cat	holic
Saint Joseph's Catholic Church	Rosemount	2000	1925	Cat	holic
Saint Gerard Church	Brooklyn Park	1800	1800	Cat	holic
Saint John the Evangelist Church	Little Canada	2100	1800	Cat	holic
					itiolic

100 Largest Churches

Twin Cities metro MN

Grey italic is average weekly attendance 2010 • Black is average attendance 2015

Purple is multi-site total • Green is 5-year growth • Red is 5-year decline

2100

1725

Catholic

Stillwater

Saint Michael's Catholic Church

Can't Michael & Catholic Charch	Othiwater	2100	1720		Oddiolic
Santos Rosario Church	Minneapolis	1625	1725		Catholic
Saint Thomas Aquinas Church	St. Paul Park	1700	1700		Catholic
Guardian Angels Catholic Church	Oakdale	3300	1600		Catholic
Saint Pius X Church	White Bear Lake	800	1600		Catholic
Saint Charles Borromeo Church	St. Anthony	1600	1525		Catholic
Saint Rita's Church	Cottage Grove	2000	1525		Catholic
Church of Saint Anne-St. Joseph Hien Parish	Minneapolis	165	1500		Catholic
Church of the Holy Family	St. Louis Park	1000	1500		Catholic
Nativity of Mary Catholic Church	Bloomington	1500	1500		Catholic
Presentation of the Blessed Virgin Mary	Maplewood	2150	1500		Catholic
Saint Bernard's Catholic Church	St. Paul	1505	1500		Catholic
Saint Bonaventure Church	Bloomington	1500	1500		Catholic
Saint Therese of Deephaven Church	Wayzata	800	1500		Catholic
Saint Patrick's Catholic Church	Edina	1600	1475		Catholic
Saint Rose of Lima Church	Roseville	3550	1475		Catholic
PROTESTANT 40 of 100 large	st churches	113,0	78 10	08,291	-4,787
Hosanna Church / Lakeville	Lakeville	5017	7075	<u>7975</u>	Lutheran Congregations in Missions
Living Word Christian Center	Brooklyn Park	9000	6800		International Convention Faith Ministries
Eagle Brook Church / Lino Lakes	Lino Lakes	6450	5510	<u>21010</u>	Converge (Baptist General Conference)
Grace Church	Eden Prairie	4850	4625		Independent
Eagle Brook / Woodbury	Woodbury	2100	4500	<u>21010</u>	Converge (Baptist General Conference)
Emmanuel Christian Center / Spring Lake Park	Spring Lake Park	3000	4100	<u>4500</u>	Assembly of God
River Valley Church / Apple Valley	Apple Valley	3300	4000	<u>8750</u>	Assembly of God
Wooddale Church / Eden Prairie	Eden Prairie	6350	3900	<u>4450</u>	Converge (Baptist General Conference)
Eagle Brook Church / Blaine	Blaine	2186	3800	<u>21010</u>	Converge (Baptist General Conference)
Church of the Open Door	Maple Grove	3600	3600		zUnidentified
Eagle Brook Church / White Bear Lake	White Bear Lake	2829	3500	<u>21010</u>	Converge (Baptist General Conference)
Westwood Community Church / Excelsior	Excelsior	3000	2950	<u>3201</u>	Converge (Baptist General Conference)
Substance Church / Spring Lake Park	Spring Lake Park	3000	2900	<u>3700</u>	Association of Related Churches
Christ Presbyterian Church	Edina	2620	2850		Evangelical Church
Mount Olivet Lutheran Church / Minneapolis	Minneapolis	5740	2700	<u>3200</u>	Evangelical Lutheran Church in America
Eagle Brook Church / Spring Lake Park	Spring Lake Park	2058	2500	<u>21010</u>	Converge (Baptist General Conference)
Woodland Hills Church	Maplewood	5000	2500		Converge (Baptist General Conference)
Saint Andrew's Lutheran Church	Mahtomedi	2358	2354		Evangelical Lutheran Church in America
The Crossing Church / Elk River	Elk River	3000	2200	<u>2400</u>	Converge (Baptist General Conference)
Crossroads Covenant Church / Woodbury	Woodbury	2500	2156	<u>2598</u>	Covenant
Speak the Word Church	Golden Valley	2575	2050		zUnidentified
River Valley Church / Shakopee	Shakopee	0	2000	<u>8750</u>	Assembly of God
Saint Philip the Deacon Lutheran Church	Plymouth	2100	1990		Evangelical Lutheran Church in America
Bethlehem Baptist Church / Minneapolis	Minneapolis	5100	1925	<u>4925</u>	Converge (Baptist General Conference)
Berean Baptist Church / Burnsville	Burnsville	2100	1850	<u>2050</u>	Converge (Baptist General Conference)
Bethlehem Baptist Church / Mounds View	Mounds View	1900	1800	<u>4925</u>	Converge (Baptist General Conference)
Calvary Lutheran Church of Golden Valley	Golden Valley	1794	1794		Lutheran Congregations in Missions
Bethlehem Lutheran / Minneapolis	Minneapolis	1700	1752	<u>1902</u>	Evangelical Lutheran Church in America

100 Largest Churches

Twin Cities metro MN

Grey italic is average weekly attendance 2010 • Black is average attendance 2015

Purple is multi-site total • Green is 5-year growth • Red is 5-year decline

Shepherd of the Valley Lutheran Church	Apple Valley	2200	1662		Evangelical Lutheran Church in America
New Hope Church / New Hope	New Hope	3600	1660	<u>2001</u>	Evangelical Free Church of America
Cedar Valley Church	Bloomington	2025	1600		Assembly of God
Saint Paul Hmong Alliance Church	Maplewood	1600	1600		Christian and Missionary Alliance
Riverside Alliance Church	Big Lake	1000	1584		Christian and Missionary Alliance
Prince of Peace Lutheran Church	Burnsville	1783	1582		Evangelical Lutheran Church in America
Woodridge Church / Medina	Medina	1525	1539	<u>2051</u>	Converge (Baptist General Conference)
Hope Community Church	Minneapolis	1125	1500		Converge (Baptist General Conference)
North Heights Lutheran Church / Arden Hills	Arden Hills	2500	1500	<u>1800</u>	Lutheran
Wayzata Community Church	Wayzata	1100	1500		United Church of Christ (Congregational)
Lord of Life Lutheran Church	Maple Grove	1926	1483		Evangelical Lutheran Church in America
Northgate Church	Ramsey	711	1400		Lutheran Church Missouri Synod

Average weekly attendance in 100 churches above 286,598 277,034 36% 5-year growth -9,564

Average weekly attendance in all 3344 Twin Cities churches 777,000 762,000 100% 5-year growth -15,000

Data for year 2015

February 6, 2017

This report can be downloaded from www.churchscouts.org/100largest.pdf

Report changes to jam@cityvisiontc.org

100 Largest Protestant Churches

Twin Cities metro MN

Grey italic is average weekly attendance 2010 • Black is average attendance 2015

<u>Purple is multi-site total</u> • Green is 5-year growth • Red is 5-year decline

Living Word Christian Center Brooklyn Park 9000 6800 International Convention Faith Ministric Eagle Brook Church / Lino Lakes Lino Lakes 6450 5510 21010 Converge (Baptist General Conference Independent Eagle Brook / Woodbury Emmanuel Christian Center / Spring Lake Park River Valley Church / Apple Valley Moodbury Apple Valley Apple Valley Apple Valley Solve Park Solve	ce) ce) ce)
Grace Church Eden Prairie 4850 4625 Independent Eagle Brook / Woodbury 2100 4500 21010 Converge (Baptist General Conference Emmanuel Christian Center / Spring Lake Park Spring Lake Park 3000 4100 4500 Assembly of God River Valley Church / Apple Valley Apple Valley 3300 4000 8750 Assembly of God	ce) ce) ce)
Eagle Brook / Woodbury Woodbury 2100 4500 21010 Converge (Baptist General Conference Spring Lake Park Spring Lake Park River Valley Church / Apple Valley Apple Valley 3000 4100 4500 Assembly of God Assembly of God	ce) ce)
Emmanuel Christian Center / Spring Lake Park Spring Lake Park 3000 4100 4500 Assembly of God River Valley Church / Apple Valley Apple Valley 3300 4000 8750 Assembly of God	ce) ce)
River Valley Church / Apple Valley Apple Valley 3300 4000 8750 Assembly of God	ce)
	ce)
Wooddele Church / Eden Dreinia Eden Dreinia Conference (Dentiet Consert Conference	ce)
Wooddale Church / Eden Prairie Eden Prairie 6350 3900 <u>4450</u> Converge (Baptist General Conference	ce)
Eagle Brook Church / Blaine Blaine 2186 3800 21010 Converge (Baptist General Conference	•
Church of the Open Door Maple Grove 3600 3600 zUnidentified	•
Eagle Brook Church / White Bear Lake White Bear Lake 2829 3500 21010 Converge (Baptist General Conference	æ)
Westwood Community Church / Excelsior Excelsior 3000 2950 3201 Converge (Baptist General Conference	
Substance Church / Spring Lake Park Spring Lake Park 3000 2900 3700 Association of Related Churches	
Christ Presbyterian Church Edina 2620 2850 Evangelical Church	
Mount Olivet Lutheran Church / Minneapolis Minneapolis 5740 2700 3200 Evangelical Lutheran Church in American	ica
Eagle Brook Church / Spring Lake Park Spring Lake Park 2058 2500 21010 Converge (Baptist General Conference	;e)
Woodland Hills Church Maplewood 5000 2500 Converge (Baptist General Conference	;e)
Saint Andrew's Lutheran Church Mahtomedi 2358 2354 Evangelical Lutheran Church in American	ica
The Crossing Church / Elk River Elk River 3000 2200 Converge (Baptist General Conference	;e)
Crossroads Covenant Church / Woodbury Woodbury 2500 2156 2598 Covenant	
Speak the Word Church Golden Valley 2575 2050 zUnidentified	
River Valley Church / Shakopee Shakopee 0 2000 8750 Assembly of God	
Saint Philip the Deacon Lutheran Church Plymouth 2100 1990 Evangelical Lutheran Church in American	ica
Bethlehem Baptist Church / Minneapolis Minneapolis 5100 1925 4925 Converge (Baptist General Conference	;e)
Berean Baptist Church / Burnsville Burnsville 2100 1850 2050 Converge (Baptist General Conference	;e)
Bethlehem Baptist Church / Mounds View Mounds View 1900 1800 <u>4925</u> Converge (Baptist General Conference	;e)
Calvary Lutheran Church of Golden Valley Golden Valley 1794 Lutheran Congregations in Missions	
Bethlehem Lutheran / Minneapolis Minneapolis 1700 1752 1902 Evangelical Lutheran Church in American	ica
Shepherd of the Valley Lutheran Church Apple Valley 2200 1662 Evangelical Lutheran Church in American	ica
New Hope Church / New Hope New Hope 3600 1660 2001 Evangelical Free Church of America	
Cedar Valley Church Bloomington 2025 1600 Assembly of God	
Saint Paul Hmong Alliance Church Maplewood 1600 Christian and Missionary Alliance	
Riverside Alliance Church Big Lake 1000 1584 Christian and Missionary Alliance	
Prince of Peace Lutheran Church Burnsville 1783 1582 Evangelical Lutheran Church in American	ica
Woodridge Church / Medina Medina 1525 1539 <u>2051</u> Converge (Baptist General Conference	;e)
Hope Community Church Minneapolis 1125 1500 Converge (Baptist General Conference	;e)
North Heights Lutheran Church / Arden Hills Arden Hills 2500 1500 Lutheran	
Wayzata Community Church Wayzata 1100 1500 United Church of Christ (Congregation	nal)
Lord of Life Lutheran Church Maple Grove 1926 1483 Evangelical Lutheran Church in American	ica
Northgate Church Ramsey 711 1400 Lutheran Church Missouri Synod	
Progressive Missionary Baptist Church St. Paul 1500 1400 Missionary Baptist Convention	
Mount Calvary Lutheran Church Excelsior 1375 1375 Evangelical Lutheran Church in American	ica
Plymouth Covenant Church / Plymouth Plymouth 1111 1340 1400 Covenant	
Constance Evangelical Free Church Andover 1250 1300 Evangelical Free Church of America	
Central Lutheran Church Elk River 1250 1250 Lutheran Congregations in Missions	
Grace Fellowship Church Brooklyn Park 1475 1225 Converge (Baptist General Conference	;e)

100 Largest Protestant Churches

Twin Cities metro MN

Grey italic is average weekly attendance 2010 • Black is average attendance 2015

<u>Purple is multi-site total</u> • Green is 5-year growth • Red is 5-year decline

Bethlehem Baptist Church / Burnsville	Burnsville	1000	1200	<u>4925</u>	Converge (Baptist General Conference)
Calvary Baptist Church / Roseville	Roseville	1400	1200		Converge (Baptist General Conference)
Eagle Brook Church / Coon Rapids	Coon Rapids	0	1200	<u>21010</u>	Converge (Baptist General Conference)
Woodbury Lutheran Church / Woodbury	Woodbury	1260	1161	<u>1431</u>	Lutheran Church Missouri Synod
Living Hope Lutheran Church / Bloomington	Bloomington	909	1159	<u>1317</u>	Wisconsin Evangelical Lutheran Synod
Shepherd of the Valley Lutheran Church	Afton	1150	1150		Lutheran Congregations in Missions
King of Kings Lutheran Church	Woodbury	1172	1120		Evangelical Lutheran Church in America
Maranatha Assembly of God Church / Forest Lake	Forest Lake	1000	1100	<u>1300</u>	Assembly of God
Horizons Community Church	Ham Lake	1500	1050		zUnidentified
Russian Evangelical Christian Church	Shakopee	1025	1050		US Mennonite Bretheren
Spiritual Life Church	Brooklyn Center	1025	1050		zUnidentified
Zion Lutheran Church	Anoka	1182	1045		Evangelical Lutheran Church in America
Hmong American Alliance Church	Maplewood	1117	1025		Christian and Missionary Alliance
Discover Church	Burnsville	450	1000		Assembly of God
First Evangelical Free Church	Maplewood	850	1000		Evangelical Free Church of America
Five Oaks Community Church	Woodbury	1050	1000		Evangelical Free Church of America
New Salem Baptist Church	Minneapolis	1500	1000		National Baptist
Passion Church / Fridley	Fridley	200	1000	<u>1100</u>	Church of God
River Valley Church / Edina	Eden Prairie	0	1000	<u>8750</u>	Assembly of God
Rockpoint Church	Lake Elmo	950	1000		Evangelical Free Church of America
Discovery Church / Burnsville	Burnsville		980	<u>1000</u>	Assembly of God
Bondservants	Spring Lake Park	700	975		Lutheran
Faith Lutheran Church	Coon Rapids	917	972		Evangelical Lutheran Church in America
Evergreen Church / Bloomington	Bloomington	2521	966	<u>2500</u>	Great Commission Churches
Shepherd of the Lake Lutheran Church	Prior Lake	1143	928		Evangelical Lutheran Church in America
Christian Family Church / Edina	Edina	800	900		zUnidentified
Fresh Water Community Church / St Bonifacious	St. Bonifacius	615	900	<u>1002</u>	Christian and Missionary Alliance
Hosanna Church / Shakopee	Shakopee	0	900	<u>7975</u>	Lutheran Congregations in Missions
New Life Community / Maple Grove	Maple Grove	775	900	<u>1001</u>	Assembly of God
Revive Brooklyn Park Church	Brooklyn Park	1000	900		Evangelical Free Church of America
Saint Andrew Lutheran Church / Eden Prairie	Eden Prairie	1071	885	<u>1135</u>	Evangelical Lutheran Church in America
Beautiful Savior Lutheran Church	Plymouth	752	851		Lutheran Church Missouri Synod
The House Church	Eagan	500	850		zUnidentified
Trinity Evangelical Free Church	Lakeville	875	850		Evangelical Free Church of America
Saint Stephen's Episcopal Church	Edina	1000	825		Episcopal
Trinity Lutheran Church	Waconia	874	820		Lutheran Church Missouri Synod
Westminster Presbyterian Church	Minneapolis	900	803		Presbyterian
Edinbrook Church	Brooklyn Park	1200	800		Converge (Baptist General Conference)
Elements	Excelsior	800	800		Converge (Baptist General Conference)
Fellowship Missionary Baptist Church	Minneapolis	875	800		National Baptist Church
Maple Grove Evangelical Free Church	Maple Grove	1050	800		Evangelical Free Church of America
Shiloh Missionary Baptist Church / St Paul	St. Paul	2000	800		Missionary Baptist Convention
Substance Church / Minneapolis	Minneapolis	600	800	<u>3700</u>	Association of Related Churches
Incarnation Lutheran Church	North Oaks	1032	796		Evangelical Lutheran Church in America
Roseville Lutheran Church	Roseville	900	788		Evangelical Lutheran Church in America
Word of Peace Lutheran Church	Rogers	810	761		Evangelical Lutheran Church in America

100 Largest Protestant Churches

Twin Cities metro MN

Grey italic is average weekly attendance 2010 • Black is average attendance 2015

Purple is multi-site total • Green is 5-year growth • Red is 5-year decline

Augustana Lutheran Church	West St. Paul	781	759	Evangelical Lutheran Church in America
Greater Friendship Missionary Baptist Church	Minneapolis	875	750	Missionary Baptist Convention
Holy Christian Church	St. Paul	700	750	Holy Christian Churches International
River of Life Church	Elk River	1000	750	Evangelical Free Church of America
Christ Church	Otsego	450	700	Lutheran Congregations in Missions
Eagan Hills Church	Eagan	600	700	Christian and Missionary Alliance
Hope Presbyterian Church	Richfield	1000	700	Evangelical Church
North Ridge Fellowship	Rogers	275	700	Converge (Baptist General Conference)

Average weekly attendance in 100 Protestant churches above 165,485 165,850 22% 5-year growth 365

Average weekly attendance in all 3103 Protestant churches 506,000 503,000 100% 5-year growth -3,000

Church data for year 1015

March 6, 2017

This report can be downloaded from www.churchscouts.org/100largest.pdf

Report changes to jam@cityvisiontc.org