

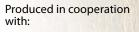
United States Department of Agriculture

Natural Resources Conservation Service

Bozeman, Montana

May 2010

Greater Sage-Grouse Field Indicator Guide





Bureau of Land Management



Montana Grazing Lands Conservation Initiative











©Daniel J. Cox/NaturalExposures.con









Helping People Help the Land

The U.S. Department of Agriculture (USDA) prohibits discrimination in all its programs and activities on the basis of race, color, national origin, age, disability, and where applicable, sex, marital status, familial status, parental status, religion, sexual orientation, genetic information, political beliefs, reprisal, or because all or a part of an individual's income is derived from any public assistance program. (Not all prohibited bases apply to all programs.) Persons with disabilities who require alternative means for communication of program information (Braille, large print, audiotape, etc.) should contact USDA's TARGET Center at (202) 720-2600 (voice and TDD). To file a complaint of discrimination write to USDA, Director, Office of Civil Rights, 1400 Independence Avenue, S.W., Washington, D.C. 20250-9410 or call (800) 795-3272 (voice) or (202) 720-6382 (TDD). USDA is an equal opportunity provider and employer."

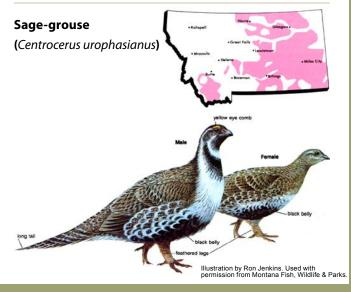
Greater Sage-Grouse Field Indicator Guide

This brochure is offered to the public to further outreach and education about sage-grouse; a species being considered for listing under the Endangered Species Program.

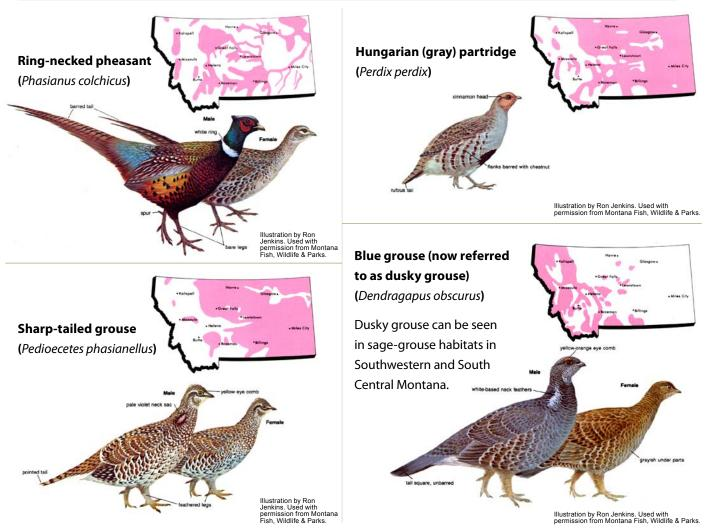
The Montana Sage-Grouse Local Working Groups (MSG-LWG) produced *Montana Sage-Grouse Management Plan & Conservation Strategies for Sage-Grouse in Montana* (Montana SG-LWG 2005) in 2005.

The overall goal of the plan is to "Provide for the longterm conservation and enhancement of the sagebrush steppe/mixed-grass prairie complex within Montana in a manner that supports sage-grouse and a healthy diversity and abundance of wildlife species and human uses." This brochure contributes to that effort.


Greater Sage-Grouse Identification



Similar Birds that Can Be Seen in Sage-Grouse Habitat



Sage-grouse are the largest grouse in North America and exhibit the most sexual dimorphism; the males are nearly twice the size of females. In other grouse species males and females are nearly indistinguishable in size. The male shown here is in full display.



In Flight

Sage-grouse

Male and female - big difference in size Male L 28" W 38" Female L 22" W 33"



Male sage-grouse: chocolate brown belly band, broad wing span, long pointed tail, and large size are diagnostic. Sage-grouse have slower wing beats than other grouse.

Sharp-tailed grouse

Male and female similar L 17" W 25"



Male and female sharp-tailed grouse are similar: pale under belly; short pointed tail. Sharp-tails wobble in flight.



Sage-grouse



Female – casual pose, black belly



Male – casual pose, black belly, black throat



Displaying males' folded wings are drawn across stiffened feathers at the sides of the neck, producing a brushing sound. Olive green inflated skin patches on the breast bulge repeatedly to create a dramatic and unusual sound (plopping) and visual display. Sharp-tailed grouse



Alert pose - pale belly




With their tails erect, displaying males "rattle their tails" and coo.


Sage-Grouse Do Not Roost in Trees Sharp-tailed grouse commonly forage in trees during winter



What Is a Lek?

A lek is a gathering of males for the purpose of competitive display (strutting) and mating. The same males attend a traditional place that can be active for decades. Males commonly roost overnight near the lek and, before sunrise, will move to the lek and display. This will continue for a couple of hours following sunrise, March through May. Note lek arena with 11 displaying males – topography is typically wide-open and flat with escape cover (shrubs) nearby.







Sage-grouse nest

- Eighty percent of hens nest within 4 miles of the lek they attend.
- Hens lay 2 eggs in 3 days; clutch size ranges from 7 to 9.
- Incubation is 28 days.
- Nesting dates ranged from April 22 to July 10 in one study in Montana.

Successful hatch





The chick chips its way through the eggshell with an egg tooth, a temporary tip on its bill that helps the chick break the shell. The chick hatches after 1 to 2 days of pecking circular fractures around the large end of the egg, finally penetrating it.

- Circumference of large end is broken.
- Membrane remains behind.

Unsuccessful hatch





Shell is pushed in from outside.

- Membrane is gone.
- Eggs are broken at center, pushed in from outside, or in the case of snakes, swallowed whole leaving no evidence.
- Shells are scattered around.

Sage-Grouse at Different Ages



Chicks walk upon hatching and can fly short distances within weeks.



In five weeks, chicks are similar in size to a meadowlark and can fly longer distances.



Juveniles under 1 year resemble females in size but are paler. This juvenile was photographed in August.



Sage-grouse winter diet is 100% sagebrush



Sage-grouse winter crop



Crop emptied of contents - 100% sage leaves



Winter scat shows evidence of a uniquely designed digestive system that processes a diet of 100% sagebrush leaves. Terpenes contained in sagebrush leaves are segregated in the gut (cecal) and excreted separately.

No other animal can live on 100% sagebrush. Sheep, elk, and antelope mix it with other vegetation.

Sage-grouse

diets change from insects and forbs in the spring and summer to 99% sagebrush leaves in the fall and winter.

Fresh contents from the crop of a juvenile sage-grouse hit on a road as it was leaving an alfalfa field in August. Note that it was full of grasshoppers.

Scat Identification by Season and Feeding Activity



Scat piles of several birds roosting together.

Clockers

Cecal tar

Incubating females leave the nest twice a day and excrete large scat piles nearby called "clockers". Clockers indicate that a sage-grouse nest is close by. Cecal tar is common in winter when birds are eating 100% sage leaves and their digestive systems are separating volatile oils from digestible parts.

Spring, summer or fall foraging scat

A single dropping indicates sage-grouse are on the move as they forage.

Winter scat

Winter scat is generally shaped like a Cheeto[™] and, upon examination, is exclusively digested sagebrush leaves.



Photo courtesy Big Horn Environmental Consultants



Photo courtesy Big Horn Environmental Consultants



Photo courtesy Big Horn Environmental Consultants



Threats and Opportunities



Inexpensive markers placed on fences in problem areas can make a difference.



Wildlife escape ramps



New livestock watering tanks are now manufactured with built-in wildlife escape ramps to prevent sage-grouse drowning.



Old livestock tanks can be retro-fitted with escape ramp inserts.

Conifer encroachment negatively affects habitat for both sage-grouse and livestock

Even at low densities, conifers (shown here) can cause sagegrouse abandonment of otherwise excellent habitat and, if unchecked, the range value for livestock grazing is reduced as grass and forbs are out-competed by conifers. Before conifers were removed, sage-grouse did not use the area shown because conifers harbor predators. Following conifer removal, sage-grouse have reoccupied this site and the range production has improved.



Before conifer removal



After conifer removal

Sagebrush Canopy Cover

Sagebrush canopy cover is the amount of the land surface covered by sagebrush. Sage-grouse use a wide range of sagebrush canopy cover amounts to meet their seasonal requirements. Having diversity in sagebrush canopy cover is important to provide suitable habitats year round. The photographs below are examples of how different canopy cover values look in the field.





10% sage canopy

Photo courtesy S.V. Cooper, MTNHP

15% sage canopy

Photo courtesy S.V. Cooper, MTNHF



26% sage canopy

Photo courtesy S.V. Cooper, MTNHP



33% sage canopy

Photo courtesy S.V. Cooper, MTNHP

Predators

Predator kills of sage-grouse are difficult to assign to a perpetrator, unless witnessed. This sage-grouse was killed by an avian predator or raptor. Raptors pick at the meat and don't crush the bones. Sage-grouse have always evolved with predators. However, predators can have an advantage if cover components are reduced.

Most predators specialize in taking either eggs, young, or adults. Some, however, are capable of taking birds at all life stages.



Photo courtesy Big Horn Environmental Consultants

What's Good for Cows is Generally Good for Grouse

For the most part, the same factors that negatively affect sage-grouse also negatively affect the health, productivity, and sustainability of native grazing lands. Therefore, improvements to benefit sage-grouse also benefit grazing lands and the ranches that depend on them. Below are points of mutual interest shared by sage-grouse and livestock.

Beneficial for both

- Rangeland plant diversity
- Healthy rangeland
- A well-designed grazing plan
- Healthy forb component
- Perennial native grass cover
- Weed and invasive species management
- · Removal of encroaching conifer (juniper/Ponderosa pine)
- Healthy, productive springs and seeps
- Unfragmented rangeland
- Healthy, productive sagebrush grassland with a healthy perennial grass understory

Avian predators

- Golden eagle
- Common raven
- Black-billed magpie
- Northern harrierPrairie falcon

Ground predators

- Coyote
- Badger
- Bobcat
- Red fox
- Raccoon
- Weasel
- Skunk
- Bull snake

The Montana Sage-Grouse Local Working Groups identified twelve potential risk factors for sage-grouse in Montana:

- Range fire
- Poor grazing
- Harvest (hunting)
- Noxious weeds
- Mining and energy development
- Outreach and education (needs)
- Power lines and generation facilities
- Predation
- Recreational disturbance
- Roads and motorized vehicles
- Vegetation (past practices)
- Other wildlife in sage-grouse habitat (wild ungulates reducing habitat quality)

Negative for both

- Overgrazing by livestock
- Urbanization
- Range infrastructure developments such as roads or power lines that fragment the range and spread weeds
- A dominance of club moss and blue grama
- Stock water tanks that drown wildlife and foul stock water



This native sagebrush/bluebunch wheatgrass range provides excellent grazing for livestock as well as high quality sagegrouse habitat.

We can help

For more information on sage-grouse contact your local NRCS office or visit the web at: http://www.mtnrcs.gov or your local BLM office or visit the web at: <u>http://www.blm.gov/mt/st/en.html</u>