

Using SPEC SFS® with the SNIA Emerald Program for EPA Energy Star Data Center Storage Program

Industry Stakeholders Update

- Vernon Miller IBM
- Nick Principe Dell EMC



- Background on SNIA Emerald/Energy Star for block
- Introduce NAS/File test addition; introduce SFS 2014
- Testbed configuration and measurement points
 - Test procedure
- A look at some real data and the derivation of the metrics





- Increased regulatory and societal pressures to lower energy footprints
- Growing awareness of environmental impact of IT equipment
- Rising energy cost for power and cooling is a large part of the cost of ownership
- Data centers cannot readily add additional power or cooling capacity

http://www.snia.org/emerald/training/July2014 Overview: Green Storage, Energy Star and SNIA Emerald Program



EPA ENERGY STAR® for Data Center Storage

- SNIA
- Energy Star certification program for storage systems.
- EPA partnered with SNIA's Green Storage Initiative (GSI) to develop technical specification and requirements.



http://www.snia.org/emerald https://www.energystar.gov/products/office_equipment/data_center_storage

© 2017 Storage Networking Industry Association and Storage Performance Evaluation Corporation. All Rights Reserved.







Green Storage Initiative (GSI)

- Market green storage and manage the Emerald[™] Program Research, educate, leverage SNIA resources, provide direction
- Green Technical Working Group (GTWG)
 - Technical body of storage experts developing green storage specifications, white papers, tutorials, technical guidance
 - Develop the SNIA Emerald[™] Power Efficiency Measurement Specification (currently 2.1.1) and "how to" User Guide for it
- ♦ Emerald[™] Program
 - Promote use of the SNIA Emerald[™] Specification methodology and test results
 - Help drive green storage decisions for both vendors and customer
 http://www.snia.org/emerald/training/July2014 Overview: Green Storage, Energy Star and SNIA Emerald Program

© 2017 Storage Networking Industry Association and Storage Performance Evaluation Corporation. All Rights Reserved.

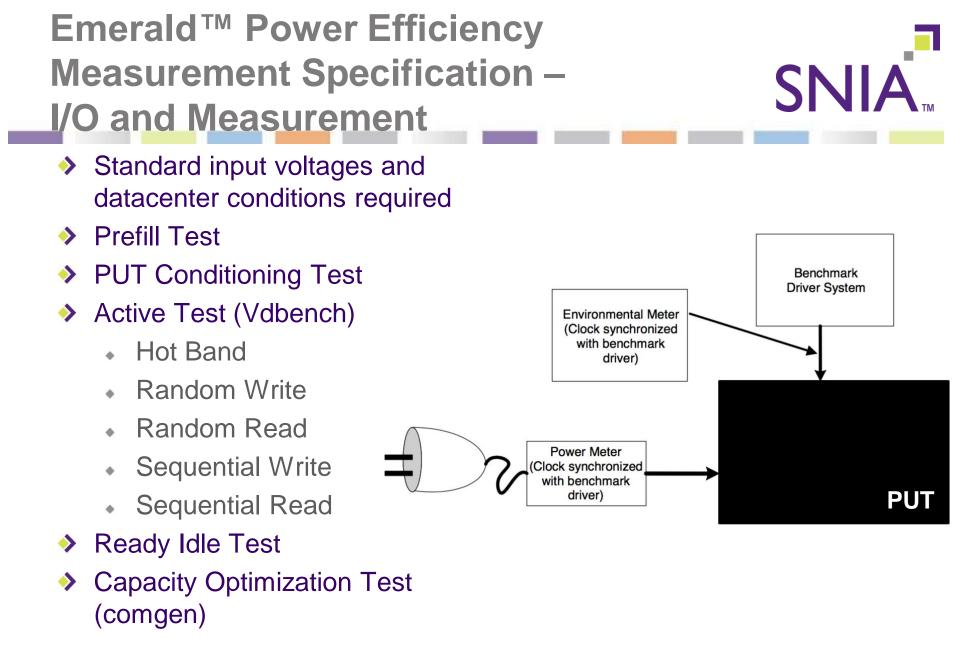


Emerald[™] Power Efficiency Measurement Specification – Market Taxonomy

- SNIA
- Classifies storage systems in terms of operational profile and supported features

Attribute	Category						
	Online	Near Online	Removable Media Library	Virtual Media Library	Adjunct Product	Interconnect Element	
Access Pattern	Random/ Sequential	Random/ Sequential	Sequential	Sequential			
MaxTTFD (t)	t < 80 ms	t > 80 ms	t > 80 ms t < 5 min	t < 80 ms	t < 80 ms	t < 80 ms	
User Accessible Data	Required	Required	Required	Required	Prohibited	Prohibited	







Emerald[™] Power Efficiency Measurement Specification – Power Metrics

- Primary metrics ratios of performance / watt
 - Random access (Transactional) of the data per unit of power
 - > Input Output per Second per Watt (IOPS/W)
 - Sequential access (Streaming) of the data per unit of power
 - Mebibyte per Second per Watt (MiBPS/W)
 - Storage Capacity per unit of power
 - > Gigabyte per Watt (GB/W)
- Secondary metrics
 - Capacity Optimization verification, i.e. existence test
 - Six techniques that reduce the number of storage devices to store the same amount of data thus reducing the power required to store the data

SNI



SNIA Emerald[™] Test Data Submission

SNIA Emerald Program

- Record results in SNIA
 Emerald Test Data Report (TDR)
- Complete Test Submission Order Form

EPA ENERGY STAR

- EPA recognized lab must perform tests
- Obtain certification from an EPA recognized Certification Body

ENERGY STAR Certified	r Storage Visit the L	Data Center Storage page ouying guidelines.	e for usage	CHANGE product category	
< back to results					
	IBM - FlashSystem 840 - FlashSystem 840 FlashSystem 840 9840-AE1	<mark>IBM - XIV - XIV</mark> XIV 2810-214	IBM - V3700 - V3700 V3700 2072-12C	IBM - FlashSystem 900 - FlashSystem 900 FlashSystem 900 9840-AE2	
ENERGY STAR Partner®:	IBM Corporation	IBM Corporation	IBM Corporation	IBM Corporation	
Storage Model Connectivity® :	Block I/O	Block I/O	Block I/O	Block I/O	
Product Type@:	Online 2	Online 4	Online 3	Online 2	
Storage Controller Configuration :	Scale-Up Storage	Scale-Out Storage	Scale-Up Storage	Scale-Up Storage	
Storage Controller Advanced Data Recovery Type :	RAID 5 with single parity module, automatic rebuild	Proprietary / Grid	RAID 5	RAID 5 with single parity module, automatic rebuild	
Capacity Optimized Method Available (COMs)®:	None	Delta Snapshots	Delta Snapshots	None	
Workload Optimization Type :	Transaction	Streaming	Streaming	Transaction	
Qualification Range Submission Type®:	Fixed Size Qualification Range	Fixed Size Qualification Range	Fixed Size Qualification Range	Fixed Size Qualification Range	
Automated Storage Tiering Capable®:	No	No	Yes	No	
Automated Storage Tiering Enabled in Hardware on Shipment®:			No		
Input Power Rolling Average Capability®:	No	Yes	Yes	No	
Inlet Air Temperature Rolling Average Capability®:	No	Yes	Yes	No	
Additional Model Information :	,9843-AE1,	,2812-214,	Storwize V3700,2072-12E,	,9843-AE2,	



SNIA





The SNIA Emerald specification with file-access support, as represented in this presentation, is *pre-release*; the benchmark framework, workloads, and results and reporting structure are still under internal SNIA review and may change before final release of SNIA Emerald Specification version 3.0.





Version 3 of SNIA Emerald Power Efficiency Measurement Specification

- Addresses both block and file access
- New workloads and toolkit for file access testing
 - > SPEC SFS® 2014
- New methodology for determining power metrics for file access
- Expected rollout in 2017



- SNIA
- The Standard Performance Evaluation Corporation (SPEC) is a non-profit corporation formed to establish, maintain and endorse a standardized set of relevant benchmarks that can be applied to the newest generation of high-performance computers. SPEC develops benchmark suites and also reviews and publishes submitted results from member organizations and other benchmark licensees

www.spec.org

SPEC and SPEC SFS are registered trademarks of the Standard Performance Evaluation Corporation. Additional product and service names mentioned herein may be the trademarks of their respective owners.







SPEC SFS 2014 is a Storage Solution Benchmark

- Realistic, Solution-based, Industry-standard workloads
 DATABASE, SWBUILD, VDA, VDI
- Workloads based on traces, like previous SFS 2008
 - > Modern scenarios based on standard solutions
- Advanced measurement quality of service
 - $\,\,$ Ops and latency don't tell the whole story \rightarrow business metrics
- Ability to measure broad range of products and configurations
 - Traditional (HDD), Hybrid, All-Flash
- Key reasons SNIA Emerald is using SFS 2014
 - Vendors likely already running SFS 2014 in-house
 - Workloads already agreed upon by multiple vendors
 - Robust workload generator for file access



The SPEC SFS 2014 Workloads



For more details, see:

- SDC 2014 presentation: SPEC SFS 2014: An Under-the-Hood Review
- The SPEC SFS 2014 website <u>http://www.spec.org/sfs2014</u>
- Simulates OLTP database consolidation
- Random/Transactional

SWBUILD

DATABASE

- Simulates large software project compilation
- Metadata intensive lots of file operations

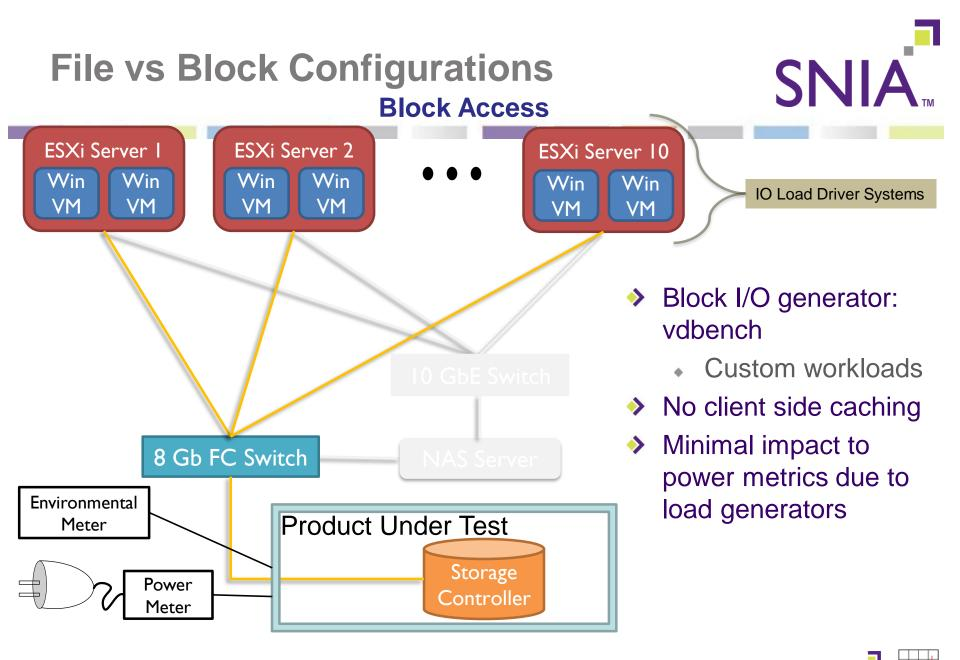
VDA

- Simulates acquisition of streaming data
- Heavy sequential writes with some random reads

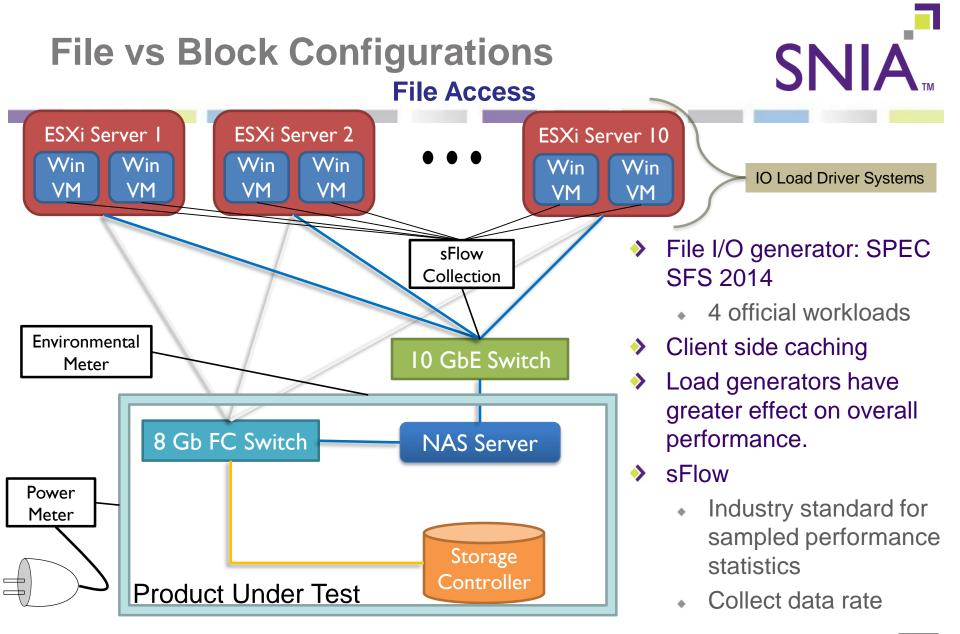
VDI

- Simulates heavy steady-state VDI workload
- Random/Transactional greater spread of IO sizes













File vs Block Test Sequences



Block Access

- Pre-fill test, puts data in PUT
- PUT conditioning
- Active test
- Ready idle test
- Capacity optimization test (if defined)

File Access

- Calibration of SFS workloads
- Execution of the 4 SPEC SFS 2014 workloads, in sequence
- Ready idle test
- Capacity optimization test (if defined)



File vs Block Primary Metrics



Block Access

- Power efficiency for active phase
 - Hot Band
 - > Random Read
 - > Random Write
 - Sequential Read
 - Sequential Write
- Power efficiency for ready idle test phase

File Access

- Power efficiency for each workload (MiB/sec/Watt)
 - > VDA
 - > DATABASE
 - > VDI
 - > SWBUILD
- Power efficiency for Ready Idle test phase





- The SPEC SFS 2014 metrics are only used to calibrate the appropriate load points for each workload
- The Emerald efficiency metric (MiB/s/W) is derived from the data collected by the sFlow collector in front of the Product Under Test
 - SPEC SFS 2014 measures at the application-level
 - SNIA Emerald measures at the product-level





- In addition to the environmental and power meters common for both Block and File Access Emerald testing, File Access testing requires:
 - A network switch that supports sFlow or Host sFlow installed on the load generators
 - 2. An sFlow collector that can log for extended periods of time





The four basic phases of file access testing

- Calibration
- Measurement
- Data Reduction
- SNIA Emerald Metrics







For each SPEC SFS 2014 workload, find maximum PUT performance

- > Known from existing performance testing
 - Many vendors run SFS 2014 for regression analysis
- > Test to determine as part of Emerald test process
 - Run several SFS 2014 runs, adjusting load points to probe for the maximum valid load point

Not concerned with maximum efficiency at this point

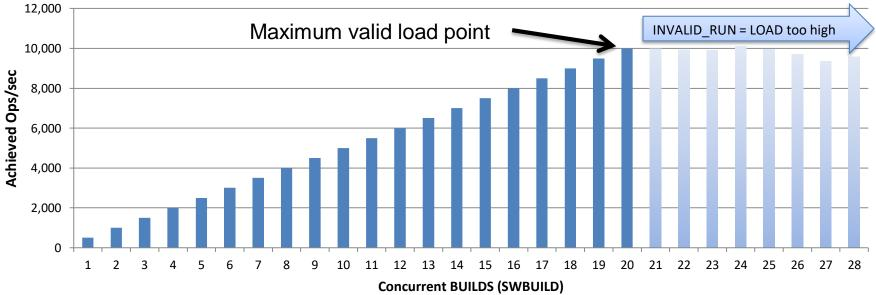
Need to know the whole efficiency curve as load scales up



File Access Test Procedure Calibration Example

 On a new test system, setup SWBUILD to run from 1 to 30 load points, incrementing the load by 1 each step

- After 20 load points, achieved ops/sec stopped scaling and SFS 2014 was reporting INVALID_RUN
- At this point, the benchmark was manually terminated





SNI



Using maximum valid load from calibration data

- Run each workload
 - > Ten evenly-spaced load points up to the maximum valid load point
 - > Collect environmental, power, and sFlow data for each run
- Ready-idle test
 - > Collect environmental and power data while array is idle

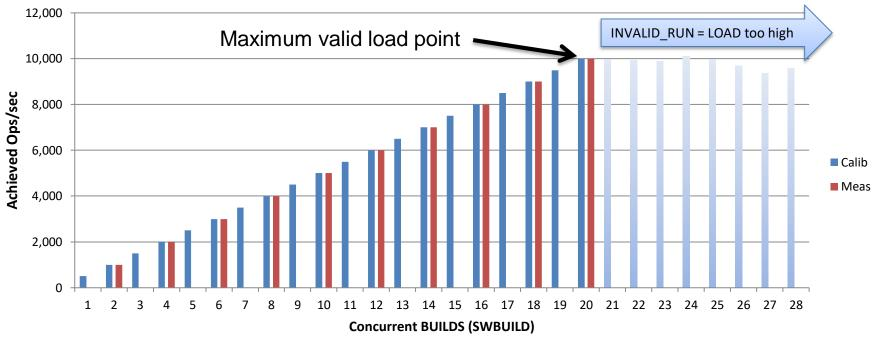


File Access Test Procedure Measurement Example



From the calibration phase, we know the system's maximum valid load point is 20 BUILDS

 Therefore, for measurement, we ran from 2 through 20 BUILDS, incrementing by 2 BUILDS





File Access Test Procedure Data Reduction



Using collected sFlow and Power data

- For each workload, for the measurement phase only at each load point, calculate
 - > Average power
 - > Average network throughput
- Using the average power and network throughput
 - > Calculate efficiency metric at each load point for each workload
 - MiB/s/W
- This process is known as data reduction
 - Time-based data from multiple sources is reduced to calculated metrics perload point, per-workload
- An open-source tool is available from SPEC to assist with this process

This process does not describe additional required stability/validity assessment

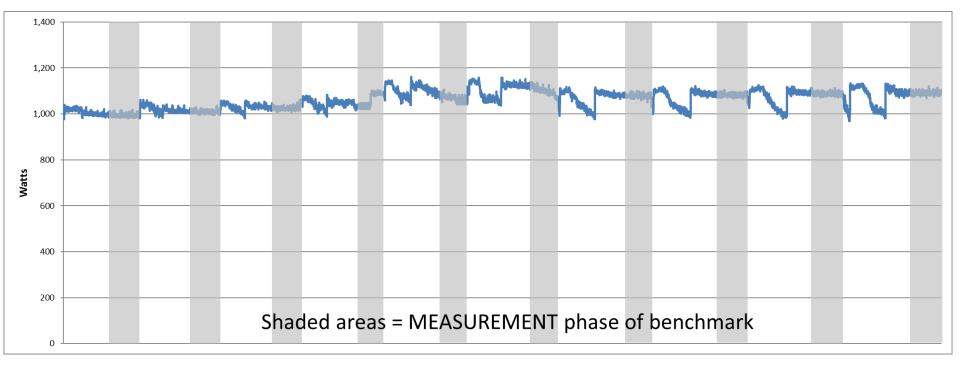




File Access Test Procedure Data Reduction Example



The raw power data log will include data for the whole duration of benchmark execution



• Only want data from the measurement phase

© 2017 Storage Networking Industry Association and Storage Performance Evaluation Corporation. All Rights Reserved.



File Access Test Procedure Data Reduction Example



Using data reduction techniques, compute average power usage during measurement phase



• For each load point

The same process is used for the sFlow data
 Average network throughput during measurement phase





Find the "sweet-spot" for all four workloads

- For each workload, find the highest efficiency metric, using data from the data reduction step
 - > Usually, but not necessarily, the highest valid load point



File Access Test Procedure SNIA Emerald Metrics Example

Example data from another system

 In a real Emerald run, there would be ten load points for each workload and ready-idle data

EFFICIENCY METRICS	Load Point	DATABASE	SWBUILD	VDA	VDI
	1	0.01	0.00	0.05	0.01
	2	0.01	0.01	0.09	0.01
	3	0.02	0.01	0.13	0.02
	4	0.02	0.02	0.17	0.03
	5	0.03	0.02	0.21	0.03
	6	0.03		0.25	0.04
-	7	0.04		0.29	0.04
-	8	0.04		0.33	0.05
-	9			0.37	
	10			0.37	

This system demonstrates highest efficiency at the highest valid load point

SNIA



	DATABASE	SWBUILD	VDA	VDI	
Maximum Efficiency (MiB/s/W)	0.04	0.02	0.37	0.05	
Metrics reported in Test Data Report					



- The SNIA Emerald program is adding support for file access storage systems
- SPEC SFS 2014 and its workloads are used to evaluate file access storage systems
- The Product Under Test for SNIA Emerald file access testing only includes the storage array
 - Efficiency metrics are derived from:
 - > Network traffic to and from the storage array
 - Not SPEC SFS 2014 metrics
 - > Power consumption by the storage array











• SPEC SFS 2014 Details and Tools

- · SPEC SFS® 2014 Website (User's Guide and Run Rules)
 - http://spec.org/sfs2014/

•

- tag2014.py Data Reduction Tool
 - <u>http://spec.org/sfs2014/support/tools/tag2014.tgz</u>
- SNIA Storage Developer Conference Presentations:
 - · SDC 2014: SPEC SFS 2014 An Under-the-Hood Review
 - <u>https://www.youtube.com/watch?v=S9RJ_rKc3WI</u>
 - SDC 2015: Application-Level Benchmarking with SPEC SFS 2014
 - https://www.youtube.com/watch?v=4wfeM1q0zHA
 - SDC 2016: Using SPEC SFS with the SNIA Emerald Program for EPA Energy Star Data Center Storage Program
 - https://www.youtube.com/watch?v=7gDgcDYatvM

