ASSEMBLY MANUAL

Keep With Operator's Manual

VALVE & PLUMBING KIT NEW HOLLAND 7309 LOADERS NEW HOLLAND TRACTORS

| MODEL | 2WD | 4WD | LESS CAB | WITH CAB |
|-------|-----|-----|----------|----------|
| 3010s | Х | | Х | |

TRACTOR AND VALVE KIT GENERAL INFORMATION

Valve and plumbing kit can be installed on tractor using tools ordinarily available. Valve control handle has been factory preassembled for ease of installation. Shut off the tractor engine, engage tractor brakes and completely lower three point hitch during installation.

NOTE: Apply sealant only to all tapered threads unless coupled with swivel adapters. When using Teflon tape, wrap tape clockwise (as viewed from end) and wrap tape only twice. Keep sealant away from first two threads of tapered end to prevent contamination of hydraulic fluid. Do not use sealant on O-ring or flare adapter threads.

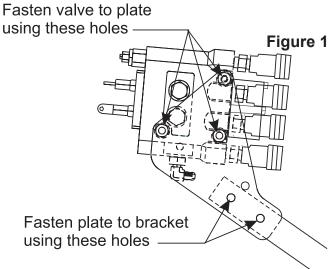


WARNING: Escaping hydraulic fluid under pressure can penetrate skin causing serious injury.

- DO NOT use your hands to check for leaks. Use a piece of cardboard or paper to search for leaks.
- Stop engine and relieve pressure before connecting or disconnecting lines.
- Tighten all connections before starting engine or pressurizing lines.

If any fluid is injected into skin, obtain medical attention immediately or gangrene may result.

Shut off tractor engine, remove key, engage tractor brakes, and completely lower three-point hitch during installation.

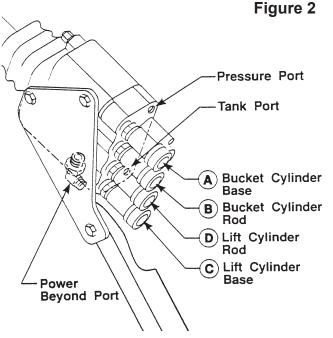


ATTACHING VALVE TO LOADER MOUNTING BRACKET (Figures 1 & 3)

- Install 3/4 x 9/16 elbow fitting (9) to valve (1). Install adapter fittings (22), female quick couplers (15) and 1" colored bands (16) to working ports of valve (1).
- 2. Fasten valve mounting plate (23) to valve mounting bracket (24) using 3/8 x 2-1/4 cap screws (2) and 3/8 lock nuts (5).
- 3. Fasten valve (1) and decal mounting plate (4) to valve mounting plate (23), with power beyond port on the bottom, using 5/16 x 3/4 cap screws (6) and 5/16 lock washers (7)(Figure 1).
- 4. Making sure surface of decal mounting plate is clean and dry, remove backing from decal (20) and apply it to decal mounting plate.
- 5. Thread nut (13) onto handle (3). Attach handle (3) to valve (1). Slip boot (14) over handle and cover handle assembly. Attach ball (8) to handle.
- 6. Attach valve mounting bracket (24) to right midmounting bracket using 1/2 x 2-3/4 cap screws (28), 1/2 flat washers (29) and 1/2 lock nuts (30).

2-6395 2-6972 PLUMBING CONTROL VALVE TO TRACTOR HYDRAULICS

- 1. Install 1/2 x 68 hose (12) to elbow fitting (9) in power beyond port of valve (1).
- 2. Install 1/2 x 85 hose (11) to tank port and 1/2 x 73 hose (27) to pressure port in valve (1).
- 3. Route hoses between midmounting and transmission casting.
- 4. Split steel hydraulic line under right platform.
- Connect power beyond hose (12) to rear section of steel line. Install 3/4 x 22 adapter fitting (25) and 3/4 x 3/4 elbow fitting (10) to front section of steel line. Point elbow fitting toward transmission casting. Connect pressure hose (27) to front section of steel line.
- 6. Remove and discard original flow bolt from tank port under seat (retain copper seals for use on new flow bolt). Loosen tank hose from valve to ease installation . Install flow bolt (26) and 3/4 x 3/4 elbow fitting (31) to tank port. Route tank hose (11) between transmission and midmounting bracket, along steel oil lines, under platform and up through notch in rear of platform. Connect tank hose (11) to tank port in tractor transmission.
- 7. Secure hoses to valve mounting stand (24) using plastic tie strap (21). Using another tie strap (21), secure hoses to steel oil line behind right midmounting bracket. Loop power beyond hose (12) outward to avoid interference when brake pedal is pushed.



PLUMBING LOADER TO CONTROL VALVE

- 1. Install 3/8 x 72 hoses (17) onto boom oil line tubes. Install and tighten hose fittings one at a time from the bottom up. Loosening the closest oil line clamp will ease installation.
- Install male quick couplers (19) and spiral bands (18) onto free ends of hoses (17) to match bands on female quick couplers (15).
- Connect hoses from upper two boom oil lines to upper quick couplers and connect hoses from lower two boom oil lines to lower quick couplers. Use tie strap (21) to bundle hoses together and avoid interference with loader and tractor tires.
- After all plumbing has been completed slowly cycle lift and bucket cylinders several times to purge air from hydraulic system. Retract cylinders and shut off tractor engine. Replenish tractor hydraulic system.

NOTE: When cycling loader, operate loader according to operation decal (20) on valve box. If direction of control lever is wrong, or loader will not lower, recheck connections shown.



WARNING: Escaping hydraulic fluid under pressure can have sufficient force to penetrate skin, causing serious personal injury. If injured by escaping hydraulic fluid, obtain medical treatment immediately.

PRINCE LVR VALVE SERVICE

Following is an outline procedure for disassembling and reassembling valve.

WARNING: The valve has a factory pre-set valve relief setting. Tampering with this setting can cause serious injury to operator and damage to tractor or loader. Unauthorized adjustments or service to valve relief will VOID WARRANTY of both loader and tractor. If adjustments or service to valve relief are required during warranty period, an authorized service department must be consulted for authorization.

VALVE DISASSEMBLY (Figure 4)

NOTE: Mark or tag all parts so they are reinstalled in their proper positions.

 Slide boot (6) to top of handle (34). Remove hex head cap screws (36) from rod ends (9 & 10). Remove handle with boot and adapter plate (8). Remove nuts (28 & 31) from spool stud (7) and rod end assemblies (10). Remove spool stud (7) and rod end assemblies (10) from valve.

NOTE: Spool adapters (33) are factory assembled. Removal from spools is not necessary. If replacing a damaged adapter, clean threads with loctite primer and install using loctite 262.

- Remove hex head cap screws (13) and end caps (14) from both spools. Remove detent sleeve (12) from regen spool. Remove steel balls (20), poppet (21), and poppet spring (19) from detent retainer (24). Remove retaining flat (15) and detent spacer (16) from regen spool.
- Secure handle end of regen spool. Using a rod through retainer ball holes, remove detent retainer (24) from regen spool.

NOTE: Detent retainers (18 & 24) are installed on spools using Loctite 222 or equivalent. If spool adapter comes loose instead of detent retainer, pull spool completely out of valve and secure spool using vice grips on land section of spool not machined for valve bore.

- 4. Remove washer (17), centering spring (26), and stop cup (23) from regen spool.
- 5. Holding in on float detent sleeve (22), push in float spool from handle end and remove steel balls (20) from float detent retainer (18). Remove float detent sleeve (22), poppet (21), poppet spring (19), retaining

flat (15) and spacer (16) from float spool.

6. Secure handle end of float spool. Using a rod through retainer ball holes, remove detent retainer (18) from float spool.

NOTE: Detent retainers (18 & 24) are installed on spools using Loctite 222 or equivalent. If spool adapter comes loose instead of detent retainer, pull spool completely out of valve and secure spool using vice grips on land section of spool not machined for valve bore.

Remove washer (17), centering spring (26) and stop cup (23) from float spool.

- Push spools in from handle end until rear spool seals (1) are exposed. Using wire hook and screwdriver remove rear spool seals. Push spools in from the rear until front spool seals (1) are exposed. Using wire hook and screwdriver remove front spool seals.
- 8. Clean all parts, including valve body, in suitable cleaning solvent. After cleaning parts with solvent, use air pressure to blow any dirt or excess solvent from all parts including inside of valve body.

VALVE REASSEMBLY

- 1. Examine all parts for wear and damage and replace if necessary.
- 2. Lubricate all O-rings and spools with oil to prevent damage when assembling.
- 3. Lubricate all detent and spring centering parts with a light coat of grease before assembling.
- 4. Reassemble all parts in reverse order of disassembly.

NOTE: Use Loctite 222 or equivalent when installing detent retainers (18 & 24).

RELIEF VALVE, LOAD CHECK PLUGS and POWER BEYOND SLEEVE

NOTE: Relief valve (3), load check plugs (27) and power beyond sleeve (2) may be removed separately to clean inspect or replace parts without removing valve spools.

NOTE: If repairing or replacing relief valve (3), torque larger hex nut (relief body) to 20-25 ft-lbs.

REPLACING HANDLE PARTS

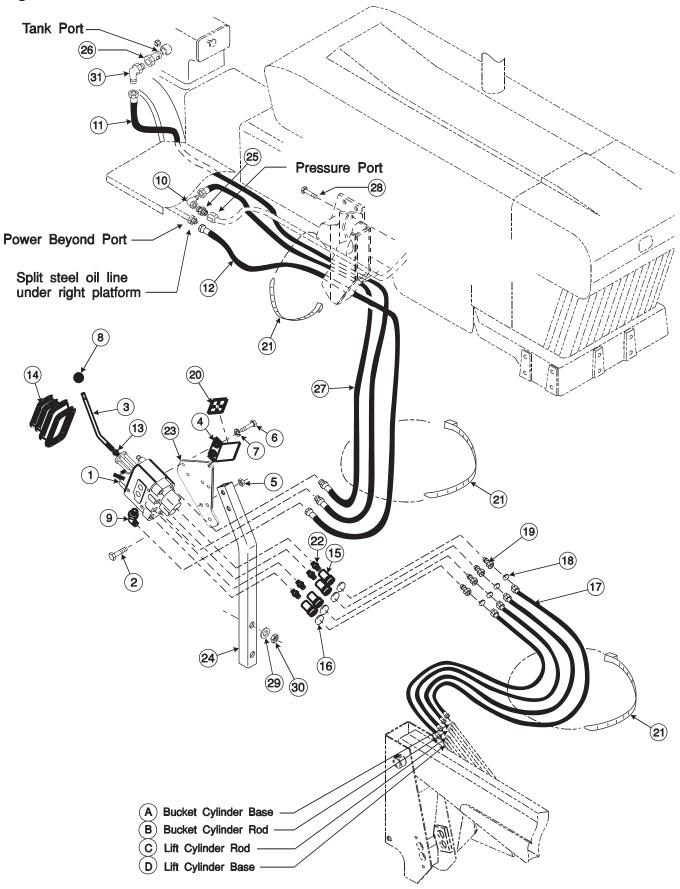
If replacing damaged handle parts, clean threads with loctite primer and install using loctite 242. Torque parts as shown in Figure 4.

2-6395

2-6972

PARTS LIST - VALVE & PLUMBING KIT

| 1 53465 VALVE, Prince LVR (3000 PSI) 1 2 G180132 SCREW, Cap, 3/8-16 x 2-1/4 2 4 43517 HANDLE, Standard 1 5 G9413534 NUT, Lock, 3/8-16 2 6 G180077 SCREW, Cap, 5/16-18 x 3/4 4 7 G120214 WASHER, Lock, 5/16 4 8 38902 BALL, Handle 1 9 32845-2 FITTING, Elbow, 3/4 JIC x 3/4-16 O-ring, 90° 1 10 34128-2 FITTING, Elbow, 3/4 X 3/4, 90° 1 11 42827-4 HOSE, 1/2 x 86 (Power Beyond) 1 12 44666-1 HOSE, 1/2 x 86 (Power Beyond) 1 13 G271506 NUT, Hex, 7/16-20 1 14 43635 BOOT 1 1 16 36240-9 SPIRAL BAND, Plastic, Blue, 1" 1 36240-10 SPIRAL BAND, Plastic, Vellow, 1" 1 1 36240-12 SPIRAL BAND, Plastic, Green, 1" 1 1 36240-5 | Item | Part No. | Description | Qty. |
|--|------|----------|--|------|
| 3 43517 HANDLE, Standard 1 4 43451 ANGLE, Decal Mounting 1 5 G9413534 NUT, Lock, 3/8-16 2 6 G180077 SCREW, Cap, 5/16-18 x 3/4 4 7 G120214 WASHER, Lock, 5/16 4 8 38902 BALL, Handle 1 9 32845-2 FITTING, Elbow, 3/4 JIC x 3/4-16 O-ring, 90° 1 10 34128-2 FITTING, Elbow, 3/4 x 3/4, 90° 1 11 42827-4 HOSE, 1/2 x 68 (Power Beyond) 1 13 G271506 NUT, Hex, 7/16-20 1 14 43635 BOOT 1 15 6147-4 COUPLER, Female 4 16 36240-9 SPIRAL BAND, Plastic, Red, 1" 1 36240-10 SPIRAL BAND, Plastic, Green, 1" 1 17 36336-8 HOSE, 3/8 x 44" 4 18 36240-5 SPIRAL BAND, Plastic, Green, 1" 1 17 36336-8 HOSE, 3/8 x 44" 4 | | | | - |
| 4 43451 ANGLE, Decal Mounting 1 5 G9413534 NUT, Lock, 3/8-16 2 6 G180077 SCREW, Cap, 5/16-18 x 3/4 4 7 G120214 WASHER, Lock, 5/16 4 8 38902 BALL, Handle 1 9 32845-2 FITTING, Elbow, 3/4 JIC x 3/4-16 O-ring, 90° 1 10 34128-2 FITTING, Elbow, 3/4 x 3/4, 90° 1 11 42827-4 HOSE, 1/2 x 85 (Tank) 1 12 44666-1 HOSE, 1/2 x 68 (Power Beyond) 1 13 G271506 NUT, Hex, 7/16-20 1 14 43635 BOOT 1 1 15 6147-4 COUPLER, Female 4 1 16 36240-9 SPIRAL BAND, Plastic, Red, 1" 1 36240-10 SPIRAL BAND, Plastic, Green, 1" 1 17 3636-8 HOSE, 3/8 x 44" 1 36240-5 SPIRAL BAND, Plastic, Red, 5/8 1 36240-6 SPIRAL BAND, Plastic, Red, 5/8 1 1 36240-7 SPIRAL BAND, Plastic, Green, 5/8 1 19 | 2 | G180132 | | 2 |
| 5 G9413534 NUT, Lock, 3/8-16 2 6 G180077 SCREW, Cap, 5/16-18 x 3/4 4 7 G120214 WASHER, Lock, 5/16 4 8 38902 BALL, Handle 1 9 32845-2 FITTING, Elbow, 3/4 JIC x 3/4-16 O-ring, 90° 1 10 34128-2 FITTING, Elbow, 3/4 X 3/4, 90° 1 11 42827-4 HOSE, 1/2 x 85 (Tank) 1 12 44666-1 HOSE, 1/2 x 85 (Tank) 1 13 G271506 NUT, Hex, 7/16-20 1 14 43635 BOOT 1 1 14 43635 BOOT 1 1 15 6147-4 COUPLER, Female 4 1 16 36240-9 SPIRAL BAND, Plastic, Red, 1" 1 36240-11 SPIRAL BAND, Plastic, Green, 1" 1 17 3636-8 HOSE, 3/8 x 44" 4 1 36240-5 SPIRAL BAND, Plastic, Green, 1" 1 18 36240-6 SPIRAL BAND, Plastic, Green, 5/8 1 1 36240-6 SPIRAL BAND, Plastic, Red, 5/8 1 | | 43517 | HANDLE, Standard | |
| 6 G180077 SCREW, Cap, 5/16-18 x 3/4 4 7 G120214 WASHER, Lock, 5/16 4 8 38902 BALL, Handle 1 9 32845-2 FITTING, Elbow, 3/4 JIC x 3/4-16 O-ring, 90° 1 10 34128-2 FITTING, Elbow, 3/4 x 3/4, 90° 1 11 42827-4 HOSE, 1/2 x 85 (Tank) 1 12 44666-1 HOSE, 1/2 x 86 (Power Beyond) 1 13 G271506 NUT, Hex, 7/16-20 1 14 43635 BOOT 1 15 6147-4 COUPLER, Female 4 16 36240-9 SPIRAL BAND, Plastic, Blue, 1" 1 36240-10 SPIRAL BAND, Plastic, Green, 1" 1 36240-12 SPIRAL BAND, Plastic, Green, 1" 1 36240-5 SPIRAL BAND, Plastic, Green, 1" 4 18 36240-6 SPIRAL BAND, Plastic, Green, 5/8 1 36240-6 SPIRAL BAND, Plastic, Green, 5/8 1 1 36240-7 SPIRAL BAND, Plastic, Green, 5/8 <t< td=""><td></td><td>43451</td><td></td><td></td></t<> | | 43451 | | |
| 8 38902 BALL, Handle 1 9 32845-2 FITTING, Elbow, 3/4 JIC x 3/4-16 O-ring, 90° 1 10 34128-2 FITTING, Elbow, 3/4 X 3/4, 90° 1 11 42827-4 HOSE, 1/2 x 85 (Tank) 1 12 44666-1 HOSE, 1/2 x 85 (Tank) 1 13 G271506 NUT, Hex, 7/16-20 1 14 43635 BOOT 1 15 6147-4 COUPLER, Female 4 16 36240-9 SPIRAL BAND, Plastic, Red, 1" 1 36240-10 SPIRAL BAND, Plastic, Red, 1" 1 1 36240-11 SPIRAL BAND, Plastic, Green, 1" 1 1 36240-12 SPIRAL BAND, Plastic, Green, 1" 1 1 36240-5 SPIRAL BAND, Plastic, Blue, 5/8 1 1 36240-6 SPIRAL BAND, Plastic, Green, 5/8 1 1 36240-7 SPIRAL BAND, Plastic, Green, 5/8 1 1 36240-8 SPIRAL BAND, Plastic, Green, 5/8 1 1 36240-7 | 5 | G9413534 | NUT, Lock, 3/8-16 | 2 |
| 8 38902 BALL, Handle 1 9 32845-2 FITTING, Elbow, 3/4 JIC x 3/4-16 O-ring, 90° 1 10 34128-2 FITTING, Elbow, 3/4 X 3/4, 90° 1 11 42827-4 HOSE, 1/2 x 85 (Tank) 1 12 44666-1 HOSE, 1/2 x 85 (Tank) 1 13 G271506 NUT, Hex, 7/16-20 1 14 43635 BOOT 1 15 6147-4 COUPLER, Female 4 16 36240-9 SPIRAL BAND, Plastic, Red, 1" 1 36240-10 SPIRAL BAND, Plastic, Red, 1" 1 1 36240-11 SPIRAL BAND, Plastic, Green, 1" 1 1 36240-12 SPIRAL BAND, Plastic, Green, 1" 1 1 36240-5 SPIRAL BAND, Plastic, Blue, 5/8 1 1 36240-6 SPIRAL BAND, Plastic, Green, 5/8 1 1 36240-7 SPIRAL BAND, Plastic, Green, 5/8 1 1 36240-8 SPIRAL BAND, Plastic, Green, 5/8 1 1 36240-7 | 6 | G180077 | | 4 |
| 9 32845-2 FITTING, Elbow, 3/4 JIC x 3/4-16 O-ring, 90° 1 10 34128-2 FITTING, Elbow, 3/4 x 3/4, 90° 1 11 42827-4 HOSE, 1/2 x 85 (Tank) 1 12 44666-1 HOSE, 1/2 x 68 (Power Beyond) 1 13 G271506 NUT, Hex, 7/16-20 1 14 43635 BOOT 1 15 6147-4 COUPLER, Female 4 16 36240-9 SPIRAL BAND, Plastic, Blue, 1" 1 36240-10 SPIRAL BAND, Plastic, Creen, 1" 1 36240-12 SPIRAL BAND, Plastic, Green, 1" 1 36240-12 SPIRAL BAND, Plastic, Blue, 5/8 1 36240-6 SPIRAL BAND, Plastic, Red, 5/8 1 36240-7 SPIRAL BAND, Plastic, Green, 5/8 1 36240-8 SPIRAL BAND, Plastic, Green, 5/8 1 36240-7 SPIRAL BAND, Plastic, Green, 5/8 1 36240-8 SPIRAL BAND, Plastic, Green, 5/8 1 36240-7 SPIRAL BAND, Plastic, Green, 5/8 1 20 | 7 | G120214 | WASHER, Lock, 5/16 | 4 |
| 10 34128-2 FITTING, Elbow, 3/4 x 3/4, 90° 1 11 42827-4 HOSE, 1/2 x 85 (Tank) 1 12 44666-1 HOSE, 1/2 x 68 (Power Beyond) 1 13 G271506 NUT, Hex, 7/16-20 1 14 43635 BOOT 1 15 6147-4 COUPLER, Female 4 16 36240-9 SPIRAL BAND, Plastic, Red, 1" 1 36240-10 SPIRAL BAND, Plastic, Red, 1" 1 36240-12 SPIRAL BAND, Plastic, Green, 1" 1 17 3636-8 HOSE, 3/8 x 44" 4 18 36240-6 SPIRAL BAND, Plastic, Green, 1" 1 17 3636-8 HOSE, 3/8 x 44" 4 18 36240-6 SPIRAL BAND, Plastic, Red, 5/8 1 36240-7 SPIRAL BAND, Plastic, Green, 5/8 1 36240-8 SPIRAL BAND, Plastic, Green, 5/8 1 19 6137-4 COUPLER, Male 4 20 43453 DECAL, Single Handle Control 1 | 8 | 38902 | BALL, Handle | 1 |
| 11 42827-4 HOSE, 1/2 x 85 (Tank) 1 12 44666-1 HOSE, 1/2 x 68 (Power Beyond) 1 13 G271506 NUT, Hex, 7/16-20 1 14 43635 BOOT 1 15 6147-4 COUPLER, Female 4 16 36240-9 SPIRAL BAND, Plastic, Blue, 1" 1 36240-10 SPIRAL BAND, Plastic, Crelow, 1" 1 36240-12 SPIRAL BAND, Plastic, Crelow, 1" 1 36240-12 SPIRAL BAND, Plastic, Green, 1" 1 36240-5 SPIRAL BAND, Plastic, Blue, 5/8 1 36240-6 SPIRAL BAND, Plastic, Red, 5/8 1 36240-7 SPIRAL BAND, Plastic, Green, 5/8 1 36240-8 SPIRAL BAND, Plastic, Green, 5/8 1 36240-7 SPIRAL BAND, Plastic, Green, 5/8 1 19 6137-4 COUPLER, Male 4 20 43453 DECAL, Single Handle Control 1 21 8137-1 STRAP, Adjustable 3 22 39280-7 FITTING, Adapter, 3/4-16 O-ring x 3/8 NPT 4 23 4345 | | 32845-2 | | 1 |
| 12 44666-1 HOSE, 1/2 x 68 (Power Beyond) 1 13 G271506 NUT, Hex, 7/16-20 1 14 43635 BOOT 1 15 6147-4 COUPLER, Female 4 16 36240-9 SPIRAL BAND, Plastic, Blue, 1" 1 36240-10 SPIRAL BAND, Plastic, Red, 1" 1 36240-11 SPIRAL BAND, Plastic, Green, 1" 1 36240-12 SPIRAL BAND, Plastic, Green, 1" 1 36240-12 SPIRAL BAND, Plastic, Green, 1" 1 17 3636-8 HOSE, 3/8 x 44" 4 18 36240-6 SPIRAL BAND, Plastic, Red, 5/8 1 36240-7 SPIRAL BAND, Plastic, Green, 5/8 1 1 36240-8 SPIRAL BAND, Plastic, Green, 5/8 1 1 36240-7 SPIRAL BAND, Plastic, Green, 5/8 1 1 19 6137-4 COUPLER, Male 4 1 20 43453 DECAL, Single Handle Control 1 1 21 8137-1 STRAP, Adjus | 10 | 34128-2 | FITTING, Elbow, 3/4 x 3/4, 90° | 1 |
| 13 G271506 NUT, Hex, 7/16-20 1 14 43635 BOOT 1 15 6147-4 COUPLER, Female 4 16 36240-9 SPIRAL BAND, Plastic, Blue, 1" 1 36240-10 SPIRAL BAND, Plastic, Red, 1" 1 36240-11 SPIRAL BAND, Plastic, Yellow, 1" 1 36240-12 SPIRAL BAND, Plastic, Green, 1" 1 17 36336-8 HOSE, 3/8 x 44" 4 18 36240-5 SPIRAL BAND, Plastic, Blue, 5/8 1 36240-6 SPIRAL BAND, Plastic, Red, 5/8 1 36240-7 SPIRAL BAND, Plastic, Green, 5/8 1 36240-8 SPIRAL BAND, Plastic, Green, 5/8 1 36240-7 SPIRAL BAND, Plastic, Green, 5/8 1 36240-8 SPIRAL BAND, Plastic, Green, 5/8 1 36240-7 SPIRAL BAND, Plastic, Green, 5/8 1 19 6137-4 COUPLER, Male 4 20 43453 DECAL, Single Handle Control 1 21 8137-1 STRAP, Adjustable 3 22 39280-7 FITTING, Adapt | | 42827-4 | HOSE, 1/2 x 85 (Tank) | 1 |
| 14 43635 BOOT 1 15 6147-4 COUPLER, Female 4 16 36240-9 SPIRAL BAND, Plastic, Blue, 1" 1 36240-10 SPIRAL BAND, Plastic, Red, 1" 1 36240-11 SPIRAL BAND, Plastic, Red, 1" 1 36240-12 SPIRAL BAND, Plastic, Green, 1" 1 17 36336-8 HOSE, 3/8 x 44" 4 18 36240-5 SPIRAL BAND, Plastic, Blue, 5/8 1 36240-6 SPIRAL BAND, Plastic, Red, 5/8 1 36240-7 SPIRAL BAND, Plastic, Green, 5/8 1 36240-8 SPIRAL BAND, Plastic, Green, 5/8 1 36240-7 SPIRAL BAND, Plastic, Green, 5/8 1 36240-8 SPIRAL BAND, Plastic, Green, 5/8 1 19 6137-4 COUPLER, Male 4 20 43453 DECAL, Single Handle Control 1 21 8137-1 STRAP, Adjustable 3 22 39280-7 FITTING, Adapter, 3/4-16 O-ring x 3/8 NPT 4 23 43450 PLATE, Valve Mounting 1 24 44635 | | 44666-1 | HOSE, 1/2 x 68 (Power Beyond) | 1 |
| 15 6147-4 COUPLER, Female 4 16 36240-9 SPIRAL BAND, Plastic, Blue, 1" 1 36240-10 SPIRAL BAND, Plastic, Red, 1" 1 36240-11 SPIRAL BAND, Plastic, Yellow, 1" 1 36240-12 SPIRAL BAND, Plastic, Yellow, 1" 1 36240-12 SPIRAL BAND, Plastic, Green, 1" 1 17 3636-8 HOSE, 3/8 x 44" 4 18 36240-5 SPIRAL BAND, Plastic, Blue, 5/8 1 36240-6 SPIRAL BAND, Plastic, Green, 5/8 1 36240-7 SPIRAL BAND, Plastic, Green, 5/8 1 36240-8 SPIRAL BAND, Plastic, Green, 5/8 1 19 6137-4 COUPLER, Male 4 20 43453 DECAL, Single Handle Control 1 21 8137-1 STRAP, Adjustable 3 3 22 39280-7 FITTING, Adapter, 3/4-16 O-ring x 3/8 NPT 4 23 43450 PLATE, Valve Mounting 1 24 44635 BRACKET, Valve Mounting 1 | | G271506 | NUT, Hex, 7/16-20 | 1 |
| 16 36240-9 SPIRAL BAND, Plastic, Blue, 1" 1 36240-10 SPIRAL BAND, Plastic, Red, 1" 1 36240-11 SPIRAL BAND, Plastic, Yellow, 1" 1 36240-12 SPIRAL BAND, Plastic, Green, 1" 1 17 36336-8 HOSE, 3/8 x 44" 4 18 36240-5 SPIRAL BAND, Plastic, Blue, 5/8 1 36240-6 SPIRAL BAND, Plastic, Red, 5/8 1 36240-7 SPIRAL BAND, Plastic, Red, 5/8 1 36240-7 SPIRAL BAND, Plastic, Green, 5/8 1 36240-7 SPIRAL BAND, Plastic, Green, 5/8 1 36240-8 SPIRAL BAND, Plastic, Green, 5/8 1 36240-8 SPIRAL BAND, Plastic, Green, 5/8 1 19 6137-4 COUPLER, Male 4 20 43453 DECAL, Single Handle Control 1 21 8137-1 STRAP, Adjustable 3 22 39280-7 FITTING, Adapter, 3/4-16 O-ring x 3/8 NPT 4 23 43450 PLATE, Valve Mounting 1 24 44665-1 FITTING, Adapter, 3/4 JIC x 22MM-1.5MM 1 | 14 | 43635 | BOOT | 1 |
| 36240-10 SPIRAL BAND, Plastic, Red, 1" 1 36240-11 SPIRAL BAND, Plastic, Yellow, 1" 1 36240-12 SPIRAL BAND, Plastic, Green, 1" 1 17 36336-8 HOSE, 3/8 x 44" 4 18 36240-5 SPIRAL BAND, Plastic, Blue, 5/8 1 36240-6 SPIRAL BAND, Plastic, Red, 5/8 1 36240-7 SPIRAL BAND, Plastic, Green, 5/8 1 36240-8 SPIRAL BAND, Plastic, Green, 5/8 1 19 6137-4 COUPLER, Male 4 20 43453 DECAL, Single Handle Control 1 21 8137-1 STRAP, Adjustable 3 22 39280-7 FITTING, Adapter, 3/4-16 O-ring x 3/8 NPT 4 23 43450 PLATE, Valve Mounting 1 24 44635 BRACKET, Valve Mounting 1 25 | 15 | 6147-4 | COUPLER, Female | 4 |
| 36240-11 SPIRAL BAND, Plastic, Yellow, 1" 1 36240-12 SPIRAL BAND, Plastic, Green, 1" 1 17 36336-8 HOSE, 3/8 x 44" 4 18 36240-5 SPIRAL BAND, Plastic, Blue, 5/8 1 36240-6 SPIRAL BAND, Plastic, Red, 5/8 1 36240-7 36240-7 SPIRAL BAND, Plastic, Creen, 5/8 1 36240-8 SPIRAL BAND, Plastic, Green, 5/8 1 36240-8 SPIRAL BAND, Plastic, Green, 5/8 1 19 6137-4 COUPLER, Male 4 20 43453 DECAL, Single Handle Control 1 21 8137-1 STRAP, Adjustable 3 22 39280-7 FITTING, Adapter, 3/4-16 O-ring x 3/8 NPT 4 23 43450 PLATE, Valve Mounting 1 24 44635 BRACKET, Valve Mounting 1 25 44667-1 FITTING, Adapter, 3/4 JIC x 22MM-1.5MM 1 26 44634 FLOW BOLT, 22MM-1.5MM x 9/16 1 27 42827-3 HOSE, 1/2 x 73 (Press | 16 | 36240-9 | SPIRAL BAND, Plastic, Blue, 1" | 1 |
| 36240-12 SPIRAL BAND, Plastic, Green, 1" 1 17 36336-8 HOSE, 3/8 x 44" 4 18 36240-5 SPIRAL BAND, Plastic, Blue, 5/8 1 36240-6 SPIRAL BAND, Plastic, Red, 5/8 1 36240-7 SPIRAL BAND, Plastic, Red, 5/8 1 36240-8 SPIRAL BAND, Plastic, Green, 5/8 1 19 6137-4 COUPLER, Male 4 20 43453 DECAL, Single Handle Control 1 21 8137-1 STRAP, Adjustable 3 22 39280-7 FITTING, Adapter, 3/4-16 O-ring x 3/8 NPT 4 23 43450 PLATE, Valve Mounting 1 24 44635 BRACKET, Valve Mounting 1 25 44667-1 FITTING, Adapter, 3/4 JIC x 22MM-1.5MM 1 26 44634 FLOW BOLT, 22MM-1.5MM x 9/16 1 27 42827-3 HOSE, 1/2 x 73 (Pressure) 1 28 G180188 SCREW, Cap, 1/2-13 x 2-3/4 2 29 G120396 WASHER, Flat, 1/2 | | 36240-10 | SPIRAL BAND, Plastic, Red, 1" | 1 |
| 17 36336-8 HOSE, 3/8 x 44" 4 18 36240-5 SPIRAL BAND, Plastic, Blue, 5/8 1 36240-6 SPIRAL BAND, Plastic, Red, 5/8 1 36240-7 SPIRAL BAND, Plastic, Yellow, 5/8 1 36240-8 SPIRAL BAND, Plastic, Green, 5/8 1 19 6137-4 COUPLER, Male 4 20 43453 DECAL, Single Handle Control 1 21 8137-1 STRAP, Adjustable 3 22 39280-7 FITTING, Adapter, 3/4-16 O-ring x 3/8 NPT 4 23 43450 PLATE, Valve Mounting 1 24 44635 BRACKET, Valve Mounting 1 25 44667-1 FITTING, Adapter, 3/4 JIC x 22MM-1.5MM 1 26 44634 FLOW BOLT, 22MM-1.5MM x 9/16 1 27 42827-3 HOSE, 1/2 x 73 (Pressure) 1 28 G180188 SCREW, Cap, 1/2-13 x 2-3/4 2 29 G120396 WASHER, Flat, 1/2 2 30 G9414074 NUT, Lock, 1/2-13 2 | | 36240-11 | SPIRAL BAND, Plastic, Yellow, 1" | 1 |
| 18 36240-5 SPIRAL BAND, Plastic, Blue, 5/8 1 36240-6 SPIRAL BAND, Plastic, Red, 5/8 1 36240-7 SPIRAL BAND, Plastic, Yellow, 5/8 1 36240-8 SPIRAL BAND, Plastic, Green, 5/8 1 19 6137-4 COUPLER, Male 4 20 43453 DECAL, Single Handle Control 1 21 8137-1 STRAP, Adjustable 3 22 39280-7 FITTING, Adapter, 3/4-16 O-ring x 3/8 NPT 4 23 43450 PLATE, Valve Mounting 1 24 44635 BRACKET, Valve Mounting 1 25 44667-1 FITTING, Adapter, 3/4 JIC x 22MM-1.5MM 1 26 44634 FLOW BOLT, 22MM-1.5MM x 9/16 1 27 42827-3 HOSE, 1/2 x 73 (Pressure) 1 28 G180188 SCREW, Cap, 1/2-13 x 2-3/4 2 29 G120396 WASHER, Flat, 1/2 2 30 G9414074 NUT, Lock, 1/2-13 2 | | 36240-12 | SPIRAL BAND, Plastic, Green, 1" | 1 |
| 36240-6 SPIRAL BAND, Plastic, Red, 5/8 1 36240-7 SPIRAL BAND, Plastic, Yellow, 5/8 1 36240-8 SPIRAL BAND, Plastic, Green, 5/8 1 19 6137-4 COUPLER, Male 4 20 43453 DECAL, Single Handle Control 1 21 8137-1 STRAP, Adjustable 3 22 39280-7 FITTING, Adapter, 3/4-16 O-ring x 3/8 NPT 4 23 43450 PLATE, Valve Mounting 1 24 44635 BRACKET, Valve Mounting 1 25 44667-1 FITTING, Adapter, 3/4 JIC x 22MM-1.5MM 1 26 44634 FLOW BOLT, 22MM-1.5MM x 9/16 1 27 42827-3 HOSE, 1/2 x 73 (Pressure) 1 28 G180188 SCREW, Cap, 1/2-13 x 2-3/4 2 29 G120396 WASHER, Flat, 1/2 2 30 G9414074 NUT, Lock, 1/2-13 2 | 17 | 36336-8 | HOSE, 3/8 x 44" | 4 |
| 36240-7 SPIRAL BAND, Plastic, Yellow, 5/8 1 36240-8 SPIRAL BAND, Plastic, Green, 5/8 1 19 6137-4 COUPLER, Male 4 20 43453 DECAL, Single Handle Control 1 21 8137-1 STRAP, Adjustable 3 22 39280-7 FITTING, Adapter, 3/4-16 O-ring x 3/8 NPT 4 23 43450 PLATE, Valve Mounting 1 24 44635 BRACKET, Valve Mounting 1 25 44667-1 FITTING, Adapter, 3/4 JIC x 22MM-1.5MM 1 26 44634 FLOW BOLT, 22MM-1.5MM x 9/16 1 27 42827-3 HOSE, 1/2 x 73 (Pressure) 1 28 G180188 SCREW, Cap, 1/2-13 x 2-3/4 2 29 G120396 WASHER, Flat, 1/2 2 30 G9414074 NUT, Lock, 1/2-13 2 | 18 | 36240-5 | SPIRAL BAND, Plastic, Blue, 5/8 | 1 |
| 36240-8 SPIRAL BAND, Plastic, Green, 5/8 1 19 6137-4 COUPLER, Male 4 20 43453 DECAL, Single Handle Control 1 21 8137-1 STRAP, Adjustable 3 22 39280-7 FITTING, Adapter, 3/4-16 O-ring x 3/8 NPT 4 23 43450 PLATE, Valve Mounting 1 24 44635 BRACKET, Valve Mounting 1 25 44667-1 FITTING, Adapter, 3/4 JIC x 22MM-1.5MM 1 26 44634 FLOW BOLT, 22MM-1.5MM x 9/16 1 27 42827-3 HOSE, 1/2 x 73 (Pressure) 1 28 G180188 SCREW, Cap, 1/2-13 x 2-3/4 2 29 G120396 WASHER, Flat, 1/2 2 30 G9414074 NUT, Lock, 1/2-13 2 | | 36240-6 | SPIRAL BAND, Plastic, Red, 5/8 | 1 |
| 19 6137-4 COUPLER, Male 4 20 43453 DECAL, Single Handle Control 1 21 8137-1 STRAP, Adjustable 3 22 39280-7 FITTING, Adapter, 3/4-16 O-ring x 3/8 NPT 4 23 43450 PLATE, Valve Mounting 1 24 44635 BRACKET, Valve Mounting 1 25 44667-1 FITTING, Adapter, 3/4 JIC x 22MM-1.5MM 1 26 44634 FLOW BOLT, 22MM-1.5MM x 9/16 1 27 42827-3 HOSE, 1/2 x 73 (Pressure) 1 28 G180188 SCREW, Cap, 1/2-13 x 2-3/4 2 29 G120396 WASHER, Flat, 1/2 2 30 G9414074 NUT, Lock, 1/2-13 2 | | 36240-7 | SPIRAL BAND, Plastic, Yellow, 5/8 | 1 |
| 20 43453 DECAL, Single Handle Control 1 21 8137-1 STRAP, Adjustable 3 22 39280-7 FITTING, Adapter, 3/4-16 O-ring x 3/8 NPT 4 23 43450 PLATE, Valve Mounting 1 24 44635 BRACKET, Valve Mounting 1 25 44667-1 FITTING, Adapter, 3/4 JIC x 22MM-1.5MM 1 26 44634 FLOW BOLT, 22MM-1.5MM x 9/16 1 27 42827-3 HOSE, 1/2 x 73 (Pressure) 1 28 G180188 SCREW, Cap, 1/2-13 x 2-3/4 2 29 G120396 WASHER, Flat, 1/2 2 30 G9414074 NUT, Lock, 1/2-13 2 | | 36240-8 | SPIRAL BAND, Plastic, Green, 5/8 | 1 |
| 21 8137-1 STRAP, Adjustable 3 22 39280-7 FITTING, Adapter, 3/4-16 O-ring x 3/8 NPT 4 23 43450 PLATE, Valve Mounting 1 24 44635 BRACKET, Valve Mounting 1 25 44667-1 FITTING, Adapter, 3/4 JIC x 22MM-1.5MM 1 26 44634 FLOW BOLT, 22MM-1.5MM x 9/16 1 27 42827-3 HOSE, 1/2 x 73 (Pressure) 1 28 G180188 SCREW, Cap, 1/2-13 x 2-3/4 2 29 G120396 WASHER, Flat, 1/2 2 30 G9414074 NUT, Lock, 1/2-13 2 | 19 | 6137-4 | COUPLER, Male | 4 |
| 22 39280-7 FITTING, Adapter, 3/4-16 O-ring x 3/8 NPT 4 23 43450 PLATE, Valve Mounting 1 24 44635 BRACKET, Valve Mounting 1 25 44667-1 FITTING, Adapter, 3/4 JIC x 22MM-1.5MM 1 26 44634 FLOW BOLT, 22MM-1.5MM x 9/16 1 27 42827-3 HOSE, 1/2 x 73 (Pressure) 1 28 G180188 SCREW, Cap, 1/2-13 x 2-3/4 2 29 G120396 WASHER, Flat, 1/2 2 30 G9414074 NUT, Lock, 1/2-13 2 | 20 | 43453 | DECAL, Single Handle Control | 1 |
| 23 43450 PLATE, Valve Mounting 1 24 44635 BRACKET, Valve Mounting 1 25 44667-1 FITTING, Adapter, 3/4 JIC x 22MM-1.5MM 1 26 44634 FLOW BOLT, 22MM-1.5MM x 9/16 1 27 42827-3 HOSE, 1/2 x 73 (Pressure) 1 28 G180188 SCREW, Cap, 1/2-13 x 2-3/4 2 29 G120396 WASHER, Flat, 1/2 2 30 G9414074 NUT, Lock, 1/2-13 2 | | 8137-1 | | 3 |
| 24 44635 BRACKET, Valve Mounting 1 25 44667-1 FITTING, Adapter, 3/4 JIC x 22MM-1.5MM 1 26 44634 FLOW BOLT, 22MM-1.5MM x 9/16 1 27 42827-3 HOSE, 1/2 x 73 (Pressure) 1 28 G180188 SCREW, Cap, 1/2-13 x 2-3/4 2 29 G120396 WASHER, Flat, 1/2 2 30 G9414074 NUT, Lock, 1/2-13 2 | 22 | 39280-7 | | 4 |
| 25 44667-1 FITTING, Adapter, 3/4 JIC x 22MM-1.5MM 1 26 44634 FLOW BOLT, 22MM-1.5MM x 9/16 1 27 42827-3 HOSE, 1/2 x 73 (Pressure) 1 28 G180188 SCREW, Cap, 1/2-13 x 2-3/4 2 29 G120396 WASHER, Flat, 1/2 2 30 G9414074 NUT, Lock, 1/2-13 2 | 23 | 43450 | PLATE, Valve Mounting | 1 |
| 26 44634 FLOW BOLT, 22MM-1.5MM x 9/16 1 27 42827-3 HOSE, 1/2 x 73 (Pressure) 1 28 G180188 SCREW, Cap, 1/2-13 x 2-3/4 2 29 G120396 WASHER, Flat, 1/2 2 30 G9414074 NUT, Lock, 1/2-13 2 | 24 | 44635 | BRACKET, Valve Mounting | 1 |
| 2742827-3HOSE, 1/2 x 73 (Pressure)128G180188SCREW, Cap, 1/2-13 x 2-3/4229G120396WASHER, Flat, 1/2230G9414074NUT, Lock, 1/2-132 | 25 | 44667-1 | FITTING, Adapter, 3/4 JIC x 22MM-1.5MM | 1 |
| 28 G180188 SCREW, Cap, 1/2-13 x 2-3/4 2 29 G120396 WASHER, Flat, 1/2 2 30 G9414074 NUT, Lock, 1/2-13 2 | 26 | 44634 | FLOW BOLT, 22MM-1.5MM x 9/16 | 1 |
| 29 G120396 WASHER, Flat, 1/2 2 30 G9414074 NUT, Lock, 1/2-13 2 | 27 | 42827-3 | HOSE, 1/2 x 73 (Pressure) | |
| <u>30 G9414074 NUT, Lock, 1/2-13 2</u> | 28 | G180188 | SCREW, Cap, 1/2-13 x 2-3/4 | 2 |
| | 29 | G120396 | WASHER, Flat, 1/2 | 2 |
| | 30 | G9414074 | NUT, Lock, 1/2-13 | 2 |
| | 31 | 32845-5 | FITTING, Elbow, 9/16 O-ring x 3/4 JIC, 90° | 1 |

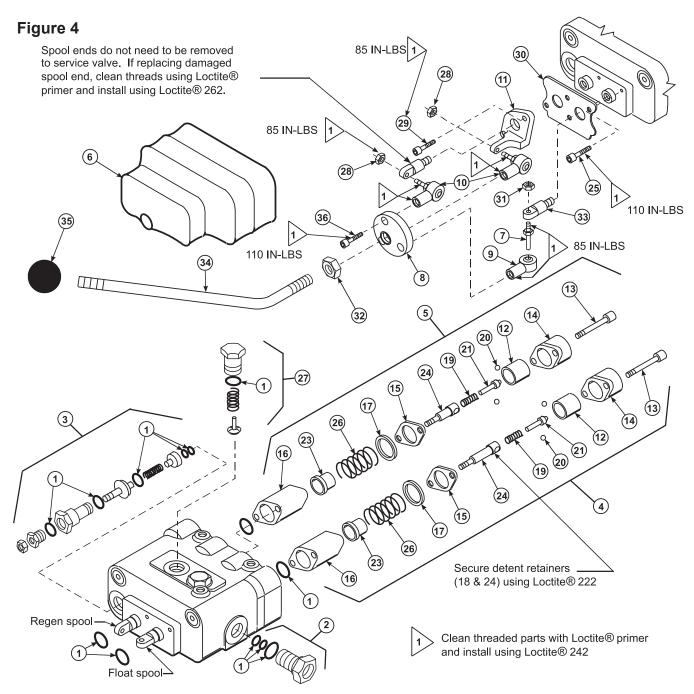


2-6395 2-6972

PARTS LIST – PRINCE LVR VALVE

| ltem | Part No. | Description | Qty. |
|------|----------------|--|------|
| 1 | 43633 | SEAL KIT | 1 |
| 2 | 43636 | POWER BEYOND SLEEVE | 1 |
| 3 | 43637-1 | RELIEF VALVE (3000 PSI) | 1 |
| 4 | 43638 | FLOAT KIT, (Includes 13, 14, 15, 16, 17, 18, 19, 20, 21, 22, 23, and 26) | 1 |
| 5 | 43639 | REGEN KIT, (Includes items 12, 13, 14, 15, 16, 17, 19, 20, 21, 24, and 26) | 1 |
| 6 | 43635 | BOOT, Rubber, Valve Handle | 1 |
| 7 | 51076 | STUD, Spool | 1 |
| 8 | 51078 | ADAPTER PLATE | 1 |
| 9 | 38900-4 | ROD END | 1 |
| 10 | 51075 | ROD END, Assembly | 2 |
| 11 | 51079 | CLEVIS | 1 |
| 14 | 44476-2 | END CAP (Manufacturer's part number (HC-V-AA26) stamped on end cap | |
| | identifies val | ve and relief setting) | 2 |
| 25 | 44743-5 | SCREW, Cap,Socket Head, 1/4-20 x 1/2" | 2 |
| 26 | 44460 | PLUG, Load Check | 2 |
| 28 | 41836-2 | NUT, Hex, 5/16" | 3 |
| 29 | 44743-3 | SCREW, Cap, Socket Head, 1/4-20 x 7/8" | 2 |
| 30 | 51080 | PLATE | 1 |
| 31 | 51081 | WASHER, Shim, 5/16" | 1 |
| 32 | G271506 | NUT, Hex, 7/16-20 | 1 |
| 33 | 51077 | END, Spool | 2 |
| 34 | 43517 | HANDLE, Valve, Standard | 1 |
| 35 | 38902 | BALL, Handle | 1 |
| 36 | 44743-4 | SCREW, Cap, Socket Head, 5/16-24 x 3/4" | 3 |
| 37 | G120383 | WASHER, Lock, 7/16" | 1 |

NOTE: Individual items not listed in repair parts listing are not available separately.



2-6395 2-6972

GENERAL TORQUE SPECIFICATIONS

USE THE FOLLOWING TORQUES WHEN SPECIAL TORQUES ARE NOT GIVEN

Standard American and Metric Cap Screws

| AMERICAN STANDARD CAP SCREWS | | | | | | | | | METRIC CAP SCREWS | | | | | | | | |
|------------------------------|----------|------|------|------|--------|--------------|-----------------------|-----------|--|--------|----------|---------|----------|---------|--------|-------|------|
| SAE Grade | 5 | | | 8 | | Metric Class | 8.8 | | | 10.9 | | | | | | | |
| Typ. Head Markings | | | | | | | Typ. Head Markings | | | | | | | | | | |
| Cap Screw | V TORQUE | | | | TORQUE | | | Cap Screw | TORQUE | | | TORQUE | | | | | |
| Size | FT· | LBS | N | m | FT·I | BS | N | m | Size | FT· | LBS | N | m | FT·LBS | | N∙m | |
| Inches | MIN | MAX | MIN | MAX | MIN | MAX | MIN | MAX | Millimeters | MIN | MAX | MIN | MAX | MIN | MAX | MIN | MAX |
| 1/4 - 20 | 6.25 | 7.25 | 8.5 | 10 | 8.25 | 9.5 | 11 | 13 | M6 x 1.00 | 6 | 8 | 8 | 11 | 9 | 11 | 12 | 15 |
| 1/4 - 28 | 8 | 9 | 11 | 12 | 10.5 | 12 | 14 | 16 | M8 x 1.25 | 16 | 20 | 21.5 | 27 | 23 | 27 | 31 | 36.5 |
| 5/16 - 18 | 14 | 15 | 19 | 20 | 18.5 | 20 | 25 | 27 | M10 x 1.50 | 29 | 35 | 39 | 47 | 42 | 52 | 57 | 70 |
| 5/16 - 24 | 17.5 | 19 | 23 | 26 | 23 | 25 | 31 | 34 | M12 x 1.75 | 52 | 62 | 70 | 84 | 75 | 91 | 102 | 123 |
| 3/8 - 16 | 26 | 28 | 35 | 38 | 35 | 37 | 47.5 | 50 | M14 x 2.00 | 85 | 103 | 115 | 139 | 120 | 146 | 163 | 198 |
| 3/8 - 24 | 31 | 34 | 42 | 46 | 41 | 45 | 55.5 | 61 | M16 x 2.50 | 130 | 158 | 176 | 214 | 176 | 216 | 238 | 293 |
| 7/16 - 14 | 41 | 45 | 55.5 | 61 | 55 | 60 | 74.5 | 81 | M18 x 2.50 | 172 | 210 | 233 | 284 | 240 | 294 | 325 | 398 |
| 7/16 - 20 | 51 | 55 | 69 | 74.5 | 68 | 75 | 92 | 102 | M20 x 2.50 | 247 | 301 | 335 | 408 | 343 | 426 | 465 | 577 |
| 1/2 - 13 | 65 | 72 | 88 | 97.5 | 86 | 96 | 116 | 130 | M22 x 2.50 | 332 | 404 | 450 | 547 | 472 | 576 | 639 | 780 |
| 1/2 - 20 | 76 | 84 | 103 | 114 | 102 | 112 | 138 | 152 | M24 x 3.00 | 423 | 517 | 573 | 700 | 599 | 732 | 812 | 992 |
| 9/16 - 12 | 95 | 105 | 129 | 142 | 127 | 140 | 172 | 190 | M27 x 3.00 | 637 | 779 | 863 | 1055 | 898 | 1098 | 1217 | 1488 |
| 9/16 - 18 | 111 | 123 | 150 | 167 | 148 | 164 | 200 | 222 | M30 x 3.00 | 872 | 1066 | 1181 | 1444 | 1224 | 1496 | 1658 | 2027 |
| 5/8 - 11 | 126 | 139 | 171 | 188 | 168 | 185 | 228 | 251 | | | | | | | | | |
| 5/8 - 18 | 152 | 168 | 206 | 228 | 203 | 224 | 275 | 304 | NOTE | : Thes | se value | es appl | y to fas | steners | as rec | eived | |
| 3/4 - 10 | 238 | 262 | 322 | 355 | 318 | 350 | 431 | 474 | 1 | | r, dry o | | | | | | |
| 3/4 - 16 | 274 | 305 | 371 | 409 | 365 | 402 | 495 | 544 | 1 | | hey do | | | | | | |
| 7/8 - 9 | 350 | 386 | 474 | 523 | 466 | 515 | 631 | 698 | - | | - | | | - | | | |
| 7/8 - 14 | 407 | 448 | 551 | 607 | 543 | 597 | 736 | 809 | molysulphide greases or other extreme lubricants are | | | | | | | | |
| 1 - 8 | 537 | 592 | 728 | 802 | 716 | 790 | 970 | 1070 | used. | | | | | | | | |
| 1 - 14 | 670 | 740 | 908 | 1003 | 894 | 987 | 1211 | 1337 | | | | | | | | | |

37° JIC Fittings

| | | Assembl | y Torque | Tube | Swivel Nut | | | | | |
|------|----------------|------------|----------|---------------------------|--------------------------------------|--|--|--|--|--|
| Size | Thread Size | in.·lb. | ft.∙lb. | Connection F. F. F. T. | or Hose Connection F. F. F. T. | | | | | |
| -4 | 7/16 - 20 | 140 ± 10 | 12 ± 1 | 2 | 2 | | | | | |
| -5 | 1/2 - 20 | 180 ± 15 | 15 ± 1 | 2 | 2 | | | | | |
| -6 | 9/16 - 18 | 250 ± 15 | 21 ± 1 | 1 1/2 | 1 1/4 | | | | | |
| -8 | 3/4 - 16 | 550 ± 25 | 45 ± 5 | 1 1/2 | 1 | | | | | |
| -12 | 1 1/16 - 12 | 1000 ± 50 | 85 ± 5 | 1 1/4 | 1 | | | | | |
| -16 | 1 5/16 - 12 | 1450 ± 50 | 120 ± 5 | 1 | 1 | | | | | |
| -20 | 1 5/8 - 12 | 2000 ± 100 | 170 ± 10 | 1 | 1 | | | | | |
| -24 | 1 7/8 - 12 | 2400 ± 150 | 200 ± 15 | 1 | 1 | | | | | |
| -32 | 2 1/2 - 12 | 3200 ± 200 | 270 ± 20 | 1 | 1 | | | | | |

O-Ring Face Seal Tube/ Hose Swivel Nut

| Metric | | | Swivel | Swive | el Nut |
|--------|------|--------------|---------|-------|---------------------|
| Tube | Dash | Thread | Nut Hex | Tor | que |
| O.D. | Size | Size | Size | | |
| (mm) | | (in.) | (in.) | N∙m | lb _f ⋅ft |
| 5 | -3 | | | | |
| 6 | -4 | 9/16 - 18 | 11/16 | 16 | 12 |
| 8 | -5 | | | | |
| 10 | -6 | 11/16 - 16 | 13/16 | 24 | 18 |
| 12 | -8 | 13/16 - 16 | 15/16 | 50 | 37 |
| 16 | -10 | 1 - 14 | 1-1/8 | 69 | 51 |
| 20 | -12 | 1-3/16 - 12 | 1-3/8 | 102 | 75 |
| 22 | -14 | 1-3/16 - 12 | | 102 | 75 |
| 25 | -16 | 1-7/16 - 12 | 1-5/8 | 142 | 105 |
| 32 | -20 | 1-11/16 - 12 | 1-7/8 | 190 | 140 |
| 38 | -24 | 2 - 12 | 2-1/4 | 217 | 160 |
| 50.8 | -32 | | | | |

SAE O-Ring Fittings

| | | | - | | |
|------|-------------|------------|---------------|-------------|--|
| | Swivel Nut | Assemb | ly Torque | | |
| Size | or Hose | in.∙lb. | ft.·lb. | F. F. F. T. | |
| 2 | 5/16 - 24 | 90 ± 5 | 7.5 ± 0.5 | 1 ± .25 | |
| 3 | 3/8 - 24 | 170 ± 10 | 14 ± 1 | 1 ± .25 | |
| 4 | 7/16 - 20 | 220 ± 15 | 18 ± 1 | 1 ± .25 | |
| 5 | 1/2 - 20 | 260 ± 15 | 22 ± 1 | 1 ± .25 | |
| 6 | 9/16 - 18 | 320 ± 20 | 27 ± 2 | 1.5 ± .25 | |
| 8 | 3/4 - 16 | 570 ± 25 | 48 ± 2 | 1.5 ± .25 | |
| 10 | 7/8 - 14 | 1060 ±50 | 90 ± 5 | 1.5 ± .25 | |
| 12 | 1 1/16 - 12 | 1300 ± 50 | 110 ± 5 | 1.5 ± .25 | |
| 14 | 1 3/16 - 12 | 1750 ±75 | 145 ± 6 | 1.5 ± .25 | |
| 16 | 1 5/16 - 12 | 1920 ± 125 | 160 ± 6 | 1.5 ± .25 | |
| 20 | 1 5/8 - 12 | 2700 ± 150 | 225 ± 12 | 1.5 ± .25 | |
| 24 | 1 7/8 - 12 | 3000 ± 150 | 250 ± 12 | 1.5 ± .25 | |
| 32 | 2 1/2 - 12 | 3900 ± 200 | 325 ± 15 | 1.5 ± .25 | |

INSTALLATION INSTRUCTIONS