VCIN36GWS 36-INCH CUSTOM INSERT

PROFESSIONAL® SERIES











FEATURES & BENEFITS

- Revel in creative freedom with Professional® Series custom inserts that can blend in with cabinetry or make a bold statement
- ★- Equipped with the Thermador Connected Experience by Home Connect™
 - Powerfully Quiet® system accepts integral, inline, and remote blowers
 - Beautiful illumination with multi-level, vivid LED lights
 - Features automatic mode, delay shut-off, and check filter light

ACCESSORIES (OPTIONAL)

25 ft. Blower Connector Cable - EXTNCB25W

For use with the following inline and remote blowers: VTR1FZ, VTR2FZ, VTI1FZ, VTI2FZ

Roofplates

RFPLT600P - For use with 600 CFM remote blower VTR1FZ

RFPLT1000P - For use with 1000 CFM remote blower VTR2FZ

VCIN Trim Notes

NOTE: VCIN_GWS series custom insert models include hood trim pieces to complete the installation.

Remote Control Panel

REMCPW - Ability to vertically install on cabinetry or wall to control hood in a convenient location



GENERAL PROPERTIES

Features

Multi-Level LED Lights with Fading Transitions, Automatic Mode, Check Filter Reminder Light, Delay Shut-Off

Filter Reminder Light, Delay Shut-Off				
Operating Mode	Ducted			
Maximum CFM	Blower Sold Separately			
Number of Speed Settings	4-Stage			
Number of Lights	2			
Bulb Type	LED			
Light Lumens	100 – 150			
Light Color	3500 – 4000 °K			
Total Power of the Lamps	2.4 W			
Damper Included	Yes			
Grease Filter Material	Aluminum*			
Grease Filter Type	Commercial Style Baffle Filter			
Home Connect™ (Wi-Fi Enabled)	Yes			
TECHNICAL DETAILS				
Watts	See Chart on Page 3			
Current	See Chart on Page 3			
Volts	120 V			
Frequency	60 Hz			
Plug Type	Fixed Connection			
DIMENSIONS & WEIGHT				
Overall Appliance Dimensions (Width of Canopy Included) (HxWxD)	12 13/16 " x 33 3/4 " x 22"			
Minimum Distance Above Gas / Electric Cooking Surface	30" Electric / 30" Gas			
Diameter of Air Duct Top	10"			
Net Weight	54 lbs			

ACCESSORIES (REQUIRED)

Blower (Sold Separately)

Blower (Sola Separately)					
BLOWER OPTIONS					
Remote Blowers (Mounted to Roof or External Wall)	VTR1FZ - 600 CFM				
	VTR2FZ - 1000 CFM				
Inline Blowers (Mounted Between Kitchen and External Wall)	VTI1FZ - 600 CFM				
	VTI2FZ - 1000 CFM				
Integrated Blower (Mounted in Hood)	VTN2FZ - 1000 CFM				
WARRANTY					
Limited Warranty Parts and Labor	2 Year				

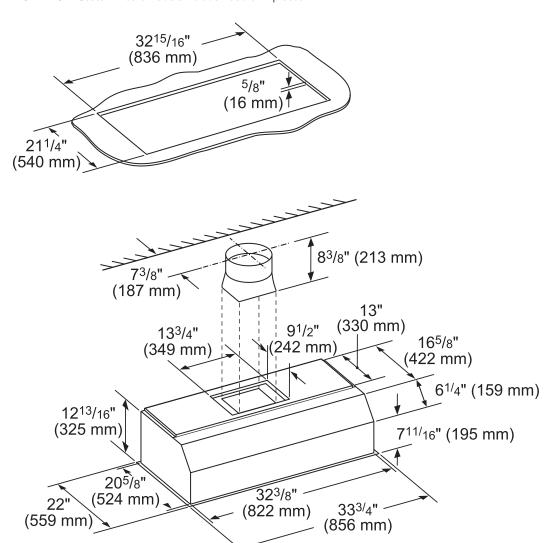
^{*}Transition to aluminum starting in Fall 2022

Page 1 of 5 5 / 22



HOOD DIMENSIONS

NOTE: VCIN Custom Insert models include hood trim pieces.



measurements in inches (mm)

Page 2 of 5 5 / 22

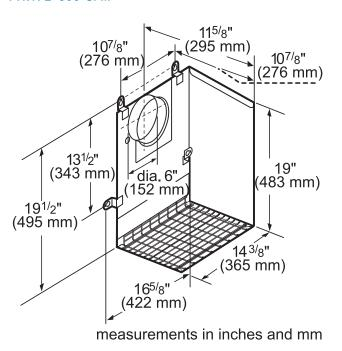


ELECTRIC LOAD (120V, 60HZ)

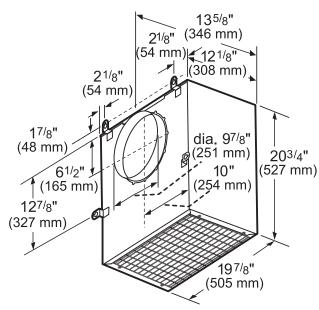
		Remote Blower		Inline Blower		Integrated Blower	
		VTR1FZ	VTR2FZ	VTI1FZ	VTI2FZ	VTN2FZ	
VCIN36GWS	Amps	5.7	10.3	5.7	10.3	8.7	
	Watts	684	1,236	684	1,236	1,044	

REMOTE BLOWERS (MOUNTED TO ROOF OR EXTERNAL WALL)

VTR1FZ-600 CFM



VTR2FZ-1000 CFM



measurements in inches and mm

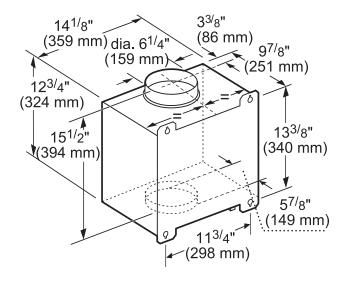
Page 3 of 5 5 / 22



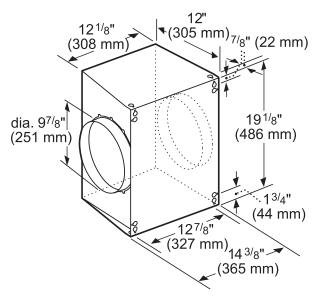
INLINE BLOWERS (MOUNTED BETWEEN KITCHEN AND EXTERNAL WALL)

VTI1FZ-600 CFM

VTI2FZ-1000 CFM



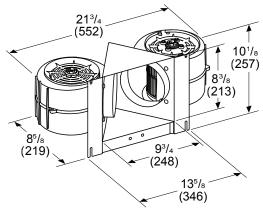
measurements in inches and mm



measurements in inches and mm

INTEGRATED BLOWERS (MOUNTED IN HOOD)

VTN2FZ-1000 CFM



Measurements in inches (mm)

HVI PERFORMANCE VALUES (CFM & SONES)

VCIN36GWS WITH BLOWER VTN2FZ								
	Pressure (in. H ² O)		Amps (@ 0.1 SP)		CFM		Sones	
Exhaust	High Speed	Working Speed	High Speed	Working Speed	High Speed	Working Speed	High Speed	Working Speed
Vertical	0.1	0.018	6.92	3.27	920	380	14.5	3.0

Page 4 of 5 5 / 22

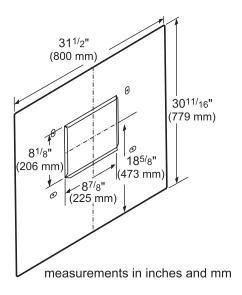
VCIN36GWS 36-INCH CUSTOM INSERT

PROFESSIONAL® SERIES

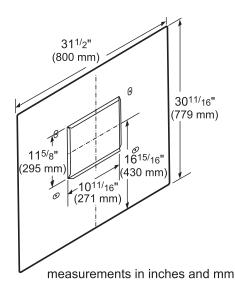


REMOTE BLOWER ACCESSORIES

ROOFPLATE-RFPLT600P



ROOFPLATE-RFPLT1000P



EXTNCB25W

For use with the following Inline and Remote Blowers: VTR1FZ, VTR2FZ, VTI1FZ, VTI2FZ

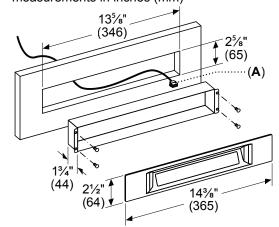
OPTIONAL ACCESSORIES

REMOTE CONTROL PANEL REMCPW



Convenience at your fingertips: The remote control accessory offers the freedom to extend your hood controls to a more reachable spot

measurements in inches (mm)



A: DBus Cable length: 30 feet (9180 mm)

These warranties give you specific legal rights and you may have other rights that vary from state to state. Limited warranty from date of purchase. For complete warranty details, refer to your Use & Care manual, or ask your dealer.

Specifications are for planning purposes only. Refer to installation instructions and consult your countertop supplier prior to making counter opening. Consult with a heating and ventilation engineer for your specific ventilation requirements. For the most detailed information, refer to installation instructions accompanying product or write to Thermador indicating the model number. Specifications are correct at time of printing. Thermador reserves the right to change product specifications or design without notice. Some models are certified for use in Canada. Thermador is not responsible for products that are transported from the U.S. for use in Canada.

1 800 735 4328 | USA THERMADOR.COM | CANADA THERMADOR.CA | ©2022 BSH HOME APPLIANCES CORPORATION. ALL RIGHTS RESERVED.

Page 5 of 5 5 / 22