

Visualizing Your Critical Operations Data with PI Vision

Amit Dutta, Technical Product Manager Ryan McErlean, Technical Product Manager







- 1 What is PI Vision?
- 2 PI Vision 2019 Highlights
- What's coming in PI Vision 2020?
- 4 Pl Vision Roadmap



What is PI Vision?



PI Vision

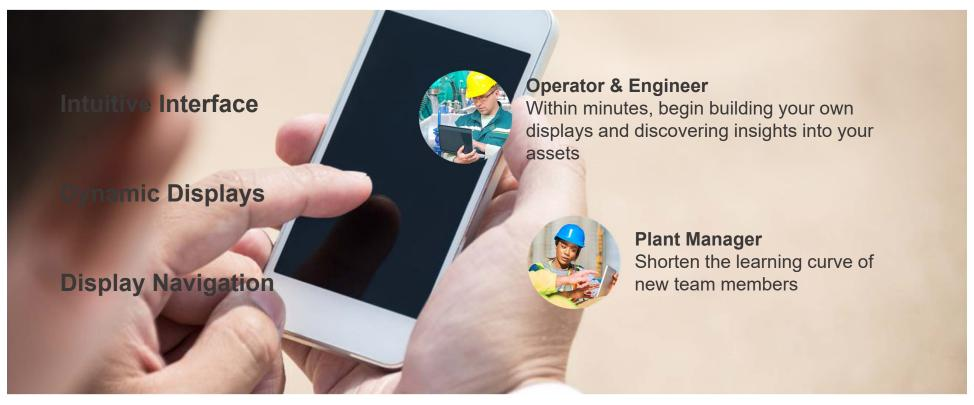
The fastest, easiest way to visualize PI System data

- An easy to use, self-service, scalable solution
- Access data from any web browser, including mobile device browsers
- Organize and share displays across your organization





Easy to Use





Self Service

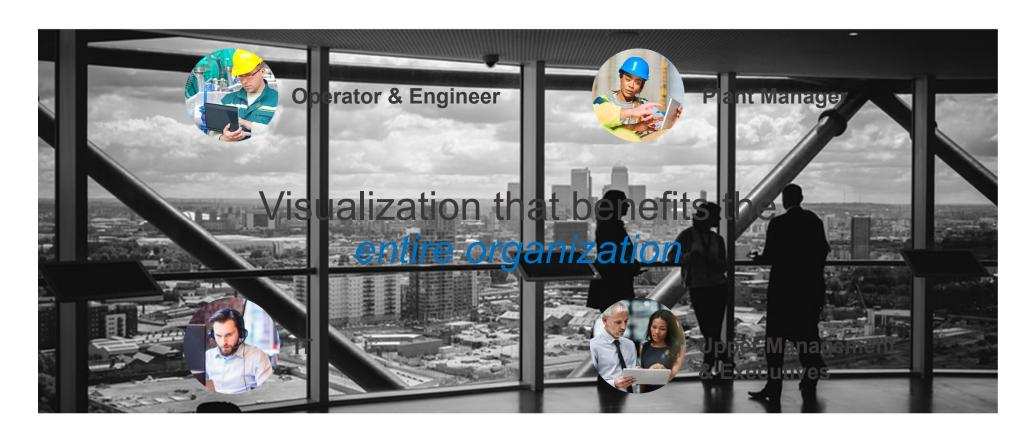




Scalable









Actively adding capabilities





PI Vision 2019 Highlights

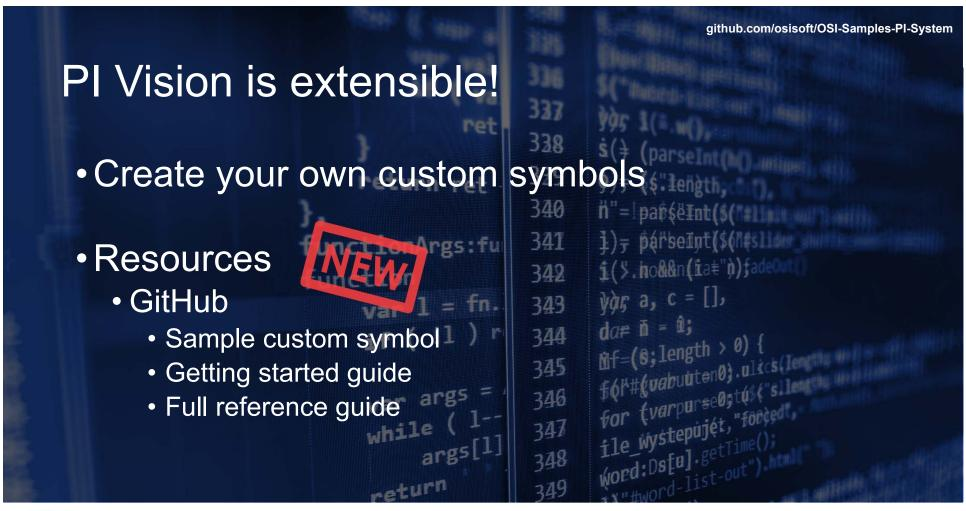












What's coming in PI Vision 2020?

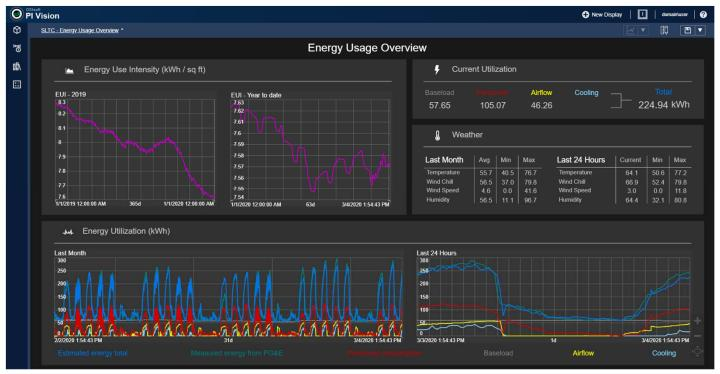






Ad Hoc Calculations

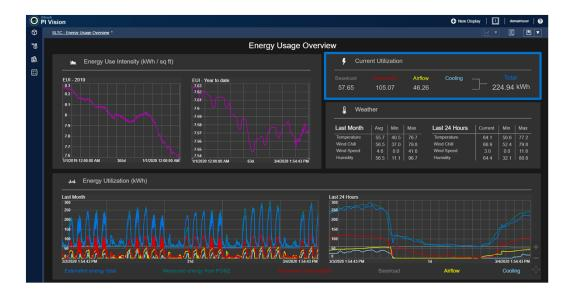
Quickly create calculations to analyze data on the fly





Ad Hoc Calculations

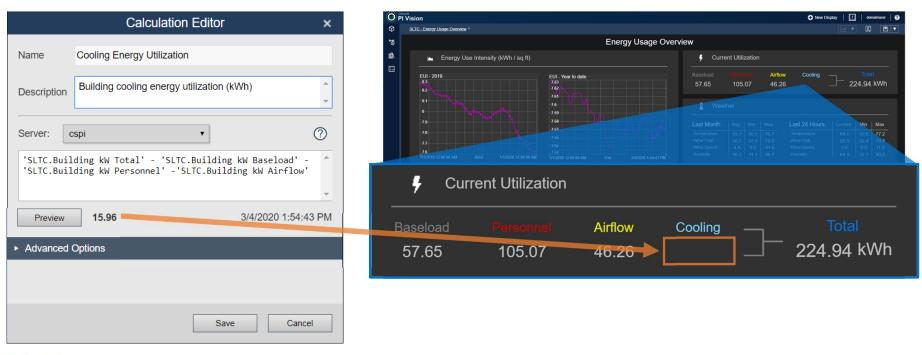
Quickly create calculations to analyze data on the fly






Ad Hoc Calculations

Quickly create calculations to analyze data on the fly





Multiple Time Contexts Compare data over different time ranges





Multiple Time Contexts Compare data over different time ranges





Multiple Time Contexts Compare data over different time ranges





PI Vision Roadmap





PI Vision Roadmap



Developing Now

>> Considering Next



Researching Future



Roadmap themes: Manageable Systems | Seamless Infrastructure | Increased Value & Scope of Data



PI Vision Roadmap

PI Vision 2019 has been released!



Developing Now



interactions

Considering Next



Researching Future

Ad Hoc Trending

Analyze data across displays and investigate issues on-the-fly in an ad hoc workspace

Symbol EnhancementsEnhancements to trends (data markers, plot titles, and more) and multi-state capabilities.

Offline Display Management

PI ProcessBook Migration

A path forward for PI ProcessBook users

Collaborative Display Editing

Share edit access to displays

Enhanced Event Frames Visualization

Ad Hoc Calculations

Quick local calculations for data analysis/troubleshooting

Performance Improvements
Faster display loading, more responsive display

Improved Mobile Experience

Multiple Time Contexts

View and analyze data over different time ranges on the same display

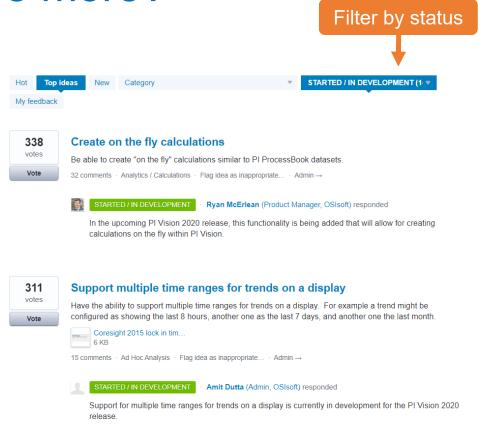
Additional Functionality for PI ProcessBook Migration

Migration of data set calculations, multiple time contexts, and additional symbol configuration

Last Updated: 2020-03

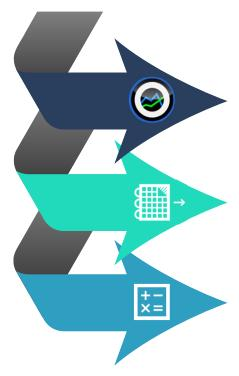
https://feedback.osisoft.com/forums/320517-pi-vision?status_id=1670643

Want to see more?





Visualizing Your Critical Operations Data



PI Vision is an easy to use, self-service, scalable solution for your real-time operational data visualization needs

PI ProcessBook users now have a path forward to PI Vision

PI Vision 2020 – available later this year

- Ad hoc calculations
- Multiple time contexts
- Symbol enhancements
- Additional support for PI ProcessBook migration



Communicate with OSIsoft Product Managers



https://feedback.osisoft.com

If it is not shared on the feedback portal, it didn't happen!



Contact Us



- Amit Dutta
- Technical Product Manager
- OSIsoft
- adutta@osisoft.com
- Ryan McErlean
- Technical Product Manager
- OSIsoft
- rmcerlean@osisoft.com



Questions?

Please wait for the **microphone**

State your name & company

Save the Date...



AMSTERDAM October 26-29, 2020



KÖSZÖNÖM MULŢUMESC GO RAIBH MAITH AGAT NATION OF THE STATE OF ДЗЯКУЙ TAKK SKAL DU HA **MERC RAHMAT** MATUR NUWUN CẨM ƠN BẠN **UATSAUG RAU KOJ**

