Family Utopias

Wendy D. Manning
American Sociological Association
August 18, 2012

Department of Sociology
Center for Family and Demographic Research
National Center for Family and Demographic Research
Bowling Green State University





Why Interested?

How can we best improve and sustain a high level of well-being of children and adults?





Models of the Utopian Family

- Lake Woebegon
- Autonomy
- Experiments: Communal Living
- Contemporary



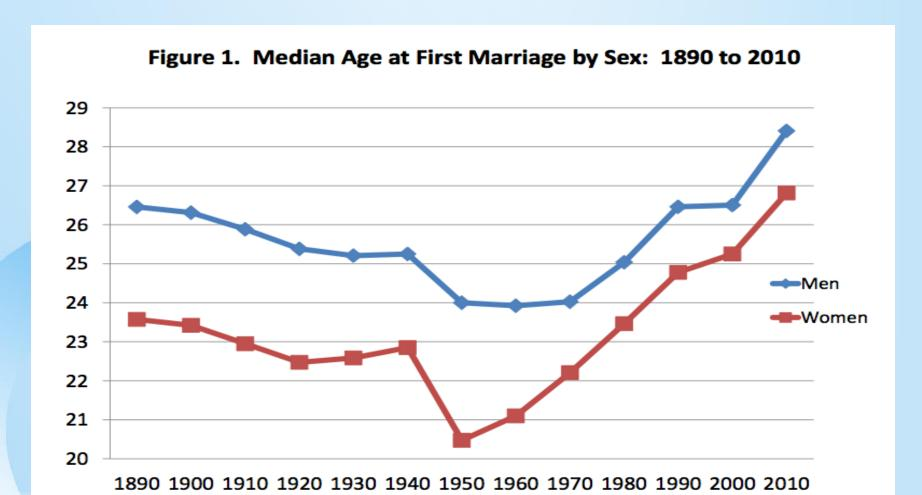
Family Change "Revolution"

- 1950s nuclear family
 - Two biological parents
 - Different sex parents
 - Married parents
 - Male breadwinner
 - Only full siblings
 - No other adults
 - Two generation
- 2012 contemporary family
 - Sustained Diversity





Age at First Marriage, 1890-2010

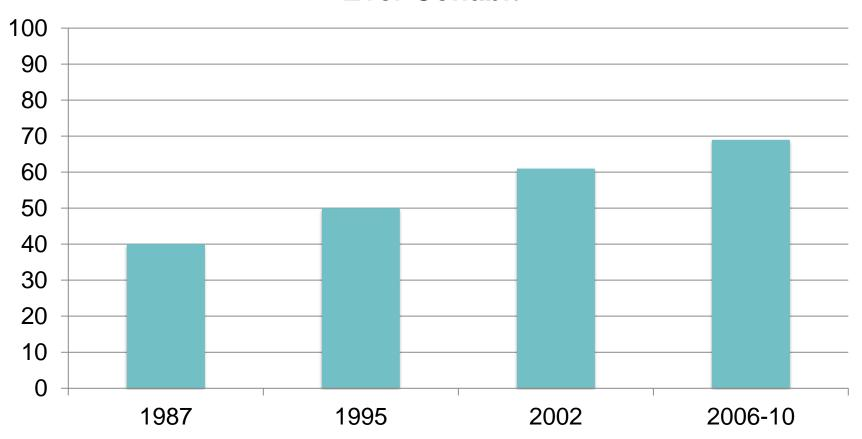






Ever Cohabit 30-34 year olds

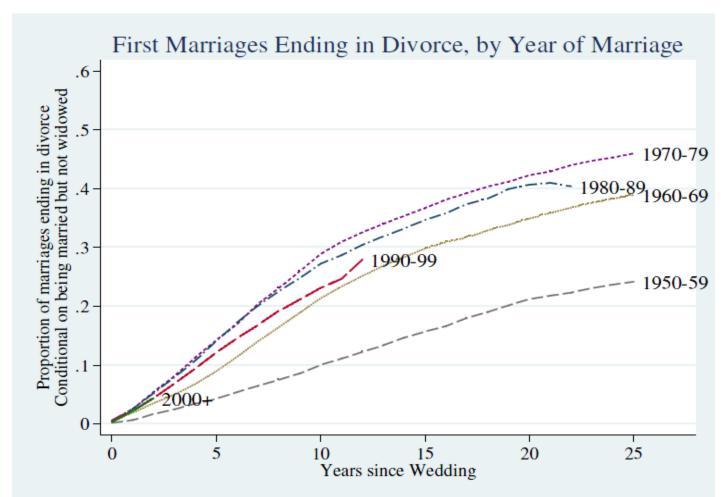
Ever Cohabit



Source: Manning 2010

Marital Dissolution Trends

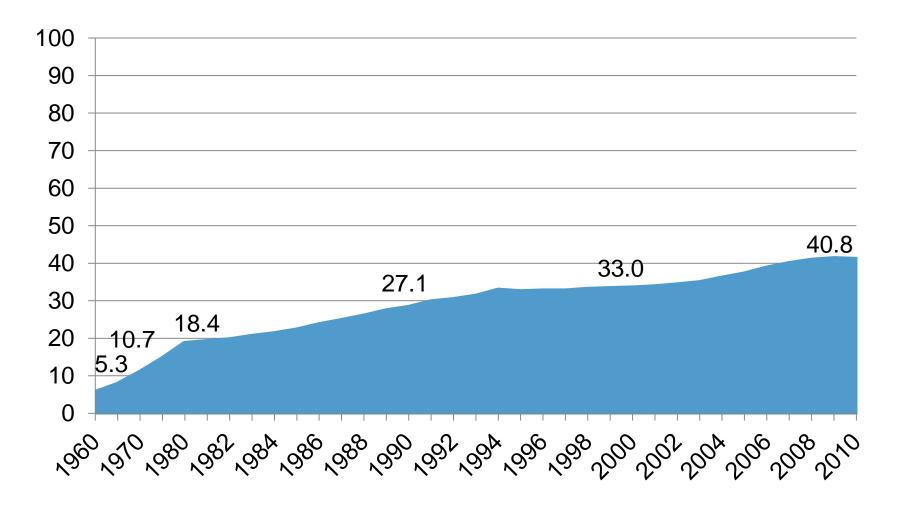
Figure 2: Cumulative Divorce Probabilities, 2004 SIPP





BGSU

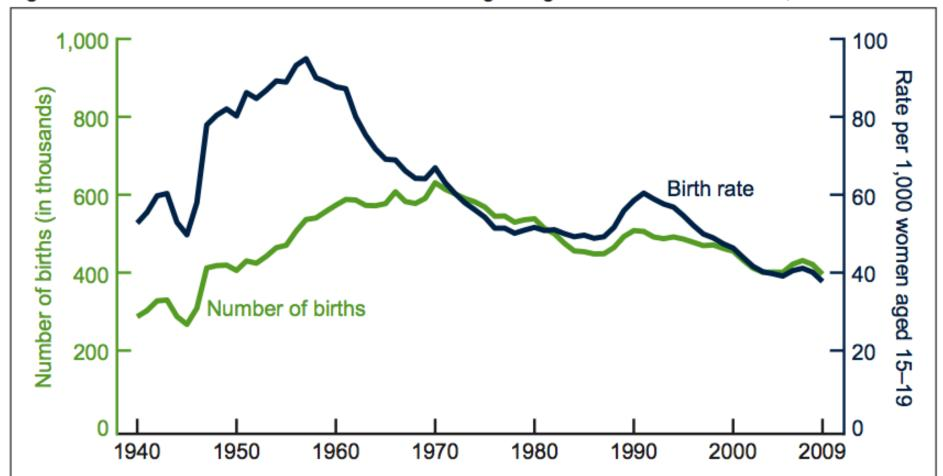
Unmarried Births 1960-2010



Source: National Center for Health Statistics

Teen Births 1940-2009

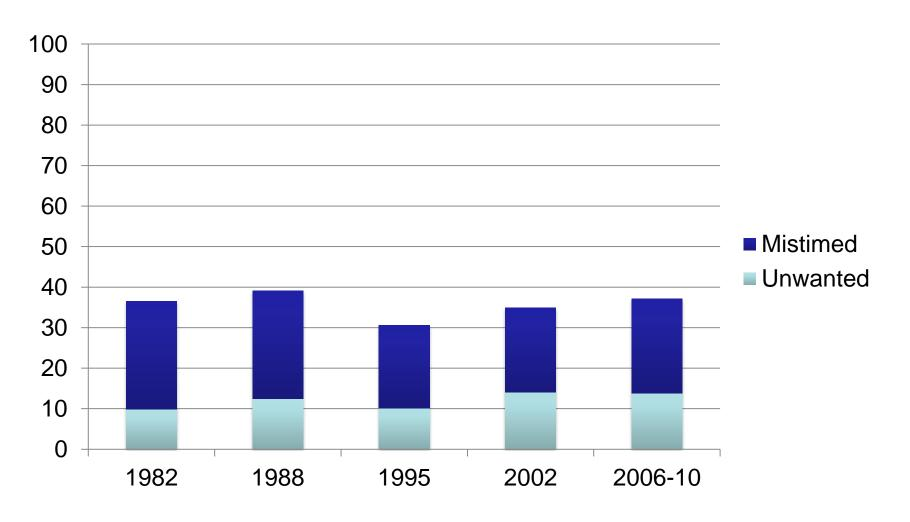
Figure 1. Number of births and birth rate for teenagers aged 15–19: United States, 1940–2009



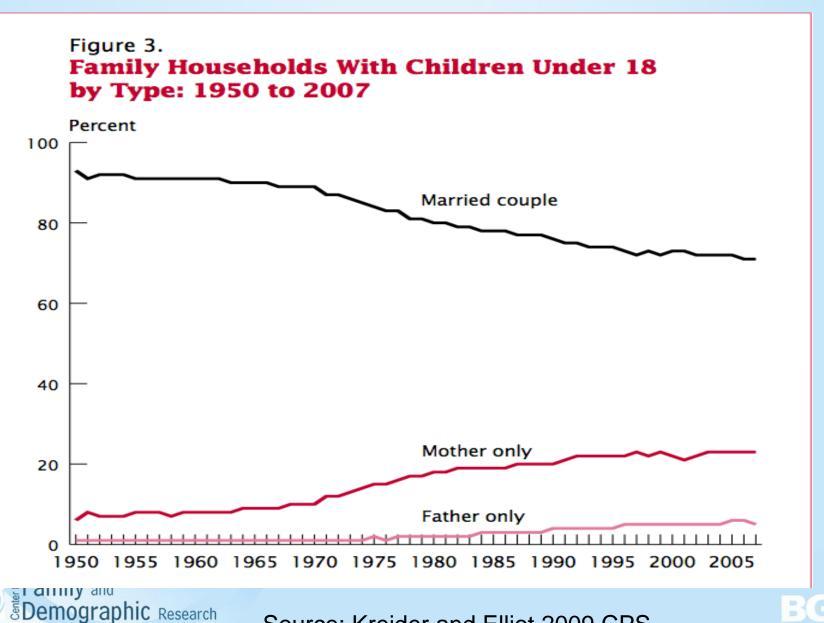




Proportion of Births Unintended



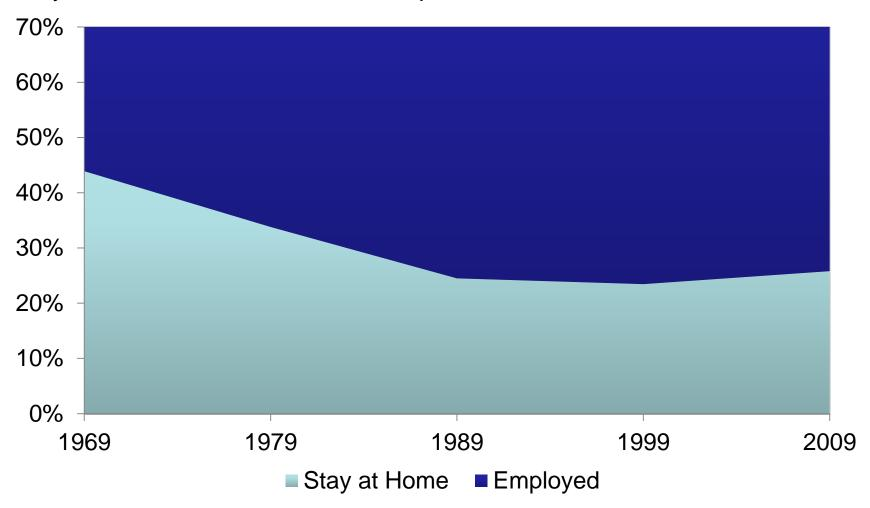
Source: Mosher, Jones and Abma 2012 NSFG





Source: Kreider and Elliot 2009 CPS

Stay at Home Mothers in Married Couple Households with Children



Source: Krieder and Elliott 2010 CPS

Is the U.S. family similar to other industrialized societies?

- U.S.
 - Age at marriage earlier
 - Divorce higher
 - Single motherhood higher
 - Teen childbearing higher
 - Unintended childbearing higher
 - Gay marriage not legal national level
- Socioeconomic Divide greater in U.S.
 - High per capita and high poverty rate
 - Growing gap between wealthiest and poorest





Diverging Destinies

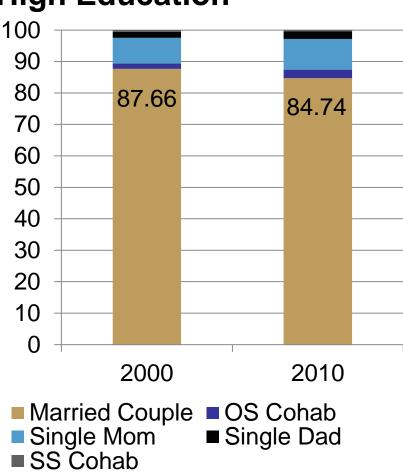
- Family change is not the same for all Americans
- Not all Americans have access to the same family experiences
- Low and moderate level of education less able to adopt new economic circumstances



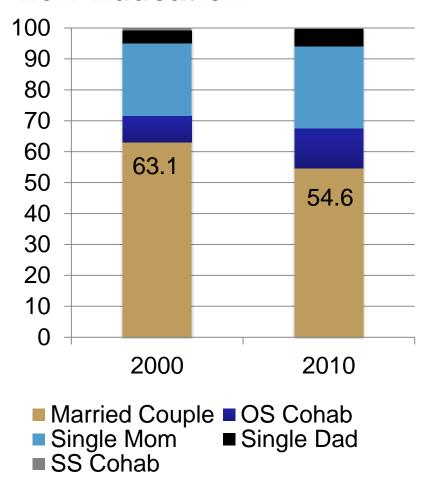


Family Households with Children

High Education



Low Education

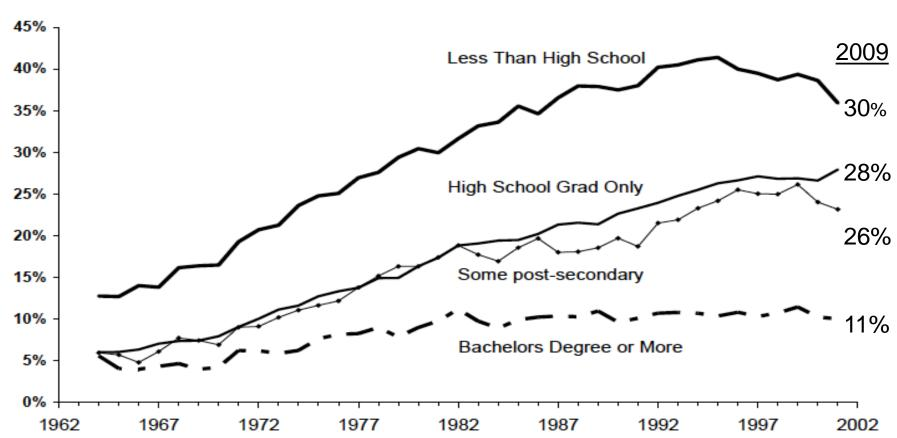


Single Mothers

Figure 2.7

Percent of Children in Single Mother Homes

By Education of the Mother

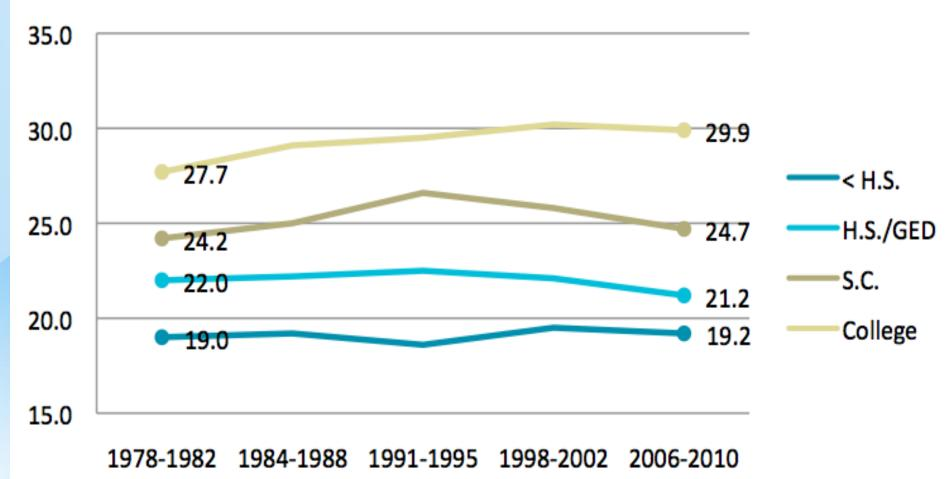






Age at First Birth

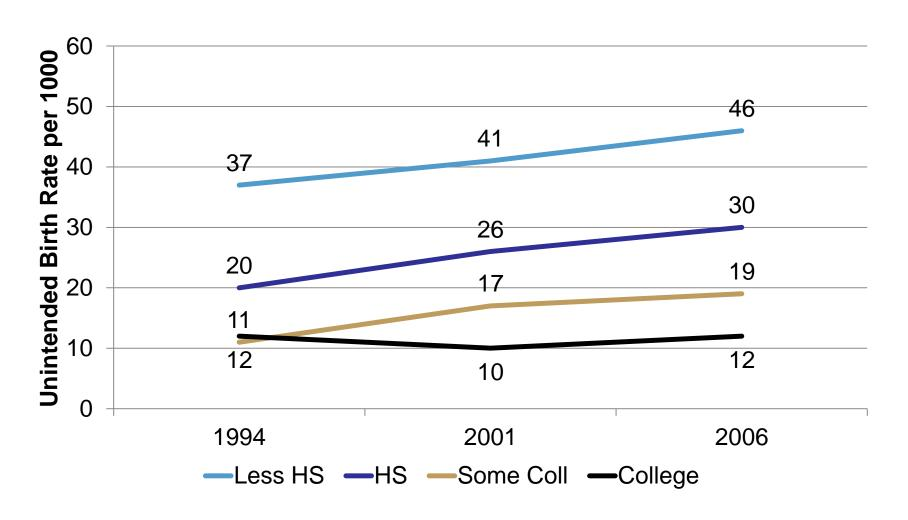
Median Age at First Birth by Educational Attainment, 1978-2010







Unintended Birth Rate 1994-2006



Source: Finer and Henshaw 2006; Finer and Zolna 2011

Currently Married 30-44 year olds

Marriage Declines Most among Those Without a College Degree % currently married **1970 2007** Women Not a college 83 56 graduate 82 College 69 graduate

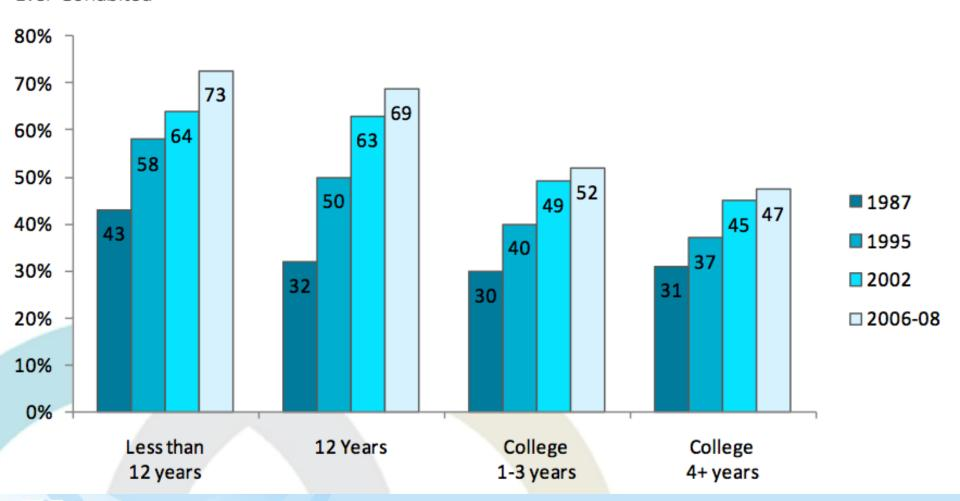


BGSU

Source: Fry and Cohn 2010

SES Cohabitation

Figure 5: Two Decades of Trends by Education in the Percentage of Women (19-44) Ever Cohabited





BGSU

Socioeconomic Divide

- Education Divide Persists
 BIRTHS
 - Age at First Birth
 - Unplanned Births
 - Nonmarital Births
 - Number of Children

MARRIAGE/UNIONS

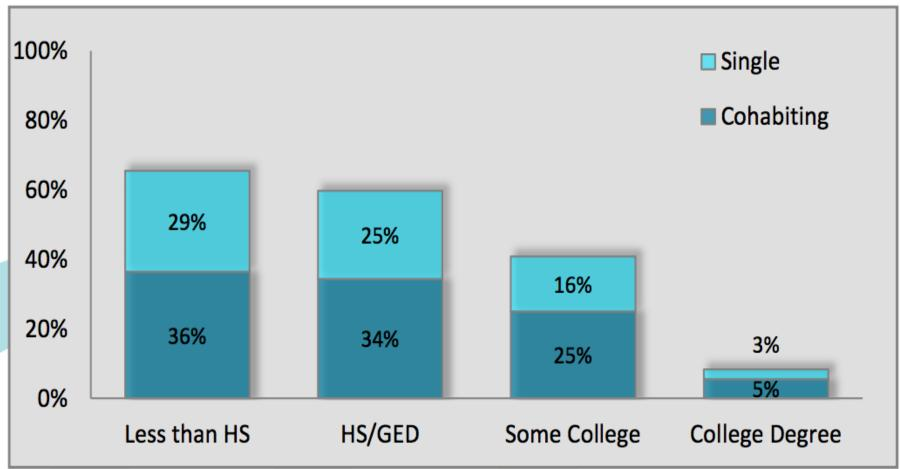
- Marriage Rate
- Age at Marriage
- Ever Cohabit



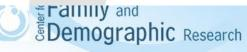


Unmarried Births

Figure 4. Percentage of All Births to Cohabiting and Single Women by Educational Attainment, 2005-2010

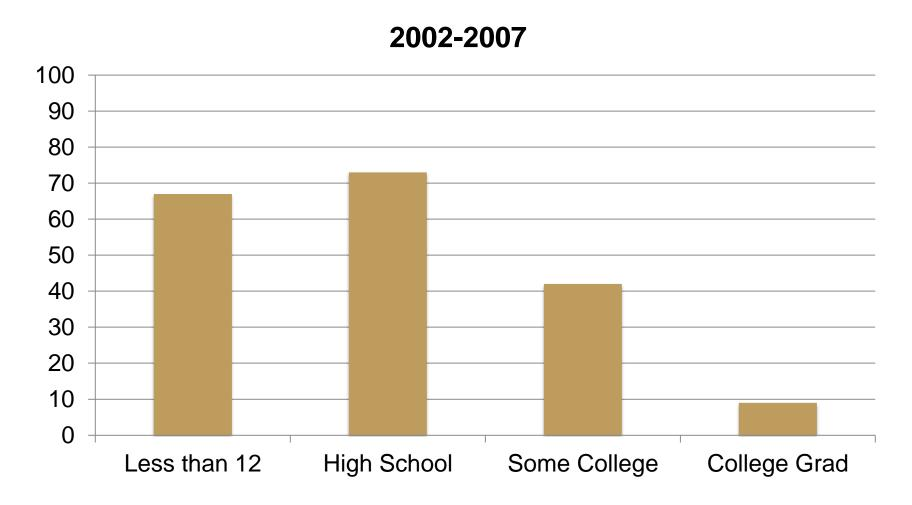


Source: NSFG 2006-2010



BGSU

SES
Child Ever Live in Cohabiting Mother



Source: Kennedy and Bumpass 2011

Age at First Birth

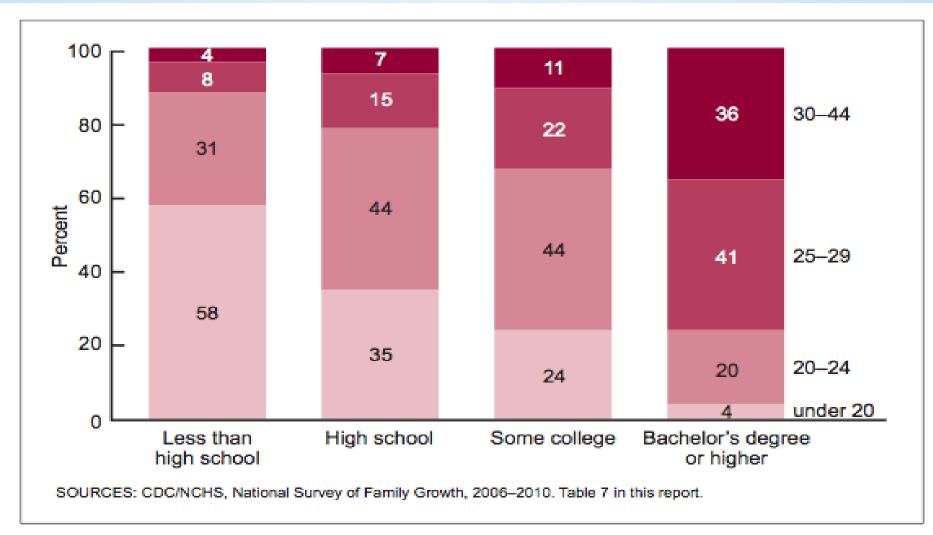


Figure 3. Age at first birth for women aged 22–44 years, by education: United States, 2006–2010

SDemographic Research

Source: Mosher, Jones, and Abma 2012

Intended Births

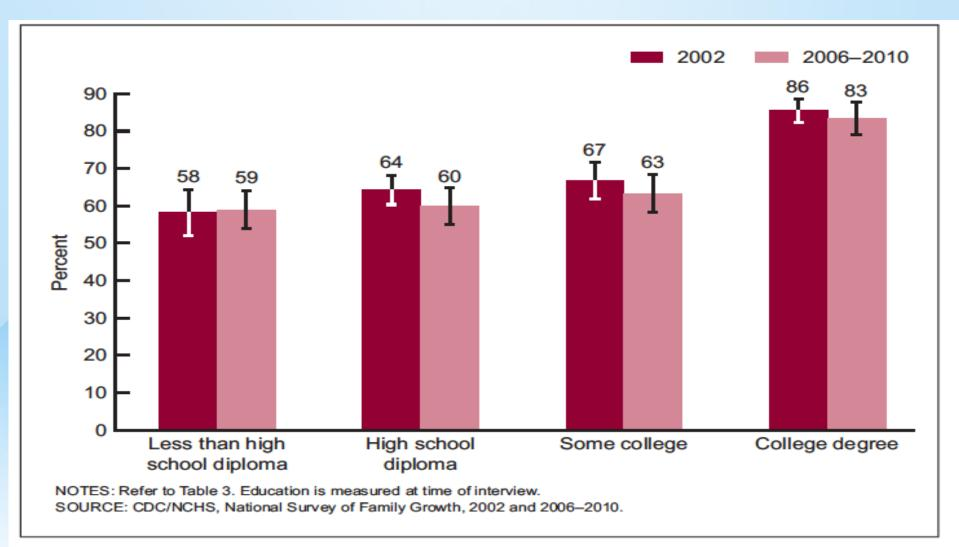
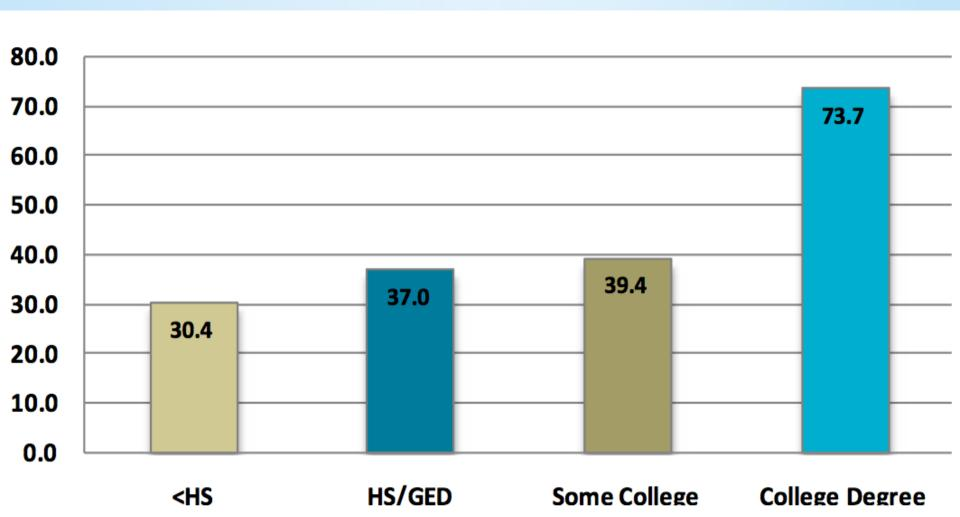


Figure 3. Percentage of births that were intended at conception, by education of mother: United States, 2002 and 2006–2010

Demographic Research

Source: Mosher, Jones and Abma 2012

SES Marriage Rate



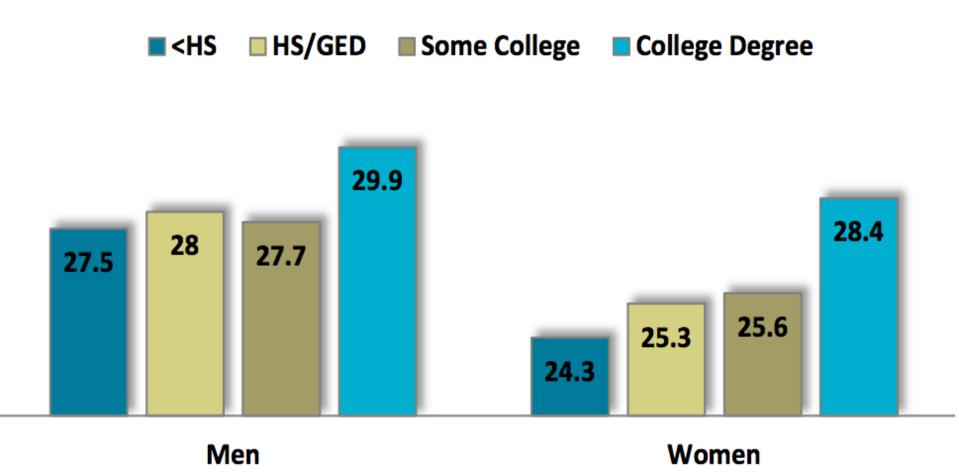
Source: U.S. Census Bureau, American Community Survey, 2010



BGSU

Age at First Marriage

Figure 3. Median Age at First Marriage by Educational Attainment, 2010





BGSU

Source: Payne 2012

DISCUSSION

Shifting landscape of American family

- No one single family experience in the U.S.
 - -Sustained Diversity

- Subgroup differentials:
 - "one size does not fit all"





Ronald Freedman "Planned Families" 1957

The choices made by millions of individual families have an enormous impact throughout our society and economy. One of the most important kinds of choices families make today concerns the number of children they will have and when they will have them. Choices in these matters of family growth determine the style of life of individual families. They also determine the rate of growth and the composition of our national population




DISCUSSION

Planned Families

Goal Healthy People 2020: Improve pregnancy planning and spacing and prevent unintended pregnancy

"Women who can plan the number and timing of their births enjoy improved health, experience fewer unwanted pregnancies and births, and have lower rates of induced, and often unsafe, abortion. In addition, women who have control over their fertility have a chance to get more schooling and find paid employment—achievements that enhance their social and economic status and improve the well-being of their families." Perspectives on Sexual and Reproductive Health 2002



Thank you!

Family Profiles:
National Center for Family and
Marriage Research
http://ncfmr.bgsu.edu/

Comments & Queries: wmannin@bgsu.edu





References

- Arroyo, J., K. K. Payne, S. L. Brown, and W. D. Manning. 2012. Crossover in Median Age at First Marriage and First Birth: Thirty Years of Change (FP-12-03). National Center for Family & Marriage Research.
- Elliott, Diana B., Kristy Krivickas, Matthew W. Brault, and Rose M. Kreider. 2012. Historical Marriage Trends from 1890-2010: A Focus on Race Differences. Presented at the annual meetings of the Population Association of America, San Francisco, CA.
- Ellwood, D. T., and Christopher Jencks. 2004. The Uneven Spread of Single-Parent Families: What Do We Know? In K. M. Neckerman (Ed.), Social Inequality (pp. 3-78). New York: Russell Sage Foundation. To appear in Daniel Patrick Moynihan, Lee Rainwater, and Timothy Smeeding, editors. The Future of the Family. New York, Russell Sage, forthcoming.
- Finer, Lawrence B. and Stanley K. Henshaw. 2006. Disparities in rates of unintended pregnancy in the United States, 1994 and 2001. *Perspectives on Sexual and Reproductive Health, 38*(2), 90–96.
- Finer Lawrence B. and Mia R. Zolna. 2011. Unintended pregnancy in the United States: incidence and disparities, 2006. Contraception, 84(5): 478–485.
- Fry, Richard and D'Vera Cohn. 2010. Women, Men and the New Economics of Marriage. Pew Research Center Social & Demographic Trends. Washington, DC.
- Gibbs, L., and K.K. Payne. 2011. First Divorce Rate, 2010. (FP-11-09). National Center for Family & Marriage Research.
- Hamilton, Brady E., Joyce A. Martin, and Stephanie J. Ventura. 2011. Births: Preliminary Data for 2010. National vital statistics reports; vol 60 no 2. Hyattsville, MD: National Center for Health Statistics.
- Kennedy, Sheela and Larry Bumpass. 2011. Cohabitation and Trends in the Structure and Stability of Children's Family Lives. Paper presented at the Annual Meeting of the Population Association of America, April 1, 2011.
- Kreider, R.M. and Diana B. Elliott. 2009. America's Families and Living Arrangements: 2007 (P20-561). Washington, DC: U.S. Census Bureau.
- Kreider, R.M. and Diana B. Elliott. 2010. Historical Changes in Stay-at-Home Mothers: 1969 to 2009. Washington, DC: U.S. Census Bureau.
- Kreider, Rose M., and Renee Ellis. 2011. Number, Timing, and Duration of Marriages and Divorces: 2009. Current Population Reports, P70-125. Washington, DC: Census Bureau.
- Manning, W. D. 2010. Trends in Cohabitation: Twenty Years of Change, 1987-2008 (FP-10-07). National Center for Family & Marriage Research.
- Mosher WD, Jo Jones, Joyce C. Abma. 2012. Intended and Unintended Births in the United States: 1982–2010. National Health Statistics Report (55):1-28.
- Payne, K. K., and L. Gibbs. 2011. First Marriage Rate in the U.S., 2010 (FP-11-12). National Center for Family & Marriage Research.
- Payne, K. K., 2012. Median Age at First Marriage, 2010 (FP-12-07). National Center for Family & Marriage Research.
- Payne, K. K., W. D. Manning, and S. L. Brown. 2012. Unmarried Births to Cohabiting and Single Mothers, 2005-2010 (FP- 12-06). National Center for Family & Marriage Research.
- Stevenson, Betsey, and Justin Wolfers. 2007. Marriage and Divorce: Changes and their Driving Forces. Journal of Economic Perspectives 21 (2): 27–52.
- Ventrua, Stephanie J., and Brady E. Hamilton. 2011. U.S. Teenage Birth Rate Resumes Decline. NCHS Data Brief No. 58.



BGSU