

WORK INSPIRED. LIVE CONNECTED.

CBRE









HIGHLIGHTS

- Unique, single-building campus with HQ opportunity in the heart of Sunnyvale
- » Four-story, ±135K SF building with flexible floor plates, customizable to meet your workplace needs
- Walking distance to Sunnyvale Caltrain station and immediate freeway ingress/egress for a seamless Bay Area commuting experience that delivers top talent directly to your doorstep
- » Connected to Downtown Sunnyvale and Cityline with abundant local amenities

DETAILS

Centrally positioned along Mathilda Ave and Central Expressway, 275 Mathilda allows your campus an elevated brand identity

PROJECT SIZE:

» 4-story, modern building design offering ±135K SF

BUILDING SPECS:

» First floor: ± 34,000 SF

» Typical floor size: ± 38,000 SF

» Rooftop patios: 2; ± 4,750 SF per patio

» First floor ceiling height: 16'

» Floors 2 - 4 ceiling height: 14' 3"

PROPERTY AMENITIES:

- » Expansive outdoor area with terraced patios, event lawns and public art installation
- » Two rooftop patios activate the top level extending the workspace with seamless indoor/outdoor connectivity
- » Bike lockers and bike rack storage

SUSTAINABILITY:

- » Targeting LEED Gold certification
- » EV charging stations

PARKING:

- » Parking Ratio 3.3:1000
- » 4.5-story parking garage

ELECTRICAL/MECHANICAL:

- » 3000 A @ 277 V/480 V
- » 300 ton VRV/VRF system









AMENITIES



DINING

- 1. Thai Basil
- 2. Firehouse Brewery
- 3. Murphy's Law
- 4. Tumeric
- 5. Metro City
- 6. Chef Yu
- 7. Ramen Seas
- 8. Tao Tao
- 9. Lily Macs
- **10.** Rokko Fine Japanese Cuisine, Bambu Desserts & Drinks, Inchin's Bamboo Garden
- 11. Dishdash

- 12. Siam Taste Thai Cuisine
- 13. House of Kabobs
- 14. Fibber MGees
- 15. Pure Lounge & Restaurant
- 16. Tarragon
- 17. Rak Bistro
- 18. Sizzling Pot King
- 19. King Wah Chinese
- 20. Vitality Bowls. The Don's Deli, Sajj
- **21.** Norn Burger, TAP'T Beer & Kitchen The Prolific Oven. City Place Wine Bar
- 22. Kabul Afghan Cuisine, Pho Ever

COFFEE

- 1. Palace Cafe
- 2. Bean Scene
- 3. Coffee & More
- 4. Starbucks
- 5. Philz Coffee

BANKING

- Wells Fargo
- 2. Chase Bank
- 3. Bank of America

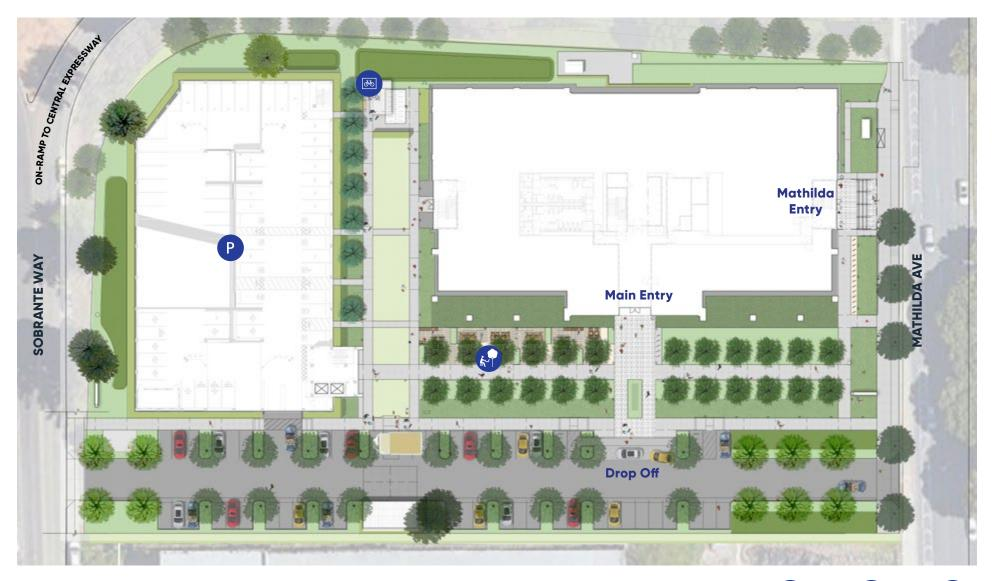
NEIGHBORHOOD



TRANSPORTATION



SITE PLAN





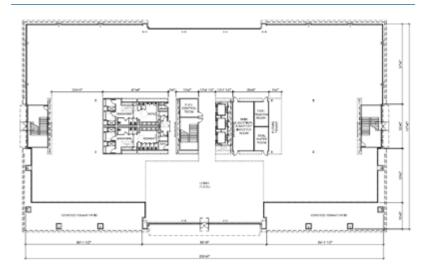




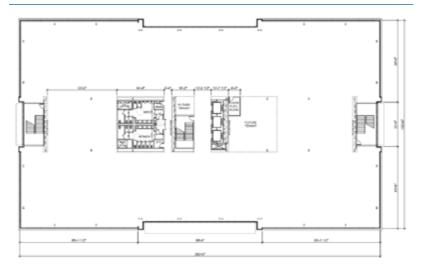
FLOOR PLANS

Outdoor gathering spaces, rooftop patios and open, flexible floor plans mean boundless opportunities to envision a space that maximizes team connectivity, productivity and efficiency, or company brand and culture.

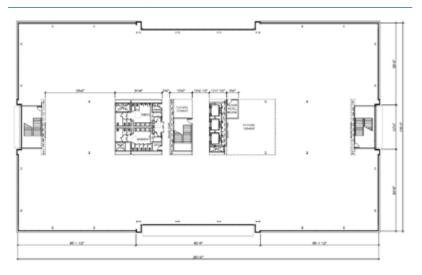
GROUND LEVEL ±34,000 SF



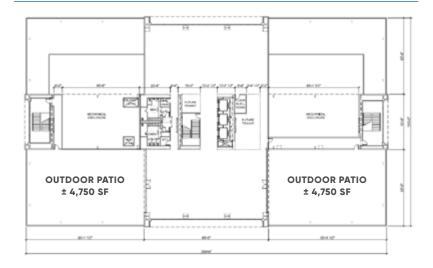
THIRD LEVEL ±38,000 SF



SECOND LEVEL ±38,000 SF



FOURTH LEVEL ±25,000 SF




IMAGINE DYNAMIC INDOOR OUTDOOR SPACES



DO MORE WITH YOUR SPACE



CUSTOMIZE YOUR FIRST IMPRESSION



FOUR-STORY MODERN GLASS BUILDING



SEAMLESS BAY AREA COMMUTER LIFESTYLE



CONVENIENTLY ACCESS YOUR OWN PRIVATE PARKING STRUCTURE



EASY ACCESS TO AND FROM CENTRAL EXPRESSWAY



275 MATHILDA Avenue | Sunnyvale, CA



BROKER CONTACTS

MARK SCHMIDT

Vice Chairman Lic. 00872826

+1 408 453 7440

mark.schmidt@cbre.com

WILL SCHMIDT

Senior Associate Lic. 01988485

+1 408 453 7408

william.schmidt@cbre.com

STEVE HORTON

Vice Chairman Lic. 01127340

+1 408 615 3412

steve.horton@cushwake.com

KELLY YODER

Vice President

Lic. 01821117

+1 408 615 3427

kelly.yoder@cushwake.com

TODD HEDRICK

Regional Vice President

Lic. 01152266

+1 408 330 0126

thedrick@irvinecompany.com

CBRE





©2020 CBRE, Inc. This information has been obtained from sources believed reliable. We have not verified it and make no guarantee, warranty or representation about it. Any projections, opinions, assumptions or estimates used are for example only and do not represent the current or future performance of the property. You and your advisors should conduct a careful, independent investigation of the property to determine to your satisfaction the suitability of the property for your needs. Photos herein are the property of their respective owners and use of these images without the express written consent of the owner is prohibited. CBRE and the CBRE logo are service marks of CBRE, Inc. and/or its affiliated or related companies in the United States and other countries. All other marks displayed on this document are the property of their respective owners. Irvine Management Company, DRE LIC. #02041810.