Working Electronically with the Social Security Administration – Filing Forms W-2/W-3 and Verifying Names and Numbers




Mark Ruley mark.ruley@ssa.gov 410-965-0371 Tom Bricker tom.bricker@ssa.gov 410-965-5273

Apply Online for Retirement Benefits

• Estimate Your Benefit

Start Your Application, and

• Continue completing an application you already started.



It's so easy! Just go to www.socialsecurity.gov/retireonline

Business Services Online

- Register for a User ID and password
- File W-2s
 - Upload Wage File
 - W-2 Online
 - W-2C Online
- Notices via e-mail
- Acknowledge notices
- Verify <u>Employee</u> Names and SSNs

SSA Employer Page

www.socialsecurity.gov/employer

Social Security Online	Employer W-2 Filing Instructions & Information	**	
www.socialsecurity.gov	Home Questions? Contact Us		Search GO
	Employer W-2 Filing Instructions & Information		
	Información para el empleador en Español		
Employer Information Directory	Business Services Online		In the News
For Information About the SSA "No-Match"	BEFORE YOU FILE		For Information About the SSA "No-
Letter, Click Here	First Time Filers		Match" Letter, Click Here
	Returning Filers		Changes to the TY 2007 Paper W-2
Employer W-2 Filing Page	CPAs, Accountants & Enrolled Agents		EFW2 2007 Version Changes
How to File W-2s	ELECTRONIC W-2 FILERS		Special Wage Payments
Verify Social Security Numbers Online	Electronically File Your W-2s		New Specifications for Electronically Filing Forms W-2/W-2c
Forms & Publications	Learn How to E-File Using Business Services Online Business Services Online Handbook		
Information for Software Developers	E-Filing Format		SSA/IRS Reporter
Vendor List	Form W-2/W-3 Instructions		2008 Wage Base Announced
Employer Reconciliation Process	Form W-2c/W-3c Instructions		SSNVS News
General W-2 Filing Information	SOCIAL SECURITY NUMBER VERIFICATION SERVICE (SSNVS)		W-2 News - Subscribe Today!
Tax Forums and Speaking Engagements	Verify SSNs Online Learn How to Use SSNVS		<u>e-Newsletter for Small Businesses –</u> <u>Subscribe Today!</u>
			Resources
Other Sites	PAPER W-2 FILERS		Contact the Experts
Frequently Asked Questions	How to File Where to File		<u>CPA Publication</u>
Customer Support	Form W-2/W-3 Filing Instructions		Have a Small Business?
Feedback	Form W-2c/W-3c Instructions		Critical Links
	Instructions for Private Printing of Forms W-2/W-3 (IRS Publication 1141)		Farmers, Growers and Crew Leaders
			Hiring Foreign Workers
	DISKETTE/TAPE/CD/CARTRIDGE W-2 FILERS		How to Report Fraud
	DISKETTE/TAPE/CD/CARTRIDGE W-2 FILERS		

If You Do Business Abroad

Social Security No Longer Accepts Magnetic Media

BSO Welcome Page

Business Services Online

Social Security Online

www.socialsecurity.gov

Online Services Availability

Monday – Friday: 5am – 1am EST Saturday: 5am – 11pm EST Sunday: 8am – 11:30pm EST

DON'T USE YOUR BROWSER'S BACK BUTTON

Effective October 2007, your Personal Identification Number (PIN) is now referred to as your User ID.

Information

- BSO Electronic W-2 Filing Handbook
- SSNVS Handbook
- <u>Video Software</u> <u>Demonstration</u>
- <u>Tutorial</u>
- Employer Information
- Suite of Services
- Apply for EIN
- Navigation
- Online Security Policy
- <u>The Privacy Act and the</u> <u>Freedom of Information Act</u>
- <u>Contact Us</u>
- Electronic Records Express
- Government to Government



www.socialsecurity.gov

Welcome to Business Services Online

Business Services Online (BSO) enables organizations and authorized individuals to conduct business with and submit confidential information to the Social Security Administration. You must Register to use this web site. Registered users may Request, Activate and Access various online services and functions.

BSO Welcome BSO Information Contact Us Keyboard Navigation Search

GO

HELP

REGISTRATION – If you are a new user, select the "Register" button below to create a password and receive your User ID. If you have started and need to complete your Registration process, select the "Complete" button. In either case, after your Registration is complete, you can Request, Activate and Access services and functions.

LOG IN to REQUEST, ACTIVATE AND ACCESS FUNCTIONS – Registered users can select the "Log In" button to login and display the BSO Main Menu. Then you may access services and functions you have already activated, or you may select "Account Maintenance" to request activation of additional services, deactivate your User ID, change your password, update your user registration information, and/or update your employer information.

Información para el Empleador en Español

Log in to Business Services Online here	Log In
New user? Register for Business Services Online here	Register
Complete Phone Registration here What is this?	Complete

Explanation of BSO Services

Reporting Wages to the SSA

Allows you to send forms W-2 and W-2c to Social Security by uploading a specifically formatted electronic file or by directly keying

What do I do first?

Register!

- User ID = the electronic signature of the person (not the company) attesting to the proper use of the service
- User ID = allows a person access to use Business Services Online (BSO)
- Do not use your EFTPS PIN or another person's User ID

Registration Process

- Provide registration information (you the user)
- Choose your own password
- Answer forgot password questions (5)
- Receive your User ID
- Choose your role(s)
- Employer information collected based on roles
- Letter to user
- Letter to employer with Activation Code*
 - * Employer gives Activation Code to User
- User inputs Activation Code(s)

Additional Registration Information

- User IDs valid indefinitely
- PASSWORDS valid for 90 days
 - Passwords can be updated at next login
 - Online forgot password questions (3 of 5)
- Requestors' data authenticated against SSA data before a User ID is issued
- Exception process for data that cannot be processed – Contact Employer 800 Number (1-800-772-6270)

What's In It For You



- Extended due date March 31st
- Immediate receipt
- Faster processing
- Fewer errors
- More services
- Less costly to employers and SSA

Submit, download or process W-2s and W-2cs

- Upload EFW2 or EFW2C file
 - Prepared by your software
 - Proprietary SSA format
 - For large or small filers
- W-2/W-2C Online
 - Ideal for small filers or special needs
 - No forms or tax software required!!!
 - Blank W-2 displayed via Internet
 - -- Fill in screens (up to 20 W2s, 5 W2Cs)
 - -- Save up to 50 W-2 and 50 W-2C online reports
 - Name/SSN verification immediately
 - W-3/W-3C totaled for your records
 - Employee Copies (.pdf) too!
- Both use March 31 e-file deadline

What is SSNVS?

- Allows employers to verify the name and SSN of a hired employee with Social Security (SSA) over the Internet
- <u>Cannot</u> be used for tax filing purposes
- Only tells you if name & Social Security number match SSA's records – not identity
- 6 possible "No-Match Codes" returned
- Provides an indicator if Social Security number belongs to a deceased person
- SSNVS registration also allows you to verify names and SSNs over the telephone 1-800-772-6270 or 1-800-772-1213

Two Methods for using SSNVS

- Direct keying onto SSA's website

 Key up to 10 names/SSNs with
 immediate results
 - -Can key multiple screens
- Upload file
 - -Can upload up to 250,000 SSNs per file
 - -Next business day results

Possible Mismatch Codes

VERIFICATION CODES

- 1 = SSN not in file (never issued to anyone)
- 2 = Name and DOB match, gender code does not match
- **3** = Name and gender code match; DOB does not match
- 4 = Name matches, DOB and gender code do not match
- 5 = Name does not match, DOB and gender code not checked
 - 6 = have employee contact the local security office for more information

DECEASED (PER SSA RECORDS)

If Social Security records indicate any of the names and SSNs submitted for verification belonged to deceased individuals, the page will display a table with the information pertaining to these requests.

What To Do If An SSN Fails Verification


- Compare submitted information
- Ask employee to verify the information / View Social Security card
- Ask employee to check with any local Social Security office
- Document your efforts


Reminders!

- A mismatch is not a basis, in and of itself, for you to take any adverse action against an employee, such as laying off, suspending, firing, or discriminating.
- Company policy should be applied consistently to all workers.
- Any employer that uses the mismatch information to take adverse action against a worker may violate State or Federal law.
- The information from SSNVS does not make a statement regarding a worker's immigration status.

Additional Information

www.ssa.gov/employer/bsohbnew.htm





www.ssa.gov/employer/ssnvs_handbk.htm

SSA Contacts

- Employer Website www.socialsecurity.gov/employer
- Business Services Online (BSO) www.socialsecurity.gov/employer/bso /bsowelcome.htm
- Employer Reporting Assistance 1-800-772-6270
- BSO Technical Assistance
 1-888-772-2970
- Employer Services Liaison Officers

Social Security Regional Employer Services Liaison Officers

EMPLOYER REPORTING SERVICE CENTER: 1-800-772-6270

Boston-CT, ME, MA, NH, RI, VT Regina Bachini 617-565-2895 / Fax: 617-565-4814 regina.bachini@ssa.gov

New York-NJ, NY, PR, VI Tyrone Benefield 212-264-1117 / Fax: 212-264-2071 tyrone.s.benefield@ssa.gov

Philadelphia-DE, DC, MD, PA, VA, WV Frank O'Brien 215-597-4632 / Fax: 215-597-2989 <u>frank.obrien@ssa.gov</u>

Atlanta-AL, FL, GA, KY, MS, NC, SC, TN Kirk Jockell 404-562-1315 / Fax: 404-562-1313 kirk.jockell@ssa.gov

Chicago-IL, IN, MI, MN, OH, WI Paul Dieterle/Pat Hayes 312-575-4244 / Fax: 312-575-4245 <u>paul.dieterle@ssa.gov</u> <u>patricia.a.hayes@ssa.gov</u> Kansas City-IA, KS, MO, NE Kelli Chappelow 816-936-5657 / Fax: 816-936-5951 <u>kelli.chappelow@ssa.gov</u>

Denver-CO, MT, ND, SD, UT, WY Carolyn Sykes 303-844-2364 / Fax: 303-844-4280 carolyn.sykes@ssa.gov

Dallas-AR, LA, NM, OK, TX Deborah Forsythe 866-592-2802 ext 11213 / Fax 281-590-1324 debbie.forsythe@ssa.gov

San Francisco-AZ, CA, GU, HI, NV, AS Bill Brees 510-970-8247 / Fax: 510-970-8101 <u>bill.brees@ssa.gov</u>

Seattle-AK, ID, OR, WA Tim Beard 206-615-2125 / Fax: 206-615-2643 <u>tim.beard@ssa.gov</u>