#### **CLICK TO VIEW**

Table of Contents 2

List of Tables & Charts 3

Study Overview 4

Sample Text, Table & Chart 5

Sample Profile, Table & Forecast **6** 

Order Form & Corporate Use License **7** 

> About Freedonia, Custom Research, Related Studies, **8**



# World Foodservice Disposables

Industry Study with Forecasts for 2015 & 2020

Study #2831 | December 2011 | \$5900 | 391 pages



# The Freedonia Group

767 Beta Drive Cleveland, OH • 44143-2326 • USA Toll Free US Tel: 800.927.5900 or +1 440.684.9600 Fax: +1 440.646.0484 E-mail: info@freedoniagroup.com

www.freedoniagroup.com

Industry Study with Forecasts for 2015 & 2020

# Freedonia

# **Table of Contents**

## **EXECUTIVE SUMMARY**

### **MARKET ENVIRONMENT**

General 4
World Economic Overview 6
Recent Historical Trends6
Macroeconomic Outlook 8
World Demographic Outlook12
World Population Outlook13
World Urban Population Outlook14
World Per Capita Gross Domestic Product16
World Personal Income & Expenditure Trends18
World Packaging Outlook
World Foodservice Industry Outlook
Eating & Drinking Places29
Other Foodservice Establishments
Raw Materials34
Paper & Paperboard35
Plastic
Aluminum41
Pricing Trends41
Environmental & Regulatory Issues
World Trade Overview49

## **OVERVIEW**

<b>D i i i i</b>	
Regional Overview	51
Product Overview	53
Serviceware	55
Cups	58
Dinnerware	
Utensils	
Other Serviceware	64
Packaging	
Containers	
Lids & Domes	
Wraps	
Bags	
Other Packaging	
Other Foodservice Disposables	
Napkins	
Moist Towelettes	
All Other Foodservice Disposables	
Market Overview	
Eating & Drinking Places	
Other Foodservice Establishments	
Other Foodservice Establishinents	00

### **NORTH AMERICA**

General	92
Foodservice Disposables Demand	94
United States	96
Canada	104
Mexico	112

### **WESTERN EUROPE**

General	119
Foodservice Disposables Demand	
France	
Germany	128
Italy	134
Netherlands	
Spain	144
United Kingdom	149
Other Western Europe	156

## ASIA/PACIFIC

General	162
Foodservice Disposables Demand	165
Australia	. 167
China	. 172
India	. 181
Indonesia	. 186
Japan	. 191
South Korea	. 197
Taiwan	202
Other Asia/Pacific	208

## **OTHER REGIONS**

214
218
222
227
231
237
242

## **INDUSTRY STRUCTURE**

General	
Market Share	253
Acquisitions & Divestitures	
Cooperative Agreements	
Competitive Strategies	
Marketing & Distribution	

## **COMPANY PROFILES**

Ajover SA	
Anchor Packaging Berry Plastics	
Burrows Paper	
Cascades Incorporated	
Chuo Kagaku	284
D&W Fine Pack	286
Dart Container	290
Detmold Packaging	293
Duni AB	295
F. Bender Limited	297
Fabri-Kal Corporation	298

Garcia de Pou Compania Industrial	300
Good Flag Biotechnology	302
Grupo Convermex	
Hindalco Industries	305
Hoffmaster Group	308
Huhtamaki Oyj	310
Industrial Development	314
International Paper	
Kimberly-Clark Corporation	320
Koch Industries	
Lapaco Paper Products	325
LINPAC Group	326
McNairn Packaging	328
MeadWestvaco Corporation	329
New WinCup Holdings	330
Packaging Dynamics	332
PAPSTAR Vertriebs	335
Par-Pak Limited	337
Pattison (Jim) Group	338
Technology Developing	341
Reynolds Group	342
Rock-Tenn Company	349
Sanfacon Industries	353
Sealed Air	
Seda International Packaging	356
Solo Cup	357
Sonoco Products	361
Svenska Cellulosa	364
Swan Mill Paper	
Waddington North America	367
Wentworth Technologies	369
Additional Companies Mentioned in the Study	371

# List of Tables/Charts

### **EXECUTIVE SUMMARY**

1	Summary	Table	3
---	---------	-------	---

### **MARKET ENVIRONMENT**

1	World Gross Domestic Product by Region12
2	World Population by Region14
3	World Urban Population by Region16
4	World Per Capita Gross Domestic
	Product by Region18
5	World Personal Consumption
	Expenditures by Region20
6	World Packaging Demand by Region24
7	World Foodservice Revenues by
	Region & Establishment Type26
Cht	Foodservice Disposables Demand/
	Foodservice Revenues
	Relationship, 201028
	(continued on following page)

Order now, click here!

### Click here to purchase online

#### Study #2831 December 2011 \$5900 391 Pages

# World Foodservice Disposables

Industry Study with Forecasts for 2015 & 2020

# List of Tables/Charts

(continued from previous page)	
8 World Eating & Drinking Places	
Revenues by Region	31
9 World Other Foodservice Establishments	
Revenues by Region	34

### **OVERVIEW**

1	World Foodservice Disposables
Cht	Demand by Region52 World Foodservice Disposables
ιπ	Demand by Region, 2010
2	World Foodservice Disposables
	Demand by Product54
Cht	World Foodservice Disposables
	Demand by Product, 201055
3	World Foodservice Disposable Serviceware
	Demand by Region & Product57
4	World Foodservice Disposable Packaging
	Demand by Region & Product68
5	World Other Foodservice Disposables
	Demand by Region & Product80
6	World Foodservice Disposables
-	Demand by Market
/	World Eating & Drinking Places Market for
0	Foodservice Disposables by Region88
ð	World Other Markets for Foodservice
	Disposables by Region & Market91

### **NORTH AMERICA**

1	North America Foodservice Disposables
	Market Environment94
2	North America Foodservice Disposables
	Demand by Product & Market95
Cht	North America Foodservice Disposables
	Demand by Country, 201096
3	United States Foodservice Disposables
	Market Environment99
4	United States Foodservice Disposables
	Demand by Product & Market 102
5	Canada Foodservice Disposables
	Market Environment107
6	Canada Foodservice Disposables
	Demand by Product & Market
7	Mexico Foodservice Disposables
	Market Environment115
8	Mexico Foodservice Disposables
	Demand by Product & Market

### **WESTERN EUROPE**

ht	Western Europe Foodservice Disposables	
	Demand by Country, 201012	3
3	France Foodservice Disposables	

- Disposables Market Environment....... 158 16 Other Western Europe -- Foodservice

### ASIA/PACIFIC

- 1 Asia/Pacific -- Foodservice Disposables Market Environment ...... 164 2 Asia/Pacific -- Foodservice Disposables Demand by Product & Market ..... 166 Cht Asia/Pacific -- Foodservice Disposables Demand by Country, 2010......167 3 Australia -- Foodservice Disposables Market Environment ...... 169 4 Australia -- Foodservice Disposables Demand by Product & Market ...... 171 5 China -- Foodservice Disposables Market Environment ...... 176 6 China -- Foodservice Disposables Demand by Product & Market ...... 179 7 India -- Foodservice Disposables Market Environment ...... 183 8 India -- Foodservice Disposables Demand by Product & Market ...... 185 Indonesia -- Foodservice Disposables Market Environment ...... 188 10 Indonesia -- Foodservice Disposables

Freedonia

- Disposables Market Environment...... 210 18 Other Asia/Pacific -- Foodservice Disposables Demand
- by Product & Market......212

#### **OTHER REGIONS**

1	Central & South America Foodservice
	Disposables Market Environment 216
2	Central & South America Foodservice
	Disposables Demand
	by Product & Market217
3	Brazil Foodservice Disposables
	Market Environment
4	Brazil Foodservice Disposables
	Demand by Product & Market
5	Other Central & South America
	Foodservice Disposables
	Market Environment224
6	Other Central & South America
	Foodservice Disposables Demand
	by Product & Market226
7	Eastern Europe Foodservice Disposables
	Market Environment 229
8	Eastern Europe Foodservice Disposables
	Demand by Product & Market 231
9	Russia Foodservice Disposables
	Market Environment 234
10	Russia Foodservice Disposables
	Demand by Product & Market 236
11	Other Eastern Europe Foodservice
	Disposables Market Environment 239
12	Other Eastern Europe Foodservice
	Disposables Demand
	by Product & Market241
13	Africa/Mideast Foodservice Disposables
	Market Environment
14	Africa/Mideast Foodservice Disposables
	Demand by Product & Market

### INDUSTRY STRUCTURE

 World Foodservice Disposables Sales by Company, 2010......251
Cht World Foodservice Disposables Market Share, 2010 ......255
2 Selected Acquisitions & Divestitures......263
3 Selected Cooperative Agreements.......266

Click here to purchase online

# Order now, click here!

Study #2831 December 2011 \$5900 391 Pages

Industry Study with Forecasts for 2015 & 2020

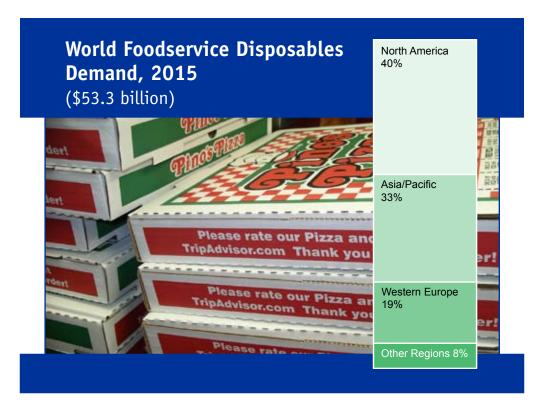
Advances will be driven by gains in the foodservice industry, based on increasingly fastpaced lifestyles, urbanization trends and growth in away-from-home food spending.

# World demand to rise 5.4% annually through 2015

World demand for foodservice disposables is forecast to grow 5.4 percent per year to \$53.3 billion in 2015. Advances will be driven by gains in the foodservice industry, which will accelerate from the rates seen over the 2000-2010 period due to improvements in global economic conditions, increasingly fast-paced lifestyles, urbanization trends and growth in away-from-home food spending. However, great disparity in per capita foodservice expenditures will remain among the various regions, which will affect demand for disposables used in restaurants and other foodservice establishments. Cultural differences between countries will also impact demand, as the frequency and the types of establishments visited vary considerably from one country to the next.

# Disposable packaging to be fastest growing type

Disposable serviceware -- including single-use cups, dinnerware and utensils -- will remain the largest product type through the forecast period and beyond. However, the fastest demand growth is expected in the disposable packaging segment, which includes foodservice containers, lids and domes, wraps, bags, and trays. Demand for disposable foodservice packaging will be fueled by rapid global expansion in the limited service restaurant sector, which relies heavily on single-use packaging. Beyond eating and drinking places, good oppor-



tunities for disposables will be found in the retail market, as grocery and convenience stores expand their offerings of prepared foods.

In 2010, single-use serviceware accounted for 54 percent of the global foodservice disposables market. Gains will be supported by above-average growth in quick service restaurant and retail establishment revenues. Other factors providing momentum will include the increased focus on gourmet coffee and specialty cold drinks by limited service restaurants and convenience stores. Value advances will also benefit from heightened interest in higher-cost environmentally friendly products, especially in developed regions.

Some of the best opportunities will exist in the disposable packaging segment, boosted by gains in the fast food industry, which uses large quantities of disposables for packaging foods consumed both on-site and off-site. In addition, the popularity of takeout food from full service restaurants will provide a further boost to single-use packaging demand, especially since these restaurants tend to use higher-value disposable containers designed to maintain food temperature and minimize spilling and leakage. Increased catering activity by full service restaurants, and home delivery and takeaway outlets will also necessitate heightened requirements for disposable packaging.

Freedonia

Copyright 2011 The Freedonia Group, Inc.

# Order now, click here!

December 2011 \$5900 391 Pages

Study #2831

Industry Study with Forecasts for 2015 & 2020


# Sample Text, **Table & Chart**

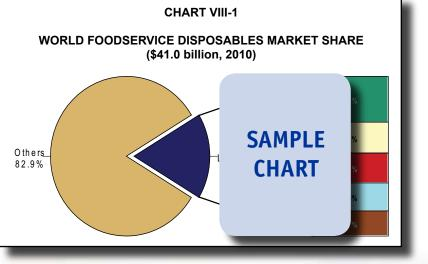
# **INDIA -- FOODSERVICE DISPOSABLES DEMAND BY PRODUCT & MARKET**

Freedonia

(million dollars)

**TABLE VI-8** 





#### ASIA/PACIFIC

#### India: Foodservice Disposables Demand

In 2010, demand for foodservice disposables in India to million, or four percent of the market in the Asia/Pacific regi has seen fast growth over the past decade (averaging 16 perc year), but from a small base. Despite the country's vast popu India's market for foodservice disposables remains limited, of lack of infrastructure and the relatively underdeveloped state restaurant industry. Demand largely consists of very inexper ables -- such as wooden sticks and clay cups -- which holds value. The use of cheap alternatives, such as newspaper in li service wraps, will also hamper demand. Nonetheless, stron the number of quick service restaurants will continue to prop for high-quality and higher-priced disposables that meet internation standards, such as those used in Western fast food chains.

Through 2015, demand for foodservice disposables in India is

expected to advance rate of increase in the expansion and a rapi to fuel away-from-ho including fast food c as they offer conveni will also be spurred by



od options. Growth ousing, cold storage

Copyright 201

and transportation network and infrastructures, which historically have limited growth in quick restaurant outlets beyond major cities.

Coffee shops are much less common in India than in de countries, but their number is growing rapidly. This trend w demand for disposable paper, plastic and extruded polystyre cups. In addition, tea is very popular in the country. For ins widely sold by street vendors, as well as in trains and bus sta often served in handmade fired clay cups, which are dispose

183

Order now, click here!

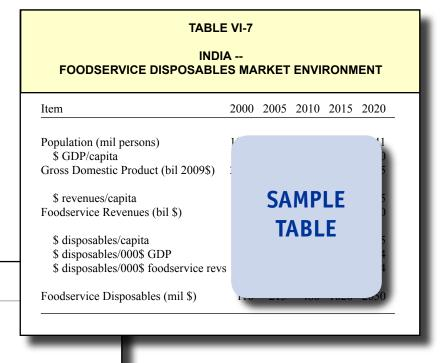
Click here to purchase online

December 2011 \$5900 391 Pages

Study #2831

Industry Study with Forecasts for 2015 & 2020

# Sample Profile, Table & Forecast



#### COMPANY PROFILES

**F. Bender Limited** Gresford Industrial Park

Chester Road Wrexham LL12 8LX United Kingdov 44-1978-855-6 http://www.ber

Annual Sales: Employment:

Key Products: and straws

F. Bender, which also does business as Benders Paper Cup Company, is a manufacturer of paper-based hot and cold beverage cups. The Company is owned by United Kingdom (UK)-based Barclay Ventures, a private equity firm.

SAMPLE

PROFILE

The Company participates in the world foodservice disposables industry through the manufacture of a variety of paper-based hot and cold beverage cups, and related products. For example, F. Bender's paper hot beverage cups, which range in size from 4 to 16 ounces, include standard, premium, ATTRIBUTE and BARRIER insulated, and polylactic acid-lined compostable types. Cold beverage cups, which range in size from 9 to 22 ounces, include products with COCA-COLA (Coca-Cola Company -- US) and PEPSI (PepsiCo Incorporated -- US) logos. Related products from the Company include standard, domed and drink-through lock-tab lids; plastic coffee and tea stirrers; and standard, jumbo and flexible straws.

297

Copyright 2011 The Freedonia Group, Inc

ids, stirrers

"Through 2015, foodservice revenues in India are projected to increase 9.7 percent annually to \$121 billion, with strong advances from a relatively small base (especially compared to China or Japan). Robust economic expansion and the growing middle class population will support gains. The fastest gains are expected in eating and drinking places. In particular, the limited service restaurant segment -- including Western-style fast food and coffee chains -- is expected to experience double-digit annual growth in India over the forecast period." --Section VI, pg. 182

Freedonia

# Order now, click here!

# **O**RDER **I**NFORMATION

Five Convenient Ways to Order

INDUSTRY MARKET RESEARCH FOR BUSINESS LEADERS, STRATEGISTS, DECISION MAKERS

# Freedonia

ONLINE: www.freedoniagroup.com

MAIL: Print out and complete the order form and send to The Freedonia Group (see address at the bottom of this form)

PHONE: Call toll free, 800.927.5900 (US) or +1 440.684.9600

FAX: +1 440.646.0484 (US)

EMAIL: info@freedoniagroup.com

#### Free Handling & Shipping

There is NO charge for handling or UPS shipping in the US. Expect delivery in 3 to 5 business days. Outside the US, Freedonia provides free airmail service. Express delivery is available at cost.

#### Orders Outside of the US

Checks must be made payable in US funds, drawn against a US bank and mailed directly to The Freedonia Group. For wire transfers please contact our customer service department at info@ freedoniagroup.com. Credit cards accepted.

#### **Credit Card Orders**

For convenience, Freedonia accepts American Express, MasterCard or Visa. Credit card purchases must include account number, expiration date and authorized signature.

#### Save 15%

If you order three (3) different titles at the same time, you can receive a 15% discount. If your order is accompanied by a check or wire transfer, you may take a 5% cash discount (discounts do not apply to Corporate Use Licenses).

#### **Corporate Use License**

Now every decision maker in your organization can act on the key intelligence found in all Freedonia studies. For an additional \$2600, companies receive unlimited use of an electronic version (PDF) of the study. Place it on your intranet, e-mail it to coworkers around the world, or print it as many times as you like,

# Click here to learn more about the Corporate Use License

ORDER FORM F-WEB.2831	Name
World Foodservice Disposables	Title
Corporate Use License (add to study price) * + \$2600	Company
Additional Print Copies @ \$600 each *	
Total (including selected option) \$	Division
Enclosed is my check (5% discount) drawn on a US bank and payable to The Freedonia Group, Inc., in US funds (Ohio residents add 7.75% sales tax)	Street(No PO Box please)
	(No PO Box please)
🔲 Bill my company 🛛 American Express 🔲 MasterCard 🔲 Visa	City/State/Zip
MM YY	
	Country
Credit Card # Expiration Date	Phone Fax
Signature	Email

\* Please check appropriate option and sign below to order an electronic version of the study.

#### Corporate Use License Agreement

The above captioned study may be stored on the company's intranet or shared directory, available to company employees. Copies of the study may be made, but the undersigned represents that distribution of the study will be limited to employees of the company.

Signature \_

#### Individual Use License Agreement

The undersigned hereby represents that the above captioned study will be used by only \_\_\_\_\_ individual(s) who are employees of the company and that the study will not be loaded on a network for multiple users. In the event that usage of the study changes, the Company will promptly notify Freedonia of such change and will pay to Freedonia the appropriate fee based on Freedonia's standard fee schedule then in effect. Note: Entire company corporate use license, add \$2600; one additional user, add \$600; two additional users, add \$1200; three additional users, add \$1800.

Signature \_\_\_\_

The Freedonia Group, Inc. 767 Beta Drive • Cleveland, OH • 44143-2326 • USA • Web site: www.freedoniagroup.com Tel US: 800.927.5900 or +1 440.684.9600 • Fax: +1 440.646.0484 • e-mail: info@freedoniagroup.com

# Freedonia

## **OTHER STUDIES**

### Aseptic Packaging

**Beverage Containers in China** 

### **Converted Flexible Packaging**

### World Green Packaging

World demand for green packaging is projected to rise 5.7 percent annually through 2015. Recycled content packaging will remain the dominant type, while reusable and degradable packaging grow the fastest. The Asia/Pacific region will see above-average gains and remain the largest regional market. This study analyzes the \$160.8 billion global green packaging industry, with forecasts for 2015 and 2020 by product, market, world region and for 19 countries. The study also evaluates company market share and profiles industry players.

#2796 ...... August 2011 ...... \$6100

### **Foodservice Disposables**

US demand for foodservice disposables is expected to increase 4.1 percent annually through 2015. Packaging products will achieve the fastest gains, followed by serviceware, napkins and other products. Retail and vending will be the fastest growing market, while the eating and drinking places segment remains dominant. This study analyzes the \$15.3 billion US foodservice disposables industry, with forecasts for 2015 and 2020 by product and market. The study also evaluates company market share and profiles industry players.

#2787...... August 2011...... \$5100

# About The Freedonia Group

The Freedonia Group, Inc., is a leading international industry market research company that provides its clients with information and analysis needed to make informed strategic decisions for their businesses. Studies help clients identify business opportunities, develop strategies, make investment decisions and evaluate opportunities and threats. Freedonia research is designed to deliver unbiased views and reliable outlooks to assist clients in making the right decisions. Freedonia capitalizes on the resources of its proprietary in-house research team of experienced economists, professional analysts, industry researchers and editorial groups. Freedonia covers a diverse group of industries throughout the United States, the emerging China market, and other world markets. Industries analyzed by Freedonia include:

Chemicals • Plastics • Life Sciences • Packaging • Building Materials • Security & Electronics • Industrial Components & Equipment • Automotive & Transportation Equipment • Household Goods • Energy/Power Equipment

#### Click here to learn more about Freedonia

# Freedonia Custom Research

Freedonia Custom Research delivers the same high quality, thorough and unbiased assessment of an industry or market as an industry study. Since the research initiative is based upon a company's specific needs, companies harness Freedonia's research capabilities and resources to answer unique questions. When you leverage the results of a Freedonia Custom Research engagement, you are able to obtain important answers to specific questions and issues associated with: mergers and acquisitions, new product launches/development, geographic expansion, entry into new markets, strategic business planning, and investment and funding decisions.

Freedonia Custom Research is ideal for companies seeking to make a strategic difference in the status quo and focus on future business growth. Working side by side with clients, Freedonia's team is able to define a research project that is customtailored to answer specific questions and provide the basis from which a company can make informed business decisions.

Catalogot Industry Studies	Freedonia
	Contention Resolutions Resolut
	-
Click here for compl	ete title lis

#### Click here to learn more about Custom Research

		and Contractioners Street Links," And in the	
the second s	And Carl 1 have not 1 and and 1	A Residence of the second provider second	Sector ( 1 day
International Accession of Control of Contro	The I design of the I is a first strength of the second strength of	an Ma and an analyze property for the second second second	<image/>

Click here to visit freedoniagroup.com