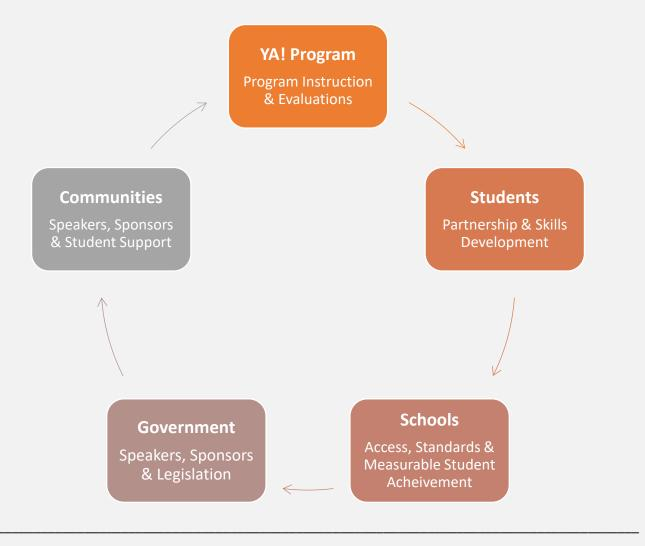


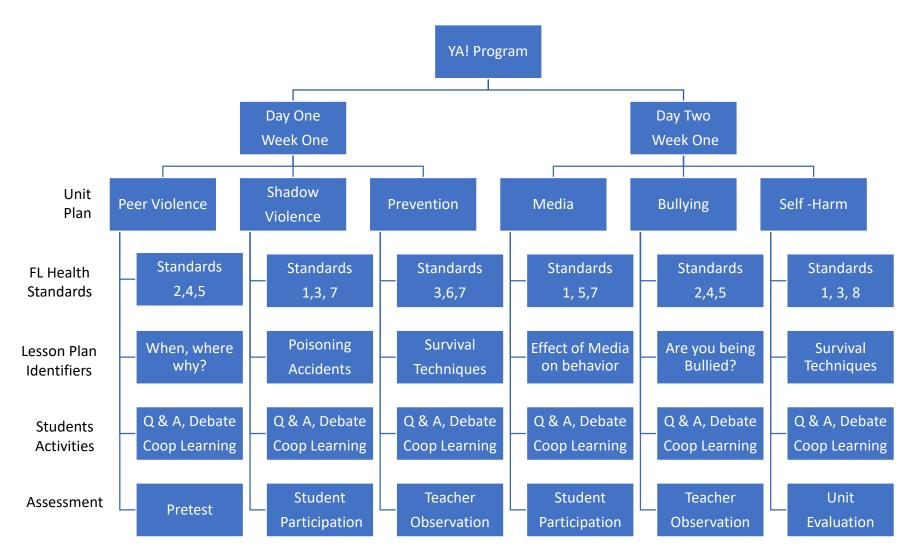
YouthAlert! (YA!) Program - A Child and Youth Violence, Bullying, and Abuse, Prevention/Health Education Curriculum Program Team Model



© YouthAlert! (YA!) 2016 859.494.3677 www.youthalert.us info@youthalert.us Page **1** of **1**

YouthAlert! (YA!) Program Curriculum Eighteen Weeks, Five Days Week, One-Hour a Day

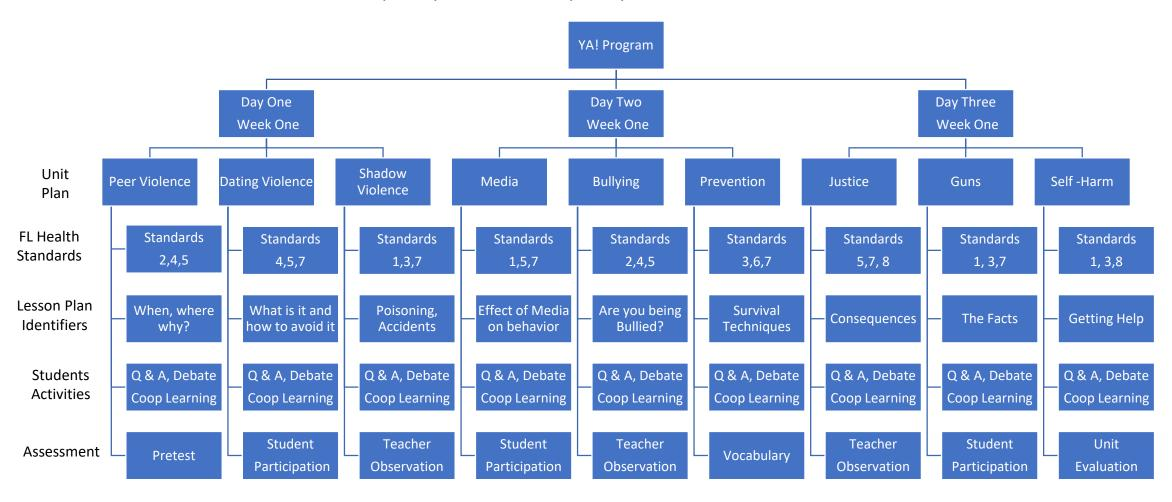
YA! Program Curriculum Framework Outline Sample No. MS3120-06001 – FL, Middle School, Two Day Session, 60 Minutes per Day, Three YA! Units per Day, Six YA! Units Total, 120 Minutes Total





YouthAlert! (YA!) Program Curriculum Eighteen Weeks, Five Days Week, One-Hour a Day

YA! Program Curriculum Framework Outline Sample No. HS3180-09001 – FL, High School, Three Day Session, 60 Minutes per Day, Three YA! Units per Day, Nine YA! Units Total, 180 Minutes Total





YouthAlert (YA!) Program - A Child and Youth Violence & Bullying Prevention/Health Education Curriculum

YouthAlert! (YA!) Program Curriculum Framework No. HS3180-9001- FL

YouthAlert! (YA!) Program Unit Plan Outline Sample

Unit Self-Harm

Florida Health Standards

Next Generation Sunshine State

Standards – Health Education, 2014. In 2012, the standards were examined and revised based on the 2008 NGSSS for Health Education. Date Adopted or Last Revised: 02/14

Benchmarks

Standard 1. Core Concepts

Standard 3. Accessing Information

Standard 8. Advocacy

HE.912.C.1.5 Analyze strategies for prevention, detection, and treatment of communicable and chronic diseases.

HE.912.B.3.4 Justify when professional health services or providers may be required

HE.912.P.8.1 Demonstrate how to influence and support others in making positive health choices.

Lesson Plan Identifiers

- 1. Get Help
- 2. Types of Self-Harm
- 3. Suicide
- 4. Ideation

Student Activities

- 1. Students Watch Presentation
- 2. Participate Q & A
- 3. Role Play Crisis Situation
- 4. Identify Local Resources

Assessment

Pretest

Vocabulary Quiz

Unit Evaluation - Answer twenty multiplechoice test with eighty percent accuracy

© YouthAlert! (YA!) 2017

YouthAlert! (YA!)

Program Units

	1. Who is YouthAlert! (YA!)?	☐ 28.1dentity Stations
	2. Why Are We Here?	□ 29.Identity Killers
	3. The Name of the Game	☐ 30.Standards
_	4. Ground Rules	☐ 31.What's Important
	5. Equality	\square 32.The High Five Principals
	6. Being Human - True Choice	☐ 33.H5 - Peace, Life, Love,
	7. All the Information	Freedom, and Equality
_	8. What Is Violence?	☐ 34.The Low Five
	9. Violence Prevention	☐ 35.Family/Close Unit
	10. Violence Prevention -	☐ 36.Inside Out
Ш	Violence and Youth	☐ 37.Anger
	11. Violence Prevention - Dating	☐ 38.Media
	Violence	$\ \square$ 39.Media – Movies, TV, and
	12. Violence Prevention -	Video
	Sexual Violence	☐ 40.Media - Video Games
	13. Violence Prevention -	☐ 41.What Is Bullying?
	Domestic Violence	\square 42.Hitting/Stealing, Gossip,
	14. Violence Prevention - Child	Ridicule, Shunning,
	Maltreatment	☐ 43.Cyber-Bullying
	15. Violence Prevention - Gang	☐ 44.How to Block
	Violence	☐ 45.Being an Upstander
	16. Violence Prevention -	\square 46.#1 Rule of Violence &
	LGBTQ	Bullying
	17. Shadow Violence	☐ 47.Survival Stories
	18. Shadow Violence -	☐ 48.Depression
	Transportation	\square 49.How to Say No
	19. Shadow Violence -	\square 50.The Way Up
	Poisoning/Substance Abuse	$\ \square$ 51.Happy is Healthy
	20. Shadow Violence – Diet	☐ 52.A Mediation Moment
	21. Shadow Violence - Pollution	☐ 53.Your Brain
	22. Why Care? Believing in	☐ 54.Your Body
	Peace	☐ 55.Justice
	23. World Violence	☐ 56.Youth Power
	24. Why do People Do Violence?	☐ 57.Weapons
	25. Who Does Violence?	☐ 58.Weapons - Guns
	26. Who Are the Victims of	☐ 59.What Is A Man?
	Violence?	☐ 60.How Did We Get Here?
	27.What Is Consent?	☐ 61.Where Are We?


YouthAlert! (YA!) Program - A Child and Youth Violence, Bullying, and Abuse, Prevention/Health Education Curriculum

YouthAlert! (YA!) Program Units


Ш	62. What it's like to be an Adult	81. The Peace Triangle			
	63. Your Independence Skills	82.Talk, Talk			
	64. Survive and Thrive	83.Research			
	65. Teamwork □ 66. Attitude	84.Mentoring			
	67.Attitude - Stress	85. How to be A Mentor			
	68.Attitude - Kindness	86.The Next Leader			
	69. Attitude - Kindness Practice	87.U.S.A.			
	70.Principle Sharpening Test	88.Religion			
	71.PST - Truth, Fairness, and	89.U.N. Declaration of Human			
	Honesty	Rights			
	72. Justified Violence	90.U.N. SDG's			
	73.Self Defense	91.A History of Violence			
	74.We the Jury	92.Hope Helps			
	75. How Not to be a Victim of	93.Raise the Bar			
	Violence	94.Summary			
	76. How to be a Victim of	95.Recommendations			
	Violence	96.Who's Listening?			
	77. Worst Case Scenario	97.A Higher Gear			
	78.Dreams	98.Interventions			
	79.Inner City	99.Free Help! Contacts			
	80.Suicide - Self-Harm	100. Continuing Education			
	Prevention	<u> </u>			




YouthAlert! (YA!) Program Unit Slide Samples A Child and Youth Violence, Bullying, and Abuse, Prevention/Health Education Curriculum







































YouthAlert! (YA!) Program Instruction Model

A Child and Youth Violence, Bullying, and Abuse, Prevention/Health Education Curriculum



12 CDC and 8 WHO Outcomes

Tech Savvy, Current, Relatable





Direct Instruction to Students with Extra Attention on Males and Minorities

Comprehesive Health Education with Special Focus on Violence Prevention Skills



Youth and Adults Working Together Equally

In-School Universal Cross-Cutting Practice
Rated Effective





YouthAlert! (YA!) Program - A Child and Youth Violence, Bullying, and Abuse, Prevention/Health Education Curriculum Potential Student Outcomes



•12 Potential Outcomes

- Reductions in perpetration and victimization of verbal and physical aggression
- Reductions in bullying and conduct problems
- Reductions in delinquency
- Reductions in the involvement in violent and nonviolent crime in young adulthood
- Reductions in smoking, alcohol, and drug use
- Reductions in depression and suicidal ideation
- Reductions in other adolescent risk behaviors (e.g., sex without a condom, multiple sex partners, risky driving)
- Increases in emotional regulation, understanding social situations, and developing effective and nonviolent solutions
- Increases in academic proficiency
- Increases in positive bystander behavior
- Increases in antibullying school policies
- Increases in positive school climate



WHO Potential effects of education and life skills on reducing violence against children

8 Potential Outcomes

- Increases in school attendance and academic success
- Reductions in child marriage
- Reductions in sexual assault
- Reductions in physical and sexual intimate partner violence victimization and perpetration
- Empowers girls and boys to recognize and protect themselves against intimate partner violence
- Reductions in aggressive and violent behaviours
- Reductions in drug use and excessive alcohol use
- Reductions in bullying behaviours



• 3 Potential Outcomes

- Short-term Outcomes:
- Participating students report gaining new knowledge, skills, and attitudes
- Long-term Outcomes:

The Evaluation Center, at the University of Colorado, Denver,

- Students report decreases in engagement in highrisk behaviors
- Schools experience a decrease in behavior referrals, in/out of school suspensions, and expulsions
- Impact:
- Communities
 experience improved
 overall health and
 safety of middle and
 high school youth



YA! Program Unit - Suicide Self-Harm - Lesson Plan No. 58

Title: YouthAlert! (YA!) Program Unit - Suicide Self-Harm - Lesson Plan No. 58 - Grades 9 - 12	Source: YouthAlert! (YA!) Program – A Child and Youth Violence, Bullying, and Abuse, Prevention/Health Education Curriculum				
Standard: Next Generation Sunshine State Standards – Health Education, 2014. In 2012, the standards were examined and revised based on the 2008 NGSSS for Health Education. Date Adopted or Last Revised: 02/14	Materials: In-Class Student Workbook, Pretest, Posttest, Presentation Slides, Presentation Videos, Presentation Instruction and Narration, Formative and Summative Assessment Youth Surveys, Graphic Organizers.				
Standard 1. Core Concepts Standard 3. Accessing Information Standard 8. Advocacy	HE.912.C.1.5 Analyze strategies for prevention, detection, and treatment of communicable and chronic diseases. HE.912.B.3.4 Justify when professional health services or providers may be required HE.912.P.8.1 Demonstrate how to influence and support others in making positive health choices.				

Learning Goal: Students will be able to identify healthy lifestyle choices. Students will list behaviors that have a negative impact on physical and mental health. Students will be able to define content vocabulary. Suicide, Self-Harm, Self-Injury, Cutting, Poisoning, Ideation, Impulsive, Contagion, Stigma, Crisis Counseling, Risk Assessment, Means Restriction.

Mini-Lesson: Students will view slides and videos that teach verbal, mental, and physical coping skills to prevent them from doing violence to others, themselves, and how to be an active bystander. Students will work in break-out groups and roundtable discussions on topics provided by the instructor. Students will work in groups to complete graphic organizers on reflections.

Work Time: Ninety-minute lesson total or expanded or contracted to fit class/academic schedule. Students will be working individually and sometimes in work groups. Access to the media material used in this program should be available to all students so they may use them throughout the instruction. Instructors work time, ten minutes pretest, twenty minutes narration



YA! Program Unit - Suicide Self-Harm - Lesson Plan No. 58

and instruction, introductory slide and slide one, five minutes video one, twenty minutes slide two, five minutes video two, twenty minutes question, answer, and group discussion time, ten minutes posttest.

Closing: Students will share their findings in writing in a student note taking handout to the educators. They will also communicate these findings verbally to the rest of the students in the class during question and answer and discussion time.

Extension: Students use a social media platform to design and promote a healthy lifestyle choice. Students design and create posters, poems, songs, skits, and presentations promoting healthy lifestyle choices. Students collaborate and list characteristics of the benefits of mentoring. Students may choose to write and/or recite personal stories of hardship and triumph.

Questions: What surprised you the most about the information discussed in this lesson?

What was the most important information you learned during this lesson? Why was it important?

How do you know the difference between choices that have a positive or negative effect?

Do you believe that others your age should participate in this lesson? Why?

Do you think that repeating this lesson will aid in your understanding of the subject and its content? How?

Support Services Identified for Students:

1-800-273-8255 National Suicide Prevention Lifeline http://www.suicidepreventionlifeline.org/

1-800-784-2433 National Hopeline Network http://www.hopeline.com/

1-800-366-8288 Self Abuse Information Line S.A.F.E. Alternatives http://www.selfinjury.com/

1-954-384-0344 Florida Initiative for Suicide Prevention https://fisponline.org/



YA! Program Unit - Suicide Self-Harm - Lesson Plan No. 58

Technology: Students will have access to videos projected from a laptop and projector, an interactive smartphone app for real-time comments, questions, and surveys, access to www.youthalert.us special section for continuing education, continuing education and student interaction on YouthAlert! (YA!) social media sites including two YouTube Channels, opportunity to sign up for smartphone text updates.

Legislation:

Florida State Statute 1003.41 - Sunshine State Standards

Florida State Statute 1003.42 (2)(n) - Required Instruction

Florida State Statute 1003.4282 - General Requirements for High School Graduation; Revised

Florida State Statute 1003.46 - Health Education; Instruction in Acquired Immune Deficiency Syndrome

Florida State Statute 787.06 - Human trafficking











1

58

59

60

61

Slide 1-Introduction, Slide 58-Instruction Slide One, Slide 59-Video-Exclusion, Slide 60-Instruction Slide Two, Slide 61-Video-Support Information

© YouthAlert! (YA!) 2017

Protect Your Identity

This Means You Too! – Protect Yourself from Yourself!

Surprise - What applies to them vs. you, you vs. them also applies to you vs. you.









Don't Push Your Own Buttons

Don't Call Out the Low five Principles

Don't Hurt Yourself



Don't be a Robot



Don't Turn into Mush



Don't Self-Destruct



Peace is a Triangle

Our Greatest Human Concern. We are Too Self-Destructive

Protect Your Identity

This Means You Too! – Protect Yourself from Yourself

"The violence done us by others is often less painful than that which we do to ourselves." François de la Rochefoucauld (1613-1680), French author.



No One Allowed Not Even You



Life is Rare, Limited – We're Lucky At least Try to Make it Work



Kids Highest Pressure Friends/Family/School



Learning/Confusing Deadlines



Physically & Mentally Changing



End of the World/No Tomorrow



Self Harm/Pain Explosion **Underlying Issues** Victims not Heroes - No Favor




#1 Job/Purpose **Survive Your Youth**



#1 Advise – Tomorrow is another Day One Day can make all the Difference



Talk!



CALL 1-800-273-TALK

NATIONAL SUICIDE PREVENTION LIFELINE
SUICIDE PREVENTION LIFELINE.ORG



YouthAlert (YA!) Violence & Bullying Prevention/Health Program Student Worksheet One

Name	<u>Date</u>	Class
A. What is Violence?	A. What is	s Violence?
Before Presentation	After Present	tation
B. How can I avoid being a victim of violence?	B. How ca	nn I avoid being a victim of violence?
Before Presentation	After Preser	ntation
C. How can I get out of a dangerous situation?	C. How ca	an I get out of a dangerous situation?
Before Presentation	After Prese	entation
D. What is Bullying?	D. What i	is Bullying?
Before Presentation	After Prese	
E. How can I help stop teen suicide?	E. How c	an I help stop teen suicide?
Before Presentation	After Prese	



YouthAlert (YA!) Violence & Bullying Prevention/Health Program Student Worksheet One

<u>Notes</u>	
	_
	_
	—
	_
	_
	_
	_
	_



Follow Up Discussion Topics for Students

Follow Up Discussion Topics for Students after the YouthAlert! (YA!) VBPHP

Why is it worth surviving?

Do you think differently about violence now? If so in what way?

How do you think your fellow classmates reacted to the presentation?

Did you feel like everyone is was treated completely equal during the presentation? If so, how did that feel?

Do you think you would be more compassionate, empathetic, kind, after the presentation? Why?

Are you more likely to stand up for someone being bullied now? Why?

Are you less likely to get into a fight now? Why?

Did the presentation make you think about things differently? If so what?

If you can ask the presenter anything, what would it be?

If you would have a message to you fellow students after the presentation, what would it be?

What do you remember most about the presentation?

What surprised you the most about what you learned in the presentation?

Would you like the presentation to come back or continue?

What subject matter was not covered by the presentation, which you hope will be covered next time?

What subject that was covered do you wish had more time spent on it?

Do you wish other student in your school could see this presentation?

How would you make this presentation more relevant to your life?

Do you think your survival chances are better or worse after the presentation?

Would you like to email or tweet any comments to YouthAlert! (YA!) about the presentation?

Will this presentation change anything?

Is the presentation on the right track or wrong track? If so why?

Do you now think that adults and youth now need to work together equally to reduce violence and bullying?



YouthAlert (YA!) Violence & Bullying Prevention/Health Program Quiz - 20 Multiple Choice Questions (Circle One)

Name	·	Teache	r Grade	Date
1.	Violence is:			
very,	very, bad pain	> fun	happens only to other pe	ople sometimes works
2.	Attitude is Eve	erything:		
if you	're tough wh	nen you ignore people	your attitude is kindi	if people respect you
3.	My First Purpe	ose is:		
to hav	ve fun	to do well in school	to make friends	to survive my youth
4.	All People ar	e Equal Because:		
It's wh	at adults believe	no one has a special	view or angle> It's what kids	believe people are not equal
5.	Bullying is:			
neces	ssary sometimes	can't be stopped	only when someon	e hits you forever
6.	You Should A	Always Recognize:		
a true	choice that you	don't always have choic	ces that you have no choice	e choice is only for some people
7.	Most People	are Already:		
violer	nt	peaceful	mean	happy
8.	The Rule of Vio	lence:		
	you	get away with violence	sometimes only crimina	ls do violence
	0	nly men do violence	doing violence brings viol	ence to you
9.	You are a You	<u>h Until you:</u>		
gradu	uate High Schoo	l have a boyfriend	/girlfriend are 24 year	s of age get into a fight
10	. <u>Violence is Or</u>	nly Allowed When:		
they h	nad it coming	l do it	someone insults me	it's real self-defense



YouthAlert (YA!) Violence & Bullying Prevention/Health Program Quiz - 20 Multiple Choice Questions (Circle One)

11. A Youth's Destiny is:										
doomed	To live a long and h	appy life die young	win over other people							
12. The Root of Evil is:										
money	men	politics	selfishness							
13. Most You	13. Most Youth Get Hurt by:									
family	themselves	friends	strangers							
14. <u>How to E</u>	scape a Violent Situatio	on:								
walk away	make some noise	do nothing all three	none of these three							
15. <u>One of th</u>	ne Best Ways to be an U	pstander is to:								
keep a journal	keep it a secret	bully them back	tell someone							
16. Most Vic	tims of Violence are:									
girls	boys	children	adults							
17. <u>Adults lik</u>	ce to:									
ignore kids	be the hero	tease kids	be the enemy							
18 Youth Nee	ed to Learn How to Juggle	things to:								
become independent	enjoy more d	rama in school be super	ior impress teachers							
19. The Number One Age Group for doing Violence is:										
12-18	19-24	25-30	31 or older							
20. When Ped	20. When People Disrespect you:									
be sympathetic	it's their flaw	disrespect them back	get your friends against them							

YouthAlert! (YA!) Violence & Bullying Prevention/Heath Program - Student/Youth School Year-End Survey



YouthAlert! (YA!) 859.494.3677 Voice 859.233.1999 Fax

YouthAlert! (YA!) Violence & Bullying Prevention/Heath Program - Student/Youth School Year-End Survey requests your help. Please complete the following Survey based on your experince since vieiwng the YouthAlert! (YA!) Violence & Bullying Prevention/Health Program Presentation.								
Student Name:		School			Survey Date	Survey Date		
Age		Grade			Gender	Gender		
1.	The Presentat	ion wa	s a positi	ve experien	ce.			
	Strongly Agree		Agree		Disagree		Don't Know	
2.	2. I have been more aware of bullying and violence since the Presentation.							
	Strongly Agree		Agree		Disagree		Don't Know	
3.	3. I have avoided bullying and violence more since the Presentation.							
	Strongly Agree		Agree		Disagree		Don't Know	
4.	4. I am leading a more peaceful life since the Presentation.							
	Strongly Agree		Agree		Disagree		Don't Know	
5.	5. I have helped others who were being bullied since the Presentation.							
	Strongly Agree		Agree		Disagree		Don't Know	

6. I have put into practice what I learned in the Presentation.							
□ Strongly Agree		Agree		Disagree		Don't Know	
7. I have more self-	este	eem since the Pres	ent	tation.			
☐ Strongly Agree		Agree		Disagree		Don't Know	
8. I could learn more and support what I already know if I saw the Presentation again.							
☐ Strongly Agree		Agree		Disagree		Don't Know	
9. I remember man	y po	ositive things abou	ut tl	he Presentation.			
☐ Strongly Agree		Agree		Disagree		Don't Know	
10. I have felt and	act	ed more equal an	d ki	ind since the Prese	nta	tion.	
☐ Strongly Agree		Agree		Disagree		Don't Know	
11. I have been more focused on surviving my teen years since the Presentation.							
☐ Strongly Agree		Agree		Disagree		Don't Know	
12. I have seen a positive change in my peers who have also seen the Presentation.							
☐ Strongly Agree		Agree		Disagree		Don't Know	
Comments:							

Thank you very much for taking the time to complete this survey. Your feedback is valued and very much appreciated!

YA!

YouthAlert (YA!) Program

A Child and Youth Violence, Bullying, and Abuse, Prevention/Health Education Curriculum.

Florida's Student Health Education Standards for High Schools and Corresponding YouthAlert! (YA!) Program Units

CPALMS (Collaborate, Plan Align Learn, Motivate, Share) is an online toolbox of information, vetted resources, and interactive tools that helps educators effectively implement teaching standards. It is the State of Florida's official source for standards information and course descriptions. Florida State University. CPALMS is a trademark of Florida State University.

The standards and corresponding benchmarks encompass one or more of the twelve components of health education: community health, consumer health, environmental health, family life, mental and emotional health, injury prevention and safety, nutrition, personal health, prevention and control of disease, teen dating violence, internet safety, and substance use and abuse.

The following standards focus on yearly instruction to ensure that students gain adequate exposure to health information and practices. Students advancing through the grades are expected to meet each year's grade specific standards and retain or further develop skills and understandings mastered in preceding grades.

CPALMS Standards Health Education Grade: 9-12. Date Adopted or Last Revised: 02/14. 40 Benchmarks and 146 Independents.

Florida Health Standards General Outline

Standard 1: CORE CONCEPTS- Comprehend concepts related to health promotion and disease prevention to enhance health.

CPALM Strand HE.912.C: Health Literacy Concepts - Standard 1

8 Related Benchmarks - 25 Access Points

Standard 2: Internal and External Influence- Analyze the influence of family, peers, culture, media, technology, and other factors on health behaviors.

CPALM Strand HE.912.C: Health Literacy Concepts - Standard 2

9 Related Benchmarks - 27 Access Points

Standard 3: Accessing Information- Demonstrate the ability to access valid health information, products, and services to enhance health.

CPALM Strand HE.912.B: Health Literacy Responsible Behavior - Standard 3

4 Related Benchmarks - 24 Access Points

Standard 4: Interpersonal Communication- Demonstrate the ability to use interpersonal communication skills to enhance health and avoid or reduce health risks.

CPALM Strand HE.912.B: Health Literacy Responsible Behavior - Standard 4

1



YouthAlert (YA!) Program

A Child and Youth Violence, Bullying, and Abuse, Prevention/Health Education Curriculum.

4 Related Benchmarks - 24 Access Points

Standard 5: Decision Making - Demonstrate the ability to use decision-making skills to enhance health.

CPALM Strand HE.912.B: Health Literacy Responsible Behavior - Standard 5

5 Related Benchmarks - 15 Access Points

Standard 6: Goal Setting- Demonstrate the ability to use goal-setting skills to enhance health.

CPALM Strand HE.912.B: Health Literacy Responsible Behavior - Standard 6

4 Related Benchmarks - 13 Access Points

Standard 7: Self Management - Demonstrate the ability to practice advocacy, health-enhancing behaviors, and avoidance or reduction of health risks for oneself.

CPALM Strand HE.912.P: Health Literacy Promotion - Standard 7

2 Related Benchmarks - 6 Access Points

Standard 8: Advocacy - Demonstrate the ability to advocate for individual, peer, school, family, and community health.

CPALM Strand HE.912.P: Health Literacy Promotion - Standard 8

4 Related Benchmarks - 12 Access Points

CPALM Strand HE.912.C: Health Literacy Concepts - Standard 1

YA! Units: The Name of the Game, Ground Rules, Equality, Being Human - True Choice, Shadow Violence, Shadow Violence - Poisoning/Substance Abuse, Shadow Violence - Diet, Shadow Violence - Pollution, Why Care? Why do People do Violence? Who Does Violence? Who Are the Victims of Violence? What Is Consent? Identity Stations, Standards, The High Five Principals, H5 - Peace, Life, Love, Freedom, and Equality, How Did We Get Here? Where Are We? Close Unit, What It's Like to Be an Adult, Your Independence, Teamwork, Attitude, Attitude - Stress, Attitude - Kindness, Principle Sharpening Test, PST - Truth, Fairness and Honesty, Justified Violence, Research, The Next Leader, USA, Religion, Hope Helps, Summary, Recommendations, No Time to Lose, Continuing Education.

CPALMs Standard 1 HE.912.C.1 : Core Concepts - Comprehend concepts related to health promotion and disease prevention to enhance health.

CDC NHES Standard 1. Students will comprehend concepts related to health promotion and disease prevention to enhance health.

8 Related Benchmarks - 25 Access Points - (YA! Unit: example)

Benchmark - HE.912.C.1.1: Predict how healthy behaviors can affect health status. (Making positive choices/avoiding risky behaviors: healthy food, substance abuse, and healthy relationship skills; regular medical

2



YouthAlert (YA!) Program

A Child and Youth Violence, Bullying, and Abuse, Prevention/Health Education Curriculum.

and dental screenings, regular physical activity, and workplace safety.) (YA! Unit: Being Human - True Choice)

Independent - HE.912.C.1.In.a: Explain how healthy behaviors can affect health status, such as healthy fast-food selections, regular medical screenings, and regular physical activity.

Supported - HE.912.C.1.Su.a: Identify how healthy behaviors can affect health status, such as healthy fast-food selections, regular medical screenings, and regular physical activity.

Participatory - HE.912.C.1.Pa.a: Recognize ways personal health can be affected by healthy behaviors, such as healthy fast-food selections, regular medical checkups, and physical activity.

Benchmark - HE.912.C.1.2: Interpret the significance of interrelationships in mental/emotional, physical, and social health. (Substance abuse, eating disorders, sexual behaviors, healthy/unhealthy relationships, self esteem, stress/anger management, and regular exercise.) (YA! Unit: Why Care?)

Independent - HE.912.C.1.In.b: Explain the interrelationships of mental/emotional, intellectual, physical, and social health, such as how drinking alcohol or sexual activity impacts physical, social, and mental/emotional dimensions of health.

Supported - HE.912.C.1.Su.b: Identify the interrelationship between healthy behaviors and the dimensions of health (physical, mental/emotional, social, and intellectual), such as how drinking alcohol or sexual activity impacts physical and social dimensions of health.

Participatory - HE.912.C.1.Pa.b: Distinguish between healthy and unhealthy physical, mental/emotional, social, and intellectual behaviors, such as drinking alcohol or avoiding alcohol, and appropriate or inappropriate sexual behaviors.

Benchmark - HE.912.C.1.3: Evaluate how environment and personal health are interrelated. (Food options within a community, prenatal care services, availability of recreational facilities, air quality, weather safety awareness, and weather, air, and water conditions.) (YA! Unit: The Name of the Game)

Independent - HE.912.C.1.In.c: Explain how environment and personal health are interrelated, such as food options within a community and availability of recreational facilities.

Supported - HE.912.C.1.Su.c: Identify ways selected environmental factors can affect personal health, such as food options within a community and availability of recreational facilities.

Participatory - HE.912.C.1.Pa.c: Recognize environmental factors and related personal health behaviors, such as having recreational facilities available and increased physical activity.

Benchmark - HE.912.C.1.4: Propose strategies to reduce or prevent injuries and health problems.

YA!

YouthAlert (YA!) Program

A Child and Youth Violence, Bullying, and Abuse, Prevention/Health Education Curriculum.

(Mandatory passenger restraint/helmet laws, refusal skills, mandatory immunizations, healthy relationship skills, and improve inspection of food sources.) (YA! Unit: Shadow Violence)

Independent - HE.912.C.1.In.d: Describe strategies to reduce or prevent injuries and health problems, such as mandatory passenger- restraint and helmet laws, mandatory immunizations, and proper handling of food.

Supported - HE.912.C.1.Su.d: Identify strategies to reduce or prevent injuries and other adolescent health problems, such as mandatory passenger-restraint and helmet laws, mandatory immunizations, and proper handling of food.

Participatory - HE.912.C.1.Pa.d: Recognize a strategy to prevent injury and adolescent health problems, such as mandatory passenger- restraint/helmet laws, or proper handling of food.

Benchmark - HE.912.C.1.5: Analyze strategies for prevention, detection, and treatment of communicable and chronic diseases. (Health prevention, detection, and treatment of: breast and testicular cancer, suicide, obesity, and industrial related chronic disease.) (YA! Unit: Free Help! Contacts)

Independent - HE.912.C.1.In.e: Describe strategies for prevention, detection, and treatment of common communicable and chronic diseases, such as preventing and treating obesity, early detection of cancer, and getting adequate physical exercise to help prevent diabetes and heart disease.

Supported - HE.912.C.1.Su.e: Identify common strategies for prevention, detection, and treatment of common communicable and chronic diseases, such as preventing and treating obesity, early detection of cancer, and getting adequate physical exercise to help prevent diabetes and heart disease.

Participatory - HE.912.C.1.Pa.e: Recognize selected strategies for prevention of common communicable diseases, such as sanitization, avoiding direct contact with infection, and proper disposal of hygiene products.

Benchmark - HE.912.C.1.6: Evaluate the relationship between access to health care and health status. (Early detection and treatment of cancer, HIV, and diabetes, bipolar disorder, schizophrenia, childhood disease or illness, and first responder care.) (YA! Unit: Research)

Independent - HE.912.C.1.In.f: Identify the relationship between access to health care and health status, such as availability of sources of checkups for early detection and treatment of cancer, HIV, diabetes, bipolar disorder, or schizophrenia.

Supported - HE.912.C.1.Su.f: Recognize the relationship between access to health care and health status, such as availability of sources of checkups for early detection and treatment of cancer, HIV, diabetes, bipolar disorder, or schizophrenia.

Participatory - HE.912.C.1.Pa.f: Associate access to health care with good health, such as obtaining screenings, having checkups, or receiving treatment.



YouthAlert (YA!) Program

A Child and Youth Violence, Bullying, and Abuse, Prevention/Health Education Curriculum.

Benchmark - HE.912.C.1.7: Analyze how heredity and family history can impact personal health. (Drug use, family obesity, heart disease, mental health, and non-communicable illness or disease.) (**YA! Unit:** Family/Close Unit)

Independent - HE.912.C.1.In.g: Explain how heredity and family history can impact personal health, such as drug use, family obesity, heart disease, and mental health.

Supported - HE.912.C.1.Su.g: Describe ways personal health can be affected by heredity and family history, such as drug use, family obesity, heart disease, and mental health.

Participatory - HE.912.C.1.Pa.g: Recognize ways personal health can be affected by heredity or family history, such as drug use, family obesity, heart disease, and mental health.

Benchmark - HE.912.C.1.8: Assess the degree of susceptibility to injury, illness, or death if engaging in unhealthy/risky behaviors. (Risks associated with alcohol abuse, including poison, date rape, and death, cancer and chronic lung disease related to tobacco use, overdose from drug use, child abuse or neglect, and dating violence.) (YA! Unit: Violence Prevention)

Independent - HE.912.C.1.In.h: Predict the likelihood of injury, illness, or death from engaging in unhealthy behaviors, such as death from alcohol poisoning, cancer and chronic lung disease related to tobacco use, overdose from illegal drug use, or engaging in risky games.

Supported - HE.912.C.1.Su.h: Describe the likelihood of injury, illness, or death from engaging in unhealthy behaviors, such as death from alcohol poisoning, cancer and chronic lung disease related to tobacco use, overdose from illegal drug use, or engaging in risky games.

Participatory - HE.912.C.1.Pa.h: Recognize likely injuries or illnesses resulting from engaging in unhealthy behaviors, such as death or injury from drinking and driving, injuries resulting from fighting and bullying, and infections from poor hygiene.

CPALM Strand HE.912.C: Health Literacy Concepts - <u>Standard 2</u>

YA! Units: Why Are We Here? Why You Are Here? Ground Rules, The Name Of The Game, Equality, Being Human - True Choice, All the Information, What Is Violence? Violence Prevention, Why Care? Believing in Peace, World Violence, Why Do People do Violence? Who Does Violence? Family/Close Unit, Anger, Media, Media – Movies, TV and Video, Media - Video Games, What Is Bullying? Hitting/Stealing, Cyber-Bullying, Being an Upstander, #1 Rule of Violence & Bullying, Survival Stories, Depression, How to Say No, Weapons – Guns, What Is A Man? Your Independence, Teamwork, Attitude, Attitude – Stress, Attitude – Kindness, Principle Sharpening Test, PST - Truth, Fairness and Honesty, We the Jury, How Not to be a Victim of Violence, How to be a Victim of Violence, Worst Case Scenario, Dreams, Inner City, Research, USA, Religion, Free Help! Contacts.



YouthAlert (YA!) Program

A Child and Youth Violence, Bullying, and Abuse, Prevention/Health Education Curriculum.

CPALMs Standard 2 HE.912.C.2: Internal and External Influence - Analyze the influence of family, peers, culture, media, technology, and other factors on health behaviors.

CDC NHES Standard 2. Students will analyze the influence of family, peers, culture, media, technology, and other factors on health behaviors.

9 Related Benchmarks - 27 Access Points - (YA! Unit: example)

Benchmark - HE.912.C.2.1: Analyze how the family influences the health of individuals. (Nutritional management of meals, composition of and relationships within families, and health insurance status.) (YA! Unit: Family/Close Unit)

Independent - HE.912.C.2.In.a: Explain how the family influences the health of individuals, such as nutritional management of meals, the composition of the family, and health-insurance status

Supported - HE.912.C.2.Su.a: Describe how the family influences the health of individuals, such as providing nutritious meals, the composition of the family, and health-insurance status.

Participatory - HE.912.C.2.Pa.a: Recognize selected ways the family influences the health of family members, such as providing nutritious meals and the composition of the family.

Benchmark - HE.912.C.2.2: Compare how peers influence healthy and unhealthy behaviors. (Binge drinking and social groups, sexual coercion (pressure, force, or manipulation) by a dating partner, students' recommendations for school vending machines, healthy lifestyle, review trends in current and emerging diseases, and use of helmets and seatbelts.) (YA! Unit: Violence Prevention – Peer to Peer)

Independent - HE.912.C.2.In.b: Examine how peers influence healthy and unhealthy behaviors, such as binge drinking and social groups, pressuring a girlfriend or boyfriend to be sexually active, and student recommendations for school vending machines.

Supported - HE.912.C.2.Su.b: Describe how peers influence healthy and unhealthy behaviors, such as drinking alcohol in social groups, pressuring a girlfriend or boyfriend to be sexually active, and making recommendations for school vending machines.

Participatory - HE.912.C.2.Pa.b: Recognize ways peers influence healthy or unhealthy behaviors, such as drinking alcohol in social groups, pressuring a girlfriend or boyfriend to be sexually active, and making recommendations for school vending machines.

Benchmark - HE.912.C.2.3: Assess how the school and community can affect personal health practice and behaviors. (Healthier foods, required health education, health screenings, and enforcement of "no tolerance" policies related to all forms of violence, and AED availability and training.) (YA! Unit: Why You Are Here?)

YA!

YouthAlert (YA!) Program

A Child and Youth Violence, Bullying, and Abuse, Prevention/Health Education Curriculum.

Independent - HE.912.C.2.In.c: Describe how the school and community can influence personal health practice and behavior, such as healthy foods in vending machines, required health education, and health screenings.

Supported - HE.912.C.2.Su.c: Identify how the school and community can influence personal health practice and behavior, such as having healthy food in vending machines, required health education, and health screenings.

Participatory - HE.912.C.2.Pa.c: Recognize ways the school and community can influence personal health, such as having healthy food in vending machines, required health education, and health screenings.

Benchmark - HE.912.C.2.4: Evaluate how public health policies and government regulations can influence health promotion and disease prevention. (Seat belt enforcement, underage alcohol sales, reporting communicable diseases, child care, and AED availability.) (YA! Unit: Free Help! Contacts)

Independent - HE.912.C.2.In.d: Describe how public-health policies and government regulations can influence health promotion and disease prevention, such as enforcing seat-belt laws, preventing underage alcohol sales, and reporting communicable diseases.

Supported - HE.912.C.2.Su.d: Identify ways school and public-health policies can influence health promotion and disease prevention, such as enforcing seat-belt laws, preventing underage alcohol sales, and reporting communicable diseases.

Participatory - HE.912.C.2.Pa.d: Recognize ways selected school and public-health policies can influence health promotion and disease prevention, such as enforcing seat-belt laws, preventing underage alcohol sales, and assessing health status.

Benchmark - HE.912.C.2.5: Evaluate the effect of media on personal and family health. (Comparison of brand name/store brand items in home, analyzes television viewing habits, identifying effective PSAs, consumer skills, advertisements of health-related community resources, participation in risky behaviors, and deconstructs media to identify promotion of unhealthy stereotypes, and normalization of violence.) (**YA! Unit: Media**)

Independent - HE.912.C.2.In.e: Examine the effect of media on personal and family health, such as comparing name- and store-brand items in the home, analyzing television-viewing habits, and identifying effective public-service announcements (PSAs).

Supported - HE.912.C.2.Su.e: Describe the effect of media on personal and family health, such as comparing name- and store-brand items in the home, analyzing television-viewing habits, and identifying effective public-service announcements (PSAs).

Participatory - HE.912.C.2.Pa.e: Recognize the effect of media on personal and family health, such as television-viewing habits and sedentary lifestyle and identifying effective public-service announcements (PSAs).

YA!

YouthAlert (YA!) Program

A Child and Youth Violence, Bullying, and Abuse, Prevention/Health Education Curriculum.

Benchmark - HE.912.C.2.6: Evaluate the impact of technology on personal, family, and community health. (AED use in community, pedestrian cross walks with audible directions, type of information requested from local 211/hotlines or websites, consumer websites, Internet safety, and disease prevention and control.) (YA! Unit: Media - Video Games)

Independent - HE.912.C.2.In.f: Explain the impact of technology on personal, family, or community health, such as the availability of automated external defibrillators (AEDs) in the community, audible directions on pedestrian crosswalks, and hotlines such as 211 or related websites.

Supported - HE.912.C.2.Su.f: Describe the impact of technology on personal, family, and community health, such as the availability of automated external defibrillators (AEDs) in the community, audible directions on pedestrian crosswalks, and hotlines such as 211 or related websites.

Participatory - HE.912.C.2.Pa.f: Recognize a way that technology impacts personal, family, or community health, such as the availability of audible directions on pedestrian crosswalks or hotlines such as 211 or related websites.

Benchmark - HE.912.C.2.7: Analyze how culture supports and challenges health beliefs, practices, and behaviors. (Various cultures' dietary patterns, rites of passage, courtship practices, family roles, personal relationships, ethics, and parenting.) (YA! Unit: Media)

Independent - HE.912.C.2.In.g: Describe ways that culture supports and challenges health beliefs, practices, and behaviors, such as dietary patterns, rites of passage, and courtship practices.

Supported - HE.912.C.2.Su.g: Identify ways culture influences health beliefs, practices, and behaviors, such as dietary patterns, rites of passage, and courtship practices.

Participatory - HE.912.C.2.Pa.g: Recognize ways common social or cultural practices (norms) influence healthy and unhealthy behaviors, such as becoming a teen parent, binge drinking, dietary patterns, rites of passage, and courtship practices.

Benchmark - HE.912.C.2.8: Analyze how the perceptions of norms influence healthy and unhealthy behaviors. (Driving over the speed limit, teen parenting, binge drinking, relationships, parenting, health information, environmental practices, and media messages.) (YA! Unit: Media – Movies, TV and Video)

Independent - HE.912.C.2.In.h: Describe how the perceptions of social norms influence healthy and unhealthy behaviors, such as driving over the speed limit, becoming a teen parent, and binge drinking.

Supported - HE.912.C.2.Su.h: Describe how the perceptions of selected social norms influence healthy and unhealthy behaviors, such as driving over the speed limit, becoming a teen parent, and binge drinking.



YouthAlert (YA!) Program

A Child and Youth Violence, Bullying, and Abuse, Prevention/Health Education Curriculum.

Participatory - HE.912.C.2.Pa.h: Recognize ways common social or cultural practices (norms) influence healthy and unhealthy behaviors, such as becoming a teen parent, binge drinking, dietary patterns, rites of passage, and courtship practices

Benchmark - HE.912.C.2.9: Evaluate the influence of personal values, attitudes, and beliefs about individual health practices and behaviors. (Social conformity, self-discipline, and impulse vs. delayed gratification.) (YA! Unit: Religion)

Independent - HE.912.C.2.In.i: Explain how personal values, attitudes, and beliefs influence individual health practices and behaviors.

Supported - HE.912.C.2.Su.i: Identify how personal values, attitudes, and beliefs influence individual health practices and behaviors.

Participatory - HE.912.C.2.Pa.i: Identify how a personal value, attitudes, or belief influences an individual health practice or behavior.

CPALM Strand HE.912.B: Health Literacy Responsible Behavior - Standard 3

YA! Units: Who is YouthAlert! (YA!)? Why Are We Here? Why You Are Here? The Name of the Game, Ground Rules, Equality, Being Human - True Choice, All The Information, Why Care? Believing in Peace, World Violence, Why do People do Violence? Who Does Violence? Identity Stations, Identity Killers, Family/Close Unit, Anger, Media, Media – Movies, TV and Video, Media - Video Games, Survival Stories, Depression, How to Say No, Your Brain, Justice, Youth Power, Weapons, Weapons – Guns, What Is A Man? How Did We Get Here? Where Are We? What It's Like to Be an Adult, Your Independence, Teamwork, Attitude, Attitude – Stress, Attitude – Kindness, Principle Sharpening Test, We the Jury, Inner City, Suicide - Self-Harm Prevention, The Peace Triangle, Research, The Next Leader, Summary, Free Help! Contacts, Continuing Education.

CPALMs Standard 3 HE.912.B.3 : Accessing Information - Demonstrate the ability to access valid health information, products, and services to enhance health.

CDC NHES Standard 3. Students will demonstrate the ability to access valid information, products, and services to enhance health.

4 Related Benchmarks - 24 Access Points - (YA! Unit: example)

Benchmark - HE.912.B.3.1: Verify the validity of health information, products, and services. (Understanding product packaging claims, magazine articles, diet/nutritional supplements, energy drinks, exercise video or equipment, tanning salon, fitness club, health professionals, health-related community resources, and CPR procedure, qualifications of service provider, type of service, type of product, product safety, and reliability.) (YA! Unit: Research)

YA!

YouthAlert (YA!) Program

A Child and Youth Violence, Bullying, and Abuse, Prevention/Health Education Curriculum.

Independent - HE.912.B.3.In.a: Use given criteria to assess the validity of health information, products, and services, such as magazine articles, diet or nutritional supplements, energy drinks, exercise videos or equipment, tanning salons, fitness clubs, environmentalists, and health professionals.

Supported - HE.912.B.3.Su.a: Use given criteria to determine the validity of selected health information, products, and services, such as magazine articles, diet or nutritional supplements, energy drinks, exercise videos or equipment, tanning salons, fitness clubs, environmentalists, and health professionals.

Participatory - HE.912.B.3.Pa.a: Verify accurate (valid) health information, products, and services by confirming with a trusted adult or health professional.

Benchmark - HE.912.B.3.2: Compile data reflecting the accessibility of resources from home, school, and community that provide valid health information. (Internet, family members, nurse, guidance counselor, physician, clinic, hotline, support group, community agencies, domestic/dating violence service provider, and first aid training location, expense, services available, eligibility, scheduling appointments, healthcare, and mental health resources.) **(YA! Unit: All The Information)**

Independent - HE.912.B.3.In.b: Describe accessible resources in the home, school, and community that provide valid health information, such as Internet sites, family members, nurses, guidance counselors, physicians, clinics, hotlines, and support groups.

Supported - HE.912.B.3.Su.b: Identify accessible resources in the home, school, and community that provide valid health information, such as Internet sites, family members, nurses, guidance counselors, physicians, clinics, hotlines, and support groups.

Participatory - HE.912.B.3.Pa.b: Recognize the accessibility of selected products and services that enhance health, such as location, expense, services available, eligibility, and appointment scheduling.

Benchmark - HE.912.B.3.3: Justify the validity of a variety of technologies to gather health information. (Internet, telephone, 911 access, medical technology: X-rays, ultrasound, mammogram, thermal imaging, and MRI.) (YA! Unit: The Name Of The Game)

Independent - HE.912.B.3.In.c: Describe common technologies that provide valid health information, such as the Internet, telephone, 911 access, and medical technology including X-rays, ultrasounds, mammograms, and MRIs.

Supported - HE.912.B.3.Su.c: Identify selected technologies that provide valid health information, such as the Internet, telephone, 911 access, and medical technology including X-rays, ultrasounds, mammograms, and MRIs.

Participatory - HE.912.B.3.Pa.c: Recognize selected technologies that provide valid health information, such as the Internet, telephone, 911 access, and medical technology, including X-rays.

YA!

YouthAlert (YA!) Program

A Child and Youth Violence, Bullying, and Abuse, Prevention/Health Education Curriculum.

Benchmark - HE.912.B.3.4: Justify when professional health services or providers may be required. (Injury, depression, suicide, drug abuse, medical emergency, 911, child abuse, domestic and/or dating violence, and natural or man-made conditions.) (YA! Unit: Free Help! Contacts)

Independent - HE.912.B.3.In.d: Explain when professional health services or providers may be required, such as for injury, depression, suicide, drug abuse, a medical emergency, child abuse, or domestic violence.

Supported - HE.912.B.3.Su.d: Describe when professional health services may be required, such as for injury, depression, suicide, drug abuse, a medical emergency, child abuse, or domestic violence.

Participatory - HE.912.B.3.Pa.d: Identify a selected situation when a professional health service or provider may be required, such as for injury, depression, suicide, drug abuse, a medical emergency, child abuse, or domestic violence.

Independent

- : Use given criteria to assess the validity of health information, products, and services, such as magazine articles, diet or nutritional supplements, energy drinks, exercise videos or equipment, tanning salons, fitness clubs, environmentalists, and health professionals.
- : Describe accessible resources in the home, school, and community that provide valid health information, such as Internet sites, family members, nurses, guidance counselors, physicians, clinics, hotlines, and support groups.
- : Describe common technologies that provide valid health information, such as the Internet, telephone, 911 access, and medical technology including X-rays, ultrasounds, mammograms, and MRIs.
- : Explain when professional health services or providers may be required, such as for injury, depression, suicide, drug abuse, a medical emergency, child abuse, or domestic violence.

Supported

- : Use given criteria to determine the validity of selected health information, products, and services, such as magazine articles, diet or nutritional supplements, energy drinks, exercise videos or equipment, tanning salons, fitness clubs, environmentalists, and health professionals.
- : Identify accessible resources in the home, school, and community that provide valid health information, such as Internet sites, family members, nurses, guidance counselors, physicians, clinics, hotlines, and support groups.
- : Identify selected technologies that provide valid health information, such as the Internet, telephone, 911 access, and medical technology including X-rays, ultrasounds, mammograms, and MRIs.
- : Describe when professional health services may be required, such as for injury, depression, suicide, drug abuse, a medical emergency, child abuse, or domestic violence.

YouthAlert (YA!) Program

A Child and Youth Violence, Bullying, and Abuse, Prevention/Health Education Curriculum.

Participatory

- : Verify accurate (valid) health information, products, and services by confirming with a trusted adult or health professional.
- : Recognize the accessibility of selected products and services that enhance health, such as location, expense, services available, eligibility, and appointment scheduling.
- : Recognize selected technologies that provide valid health information, such as the Internet, telephone, 911 access, and medical technology, including X-rays.
- : Identify a selected situation when a professional health service or provider may be required, such as for injury, depression, suicide, drug abuse, a medical emergency, child abuse, or domestic violence.

CPALM Strand HE.912.B: Health Literacy Responsible Behavior - Standard 4

YA! Units: Who is YouthAlert! (YA!)? Why Are We Here? Why You Are Here? The Name of the Game, Ground Rules, Equality, Being Human - True Choice, All The Information, What Is Consent? Identity Stations, Identity Killers, Standards, The High Five Principals, H5 - Peace, Life, Love, Freedom, and Equality, Family/Close Unit, Anger, Being an Upstander, Survival Stories, Depression, How to Say No, Your Brain, Justice, Youth Power, What Is A Man? How Did We Get Here? Where Are We? What It's Like to Be an Adult, Your Independence, Teamwork, Attitude, Attitude – Stress, Attitude – Kindness, Principle Sharpening Test, PST - Truth, Fairness and Honesty, Worst Case Scenario, Dreams, Inner City, Suicide - Self-Harm Prevention, The Peace Triangle, Research, The Next Leader, No Time to Lose, Hope Helps, Free Help! Contacts, Giving Up, Continuing Education.

CPALMs Standard 4 HE.912.B.4: Interpersonal Communication - Demonstrate the ability to use interpersonal communication skills to enhance health and avoid or reduce health risks.

CDC NHES Standard 4. Students will demonstrate the ability to use interpersonal communication skills to enhance health and avoid or reduce health risks.

4 Related Benchmarks - 24 Access Points - (YA! Unit: example)

Benchmark - HE.912.B.4.1: Explain skills needed to communicate effectively with family, peers, and others to enhance health. (Using "I" messages, voice pitch/volume, eye contact, journal experiences, letter-writing, persuasive speech, and assertive communication.) (YA! Unit: Attitude)

Independent - HE.912.B.4.In.a: Describe strategies to communicate effectively with family, peers, and others to enhance health, such as having appropriate voice pitch and volume, maintaining eye contact, journaling, letter writing, and speaking persuasively.

YouthAlert (YA!) Program

A Child and Youth Violence, Bullying, and Abuse, Prevention/Health Education Curriculum.

Supported - HE.912.B.4.Su.a: Identify strategies to communicate effectively with family, peers, and others to enhance health, such as having appropriate voice pitch and volume, maintaining eye contact, journaling, letter writing, and speaking persuasively.

Participatory - HE.912.B.4.Pa.a: Use selected communication strategies to enhance personal health, such as having appropriate volume, maintaining eye contact, and using words and gestures to clarify meaning.

Benchmark - HE.912.B.4.2: Assess refusal, negotiation, and collaboration skills to enhance health and avoid or reduce health risks. (Validate others opinions, direct statement, active statement, and offer alternatives.) (YA! Unit: How to Say No)

Independent - HE.912.B.4.In.b: Determine effective refusal, negotiation, and collaboration skills to enhance health and avoid or reduce health risks, such as validating other's opinions, making direct and active statements, and offering alternatives.

Supported - HE.912.B.4.Su.b: Demonstrate selected effective refusal, negotiation, and collaboration skills to enhance health and avoid or reduce health risks, such as validating other's opinions, making direct and active statements, and offering alternatives.

Participatory - HE.912.B.4.Pa.b: Use a refusal, a negotiation, or a collaboration skill to avoid or reduce personal health risks or resolve conflicts, such as stating desires clearly, offering alternatives, using "I" messages, expressing emotions, or making direct statements.

Benchmark - HE.912.B.4.3: Demonstrate strategies to prevent, manage, or resolve interpersonal conflicts without harming self or others. (Effective verbal and nonverbal communication, compromise, and conflict resolution.) **(YA! Unit: Attitude – Stress)**

Independent - HE.912.B.4.In.c: Use basic strategies to prevent or resolve interpersonal conflicts without harming self or others, such as using effective verbal and nonverbal communication, compromising, and using conflict-resolution skills.

Supported - HE.912.B.4.Su.c: Use a basic strategy to prevent or resolve interpersonal conflicts without harming self or others, such as using effective verbal and nonverbal communication, compromising, or using conflict-resolution skills.

Participatory - HE.912.B.4.Pa.c: Use a refusal, a negotiation, or a collaboration skill to avoid or reduce personal health risks or resolve conflicts, such as stating desires clearly, offering alternatives, using "I" messages, expressing emotions, or making direct statements.

Benchmark - HE.912.B.4.4: Analyze the validity of ways to ask for and offer assistance to enhance the health of self and others. (Verbal and written communication, active listening, and how to seek help for a friend.) (YA! Unit: Teamwork)

YouthAlert (YA!) Program

A Child and Youth Violence, Bullying, and Abuse, Prevention/Health Education Curriculum.

Independent - HE.912.B.4.In.d: Explain the effectiveness of various ways of asking for and offering assistance to enhance the health of self and others, such as verbalizing, writing, listening actively, and seeking help for a friend.

Supported - HE.912.B.4.Su.d: Describe effective ways to ask for and offer assistance to enhance the health of self and others, such as verbalizing, writing, listening actively, and seeking help for a friend.

Participatory - HE.912.B.4.Pa.d: Identify an effective way to ask for and offer assistance to enhance the health of self and others, such as verbalizing, listening actively, and seeking help for a friend.

Independent

- : Describe strategies to communicate effectively with family, peers, and others to enhance health, such as having appropriate voice pitch and volume, maintaining eye contact, journaling, letter writing, and speaking persuasively.
- : Determine effective refusal, negotiation, and collaboration skills to enhance health and avoid or reduce health risks, such as validating other's opinions, making direct and active statements, and offering alternatives.
- : Use basic strategies to prevent or resolve interpersonal conflicts without harming self or others, such as using effective verbal and nonverbal communication, compromising, and using conflict-resolution skills.
- : Explain the effectiveness of various ways of asking for and offering assistance to enhance the health of self and others, such as verbalizing, writing, listening actively, and seeking help for a friend.

Supported

- : Identify strategies to communicate effectively with family, peers, and others to enhance health, such as having appropriate voice pitch and volume, maintaining eye contact, journaling, letter writing, and speaking persuasively.
- : Demonstrate selected effective refusal, negotiation, and collaboration skills to enhance health and avoid or reduce health risks, such as validating other's opinions, making direct and active statements, and offering alternatives.
- : Use a basic strategy to prevent or resolve interpersonal conflicts without harming self or others, such as using effective verbal and nonverbal communication, compromising, or using conflict-resolution skills.
- : Describe effective ways to ask for and offer assistance to enhance the health of self and others, such as verbalizing, writing, listening actively, and seeking help for a friend.

Participatory

YouthAlert (YA!) Program

A Child and Youth Violence, Bullying, and Abuse, Prevention/Health Education Curriculum.

- : Use selected communication strategies to enhance personal health, such as having appropriate volume, maintaining eye contact, and using words and gestures to clarify meaning.
- : Use a refusal, a negotiation, or a collaboration skill to avoid or reduce personal health risks or resolve conflicts, such as stating desires clearly, offering alternatives, using "I" messages, expressing emotions, or making direct statements.
- : Use a refusal, a negotiation, or a collaboration skill to avoid or reduce personal health risks or resolve conflicts, such as stating desires clearly, offering alternatives, using "I" messages, expressing emotions, or making direct statements.
- : Identify an effective way to ask for and offer assistance to enhance the health of self and others, such as verbalizing, listening actively, and seeking help for a friend.

CPALM Strand HE.912.B: Health Literacy Responsible Behavior - Standard 5

YA! Units: Being Human - True Choice, All The Information, What Is Violence?, Violence Prevention, Violence Prevention - Violence and Youth, Violence Prevention - Dating Violence, Violence Prevention - Child Maltreatment, Violence Prevention - Peer to Peer, Violence Prevention - Disadvantaged, Violence Prevention - Gang Violence, Violence Prevention - LGBTQ, Shadow Violence, Shadow Violence - Transportation, Shadow Violence - Poisoning/Substance Abuse, Shadow Violence - Diet, Shadow Violence - Pollution, Why Care? Believing in Peace, Standards, The High Five Principals, H5 - Peace, Life, Love, Freedom, and Equality, We the Jury, How Not To Be A Victim of Violence, How To Be A Victim of Violence, Suicide - Self-Harm Prevention, Continuing Education.

CPALMs Standard 5 HE.912.B.5 : Decision Making - Demonstrate the ability to use decision-making skills to enhance health.

CDC NHES Standard 5. Students will demonstrate the ability to use decision-making skills to enhance health.

5 Related Benchmarks - 15 Access Points - (YA! Unit: example)

Benchmark - HE.912.B.5.1: Determine the value of applying a thoughtful decision-making process in health-related situations. (Defining healthy boundaries and relationships, sexual activity, alcohol consumption, organ donor decisions, child care, protection against infectious agents, wellness promotion, and first aid treatment options.) (YA! Unit: H5 - Peace, Life, Love, Freedom, and Equality)

Independent - HE.912.B.5.In.1: Describe the value of applying a thoughtful decision-making process in health-related situations, such as decisions regarding sexual activity, alcohol consumption, and organ donation.

Supported - HE.912.B.5.Su.1: Identify the value of applying a thoughtful decision-making process in health-related situations, such as decisions regarding sexual activity, alcohol consumption, and organ donation.

15

YouthAlert (YA!) Program

A Child and Youth Violence, Bullying, and Abuse, Prevention/Health Education Curriculum.

Participatory - HE.912.B.5.Pa.1: Recognize a health-related situation that requires the application of a thoughtful decision-making process, such as decisions regarding sexual activity, alcohol consumption, and organ donation.

Benchmark - HE.912.B.5.2: Generate alternatives to health-related issues or problems. (Health benefits of menu options, refusal skill options, pre and post natal care, natural and man-made conditions, and review current trends in disease prevention.) (YA! Unit: Standards)

Independent - HE.912.B.5.In.2: Explain alternatives to health-related issues or problems, such as the health benefits of menu options, getting enough physical activity, and practicing refusal skills

Supported - HE.912.B.5.Su.2: Describe alternatives to health-related issues or problems, such as the health benefits of menu options, getting enough physical activity, and practicing refusal skills.

Participatory - HE.912.B.5.Pa.2: Recognize healthy and unhealthy alternatives to selected health-related issues or problems, such as the health benefits of menu options, getting enough physical activity, and practicing refusal skills.

Benchmark - HE.912.B.5.3: Appraise the potential short-term and long-term outcomes of each alternative on self and others. (Nutrition plan based on personal needs and preferences, impact of chronic health condition on individual and family, weapons on campus, and use of stress management and coping skills.) **(YA! Unit: Your Independence)**

Independent - HE.912.B.5.In.3: Describe the potential short-term and long-term outcomes of each alternative on self or others when making a health-related decision, such as a nutrition plan based on personal needs and preferences, the impact of chronic health conditions on the individual and family, and weapons on campus.

Supported - HE.912.B.5.Su.3: Identify the potential short-term and long-term outcomes of each alternative on self or others when making a health-related decision, such as a nutrition plan based on personal needs and preferences, the impact of chronic health conditions on the individual and family, and weapons on campus.

Participatory - HE.912.B.5.Pa.3: Recognize a potential outcome of each option on self when making a health-related decision, such as a nutrition plan based on personal needs and preferences, the impact of chronic health conditions on the individual, or weapons on campus.

Benchmark - HE.912.B.5.4: Assess whether individual or collaborative decision making is needed to make a healthy decision. (Planning a post-high school career/education, purchasing the family's groceries for the week, planning the weekly menu, planning appropriate activities for siblings, community planning, Internet safety, and purchasing insurance.) (YA! Unit: Teamwork)

YouthAlert (YA!) Program

A Child and Youth Violence, Bullying, and Abuse, Prevention/Health Education Curriculum.

Independent - HE.912.B.5.In.4: Determine whether individual or collaborative decision making is needed to make a healthy decision, such as planning a post-high-school career or education, purchasing the family's groceries, planning a weekly menu, and planning activities for siblings.

Supported - HE.912.B.5.Su.4: Determine whether individual or collaborative decision making is needed to make a healthy decision in selected situations, such as planning a post-high-school career or education, purchasing the family's groceries, planning a weekly menu, and planning activities for siblings.

Participatory - HE.912.B.5.Pa.4: Identify the need for individual or collaborative decision making in selected health-related situations, such as planning a post-high-school career/education, purchasing the family's groceries, planning a weekly menu, and planning activities for siblings.

Benchmark - HE.912.B.5.5: Examine barriers that can hinder healthy decision making. (Interpersonal, financial, environmental factors, and accessibility of health information.) (YA! Unit: Identity Killers)

Independent - HE.912.B.5.In.5: Explain barriers that can hinder healthy decision making, such as interpersonal, financial, and environmental factors.

Supported - HE.912.B.5.Su.5: Describe barriers that can hinder healthy decision making, such as interpersonal, financial, and environmental factors.

Participatory - HE.912.B.5.Pa.5: Identify selected barriers that can hinder healthy decision making, such as interpersonal, financial, and environmental factors.

CPALM Strand HE.912.B: Health Literacy Responsible Behavior - Standard 6

YA! Units: Who is YouthAlert! (YA!)? Why Are We Here? Why You Are Here? The Name of the Game, Ground Rules, Equality, Being Human - True Choice, All The Information, Identity Stations, Identity Killers, Standards, The High Five Principals, H5 - Peace, Life, Love, Freedom, and Equality, Family/Close Unit, Anger, Media, Media – Movies, TV and Video, Media - Video Games, What Is Survival Stories, Depression, How to Say No, Your Brain, Justice, Youth Power, Weapons, Weapons – Guns, What Is A Man? How Did We Get Here? Where Are We? What It's Like to Be an Adult, Your Independence, Teamwork, Attitude, Attitude – Stress, Attitude – Kindness, Principle Sharpening Test, PST - Truth, Fairness and Honesty, No Time to Lose, Hope Helps, Free Help! Contacts, Giving Up, Continuing Education.

CPALMs Standard 6 HE.912.B.6 : Goal Setting - Demonstrate the ability to use goal-setting skills to enhance health.

CDC NHES Standard 6. Students will demonstrate the ability to use goal-setting skills to enhance health.

4 Related Benchmarks - 13 Access Points - (YA! Unit: example)

YouthAlert (YA!) Program

A Child and Youth Violence, Bullying, and Abuse, Prevention/Health Education Curriculum.

Benchmark - HE.912.B.6.1: Evaluate personal health practices and overall health status to include all dimensions of health. (Personal strengths, physical fitness, peer relationships, environmental health, personal hygiene, non-communicable illness or disease, injury prevention, and first aid responder's safety practices.) **(YA! Unit: What It's Like to Be an Adult)**

Independent - HE.912.B.6.In.1: Assess personal health practices and identifies overall health status for multiple dimensions of health, such as personal strengths, physical fitness, peer relationships, environmental health, and personal hygiene.

Supported - HE.912.B.6.Su.1: Examine personal health practices and recognize overall health status for a selected dimension of health, such as personal strengths, physical fitness, peer relationships, environmental health, and personal hygiene.

Participatory - HE.912.B.6.Pa.1: Recognize personal health practices and overall health status, such as personal strengths, physical fitness, peer relationships, environmental health, and good personal hygiene.

Benchmark - HE.912.B.6.2: Formulate a plan to attain a personal health goal that addresses strengths, needs, and risks. (Weight management, comprehensive physical fitness, stress management, dating relationships, risky behaviors, and a wellness program plan.) (YA! Unit: Your Independence)

Independent - HE.912.B.6.In.2: Use selected strategies to develop a plan to attain a personal health goal that addresses strengths, needs, and risks, such as weight management, comprehensive physical fitness, stress management, dating relationships, or risky behaviors.

Supported - HE.912.B.6.Su.2: Follow a selected procedure to develop a plan to attain a personal health goal that addresses strengths, needs, and risks, such as weight management, comprehensive physical fitness, stress management, dating relationships, or risky behaviors.

Participatory - HE.912.B.6.Pa.2: Follow guided steps to develop a selected plan for achieving a personal health goal that addresses strengths, needs, and risks, such as weight management, comprehensive physical fitness, stress management, dating relationships, or risky behaviors.

Benchmark - HE.912.B.6.3: Implement strategies and monitor progress in achieving a personal health goal. (Stress management, time out, use of a squeeze ball when frustrated, talk with a friend or professional, pace yourself, set realistic expectations, use rewards, get support, and wellness promotion.) (**YA! Unit: Being Human - True Choice**)

Independent - HE.912.B.6.In.3: Use strategies and monitor progress toward achieving a personal health goal, such as stress management, time out, use a squeeze ball when frustrated, talk with a friend or professional, pace oneself, set realistic expectations, use rewards, and get support.

YouthAlert (YA!) Program

A Child and Youth Violence, Bullying, and Abuse, Prevention/Health Education Curriculum.

Supported - HE.912.B.6.Su.3: Use selected strategies and monitor progress toward achieving a personal health goal, such as stress management, time out, use a squeeze ball when frustrated, talk with a friend or professional, pace oneself, set realistic expectations, use rewards, and get support.

Participatory - HE.912.B.6.Pa.3: Use a selected strategy and track progress toward achieving a personal health goal, such as time out, using a squeeze ball when frustrated, talking with a friend or professional, or using rewards and supports.

Benchmark - HE.912.B.6.4: Formulate an effective long-term personal health plan. (Stress reduction, weight management, healthier eating habits, improved physical fitness, and individual responsibilities for the protection of health.) (YA! Unit: PST - Truth, Fairness and Honesty)

Independent - HE.912.B.6.In.4: Develop an effective long-term personal health plan, such as stress reduction, weight management, healthier eating habits, or improved physical fitness.

Supported - HE.912.B.6.Su.4: Identify an effective personal health plan for a period of time, such as stress reduction, weight management, healthier eating habits, or improved physical fitness.

Participatory - HE.912.B.6.Pa.4: Follow guided steps to develop an effective personal health plan for a period of time, such as stress reduction, weight management, healthier eating habits, or improved physical fitness.

Participatory

: HE.912.B.6.Pa.d Follow guided steps to develop an effective personal health plan for a period of time, such as stress reduction, weight management, healthier eating habits, or improved physical fitness.

CPALM Strand HE.912.P: Health Literacy Promotion - Standard 7

YA! Units: Being Human - True Choice, All The Information, What Is Violence?, Violence Prevention, Violence Prevention - Violence and Youth, Violence Prevention - Dating Violence, Violence Prevention - Child Maltreatment, Violence Prevention - Peer to Peer, Violence Prevention - LGBTQ, Shadow Violence, Shadow Violence - Transportation, Shadow Violence - Poisoning/Substance Abuse, Shadow Violence - Diet, Shadow Violence - Pollution, What Is Bullying? Hitting/Stealing, Gossip, Ridicule, Shunning, Cyber-Bullying, Being an Upstander, #1 Rule of Violence & Bullying, Survival Stories, Depression, How to Say No, Your Brain, Justice, Youth Power, Weapons, Weapons - Guns, What Is A Man? What It's Like to Be an Adult, Your Independence, Teamwork, Attitude - Kindness.

CPALMs Standard 7 HE.912.P.7 : Self Management - Demonstrate the ability to practice advocacy, health-enhancing behaviors, and avoidance or reduction of health risks for oneself.

CDC NHES Standard 7. Students will demonstrate the ability to practice health-enhancing behaviors and avoid or reduce health risks.



A Child and Youth Violence, Bullying, and Abuse, Prevention/Health Education Curriculum.

2 Related Benchmarks - 6 Access Points - (YA! Unit: example)

Benchmark - HE.912.P.7.1: Analyze the role of individual responsibility in enhancing health. (Food choices, media messages, future impact of lifestyle choices, individual responsibility for protection for health, and stress management.) (YA! Unit: Being an Upstander)

Independent - HE.912.P.7.In.1: Examine the role of individual responsibility in enhancing health, such as making good fast-food choices, recognizing the influence of media messages, and recognizing the future impact of lifestyle choices.

Supported - HE.912.P.7.Su.1: Explain the role of individual responsibility in enhancing health, such as making good fast-food choices, recognizing the influence of media messages, and recognizing the future impact of lifestyle choices.

Participatory - HE.912.P.7.Pa.1: Identify that it is important to take personal responsibility for enhancing health, such as making good fast- food choices, recognizing the influence of media messages, and recognizing the future impact of lifestyle choices.

Benchmark - HE.912.P.7.2: Evaluate healthy practices and behaviors that will maintain or improve health and reduce health risks. (Lifestyle choices: drug use/abuse, healthy diet, controlling modes of transmission of infectious agents, riding with impaired drivers, seeking mental health services when needed, sexual behavior, and engaging in healthy relationships.) (YA! Unit: Attitude – Kindness)

Independent - HE.912.P.7.In.2: Examine healthy practices and behaviors that will maintain or improve health, and reduce health risks, such as avoiding drug use and abuse, abstaining from sexual activity, having a healthy diet, avoiding riding with impaired drivers, making good personal lifestyle choices, and seeking mental-health services when needed.

Supported - HE.912.P.7.Su.2: Explain healthy practices and behaviors that will maintain or improve health, and reduce health risks, such as avoiding drug use and abuse, abstaining from sexual activity, having a healthy diet, avoiding riding with impaired drivers, making good personal lifestyle choices, and seeking mental-health services when needed.

Participatory - HE.912.P.7.Pa.2: Identify selected practices and behaviors that will maintain or improve health, and reduce health risks, such as avoiding drug use and abuse, abstaining from sexual activity, having a healthy diet, avoiding riding with impaired drivers, making good personal lifestyle choices, and seeking mental-health services when needed.

CPALM Strand HE.912.P: Health Literacy Promotion - Standard 8

YA! Unit: Who is YouthAlert! (YA!)? Why Are We Here? Why You Are Here? The Name of the Game, Ground Rules, Equality, Being Human - True Choice, All The Information, Why Care? Believing in

YouthAlert (YA!) Program

A Child and Youth Violence, Bullying, and Abuse, Prevention/Health Education Curriculum.

Peace, World Violence, Standards, The High Five Principals, H5 - Peace, Life, Love, Freedom, and Equality, Family/Close Unit, Anger, Media, Media – Movies, TV and Video, Media - Video Games, Being an Upstander, #1 Rule of Violence & Bullying, Survival Stories, Depression, How to Say No, Your Brain, Justice, Youth Power, Weapons, Weapons – Guns, What Is A Man? How Did We Get Here? Where Are We? What It's Like to Be an Adult, Your Independence, Teamwork, Attitude, Attitude – Stress, Attitude – Kindness, Principle Sharpening Test, PST - Truth, Fairness and Honesty, Justified Violence, Self Defense, We the Jury, No Time to Lose, Hope Helps.

CPALMs Standard 8 HE.912.P.8: Advocacy - Demonstrate the ability to advocate for individual, peer, school, family, and community health.

CDC NHES Standard 8. Students will demonstrate the ability to advocate for personal, family, and community health.

4 Related Benchmarks - 12 Access Points - (YA! Unit: example)

Benchmark - HE.912.P.8.1: Demonstrate how to influence and support others in making positive health choices. (Avoidance of underage drinking, prevention of driving under the influence, suicide prevention, promotion of healthy dating/personal relationships, responsible parenting, disease prevention, and promotion of first aid training.) (YA! Unit: Teamwork)

Independent - HE.912.P.8.In.1: Demonstrate basic ways to influence and support others in making positive health choices, such as avoiding underage drinking, preventing someone from driving under the influence, preventing suicide, and promoting healthy dating, and personal relationships.

Supported - HE.912.P.8.Su.1: Demonstrate a basic way to influence and support others in making positive health choices, such as avoiding underage drinking, preventing someone from driving under the influence, preventing suicide, and promoting healthy dating, and personal relationships.

Participatory - HE.912.P.8.Pa.1: Encourage others to make positive health choices.

Benchmark - HE.912.P.8.2: Utilize current, accurate data/information to formulate a health-enhancing message. (Validate perceptions of peers and of societal norms regarding drug use, violence, sexual activity, visiting parenting-focused websites, data provided by the government or community agencies, societal influences on the workplace, and teen driving safety.) (YA! Unit: All The Information)

Independent - HE.912.P.8.In.2: Use accurate information to create a health-enhancing message, such as validating perceptions of peers or societal norms regarding drug use, violence, and sexual activity.

Supported - HE.912.P.8.Su.2: Use selected accurate information to create a brief health-enhancing message, such as validating perceptions of peers or societal norms regarding drug use, violence, or sexual activity.



A Child and Youth Violence, Bullying, and Abuse, Prevention/Health Education Curriculum.

Participatory - HE.912.P.8.Pa.2: Use accurate information to communicate a simple health-enhancing message to others, such as smoking is harmful, say no to drugs, or avoid violence.

Benchmark - HE.912.P.8.3: Work cooperatively as an advocate for improving personal, family, and community health. (Support local availability of healthy food options;, environmentally friendly shopping, victim, drug or teen court advocacy, advocate for peer lead abuse prevention education programs, organize community resource information, and home/school safety.) (YA! Unit: Justice)

Independent - HE.912.P.8.In.3: Work with others to advocate for improving personal, family, and community health, such as supporting local availability of healthy food options, and shopping at environmentally friendly vendors.

Supported - HE.912.P.8.Su.3: Work with others to promote health practices that improve personal, family, or community health, such as supporting local availability of healthy food options, and environmentally friendly shopping.

Participatory - HE.912.P.8.Pa.3: Work with others to promote healthy practices for individuals, peers, families, or schools, such as healthy food options, or environmentally friendly shopping.

Benchmark - HE.912.P.8.4: Adapt health messages and communication techniques to a specific target audience. (Internet safety, disease prevention, health disparities, disaster relief, and CPR/AED training.) (YA! Unit: Media)

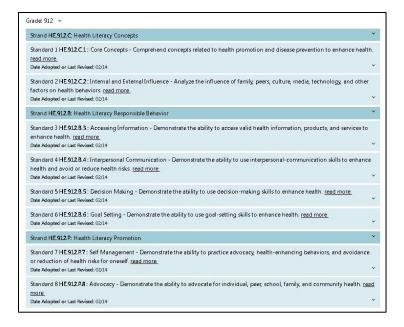
Independent - HE.912.P.8.In.4: Create a health message that targets a specific audience using a common communication technique, such as promoting Internet safety, preventing disease, reducing poverty, and offering disaster relief.

Supported - HE.912.P.8.Su.4: Create a health message for a selected audience using a selected communication technique, such as promoting Internet safety, preventing disease, reducing poverty, and offering disaster relief.

Participatory - HE.912.P.8.Pa.4: Use accurate information to communicate a simple health-enhancing message to others, such as smoking is harmful, say no to drugs, or avoid violence.



A Child and Youth Violence, Bullying, and Abuse, Prevention/Health Education Curriculum.



http://www.cpalms.org/Public/search/Standard



A Child and Youth Violence, Bullying, and Abuse, Prevention/Health Education Curriculum.

Florida School Legislation - Health Education

Florida State Statute 1003.41 - Sunshine State Standards

(e) Visual and performing arts, physical education, health, and foreign language standards must establish specific curricular content and include distinct grade level expectations for the core content knowledge and skills that a student is expected to have acquired by each individual grade level from kindergarten through grade 5. The standards for grades 6 through 12 may be organized by grade clusters of more than one grade level.

Florida State Statute 1003.42 (2) - Required Instruction

(n) Comprehensive health education that addresses concepts of *community health*; **consumer health**; **environmental health**; **family life**, **including an awareness of the benefits of sexual abstinence as the expected standard and the consequences of teenage pregnancy; mental and emotional health**; injury prevention and safety; **Internet safety; nutrition; personal health; prevention and control of disease**; and **substance use and abuse**. The health education curriculum for students in grades 7 through 12 shall include a **teen dating violence** and abuse component that includes, but is not limited to, the definition of dating violence and abuse, the warning signs of **dating violence** and **abusive behavior**, the characteristics **of healthy relationships**, measures to prevent and stop **dating violence** and **abuse**, and community resources available to victims of **dating violence** and **abuse**.

Comprehensive health education addresses 12 component areas under Florida State Statute 1003.42 (2)(n) - Required Instruction:

- 1. Community health
- 2. Consumer health
- 3. Environmental health
- 4. Family life
- 5. Injury prevention and safety
- 6. Internet safety
- 7. Mental and emotional health,
- 8. Nutrition
- 9. Personal health
- 10. Prevention and control of disease
- 11. Substance use and abuse
- 12. Teen dating violence

Florida State Statute 1003.4282 - General Requirements for High School Graduation; Revised

(f) One credit in physical education. Physical education must include the **integration of health.**



A Child and Youth Violence, Bullying, and Abuse, Prevention/Health Education Curriculum.

Florida State Statute 1003.46 - Health Education; Instruction in Acquired Immune Deficiency Syndrome

- (1) Each district school board may provide instruction in acquired immune deficiency syndrome education as a specific area of health education. Such instruction may include, but is not limited to, the known modes of transmission, signs and symptoms, risk factors associated with acquired immune deficiency syndrome, and means used to control the spread of acquired immune deficiency syndrome. The instruction shall be appropriate for the grade and age of the student and shall reflect current theory, knowledge, and practice regarding acquired immune deficiency syndrome and its prevention.
- (2) Throughout instruction in acquired immune deficiency syndrome, sexually transmitted diseases, or health education, when such instruction and course material contains instruction in human sexuality, a school shall:
- (a) Teach abstinence from sexual activity outside of marriage as the expected standard for all school-age students while teaching the benefits of monogamous heterosexual marriage.
- (b) Emphasize that abstinence from sexual activity is a certain way to avoid out-of-wedlock pregnancy, sexually transmitted diseases, including acquired immune deficiency syndrome, and other associated health problems.
- (c) Teach that each student has the power to control personal behavior and encourage students to base actions on reasoning, self-esteem, and respect for others.
- (d) Provide instruction and material that is appropriate for the grade and age of the student. History.—s. 139, ch. 2002-387.

Florida State Statute 787.06 - Human trafficking

- 7. (k) (3) Any person who knowingly, or in reckless disregard of the facts, engages in human trafficking, or attempts to engage in human trafficking, or benefits financially by receiving anything of value from participation in a venture that has subjected a person to human trafficking:
- (a)1. For labor or services of any child under the age of 18 commits a felony of the first degree, punishable as provided in s. 775.082, s. 775.083, or s. 775.084.
- (11) A victim's lack of chastity or the willingness or consent of a victim is not a defense to prosecution under this section if the victim was under 18 years of age at the time of the offense.